**Thomas Cook (India) Limited** 11th Floor, Marathon Futurex N. M. Joshi Marg, Lower Parel (East), Mumbai - 400 013. Board No.: +91-22-4242 7000 Fax No. :+91-22-2302 2864



January 31, 2024

The Manager, Listing Department BSE Limited Phiroze Jeejeebhoy Towers, Dalal Street, Mumbai – 400 001 Scrip Code: 500413

Fax No.: 2272 2037/39/41/61

Dear Sir/ Madam.

#### Sub: Analyst and Investor Earnings Presentation

Pursuant to Regulation 30 of the Securities and Exchange Board of India (Listing Obligations and Disclosure Requirements) Regulations, 2015 and in continuation to our intimation dated January 29, 2024, please find enclosed a copy of Investor Presentation on financial and business performance of the Company for the quarter ended December 31, 2023.

The Manager,

Listing Department

Mumbai – 400 051

Fax No.: 2659 8237/38

Scrip Code: THOMASCOOK

National Stock Exchange of India Limited

Exchange Plaza, 5th Floor, Plot No. C/1,

G Block, Bandra-Kurla Complex, Bandra (E),

This is for your information and records.

Thank you.

Yours faithfully, For **Thomas Cook (India) Limited** 

Amit J. Parekh Company Secretary and Compliance Officer

Encl.: a/a

Holidays | Foreign Exchange | Business Travel | MICE | Value Added Services | Visas

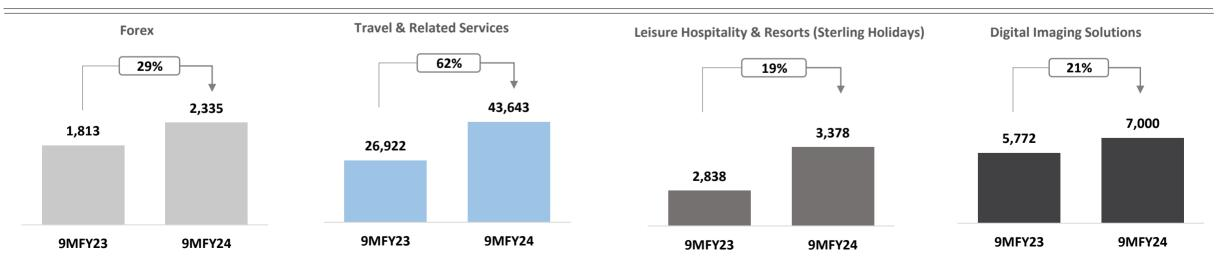
Registered & Corporate Office: Thomas Cook (India) Limited, 11th Floor, Marathon Futurex, N. M. Joshi Marg, Lower Parel (East), Mumbai - 400 013. Email id: enquiry@thomascook.in CIN No.: L63040MH1978PLC020717 www.thomascook.in

# Thomas Cook India Group registers a PBT of Rs. 2,842 Mn for 9M FY24 against Rs. 262 Mn for full year of FY23



Q3FY24	Total Income from Operations	EBITDA	РВТ
	Rs 19,408 mn 24% YoY	Rs 1,642 mn	Rs 1,068 mn 3.6x YoY
9MFY24	Rs 57,431 mn	Rs 4,518 mn 132% YoY	(Rs mn) <b>Rs 2,842 mn</b> <i>8.8x YoY</i>
Group's Cash &	Bank balances stood at Rs. 16.33 Bn as of Dec 31 2	023 Thomas Cook (India) Limited was adde Domestic Small Cap Index	d to the MSCI (Morgan Stanley Capital International Index)

### Significant growth in Income from Operations across all Business segments







# Thomas Cook (India) Limited (TCIL)

# Q3 & 9M FY24 Earnings Presentation

January 31, 2024

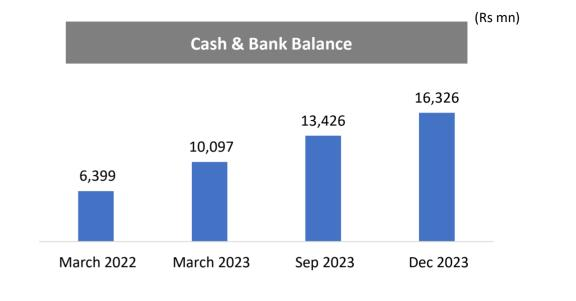


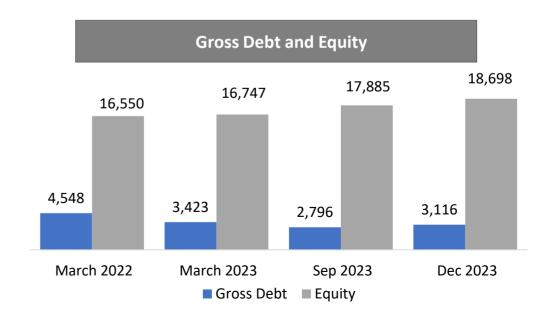
Thomas Cook (India) Limited (TCIL) BSE: 500413 | NSE: THOMASCOOK

# Group's Strengthening Financial Position

	Consolidated						
Particulars (Rs mn)	Q3FY24	Q3FY23	9MFY24	9MFY23			
EBITDA	1,642	900	4,518	1,946			
EBITDA %	8.5%	5.8%	7.9%	5.1%			
РВТ	1,068	298	2,842	324			
PBT %	5.5%	1.9%	4.9%	0.9%			

Dortioulors (De ma)	Standalone						
Particulars (Rs mn)	Q3FY24	Q3FY23	9MFY24	9MFY23			
EBITDA	312	95	1,724	677			
EBITDA %	6.7%	2.6%	9.6%	6.3%			
РВТ	159	(64)	1,256	188			
PBT %	51%	-	73%	28%			





3

# Thomas Cook India Group at a glance





Foreign Exchange & Related Services

- Retail & Wholesale
- Forex Cards
- ➢ Remittance



Digital Imaging Solutions

Digiphoto
Entertainment
Imaging Ltd. (DEI)



Travel & Related Services

### **B2C**:

Leisure Holidays (Long haul & Short haul)

### B2B:

MICE, Corporate Travel, Destination Management Services – DMS (India + International)

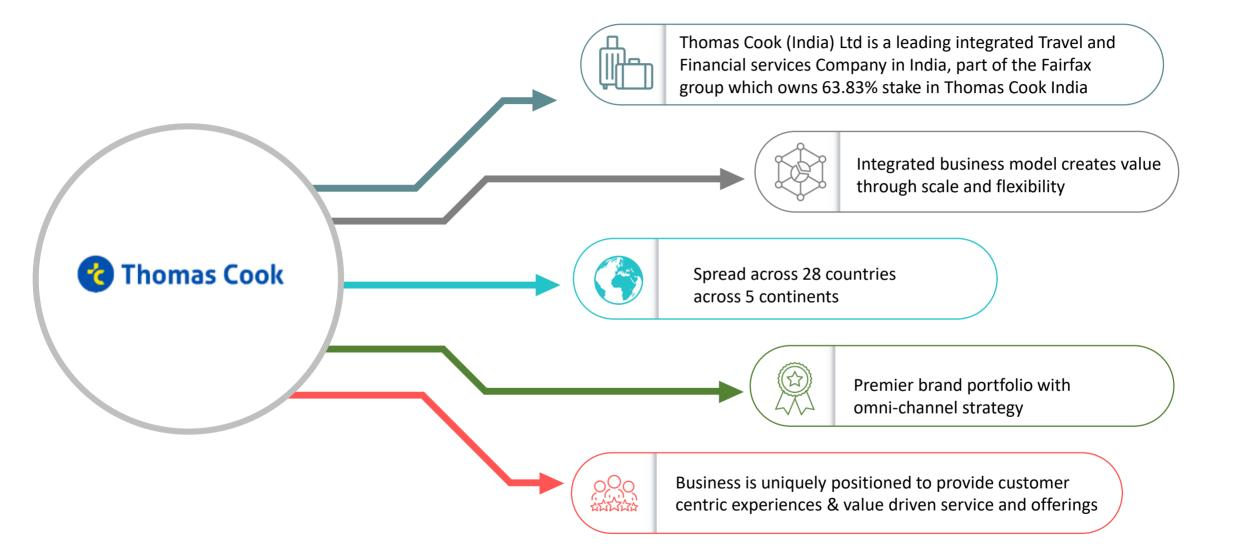


Leisure Hospitality & Resorts

Sterling Holiday
Resorts Limited

# Thomas Cook India Group at a glance









## Managing Director's comments





Mr. Madhavan Menon, Executive Chairman, Thomas Cook (India) Limited

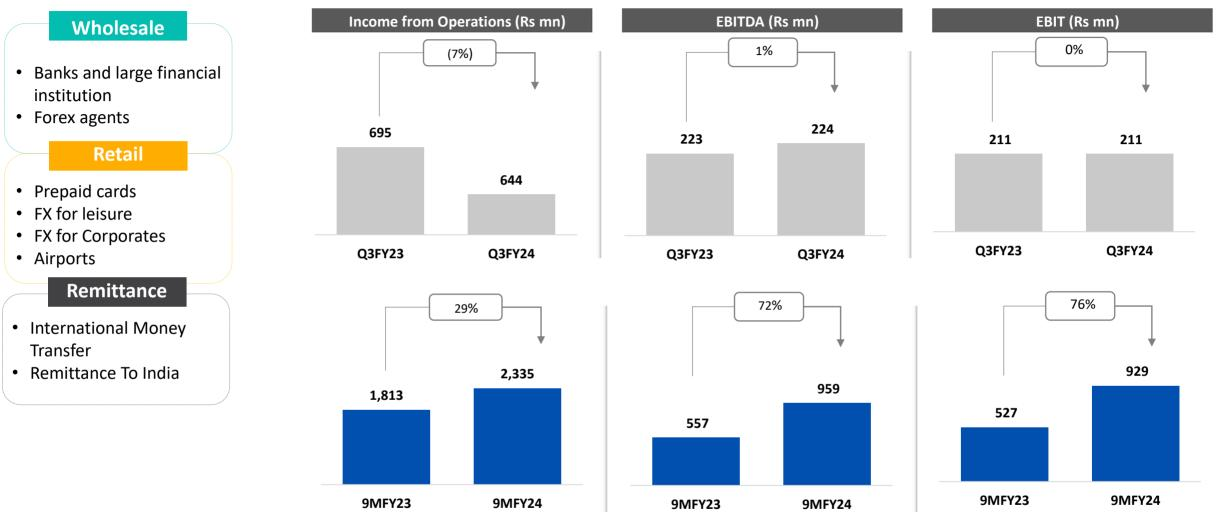
"The Thomas Cook India Group delivered another strong performance - driven by buoyancy in consumer demand for travel which is no longer seasonal. This is reflected in the McKinsey Report that forecasts doubling of overall consumption by 2030. Backed by high travel propensity, the report also highlights India's growth potential - from 13 million outbound trips in 2022 to 80-90 million in 2040.

The proposed policy around money changing that has been circulated by RBI is likely to bring consolidation in the industry. Additionally, the proposition to permit AD II to undertake trade transactions up to a specified limit will enable more participation and better access to customers.

The focus across the Group will remain firmly on margins, productivity enhancement via technology and benefits of cost re-engineering, while ensuring best-in-industry customer experience."

# Update on Business operations : Foreign Exchange





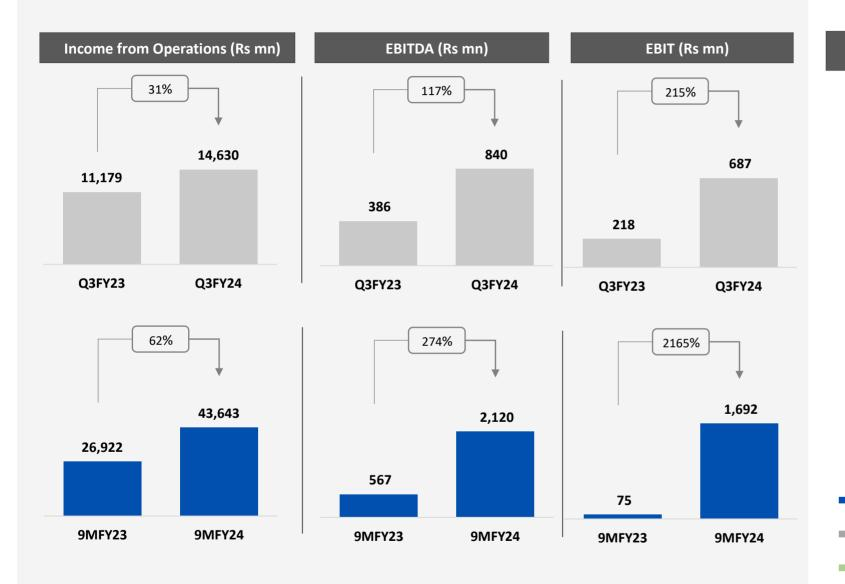
### Key Highlights

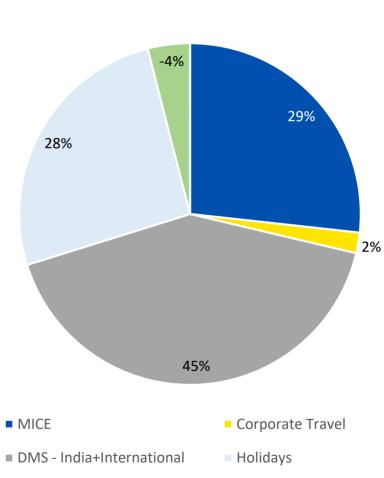
- Growth in Turnover: 30% y-o-y for 9M FY24; 8% YoY for the quarter
- Income from Operations in Q3 impacted due to lower sales in the airport segment
- Retail growth: 19% for 9M FY24; 5% YoY for the quarter
- Overseas Education: 16% YoY for Q3 FY24

- Crossed 100+ forex transactions via WhatsApp
- Card loads grew by 26% YoY for Q3 FY24
- New prepaid card issuance up by 13% YoY for Q3 FY24

# Update on Business operations : Travel & Related Services







**Travel Segment Revenue mix – 9M FY24** 

Inter segment elimination

# Update on Business operations : Travel & Related Services



### **Corporate Travel:**

- $\circ$   $\,$  Transactions grew by 20% for 9M FY24; 115% YoY for Q3 FY24  $\,$
- Acquisition of new accounts across sectors like IT/ITS, Manufacturing, Automobiles, Banking & Finance, Consulting, Entertainment and retention of key global accounts
- $\circ$   $\,$  Over 46% adoption by clients on the corporate self-booking tool in Q3 FY24  $\,$

### MICE:

- Q3 FY24: Managed over 120 groups 15 to over 2000 delegates to Abu Dhabi, Dubai, Spain, Indonesia, Hong Kong, Singapore, South Africa, Hungary, Thailand; also Rajasthan, Maharashtra
- Concluded the 37th National Games in Goa (Sales value of Rs 910 mn); exclusively managed accommodation, catering and transportation services for approx. 17,000 guests -11,400 athletes, 5,000 support staff & technical officials, 2,000 dignitaries
- o Official partner for JIO MAMI; managed over 100 national and international personalities
- Professional Congress Organizer (PCO) for International Solar Assembly's (ISA) 6th edition managing over 500 international delegates from 116 countries; including 20 ministers

### Leisure Travel:

- 103% YoY Sales growth for 9M FY24; 33% YoY for Q3 FY24 across Thomas Cook & SOTC
- First to launch Europe Summer Holidays 2024 in Oct 2023; attractive early bird offers to inspire bookings
- Introduced wide range of Vegetarian & Jain Festive Tours
- Launched land plus cruise programs on Costa cruises from Mumbai, Kochi, Goa, Agatti -Lakshadweep

### **Destination Management Service**

### India - Travel Corporation (India) Limited:

Travel Corporation (India) Limited: 170% growth in turnover for 9M FY24; 156%
YoY for Q3 FY24

### **Overseas Travel Businesses** grew 31% YoY in 9M FY24; 13% YoY for Q3 FY24 **Private Safaris**

- East Africa Surpassed pre pandemic levels for the quarter. Q3 FY24 witnessed healthy sales supported by good volumes generated from traditional markets such as US, UK, Germany and Romania
- **South Africa** Surpassed pre pandemic levels for the quarter. Q3 FY24 witnessed encouraging volumes; growth driven by key markets like Germany and France.

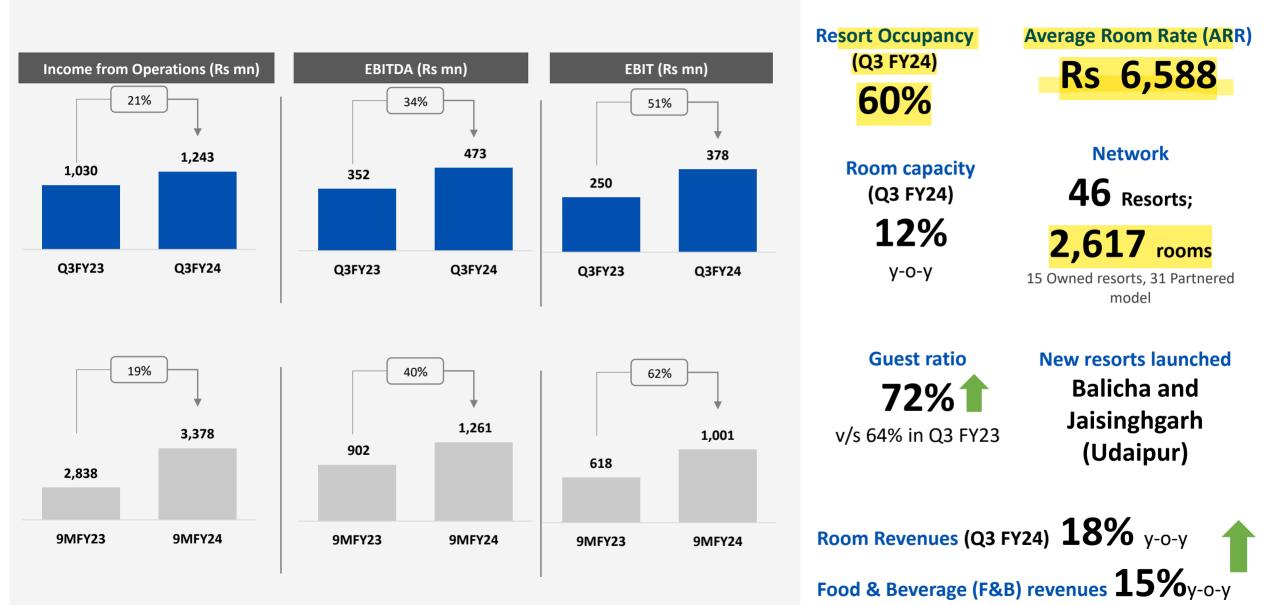
**Middle East -** *Desert Adventures*: Q3 FY24 witnessed strong volumes led by CIS countries and Indian sub-continent markets

**USA** - *Allied TPro:* Strong Q3 FY24 witnessed encouraging performance, driven by inbound passengers from European market. Volumes led by FIT

**Asia Pacific -** *Asian Trails:* Strong volumes in Thailand, Malaysia, Singapore and Vietnam with upward trajectory of recovery in Laos and Cambodia

# Update on Business operations: Leisure Hospitality (Sterling Resorts)





# Leisure Hospitality (Sterling Resorts) – New resorts

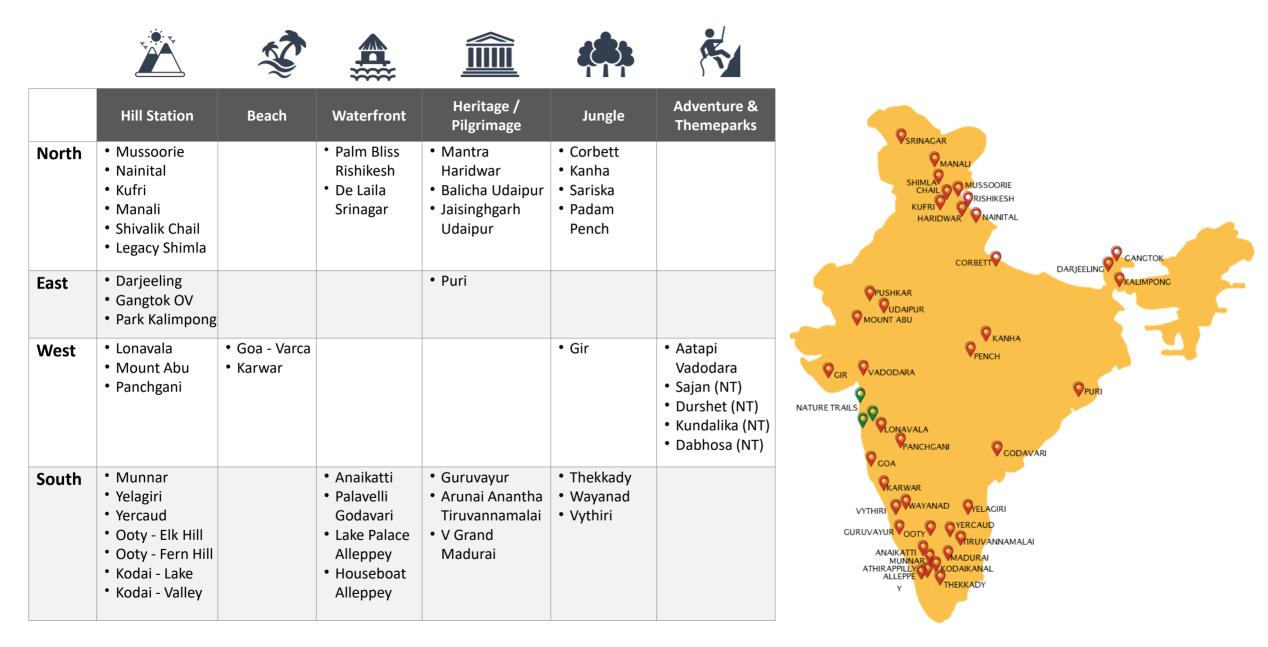


## Balicha

Jaisinghgarh

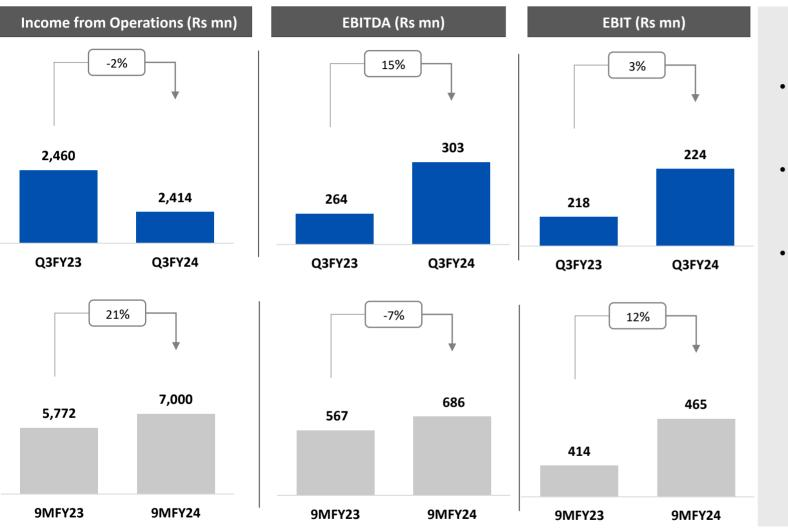






# Update on Business operations : Digiphoto Entertainment Imaging Ltd. (DEI)





### **Key Highlights**

- Q3 FY24 saw the addition of 11 new partnerships in Indonesia, Malaysia, India, Saudi Arabia and UAE
- Renewal of 7 key partnerships in India, Maldives and UAE
- Operational launch of 13 partnerships in Singapore, Indonesia, Malaysia, Hong Kong, India, UAE and Saudi Arabia

We are across the world









# Results – Q3 & 9M FY24 Consolidated



Particulars (Rs. mn)	Q3 FY24	Q2 FY24	Q3 FY23	у-о-у (%)	9M FY24	9M FY23	у-о-у (%)
Income from Operations	18,931	18,434	15,363	23%	56,355	37,345	51%
Other Income							
i. Mark to market gain on Investment	27	-	-		113	-	
ii. Others	450	279	260	73%	963	528	82%
Total Income from Operations	19,408	18,713	15,624	24%	57,431	37,873	52%
Expenses							
- Cost of services	13,825	13,556	11,179	24%	41,407	26,597	56%
- Employee benefits expense	2,544	2,317	2,071	23%	7,133	5,685	26%
- Other expenses							
i. Mark to market loss on Investment	-	9	285	-	-	303	-
ii. Others	1,398	1,524	1,189	18%	4,373	3,342	31%
Total Expenses	17,767	17,406	14,724	21%	52,913	35,927	47%
EBITDA	1,642	1,308	900	83%	4,518	1,946	132%
Depreciation / Amortization	332	315	323	3%	948	942	0.7%
EBIT	1,310	993	576	127%	3,570	1,004	256%
Interest and Finance cost	242	227	278	(13%)	727	660	10%
Exceptional Items	_	-	-	-	-	-20	-
РВТ	1,068	766	298	258%	2,842	324	777%
Tax expense	172	242	35	393%	696	119	484%
РАТ	896	525	264	240%	2,146	205	947%
Share of Profit / (loss) of associates (net of income tax)	9	(10)	2	363%	-17	1	(1790%)
Reported PAT	905	515	265	241%	2,129	206	(934%)

# Segmental Results – Q3 & 9M FY24 Consolidated



Particulars (Rs. mn)	Q3 FY24	Q2 FY24	Q3 FY23	y-o-y Shift	9M FY24	9M FY23	Y-o-y Shift
Segment Revenue							
(a) Financial Services	644	776	695	(7%)	2,335	1,813	29%
(b) Travel and Related Services	14,630	14,324	11,179	31%	43,643	26,922	62%
(c) Leisure Hospitality & Resorts business	1,243	982	1,030	21%	3,378	2,838	19%
(d) Digiphoto Imaging Services	2,414	2,353	2,460	(2%)	7,000	5,772	21%
Total	18,931	18,434	15,363	23%	56,355	37,345	51%
Segment Results (EBIT)							
(a) Financial Services	211	290	211	0.1%	929	527	76%
(b) Travel and Related Services	687	500	218	215%	1,692	75	2165%
(c) Leisure Hospitality & Resorts business	378	243	250	51%	1,001	618	62%
(d) Digiphoto Imaging Services	224	131	218	3%	465	414	12%
Total	1,500	1,164	897	67%	4,087	1,633	150%
Less : Interest and Finance expenses	242	228	278	(13%)	727	660	10%
Less : Common Expenditure	190	170	320	(41%)	517	629	(18%)
PBT before exceptional	1,068	766	298	258%	2,842	344	726%
Add: Exceptional Items	-	-	-	-	-	(20)	-
PBT	1,068	766	298	258%	2,842	324	777%

# Contact Us



### For further information please contact

### **Debasis Nandy**

President and Group CFO

Tel: +91 22 4242 7000

Email: <u>Debasis.Nandy@thomascook.in</u>

### Corporate Identification No: L63040MH1978PLC020717 Investor e-mail id: <a href="mailto:sharedept@thomascook.in">sharedept@thomascook.in</a> Website : <a href="mailto:www.thomascook.in">www.thomascook.in</a>

### Urvashi Butani

General Manager- Investor Relations Tel: +91 22 4242 7095 Email: Urvashi.Butani@thomascook.in

**Regd. Office:** Thomas Cook India Ltd, Marathon Futurex, A Wing, 11Th & 13th Floor, N.M. Joshi Marg, Lower parel (E), Mumbai 400013

### About Thomas Cook (India) Limited:

Set up in 1881, Thomas Cook (India) Ltd. (TCIL) is the leading integrated travel and travel related financial services company in the country offering a broad spectrum of services that include Foreign Exchange, Corporate Travel, MICE, Leisure Travel, Insurance, Visa and Passport services and E-Business. It operates leading B2C and B2B brands including Thomas Cook, SOTC, TCI, SITA, Asian Trails, Allied T Pro, Australian Tours Management, Desert Adventures, Luxe Asia, Kuoni Hong Kong, Sterling Holiday Resorts Limited, TC Forex, Distant Frontiers, TC Tours, TC Visa, Travel Circle International Limited, Ithaka, Digiphoto Entertainment Imaging (DEI), Private Safaris East & South Africa.

# Disclaimer



- This presentation has been prepared by Thomas Cook (India) Limited ("Company") solely for information purposes without any regard to any specific objectives, financial situations or informational needs of any particular person. This presentation may not be copied, distributed or disseminated, directly or indirectly, in any manner. Failure to comply with this directive may result in a violation of the applicable law in certain jurisdictions.
- This presentation does not constitute or form part of and should not be construed as, directly or indirectly, any offer or invitation or inducement to sell or issue, or any solicitation of any offer to purchase or subscribe for, any securities of the Company by any person in any jurisdiction, including in India, nor shall it or any part of it or the fact of its distribution form the basis of, or be relied on in connection with, any investment decision or any contract or commitment therefore
- This presentation contains statements that may constitute forward looking statements. These statements include descriptions regarding the intent, belief or current expectations of the Company or its directors and officers with respect to the results of operations and financial condition of the Company. These statements can be recognized by the use of words such as "expects", "plans", 'will", "estimates", "projects", or other words of similar meaning. Such forward-looking statements are not guarantees of future performance and involve risks and uncertainties, and actual results may differ materially from those in such forward-looking statements as a result of various factors and assumptions which the Company believes to be reasonable in light of its operating experience in recent years. The risks and uncertainties relating to these statements include, but not limited to, risks and uncertainties, regarding fluctuations in earnings, our ability to manage growth, competition, our ability to manage our international operations, government policies, regulations, etc. The Company does not undertake any obligation to revise or update any forward looking statement that may be made from time to time by or on behalf of the Company including to reflect actual results, changes in assumptions or changes in factors affecting these statements. Given these risks, uncertainties and other factors, viewers of this presentation are cautioned not to place undue reliance on these forward looking statements. This presentation may contain certain currency exchange rates and the same have been provided only for the convenience of readers. No representation is made that the Rupee amounts actually represent such USD amounts or could have been, or could be, converted into USD at the indicated rates
- This presentation is not a complete description of the Company and may not be all inclusive and may not contain all of the information that you may consider material. The information contained in this presentation has not been independently verified. No representation, warranty, guarantee or undertaking, express or implied, is or will be made as to, and no reliance should be placed on, the accuracy, completeness, correctness or fairness of the information, estimates, projections and opinions contained in this presentation. Viewers of this presentation must make their own assessment of the relevance, accuracy and adequacy of the information contained in this presentation and must make such independent investigation as they may consider necessary or appropriate for such purpose. Such information and opinions are in all events not current after the date of this presentation. Further, past performance is not necessarily indicative of future results. Any opinions expressed in this presentation or the contents of this presentation are subject to change without notice. This presentation should not be construed as legal, tax, accounting, investment or other advice
- Any person placing reliance on the information contained in this presentation or any other communication by the Company does so at his or her own risk and none of the Company nor any of its affiliates, advisers or representatives, any placement agent, promoters or any other persons that may participate in any offering of any securities of the Company shall have any responsibility or liability whatsoever, whether arising in tort, contract or otherwise, for any errors, omissions, insufficiencies or inaccuracies in such information or opinions or for any loss, cost or damage suffered or incurred howsoever arising, directly or indirectly, from any use of this presentation or its contents or otherwise in connection with this presentation
- This presentation has not been and will not be registered as a prospectus with any Registrar of Companies in India. This presentation is not a prospectus, a statement in lieu of a prospectus, an offering circular, an advertisement, a private placement offer letter or an offer document under the Companies Act, 2013 and the rules made thereunder, the Securities and Exchange Board of India (Issue of Capital and Disclosure Requirements) Regulations, 2009, as amended, or any other applicable law