



SRL:SEC:SE:2023-24/86

February 1, 2024

National Stock Exchange of India Limited (Symbol: SPENCERS) Exchange Plaza, 5th Floor Plot No. C/1, G-Block Bandra-Kurla Complex Bandra (East),

Mumbai – 400 051 (Symbol: SPENCERS)

Dear Sir/Madam,

BSE Limited (Scrip Code: 542337) Phiroze Jeejeebhoy Tower Dalal Street <u>Mumbai – 400 001</u> (Scrip Code:542337)

Sub: Investor Updates / Press Release for the quarter ended December 31, 2023

Pursuant to Regulation 30 of SEBI (LODR) Regulation, 2015, please find annexed herewith a copy of the Investor updates / press release dated February 1, 2024 for the quarter ended on December 31, 2023.

The above information is also available on the website of the Company at www.spencersretail.com.

Thanking you.

Yours faithfully, For Spencer's Retail Limited

Vikash Kumar Agarwal
Company Secretary & Compliance Officer

Encl: as above



Spencer's Retail Limited



Kolkata: February 1, 2024

Consolidated Business growth of 14% QoQ & 2.4% YoY Q3 FY24 – Highlights:

Improvement in EBITDA by 248bps (16 crore) on YoY basis

ORIPL business grew by 10% on YoY basis at GMV of 85cr, Express delivery

proposition in Kolkata grew by 28%

Nature's Basket unveils Artisan Pantry: A new format for luxury grocery

retail in India

Spencers Highlights

Strong business growth of 14% QoQ and 6% on LFL (adjusted for closures)

- Sustained gross margin % by mix management and higher share of Non-food mix
- Continued focus on operational efficiencies, total expenses down by 550bps YoY Resulting in improvement of EBITDA by Rs 17 crore QoQ

Natures Basket Highlights

- Robust growth of 13% QoQ & 10% YoY, primarily driven by Fresh Category
- Enhancement in gross margin % through better sourcing and driving higher margin categories resulting in improvement in EBITDA by 6crore YoY
- Natures Basket unveils 'Artisan Pantry', a new format for luxury grocery in Palladium Mumbai having more than 11,000 sq.ft.

Unaudited Consolidated Financial Results for the guarter ended Dec 30, 2023:

- ✓ Revenue for the quarter ₹ 654 Cr & Gross Margin ₹ 133 Cr at 20.3%
- ✓ EBITDA ₹18 Cr, improvement of 339bps & 248bps QoQ & YoY
- ✓ PBT (-) ₹51 Cr, improvement of 439bps & 184bps QoQ & YoY
- ✓ OMNI Channel Company 'ORIPL' sustaining positive EBITDA of 0.3% at GMV ₹85cr
- ✓ Opened 2 stores during the quarter having total trading area of 18k sq.ft.

Mr. Shashwat Goenka, Chairman, said, "Spencers has delivered strong business growth of 6% on LFL in the quarter driven by festive traction, sharpened communication and expansion in ecommerce.

Natures Basket continues to report a robust growth both sequentially and year on year. Natures Basket also unveiled 'Artisan Pantry' - India's first luxury grocery format in Mumbai. The initial response from consumers has been very encouraging."

Mr. Goenka added, "The company remains focused on driving profitable growth with stringent focus on driving efficiencies over the next 2 quarters to accelerate its path to profitability."

Spencer's Retail Limited: Spencer's Retail Limited (www.spencersretail.com | NSE: Spencers | BSE: 542337), part of RP-Sanjiv Goenka Group, is a multi-format retailer providing a wide range of quality products across categories such as FMCG, fashion, food, staples, general merchandise, personal care, home essentials, electrical and electronics to its consumers specialty sections such as Spencer's Gourmet, Patisserie, Wine & Liquor and Epicuisine section are some of the key

differentiators in our hypermarket stores and in Natures Basket Limited L'exclusif, Healthy alternatives and Natures.

The first ever hypermarket in India was launched by Spencer's in Hyderabad in 2000. Today, Spencer's runs 165 stores (including Natures Basket) with a total 13.66 Lacs Square Feet in over 41 cities in India. Spencer's brand positioning – Makes Fine Living affordable — embodies its philosophy of delighting shoppers with the best products and services that enable a fine living at reasonable prices, while providing them with a warm, friendly and educational retail environment. Value Market format is 'maha bachat har din' on your daily essentials household needs with best quality.

Natures Basket Limited is a one shop destination for all multi cuisine cooking needs, healthy food including international food products.

ORIPL is an E-commerce company 100% owned Subsidiary of Spencer's Retail Limited. It is an OMNI Channel platform for Food, Grocery, Fresh, Apparel, General Merchandise and Liquor.

<u>Disclaimer</u>: Certain statements in this document may be forward-looking statements. Such forward-looking statements are subject to certain risks and uncertainties like government actions, local political or economic developments, technological risks, and many other factors that could cause our actual results to differ materially from those contemplated by the relevant forward-looking statements. Spencer's Retail Limited will not be in any way responsible for any action taken based on such statements and undertakes no obligation to publicly update these forward-looking statements to reflect subsequent events or circumstances















Earnings Presentation Q3 FY24



Key Consolidated performance highlights



- Consolidated Business growth of 14% on QoQ basis and 2.4% on YoY basis with a Gross margin % of 20.3%
 - Spencers on a standalone basis has delivered
 - 14% growth QoQ basis with a Gross Margin % of 18.9%
 - 1.2% growth YoY basis with marginal increase in Gross Margin % by 6bps, the growth is post closure of loss making stores in South India i.e. on LFL basis the growth is ~6%
 - Natures Basket on a standalone basis has delivered
 - 13% growth and with a Gross Margin % of 29.6% an improvement by 54bps on QoQ basis
 - 10% growth and with an enhancement in Gross Margin % by 217bps on YoY basis
- Reduction in Store Controllable cost on YoY basis for the quarter and period ended 9months
 - We are working continuously on controlling the costs at both Store and Corporate Level
 - The benefits shall be fully reflected from Q1 onwards
- Significant improvement in EBITDA by 339bps & 248bps on QoQ & YoY basis
- Significant reduction of Business losses in Q3 PBT: Rs (-)51cr from Rs (-)70cr vs previous quarter



Key Consolidated performance highlights



- Our OMNI Channel Business sustaining positive EBITDA at a GMV of ₹85crore for Q3FY24.
- Our Express delivery proposition for our Online Business in Kolkata has witnessed growth of 28% QoQ basis.
- Nature's Basket unveils Artisan Pantry: A Gourmet haven in Mumbai's having more than 11,000 sq.ft.
- Added 2 Stores during the quarter having Trading Area of 17k sq.ft. 1 in Spencer's and 1 in Natures Basket in their existing geographies
- We have also refurbished the entire store in Kolkata Quest Mall with International standards by elevating the shopping experience and offerings for customers



Spencers Highlights










Spencers Highlights





Refurbished the entire Store in Kolkata Quest Mall to provide an elevated shopping experience



Natures Basket Highlights





Nature's Basket unveils Artisan Pantry: A new format for luxury grocery retail in India



Natures Basket Highlights







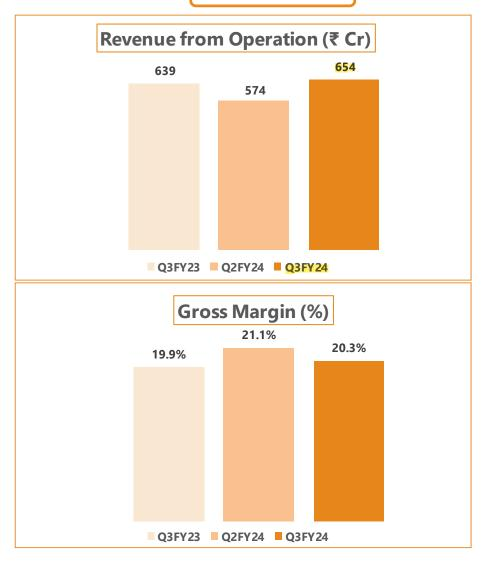
Launch of Natures Basket Store in Mumbai



Consolidated Financial Parameters FY24



Quarter



Quarter

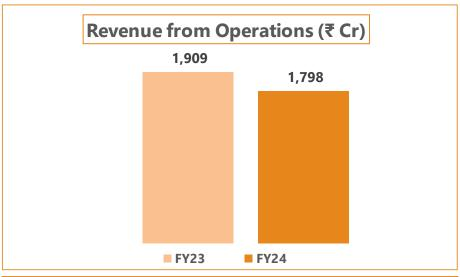


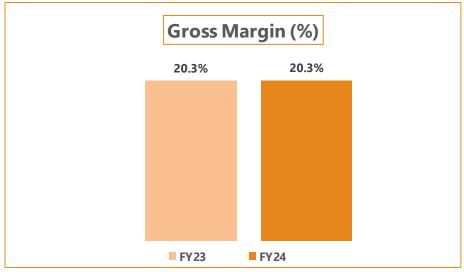


Consolidated Financial Parameters FY24

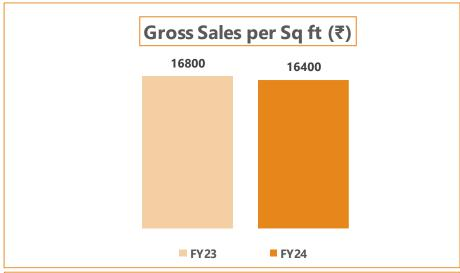








9M





Gross Sales per sqft calculated on Annualised Basis



Growing Legacies Strong Business growth of 14% coupled with EBITDA improvement

Growth of 1.2% on YoY basis despite having lower net trading area 72k sq.ft. (LFL growth 6% for Q3)

Continuous cost control measures

Significant improvement in EBITDA

3 months ended			Growth		SRL Standalone (₹ Cr)	9 months ended	
31-Dec-23	30-Sep-23	31-Dec-22	Y-o-Y	Q-o-Q	, i	31-Dec-23	31-Dec-22
1	2	1			New Stores added	_ 3	5
132	135	150			Total Store count	132	150
0.07	0.17	0.18			TA added (Lac sq.ft)	0.27	0.62
12.57	12.56	13.29			TA exit (Lac sq.ft)	12.57	13.29
570	499	563	1.2%	14%	Revenue from operations	1,572	1,699
463	400	457	1%	16%	Cost of Goods Sold	1,272	1,372
108	99	106	2%	8%	Gross Margin	300	326
18.9%	19.9%	18.8%	6 bps	-104 bps	Gross Margin %	19.1%	19.2%
42	42	44	-4%	0%	Employee expenses	122	126
60	65	64	-7%	-8%	Other expenses	187	192
6	3	3	109%	119%	Other income	15	26
12	(5)	1			EBITDA	8	33
2.1%	-1.0%	0.2%	192 bps	310 bps	EBITDA %	0.5%	2.0%
22	23	26			Depreciation	71	74
31	29	23			Finance costs	86	65
(41)	(57)	(48)			PBT	(149)	(105)
-7.2%	-11.3%	-8.5%	126 bps	415 bps	PBT %	-9.5%	-6.2%
-	-	-			Tax Expenses	-	-
(41)	(57)	(48)			PAT	(149)	(105)
(0.5)	(0.5)	(0.3)			Other Comprehensive Income	(1.5)	(0.8)
(41)	(57)	(48)			Total Comprehensive Income	(151)	(106)



Nature's Basket Sales growth driven by mix & margin led EBITDA improvement

Fresh Business witnessed good traction

Enhancement in Gross margins due to business mix & better sourcing

Continuous working on cost efficiencies

	3 months ended			Growth		NBL Standalone (₹ Cr)	9 months ended	
\	31-Dec-23	30-Sep-23	31-Dec-22	Y-o-Y Q-o-Q		` '	31-Dec-23	31-Dec-22
	33	32	35			Total Store count	33	35
	1.09	0.98	1.08			TA exit (Lac sq.ft)	1.09	1.08
Ш	84	74	76	10%	13%	Revenue from operations	226	212
J	59	53	55	7%	12%	Cost of Goods Sold	161	151
	25	22	21	19%	15%	Gross Margin	64	61
١	29.6%	29.1%	27.4%	217 bps	54 bps	Gross Margin %	28.5%	28.8%
	8	8	7	10%	0%	Employee expenses	22	20
Ш	12	13	14	-16%	-9%	Other expenses	36	44
Ш	1	0	0	81%	59%	Other income	6	1
7	6	1.3	0			EBITDA	13	(2)
	7.1%	1.7%	0.1%	701 bps	538 bps	EBITDA %	5.9%	-0.7%
١	9	8	8			Depreciation	28	26
Ш	7	6	6			Finance costs	20	17
Ш	(9)	(13)	(14)			PBT	(35)	(44)
Ш	-11.2%	-17.3%	-18.5%	731 bps	613 bps	PBT %	-15.3%	-20.6%
1	-	-	-			Tax Expenses	-	-
	(9)	(13)	(14)			PAT	(35)	(44)
	0.0	0.0	0.0			Other Comprehensive Income	0.0	0.0
	(9)	(13)	(14)			Total Comprehensive Income	(35)	(44)







3 months ended		Growth		ORIPL Standalone (₹ Cr)	9 months ended			
3	31-Dec-23	30-Sep-23	31-Dec-22	Y-o-Y	Q-o-Q	, ,	31-Dec-23	31-Dec-22
	85	76	77	9.9%	11.9%	Gross Merchandise Value (GMV)	222	228
	5.9	5.2	5.3	11.6%	12.5%	Revenue from operations	16.4	15.7
	2.4	2.2	2.1	15%	8%	Employee expenses	7.1	6.0
	3.4	2.9	2.6	32%	17%	Other expenses	9.0	8.9
	0.0	0.0	0.1			Other income	0.0	0.1
	0.0	0.0	0.7	97%	-54%	EBITDA	0.3	0.9
	0.3%	0.8%	13%			EBITDA %	2%	6%
	0.4	0.3	0.3	36%	33%	Depreciation	0.9	0.8
	0.4	0.3	0.3			Finance costs	1.0	1.1
	(0.7)	(0.5)	0.1	1124%	-30%	PBT	(1.6)	(0.9)
	-11.9%	-10.3%	1%			PBT %	-10%	-6%
	-	-	-			Tax Expenses	-	-
	(0.7)	(0.5)	0.1	1124%	-30%	PAT	(1.6)	(0.9)
	(0.0)	(0.0)	0.0			Other Comprehensive Income	(0.0)	(0.0)
	(0.7)	(0.5)	0.1	728 %	-30%	Total Comprehensive Income	(1.7)	(0.9)

[•] ORIPL is an E-commerce company 100% owned Subsidiary of Spencer's Retail Limited.

[•] OMNI Channel platform for Food, Grocery, Fresh, Apparel, General Merchandise and Liquor.







3 months ended			Growth		Consolidated (₹ Cr)	9 months ended	
31-Dec-23	30-Sep-23	31-Dec-22	Y-o-Y	Q-o-Q		31-Dec-23	31-Dec-22
654	574	639	2.4%	14%	Revenue from operations	1,798	1,909
					Expenses:		
521	453	512			Cost of Goods Sold	1,432	1,521
133	121	127	4%	10%	Gross Margin	366	388
20.3%	21.1%	19.9%	41 bps	-82 bps	Gross Margin %	20.3%	20.3%
52	52	53	-2%	0%	Employee expenses	151	152
69	76	76	-9%	-9%	Other expenses	215	230
6	3	3	99%	104%	Other income	21	27
18	(4)	2			EBITDA	22	33
2.8%	-0.6%	0.3%	248 bps	339 bps	EBITDA %	1.2%	1.7%
32	31	34			Depreciation	101	100
38	36	30			Finance costs	107	82
(51)	(70)	(62)			PBT	(186)	(149)
-7.8%	-12.2%	-9.7%	184 bps	439 bps	PBT %	-10.3%	-7.8%
(0.1)	(0.1)	(0.1)			Tax Expenses	(0.3)	(0.3)
(51)	(70)	(62)			PAT	(185)	(149)
(0.5)	(0.5)	(0.2)			Other Comprehensive Income	(1.5)	(0.7)
(52)	(71)	(62)			Total Comprehensive Income	(187)	(150)





Thank You

About Spencer's Retail Limited: Spencer's Retail Limited, part of RP-Sanjiv Goenka Group, is a multi-format retailer providing a wide range of quality products across categories such as FMCG, fashion, food, staples, general merchandise, personal care, home essentials, electrical and electronics to its consumers. specialty sections such as Spencer's Gourmet, Patisserie, Wine & Liquor and Epicuisine section are some of the key differentiators in our hypermarket stores and in Natures Basket Limited L'exclusif, healthy alternatives and Natures.

The first ever hypermarket in India was launched by Spencer's in Hyderabad in 2000. Today, Spencer's (including Natures Basket) runs 165 stores with a total 13.66 Lacs Square Feet in over 41 cities in India. Spencer's brand positioning – **MAKES FINE LIVING** *affordable* – embodies its philosophy of delighting shoppers with the best products and services that enable a fine living at reasonable prices, while providing them with a warm, friendly and educational retail environment. Value Market format is 'maha bachat har din' on your daily essentials household needs with best quality.

Natures Basket Limited is a one shop destination for all multi cuisine cooking needs, healthy food including international food products.

ORIPL is an E-commerce company 100% owned Subsidiary of Spencer's Retail Limited. It is an OMNI Channel platform for Food, Grocery, Fresh, Apparel, General Merchandise and Liquor.

<u>Disclaimer</u>: Certain statements in this document may be forward-looking statements. Such forward-looking statements are subject to certain risks and uncertainties like government actions, local political or economic developments, technological risks, and many other factors that could cause our actual results to differ materially from those contemplated by the relevant forward-looking statements. Spencer's Retail Limited will not be in any way responsible for any action taken based on such statements and undertakes no obligation to publicly update these forward-looking statements to reflect subsequent events or circumstances.