

www.imdcal.com

4<sup>th</sup> September, 2023

То,	То,	
Department of Corporate Services	The Manager,	
BSE Ltd.	Listing Department,	
Phiroze Jeejeebhoy Towers,	National Stock Exchange of India Ltd.	
Dalal Street,	"Exchange Plaza", C-1, Block G,	
Mumbai – 400 001.	Bandra-Kurla Complex,	
	Bandra (E), Mumbai – 400 051.	
Ref.: Scrip Code No. : 540701 (Equity)	Ref. : (i) Symbol – DCAL	
: 974556 (Debt)	(ii) Series – EQ	

#### SUB.: SUBMISSION OF NOTICE OF 16<sup>TH</sup> ANNUAL GENERAL MEETING ALONGWITH ANNUAL REPORT FOR THE FINANCIAL YEAR 2022-23 AS PER REGULATIONS 34 AND 53 OF SEBI (LODR) REGULATIONS, 2015

Dear Sir,

With reference to the captioned subject, please find enclosed herewith the copy of Notice of 16<sup>th</sup> Annual General Meeting ("AGM") of the Company scheduled to be held on Wednesday, the 27th September, 2023 at IST 15:00 hrs. through Video Conferencing ("VC") or Other Audio Visual Means ("OAVM"), in accordance with relevant circulars issued by Ministry of Corporate Affairs and Securities and Exchange Board of India ("Circulars") alongwith the Annual Report for the financial year 2022-23. The said Annual Report also contains the Corporate Governance Report, Management Discussion & Analysis Report, Business Responsibility and Sustainability Report as per the relevant provisions of the Companies Act, 2013 and SEBI (LODR) Regulation, 2015.

Pursuant to the provisions of Section 108 of the Companies Act, 2013 and Rule 20 of the Companies (Management and Administration) Rules, 2015 read with Regulation 44 of SEBI (LODR) Regulations, 2015 and Circulars, the shareholders of the Company are being provided the facility for voting through remote e-voting, for participation in the AGM through VC/OAVM facility and e-Voting during the AGM through CDSL e-



Voting platform. The procedure for participating/joining in the meeting through VC/OAVM and e-Voting are provided in Notice of AGM.

The e-Voting period commence on, **Sunday**, **24**<sup>th</sup> **September**, **2023 at 9.00 a.m. and ends on Tuesday**, **26**<sup>th</sup> **September**, **2023 at 5.00 p.m.** During this period, shareholders holding shares either in physical form or in dematerialised mode as on **Wednesday**, **20**<sup>th</sup> **September**, **2023 (cut-off date)** may cast their vote electronically.

Notice of the 16<sup>th</sup> AGM alongwith the Annual Report for the financial year 2022-23 is also available on the Company's website: <u>www.imdcal.com</u>.

Kindly take this on your record.

Thanking you.

Yours faithfully, For, Dishman Carbogen Amcis Limited

Shrima Dave Company Secretary

Encl.: As above



## Evolve. Execute. Excel.

Dishman Carbogen Amcis Limited Annual Report 2022-23

#### **INSIDE THE DOCUMENT**

**Strategic Review** 

Evolve. Execute. Excel.

02

#### **Corporate overview**



About imdcal	06
Portfolio Offerings	08
Global Presence	12
Key Enablers	14
Approach to Value Creation	16
Message from the Chairman	18
Message from the Global Managing Director Key Performance Indicators	20 22

#### Building imdcal for the next level

Manufacturing Infrastructure

R&D Excellence

Digital Infrastructure



**Business segment** review





CRAMS	42
Marketable Molecules	43

#### **Driving ESG** excellence



Enviornment	46
Social: People	48
Social: Customer Satisfaction	52
Social: Corporate Social Responsibility	54
Governance: Board of Directors	56
Governance: Global Leadership Team Governance: Practises	58 60



#### Statutory Reports

Management Discu Analysis Report Corporate Informati Notice Directors' Report Business Responsib Sustainability Repor Corporate Governan Report

#### **Financial Statements**

Standalone Financia Statements Consolidated Finance Statements



## Forward looking statement





We are now at the cusp of clearing the regulatory hurdles that have affected our financial performance in the last three financial years.

#### ARPIT J. VYAS **Global Managing Director**

ussion and	
	62
ion	78
	79
	100
oility and rt (BRSR) nce	124
	150
S	
al	
	181
cial	261

#### SCAN

This QR Code to know more about the Company.

This document contains statements about expected future events, financial and operating results of Dishman Carbogen Amcis Limited, which are forward-looking. By their nature, forward-looking statements require the Company to make assumptions and are subject to inherent risks and uncertainties. There is significant risk that the assumptions, predictions and other forward-looking statements will not prove to be accurate. Readers are cautioned not to place undue reliance on forward-looking statements as a number of factors could cause assumptions, actual future results and events to differ materially from those expressed in the forward-looking statements. Accordingly, this document is subject to the disclaimer and qualified in its entirety by the assumptions, qualifications and risk factors referred to in the management's discussion and analysis of Dishman Carbogen Amcis Limited's Annual Report, FY2023.

## Evolve. Execute. Excel

The last three years have been a testament to our tenacity in the face of adversity. Rather than succumbing, we instead chose to evolve, execute and excel. We introspected and reinvented ourselves. We recalibrated our business strategies and pursued them relentlessly. Rooted in our values, we stayed grounded and mindful, propelling ourselves towards greater strength and future readiness.

Our commitment to transformation was evident in action. We invested in modernising existing facilities to worldclass standards. We established a new sophisticated injectable unit in France and expanded our Switzerland plant for a Japanese customer's marquee Antibody Drug Conjugate (ADC) project, underscoring our dedication to innovation and growth, and setting up ourselves for an encouraging future.

We embarked on an organisation-wide digital transformation to become more efficient and leaner, and embraced sustainability with more vigour. Our quest for excellence extended to forging strong alliances with global pharmaceutical innovators and accelerating R&D initiatives to expedite new launches aligned with the ever-evolving industry landscape.

Today, we stand at an inflection point, having addressed many things that needed correction and solidified our core. Our efforts are poised to put us on a trajectory of sustained growth and value creation for all. Amid our aspirations for success, our purpose remains unwavering — to leverage our portfolio and R&D capabilities to advance science and address worldwide health challenges.

We are not just a Company, we are a force of positive transformation, committed to progressing and enriching lives. We forge ahead, fortified by the strength within and progressing with unyielding optimism.




\*Adjusted for forex loss, SaaS cost and non-recurring expenses



#### CHF121 MILLION New Product Development Pipeline

(As on March 31, 2023)

EBITDA



## Corporate overview

Dishman Carbogen Amcis Limited (imdcal) is a world-class global partner for the pharmaceutical industry offering fully integrated contract research and manufacturing services (CRAMS) player, providing end-to-end, high-value, niche CRAMS offerings to global innovators. We are renowned globally for our excellence. We have established a solid business foundation underpinned by diverse portfolio offerings, supported by our R&D and manufacturing capabilities, that are redefining healthcare globally. Aspiring to take our business and global healthcare to the next level, we have identified strategic focus areas and are taking sustained efforts to achieve them.

About imdcal	06
Portfolio Offerings	08
Global Presence	12
Key Enablers	14
Approach to Value Creation	16
Message from the Chairman	18
Message from the Global Managing Director	20
Key Performance Indicators	22

#### **ABOUT IMDCAL**

## Inspiring science, revolutionising healthcare globally

We are a globally reputed contract research and manufacturing services (CRAMS) player. We are trusted by leading global pharmaceutical innovators to deliver exceptional results that contribute to healthier societies. Our excellence is defined in our worldclass manufacturing capabilities, R&D capabilities and ability to provide integrated, high-value and niche CRAMS offerings. Our comprehensive services cover the entire drug development lifecycle, right from process R&D to late-stage clinical and commercial manufacturing, including supplying Active Pharmaceutical Ingredients (APIs) and intermediates, enabling us to ensure superior results and better outcomes.

We are today a leading global outsourcing partner for the pharmaceutical industry, offering a portfolio of development, scale-up, and manufacturing services to meet our client's evolving needs.

#### Driving our growth and aspirations



create a better world as the partner of choice to develop and manufacture complex and challenging substances, highly potent active ingredients, and break new ground with innovative offerings in vitamins, cholesterol, analogues, phase transfer catalysts, and quaternary compounds.

#### **Client satisfaction above all**

For imdcal, client satisfaction isn't a policy. It is the means of conducting business. Our utmost focus is on enabling global pharmaceutical innovators to develop life-saving drugs by reducing operational risk in chemical development and commercial manufacturing.

A four decade legacy in CRAMS, APIs, and Speciality Chemicals

successful inorganic transactions till date

250+satisfied clients

4

#### **CHF 121 MN** product development pipeline

An unmatched team & knowledge base

2,200+

committed members embracing our culture of innovation & sustainability



strong R&D people

World-class infrastructure

26 multi-purpose manufacturing facilities across the globe

28 **R&D** and HiPo labs

**PORTFOLIO OFFERINGS** 

## Diverse competencies, exceptional delivery

**Core business areas** 

#### Contract Research and Manufacturing Services (CRAMS)

We specialise in offering customised CRAMS that help global pharmaceutical companies develop and commercialise treatments and solutions that can improve health outcomes.

We are inspired to develop high-performance, life-saving healthcare solutions that can help address the challenges of communities and promote better health. Over the years, we have established wide-ranging expertise, through which we are building innovative solutions for some of the world's leading innovators and biotech companies. With a strong belief in science and technology, we leverage our skills, experience, and production excellence to meet the highest international quality standards.



**Revenue break-up by business areas** 



CRAMS





#### **Marketable Molecules**

We manufacture and supply diverse marketable molecules including speciality chemicals, quaternary compounds, vitamins & analogues, generic APIs, and disinfectants. To better serve our customers, we are shifting our focus to higher-margin products including Vitamin D and its analogues and certain highpotential generic APIs.



**Marketable Molecules** 

#### **PORTFOLIO OFFERINGS**

#### Our innovative and transformative healthcare offerings

#### APIs and High Potent APIs

We develop and manufacture niche generic APIs for New Chemical Entities for Global customers, which include Innovators and Biotechnology companies, and thus help them launch novel drugs for the betterment of the mankind. This constitutes major part of the services that we provide globally.

#### Intermediates, Phase Transfer Catalysts (PTCs) & Disinfectant Formulations

We manufacture pharmaceutical intermediates and PTCs, as a part of our Specialty Chemicals portfolio, which are key inputs in the pharmaceutical value chain. We also have expertise in developing tailor-made solutions, and manufacture them at our Naroda facility in compliance with GMP. Further, we offer various Antiseptics and Disinfectants for application in healthcare and related industries. We are also focused on developing the next generation of innovative antiseptic disinfectant formulations.



#### Vitamin D Analogues

We are a major manufacturer of Vitamin D analogues, alongside developing multiple products for the pharmaceutical, nutraceutical, and holistic animal nutrition verticals of Vitamin D3. These products find applications in pharmaceuticals, cosmetics, feed, food, shrimp farming, and industrial applications.

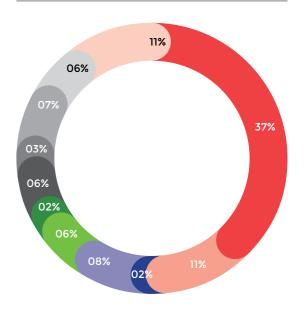


#### Cholesterol Lanolinrelated Products

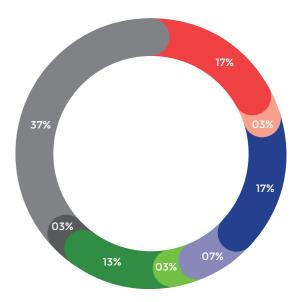
We extract Cholesterol from sheep wool to sell Cholesterol as well to use it as a vegan source of Vitamin D analogues. Our extraction process ensures high-quality and pure form of cholesterol, making it suitable for the formulations.

#### $\Box$





Therapeutic mix of commerical products - FY23



- Cancer
- ADC-Warhead/ADC
- Eyes
- Antibiotic/Antiviral
- Blood/Immunology
- Hormone/Metabolism
- Pain/Nerves
- Diabetes
- Alzheimer/Brain
- Various APIs
- Non-APIs/Intermediates

#### **GLOBAL PRESENCE**

## Global manufacturing and delivery capabilities

CARBOGEN AMCIS AG.,

CARBOGEN AMCIS AG.,

CARBOGEN AMCIS BV.,

Veenendaal, The Netherlands

CARBOGEN AMCIS (Shanghai)

CARBOGEN AMCIS SAS, Riom,

CARBOGEN AMCIS SAS, Saint-

Vionnaz, Switzerland

Co. Ltd., China

Beauzire, France

France

Hunzenschwil, Switzerland

Manufacturing excellence at Dishman

#### 11

Manufacturing sites across 6 countries

Sales offices across 5 countries

We are a multi-site, transcontinental Company, equipped to provide comprehensive healthcare solutions facilitated by our end-to-end manufacturing and local market delivery capabilities. We have competencies to understand local needs of our customers and customise solutions as per their local market needs, alongside ensuring compliance to local regulatory authorities.

We further have expertise in efficiently transferring technology across our operations to drive economies of scale and cost-efficiencies.

6

7

8

9

10

#### **Manufacturing Sites**









- Dishman India, Head Office, Ahmedabad
- 2 Dishman India, Mumbai
- 3 Dishman CARBOGEN AMCIS (Singapore) Pte Ltd.
- Dishman CARBOGEN AMCIS (Japan) Ltd.
- 5 Dishman CARBOGEN AMCIS (Europe) Ltd.
- 6 Dishman USA Inc





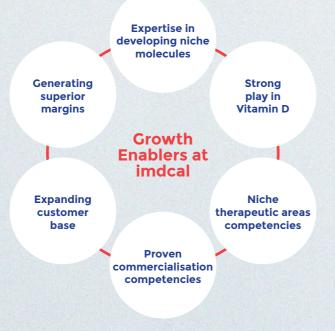
12

#### Facilities accredited or inspected by:

#### **KEY ENABLERS**

## Catalysts powering our long-term vision

At imdcal, we have successfully established our CRAMS and molecule development competencies across the globe, resulting in a stronger brand equity. We are focused on seizing the existing and upcoming opportunities. Towards this, we have recognized multiple enablers that are being pursued relentlessly to fortify our foundation and amplify our ability to deliver outstanding results. These enablers are poised to unlock new levels of success, and ensure we surpass expectations and emerge as a true industry leader.



#### Expertise in developing

niche molecules We specialise in the niche and sustainable new chemical entities segment, which enables us to cater unmet demand. We continually undertake to scale our technical capabilities to develop complex and challenging molecules, giving us an edge and driving our success.

#### 2

#### Strong play in Vitamin D

Vitamin D is a mega opportunity and we are seizing it proactively with the following strategic initiatives:

- Forward integration the existing Vitamin D segment into finished formulations for both animal and human usage
- Prioritising margin-accretive Vitamin D Analogues
- Developing new products and tapping new markets
- Progressing to next phase of Vitamin D Analogues, with patent application

#### 3

#### Niche therapeutic areas competencies

We are advancing development of molecules in our core therapeutic areas, such as oncology, cardiovascular diseases, central nervous system disorders, ophthalmology, and orphan drugs.

#### 4

#### Proven commercialisation competencies

We have a successful track record of commercialising developed molecules. We continue to build on it by entering into longterm supply agreements with customers to commercialise molecules approved by regulatory agencies.

### 5

#### Expanding customer base

We have leveraged our innovation and product development expertise to broaden our customer horizon from large pharmaceutical companies to small and mid-sized global innovators and biotech companies, which now comprise 85% of our customer base. This has reduced our concentration risks, while also providing scope to target newer opportunities.



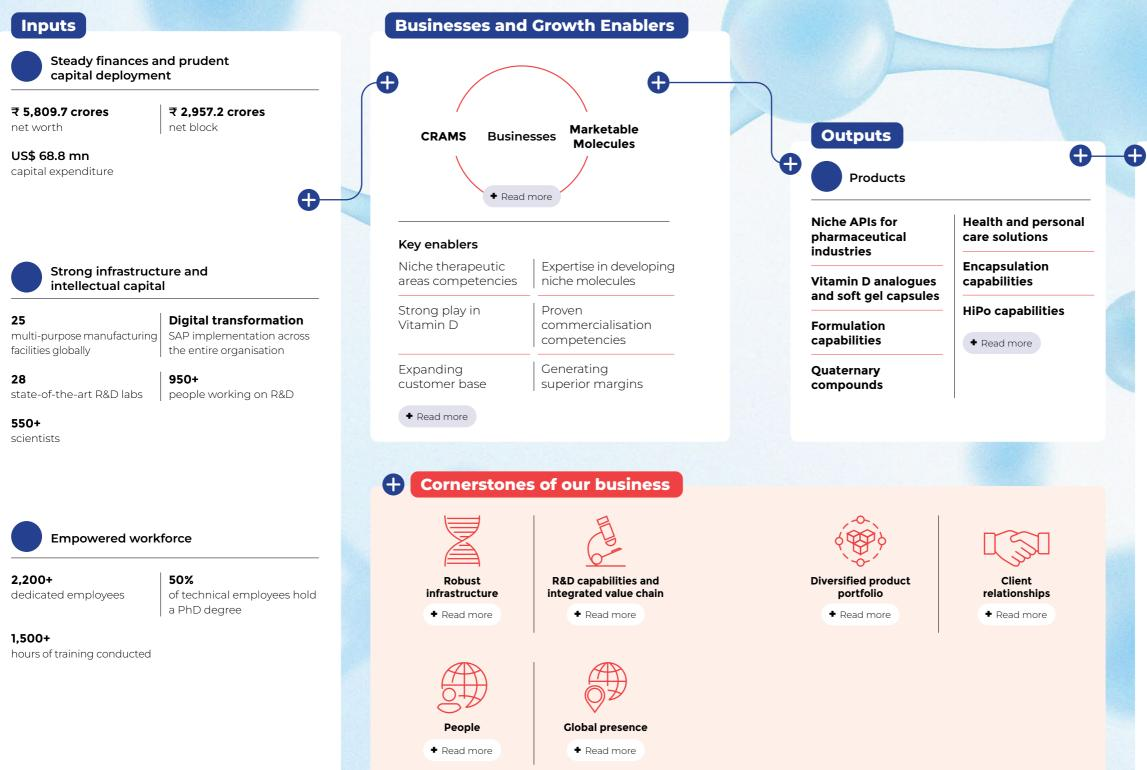


#### Generating superior margins

Our business model and strategic priorities are targeted at generating superior margins and ring-fencing business. We ensure this by strategically choosing to operate in the niche, complex molecules and sustainable therapeutic areas where realisations are higher. We focus on scaling efficiencies and optimising capacity utilisation, by enhancing commercial and development orders of our chosen portfolio, and scaling manufacturing at Indian facilities. We are further undertaking various initiatives to become lean including undertaking an organisation-wide digital transformation campaign.

#### **APPROACH TO VALUE CREATION**

## A resilient model for •



## sustained value creation

Outcomes

Healthy financial performance

**₹ 2,412.9 crores** Revenue

**₹ 326.0 crores** Cash Profits



#### Sustainable solutions to customers and patients

#### 250+

Satisfied customers (including pharmaceutical, biopharmaceutical, healthcare, and cosmetic industries worldwide)

**Improving** patient's lives and healthcare worldwide

**15 Phase III** molecules under development

₹ 414.2 crores

Adjusted EBITDA

Faster approvals and improved **turnaround time** (TAT) of solutions to the market

#### Skilled and engaged workforce

**15+ years** Average duration that majority of employees have been with us Low attrition rates among senior employees



#### Socially responsible entity

**Responsible** Operations ensured across worldwide units **25,000+** Community members benefitted

17

**MESSAGE FROM THE CHAIRMAN** 

## Headed for a better tomorrow

As we position ourselves to welcome the EDQM for audit, we stand with confidence, knowing that we have diligently addressed every concern and raised the bar of excellence even higher.

#### Dear Shareholders,

I write to you with immense joy and enthusiasm. Reflecting upon our journey through the last couple of years and especially FY23, I cannot help but marvel at the extraordinary progress that we have made. Each stride taken forward has been infused with a firm belief in our collective potential and the dedication of our passionate team.

The silver lining is now visible, as we finally see the challenging phase arising from observations made by the European Directorate for the Quality of Medicines & Healthcare (EDQM) coming to an end. The rigorous corrective actions

undertaken to overcome the hurdles are beginning to show positive results and helping us to emerge stronger. As we position ourselves to welcome the EDQM for audit, we stand with confidence, knowing that we have diligently addressed every concern and raised the bar of excellence even higher. We are immensely grateful to our people for stepping up and to all our stakeholders for standing by us through these testing times. This would not have been possible without your unwavering support and commitment.

#### A BANNER YEAR

FY23 was a demanding year considering the external environment. Particularly with the Russia-Ukraine war, there has been immense disruption in the global supply chain. It led to a significant increase in energy costs in Europe and a hike in prices of specific raw materials crucial to our cholesterol and vitamin-mineral products. Despite this, we could deliver strong performance and make remarkable progress on several strategic initiatives. These measures have positioned us on a stronger footing for the years to come.

I am happy to share that our net revenue increased by 12.7% to ₹2,412.92 crores, a testament to our resilience and adaptability. Our EBITDA adjusted for forex loss, SaaS cost and non-recurring expenses stood at ₹414.2 crores, as compared to ₹390.2 crores in FY22. This translated into an EBITDA margin of 17.2% as against 18.2% in the previous year.

CARBOGEN AMCIS - CRAMS demonstrated commendable performance, recording a turnover of ₹1,700.56 crores, representing a growth of 14.2%. It now accounts for 70.5% of the revenues. Its growth was attributed to the exceptional performance of commercial products developed over the last few years. Furthermore, it also achieved its profitability target despite the high energy and increase in personnel costs due to competitive recruitment practices.

#### BUILDING A LEANER AND STRONGER ORGANISATION

Moving ahead, we are cautiously optimistic about future opportunities. That said, we continue to operate amidst uncertainties, and thus we are taking proactive measures to forge ahead and ensure our long-term sustainability and profitability.

Our focus on becoming a leaner organisation at a global level and enhancing overall efficiency is a key step towards this, and thus digital transformation has been taken up on a priority. We are implementing several new software, and have embarked on a large-scale effort to upgrade ERP. The entire



At our India

operations, we have undertaken significant upgrades in our facilities. The Bavla unit underwent an extensive redesign and the addition of special equipments in response to the EDQM observations.

organisation is being put onto a single ERP platform, SAP/HANA. The project is progressing well, and we expect it to complete by the first quarter of FY24. Additionally, we are implementing the Laboratory Information Management System (LIMS) in Switzerland for efficient management of technical instruments, with plans to roll it out to other locations soon.

We have also made substantial investments in several strategic projects, committing a CAPEX of US\$ 69 Mn during the year. This includes a new sophisticated injectable unit facility in France, equipped with state-of-the-art temperature and humidity control chambers. It has been completed, and is about to undergo final qualification. We are optimistic about its operationalisation takeoff soon, supported by a robust pipeline of projects and enthusiastic interest from potential customers. The Switzerland operation is implementing an expansion project for a valued Japanese customer for their Antibody Drug Conjugate

(ADC) project. Furthermore, at our India operation, we have undertaken significant upgrades in existing facilities. The Bavla unit underwent an extensive redesign and the addition of special equipments in response to the EDQM observations. The warehouse at this facility has been technically refurbished and now stands among the best globally. Moreover, we have also added a new QC lab from a German supplier. With this, we have now doubled the capacity of our QC lab, strategically positioning ourselves for expanding production in future.

The Naroda unit has witnessed an excellent year. Apart from an impressive revenue growth, we have improved upon every aspect of its operations. The introduction of highly sophisticated equipment and refurbishments across warehouses and pharma areas positions us to improve margins and operational excellence and drive overall growth.

#### SUSTAINABILITY FOCUS

We are deeply committed to sustainability, embedding it across every aspect of operations. Progressing ahead on this journey, in FY23, we have initiated a project for a purified water plant. This is a technologically advanced plant where the water system is imported from a swiss company, and will secure our operations for the long term. We have also invested in a fully automated effluent treatment plant, surpassing compliance standards and prioritising environmental sustainability for the future. Additionally, our new facility with zero liquid discharge operations is underway and shall soon undergo qualification.

#### AT THE INFLECTION POINT

We believe that imdcal is now at an inflection point. With stronger competencies and an improving market scenario, we expect significant business expansion in the coming years. The challenges faced at Bavla with EDQM observation are nearing resolution. We anticipate in-full production across all our production units at Bavla and Naroda in the near to mid-term. Our strong order book position and a robust new product development pipeline give us the confidence for robust Revenue and EBITDA growth, setting us on a positive trajectory for long-term profitability.

I extend my deepest gratitude to each of you — our shareholders, employees, customers, and partners — for your unwavering support, dedication, and trust. Together, we have surmounted significant hurdles and laid a solid foundation for an exciting future.

Sincerely, JANMEJAY R. VYAS Chairman

19

#### MESSAGE FROM THE GLOBAL MANAGING DIRECTOR

## A year of exceptional progress

Enhancing the overall infrastructure and systems of our Indian facilities remained a key focus during the year. Furthermore, considering the prospects ahead, we have set up an additional facility in France for manufacturing injectables.



#### Dear Shareholders,

Imdcal's journey of transformation and progress continued in FY23. With more than US\$ 69 mn spent during the year and a cumulative US\$ 179 mn in the last three years, we have implemented several improvement and expansion projects at imdcal's global manufacturing locations in India, France and Switzerland. We are now at the cusp of clearing the regulatory hurdles that have affected our financial performance in the last three financial years.

Alongside this, we have maintained a steadfast focus on improving our overall capacity utilisation by targeting small and mid-sized global biotech companies and diversifying our business across new geographies. Furthermore, considering the prospects ahead, we have set up an additional facility in France for manufacturing

injectables and in Switzerland for Antibody Drug Conjugate (ADC) lab which has been completed.

The pursuit of R&D and strengthening the product pipeline continued unabated in FY23. We are happy to close the year with a strong pipeline of 15 molecules in phase III development. Ours has been a Company having a rich legacy of supporting several prominent global innovators and biotech companies in developing and commercialising novel molecules. Today, as the world counts on India for contract research and manufacturing (CRAMS) as well as cost-efficient development of molecules and life saving drugs, we stand better positioned to address them with our reinforced competencies.

We are now at the cusp of clearing the regulatory hurdles that have affected our financial performance in the last three financial years.

#### SCALING OPERATIONAL EXCELLENCE

Enhancing the overall infrastructure and systems of our Indian facilities remained a key focus during the vear.

Naroda Unit 1 underwent significant process overhauls towards enhancing productivity. All old pipeline projects were re-assessed through R&D to stay innovative and aligned with market demands. Two new reactors are also being added to facilitate significant batch sizes and accommodate multipurpose products.

Importantly, the unit successfully manufactured two Key Starting Materials (KSMs) for Tropicamide which will be crucial for the upcoming EDQM audit in the Bavla unit.

At Naroda Unit 2, we refurbished and expanded the private bonded warehouse area, creating ample storage space for materials. The unit further completed various audits, including with esteemed companies like Abbott and SMB International.

The Bavla site underwent significant improvement. We have successfully set up new fully qualified QC lab and stability chambers, doubling the QC facility's capacity. The operationalisation of the MEE plant was a critical milestone and will help improve EHS compliance and operational efficiency.

We completed raw material warehouses, which are adhering to the highest standards, and ensure proper storage and handling. An old unused warehouse has also been converted into a commercial

warehouse, further enhancing storage conditions.

We have also invested in SAP validation, plant maintenance software, and quality software upgrades to streamline operations and maintain high quality standards across all sites. The site is now validating new products for the USA market. such as Indigo Carmine, and completed a 50 MT campaign for Eprosartan.

#### OUTLOOK

The big message that we want to give out is that imdcal is now ready to head into the future. We are leaner and more efficient than before, thanks to new facilities as well as infrastructural upgrades and modernisation at existing ones. This has enhanced our capacities and competencies, positioning us to deliver better value and experiences to our customers while leveraging our advanced technical expertise.

We are proud to have with us experienced leaders who have been instrumental in driving improvement projects and bringing greater agility within the organisation. The strengthened execution team is another key asset that will propel us towards our vision and enable us to seize the many opportunities that lie ahead.

I extend my sincerest thanks to our shareholders, suppliers, and customers for giving us their constant support and motivation through challenging times. Your trust in us gives strength to contribute to a better world by continually introducing better products for improved

treatments. Lastly, I am thankful to my colleagues who have pushed ahead with great resolve to help the organisation navigate through challenges. We understand the expectation that our stakeholders place on us and remain committed to creating value for all going forward.

Warm regards,

#### **ARPIT J. VYAS Global Managing Director**

#### **KEY PERFORMANCE INDICATORS**

### Strong core, sustainable performance

At imdcal, we are inspired to build a sustainable and resilient business that performs consistently irrespective of market cycles. Focused on this, we have strategically deployed capital to strengthen our processes and systems and become future-ready to seize emerging opportunities. The impact is evident in a resilient performance in FY23 characterised by strong revenue growth and healthy operational profitability even in the face of challenges.

#### **Revenue from Operations** (in ₹ crores)

#### ₹ 2.412.9 crores

FY23	2,412.9
FY22	2,140.7
FY21	1,912.0
FY20	2,043.6
FY19	2 058 6

EBITDA	
(in ₹ crores)	
₹ 414.2 crores	

FY23	414.2 <sup>°</sup>
FY22	390.2 <sup>°</sup>
FY21	274.4
FY20	497.6
FY19	551.9

**Cash Earnings per Share** 

> 20.8 21.7 17.7 25.0 27.9

EBITDA	Margin
(in %)	

17.2%	
FY23	1 <b>7.2</b>
FY22	18.2 <sup>^</sup>
FY21	14.3
FY20	24.3
FY19	26.8

#### **Cash Profit**

(in ₹ crores)

#### ₹ 326.0 crores

FY23	326.0	FY23
FY22	337.4	FY22
FY21	253.8	FY21
FY20	408.7	FY20
FY19	449.9	FY19

(in ₹)

₹20.8

Shareholders' Funds	S
---------------------	---

(in ₹ crores)

#### ₹ 5.809.7 crores

FY23	5,809.7
FY22	5,548.9
FY21	5,698.8
FY20	5,715.1
FY19	5,379.1

#### FY23 Performance Highlights

- ◆ DCAL India NCE APIs and Intermediates revenue increased by 53.3% YOY primarily due to increasing supplies of CRAMS commercial molecules from the Bavla site
- DCAL India Quats & Generics revenue is higher by 6.6% compared to that in FY22
- ◆ CARBOGEN AMCIS CRAMS revenue increased by 14.2% YoY in FY23 primarily due to higher supplies of commercial APIs
- ◆ CARBOGEN AMCIS Cholesterol and Vitamin D analogues revenue decreased by 11.7% YoY in FY23 primarily due to lower sales of Vitamin D analogues
- EBITDA margins for the year stood at 17.2% as compared to 18.2% in FY22. Margin compression was on account of lower margins in CARBOGEN AMCIS - Cholesterol & Vitamin D Analogues business due to higher raw materials costs, coupled with overall higher Power and Fuel costs
- ◆ Capital expenditure for FY23 was approximately US\$ 68.8 million, higher than previous year's US\$ 61.2 million

#### Revenue break-up (in ₹ crores) CRAMS - ₹ 1.945.3 crores Marketable Molecules - ₹ 467.6 crores ,510.0 432.4 587.8 533.6 479.6 491.4 FY19 FY20 FY21 FY22 FY23

Note: 'Adjusted for forex loss, SaaS Cost and non-recurring expenses



- ◆ Net Debt excluding lease liabilities was CHF 159.2 million as on March 31, 2023
- In our CRAMS segment, the business pipeline continues to remain strong. We have a robust basket of 15 late phase III molecules, which span antibacterial infection, lymphoma, multiple myeloma, myeloid leukaemia, hypersimplex and gastric-related disease, and 5 of such molecules are in the final stage of development
- The Company is focused on improving its capacity utilisation at its manufacturing facilities by targeting small and mid-sized global biotech companies and diversifying across new geographies
- Due to the current and prospective opportunities, the Company has set up additional development and small scale manufacturing facility in Switzerland and injectable facility in France.
- Our new product development pipeline stands at CHF 121 million as of FY23



## Building imdcal for the next level

For many years, imdcal has maintained an unwavering focus on building an entity, celebrated for its unrivalled expertise and acknowledged by esteemed global pharmaceutical companies, innovators and biotech companies. We are now transforming to become a leaner, efficient, and agile organisation capable of effectively navigating market vagaries and seizing opportunities to outperform.



Manufacturing Infrastructure	26
R&D Excellence	34
Digital Infrastructure	38

## Advancing operational excellence, amplifying outcomes

At imdcal, we have established unparalleled expertise in healthcare solutions manufacturing with world-class facilities accredited by global health agencies & authorities. superior infrastructure and substantial capacities. It enables us to address the demands of global innovators in developing life-saving medicines and drugs.

Over the last couple of vears, we have committed significant CAPEX to scale & strengthen our capabilities and set new benchmarks of excellence. These efforts have resulted in a costefficient organisation, with improved productivity, quality and operational reliability, giving us an edge in the industry.

#### Approved and accredited by global health agencies & authorities











Ministry of Food and Drug Safety



28 Dedicated R&D labs. including HiPo labs

1.150 m<sup>3</sup> Cumulative reactor capacity



#### Our world-class manufacturing infrastructure

Bavla. India Unit 1 To 13 Set up: **1996** 



#### **Key features:**

- Dedicated and multi-purpose API facilities and material plant
- Three multi-purpose development pilot plants
- Intermediate manufacturing, solvent distillation and HiPo API (with DCS controlled automated glove box technology) facilities which is largest in Asia enabling to gain from high margin HIPO opportunity in the Oncology space
- Disinfectant formulation plant for Aerosols. and hard surface disinfectants
- Dedicated staff for manufacturing, QC, QA and engineering support



26 Multi-purpose manufacturing facilities globally



**Cumulative R&D** floor space

#### FY23 upgrades and operational excellence

- Complete revamping of raw material warehouses operations aligned to GMP requirements: set-up new intermediate warehouse supporting 2-8°C and having RLAF for sampling/dispensing along with BSR support (for finished products)
- Pilot Plant added with Swiss make ANFD and Isolators to make dve products
- ◆ Added new QC Lab, new Stability Chambers, a second drier in U6A to make two products at the time
- Renovated Effluent Treatment Plant (ETP) and Multi Effect Evaporator (MEE)
- SAP Validated, plant maintenance software installed, quality software upgraded







#### **Key features:**

- Facilities for APIs, quaternary compounds and fine chemicals
- ◆ ~20 significant products manufactured including Bisacodyl, CPC, Cetrimide and Sodium Pico Sulphate
- ◆ KiloLab reaction capacity (4 X 30-100 L)
- ◆ GMP pilot plant (10 x 250-1,000 L)



Team strength

#### Accredited or inspected:



#### FY23 upgrades and operational excellence initiatives

#### Naroda Unit I

- ◆ Added two reactors: 10KL SS (resulting in increased batch size of several products) and 4KL GLR (allowing multipurpose products because of the material of construction i.e. glass-line)
- ◆ Added near-infrared (NIR) for QC to enable releasing solvents for U1 with optimised costs
- Ordered two ANFDs which will decrease manufacturing timelines
- Improved several processes resulting in enhanced yields
- Implemented better planning, lowering cleaning change over time and increased production time

#### Naroda Unit II

- Refurbished bonded warehouse, introduced Reverse Laminar Air Flow (RLAF) for sampling and access control systems (ongoing) and undertook other upgrades
- Powder processing area Line 1 rebuilt aligned with GMP requirements along with introduction of RLAF and pass boxes
- Optimised processes and trains usage to minimise the cleaning change over
- Switched several projects to single filter-drier, introduced new chiller and a RLAF in the RM warehouse inside U2

#### Bubendorf, Switzerland (Headquarters of CARBOGEN AMCIS) Set up: 2006



365 Team strength

#### Neuland, Switzerland Set up: 2006



142 Team strength

#### Key features:

- Serves for late phase and commercial supply of API
- ◆ cGMP Chromatography to multi 100 Kg scale (including highly potent compounds upto category 4)
- Antibody Drug Conjugate molecules manufacturing
- State-of-the art ADC laboratories and equipped with ERP and LIMS system

#### Accredited or inspected:



#### **Key features:**

- ◆ Group's second site housing laboratories for highly potent compounds development
- Designed to drive CARBOGEN AMCIS' next phase of growth
- Serves for early phase development and rapid API supply (in Kgs) to cGMP
- Strong analytical capabilities equipped with crystallisation laboratory

#### Accredited or inspected:






Ministry of Food and Drug Safety

Drug Safety

#### Aarau, Switzerland



#### Key features:

- Enabled with technology tools such as solidstate analysis, chromatography separation, isolation and analytical capabilities
- Serves for early phase development and rapid API supply (in Kgs) to cGMP
- Strong analytical capabilities and speciality laboratories
- Suitable for chromatography and producthandling facilities

#### Accredited or inspected:



#### 152 Team strength

#### Vionnaz, Switzerland Set up: 2014



**17** Team strength

#### **Key features:**

- Having process development laboratory, a dedicated QC laboratory, two production units fitted with reactors up to 30 L, chromatography, and a freeze dryer for lyophilisation
- Production capabilities to handle gram to kilogram scale
- Equipped to handle HiPo APIs & intermediates – category 3 and 4
- Warhead Linker synthesis for ADCs

#### Accredited or inspected:



#### Manchester, United Kingdom Set up: 2005



#### Riom, France



17\* Team strength

#### Key features:

- Fully integrated into our in-house supply chain for complex APIs
- Specialises in process-research and non-GMP custom synthesis of pharmaceutical intermediates
- Larger capacity (up to 4,500 L) facilitates the production of early phase APIs and large-scale intermediates
- ◆ 25%-regular commercial products, 60%-development of RSM or advance intermediates

#### 81 Team strength

#### **Key features:**

- 10,000 square metre facility for formulation, aseptic filling, cytotoxics, and other highly potent drugs and biologics
- Manufacturing sterile Investigational Medicinal Products (IMPs) based on complex compounds
- Focused on formulation of new products and aseptic drug products of preclinical and clinical batches in vials, pre-filled syringes, liquid or freeze- dried form

#### Accredited or inspected:



#### Saint-Beauzire, France Set up: 2023



#### **Key features:**

- Commercialised a new state-of-the-art facility in Saint-Beauzire focused on dedicated manufacturing of sterile liquid drug products
- This facility increases product development and manufacturing capacity for liquid and freeze-dried products for pre-clinical and clinical trials as well as small scale commercial use
- This 9,500 m<sup>2</sup> facility will be home to approximately 100 highly-skilled employees and create 50 new jobs throughout 2023

**95** Team strength

#### The all-inclusive facility contains:

- ◆ 2 Research and Development Laboratories
- 2 Quality Control Laboratories: microbiology, physical & bio-chemical
- 2 manufacturing suites offering both liquid and lyophilized finished drug product
- ◆ Comprehensive utility services
- State-of-the-art equipment with the ability to add project or client specific upgrades for bespoke manufacturing
- Automated visual inspection

#### Veenendaal, The Netherlands Set up: 2007



88 Team strength

#### Shanghai, China Set up: 2010



**131** Team strength

#### **Key features:**

- Manufacturing, marketing, and distributing Vitamin D analogues, Vitamin D2, Cholesterol, and Lanolin derivatives
- Large scale dedicated Cholesterol production facility
- Complete control over supply chain with in-house manufacturing

#### Upgrades:

A new setup of R&D centre and capacity for calcifediol are being planned

#### Accredited or inspected:









#### **Key features:**

- Fully self-supporting GMP compliant development and large-scale manufacturing of raw materials, intermediates, API, and highly potent chemicals up to category 3
- ◆ 13 reactors, segregated into 4 separate suites with capacities from 500-8,000 L
- Dedicated analytical and QC capability, with fully qualified process control and monitoring systems
- On-site bulk solvent storage and waste treatment facilities

#### **R&D EXCELLENCE**

## Unleashing innovation with end-to-end capabilities

At imdcal, we combine cutting-edge technology with scientific expertise to drive breakthrough discoveries and pioneer advancements in medical treatments, supported by a dedicated team that relentlessly explores new frontiers. We also assist in setting up manufacturing processes, conducting clinical trials, commercial manufacturing, and supplying APIs. Our end-to-end capabilities make us a preferred global outsourcing partner, as we guide clients through every stage of the complex drug development process with flexibility and innovation.

#### **R&D** competencies

Our R&D efforts are focused on supporting customers in filing New Drug applications primarily in key therapeutic areas like oncology, endocrinology, rare diseases and orphan applications. This involves optimising time-to-market and enhancing supply chain sustainability. Our capabilities extend to manufacturing APIs, complex starting materials and intermediates, propelling our customers' scientific breakthroughs. Moreover, we continue to support treating all diseases in other therapeutic areas. We are committed to innovative advancement in our own portfolio, exemplified by the progress of Calcifediol over classical vitamin D3 (cholecalciferol).

Further, we undertake collaborations with companies to explore New Chemical Entities which are yielding promising results with the potential to revolutionise well-being.

#### **Strengthening R&D capabilities**

In FY23, we maintained our commitment to innovation, customer-centric solutions, and breakthrough treatments. Our R&D pipeline is at the highest level ever, both in terms of projects and diversity of client base.

This year, we have fortified our R&D prowess with the completion, qualification, and certification of a sophisticated fill-and-finish facility in France. Having two manufacturing lines, it is serving several European customers with challenging formulations. It has the capability to formulate any kind of sterile liquid form, spanning vial size from 2R to 100R. Its versatility allows a seamless transition from vials to Pre Filled Syringes, offering customers diverse therapeutics strategy options.



#### **Our R&D expertise**

We have 28 dedicated R&D facilities having rich intellectual property and a team of professional scientists with multi-decade experience.

#### Our product development expertise



Cumulative molecules commercialised



Cumulative phase III molecules



Dedicated R&D and HiPo labs

950

Dedicated team working in R&D



Technical team holding Ph.D's and equivalent qualifications

#### 7,500 m<sup>2</sup>

R&D space at Switzerland, Manchester and Bavla

#### **STATE OF**

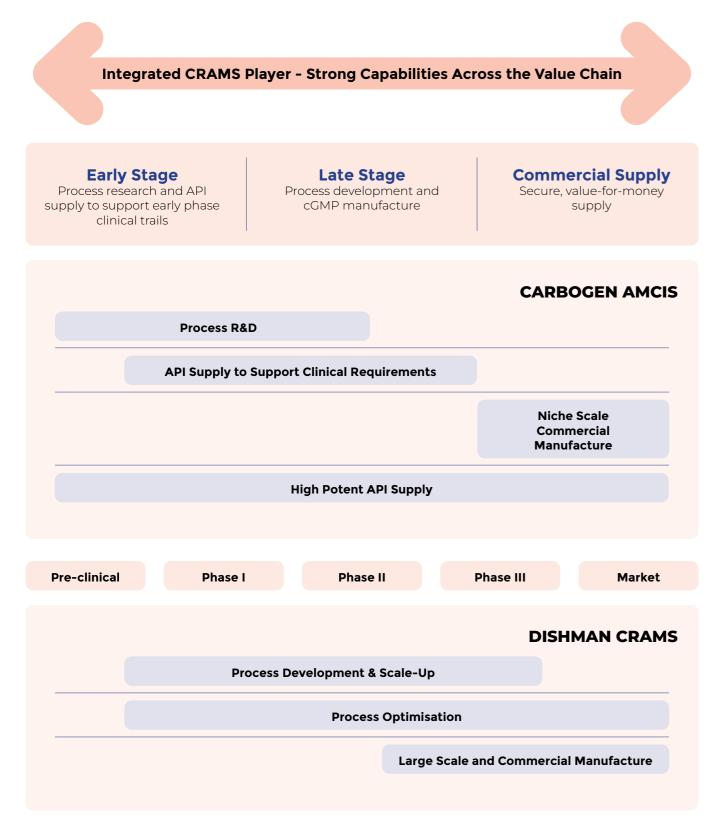
HiPo facility at Bavla

**THE ART** 

#### **R&D EXCELLENCE**

#### Catalysing drug development success with value chain play

We are a one-stop partner for solutions encompassing R&D, process development, and commercial production, and have expertise in ensuring seamless process and technology transfer from the laboratory to the production plant. Our integrated approach streamlines the drug development journey, allowing for cost and time efficient collaboration, and contributing to our client's success.



#### **CARBOGEN AMCIS**

Strong Research Capabilities

#### 0


Focused on supporting the development process, from bench to the market


#### 2

Process Research and Development for the supply of pre-clinical studies, clinical trials and commercial use

- ♦ Process R&D
- API supply to support clinical requirements
- Niche scale, commercial manufacturing

#### Operations in Switzerland, UK, France, China and the Netherlands





formidable entity within the worldwide CRAMS scenario, striving to make a positive impact on global healthcare

#### Dishman India

Robust Manufacturing Capabilities

#### 0

Large dedicated R&D centre with multiple shift R&D operations

#### 2

Multi-purpose and dedicated production facilities for APIs and Intermediates

#### 3

Dedicated API manufacturing capacities

- Process development & Scale-Up
- ◆ Process optimisation
- Large scale, commercial manufacturing

**DIGITAL INFRASTRUCTURE** 

## Infusing technology into cutting-edge science

In a world with rising complexities and surging input costs, we recognise the need to be more efficient, leaner and agile. We have embarked on a digital transformation project to streamline processes and drive efficiencies through automation. It will enable us to expedite turnaround, reduce resource usage and effectively manage rising data volumes across our global operations, besides reinforcing our competitiveness as a valued partner and unlocking value creation potential for all stakeholders.

#### **Modernising infrastructure**

As a part of continuous improvement, we have migrated our ERP infrastructure to the Cloud, alongside establishing a disaster recovery (DR) site in a different seismic zone. A comprehensive upgrade of several instruments for analytical functions was undertaken to ensure seamless operations. In our commitment to performance, security, and stability, we replaced all obsolete endpoints with modern counterparts. We have also integrated Wi-Fi connectivity at strategic plant locations, enabling secure mobile access to information. Upholding the highest standards of security, we are regularly performing Vulnerability Assessment and Penetration Testing (VAPT) to fortify our network and infrastructure.

#### **Optimising processes with SAP**

In pursuit of comprehensive data digitisation and organisation-wide software alignment, we have successfully deployed SAP SuccessFactors (an HRMS solution) across our Carbogen Subsidiary, building upon its prior integration in Indian operations. We are in the process of SAP S4 HANA implementation as a base ERP system for CARBOGEN AMCIS Group. It will drive synergy within the group, enable capitalising geographic-specific advantages (pricing and resource utilisation) and facilitate consolidated and accurate information for swift group-level reporting.

In Indian operations, we have validated the ERP system with stringent pharmaceutical guidelines and introduced Training Management System for SOP familiarisation. We are concurrently embarking on initiatives such as the Warehouse Management System for improved material trackability and SAP Plant Management for the maintenance of diverse assets across our locations.

#### LIMS for technical instrument

We are implementing the Laboratory Information Management System (LIMS) at our Switzerland facility. It will help in better managing technical instruments. The module will be steadily implemented across our worldwide operations.

#### Key projects pursued:

Cloud migration of ERP

2 Analytical instrument upgrade

**3** Wi-Fi connectivity at plant

**4** SAP S4 HANA

5

0

Warehouse Management System

6 SAP Plant Maintenance



## Business segment review

We have established core competencies across both of our core business areas, enabling us to attain a strong market position and deliver exceptional performance. The unique value proposition we offer sets us apart in the industry and resonates strongly with our customers. We are taking strategic actions and exploring new opportunities to fortify our competitive position and remain ahead of the curve.



Contract Research and Manufacturing Services (CRAMS) 42 Marketable Molecules 43

#### **CORE BUSINESS SEGMENT REVIEW**

## **Delivering top**notch solutions

#### CRAMS

Contract Research and Manufacturing (CRAMS) is imdcal's mainstay.

As an integrated CRAMS company, our presence spans the entire value chain, encompassing early-stage process research to late-stage clinical and commercial manufacturing. Our customerfocused strategy revolves around deploying top-tier personnel and exceptional infrastructure and resources to address intricate challenges encountered throughout diverse phases of drug development, providing tailor-made solutions accordingly. Moreover, upon the approval of groundbreaking molecules, we actively pursue the potential for long-term, extensive commercial supply partnerships.

Through our CRAMS offerings, we facilitate drug innovators worldwide in researching, developing, and commercialising novel drug molecules at various stages of their developmental journey. Additionally, as an organisation, our goal is to collaborate with global pharmaceutical innovators and biotechnology companies to combat diseases and advance healthcare for all of humanity.

#### **CRAMS EBITDA Margin**




1.945.3

1.649.3

#### **CRAMS** Revenue

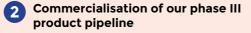






#### **Growth Drivers**

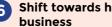
Good number of niche APIs for development projects



3 Additional business for oncology and other highly potent compounds

A Increase in lab development capabilities

5 Higher capacity utilisations of facilities, especially Shanghai facility



6 Shift towards higher margin

#### 2 Marketable Molecules

Marketable Molecules comprises multiple subcategories such as Specialty Chemicals, Vitamins and Analogues, Disinfectants, and Generic APIs.

#### Speciality Chemicals

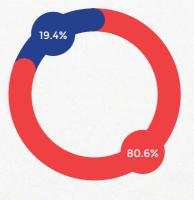
Our expertise lies in the production and distribution of intermediates, fine chemicals, and a variety of pharmaceutical and cosmeticrelated products. Leveraging our deep domain knowledge, we have successfully expanded into creating high-purity solid Quats, Phosphoranes, and Wittig reagents based on ammonium and phosphonium.



#### **2** Vitamins and Analogues

Our progression in this field has seen a shift from formulating low-margin Vitamin D products to designing analogues that offer significantly higher margins. This strategic shift has led us to produce concentrated Vitamin D analogues that have a remarkably broader range of applications.

#### FY23 Revenue-Mix



Marketable Molecules

CRAMS

FY22

#### **3** Generic APIs and Disinfectants

Our future plans encompass the development and manufacturing of specialised generic APIs. Simultaneously, we are working on the creation of specific generic molecules that hold substantial promise in terms of profitability. Apart from APIs we are actively manufacturing a diverse range of disinfectants and working towards developing the next generation of antiseptic and disinfectant formulations.

#### Marketable Molecules EBITDA Margin (in %)

FY23	13.0
FY22	20.1

#### Marketable Molecules Revenue

(in ₹ crores)

FY23	467.6
FY22	491.4



## Driving ESG excelence

The world is evolving fast with growing challenges around climate change, geopolitical tensions and cybersecurity among others. This has thrown open heightened risks related to Environment, Social and Governance factors, impacting the performance or long-term resilience of businesses. At imdcal, we are confident of effectively navigating the dynamic operating environment, having implemented global best practices. Over the past few years, we have committed significant capital outlay towards various sustainability related initiatives which gives us confidence in our long-term growth.





Enviornment	46
Social: People	48
Social: Customer Satisfaction	52
Social: Corporate Social Responsibility	54
Governance: Board of Directors	56
Governance: Global Leadership Team	58
Governance: Practises	60

#### ENVIRONMENT

### Progressing to a Sustainable Future

We are committed to environmental protection across all operations, aiming for continuous improvement to make our operations sustainable and resilient. We ensure our operations meet all regulatory requirements, and emphasise on reducing both direct (emissions) and indirect (eco-balance) environmental impact through 'Green Chemistry' process optimisation.

#### Implementing sustainable practices

We have in place various standard operating procedures (SOPs), guidelines and policies for Safety, Health and Environment (SHE). We continually identify significant environmental aspects and conduct safety, customer and environmental audits. Our Safety & Environment Management Program effectively mitigates risks and environmental aspects.

Our commitment extends to pursuing world-class operational excellence in Process Safety Management (PSM) supported by internal capabilities and an inhouse team of experts. Our PSM program ensures proactive identification, evaluation and mitigation or prevention of chemical releases from failures in processes, procedures or equipment. Process Hazard Analysis (PHA) at various plants is being carried out to reduce process safety risks. Our PSM covers the 14 elements required as per the standards.

#### **Product stewardship**

We ensure that all our products and processes are developed in strict alignment with various local and international standards, ensuring the health and safety of workers as well as minimising the impact on the environment. This is achieved by conducting risk assessments, aimed at recognising potential hazards and comprehensively analysing the potential outcomes in the event of their occurrence.

#### **Effectively managing wastes**

Our commitment to responsible waste management is exemplified through our strict adherence to a zerodischarge approach for wastewater. We ensure this by implementing a series of treatments including the integration of a stripper system, multiple effect evaporator (MEE), and atmospheric thermal fluid dryer (ATFD) for concentrated effluent streams. In a strategic move, we are investing **₹47 crores** to upgrade to a modern and fully automated effluent treatment plant and MEE. For dilute stream effluents, we have integrated advanced solutions including a biological effluent treatment system, tertiary treatment, a twostage reverse osmosis System, and a MEE. We further ensure the safe disposal of all types of solid and liquid waste, ensuring zero harm to the environment and compliance with all norms and regulations.

#### **Protecting biodiversity**

We have transitioned various hazardous processes and chemicals to non-hazardous alternatives through comprehensive analysis via Process Safety Information (PSI), Process Hazard Analysis (PHA), and Hazard and Operability (HAZOP) studies. Moreover, we actively provide recommendations and track the Corrective and Preventive Action (CAPA) sheet to ensure closure. Further, we have undertaken significant tree plantation to increase the green cover at the site.

#### **SOCIAL: PEOPLE**

# Fostering a culture of excellence and exceptional performance

Our talented people are key to helping us support customers in creating a better world through life-saving healthcare solutions. We foster an inclusive work culture and encourage ongoing development to ignite their passion and innovative thinking and align them to imdcal's values. We strive to continually implement best practices, prioritise safety and well-being and promote diversity and inclusion to strengthen our reputation as an employer of choice and attract best future-ready talent.



#### Inspiring learning and innovation

As we seek to develop superior healthcare solutions for our customers, continued enhancement in our people's intellect is critical. We ensure this by encouraging our people to regularly attend various internal and external training sessions to keep them updated with the latest industry trends, technological advancements, safety and overall best industry practices.

Further, considering analytics crucial for process research and manufacturing, we prioritise understanding of reactions. We ensure this by maintaining a 1:2 ratio of chemists to analysts and equipping them with necessary tools.

#### Raising the bar of health, safety and well-being

We are committed to the health & safety of our employees and their families as well as business continuity to safeguard stakeholders' interests. This is ensured by providing a safe workplace where every individual shares responsibility. Health and safety considerations are integral to our business decisions, with ongoing SHE performance measurement and reporting.

Our safety measures include fire detection and protection system at the site, conducting mock drills, third-party training on first aid and emergency response and ensuring 100% PPE compliance. We also have an in-house medical facility at site for pre-employment and periodical medical check-ups and also conduct regular health checkups based on occupational needs. Additionally, we conduct intensive QHSE training programs for all employee and contractor employees. A revised QHSE policy was introduced, reflecting our proactiveness in identifying and implementing occupational health hazards, safety and environmental aspects.

Further, we encourage the participation of employees in Safety Committee meetings and observe National Safety Day / Week and Fire Service Day to reinforce safety culture. Independent safety audits are conducted at regular intervals by thirdparty and in-house cross-functional teams.





Talented and skilled employees

950

People deployed in R&D function

50%

Technical team holding PhDs



International Day of Yoga celebration at imdcal

#### **SOCIAL: PEOPLE**





Blood Donation Camp at imdcal

#### **Promoting diversity and inclusion**

At imdcal, we have successfully built a multi-generational, multi-cultural and multi-locational gender diverse workforce led by our policies that discourages any kind of discrimination. This has enabled us to bring together people with different cultures, ideas and perspectives, driving creativity and innovation.



Women's Day celebration at imdcal



Employee Appreciation Event at imdcal

#### LUCIE **Marketing Manager**

"I have the responsibility to ensure our brand messaging and corporate identity is consistent across all marketing channels. I love my job for so many reasons but above all I appreciate the family-like culture, cultural diversity and that you're recognised for your contribution."

#### THOMAS Senior Head of Key Account Services

"Our mission is to expand the relationships with our customers by continuously proposing and elaborating solutions that meet the project objectives. I'm very proud of my team and it's motivating to see the achievments we make together on a day-today basis."

#### GEURT

#### **Finance Employee**

"As a Financial Assistant I'm responsible for the administrative processes and making sure it's done on time and without errors. It's motivating to work for a company that creates a family-like atmosphere in spite of its size and ever-increasing professionalism.""

#### SCOTT MILLER Senior Scientific Advisor

"My mission is to support the establishment and enhancement of new services, as well as to advise on scientific and project topics. The company's impressive scientific strength, service flexibility and customer focus convinced me to join the company in 2012."

#### FABIAN **Chemist Quality Assurance**

"I have the opportunity to be involved in many different operations and projects which enables me to see how the company functions in total. We all work tirelessly together to achieve a common goal: to be the reliable partner our customers deserve.""

#### IMANUEL **IT Manager**

"What interests me about this role is the opportunity to be in a leadership position where I can create a good working environment for my team – from Bubendorf, we are able to collaborate locally as well as globally, thanks to our networks."



#### SOCIAL: CUSTOMER SATISFACTION

## Putting customer success and delight at the forefront

At imdcal, we have a rich legacy of delivering and exceeding the expectations of our customers. With our ability to address their needs rapidly, cost-effectively and in adherence with specification and regulatory requirements, we have in many ways contributed to their success. We are trusted partners to leading global customers as evident in long-term relations and repeat business.

Faster and cost-effective execution

**Our unique** Diverse competencies value and ability to proposition meet evolving to needs customers

End-to-end support across entire drug life cycle

Local representation and local support

#### Excellence delivered to customers globally



#### Leading pharmaceutical giant

"We have found DCAL to be reliable stewards of our complex, high-potency projects. Their teams function as an extension of our own internal teams, not just developing and executing processes with care and depth of knowledge, but their robust project management, analytical, and quality systems reassure us of a solid data package for the material delivered."

#### **Multinational conglomerate**

"Our partnership with Dishman has gone from strength to strength, with the focus on supply of critical medicines to patients worldwide being the ultimate ambition. The knowledge, expertise and commitment to safety, quality and reliability of all Dishman personnel ensures this ambition is achieved consistently."



#### European client

"Flexibility, good delivery performance, transparency and many years of experience in the CDMO environment qualify Dishman as a reliable, customer-oriented partner for complex molecules and synthesis."

#### **European client**

"Customer Centric Company, problem-solving attitude, results-driven culture and flexibility are salient features of Dishman that make them a reliable partner to work with."

#### German multinational operating in more than 25 countries

"We highly appreciate Dishman's cooperation with us. For years we have been working with them at the CIS markets, offering the APIs manufactured at Dishman to all our customers. 2020 was a challenging year for us due to the worldwide COVID-19 situation, and we faced the EDQM issue at the factory. Despite the obstacles we faced, we managed to find the solutions mutually applicable. We hope to have an enduring business with Dishman."



#### Pharmaceutical Company

"We have been conducting business with Dishman Carbogen for a few years now, leading to significant and remarkable success. We treat Dishman Carbogen as respectful and reliable partners who offer excellent service and careful attention to business partners. We look forward to a long-standing collaboration with Dishman Carbogen."

#### **Pharmaceutical Company**

"We have enjoyed a long and mutually beneficial relationship with DCAL. We have built strong relationships with its members, which in turn have led to many years of cooperation with each other. DCAL's forward-thinking and progressive attitude makes them a great API manufacturer to work with. The team is always ready to help and advise. We understand and appreciate the quality of APIs supplied by DCAL and thank them for their support. We look forward to working with them for many more years to come."



#### **SOUTH-EAST ASIA**

#### **Taiwanese customer**

"We are very satisfied with the overall working experience with Dishman. Thank you for your kind support."

#### South Korean pharmaceutical major

"We are very satisfied with the quality of products, support for documents, and prompt response and actions from DCAL. We are impressed by the seamless manner in which DCAL conducts business and would like to express our appreciation for the Company's excellent service of more than 10 years to us."

#### Malaysian speciality and industrial chemical company

"We have been working with Dishman Carbogen for three years now. Throughout our association, we have been satisfied with their overall performance, product quality and reliability of supply and shipments. In addition, communication enquiries and technical support from the Dishman marketing team have always been fast and effective."

#### SOCIAL: CORPORATE SOCIAL RESPONSIBILITY

## Inspiring positive impact, transforming communities

**₹25 LAKHS** 

At imdcal, we believe in making prosperity scalable through our social actions around education and healthcare. We remain committed to empowering communities and bringing meaningful positive change in their lives for an equitable and inclusive growth.

Voluntary CSR spend in FY23

#### Education

We deeply understand that the advancement of our society and the progress of its members are inherently intertwined with education. Therefore, we consider it our duty to facilitate access to high-quality education and learning resources, particularly in areas and for individuals who have been unable to seize the opportunities available through mainstream channels.

In line with this commitment, we have actively participated in the initiatives of YUVA Unstoppable, an NGO that works to facilitate the education of economically weaker sections of society through its True Hero and Evolution Project. Our collaborations with them also encompass initiatives such as the digitisation of schools and the development of smart classrooms. Through the Shree Rajput Kelavani Sahayak Mandal, the Company has established a school and hostels in tribal areas. Additionally, the Company has facilitated a computer training centre aimed at empowering young girls in the tribal regions of the Banaskantha district. We are also working in collaboration with the Shri Sagar Education and Charitable Trust, contributing to the project of constructing a primary school. Our aspiration is that these endeavours will serve as catalysts for the economic and social growth of the region's youth.

Furthermore, our collaboration extends to Sri Sathya Sai Vidya Mandir in Rajkot. Through this partnership, we are diligently working towards establishing and adopting schools that pave the way for students to engage in and complete their education.







To champion the causes of formal and vocational education, women's empowerment, and youth wellbeing, we have forged a partnership with the Shree Shraddha Education & Charitable Trust. Together, we aspire to make meaningful contributions to these vital areas of societal development.

#### Healthcare

Our profound dedication lies in the pursuit of extending accessible and top-notch healthcare to all strata of society. Aligned with this objective, we have been actively involved in supporting the Sri Sathya Sai Heart Hospital, run by Prashant Medical Services and Research Foundation, to provide free medical aid to those in need. Through collaborative efforts, we have facilitated the implementation of a program enabling the hospital to offer cost-free medical services, specifically paediatric heart surgeries, to young patients in need.

Furthermore, our commitment extends to our engagement with the Naroda Industries Association Hospital Charitable Trust and the Karunamati Jivdaya Foundation. These partnerships reflect our continued support for healthcare initiatives, as we collectively strive to ensure comprehensive health services for the well-being of the community. Additionally, we have collaborated with the Shri Harihar Maharaj Charitable Trust to provide medical services at highly affordable rates to the general public, especially those from middle and lower socio-economic strata of society.

#### **GOVERNANCE: BOARD OF DIRECTORS**

## Giving direction to imdcal's vision



MR. JANMEJAY R. VYAS Chairman 



MRS. DEOHOOTI J. VYAS Whole-Time Director



MR. ARPIT J. VYAS **Global Managing Director** (C) (R)



MR. SANJAY S. MAJMUDAR Independent Director 



MR. ASHOK C. GANDHI Independent Director (A) (N) (S)

MS. MAITRI K. MEHTA

Independent Director



MR. SUBIR KUMAR DAS Independent Director (A) (N)

#### **BOARD COMMITTEES**

- A: Audit
- R: Risk Management
- N: Nomination and Remuneration



MR. RAJENDRA S. SHAH Independent Director

#### S: Stakeholders Relationship

C: Corporate Social Responsibility

**KEY** 

Chairperson O Member

#### MR. JANMEJAY R. VYAS Chairman

Mr. Vyas is the founding Chairman of the Dishman group, incorporated in 1983 with 19 subsidiaries worldwide. He heads the company's R&D and production functions for over 30 years and is also engaged in marketing inhouse technologies, products, research, and production capabilities domestically and internationally. He has been leading globalisation activities for more than 30 years. In addition, he has successfully led and negotiated several contract research proposals, long-term manufacturing and supply contracts with clients in Japan, the USA, and Europe.

His emphasis on quality and adherence to international manufacturing standards ensured all Dishman facilities were set up as per international standards. In addition, he has been instrumental in the acquisition of several researchoriented companies, including CARBOGEN AMCIS and Vitamin D business in the Netherlands.

#### MRS. DEOHOOTI J. VYAS Whole-Time Director

Mrs. Vyas holds a Bachelor's Degree in Science. She has vast experience in the field of Administration and Human Resource Development. She has been associated with the company for a long time and has been instrumental in strategic decision-making in the Company's HR policies.

#### MR. ARPIT J. VYAS **Global Managing Director**

Mr. Vyas has completed his Chemical Engineering degree from the University of Aston. Birmingham, and has vast experience in marketing. He was first appointed as an Additional Director of the erstwhile DPCL and as a Whole-time Director later in 2009. He was promoted as the Managing Director of the Company in May 2013

while heading the CFO's office, momentarily. He has been acting as the Global Managing Director since November 2018. He has been instrumental in the strategic decision-making processes, marketing policies, and the overall operation of the company's facilities worldwide. He is entirely in charge of corporate functions such as finance, legal, IT, marketing, sales, etcetera.

#### MR. SANJAY S. MAJMUDAR Independent Director

Mr Sanjay Majmudar is a Practising Chartered Accountant since 1986, being Proprietor of M/s. Sanjay Majmudar & Associates, and a Partner in M/s. Parikh & Majmudar, Chartered Accountants: based out of Ahmedabad, India.

He is a FCA; LLB; FINAL C.S. by Qualification and had a bright academic record (eighth rank in India in CA final and first rank in Gujarat University in B.Com). His areas of expertise include Corporate Laws like Company Law, FEMA, SEBI and Securities laws, etc;, Mergers and Acquisitions; International Taxation and Cross Border Structuring; Transfer Pricing; Corporate Finance and Syndication; Equity and Capital Markets; Investor Relations and Corporate Governance; Business Restructuring and Reorganization etc.

#### MR. ASHOK C. GANDHI Independent Director

Mr. Gandhi has broad and rich experience as a Senior Advocate. He is also a Partner with M/s. C. C. Gandhi & Co., Advocates, which is an eminent and reputed firm based in Gujarat. He has extensive experience and expertise in the field of Corporate Law. Currently, he holds the position of Trustee in various Trusts having benevolent objects. He is also a Member and President of multiple Societies and Committees.

#### MR. RAJENDRA S. SHAH Independent Director

Mr. Shah is a Mechanical Engineer and the Chairman of Harsha Engineers International Limited,

which commenced operations in 1972 and manufactures bearing cages of any material and auto components.

He is recognised as the "Best Entrepreneur 2001" by the Ahmedabad Management Association, Ahmedabad. He is serving as a President of the Society for The Welfare of The Mentally Retarded, a parent organisation working for Welfare of Mentally Challenged Children, and running under the name "AASTHA" - a vocational rehabilitation centre for mentally challenged persons having age above 21 years.

#### MR. SUBIR KUMAR DAS Independent Director

Mr. Das has over 36 years of commercial banking experience, superannuated as Chief General Manager from Bank of Baroda. He was also an Advisor to the Chairman, Bank of Baroda, for HR matters. After superannuation from Bank, Mr. Das was an Advisor and Faculty with Mckinsey & Company in HR and Business Process reengineering areas in the BFSI segment for four years. Mr. Das is a regular guest faculty in NIBM Pune and other management institutes. He conducts various sessions on Managing Change, Innovation, HR management, and Leadership. He is an MBA, MSc., and CAIIB.

#### MS. MAITRI K. MEHTA Independent Director

Ms. Maitri K. Mehta serves as an Independent Director of the Company from 1st April 2019. A Cost Accountant by profession, she also holds a Master's Degree in Business Administration specialising in Finance. She has experience of over 15 years as a Practising Cost Accountant. She is also a partner of the firm M/s. Kiran J Mehta & Co., Cost Accountants. She is also a fellow member of the Insurance Institute of India (FIII-Life). She is proficient in the field of Cost and Management Accountancy.

#### **GOVERNANCE: GLOBAL LEADERSHIP TEAM**

## **Decisive and** passionate leadership

Our leadership team comprises distinguished and extensively experienced professionals from across the globe. Their competencies and resolute commitment are infusing a new vitality into the organisation. Over the last few years, leading from the front, they have helped adopt global best practices, guiding the Company through challenging times and preparing it for an ascent to greater heights of success. With a seamless fusion of wisdom and dynamism, they are steering imdcal towards innovation, growth, and accomplishment, reflecting their remarkable leadership and assuring our continued success.



**ARPIT J. VYAS Global Managing** Director



HARSHIL DALAL **Global Chief Financial Officer** 



PASCAL VILLEMAGNE **CEO - CARBOGEN AMCIS** 



STEPHAN FRITSCHI, PH.D. **Executive Vice President -Operation - CARBOGEN AMCIS** 



ALAN FISCHER, PH.D. Vice President - Innovation and M&A - CARBOGEN AMCIS



**ROBERT J EIJKMAN Director of Operations** Netherlands



MARTIN SCHNEIDER, PH.D. **Director Quality & ESH** CARBOGEN AMCIS





**PAOLO ARMANINO Chief Operating Officer India** 



DIETER THÜER **Global Head HR** 



#### **GOVERNANCE: PRACTICES**

## Empowering long-term success with responsible governance

#### **Governance and ethical practices**

At imdcal, we strive to maintain highest standards of corporate governance and compliance supported by multiple policies including for ethical practices. anti-corruption, anti-bribery, whistleblower, etc. Over the last few years, we have put in place several checks and processes to further strengthen our governance practices and protect the interest of all stakeholders. We also have brought in Board independence, with five out of eight Directors being independent.

#### **Board with diverse competencies**

Our Board comprises individuals who bring a wealth of expertise across diverse skills areas. With their collective knowledge and experience, they help the organisation take important strategic decisions and drive our long-term success. Our Board comprises both seasoned leaders with rich experience as well as younger members who bring in a fresh perspective.

12

06

**Board meetings** during FY23

**Board Committee** meetings during FY23

#### 92%

Overall attendance rate at Board meetings

#### 97%

**Overall attendance rate at Board** Committee meetings

#### **Board skill areas**

MR. JANMEJAY R. VYAS	123456789
MRS. DEOHOOTI J. VYAS	12345678
MR. ARPIT J. VYAS	123456789
MR. SANJAY S. MAJMUDAR	12345678
MR. ASHOK C. GANDHI	12345678
MR. SUBIR KUMAR DAS	12345678
MR. RAJENDRA S. SHAH	12345678
MS. MAITRI K. MEHTA	12345678

#### Knowledge

Understand the Company's businesses, policies and culture (including the Mission, Vision and Values), major risks/threats and potential opportunities and knowledge of the industry in which the Company operates.

#### 2 Behavioural skills

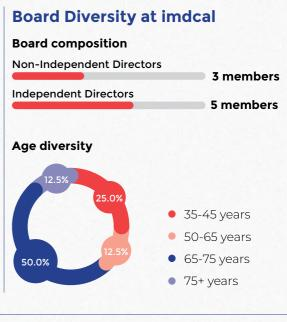
Attributes and competencies to use their knowledge and skills to contribute effectively to the growth of the Company.

#### **Experience in managing** large corporations

Experience in leading and managing large corporations and have an understanding of the business environment, complex business processes, strategic planning, risk management, etc. Also, possess experience in driving growth through acquisitions and other integration plans with the ability to evaluate opportunities that are in line with the Company's strategy.

#### 4 Business leadership

Leadership experience including in the areas of Business Strategy, Administration, Decision Making and guiding the Company and its senior management towards its vision and values.



#### **5** Financial management skills

Experience in financial management of large corporations with understanding of capital allocation & funding and financial reporting processes.

#### 6 Global landscape

Experience in driving business success in markets around the world, with an understanding of diverse business environments, economic conditions, cultures, and regulatory frameworks, and a broad perspective on global market opportunities.

#### 7 Knowledge of governance and law

Understanding of the legal ecosystem within which the Company operates and possess knowledge on matters of regulatory compliance, governance, internal controls.

#### 8 Knowledge of technology and innovation

Understanding of emerging trends in technology and innovation that may have an impact on the business and have the ability to guide necessary interventions that can be utilised in making the business more competitive and sustainable.

#### 9 Sales and marketing

Experience in developing strategies to grow sales and market share, build brand awareness and thereby enhance enterprise value.

#### MD&A

## Management Discussion and **Analysis Report**

#### **Economic Overview Global Economy**

The global economy is estimated to have grown by 3.4% in 2022 mainly weighed down by the Russia-Ukraine war and the resultant cost of living crisis. The Russian invasion of Ukraine disrupted the global supply chain leading to a steep surge in commodity and fuel cost, triggering an energy crisis and hampering economic activity. Global trade declined due to softening demand and continued supply chain challenges. The US Federal Reserve's aggressive monetary tightening and rate hikes by the European Central Bank to tackle soaring inflation led to a decline in business and consumer confidence and negatively impacted investment and economic activity. China's economy grew at a slower rate due to frequent lockdowns and zero-tolerance COVID-19 policies adopted by the government as well as due to stress in the Chinese property market and disruptions in global supply chains.

The global economy is expected to slow down to 2.8%<sup>1</sup> in 2023 due to the aggressive monetary policy tightening adopted by central banks to curb inflation as a result of ongoing war between Russia and Ukraine. Aggressive monetary policy tightening, deteriorating financial conditions, and declining confidence continue to cast a shadow over the economy. Rising fiscal uncertainty may keep developing countries in a downward spiral of low investment, slow growth, and debt accumulation. However, strong labour markets and wage growth might support consumer demand while easing supply chain disruptions could help to bring down inflation and limit the need for more monetary tightening. Resilient demand in the US and Europe, easing energy costs and increasing economic activity in China could act as major tailwinds for growth. Policymakers need to strike a balance between growth and inflation to enable the economies to navigate through this crisis and support an inclusive and sustainable recovery.

#### Indian Economy

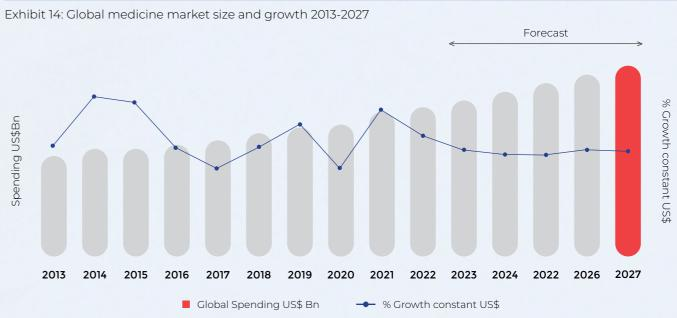
The Indian economy has been relatively resilient despite challenging external macroeconomic conditions and grew by 7.2% in FY23 on the back of strong domestic demand supported by robust consumer spending and higher public investment. Investment activity witnessed momentum on the back of the Government's sustained capex push, improved corporate and banking sector balance sheets and buoyant private consumption. While the services, agriculture and construction sectors witnessed decent growth, declining demand, higher input costs and a shift in consumer spending from goods to services weighed on the manufacturing sector. The growth momentum was evident from the sustained growth in GST collections, electronic toll collections and volume of E-way bills generated. However, elevated inflationary pressures resulted in RBI hiking policy rates thus capping growth prospects. Although service exports stayed strong, slowing global demand restrained India's growth in merchandise exports, which restrained the country's overall export growth.



According to IMF estimates, the Indian economy is expected to grow by 5.9%<sup>1</sup> in FY24 on the back of slowdown in global economy, lagged impact of the monetary policy tightening, heightened uncertainty, and slower consumption growth. Rising borrowing costs, slower wage growth, and ongoing fiscal consolidation could impact consumption while aggravating financial sector turmoil in the US and Europe could impact emerging market assets and trigger capital outflows putting pressure on the Indian rupee. Moreover, increase in inflation due to higher food or fuel prices could necessitate further rate hikes and weigh on domestic demand. However, improving balance sheets of corporates, increasing capacity utilization rate in the manufacturing sector, and favourable government policies that encourage business activity, such as production linked incentives (PLI) schemes, rationalizing customs duty on intermediate inputs, developing a master plan for logistics development, streamlining business regulations, and accelerating public infrastructure development could boost private investment and improve the outlook for overall growth. Although core inflation is still high, it is anticipated that slowing consumption growth, easing global commodity prices, and the lag impact of monetary policy tightening could bring headline inflation within the RBI's target range.

The Indian economy has been relatively resilient despite challenging external macroeconomic conditions and grew by 7.2% in FY23

The global medicine market - using invoice price levels is expected to grow 3-6% CAGR through 2027 to about US\$1.9Trillion



<sup>1</sup> IMF World Economic Outlook Update, April 2023

#### **Industry Overview Global Pharma Sector**

The pharmaceutical sector has increased collaboration, responded swiftly, and embraced creative approaches during the past few years to continually deliver highquality medicines. The global medicine market is expected to reach about US\$1.9 trillion in total market size by 2027 led by increase in chronic diseases, advancements in technology and breakthroughs in drug discovery, increasing R&D initiatives and innovative treatments for patients. Markets in Eastern Europe, Asia, and Latin America are anticipated to grow at a significantly faster rate than larger, more established markets in terms of spending and volume trends. The focus of the pharmaceutical industry has shifted from volume to offering significant value to clients across geographies. The importance of R&D in limiting and battling the COVID-19 pandemic has also started to trickle down to other therapeutic approaches.

Oncology, immunology, anti-diabetics, and cardiovascular are the major therapeutic categories likely to get the majority of investment in the upcoming years. By 2027, oncology spending is expected to nearly treble to US\$370 billion due to the demand for novel medications. Due to the introduction of biosimilars, the field of immunology is predicted to grow by 3-6%. In 2027, specialty drugs are projected to account for roughly 43% of global spending and 56% of overall spending in developed nations. The foundations of CNS innovation are being altered by recent scientific developments in genetics, biomarkers, diagnostics, imaging, and/or regenerative medicine, together with the introduction of disruptive digital technologies.

MD&A

#### **Global Oncology Market**

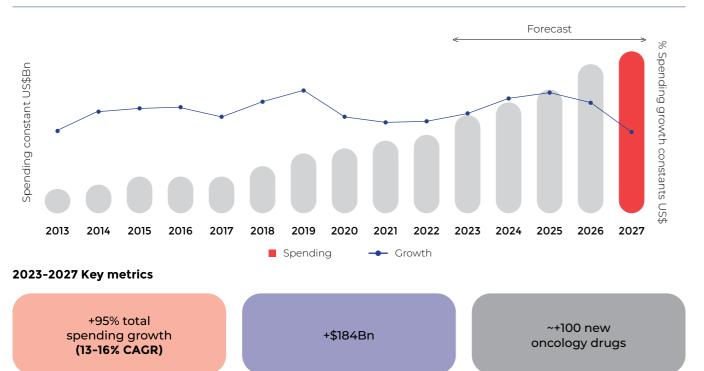
Global oncology spending is expected to grow at a rate of 13-16% and reach US\$370 billion by 2027 driven by early diagnoses of patients, continued introduction of new drugs, expanded access to novel cancer treatments, and longer treatments for drugs that improve survival. The advancement of the oncology business will be aided by the growing support from numerous governments and organisations through initiatives to raise knowledge about the treatment of cancer. The market expansion will be significantly influenced by the increasing administrative support and the increased financing for research into cancer prevention. Over 100 new medications are anticipated to be added to the oncology pipeline in the upcoming five years, including cutting-edge treatments using cell therapy, RNA therapy, and immuno-oncology, including some that are mutation-specific and hence tumoragnostic.

A variety of therapies, including CAR-T and others where treatment is determined by biomarker testing or next generation sequencing, are being used more frequently in precision medicine for the treatment of cancer.

Growing prevalence of cancer is expected to foster the adoption of the oncology diagnostics and oncology treatment across the globe, thereby boosting the growth of the global oncology market. The development of novel pharmaceuticals, such as inhibitors and biologics with a vast drug pipeline, is on the rise, and this is also significantly boosting the expansion of the global oncology drugs market. The rapid adoption of digital technologies including AI, ML, and robotic process automation (RPA) has also fuelled market growth.

Due to the high frequency of cancer in the region and the accessibility of cutting-edge treatment options, North America is anticipated to be the region with the greatest market for oncology. Moreover, government funding for cancer-related research and development initiatives is expected to boost the market in North America. Owing to a big patient population and favourable reimbursement policies, Europe is also a key market for oncology. Rising incidence of cancer, increased awareness about early diagnosis and treatment options, and improving healthcare infrastructure is likely to drive growth in the Asia-Pacific region.

#### Global oncology spending to reach \$370 billion by 2027



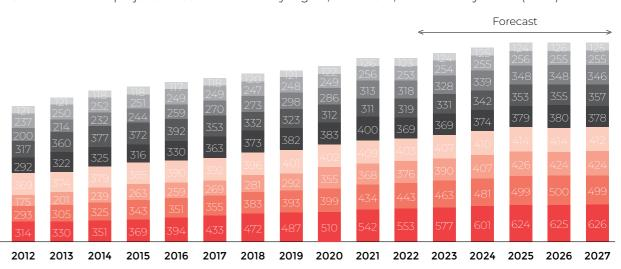
#### **Global Prescription Drug Sales**

Prescription drug sales continue to expand as a result of high cost of specialty medications and the prevalence of rare illnesses. The market for prescription medications is being driven by the rising incidence of chronic diseases in the world, which has led to higher research and development spending among companies for the manufacturing of innovative drugs. Additionally, increasing launches of generic equivalents

of several key drugs is driving growth of prescription sales along with new product development. Growth in Latin America, Eastern Europe, and parts of Asia is anticipated to be boosted in the future by increased adoption of innovative treatments. Additionally, the presence of a strong pipeline of drugs having significant potential of getting commercialized in the near future would aid growth in the sales of prescription drugs.

Source: IOVIA Institute – The Global Use of Medicines 2023 – Outlook to 2027

Exhibit 9: Histrorical and projected use of medicine by region, 2012-2027, Defined Daily Doses (DDD) in Billions



#### CAGR % 2023-2027

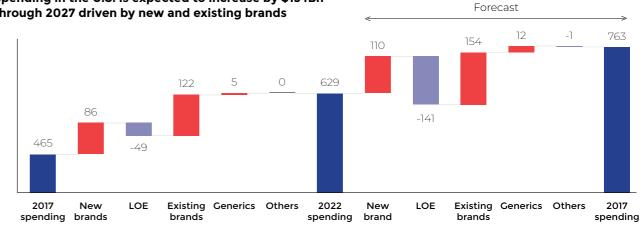
📕 Global 📕 Japan 📕 North America 📕 China 📕 Africa & Middle East 📕 Eastern Europe 📕 Latin America 📕 India 📕 Asia-Pacific

Growth markets in Asia-Pacific. Latin America. and Africa & the Middle East are expected to achieve superior growth as a result of the prevalence of a sizable population base in need of treatment, whereas higher income countries in Western Europe and North America, as well as Japan and Eastern Europe, are

#### **Developed Markets**

Spending at net levels in the U.S. is likely to be impacted expected to grow slowly. Significant expenditures in by rising off-invoice discounts and rebates amplified advancing the healthcare infrastructure and facilities will by the provisions of the Inflation Reduction Act (IRA). provide impetus for future growth. In addition to discounts and rebates, ongoing market dynamics around the use of medicines, the adoption **Regional Prescription Drug Sales** of newer treatments, the impact of patent expiries, and new generic or biosimilar competition will all contribute to historically slow market growth. Also, Losses of United States of America exclusivity could significantly impact spending for both Nationwide spending on prescription drugs has small molecules and biologics. The largest driver of increased over the years led by increasing availability growth will be increased usage of existing protected and use of generic drugs along with the continued branded products and contribution from new brands. development of new treatments for chronic diseases. Over the next five years, more than 250 new active Americans pay higher prices for prescription drugs than substances (NAS) are expected to launch in the U.S. and any other country in the world, with prescription drug expected to contribute US\$110 billion in spending. prices in the U.S. more than 2.5 times as high as those in

#### Spending in the U.S. is expected to increase by \$134Bn through 2027 driven by new and existing brands



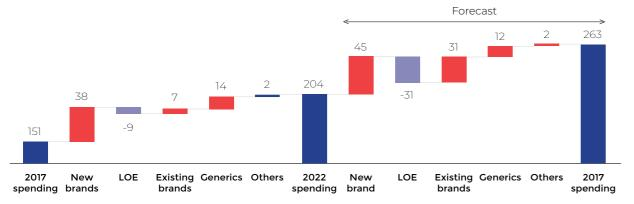
Source: IQVIA Market Prognosis, Sep 2022; IQVIA Institute, Nov 2022.

other similar high-income nations. Due to a significant patient out-of-pocket cost exposure, the United States has the lowest per capita defined daily doses (DDD) volumes among developed markets.

### Europe

Spending in Europe is expected to increase by US\$59 billion through 2027, with a focus on generics and biosimilars, and escalating pressures on the value and negotiated prices of novel medicines. emergence of generics and biosimilars has heralded a significant shift in the overall pharmaceutical market in Europe. Over the next five years, more than 200 new active substances (NASs) are expected to launch in the leading European countries and new products in aggregate are expected to contribute US\$45 billion in spending. Increasing healthcare expenditure, surge in R&D investments, and the emergence of biologics and biosimilars will drive growth in prescription drug sales.

### Spending in Europe is expected to increase by \$59Bn through 2027, driven by new brands

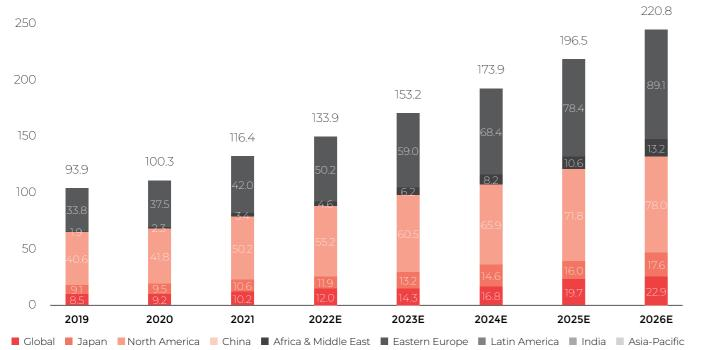


Source: IQVIA Institute – The Global Use of Medicines 2023 - Outlook to 2027

### **CRAMS Industry – Global**

According to Frost & Sullivan estimates, the global outsourcing market (ex-biologics) is expected to witness 14% CAGR over 2021-2026 and reach US\$220 billion Contract Research & Manufacturing Services (CRAMS) help in scaling up manufacturing and optimizing processes to develop drugs and engage in contract manufacturing and present significant cost advantages to their customers. Contract Development and Manufacturing Organization (CDMO) not only help in achieving cost efficiencies but also reduce overall time taken for R&D activities compared to that required by in-house teams. The CRAMS companies not only enjoy benefits of expertise and scale but even location arbitrage comes into play as many of these companies are based out of low-cost locations in Asia and Europe. Increasing number of small emerging pharma/biotech has made CRAMS indispensable as they do not have all the required capabilities in the pharma value chain.

### Global Pharmaceutical R&D Outsourcing Market Size (USD Bn)



Source: IQVIA Institute – The Global Use of Medicines 2023 – Outlook to 2027

The global CRAMS industry is expected to experience significant growth in the coming years, driven by several factors. One of the primary growth drivers is the increasing demand for outsourcing by pharmaceutical and biotechnology companies, as they seek to streamline operations, reduce costs, and focus on core competencies. Additionally, the growing complexity of drug development processes and the need for specialized expertise are also contributing to the growth of the CRAMS industry. Moreover, the rise of emerging markets and the increasing adoption of advanced technologies such as artificial intelligence and big data analytics are further fuelling the growth of the CRAMS industry. Increase in the aging population, prevalence of various chronic diseases like cancer, diabetes, Alzheimer's, arthritis, etc., and subsequent rise in demand for novel treatment is expected to have a positive impact on the growth of the contract research and manufacturing services market.

# Indian CRAMS Industry – Key Trends & Opportunities

The Indian CRAMS industry is expected to grow at high teens over the next 10 years. The key trends driving this growth include the back of increasing demand for generic drugs, rising investments in R&D, and the shift towards outsourcing of drug development and manufacturing processes by pharmaceutical companies. Global pharma players are looking at an alternative to China and Indian companies with niche capabilities and a global footprint stand to gain from the increased outsourcing wave. India scores very high in its ability to provide a highly skilled talent pool on a consistent basis at a much more effective cost. Moreover, the Indian players enjoy an edge compared to their counterparts in China in terms of compliance and governance which has led India to emerge as the leading cost-competitive and guality manufacturing hub for global players. Increasing costs of R&D coupled with low productivity have resulted in significant acceleration in outsourcing of contract research and manufacturing by global pharma companies to Indian companies to optimise costs. Additionally, the government's initiatives to promote the growth of the pharmaceutical industry in India through various schemes and policies are also contributing to the expansion of the CRAMS industry.

The industry has been witnessing a shift towards complex and high-value services such as drug discovery, biologics, and clinical research. With the availability of a skilled workforce, cost-effective manufacturing capabilities, and a supportive regulatory environment, the Indian CRAMS industry is poised for continued growth in the coming years.

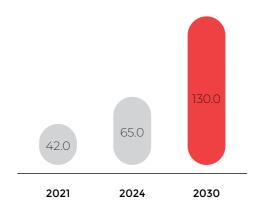
Source: IBEF



# Indian Pharma - Growth Outlook

According to the Economic Survey 2022–23, India's domestic pharmaceutical market is anticipated to reach US\$130 billion by 2030. The domestic pharmaceutical industry needs to keep upgrading its manufacturing capabilities while also harmonising regulatory requirements to match global standards as it marches ahead to touch the US\$130 billion mark in value terms by 2030. As the country's footprint grows, pharmaceutical companies are progressively adopting technology to upgrade their manufacturing capacities while also harmonizing regulatory requirements to meet global standards. Domestic pharmaceutical companies which were largely recognized for their affordable manufacturing of generic medicines are now being recognized for its high-quality research and development ecosystem post COVID-19, a remarkable perception shift from being a volume manufacturer to value creator.





The Indian government's commitment to increasing ease of doing business is evident in the various policies that have been launched to help attract and sustain investment in the pharma sector such as Production Linked Incentive (PLI) Scheme for Bulk Drug Parks Scheme, PLI Scheme to promote local manufacturing of Key Starting Materials (KSMs)/Drug Intermediates (DIs) and Active Pharmaceutical Ingredients (APIs) (PLI 1.0) and PLI Scheme for Pharmaceuticals (PLI 2.0). Moreover, the government announced a new programme to promote and strengthen research and innovation capabilities in pharmaceuticals which will be taken up through centres of excellence. The government also unveiled schemes that were aimed to shore up the capabilities of pharma Micro, Small, and Medium Enterprises (MSMEs). With provisions for credit-linked capital, interest subsidy for technology upgradation and support for common facilities (R&D, Testing Labs, ETPs) in pharma clusters, these schemes will provide a much-needed boost to entrepreneurship within the sector. The Ayushman Bharat Digital Mission seeks to provide the framework required to sustain the nation's integrated digital health infrastructure as well. The digitalisation, innovation and Research & Development in the pharma sector will help India maintain its leading role globally.

The Indian pharma sector is at the cusp of its next revolution. India has already built a stable foundation for the local and global growth of the indigenous pharma sector. With encouraging policies and support from regulators and the government, the Indian pharma sector can be a pioneer in many aspects of global healthcare. Reinvent and innovate will be the key mantra for the Indian pharma industry in the New Year as the 'pharmacy of the world' looks to move from volume to value leadership. India needs to focus on manufacturing high value pharmaceutical products and enhance its potential as the world's preferred pharmaceutical investment destination. Digital health innovation, achieving universal health coverage, improving healthcare infrastructure and delivery will be the key driving factors for growth. The key to success, going forward, will depend on regulatory simplification, increased industry-academia collaboration, and strengthening innovation mindset.



### **Drug Discovery - Emerging Trends**

The product landscape continues to change swiftly, and this change is likely to bring more fragmentation of technology, new supply chains, and unique product life cycles. Disruptive technologies and emerging trends such as robotics, artificial intelligence, 3D printing, precision medicine or patient design will impact the manufacturing and distribution of pharmaceuticals. New modalities, such as cell and gene therapy and mRNA vaccine technology have a higher share in the drug development pipeline. Advancement of digital and analytics tools has resulted in higher usage of digital tools, robots, and sensors. The industry is increasingly leveraging the power of computing and cloud analytics to become more agile and resilient. AI and big data technologies will allow companies to improve financial decisions, reduce human error, increase performance, and accelerate time-to-market. Al is already being leveraged to create pipelines of precision-engineered oncological and immunological treatments.

### Business Overview About Dishman Carbogen Amcis Limited

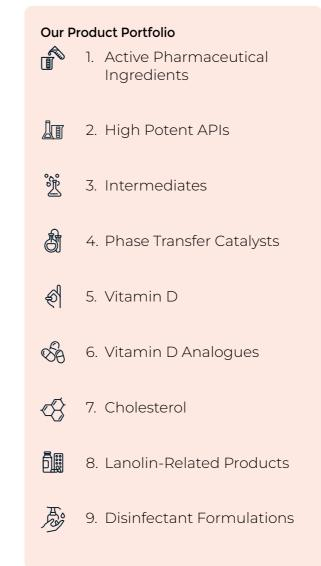
Dishman Carbogen Amcis Limited ("DCAL", "imdcal" or "the Company") is a globally reputed contract research and manufacturing services (CRAMS) player. We are trusted by leading global pharmaceutical innovators to deliver exceptional results that contribute to healthier societies. Our excellence is defined in our world class manufacturing capabilities, R&D capabilities and ability to provide integrated, high-value and niche CRAMS offerings. Our comprehensive services cover the entire drug development lifecycle, right from process R&D to late-stage clinical and commercial manufacturing, including supplying Active Pharmaceutical Ingredients (APIs) and intermediates, enabling us to ensure superior results and better outcomes.

We are the preferred global outsourcing partner present across multiple continents and countries, including the United States, Switzerland, UK, France, Netherlands, China, Japan, and India. We service customers from all the key advanced markets including US, Europe, and Asia.

We are equipped with strong chemistry skills and large-scale multi-purpose manufacturing capacities. We have a wide range of research competencies and 11 manufacturing facilities and a global presence with manufacturing sites in Europe, India, and China. Of these, 4 are in Switzerland; 2 in India; 2 in France and one each in the UK, Netherlands, and China. Our HiPo facility at Bavla, India is one of the largest facilities in Asia, which enables us to gain from the high margin HiPo opportunity in the oncology space and other highly potent compounds. Although we started as a manufacturer of quaternary ammonium and phosphate compounds, we became one of the fastest-expanding companies in the CRAMS space in India in a short span of time. We ventured into the CRAMS business with a contract to develop and manufacture an Active Pharmaceutical Ingredient for the innovator. We were one of the first companies in India to bring a new chemical entity into India for successful development and commercial manufacturing. Since then, we have entered into multiple contracts with innovator companies. Our growth by way of acquisitions and greenfield projects over the last 15 years has yielded us rich dividends in terms of the exceptional talent pool and unparalleled operational excellence.

### **Our Key Segments**

Our key segments include CRAMS (Contract Research and Manufacturing Services) and Marketable Molecules. The CRAMS segment is further broken down into Contract Research Services and Contract Manufacturing Services, which we offer to our customers.



Source: IQVIA Institute - The Global Use of Medicines 2023 - Outlook to 2027

### **Our Business Verticals**

# 1. CONTRACT RESEARCH AND MANUFACTURING SERVICES (CRAMS)

Our principal line of business is Contract Research and Manufacturing Services (CRAMS). We are an integrated CRAMS player with strong capabilities across the value chain. Through our CRAMS business, we assist drug innovators in development and optimisation of processes for novel drug molecules in various stages of the development process. Once the innovative molecules are approved, this segment explores the possibility of possible large scale commercial supply tie-ups. We provide end-to-end high-value CRAMS offerings right from process research and development to late stage clinical and commercial manufacturing. CRAMS segment contributes 80.6% to our total revenues. Given our vast experience and high end capabilities, we are comfortably placed to reap the benefits of strong growth and emerging opportunities in the global CRAMS industry.

### A. CARBOGEN AMCIS

CARBOGEN AMCIS is a specialized service provider offering a portfolio of drug development and commercialisation services to the pharmaceutical and biopharmaceutical industries at all stages of drug development. Our integrated and tailored services for Drug Substances (DS) and Drug Products (DP) provide innovative solutions to support timely and safe drug development. We perform our custom synthesis operations within the Dishman group which includes two facilities in India and in CARBOGEN AMCIS group with nine facilities which includes four in Switzerland, two in France, one in UK, one in China, and one in Netherlands.

CARBOGEN AMCIS provides services for the development and manufacturing of both non potent and highly potent drug substances (APIs) and drug products applying state-of-the-art containment technologies. All facilities operate under current Good Manufacturing Practices (cGMP) and can produce material for preclinical testing, clinical trials, and commercial use. Our manufacturing sites are regularly inspected by the US Food and Drug Administration (FDA) and local regulatory authorities. The large-scale production capacities (up to 8,000 L) allow the efficient production of non-GMP intermediates that can be further processed at the CARBOGEN AMCIS Swiss facilities.

Our well-equipped facilities in Riom (France) offers aseptic cGMP manufacturing for liquid or freezedried products including drug delivery, highly potent and antibody drug conjugate (ADC). Our recently commercialised facility at Saint-Beauzire, France is focused on dedicated manufacturing of sterile liquid drug products. A wide range of filling volumes and packaging components (vials or syringes) are applied to support pre-clinical and clinical studies all over the world. Formulation, process development and upscaling services for liquid and frozen-dried products are also part of our service offering.

We have successfully completed numerous drug linker projects. Since the first ADC project in 2005, many customers, ranging from small biotech to large pharmaceutical companies, expressed growing interest in our ADC and bioconjugation abilities. We have handled projects ranging from payload/warhead manufacturing to drug-linker, then to conjugation and final drug product all inhouse. Our clean room suites are fully qualified for cGMP manufacturing dedicated to bio-conjugation. This is in conjunction with our state-of-the-art purification technologies and exceptional analytical/fill-and finish capabilities.

### **B.** Dishman India

Dishman India is a global outsourcing partner for the pharmaceutical industry offering a portfolio of development, scale-up and manufacturing services. Dishman assists and empowers its customers' businesses by providing a range of development and manufacturing solutions at locations in Europe and India. Our commitment is to deliver high added value solutions with technical excellence and to be a reliable partner to our customers, protecting their interests as if they were our own.

Dishman offers specialised research and development services in developing processes that are truly scalable through to commercialisation, be it through process research, process development or optimisation. We have a dedicated pool of highly skilled staff operating in three continuous shifts on a daily basis in state-ofthe-art R&D centres. Our promise is safe, efficient scaleup and problem solving delivering robust, economic processes. Dishman enforces strict IP protection policies. We protect our customers' interests as if they were our own.

### 2. MARKETABLE MOLECULES A. Specialty Chemicals

Dishman Specialty Chemicals manufactures and supplies high quality intermediates, fine chemicals, and various products for pharmaceutical, cosmetic and related industries. The Company had a long association with the manufacture and supply of Quaternary ammonium compounds (Quats) for use as phase transfer catalysts. Our domain expertise in solids handling technology has helped us to expand our offerings to include ammonium and phosphonium high-purity solid Quats, Phosphoranes and Wittig reagents. These products find applications as phase transfer catalysts, personal care ingredients, fine chemicals, pharma intermediates and disinfectants. A number of our products are made under GMP manufacturing conditions at our Naroda facility in India. Furthermore, we maintain local stocks of select products in Europe and in the US.

We have significant expertise in providing tailor made solutions. We are well equipped to supply our customers with our quality products or provide them assistance on the next project with our world class manufacturing expertise, logistics and competitive pricing.

### **B. Vitamins and Analogues**

Vitamin D plays a vital role in brain development, muscle function, maintaining a healthy respiratory and immune system, and optimal cardiac function. It also strengthens our bodies against illnesses such as diabetes, asthma, chronic pains, cancer, infections, multiple sclerosis, psoriasis, depression, etc. However, if there is a Vitamin D deficiency, then it leads to bone disorders such as rickets, osteomalacia and osteoporosis.

Vitamin D is present in inactive form in the human body and gets activated in the presence of sunlight to process the release of Calcifediol. This Calcifediol is then metabolised in the kidney to release Calcitriol which is further absorbed by the intestine, kidney and bones. The bones mobilise the secretion of Calcium and Phosphate in the parathyroid gland to maintain the optimum balance of these elements which is a prerequisite for strong bones.

Functioning as the global outsourcing partner for other pharmaceutical companies; aiding them in development and scale-up production via its high potency supply of compounds; Dishman first realized the need of the hour with Vitamin D because of its elaborate research on its therapeutic uses that covers a wide range of medical conditions. Keeping wellness as our primary objective, we acquired Solvay Pharmaceuticals' Veenendaal, Netherlands plant which focused on manufacturing cholesterol, serving as a precursor to vitamin D & its analogues.

As a multifaceted organisation with a high degree of groundwork, we established greener processes to manufacture in a budgeted environment. Hence, we ensure the extraction of this cholesterol from sheep wool, making it a vegan source required to form a strong base for the formulations. Gradually, with a steadfast strategy, entrepreneurial spirit and a rising demand for the application of this raw material in various sectors: as a natural course towards the extension of existing and acquired business, we forayed into developing a wide spectrum of products for the pharmaceutical, nutraceutical and holistic animal nutrition verticals of Vitamin D3. This derivative, if taken in the right quantity, can cure the roots of many diseases, resulting in complete wellbeing.

In the pursuit of developing a world-wide circuit in the supply of Vitamins and its analogues, Dishman has completed the establishment of WHOcGMP compliant fully integrated manufacturing unit, at Bavla, based in Gujarat, India, which is also an ISO 9001:2015 certified. Its core lies in its CRAMs model capabilities that umbrellas an entire gamut of services from production of raw materials to developing the final products as well as market the same. This has enabled us to be in the forefront with the capacity to manufacture 1,000 MT annually and simultaneously catering to specifically engineered requirements of our clients, all at one place.

#### **C. Generic APIs and Disinfectants**

Dishman plans to develop and manufacture niche generic APIs. The Company is working on development of certain generic molecules, which could have huge potential in terms of profitability. We are working towards capturing a larger market share of the profitable generic APIs such as imaging reagents where we have filed the Drug Master Filings or other regulatory filings. The Company will continue to file for such molecules in the future as well and strive to increase the proportion of these molecules in the marketable molecules business segment. Dishman India has a range of hand and body wash, sanitisers, and antiseptics, apart from its active pharmaceutical ingredients and formulations businesses. We offer a range of antiseptics and disinfectants for application in healthcare and related industries. Our aim is to build a deep portfolio of 'next generation' innovative antiseptic and disinfectant formulations. Our product pipeline specialises in high quality, cost effective, proven antimicrobial products based on Chlorhexidine

#### **Our Presence Along the Value Chain**

 $\rangle\rangle$ 2. COMMERCIALISATION **1. BUILDING BLOCKS** 

#### **B. High Potency API Capability**

imdcal has invested in world class capabilities to address the oncology and other highly potent compound therapy markets. Coupled with 16 years of HiPo API experience, the High Potency API business represents a significant opportunity for step change in the Group's topline and bottom-line growth. The Group has a strongly differentiated set of capabilities in the HiPo API arena with pre-clinical API, phase 1/ phase 2/phase 3 and commercial API and up to clinical Ph2 parenteral dosage form capabilities. All these capabilities remain in house and underwritten by a consolidated project management capability to take customers from pre-clinical stages through to commercial manufacturing of APIs, right through to formulated products.

#### **C. Scientific Advancements**

Successful drug development is a balance between Defining the best crystalline form of an Active speed, guality and costs. We aim to offer our customers a choice of state-of-the-art tools combined with Pharmaceutical Ingredient (API) is crucial in drug gualified and experienced staff to best meet these development, since it has a significant impact on its often-changing priorities. CARBOGEN AMCIS has built bioavailability and formulation properties. CARBOGEN up a portfolio of specialist services to give customers AMCIS has established a service supporting our the highest degree of flexibility possible. customers with crystallisation investigations including

Gluconate (CHG) and Octenidine dihydrochloride (OCT). We shall provide specialist products for environmental decontamination based on hydrogen peroxide disinfectant.

### Our Competitive Strengths

A. Capabilities Across the Entire CRAMS Value Chain

Today, the imdcal brand is perceived by global customers as a preferred global outsourcing partner with capabilities across the entire CRAMS value chain, with services ranging from process R&D and pilot supply, to full scale and commercial manufacturing from purpose built and dedicated facilities. The Group's India and Chinese facilities possess strong chemistry skill sets: a large dedicated multiple shift R&D operation; and 25 dedicated production facilities for APIs, intermediates (India, China) with dedicated API manufacturing capacity in India and China.




## 3. LAUNCH STAGE

#### Chromatography

Chromatography often forms part of a fast route to producing initial quantities of material. We offer customised chromatography solutions for the separation and purification of APIs and intermediates, including highly active APIs and impurity isolation. Our dedicated group of chemists have more than 50 years' experience in the group expertise in method development and scale-up in a variety of different chromatographic techniques, all in accordance with the current Good Manufacturing Practice (cGMP) environment. Cost-effective large scale chromatography is also possible given the correct infrastructure. CARBOGEN AMCIS offers Flash Chromatography (Biotage), SMB and HPLC to effectively produce clinical trial quantities of APIs and commercial products.

#### **Crystallization Services**



solubility tests, salt screening, and optimisation of the crystallisation process and the solid/liquid separation in the API isolation process. Polymorphism screening complements the service portfolio. We offer online monitoring of critical parameters such as particle size, turbidity, temperature, and pH value, as well as analytical services dedicated to solid phase characterisation including hot stage microscopy, differential scanning calorimetry, Dynamic Vapor Sorption (DVS) and x-ray powder diffraction.

#### **D. World Class Manufacturing Facilities**

Our state-of-the-art infrastructure includes process research and development (PR&D) laboratories and one laboratory dedicated to conjugation of small and large molecules and manufacturing capabilities. CARBOGEN AMCIS delivers leading process research services that support the drug development process. Early Active Pharmaceutical Ingredient (API) manufacture centres on the rapid synthesis of supplies necessary to perform both toxicology and early phase clinical trials. Typical batch sizes here range from 1 gram to 50 kg scale and are prepared as per the highest standard of current Good Manufacturing Practices (cGMP).

We internally optimize each site with all the equipment necessary to help clients project to become a success. We provide unparalleled analytical support for research, development and commercial production of late stage intermediates and APIs, including pre-formulation studies to support drug product

development. In addition to pre-formulation services, solid state and crystallisation services, and analytical support for physicochemical characterisation and method validation, CARBOGEN AMCIS offers a complete range of drug product development and manufacturing services at our Riom site in France. Our specialty is the injectable space and the handling of complex compounds such as highly potent APIs, biological products and drug delivery. This site is exclusively dedicated to the development and the cGMP manufacturing to the fast supply of batches for clinical studies.

CARBOGEN AMCIS utilises the Shanghai manufacturing facility for manufacturing the intermediates for the final API, which gets manufactured in the Swiss facility. This facility is also cGMP approved and the plan is to make it equipped to manufacture the final API as well, which would act as a good alternate manufacturing site for the APIs manufacturing. CARBOGEN AMCIS utilises its UK facility as the one for manufacturing non-GMP intermediates and starting material, which again feeds into the Swiss facility for manufacturing the final API or gets shipped to the customer. Dishman CARBOGEN AMCIS facilities in India equips the Group with large-scale development and manufacturing capabilities, which ensures that the customer does not have to move outside the Dishman Group to get the large volume products developed and manufactured. Thus, the group acts like a one-stop shop for the development and manufacturing of APIs for all types of molecules. Moreover, the HiPo capabilities are unique to the group and differentiates it from its peers.

### Key Highlights - FY23 & Outlook

The Company delivered healthy performance in the year ended March 31, 2023 despite volatile economic conditions. Revenue for the Company increased by 12.7% to ₹ 2,413 crores as compared to ₹ 2,141 crores in the previous year. The Adjusted EBITDA for the year stood at ₹ 414 crores as compared to ₹ 390 crores in the previous year. The Company had a positive cash profit of ₹ 326 crores for the full financial year which translates into a cash EPS of about ₹ 20.8. Net Debt excluding lease liabilities was CHF 159.2 million as on March 31, 2023. Capital expenditure for FY23 was approximately US\$ 68.8 million, which includes both growth and maintenance capex.

As of today, we have a strong basket of about 15 APIs in Late Phase III development out of which 5 are in the final stages. These projects span therapeutic areas such as antibacterial infection, lymphoma, multiple myeloma, myeloid leukemia, hypersimplex and gastric related disease. In Europe, the New Product Development Pipeline stands at CHF 121 million as of March 31, 2023.

The Company continues to maintain its focus on lowvolume, high-value orders and ensure high capacity utilization to ensure better margins and profitability.

### **Financial Overview Business Highlights (Standalone)**

PARTICULARS	2022-23	2021-22
Income		
Revenue from Operations	402.55	306.61
Other Income	52.16	60.39
Total Income	454.71	367.00
EBIDTA (without other income)	7.76	39.52
Depreciation	(96.20)	(140.07)
(Loss)/Profit before interest and taxes	(36.28)	(40.17)
Interest and other finance charges	(57.92)	(37.23)
(Loss)/Profit before tax and exceptional Items	(94.20)	(77.40)
Exceptional Items	(2.00)	(5.91)
(Loss)/Profit before tax	(96.20)	(83.31)
Tax Expenses	37.33	52.84
(Loss)/Profit after tax (including discontinued operations)	(58.87)	(31.55)
Cash Profit*	8.71	59.35

### **Business Highlights (Consolidated)**

PARTICULARS	2022-23	2021-22
Income		
Revenue from Operations	2,412.92	2,140.69
Other Income	27.77	43.42
Total Income	2,440.69	2,184.11
Adjusted EBIDTA^**	414.20	390.20
Depreciation	(280.72)	(307.59)
(Loss)/Profit before interest and taxes	79.25	67.20
Interest and other finance charges	(85.69)	(56.81)
(Loss)/Profit before tax and exceptional Items	(6.44)	10.39
Exceptional Items	(48.15)	(14.64)
(Loss)/Profit before tax	(54.59)	(4.25)
Tax Expenses	24.79	22.26
(Loss)/Profit after tax	(29.80)	18.01
Cash Profit*	325.96	337.38 <sup>@</sup>

#### ^ Excludes other income

\* Cash PAT = Adjusted PAT+(Depreciation - additional goodwill amortisation), exceptional item net of normalized tax, Adjusted PAT = Adjusted PBT- Normalised tax rate of 25% (Adjusted PBT excludes Goodwill amortisation, non-recurring impact of certain events and unrealized Forex Gain/loss)

<sup>®</sup>Adjusted for merger impact

\*\* Adjusted for forex loss, Saas Cost and non-recurring expenses

Net Revenue at ₹ 2,412.92 crores in FY23 as compared to ₹ 2,140.69 crores in FY22 increased by 12.7% YOY.

 CRAMS revenue increased by 17.9% YOY primarily due to : CRAMS India revenue increased by 53.3% due to increasing supplies of CRAMS commercial molecules.

#### (₹ in crores)

(₹ in crores)

- CRAMS CARBOGEN AMCIS revenue increased by 14.2% YOY due to higher supllies of commercial APIs.
- Marketable Molecules revenue decreased by 4.8% YOY due to decrease in revenues from Vitamin D analogues and cholesterol in CARBOGEN AMCIS BV.
- Adjusted EBITDA stood at ₹ 414.20 crores in FY23 as compared to ₹ 390.20 crores in FY22 due to mainly increase in EBITDA of Carbogen Group Operations.
- Capital Expenditure spent for FY23 was approximately ₹ 574.06 crores which includes both growth and maintenance capex.
- Net Debt excluding lease liabilities was at ₹ 1,430.20 as on March 31, 2023 as against ₹ 951.94 crores as on March 31, 2022.

### **Key Financial Metrics**

**Revenue from Operations** (in ₹ crores)

### ₹ 2.412.9 crores

FY23	2,412.9
FY22	2,140.6
FY21	1,912.0
FY20	2,043.6
FY19	2,058.6

# 0.25 FY23 FY22 FY21 FY20 FY19

Cash PAT

₹ 326.0\* crores

(in ₹ crores)

FY23

FY22

FY21

FY20

FY19 🔍

Net Block (in ₹ crores)

### ₹ 2.957.2 crores

FY23	2,957.2
FY22	2,497.7
FY21	2,123.6
FY20	1,914.1
FY19	1,676.3

### Net Debt to Adjusted **EBITDA Ratio**®

### 3.51

FY23	3.51
FY22	2.10
FY21	2.69
FY20	1.51
FY19	1.52

3	0.25
2	0.17
	0.13
	0.13
	0.16

Net Debt to Equity Ratio

(in %)	
17.2%	
FY23	17.2®
FY22	18.2®
FY21	14.3

**Adjusted EBITDA** 

# Working Capital Cycle<sup>#</sup>

24.3

26.8

(in days)

FY20

FY19

## 52.31 days

326.0*	FY23	52.31
337.4*®®	FY22	49.85
253.8	FY21	44.89
408.7	FY20	75.32
449.9	FY19	85.65

#Working Capital cycle includes Debtors (Net of advances), inventory and Creditors turnover in days.

\*Cash PAT = Adjusted PAT+(Depreciation - additional goodwill amortisation), exceptional item net of normalized tax, Adjusted PAT = Adjusted PBT-Normalised tax rate of 25% (Adjusted PBT excludes Goodwill amortisation, nonrecurring impact of certain events and unrealized Forex Gain/loss)

@@ Adjusted for merger impact

<sup>®</sup> Excludes non-recurring impact of certain events

Adjusted PAT = Adjusted PBT- Normalised tax rate of 25% (Adjusted PBT excludes Goodwill amortisation and Forex Gain/loss)

### **Break-up by business areas**

The Break-Up of Company's Total Income form the Product areas Viz."Crams Segment" and "Other Segments" for the last five years is as Under:

Product area	2022-23	2021-2022	2020-2021	2019-2020	2018-2019
CRAMS	1,945.32	1,649.34	1,432.41	1,510.03	1,470.76
Marketable Molecules (incl. others)	467.60	491.35	479.62	533.57	587.84
Total Revenue from Opeartion	2,412.92	2,140.69	1,912.03	2,043.60	2,058.60

## **Key Financial Ratios Standalone**

# **Particulars** Debtors Turnover<sup>1</sup> Inventory Turnover<sup>2</sup> Operating Profit margin (%)<sup>3</sup> Net profit margin (%)<sup>4</sup> Interest Service Coverage Ratio<sup>5</sup> Current Ratio Debt-Equity Ratio\*6 Return on Net Worth (%)#7 Return of Capital Employed<sup>7</sup>

\* Debt is calculated after deducting cash and cash equivalent, Bank balance and investments in marketable securities from gross debt <sup>#</sup> Net worth is calculated after excluding Intangible assets on account of Merger from total net worth and Amortisation of goodwill has been added back net off effective tax to PAT for calculating net income

\*\* Capital Employed includes Free Reserve less Intangibles

<sup>1</sup> Variance is primarily on account of increase in net revenue. <sup>2</sup> Based on revenue.

- <sup>3</sup> Operating profit ratio is impacted due to certain one-off events during the year.
- <sup>4</sup> Net profit ratio is impacted due to certain one-off events during the year.
- <sup>5</sup> Interest Coverage ratio affected by certain one-off events during the year. <sup>6</sup> Debt-Equity Ratio has increased due to impact of adverse foreign exchange fluctuation.

## Consolidated

# Particulars Debtors Turnover<sup>1</sup> Inventory Turnover<sup>2</sup> Operating Profit margin (%)<sup>@3</sup> Net profit margin (%)<sup>4</sup> Interest Service Coverage Ratio<sup>5</sup> Current Ratio Debt-Equity Ratio\*6 Return on Net Worth (%)#7

Return of Capital Employed\*\*7

\* Debt is calculated after deducting cash and cash equivalent, Bank balance and investments in marketable securities from gross debt \*\*Capital Employed includes Free Reserve less Intangibles # Net worth is calculated after excluding Intangible assets on account of Merger from total net worth and Amortisation of goodwill has been

added back net off effective tax to PAT for calculating net income

@Earnings excludes non-recurring impact of certain events

<sup>1</sup> Overall Debtor's Turnover ratio increased due to efficient collection of receivables. <sup>2</sup> Based on Revenue.

<sup>3</sup> Operating profit ratio decreased due to certain one-off events during the year. <sup>4</sup> Net profit ratio decreased due to certain one-off events during the year.

<sup>5</sup> Interest Coverage ratio affected by certain one-off events during the year.

<sup>6</sup> Debt-Equity Ratio is higher due to impact of adverse foreign exchange fluctuation.

<sup>7</sup> There is a decrease in Return on Net worth and Return of Capital employed ratios due to certain one-off events during the year.

FY 2022-23	FY 2021-22
3.79	3.32
2.12	1.61
1.93%	12.89%
(14.62%)	(10.29%)
1.69	3.96
1.01	1.39
0.11	0.05
(0.73%)	0.69%
0.20%	0.98%

<sup>7</sup> There is a decrease in Return on Net worth and Return of Capital employed ratios due to certain one-off events during the year.

FY 2022-23	FY 2021-22
4.54	4.79
3.33	3.69
17.17%	18.23%
-1.24%	0.84%
5.10	6.48
1.07	1.30
0.25	0.17
1.45%	6.52%
3.10%	5.37%

### **Internal Control Systems**

Your Company has a well-established system of internal control and internal audit, commensurate with its size and complexity of the business and considering the essential components of internal control stated in the Guidance Note on Audit of Internal Financial Controls Over Financial Reporting ("the Guidance Note") issued by the Institute of Chartered Accountants of India ("the ICAI"). Your Company has appropriate internal control systems for business processes with regards to efficiency of operations, financial reporting, compliance with applicable laws and regulations, among others and with the objective of safeguarding the Company's assets, ensuring that transactions are properly recorded and authorised and providing significant assurance at reasonable cost, of the integrity, objectivity, and reliability of financial information. The Company continually upgrades internal control systems by adding better process control, various audit trails and use of external management assurance services, whenever required. The Internal Control System is supplemented by extensive internal audits, conducted by independent firms of chartered accountants in close coordination with the finance and account department. The findings of the Audit Team are discussed internally as well as in audit committee meetings. The Audit Committee of the Board of Directors reviews the adequacy and effectiveness of internal control systems and suggests improvement for strengthening them.

The Company has established a control department to ensure new controls are implemented where necessary, the system is reviewed and updated on an on-going basis. The Company has implemented few automated controls including workflows, set control usage limits which are reviewed and adjusted as needed. This facilitates seamless decision-making in day-to-day operations and in development of long term and short term business strategies. With the upgraded S4 HANA platform, the Company has established robust system controls to minimise deviations and exceptions. The Company is focusing on business process re-engineering with the support of new technologies. The Company has implemented a fund management module for budgetary controls and for an end to end quality management system, the Company is exploring to upgrade existing QMS to have workflow driven process automation, zero deviations, better decision making and store data securely.

### Risk Management

Global operations and product development for regulated markets pose significant challenges and risks for the organisation. Such risks, if not identified and addressed properly in a timely manner could adversely impact accomplishment of the overall objectives of the organisation and its sustainability. An effective risk management framework enhances the organisation's ability to proactively address its risks and opportunities by determining a risk mitigation strategy and monitoring its progress on a

continuous basis. Our Enterprise Risk Management (ERM) framework encompasses practices relating to identification, assessment, monitoring and mitigating of various risks to key business objectives. Its purpose is to assess how big the risks are, both individually and collectively, in order to focus management's attention on the most important threats and opportunities, and to lay the groundwork for risk response. ERM at Dishman seeks to minimise adverse impact of risks on our key business objectives and enable the Company to leverage the market opportunity effectively. Our risk management framework is intended to ensure that risks are identified in a timely manner. By identifying and proactively addressing risks and opportunities, we protect and create value for our stakeholders, including owners, employees, customers, regulators, and society overall.

We have implemented an integrated risk management framework to identify, assess, prioritise, manage/mitigate, monitor, and communicate the risk across the Company. Senior management personnel are part of our risk management structure. Plant level committees headed by senior management personnel meet at regular intervals to identify various risks, assess, prioritise the risks. After due deliberation, appropriate strategies are made for managing/ mitigating the risks. The Company takes the help of independent professional firms to review the risk management structure and implementation of risk management policies. Audit Committee, on a quarterly basis, reviews the adequacy and effectiveness of the risk management strategies, implementation of risk management/mitigation policies. The Audit Committee advises the Board on matters of significant concerns for redressal. The risk registers are prepared, and action plans are in place for mitigation of risks.

### **Opportunities And Threats**

Most of the innovator companies are facing the challenge of a depleting research pipeline and losing patent protection for their blockbuster drugs in the next few years. The new drug discovery process is also becoming more difficult with reducing success probabilities and increasing research and development costs. This has opened up opportunities to CRAMS players from low-cost destinations like India. Dishman has identified this opportunity very early and started working with innovators with customs synthesis projects and contract manufacturing of APIs, which resulted in overall growth in the turnover. In view of the huge potential the CRAMS segment offers to Indian companies, many of the big pharmaceutical companies in India started exploring opportunities for a share in the CRAMS segment with big investments. This may result in increased competition in the long run. However, with the research and innovation capabilities that Dishman has developed over the years across the globe, the technical know-how is unparalleled. In addition to the above, another major development has been on the New Molecule Entities (NMEs) front. Most of the recent innovation in this segment is from "small to mid-sized"

bio-pharmaceutical organisations. This has changed the dynamics of this business, as large pharmaceutical players are increasingly becoming mainly marketing and "finished dose form" organisations. The Company believes that it can manufacture various APIs/ intermediates and specialty chemicals of best quality at a low cost. Many of innovator companies are outsourcing their products to our Company. Recognising this opportunity, the Company continued to take initiatives in reducing its costs by employing lean manufacturing techniques and resource management initiatives and broadening the product base.

### Information Technology

The Company's goal is to make all business processes as much automated as possible thus increasing the efficiency and accuracy of all processes. DCAL has developed a framework to harness the opportunities presented by prevalence of new-age digital technologies and transform to become a digitally savvy pharmaceutical Company. In analytics and automation, the Company's strategy has been to capitalise on the latest advancements in technology for improving the business performance. As a part of digital reinvention journey we have done:

### 1. Infrastructure Upgrade

As a part of continuous improvement, we have taken out ERP infrastructure on Cloud along with its DR location in different seismic zones. We have also upgraded lots of instruments which are required for various analytical purposes and required for running smooth operation. All the obsolete endpoints are replaced with new ones which not only increase performance but also provide security & stability. We have also enabled Wi-Fi at plant critical locations for easy access of information through mobile devices in a secure manner. Regularly performing VAPT activity for making our network and infrastructure secure.

### 2. Application Implementation

We kept working on digitization of data and also working on aligning software throughout the group. As a part of this initiative, we have implemented SAP Success Factor (HRMS solution) in our Carbogen Subsidiary for all employees, this was already implemented in India geography. We are in a process of SAP S4 Hana implementation as base ERP for Carbogen group, this not only help group in generate synergy but also help to utilise of various advantages of respective geography in term of price, resources etc and consolidation of meaningful and correct information will be easy and group level reporting will be fast, save lots of time and energy. In India we have validated the ERP system as per Pharma guidelines and implemented a Training Management system, so that respective employees can read all the required SOPs which helps them to understand various processes and will be more efficient. Start working on applications like Ware House Management System for better trackability and traceability of material and also start working on SAP Plant Management for maintenance of various assets available in the location.

### Industrial Relations And Human Resource Management

The Company has continued with its drive to institutionalise and upgrade its HR processes and policy and in line with this drive, we have initiated to Assess the Employee Performance for the calendar year 2022 and salary increments are awarded for April 2023 – 24. The Assessment was based on 9 Box Grid and assessment distribution was based on Bell curve. Further to the Performance Appraisal Process we have a training and Development Plan for High Potential Employees (those in E and A Grade) throughout the year.

In order to have a strong base line of employees who can take up leadership roles in the near future, we have inducted fresh employees from premium schools like NIPER (for Quality and R&D) and DAIICT for IT Department. We have worked out a Specialized Job Role for them which can add value to the organization.

In order to curb the Attrition, we have introduced Employee Engagement Activities across all units in India like Coffee with COO/CFO which gives opportunity to employees to talk freely with our COO/ CFO. We have introduced a "You Can Do Better" program where employees can give better Ideas/ Suggestions. Best Suggestion/Idea is evaluated by panel and adequately rewarded. Small Get-togathers within the department by way of Birth Day celebrations every month.

We have created a new function "Internal Communication" under HR and Support with an objective to keep employees updated about HR developments across all units in India. The function also circulates internal mailers related to Health Awareness, Behaviour Improvement and other Awareness among employees. The efforts are made to reach out to external people through social media like linkedin, twitter etc., for creating awareness among people regarding DCAL Group.

In order to strengthen our SAP HR SuccessFactor, we have identified Gaps in SuccessFactors modules and developments are made.

In order to develop the talent Pool at the bottom level, we introduce the Apprenticeship Program, wherein trainees will be inducted for 1 (one) year as per Apprenticeship Act, and good performers will be absorbed in the system. The Company, as on March 31, 2023, had 1295 employees on its rolls. Industrial Relations continue to be cordial.

### **Cautionary Statement**

This document contains statements about expected future events, financial and operating results of Dishman Carbogen Amcis Limited, which are forward-looking. By their nature, forward looking statements require the Company to make assumptions and are subject to inherent risks and uncertainties. There is significant risk that the assumptions, predictions, and other forward-looking statements will not prove to be accurate. Readers are cautioned not to place undue reliance on forward-looking statements as a number of factors could cause assumptions, actual future results and events to differ materially from those expressed in the forward-looking statements. Accordingly, this document is subject to the disclaimer and qualified in its entirety by the assumptions, qualifications and risk factors referred to in the management's discussion and analysis of Dishman Carbogen Amcis Limited's Annual Report, FY2023.

# **Corporate Information**

# **BOARD OF DIRECTORS**

**Mr. Janmejay R. Vyas** Chairman (DIN 00004730)

Mrs. Deohooti J. Vyas Whole time Director (DIN 00004876)

**Mr. Arpit J. Vyas** Global Managing Director (DIN 01540057)

Mr. Sanjay S. Majmudar Director (DIN 00091305)

Mr. Ashok C. Gandhi Director (DIN 00022507)

Mr. Subir Kumar Das Director (DIN 02237356)

Mr. Rajendra S. Shah Director (DIN 00061922)

**Ms. Maitri K. Mehta** Director (DIN 07549243)

# **BOARD COMMITTEES**

### Audit Committee

Mr. Sanjay S. Majmudar, Chairman Mr. Ashok C. Gandhi Mr. Subir Kumar Das

### Nomination and Remuneration Committee

Mr. Sanjay S. Majmudar, Chairman Mr. Ashok C. Gandhi Mr. Subir Kumar Das

### Stakeholders Relationship Committee

Mr. Sanjay S. Majmudar, Chairman Mr. Janmejay R. Vyas Mr. Ashok C. Gandhi

### Corporate Social Responsibility Committee

Mr. Janmejay R. Vyas, Chairman Mr. Arpit J. Vyas Mr. Sanjay S. Majmudar

### Risk Management Committee

Mr. Janmejay R. Vyas, Chairman Mr. Arpit J. Vyas Mr. Harshil R. Dalal Mr. Sanjay S. Majmudar

### **Management Committee**

Mr. Janmejay R. Vyas, Chairman Mr. Arpit J. Vyas Mrs. Deohooti J. Vyas

**Global Chief Financial Officer** 

Mr. Harshil R. Dalal

**Company Secretary & Compliance Officer** Ms. Shrima G. Dave

### **Statutory Auditors**

T R Chadha & Co. LLP Chartered Accountants 301, 3<sup>rd</sup> Floor, Indraprasth Corporate, Opp. Shell Petrol Pump, Anandnagar Road, Prahladnagar, Ahmedabad - 380015. India

# **Internal Auditors**

Sharp & Tannan Associates Chartered Accountants Aurum Complex, 8<sup>th</sup> Floor, West Wing, Behind HP Vasna Petrol Pump. Makrand Desai Road Baroda – 390007, India.

# **Registrar & Transfer Agent** Link Intime India Pvt. Ltd.

C-101, 247 Park, LBS Marg, Vikhroli West, Mumbai – 400 083. Tel. No.: 91-22-4918 6000 Fax No.: 91-22-4918 6060 Email: <u>mumbai@linkintime.co.in</u>

### \_\_\_\_\_

### **Registered Office**

Dishman Corporate House, Iscon-Bopal Road, Ambli, Ahmedabad - 380 058. Tel. No.: 91-2717-420102/124

### Works

Phase-IV, 1216/20, GIDC Estate, Naroda, Ahmedabad - 382 330. (Also other plots in Phase - I and IV)

Survey No. 47, Paiki Sub Plot No. 1, Village - Lodariyal, Taluka Sanand, District - Ahmedabad - 382 220. (Also various adjacent plots)

### Bankers

- » State Bank of India
- » Bank of Baroda
- » Union Bank of India
- » IDFC First Bank Ltd.
- » Indian Bank
- » HDFC Bank Ltd.

### CIN

### L74900GJ2007PLC051338

### **Subsidiary Companies**

- » CARBOGEN AMCIS AG
- » CARBOGEN AMCIS (Shanghai) Co. Ltd.
- » CARBOGEN AMCIS B. V.
- » CARBOGEN AMCIS Ltd. (U. K.)
- » CARBOGEN AMCIS SAS, France
- » CARBOGEN AMCIS Holding AG
- » Dishman CARBOGEN AMCIS (Europe) Ltd.
- » Dishman USA Inc.
- » Dishman CARBOGEN AMCIS (Singapore) Pte. Ltd.
- » Dishman CARBOGEN AMCIS (Japan) Ltd.
- » Dishman International Trade (Shanghai) Co. Ltd.
- » Shanghai Yiqian International Trade Co. Ltd.
- » CARBOGEN AMCIS Specialities AG
- » CARBOGEN AMCIS Innovations AG
- » Dishman CARBOGEN AMCIS AG
- » CARBOGEN AMCIS REAL ESTATE
- » Dishman CARBOGEN AMCIS Technology AG
- » Dishman Biotech Ltd.
- » Visible Investment Limited

# Notice

NOTICE is hereby given that the 16<sup>th</sup> Annual General Meeting of the Members of DISHMAN CARBOGEN AMCIS LIMITED will be held on Wednesday, the 27<sup>th</sup> September, 2023 at IST 15:00 hrs through Video Conferencing ("VC")/ Other Audio Visual Means ("OAVM") to transact the following business:

### **ORDINARY BUSINESS**

- I. To receive, consider and adopt:
  - (a) the Audited Standalone Financial Statement of the Company for the financial year ended 31<sup>st</sup> March, 2023 and the Reports of the Board of Directors and Auditors thereon; and
  - (b) the Audited Consolidated Financial Statement of the Company for the financial year ended 31<sup>st</sup> March, 2023 and the Report of the Auditors thereon.
- 2. To appoint a Director in place of Mr. Janmejay R. Vyas (DIN: 00004730) who retires by rotation and being eligible, offers himself for reappointment.

### **SPECIAL BUSINESS**

 To consider and if thought fit, to pass, with or without modification(s), the following resolution as a **Special Resolution**, for payment of remuneration to Mr. Janmejay R. Vyas (DIN: 00004730), Director of the Company for rendering professional service to the Company:

"RESOLVED THAT pursuant to Regulation 17(6) (ca) of SEBI (Listing Obligations and Disclosure Requirements) Regulations, 2015 and other applicable provisions, if any of the Companies Act, 2013, the approval of the members be and is hereby accorded for the payment of annual remuneration not exceeding ₹ 2.00 crores (Rupees Two Crores only) [excluding any tax incidence applicable upon the Company under the applicable tax laws and the payment of sitting fees, if any] to Mr. Janmejay R. Vyas (DIN: 00004730) (Mr. J. R. Vyas), Director of the Company, in such manner and on such terms as the Board of Directors may determine in consultation with Mr. J. R. Vyas, for the professional services availed/to be availed by the Company, for the financial year 2023-24, being an amount exceeding 50% (fifty percent) of the total annual remuneration payable to all the Non-Executive Directors of the Company.

**RESOLVED FURTHER THAT** the Board of Directors of the Company be and is hereby authorized to do all acts and take all such steps as may be necessary, proper or expedient to give effect to this resolution."

4. To consider and if thought fit, to pass, with or without modification(s), the following resolution as a **Special Resolution**, to approve the payment of remuneration to Non-Executive Directors of the Company:

"**RESOLVED THAT** pursuant the provisions of Sections 197, 149 (9) and other applicable provisions, if any of the Companies Act, 2013 ("Act") and the Companies (Appointment and Remuneration of Managerial Personnel) Rules, 2014 ("Rules") read with Schedule V of the Act [including any statutory modification(s) as may be made from time to time] as well as in terms of Regulation 17(6)(a) and other applicable provisions, if any of the SEBI (Listing Obligations and Disclosure Requirements) Regulations, 2015, approval of the members be and is hereby accorded for the payment of remuneration by way of commission to Non-Executive Directors of the Company (i.e. Directors other than the Managing Director/Whole Time Director, but including Independent Directors) ("NED") as may be determined by the Board of Directors for each NED, for a further period of three years for each financial year ending on 31st March, 2024 upto and including financial year ending on 31st March, 2026, and distributed between such NED and in such a manner as the Board of Directors may from time to time determine within the maximum limit of 1% (one percent) of net profit of the Company, to be calculated in accordance with the provisions of Section 198 of the Companies Act, 2013 in addition to the sitting fees being paid by the Company to all NED for attending Board and/or Committee meetings of the Company.

**RESOLVED FURTHER THAT** notwithstanding anything contained to the contrary in the Companies Act, 2013, wherein any financial year the Company has no profits or has inadequate profit, NED be paid minimum remuneration or such remuneration as may be approved by the Board within overall limit specified in the amended Table A of Section II of Part II of Schedule V of the Companies Act, 2013 or any modification or re-enactment thereof from time to time, without any further reference to the Company in General Meeting.

**RESOLVED FURTHER THAT** the Board of Directors of the Company, be and is hereby authorised to do all acts, deeds, matter and things as may be required and to take all such steps as may be necessary, proper or expedient to give effect to this resolution."

 To consider and if thought fit, to pass, with or without modification(s), the following resolution as a **Special Resolution**, to re-appoint Ms. Maitri K. Mehta (DIN: 07549243) as an Independent Director for a second term of 5 (five) consecutive years with effect from 1<sup>st</sup> April, 2024:

### Dishman Carbogen Amcis Limited / Annual Report 2022-23

"**RESOLVED THAT** pursuant to the provisions of Sections 149, 150 and 152 read with Schedule IV and other applicable provisions, if any, of the Companies Act, 2013 ("Act") and the Companies (Appointment and Qualification of Directors) Rules, 2014 (including any statutory modification(s) or re-enactment thereof for the time being in force) and the applicable regulations of the SEBI (Listing Obligations and Disclosure Requirements) Regulations, 2015 (including any statutory modification(s) or re-enactment thereof, for the time being in force) and the Articles of Association of the Company, Ms. Maitri K. Mehta (DIN: 07549243), who was appointed as Independent Director and who holds office as an Independent Director up to 31st March, 2024 and in respect of whom the Company has received a notice in writing, from a Member proposing her candidature for the office of the Independent Director of the Company under Section 160 of the Companies Act, 2013 and Ms. Maitri K. Mehta has also submitted a declaration that she meets the criteria for independence as provided in Section 149(6) of the Companies Act, 2013 and in Regulation 16(1)(b) of the SEBI (Listing Obligations and Disclosure Requirements) Regulations, 2015, and being eligible for re-appointment and in respect of whom based on her evaluation of performance, the Nomination and Remuneration Committee has recommended her re-appointment to the Board, be and is hereby re-appointed as an Independent Director of the Company, not liable to retire by rotation and to hold office for a second term of 5 (five) consecutive years i.e. w.e.f. 1st April, 2024 up to 31<sup>st</sup> March, 2029.

**RESOLVED FURTHER THAT** the Board of Directors of the Company be and are hereby authorized to do all acts and take all such steps as may be necessary, proper or expedient to give effect to this resolution."

 To consider and if thought fit, to pass, with or without modification(s), the following resolution as a **Special Resolution**, to re-appoint Mr. Arpit J. Vyas (DIN: 01540057) as a Global Managing Director:

"RESOLVED THAT pursuant to provisions of Sections 196, 197, 203 read with Schedule V and all other applicable provisions, if any, of the Companies Act, 2013 and the Companies (Appointment & Remuneration of Managerial Personnel) Rules, 2014 (including any statutory modification(s) or re-enactment thereof for the time being in force) and relevant Schedules thereto and subject to the approval of Central Government, if required, and on recommendation made by the Nomination & Remuneration Committee and Board, approval of the members be and is hereby accorded to the re-appointment of Mr. Arpit J. Vyas (DIN: 01540057) (Mr. A. J. Vyas) as a Global Managing Director of the Company, for a further period of 5 (Five) years, on expiry of his present term of office, i.e. with effect from 1<sup>st</sup> June, 2024, on the terms and conditions including remuneration as set out hereunder with liberty to Board of Directors (hereinafter referred to as "the Board" which term shall be deemed to include Nomination & Remuneration Committee and/or any other Committee which the Board may constitute to exercise its powers, including the powers conferred by this resolution) to alter and vary the terms and conditions of the said re-appointment and/or remuneration within the parameters of the applicable laws or any amendments thereto.

**Tenure:** 5 (Five) years with effect from 1<sup>st</sup> June, 2024. The period of office of Mr. A. J. Vyas shall be liable to determination by retirement of Director by rotation.

**Function:** Mr. A. J. Vyas, shall have substantial powers of management subject to direction, control and superintendence of the Board of Directors.

Remuneration: Subject to overall limit on remuneration payable to all Managerial Personnel taken together, as laid down in the Companies Act, 2013, read with Schedule V thereto, Mr. A. J. Vyas shall be paid ₹ 15.00 lacs (Rupees Fifteen Lacs only) per month and the above remuneration payable to him may comprise salary, allowances, perquisites etc. as may be determined by the Board of Directors from time to time and may be payable monthly or otherwise provided that the perquisites shall be evaluated as per Income Tax Act and Rules wherever applicable. The remuneration for a part of the year shall be computed on pro rata basis.

**Sitting Fees:** Mr. A. J. Vyas shall not be entitled to any sitting fees.

**RESOLVED FURTHER THAT** wherein a financial year during the currency of his tenure, the Company has no profits or its profits are inadequate the remuneration payable to him shall not exceed the ceiling limit prescribed in Section II of Part II of Schedule V to the Companies Act, 2013, for that year, which will be payable to him as minimum remuneration for that year.

**RESOLVED FURTHER THAT** the Board be and is hereby also authorised to increase or revise the remuneration of Mr. A. J. Vyas subject to maximum remuneration of ₹ 20.00 lacs (Rupees Twenty Lacs only) per month, from time to time during the tenure of the said five years **AND THAT** the said increase or revision shall also be subject to overall limit on remuneration payable to all the then Managerial Personnel taken together, as laid down in the Companies Act, 2013, read with Schedule V thereto.

**RESOLVED FURTHER THAT** pursuant to the provisions of Regulation 17(6)(e) of the SEBI (Listing Obligations and Disclosure Requirements) Regulations, 2015 (**'SEBI Listing Regulations')** and other applicable regulations, approval of the members of the Company be and is hereby

**RESOLVED FURTHER THAT** the Board of Directors of the Company be and are hereby authorized to do all acts and take all such steps as may be necessary, proper or expedient to give effect to this resolution."

**Registered Office** 

Dishman Corporate House, Iscon-Bopal Road, Ambli, Ahmedabad - 380 058

Date: 9<sup>th</sup> August, 2023

By Order of the Board of Directors

Shrima G. Dave Company Secretary

# Notes

The Ministry of Corporate Affairs (MCA) has 1 vide its General Circular numbers 10/2022; 02/2022; 02/2021; 20/2020; 14/2020 and 17/2020 issued on 28th December, 2022, 5th May, 2022, 13th January, 2021, 5th May, 2020, 8th April, 2020 and 13<sup>th</sup> April, 2020 respectively read with Circular SEBI/HO/CFD/PoD-2/P/CIR/2023/4: numbers SEBI/HO/CFD/CMD2/CIR/P/2022/62; SEBI/HO/ CFD/CMD2/CIR/P/2021/11 and SEBI/HO/CFD/ CMD1/CIR/P/2020/79 issued by the Securities and Exchange Board of India (SEBI) on 5<sup>th</sup> January, 2023, 13<sup>th</sup> May, 2022, 15<sup>th</sup> January, 2021 and 12<sup>th</sup> May, 2020 respectively (hereinafter collectively referred to as **"the Circulars"**), allowed Companies to hold Annual General Meeting (AGM) through Video Conferencing (VC) or Other Audio Visual Means (OAVM), without the physical presence of members at a common venue. Hence, in compliance with provisions of the Companies Act, 2013 ("Act"), SEBI (Listing Obligations and Disclosure Requirements) Regulations, 2015 ("SEBI Listing Regulations") and the Circulars, the AGM of the Company is being held through VC/ OAVM. The deemed venue for the AGM shall be the Registered Office of the Company.

Central Depository Services (India) Limited **("CDSL")** will be providing facility for voting through remote e-Voting, for participation in the AGM through VC/OAVM facility and e-Voting during the AGM. Instructions for participating/ joining in the meeting through VC/OAVM and e-Voting during the AGM is explained hereunder at Note No.12 below.

- 2. As per the provisions of clause 3.A.II of the General Circular No. 20/2020 dated 5<sup>th</sup> May, 2020, issued by the MCA, the matters of Special Business as appearing at Item Nos. 3 to 6 of the accompanying Notice, are considered to be unavoidable by the Board and hence, form part of this Notice.
- 3. The relevant Explanatory Statement and reasons in respect of proposed special business pursuant to Section 102(1) of the Companies Act, 2013 are annexed hereto.
- 4. As the AGM shall be conducted through VC/OAVM, the facility for appointment of proxies by the members will not be available for this AGM and hence the Proxy Form and Attendance Slip including Route Map are not annexed to this Notice.
- 5. Participation of members through VC/OAVM will be reckoned for the purpose of quorum for the AGM as per section 103 of the Act.
- 6. Institutional/Corporate members are required to send a scanned copy (PDF/JPG format) of its Board or Governing Body Resolution/Authorization, authorizing its representative to attend the AGM through VC/OAVM on its behalf and to vote through remote e-Voting. The said Resolution/ Authorization shall be sent through its registered email address to the Scrutinizer at the email address viz. csashokppathak@gmail.com or to the Company at grievance@imdcal.com.
- 7. At the ensuing AGM, Mr. Janmejay R. Vyas retires by rotation and being eligible, offers himself for reappointment. The information or details required as per Regulation 36(3) of SEBI Listing Regulations and Secretarial Standard on General Meetings ("SS-2") issued by the Institute of Company Secretaries of India, pertaining to him (brief Resume) are as under:

Name of the Director	Mr. Janmejay R. Vyas (Mr. J. R. Vyas)
Age	72 years
	17 <sup>th</sup> July, 2007 (before merger of erstwhile Dishman Pharmaceuticals and Chemicals Limited into the Company).
Qualification	He has a bachelor's degree in Chemistry from St. Xavier's College, Ahmedabad and a bachelor's degree in Pharma & Fine Chemical Technology from the UDCT, Mumbai.
Experience (including expertise in specific functional area)	He is a Technocrat having more than 40 years wide experience in Pharma Technology. He was acting as a consultant to various pharmaceutical companies during 1974 to 1983. In 1983, he promoted the parent Company namely erstwhile M/s. Dishman Pharmaceuticals and Chemicals Ltd. ("DPCL"). Thereafter, DPCL has been merged into the Company w.e.f. 17 <sup>th</sup> March, 2017 vide order of Hon'ble High Court of Gujarat dated 16 <sup>th</sup> December, 2016 [Now after merger of DPCL into the Company herein afterreferred as "DCAL"]. He was managing the affairs of the DCAL since its inception. He has been the head of the research and development division of the DCAL since last 31 years. In 1987, he set-up the Naroda facility of DCAL. Based on his understanding of the potential international outsourcing opportunity developing in the global pharmaceutical industry, he initiated the expansion of DCAL at Bavla in 1996.

His emphasis on quality and adhering to international manufacturing standards ensured that Bavla facility was set-up and developed as per internationally accepted standards. He has successfully marketed the DCAL's in-house technologies and products, research and production capabilities both domestically and internationally. He has been felicitated with (i) the 'Bharatiya Udyog Ratan Award' in September 2000 by the Indian Economic Development & Research Association, New Delhi; (ii) the 'Outstanding Entrepreneur'1999 by the Federation of Gujarat Industries, Baroda and (iii) the 'AMA-Atlas Dy-Chem Outstanding Entrepreneur of the Year Award 2008' from Ahmedabad Management Association (AMA).
He is husband of Mrs. Deohooti J. Vyas, Whole-Time Director and father of Mr. Arpit J. Vyas, Global Managing Director of the Company.
1000 equity shares of ₹ 2/- each.
In terms of Section 152 of the Companies Act, 2013, he retires by rotation at the ensuing Annual General Meeting and being eligible offers himself for re-appointment.
₹ 1.10 crores during FY 2022-23.
Maximum of $\exists$ 2.00 Crores (Rupees Two Crores only) per annum (excluding any tax incidence applicable upon the Company under the applicable tax laws and the payment of sitting fees, if any) as approved by the Members of the Company at its meeting held on 24 <sup>th</sup> September, 2019 subject to approval under regulation 17(6)(ca) of SEBI Listing Regulations, if any required.
Pl. refer Corporate Governance Report section of the Annual Report 2022-23.
None
None

Further, at the ensuing Annual General Meeting, Ms. Maitri K. Mehta is proposed to be re-appointed as an Independent Director of the Company for the second term w.e.f. 1<sup>st</sup> April, 2024 AND Mr. Arpit J. Vyas is proposed to be re-appointed as Global Managing Director of the Company w.e.f. 1<sup>st</sup> June, 2024. In respect of these Directors, the required information and details as stipulated under Regulation 36(3) of SEBI Listing Regulations and SS-2 issued by Institute of Company Secretaries of India are given in the relevant Explanatory Statement of this Notice.

- 8. Members holding shares in demat form are requested to intimate any change in their address and/or bank details immediately to their Depository Participants and to Registrar & Share Transfer Agent of the Company in case shares are held in physical form.
- 9. To support 'Green Initiative' shareholders who hold shares in electronic mode and who have not registered their email addresses, so far, are requested to register their email address and changes therein from time to time, with their concerned Depository Participant. Shareholders who holds share in physical mode are requested to register their email addresses with the Company/Registrar.

### ELECTRONIC DISPATCH OF ANNUAL REPORT AND PROCESS FOR REGISTRATION OF EMAIL ID FOR OBTAINING COPY OF ANNUAL REPORT:

 In compliance with, the MCA and SEBI Circulars, Notice of the Meeting along with the Annual Report for FY 2022-23 is being sent only through electronic mode to those Members whose email addresses are registered with the Company/

### Dishman Carbogen Amcis Limited / Annual Report 2022-23

Depositories. Members may note that the Notice and Annual Report for FY 2022-23 will also be available on website of the Company, i.e. <u>www.</u> <u>imdcal.com</u>; website of the Stock Exchanges i.e. BSE Limited and National Stock Exchange of India Limited at <u>www.bseindia.com</u> and <u>www.nseindia.</u> <u>com</u> respectively, and on the website of the CDSL <u>www.evotingindia.com</u>.

11. Members holding shares in physical mode and who have not registered/updated their email addresses with the Company are requested to register/update their email addresses by writing to the Company with details of folio number along with self-attested copy of PAN card at grievance@imdcal.com.

Members holding shares in dematerialized mode are requested to register/update their email addresses with the relevant Depository Participant.

### INSTRUCTIONS FOR SHAREHOLDERS ATTENDING THE AGM THROUGH VC/OAVM & E-VOTING DURING AGM ARE AS UNDER:

- Members will be provided with a facility to attend the AGM through VC/OAVM through the CDSL e-Voting system. The procedure for attending meeting & e-Voting during the AGM is same as the instructions mentioned under the head "INSTRUCTION FOR E-VOTING".
- 13. The link for VC/OAVM to attend meeting will be available where the EVSN of Company will be displayed after successful login as per the instructions mentioned under the head "INSTRUCTION FOR E-VOTING".
- 14. The Members can join the AGM in the VC/OAVM mode 30 minutes before and after the scheduled time of the commencement of the Meeting by following the procedure mentioned hereunder in the Notes to the Notice. The facility of joining the AGM through VC/OAVM will be available for Members on first come first served basis.
- 15. Members are encouraged to join the Meeting through Laptops/IPads for better experience.
- 16. Further, Members will be required to allow Camera and use Internet with a good speed to avoid any disturbance during the meeting.
- 17. Please note that Participants Connecting from Mobile Devices or Tablets or through Laptop connecting via Mobile Hotspot may experience Audio/Video loss due to Fluctuation in their respective network. It is therefore recommended to use Stable Wi-Fi or LAN Connection to mitigate any kind of aforesaid glitches.
- 18. For ease of conduct, members who would like to express their views/ask questions during the meeting may register themselves as a speaker by sending their request in advance at least

7 (seven) days prior to meeting mentioning their name, demat account number/folio number, email id, mobile number at <u>grievance@imdcal.com</u>. The members who do not wish to speak during the AGM but have queries may send their queries in advance 7 (seven) days prior to meeting mentioning their name, demat account number/folio number, email id, mobile number at <u>grievance@imdcal.com</u>. These queries will be replied to by the Company suitably by email. Those Members who have registered themselves as a speaker will only be allowed to express their views/ask questions during the meeting.

- 19. Members of the Company under the category of Institutional Investors are encouraged to attend and vote at the AGM through VC/OAVM.
- 20. Only those shareholders, who are present in the AGM through VC/OAVM facility and have not casted their vote on the Resolutions through remote e-Voting and are otherwise not barred from doing so, shall be eligible to vote through e-Voting system available during the AGM.
- 21. If any Votes are cast by the shareholders through the e-Voting available during the AGM and if the same shareholders have not participated in the meeting through VC/OAVM facility, then the votes cast by such shareholders shall may be considered invalid as the facility of e-Voting during the meeting is available only to the shareholders attending the meeting.
- 22. Shareholders who have voted through remote e-Voting will be eligible to attend the AGM. However, they will not be eligible to vote at the AGM.
- 23. Members who need assistance before or during the AGM, can send a request at <u>helpdesk.evoting@</u> <u>cdslindia.com</u> or contact at toll free no. 1800 22 55 33.

### 24. E-Voting

In terms of Section 108 of the Companies Act, 2013 read with the Companies (Management and Administration) Rules, 2014 ("Rules"), as amended, Regulation 44 of SEBI (Listing Obligations and Disclosure Requirements) Regulations, 2015 and the Circulars, the Company is pleased to provide the e-Voting facility through Central Depository Services Limited (CDSL) to its Members holding shares in physical or dematerialized form, as on the cut-off date to exercise their right to vote by electronic means on any or all of the business specified in the accompanying Notice (the "remote e-Voting").

The facility for voting during the AGM will also be made available. Members present in the AGM through VC/OAVM and who have not cast their vote on the resolutions through remote e-Voting and are otherwise not barred from doing so, shall be eligible to vote through the e-Voting system during the AGM. The information with respect to Voting Process and other instructions regarding remote e-Voting are detailed hereinafter under "INSTRUCTION FOR E-VOTING".

- 25. Voting rights shall be reckoned on the paid-up value of shares registered in the name of the member/beneficial owner as on the cut-off date i.e. Wednesday, 20<sup>th</sup> September, 2023. Members holding shares either in physical form or dematerialized form, as on cut-off date only shall be entitled to vote on the Resolutions set forth in the Notice. A person who is not a Member as on the cut-off date should treat this Notice of AGM for information purpose only.
- 26. In case of joint holders, the Member whose name appears as the first holder in the order of names as per the Register of Members of the Company will be entitled to vote at the AGM.

### 27. General information on e-Voting

- (i) The e-Voting period commence on, Sunday, 24<sup>th</sup> September, 2023 at 9.00 a.m. and ends on Tuesday, 26<sup>th</sup> September, 2023 at 5.00 p.m. During this period, shareholders holding shares either in physical form or in dematerialised mode as on Wednesday, 20<sup>th</sup> September, 2023 (cut-off date) may cast their vote electronically. The e-Voting module will be disabled by CDSL for voting thereafter. Once the vote on resolution is casted by the shareholder, he shall not be allowed to change it subsequently.
- (ii) Mr. Ashok P. Pathak, Practicing Company Secretary (Membership No. ACS: 9939; CP No: 2662) (Address: F-904, Titanium City Centre, 100 ft. Anand Nagar Road, Near Indian Oil Petrol Pump, Satellite, Ahmedabad-380015) has been appointed as the Scrutinizer to scrutinize the voting during the AGM and the remote e-Voting process in a fair and transparent manner.
- (iii) The Scrutinizer shall first count the votes cast at the meeting, thereafter, unblock the votes cast through remote e-Voting in the presence of at least two witnesses not in employment of the Company.
- (iv) The Scrutinizer shall within a period not exceeding 48 hours from the conclusion of the AGM make a Consolidated Scrutinizer's Report of the votes cast in favour or against, if any, and submit the same to the Chairman of the meeting or a person so authorised by him in writing, who shall countersign the same.
- (v) The results shall be declared forthwith by the Chairman or a person so authorised by him in writing on receipt of consolidated report from the Scrutinizer. The Results declared along with Scrutinizer's Report will be displayed on the:
  - (i) Notice Board of the Company at its Registered Office;

- (ii) Company's website <u>https://imdcal.com/investor-relations;</u>
- (iii) CDSL website <u>www.evotingindia.com</u> and
- (iv) Stock exchanges' website <u>www.nseindia.com</u> and <u>www.bseindia.com</u>.
- 28. Members desiring any relevant information with regard to the Accounts or any other matter at the Annual General Meeting are requested to write to the Company at least 7 (Seven) days before the date of the meeting through email at grievance@ imdcal.com to enable the management to keep the required information available at the meeting.
- 29. Pursuant to SEBI Circular no. SEBI/HO/MIRSD/ MIRSD-PoD-1/P/CIR/2023/37 dated 16th March, 2023 ("SOP Circular"), issued in supersession of earlier circulars issued by SEBI bearing nos. SEBI/HO/ MIRSD/MIRSD\_RTAMB/P/CIR/2021/655 dated 3rd November, 2021 and SEBI/HO/MIRSD/MIRSD\_ RTAMB/P/CIR/2021/687 dated 14th December, 2021, SEBI has mandated Members holding shares in physical form to submit PAN, complete address, email address, mobile number, specimen signature, bank details and Nomination ("KYC details"). The Company sent individual letters to all the Members holding shares in physical form for furnishing the aforesaid details. The said communication is also available on the website of the Company. Accordingly, the Registrar and Transfer Agent (RTA) can not process any service requests or complaints received from the holders/ claimants, till their KYC details are updated. The KYC details should be updated by 1st October, 2023, after which RTA shall be constrained to freeze such folios where KYC details are not updated.

The securities in the frozen folios shall be eligible:

- To lodge any grievance or avail of any service, only after furnishing the complete documents/ details as mentioned above;
- To receive any payment including dividend, interest or redemption amount (which would be only through electronic mode) only after they comply with the above stated requirements.

In line with this SOP Circular, the Company sent individual letters to all the Members holding shares in physical form for furnishing the aforesaid details. The said communication is also available on the website of the Company. In view of this requirement and to eliminate all risks associated with physical shares and for ease of portfolio management, Members holding shares in physical form are requested to update their KYC details via Form ISR-1 and Form ISR-2, and register nomination via Form SH-13 or make changes in their nomination details via Form SH-14 and Form ISR-3. In case of dematerialised shares, the Members can file their nomination with the respective Depository Participants (DPs).

### Dishman Carbogen Amcis Limited / Annual Report 2022-23

Further, Members holding shares in physical form are requested to ensure that their PAN is linked to Aadhaar to avoid freezing of folios. Such frozen folios shall be referred by RTA/Company to the administering authority under the Benami Transactions (Prohibitions) Act, 1988 and/or Prevention of Money Laundering Act, 2002, after December 31, 2025.

- 30. Members may please note that SEBI vide its Circular SEBI/HO/MIRSD/MIRSD\_RTAMB/P/CIR/2022/8 No dated January 25, 2022 has mandated the Listed Companies to issue securities in demat form only while processing service requests viz. Issue of duplicate securities certificate; claim from Unclaimed Suspense Account: Renewal/Exchange of securities certificate; Endorsement; Sub-division/Splitting of securities certificate; Consolidation of securities certificates/folios; Transmission and Transposition. Accordingly, Shareholders are requested to make service requests by submitting a duly filled and signed Form ISR-4, the format of which is available on the Company's website under the weblink at https://www.imdcal.com/investor-relations under the head "Attention to Investors → Attention to Physical Shareholders" and on the website of the Company's RTA at <u>https://web.linkintime.co.in/</u> client-downloads.html under the head "General". It may be noted that any service request can be processed only after the folio is KYC compliant. SEBI vide its notification dated 24<sup>th</sup> January, 2022 has amended Regulation 40 of the SEBI (LODR) and has mandated that all requests for transfer of securities including transmission and transposition requests shall be processed only in dematerialized form. In view of the same and to eliminate all risks associated with physical shares and avail various benefits of dematerialisation, Members are advised to dematerialise the shares held by them in physical form. Members can contact the Company or RTA, for assistance in this regard.
- 31. Dispute Resolution Mechanism at Stock Exchanges-SEBI, vide its circular no. SEBI/HO/ MIRSD/MIRSD\_RTAMB/P/CIR/2022/76 dated 30<sup>th</sup> May, 2022, provided an option for arbitration as a Dispute Resolution Mechanism for investors. As per this circular, investors can opt for arbitration with Stock Exchanges in case of any dispute against the Company or its Registrar and Transfer Agent on delay or default in processing any investor services related request.

In compliance with SEBI letter no SEBI/HO/ OIAE/2023/03394 dated 27<sup>th</sup> January, 2023, regarding "Generating Awareness on Availability of Dispute Resolution mechanism", the Company had sent communication intimating about the said Dispute Resolution Mechanism to all the Members holding shares in physical form through SMS whose mobile number is registered with the Company. The Company has also sent letters regarding the same to the Members holding shares in physical form through Speed Post whose address is registered with the Company on a voluntary basis. 32. (a) Pursuant to the provisions of Section 124(5) and 125 of the Companies Act, 2013, the Company has transferred the unpaid or unclaimed dividend upto and for the financial years 2014-15 (final dividend declared) and 2015-16 (Interim dividend declared), to the Investor Education and Protection Fund (IEPF) established by the Central Government.

> The details of unclaimed dividend amounts as referred to sub section (2) of Section 125 read with Rule 8 of Investor Education and Protection Fund Authority (Accounting, Audit, Transfer and Refund) Rules, 2016 of the Companies Act, 2013, is available on the Company's website: <u>www.imdcal.com</u>.

- (b) Adhering to the various requirements set out in the Investor Education and Protection Fund Authority (Accounting, Audit, Transfer and Refund) Rules, 2016, as amended, the Company has during financial year 2022-23, transferred to the IEPF Authority all shares in respect of which dividend had remained unpaid or unclaimed for seven consecutive years or more as on the due date of transfer, i.e. 28<sup>th</sup> October, 2022 and 9<sup>th</sup> April, 2023. Details of shares transferred to the IEPF Authority are available on the website of the Company and the same can be accessed through the link https://www.imdcal.com/investor-relations. The said details have also been uploaded on the website of the IEPF Authority and the same can be accessed through the link www.iepf.gov.in.
- (c) Members may note that shares as well as unclaimed dividends transferred to IEPF Authority can be claimed back from them. Concerned members/investors are advised to visit the weblink <u>http://www.iepf.gov.in/</u> <u>IEPF/corporates.html</u> or contact Link Intime India Private Limited for lodging claim for refund of shares and/or dividend from the IEPF Authority.
- 33. The Register of Directors and Key Managerial Personnel and their shareholding, maintained under Section 170 of the Act, and the Register of Contracts or Arrangements in which the Directors are interested, maintained under Section 189 of the Act, will be available electronically for inspection by the members during the AGM. All documents referred to in the accompanying Notice will also be available for electronic inspection without any fee by the members from the date of circulation of this Notice up to the date of AGM, i.e. 27<sup>th</sup> September, 2023. Members seeking to inspect such documents can send an email at <u>grievance@imdcal.com</u>.
- 34. Members are entitled to make nomination in respect of shares held by them. Members desirous of making nominations are requested to send the prescribed Form (SH-13) duly filled in and signed by them to the Depository Participants in case the shares are held in electronic form and to Registrar

& Share Transfer Agent of the Company in case shares are held in physical form. The said form can be downloaded from the Company's website at <u>https://www.imdcal.com/investor-relations</u> under the head "Attention to Investors → Attention to Physical Shareholders".

### **INSTRUCTION FOR E-VOTING**

# Instructions and Procedure for remote e-Voting, attending meeting and e-Voting during the AGM

- (i) The voting period begins on Sunday, 24<sup>th</sup> September, 2023 at 9.00 a.m. and ends on Tuesday, 26<sup>th</sup> September, 2023 at 5.00 p.m. During this period shareholders' of the Company, holding shares either in physical form or in dematerialized form, as on the cut-off date i.e. Wednesday, 20<sup>th</sup> September, 2023 may cast their vote electronically. The e-Voting module shall be disabled by CDSL for voting thereafter.
- Shareholders who have already voted prior to the meeting date would not be entitled to vote at the meeting.
- (iii) Pursuant to SEBI Circular No. SEBI/HO/CFD/ CMD/CIR/P/2020/242 dated 9<sup>th</sup> December, 2020, under Regulation 44 of Securities and Exchange Board of India (Listing Obligations and Disclosure Requirements) Regulations, 2015, listed entities are required to provide remote e-Voting facility to its shareholders, in respect of all shareholders'

resolutions. However, it has been observed that the participation by the public non-institutional shareholders/retail shareholders is at a negligible level.

Currently, there are multiple e-Voting service providers (ESPs) providing e-Voting facility to listed entities in India. This necessitates registration on various ESPs and maintenance of multiple user IDs and passwords by the shareholders.

In order to increase the efficiency of the voting process, pursuant to a public consultation, it has been decided to enable e-Voting to all the demat account holders, by way of a single login credential, through their demat accounts/ websites of Depositories/Depository Participants. Demat account holders would be able to cast their vote without having to register again with the ESPs, thereby, not only facilitating seamless authentication but also enhancing ease and convenience of participating in e-Voting process.

(iv) In terms of SEBI circular no. SEBI/HO/CFD/CMD/ CIR/P/2020/242 dated 9<sup>th</sup> December, 2020 on e-Voting facility provided by Listed Companies, Individual Members holding securities in demat mode are allowed to vote through their demat account maintained with Depositories and Depository Participants. Members are advised to update their mobile number and email Id in their demat accounts in order to access e-Voting facility.

Pursuant to abovesaid SEBI Circular, Login method for e-Voting and joining virtual meetings **for Individual Members holding securities in Demat mode** is given below:

Type of Members	Login Method
Individual Members holding securities in Demat mode with <b>CDSL</b> <b>Depository</b>	1) Users of who have opted for CDSL's Easi/Easiest facility, can login through their existing user id and password. Option will be made available to reach e-Voting page without any further authentication. The users to login to Easi/Easiest are requested to visit CDSL website <u>www.cdslindia.com</u> and click on login icon & New System Myeasi Tab.
	2) After successful login the Easi/Easiest user will be able to see the e-Voting option for eligible companies where the e-Voting is in progress as per the information provided by Company. On clicking the e-Voting option, the user will be able to see e-Voting page of the e-Voting service provider for casting your vote during the remote e-Voting period or joining virtual meeting & voting during the meeting. Additionally, there is also links provided to access the system of all e-Voting Service Providers i.e. CDSL/NSDL/KARVY/LINKINTIME, so that the user can visit the e-Voting service providers' website directly.
	3) If the user is not registered for Easi/Easiest, option to register is available at CDSL website <u>www.cdslindia.com</u> and click on login & New System Myeasi Tab and then click on registration option.
	4) Alternatively, the user can directly access e-Voting page by providing Demat Account Number and PAN No. from an e-Voting link available on <u>www.</u> <u>cdslindia.com</u> home page. The system will authenticate the user by sending OTP on registered Mobile & Email as recorded in the Demat Account. After successful authentication, user will be able to see the e-Voting option where the e-Voting is in progress and also able to directly access the system of all e-Voting Service Providers.

Type of Members	Login Method
Individual Members holding securities in demat mode with <b>NSDL</b> <b>Depository</b>	I) If you are already registered for NSDL IDeAS facility, please visit the e-Services website of NSDL. Open web browser by typing the following URL: <u>https://eservices.nsdl.com</u> either on a Personal Computer or on a mobile. Once the home page of e-Services is launched, click on the "Beneficial Owner" icon under "Login" which is available under 'IDeAS' section. A new screen will open. You will have to enter your User ID and Password. After successful authentication, you will be able to see e-Voting services. Click on "Access to e-Voting" under e-Voting services and you will be able to see e-Voting page. Click on Company name or e-Voting service provider name and you will be re-directed to e-Voting service provider website for casting your vote during the remote e-Voting period or joining virtual meeting & voting during the meeting.
	2) If the user is not registered for IDeAS e-Services, option to register is available at <a href="https://eservices.nsdl.com">https://eservices.nsdl.com</a> . Select "Register Online for IDeAS" Portal or click at <a href="https://eservices.nsdl.com/SecureWeb/IdeasDirectReg.jsp">https://eservices.nsdl.com</a> . Select "Register Online for IDeAS" Portal or click at <a href="https://eservices.nsdl.com/SecureWeb/IdeasDirectReg.jsp">https://eservices.nsdl.com</a> . Select "Register Online for IDeAS" Portal or click at <a href="https://eservices.nsdl.com/SecureWeb/IdeasDirectReg.jsp">https://eservices.nsdl.com/SecureWeb/IdeasDirectReg.jsp</a>
	3) Visit the e-Voting website of NSDL. Open web browser by typing the following URL: <u>https://www.evoting.nsdl.com/</u> either on a Personal Computer or on a mobile. Once the home page of e-Voting system is launched, click on the icon "Login" which is available under 'Shareholder/Member' section. A new screen will open. You will have to enter your User ID (i.e. your sixteen digit demat account number hold with NSDL), Password/OTP and a Verification Code as shown on the screen. After successful authentication, you will be redirected to NSDL Depository site wherein you can see e-Voting page. Click on Company name or e-Voting service provider name and you will be redirected to e-Voting service provider website for casting your vote during the remote e-Voting period or joining virtual meeting & voting during the meeting
Individual Members (holding securities in demat mode) login through their <b>Depository</b> <b>Participants (DP)</b>	You can also login using the login credentials of your demat account through your Depository Participant registered with NSDL/CDSL for e-Voting facility. After successful login, you will be able to see e-Voting option. Once you click on e-Voting option, you will be redirected to NSDL/CDSL Depository site after successful authentication, wherein you can see e-Voting feature. Click on Company name or e-Voting service provider name and you will be redirected to e-Voting service provider's website for casting your vote during the remote e-Voting period or joining virtual meeting & voting during the meeting.

**Important note:** Members who are unable to retrieve User ID/Password are advised to use Forget User ID and Forget Password option available at abovementioned website.

# Helpdesk for Individual Members holding securities in demat mode for any technical issues related to login through Depository i.e. CDSL and NSDL

Login type	Helpdesk details
Individual Members holding securities in Demat mode with <b>CDSL</b>	Members facing any technical issue in login can contact CDSL helpdesk by sending a request at <u>helpdesk.evoting@cdslindia.com</u> or contact at toll free no. 1800 22 55 33.
Individual Members holding securities in Demat mode with <b>NSDL</b>	Members facing any technical issue in login can contact NSDL helpdesk by sending a request at <u>evoting@nsdl.co.in</u> or call at toll free no.: 1800 1020 990 and 1800 22 44 30

- (v) Login method for e-Voting and joining virtual meeting for **Physical Members and Members other than** individual holding shares in Demat form.
  - 1) The members should log on to the e-Voting website <u>www.evotingindia.com</u>.
  - 2) Click on "Shareholders" module.

- 3) Now Enter your User ID
  - a. For CDSL: 16 digits beneficiary ID,
  - b. For NSDL: 8 Character DP ID followed by 8 Digits Client ID,
  - c. Members holding shares in Physical Form should enter Folio Number registered with the Company.
- 4) Next enter the Image Verification as displayed and Click on Login.
- 5) If you are holding shares in demat form and had logged on to <u>www.evotingindia.com</u> and voted on an earlier e-Voting of any Company, then your existing password is to be used.
- 6) If you are a first time user follow the steps given below:

	For Physical Members and other than individual Members holding shares in Demat form		
PAN	Enter your 10 digit alpha-numeric PAN issued by Income Tax Department (Applicable for both demat shareholders as well as physical shareholders)		
	• Members who have not updated their PAN with the Company/Depository Participant are requested to use the sequence number which is mentioned in Email sent or contact Company/RTA.		
Dividend Bank Details	<b>d</b> Enter the Dividend Bank Details or Date of Birth (in dd/mm/yyyy format) as recorded in your demat account or in the Company records in order to login.		
OR Date of Birth (DOB)	• If both the details are not recorded with the depository or Company please enter the member id/folio number in the Dividend Bank details field.		

- (vi) After entering these details appropriately, click on "SUBMIT" tab.
- (vii) Members holding shares in physical form will then directly reach the Company selection screen. However, members holding shares in demat form will now reach 'Password Creation' menu wherein they are required to mandatorily enter their login password in the new password field. Kindly note that this password is to be also used by the demat holders for voting for resolutions of any other Company on which they are eligible to vote, provided that Company opts for e-Voting through CDSL platform. It is strongly recommended not to share your password with any other person and take utmost care to keep your password confidential.
- (viii) For Members holding shares in physical form, the details can be used only for e-Voting on the resolutions contained in this Notice.
- (ix) Click on the EVSN 230824032 for the relevant "Dishman Carbogen Amcis Limited" on which you choose to vote.
- (x) On the voting page, you will see "RESOLUTION DESCRIPTION" and against the same the option "YES/NO" for voting. Select the option YES or NO as desired. The option YES implies that you assent to the Resolution and option NO implies that you dissent to the Resolution.
- (xi) Click on the "RESOLUTIONS FILE LINK" if you wish to view the entire Resolution details.

- (xii) After selecting the resolution, you have decided to vote on, click on "SUBMIT". A confirmation box will be displayed. If you wish to confirm your vote, click on "OK", else to change your vote, click on "CANCEL" and accordingly modify your vote.
- (xiii) Once you "CONFIRM" your vote on the resolution, you will not be allowed to modify your vote.
- (xiv) You can also take a print of the votes cast by clicking on "Click here to print" option on the Voting page.
- (xv) If a demat account holder has forgotten the login password then Enter the User ID and the image verification code and click on Forgot Password & enter the details as prompted by the system.
- (xvi) There is also an optional provision to upload BR/ POA if any uploaded, which will be made available to scrutinizer for verification.

### (XVII) PROCESS FOR THOSE SHAREHOLDERS WHOSE EMAIL ADDRESSES/MOBILE NO. ARE NOT REGISTERED WITH THE DEPOSITORIES/THE COMPANY:

a) For Physical shareholders: please provide necessary details like Folio No., Name of shareholder, scanned copy of the share certificate (front and back), PAN (self attested scanned copy of PAN card), AADHAAR (self attested scanned copy of Aadhaar Card) by email to Company at grievance@imdcal.com/ RTA email id at ahmedabad@linkintime.co.in

- b) For Demat shareholders: Please update your email id & mobile no. with your respective Depository Participant (DP)
- c) For Individual Demat shareholders: Please update your email id & mobile no. with your respective Depository Participant (DP) which is mandatory while e-Voting & joining virtual meetings through Depository.
- (xviii) Additional Facility for Non–Individual Shareholders and Custodians–For remote Voting only.
  - Non-Individual shareholders (i.e. other than Individuals, HUF, NRI etc.) and Custodian are required to log on to <u>www.</u> <u>evotingindia.com</u> and register themselves in the "Corporates" module.
  - A scanned copy of the Registration Form bearing the stamp and sign of the entity should be emailed to <u>helpdesk.evoting@</u> <u>cdslindia.com</u>.
  - After receiving the login details a Compliance User should be created using the admin login and password. The Compliance User would be able to link the account(s) for which they wish to vote on.
  - The list of accounts linked in the login will be mapped automatically & can be delink in case of any wrong mapping.

- It is Mandatory that, a scanned copy of the Board Resolution and Power of Attorney (POA) which they have issued in favour of the Custodian, if any, should be uploaded in PDF format in the system for the Scrutinizer to verify the same.
- Alternatively Non Individual shareholders are required mandatory to send the relevant Board Resolution/Authority letter etc. together with attested specimen signature of the duly authorized signatory who are authorized to vote, to the Scrutinizer at the email address viz. <u>csashokppathak@gmail.com</u> and to the Company at the email address viz <u>grievance@imdcal.com</u>, if they have voted from individual tab & not uploaded same in the CDSL e-Voting system for the Scrutinizer to verify the same.
- (xix) If you have any queries or issues regarding attending AGM & e-Voting from the e-Voting System, you may refer the Frequently Asked Questions ("FAQs") and e-Voting manual available at <u>www.evotingindia.com</u>, under help section or write an email to <u>helpdesk.evoting@cdslindia.com</u> or contact Mr. Rakesh Dalvi at toll free no. 1800 22 55 33.

Contact Details:	
Company	<b>Dishman Carbogen Amcis Limited</b> E-mail: <u>grievance@imdcal.com</u> Phone No.: 02717-420102/124
Registrar & Transfer Agent	Link Intime India Pvt. Ltd.
Ahmedabad Office	506-508, Amarnath Business Centre-1, (ABC-1), Besides Gala Business Centre, Near St. Xavier's College Corner, Off C G Road, Ellisebridge, Ahmedabad - 380 006 E-mail: <u>ahmedabad@linkintime.co.in</u> Phone No.: 079 – 2646 5179
e-Voting Agency	<b>Central Depository Services (India) Limited</b> Name of Official – Mr. Rakesh Dalvi Designation – Sr. Manager Address - 25 <sup>th</sup> Floor, A Wing, Marathon Futurex, Mafatlal Mills Compound, NM Joshi Marg, Lower Parel (E), Mumbai - 400 013 E-mail: <u>helpdesk.evoting@cdslindia.com</u> Phone/Helpline No./Toll free No.: 1800 22 55 33
Scrutinizer	Mr. Ashok P. Pathak, Practicing Company Secretary E-mail: <u>csashokppathak@gmail.com</u>

# EXPLANATORY STATEMENT AS REQUIRED UNDER SECTION 102(1) OF THE COMPANIES ACT, 2013

The following Explanatory Statement sets out all material facts relating to the special business mentioned in the accompanying Notice dated 9<sup>th</sup> August, 2023.

### **ITEM NO. 3**

As per Regulation 17(6)(ca) of the SEBI (Listing Obligations and Disclosure Requirements) Regulations, 2015 (**"SEBI Listing Regulations"**), the approval of the members of the Company by way of special resolution, giving details of remuneration, is required every year for payment of annual remuneration to single Non-Executive Director exceeding 50% (fifty percent) of the total annual remuneration payable to all Non-Executive Directors of the Company.

In the 12<sup>th</sup> Annual General Meeting held on 24<sup>th</sup> September, 2019, the members of the Company had granted their approval for payment of remuneration to Mr. Janmejay R. Vyas (DIN: 00004730) (Mr. J. R. Vyas), Director of the Company, for the professional services availed/to be availed by the Company w.e.f. 1st April, 2019, in such manner and on such other terms, as the Board of Directors (with liberty to the Board of Directors to delegate this power) may, from time to time determine in consultation with Mr. J. R. Vyas, subject to maximum of ₹ 2.00 crores (Rupees Two Crores only) per annum (excluding any tax incidence applicable upon the Company under the applicable tax laws and the payment of sitting fees, if any). The said approval has been given by the members is ongoing basis i.e. without any reference to specific duration subject to limit of remuneration of  $\exists$  2.00 crores per annum and subject to regulation 17(6)(ca) of Listing Regulations.

It is likely that in some or all of the years, the remuneration payable to Mr. J.R. Vyas may exceed 50% of the total remuneration payable to all non-executive Directors for any particular financial year. Accordingly, the approval of members of the Company is sought under Regulation 17(6)(ca) of the Listing Regulations for the payment of remuneration not exceeding  $\boxed{7}$  2.00 crores (Rupees Two Crores only) [excluding any tax incidence applicable upon the Company under the applicable tax laws and the payment of sitting fees, if any] for the professional services availed/to be availed by the Company, for the financial year 2023-24, being an amount exceeding 50% (fifty percent) of the total annual remuneration payable to all the Non-Executive Directors of the Company.

Your Directors, therefore, recommend a Special Resolution at item No.3 for your approval. Mrs. Deohooti J. Vyas, Whole-time Director and Mr. Arpit J. Vyas, Global Managing Director of the Company may be considered as concerned and interested as being relatives of Mr. J. R. Vyas and Mr. J. R. Vyas may also be considered as concerned and interested as the resolution pertains to himself. The other relatives of Mr. J. R. Vyas may be deemed to be interested in the said resolution of the Notice, to the extent of their shareholding interest, if any, in the Company. Save and except the above, none of the other Directors/Key Managerial Personnel of the Company/their relatives are, in any way, concerned or interested, financially or otherwise, in the resolution.

### **ITEM NO. 4**

Section 197 of the Companies Act, 2013 provides for payment of remuneration by way of commission to a Director who is neither in whole time employment nor a Managing Director, up to a limit of one per cent of the net profits, if the Company has a Managing or Whole-Time Director or three per cent in case the Company is managed by the Board of Directors having no Whole-Time or Managing Director, if the Members by special resolution authorizes such payment.

As the members are aware that the approval of members availed by way of Special resolution passed on 20th September, 2018 for payment of remuneration by way of Commission to Non-Executive Directors of the Company (i.e. Directors other than the Managing Director/Whole-Time Director, but including Independent Directors) ("NED") for a period of five years starting from financial year ending on 31st March, 2019 upto and including financial year ending on 31<sup>st</sup> March, 2023. Subsequently, upon amendments made by MCA in Section 149(9) and Section 197(3) as well as in Schedule V of the Companies Act, 2013, the Members of the Company by passing a special resolution on 19th July, 2021, in partial modification to the Resolution passed at the 20<sup>th</sup> September, 2018 as aforesaid, had approved payment of remuneration to the NED of the Company, in case of no/inadequate profit for the three financial years, i.e., 2020-21; 2021-22 and 2022-23 in accordance with the limits prescribed under Schedule V to the Act.

The Member's authorization of said payment of commission to NED has been expired on the completion of financial year 2022-23 and the same requires further renewal.

The Company's NED are leading professionals having rich experience in functional areas such as business strategy, financial governance, corporate governance amongst others. The Company's NED have made invaluable contributions towards the Company's growth, business strategy, monitoring of risk management and compliances. Considering the above and looking to the trend in the industry, effective governance and expected contribution by the NED and in line with the recommendations made by the members of Nomination and Remuneration Committee, Board of Directors at its meeting held on 9th August, 2023 recommended the proposal for payment of remuneration payable to NED of the Company, by way of commission not exceeding 1% (one percent) of the net profits of the Company calculated in accordance with the provisions of the Act, for a period of 3 (three) financial years commencing from financial year 2023-24 upto and including financial year 2025-26 AND wherein any financial year the Company has no profits

or has inadequate profit, NED be paid remuneration within overall limit specified in the amended Table A of Section II of Part II of Schedule V of the Companies Act, 2013 or any modification or re-enactment thereof from time to time. The payment of such remuneration shall be in addition to the sitting fees for attending Board/ Committee meetings.

This remuneration will be distributed between such NED and in such a manner in accordance with the directions given by the Board of Directors and subject to any other applicable requirements under the Act.

In terms of the provisions of Regulation 17(6)(a) and other applicable Regulations of the SEBI Listing Regulations, the approval of the members is also sought by way of Special resolution.

Accordingly, the Board recommends the resolution set forth in Item No. 4 relating payment of remuneration to NED, by way of a Special Resolution. Except Mr. Sanjay S. Majmudar; Mr. Ashok C. Gandhi; Mr. Subir Kumar Das; Mr. Rajendra S. Shah; Ms. Maitri K. Mehta being a Non-Executive & Independent Directors and their relatives, none of the other Directors or Key Managerial Personnel or their relatives, are in any way, concerned or interested, financially or otherwise in this resolution.

Further, the approval of the members given vide special resolution passed at the Annual General Meeting held on 24<sup>th</sup> September, 2019 for payment of remuneration to Mr. Janmejay R. Vyas, Non-Executive & Non-Independent Director for professional services, shall remain in force.

The Company has not defaulted in payment of dues to any bank or public financial institution or Non-convertible debenture holders or other secured creditor.

This statement containing information as required in terms of clause (iv) of the second proviso of Paragraph (B) of Section II of Part II of Schedule V of the Companies Act, 2013, is also placed as under:

I. G	eneral information:							
(1)	Nature of industry	Pharmaceutica	Pharmaceuticals					
(2)	Date or expected date of commencement of commercial production	Not Applicable	Not Applicable as the Company is already in Operation					
(3)	In case of new companies, expected date of commencement of activities as per project approved by financial institutions appearing in the prospectus.	Not Applicable	9					
(4)	Financial performance							(₹ in Cr.)
	based on given indicators	Particulars	on Si	tandalone b	oasis	on Co	onsolidated	basis
			FY 2022- 23	FY 2021- 22	FY 2020- 21	FY 2022- 23	FY 2021- 22	FY 2020- 21
		Revenue from Operations	402.55	302.79	208.01	2412.92	2140.69	1912.03
		(Loss)/Profit before Tax	(96.20)	(83.31)	(168.69)	(54.59)	(4.25)	(65.03)
		(Loss)/Profit after Tax	(58.87)	(31.55)	(232.81)	(29.80)	18.01	(165.13)
(5)	Foreign investments or collaborations, if any.	The Company pattern for the Investors and	quarter end	ed 31 <sup>st</sup> Marc	h, 2023, 9.34	% shares ho	lds by Foreig	gn Portfolio

# II. Information about the appointee:

(1)	Background details	<ul> <li>Approval is sought for Non-Executive &amp; Independent Non-Executive &amp; Independent the Company:</li> <li>Mr. Sanjay S. Majmuce</li> <li>Mr. Sanjay S. Majmuce</li> <li>Mr. Ashok C. Gandhi</li> <li>Mr. Subir Kumar Das</li> <li>Mr. Rajendra S. Shah</li> <li>Ms. Maitri K. Mehta (I</li> <li>For background details in Directors" section at page</li> </ul>	Dendent Directors. I Indent Directors who w dar (DIN: 00091305) (DIN: 00022507) 5 (DIN: 02237356) (DIN: 02061922) DIN: 07549243) n respect of each of t	Presently Company H /ere appointed by the sl /hese Directors, pl. refer	has following hareholders of rs to "Board of
(2)	Past remuneration	In terms of the approva 19 <sup>th</sup> July, 2021, the Compa Independent Directors du	al of the members of any made payment of	given on 20 <sup>th</sup> Septem remuneration to its No	ber, 2018 and on-executive &
		Name of Non-		of Remuneration (₹ in la	
		Executive & Independent Directors	2022-23	2021-22	2020-21
		Mr. Sanjay S. Majmudar	15.00	15.00	15.00
		Mr. Ashok C. Gandhi	11.00	11.00	11.00
		Mr. Subir Kumar Das	11.00	11.00	11.00
		Mr. Rajendra S. Shah	8.00	8.00	8.00
		Ms. Maitri K. Mehta	8.00	7.00	7.00
(3)	Recognition or awards Job profile and their suitability	All the above mentioned Independent Directors of the Company are highly experienced, competent and renowned persons from their respective field. They are well recognized for his/her leadership, visionary and entrepreneur skills. The duties, role, functions and professional conduct of the Independent Directors are broadly mentioned in Schedule IV of the Companies Act, 2013. Moreover, the role of the above mentioned Independent Directors of the Company are to improve corporate credibility and governance standards functioning as an overseer, and playing a vital role in risk management. They actively participate in the Board and Committee Meetings which is a great value addition in the decision making process and to ensure good Corporate Governance and enhancing the corporate or Company			
(5)	Remuneration	- image in the business wo	sed to be paid for the		
	proposed	commencing from FY 202 Not exceeding 1% (one p accordance with the prov year the Company has n within overall limit specifie V of the Companies Act, 2	bercent) of the net p visions of the Act, in c no profits or has inad ed in the amended Ta	profits of the Company case of Profit or whereir equate profit, remuner	v calculated in n any financial ration be paid
(6)	Comparative remuneration profile with respect to industry, size of the Company, profile of the position and person (in case of expatriates the relevant	Taking into consideration the size and business of the Company, the profile of the Directors, his/her responsibilities and contribution and the industry benchmarks, the remuneration proposed to be paid is commensurate with the remuneration paid to similar senior level counterparts in other Companies in the industry.			

(7) Pecuniary relationship Except the remuneration as stated above, none of the Non-Executive & Independent directly or indirectly Directors have direct or indirect pecuniary relationship with the Company and not, with the Company, in any way, concerned/interested/related with any of the managerial personnel and other Directors of the Company. if any.

## III. Other information:

(1)	Reasons of loss or inadequate profits	There was a joint inspection carried out during the quarter ending March, 2020 by the Swissmedic and European Directorate for the Quality of Medicines & HealthCare (EDQM), due to which there were certain audit observations issued deficient to EU GMP Part II and other relevant Annexes for the Company's Bavla site. There was an impact on the production at the Company's Bavla manufacturing site due to the observations received, which impacted the revenue and profitability of the Company's operations at Bavla since March 2020 till now.
(2)		The observations that were pointed out at the conclusion of the audit conducted by the SwissMedic and European Directorate for the Quality of Medicines & HealthCare <b>(EDQM)</b> in February 2020 are being addressed to by your Company in the best manner possible in order to ensure that such surprises are avoided in the future. The Company has formed an internal task force staffed by team members from
		around our global group. Moreover, the Company has appointed world renowned consultants to supplement the team in India in order to rectify the deficiencies highlighted during EDQM audit. As a consequence of the EDQM Audit observations, the Company is also performing risk analysis on other products as well, according to the customer requirements, due to which there is an impact on production of other products as well at the Bavla site. The Company should be able to manufacture products other than the ones where the CEPs were suspended by putting in interim controls to the satisfaction of the customers. The Company remains committed to maintaining highest standards of compliance and will work closely with the Swissmedic and EDQM to comprehensively address all the observations.
		The Company has been steadily ramping up manufacturing activities at the Bavla site in order to meet the customer requirements including successfully passing certain key customer audits at the Company's Bavla site. Further, pursuant to implementation of the Corrective Action Plan submitted to the EDQM on 21 <sup>st</sup> August, 2020, the Company has informed the EDQM on 18 <sup>th</sup> October, 2022 regarding its readiness for a re-inspection of its Bavla site with an objective of getting a clearance for this site by the EDQM. The re-inspection by the EDQM of the Bavla site is scheduled from 18 <sup>th</sup> September,
		2023 to 20 <sup>th</sup> September, 2023.
(3)		Though the financial performance of your Company was impacted adversely due to EDQM observations, it is expected to normalize during upcoming quarters due to resumption of business operations in Bavla site. In view of the same, the Company is expecting around Compounded Annual Growth Rate <b>(CAGR)</b> of 15% in revenue over the next three years and Company also expect it will turn into profit in next 12 to 24 months and expects to achieve CAGR of 20% in operating profits over the next three years.

### **IV. Disclosures:**

The information and disclosures of the remuneration of NED is provided in the Corporate Governance Report, forming part of the Annual Report, under the heading "Remuneration of Directors".

### **ITEM NO. 5**

Ms. Maitri K. Mehta (DIN: 07549243) was appointed as a Non-Executive Independent Director by the members of the Company in their 12<sup>th</sup> AGM held on 24<sup>th</sup> September, 2019 for a term of 5 (five) consecutive years, effective from 1<sup>st</sup> April, 2019 to 31<sup>st</sup> March, 2024 ("first term"). Accordingly, the current term of her office is due to expire on 31<sup>st</sup> March, 2024. Pursuant to the provision of Section 149 (10) of the Companies Act, 2013 and the rules made thereunder and Regulation 25(2) of SEBI (Listing Obligations and Disclosure Requirements) Regulations, 2015 the Independent Directors of the Company shall hold the office for a term of five consecutive years and he/she shall be eligible for re-appointment for a second term on passing of a Special Resolution by the Company. No such Independent Director shall hold the office for more than two consecutive terms of five years each.

Also, pursuant to the provision Regulation 17(1C) of SEBI (Listing Obligations and Disclosure Requirements) Regulations, 2015 the listed entity shall ensure that approval of shareholders for appointment or re-appointment of a person on the Board of Directors or as a manager is taken at the next general meeting or within a time period of three months from the date of appointment, whichever is earlier.

The Nomination and Remuneration Committee ("NRC") of the Board of Directors, on the basis of the report of performance evaluation, has recommended reappointment of Ms. Maitri K. Mehta as an Independent Director for a second term of 5 (five) consecutive years on the Board of the Company.

Ms. Maitri K. Mehta is a Cost Accountant by Profession and also holds a Master Degree in Business Administration with specialisation in Finance. She is proficient in the field of Cost and Management Accountancy.

The Board, based on the performance evaluation and as per the recommendation of the NRC, considers that, given her background and wide and rich experience (as mentioned hereunder) and valuable contributions made by her during her tenure, the continued association of Ms. Maitri K. Mehta would be beneficial to the Company and it is desirable to continue to avail her services as an Independent Director. Accordingly, it is proposed to re-appoint Ms. Maitri K. Mehta as an Independent Director of the Company, not liable to retire by rotation, for a second term of 5 (five) consecutive years on the Board of the Company.

Ms. Maitri K. Mehta is not disqualified from being appointed as a Director in terms of Section 164 of the Companies Act, 2013 ("Act") and has given her consent to act as a Director.

The Company has also received declaration from Ms. Maitri K. Mehta that she meets the criteria of independence as prescribed both under Section 149(6) of the Act and under the SEBI (Listing Obligations and Disclosure Requirements) Regulations, 2015 ("Listing Regulations").

The Company has also received a Notice in writing from a member proposing her candidature for the office of an Independent Director of the Company under Section 160 of the Companies Act, 2013.

In the opinion of the Board, Ms. Maitri K. Mehta:

- (a) is person of integrity, possesses rich experience (including proficiency in terms of Section 150(1) of the Act and applicable rules thereunder) and expertise relevant to the Company;
- (b) fulfils the conditions for re-appointment as an Independent Director as specified in the Act and the Listing Regulations;
- (c) is independent of the management.

Relevant details as stipulated under Regulation 36(3) of listing regulations and Secretarial Standard on General Meetings ("SS-2") issued by Institute of Company Secretaries of India, in respect of Ms. Maitri K. Mehta are as under:

Name of the Director	Ms. Maitri K. Mehta
Age	42 years
Date of first Appointment on the Board of the Company	01/04/2019
Qualification	She is a Cost Accountant by Profession and also holds a Master Degree in Business Administration with specialisation in Finance.
Experience (including expertise in specific functional area)	She has experience of over 18 years as a Practicing Cost Accountant. She is also partner of the firm M/s. Kiran J Mehta & Co., Cost Accountants. She is also fellow member of Insurance Institute of India (FIII-Life). She is proficient in the field of Cost and Management Accountancy.
Disclosure of Relationship	Not related to any Director/Key Managerial Personnel
No. of Shares held in the Company, including shareholding as a beneficial owner	NIL
Terms and Conditions of Re-appointment	As per the resolution at item No.5 of the Notice convening this Annual General Meeting read with explanatory statement thereto, Ms. Maitri K. Mehta is proposed to be re-appointed as an Independent Director of the Company for a second term of 5 (five) consecutive years i.e. from 1 <sup>st</sup> April, 2024 to 31 <sup>st</sup> March, 2029.
Remuneration last drawn (including sitting fees, if any)	₹ 9.40/- Lacs during FY 2022-23 (for remuneration details, please refer Corporate Governance Report section of the Annual Report 2022-23)

Brief Resume:

Remuneration proposed	She shall be paid sitting fee (presently sitting fee is ₹ 20,000/- for each meeting) for				
to be paid	attending every meetings of the Board or Committees thereof plus reimbursement of expenses for participating in the Board and other meetings AND profit related commission within the limits stipulated under Section 197 and Schedule V of the Act, in such a proportion and manner as the Board may from time to time determine.				
Number of meetings of the Board attended during the financial year	Pl. refer Corporate Governance Report section of the Annual Report 2022-23.				
Directorship held in other Companies					
Chairmanship/Membership	1. Audit Committee of Aksharchem (India) Ltd. (Member)				
of Committees of other Boards	2. Audit Committee of Gujarat Ambuja Exports Limited (Member)				
	3. Audit Committee of Mundra Solar Technopark Private Limited (Member)				
	4. Audit Committee of Adani Logistics Services Private Limited (formerly known as Innovative B2B Logistics Solutions Private Limited) (Member)				
	5. Audit Committee of Adani Transmission Bikaner Sikar Private Limited (Member)				
	6. Nomination & Remuneration Committee of Aksharchem (India) Ltd. (Member)				
	7. Nomination & Remuneration Committee of Gujarat Ambuja Exports Limited (Member)				
	8. Nomination & Remuneration Committee of Adani Logistics Services Private Limited (formerly known as Innovative B2B Logistics Solutions Private Limited) (Member)				
	9. Nomination & Remuneration Committee of Mundra Solar Technopark Private Limited (Member)				
	10. Nomination & Remuneration Committee of Adani Transmission Bikaner Sikar Private Limited (Member)				
	11. Stakeholders Relationship Committee of Aksharchem (India) Ltd. (Member)				
	12. Corporate Social Responsibility Committee of Aksharchem (India) Ltd. (Member)				
	13. Corporate Social Responsibility Committee of Adani Logistics Services Private Limited (formerly known as Innovative B2B Logistics Solutions Private Limited) (Member)				
	14. Corporate Social Responsibility Committee of Adani Transmission Bikaner Sikar Private Limited (Member)				
Names of listed entities from which she has resigned in the past three years	Resigned from Sintex Industries Limited w.e.f. 12 <sup>th</sup> May, 2020				

Copy of draft letter of re-appointment of Ms. Maitri K. Mehta setting out the terms and conditions of appointment is available for inspection without any fees by the members at the registered office of the Company during normal business hours between 2.00 p.m. to 4.00 p.m. on working days upto the date of AGM.

Ms. Maitri K. Mehta does not hold by herself or together with her relatives two percent or more of the total voting power of the Company.

Ms. Maitri K. Mehta is interested in the resolution set out at Item No. 5 of the Notice with regard to her reappointment. Relatives of Ms. Maitri K. Mehta may be deemed to be interested in the resolution to the extent of their shareholding interest, if any, in the Company. Save and except the above, none of the other Directors/Key Managerial Personnel of the Company/ their relatives are, in any way, concerned or interested, financially or otherwise, in the resolution.

This statement may also be regarded as an appropriate disclosure under the Act and the SEBI Listing Regulations. The Board recommends the Special Resolution set out at Item No. 5 of the Notice for approval by the members.

### ITEM NO. 6

Mr. Arpit J. Vyas (Mr. A. J. Vyas) was appointed as an Additional Director and also appointed as Whole-Time Director of erstwhile Dishman Pharmaceuticals and Chemicals Limited. ("DPCL") for a period of five years w.e.f. 1<sup>st</sup> June, 2009 by the members of erstwhile DPCL

at its meeting held on 31<sup>st</sup> July, 2009. Thereafter, he was further re-appointed as a Managing Director of erstwhile DPCL w.e.f. 1<sup>st</sup> June, 2014. He has been also appointed as CFO w.e.f. 17<sup>th</sup> July, 2015 by the Board of Directors of erstwhile DPCL at its meeting held on 17<sup>th</sup> July, 2015.

Upon Scheme of Merger between erstwhile DPCL and Company became effective, he has been appointed as Managing Director and CFO of the Company w.e.f. 17<sup>th</sup> March, 2017 with the existing terms and conditions as approved by the Board and Shareholders of erstwhile DPCL.

Thereafter, since his term was expiring on  $31^{st}$  May, 2019, he was re-appointed as a Managing Director by the members of the Company in their general meeting held on  $20^{th}$  September, 2018 for a further period of 5 (five) years w.e.f.  $1^{st}$  June, 2019 with remuneration of  $\vec{\tau}$  15 lacs per month with a power to Board to increase or revise his remuneration subject to maximum remuneration of  $\vec{\tau}$  20.00 lacs per month, from time to time during the tenure of said five years. Subsequently, Mr. A. J. Vyas, who was Managing Director and CFO of Dishman Carbogen Amcis Limited, has been elevated to the role of Global Managing Director w.e.f.  $26^{th}$  November, 2018.

Mr. Arpit. J. Vyas is a Chemical Engineer. He has completed his Chemical Engineering from University of Aston, Birmingham. He has very good experience in the field of Marketing. He has been extremely instrumental in the strategic decision making processes and Marketing Policies and the overall operation of Company's Plants worldwide. He is completely in-charge of the corporate functions such as finance, legal, IT, marketing, sales etc. Company's marketing division has been strengthened further after appointing him as a Managing Director of the Company. Marketing is otherwise his core area and he is capable to perform very well and it would be an added advantage that his academic qualification is also in the area of Chemical Engineering.

The existing term of Mr. A. J. Vyas as Global Managing Director of the Company will expire on 31<sup>st</sup> May, 2024. Board of Directors of the Company at its meeting held on 9<sup>th</sup> August, 2023, on the recommendation of the Nomination & Remuneration Committee held on the same day approved the re-appointment of Mr. A. J. Vyas as a Global Managing Director of the Company for a further period of 5 (five) years w.e.f. 1<sup>st</sup> June, 2024 as well as the payment of remuneration to him as stated in the resolution proposed herein, subject to approval of the Members in general meeting.

Given the above and considering Mr. A. J. Vyas's wide experience, performance and valuable contribution given by him during his association with the Company, the Board is of the view that it is in the interest of the Company to continue to avail his services for the growth and conduction of affairs and business of the Company and take immense benefit of his wide experience and innovative ideas, by re-appointing young and dynamic person like Mr. A. J. Vyas as a Global Managing Director of the Company for a further period of 5 (five) years w.e.f. 1<sup>st</sup> June, 2024 with a remuneration as stated in the resolution proposed herein and the said remuneration payable to him is commensurate with his abilities and experience.

Further, members are requested to note that in the event of absence or inadequacy of profits of the Company in any financial year, Mr. A. J. Vyas will be entitled to receive the remuneration, perquisites and benefits, within the limits prescribed in Section II of Part II of Schedule V of the Companies Act, 2013 and the provisions of Section 196, 197 and other applicable provisions, if any of the Act.

Further, as per Regulation 17(6)(e) of SEBI (LODR) Regulations, 2015 ("SEBI Listing Regulations"), the fees or compensation payable to Executive Directors who are promoters or members of the promoter group, shall be subject to the approval of the shareholders by special resolution in general meeting, if-

- the annual remuneration payable to such executive director exceeds rupees 5 crores or 2.5 per cent of the net profits of the listed entity calculated as per the provisions of Section 198 of the Companies Act, 2013, whichever is higher; or
- (ii) where there is more than one such director, the aggregate annual remuneration to such Directors exceeds 5 per cent of the net profits of the listed entity calculated as per the provisions of Section 198 of the Companies Act, 2013.

Provided that the approval of the shareholders under this provision shall be valid only till the expiry of the term of such director.

Also, pursuant to the provision Regulation 17(1C) of SEBI Listing Regulations the listed entity shall ensure that approval of shareholders for appointment or re-appointment of a person on the Board of Directors or as a manager is taken at the next general meeting or within a time period of three months from the date of appointment, whichever is earlier.

Hence, as per the provision of Section 197 of Companies Act, Regulation 17(6)(e) and 17(1C) of SEBI Listing Regulations there is a need to take approval of members in general meeting by passing special resolution for re-appointment of Mr. A. J. Vyas as a Global Managing Director of the Company for a further period of 5 (five) years w.e.f. 1st June, 2024 with existing remuneration of ₹ 15 lacs per month with a power to Board to increase or revise his remuneration subject to maximum remuneration of ₹ 20.00 lacs per month, from time to time during the tenure of said five years AND making payment of remuneration which may in excess of 2.5% of the net profits of the Company, individually and more than 5% of the net profits of the Company in aggregate, during the tenure of his re-appointment from 1st June, 2024 to 31st May, 2029.

Mr. A. J. Vyas satisfies all the conditions set out in Part-I of Schedule V to the Companies Act, 2013 ("Act") as also

conditions set out under Section 196(3) of the Act for being eligible for his re-appointment. He is not disqualified from being appointed as Director in terms of Section 164 of the Act.

This may be treated as an abstract of the terms of the draft resolution for re-appointment of Mr. A. J. Vyas as a Global Managing Director of the Company, pursuant to Section 190 of the Act.

Relevant details as stipulated under Regulation 36(3) of SEBI Listing Regulations and Secretarial Standard on General Meetings ("SS-2") issued by Institute of Company Secretaries of India, in respect of Mr. A. J. Vyas are as under:

Brief Resume:

Name of the Director	Mr. Arpit J. Vyas
Age	37 Years
Date of first Appointment on the Board of the Company	07/04/2012
Qualification	
Experience (including expertise in specific functional area)	Mentioned herein above. Pl. refer this explanatory statement.
Disclosure of Relationship	He is son of Mr. J. R. Vyas, Chairman and Mrs. D. J. Vyas, Whole-Time Director of the Company.
No. of Shares held in the Company including shareholding as a beneficial owner	1000 equity shares of ₹ 2/- each.
Terms and Conditions of Re-appointment	As per the resolution at item No.6 of the Notice convening this Annual General Meeting read with explanatory statement thereto, Mr. A. J. Vyas is proposed to be re-appointed as Global Managing Director of the Company.
Remuneration last drawn (including sitting fees, if any)	NIL Mr. Arpit J. Vyas has voluntarily decided not to draw any remuneration from the Company during financial year 2022-23.
Remuneration proposed to be paid	As per the resolution at item No.6 of the Notice convening this Annual General Meeting.
Number of meetings of the Board attended during the financial year	
Directorship held in other Companies	Pl. refer Corporate Governance Report section of the Annual Report 2022-23.
Chairmanship/Membership of Committees of other Boards	
Names of listed entities from which he has resigned in the past three years	None

Appointment of Mr. A. J. Vyas as a Global Managing Director and payment of remuneration to him as such is permissible in accordance with the provisions of Schedule V to the Act and Regulation 17(6)(e) of SEBI Listing Regulations, if his appointment is approved by the Members in General Meeting.

Your Directors, therefore, recommend a Special Resolution at Item No. 6 of the accompanying Notice, for your approval.

Mr. J. R. Vyas, Chairman and Mrs. D. J. Vyas, Whole-Time Director of the Company may be considered as concerned and interested as being relatives of Mr. A. J. Vyas and Mr. A. J. Vyas may also be considered as concerned and interested as the resolution pertains to himself. The other relatives of Mr. A. J. Vyas may be deemed to be interested in the said resolution of the Notice, to the extent of their shareholding interest, if any, in the Company. Save and except the above, none of the other Directors/Key Managerial Personnel of the Company/their relatives are, in any way, concerned or interested, financially or otherwise, in the resolution.

### **Registered Office**

By Order of the Board of Directors

Dishman Corporate House, Iscon-Bopal Road, Ambli, Ahmedabad-380058

Date: 9<sup>th</sup> August, 2023

Shrima G. Dave Company Secretary

# **Directors' Report**

#### To The Shareholders of Dishman Carbogen Amcis Limited

Your Directors have pleasure in presenting their Report along with the Audited Accounts (Standalone as well as Consolidated) of your Company for the year ended 31st March, 2023.

# FINANCIAL SUMMARY

				(₹ In Crores)
Particulars	Standalone		Consolidated	
	2022-2023	2021-2022	2022-2023	2021-2022
Revenue from Operations	402.55	306.61	2412.92	2140.69
Earning Before Interest Tax Depreciation and Amortisation (EBITDA)	7.76	39.52	332.20	331.37
Other Income	52.16	60.39	27.77	43.42
Depreciation & Amortisation (other than Goodwill)	50.49	51.62	235.01	219.09
Amortisation of Goodwill	45.71	88.45	45.71	88.50
(Loss)/Profit Before Interest and Tax	(36.28)	(40.17)	79.25	67.20
Finance Costs	57.92	37.23	85.69	56.81
(Loss)/Profit Before Tax and exceptional items	(94.20)	(77.40)	(6.44)	10.39
Exceptional Items	(2.00)	(5.91)	(48.15)	(14.64)
(Loss)/Profit Before Tax	(96.20)	(83.31)	(54.59)	(4.25)
Tax Expense	(37.33)	(52.84)	(24.79)	(22.26)
(Loss)/Profit for the year from Continued Operations	(58.87)	(30.47)	(29.80)	18.01
(Loss)/Profit for the year from Discontinued Operations	-	(1.08)	-	-
(Loss)/Profit for the year	(58.87)	(31.55)	(29.80)	18.01

### PERFORMANCE AND OPERATION REVIEW

### **Standalone Financial Results**

In FY 2022-23, your Company achieved revenue of  $\overline{\mathbf{T}}$  402.55 Crores as compared to  $\overline{\mathbf{T}}$  306.61 Crores in FY 2021-22. Loss before tax stood at  $\overline{\mathbf{T}}$  (96.20) Crores in FY 2022-23 as against loss before tax  $\overline{\mathbf{T}}$  (84.39) Crores in FY 2021-22. Loss after tax for the year remain at  $\overline{\mathbf{T}}$  (58.87) Crores in FY 2022-23 as compared to loss after tax of  $\overline{\mathbf{T}}$  (31.55) Crores in FY 2021-22.

Earnings per share for the FY 2022-23 remains at  $\overline{\tau}$ (3.75) per share as against  $\overline{\tau}$  (2.01) per share in FY 2021-22.

Financial performance of your Company was mainly impacted adversely due to European Directorate for the Quality of Medicines & Health Care (EDQM) observations that were pointed out at the conclusion of the audit conducted at Company's Bavla site by the SwissMedic and EDQM in February 2020. Certain Certificate of Suitability (CEPs) belonging to your Company were suspended due to said observations. A further details on current status of EDQM Audit observations is given under the head "EDQM Audit Update".

### **Consolidated Financial Results**

In FY 2022-23, your Company achieved revenue of  $\overrightarrow{r}$  2412.92 Crores as compared to  $\overrightarrow{r}$  2140.69 Crores in FY 2021-22. Loss before tax stood at  $\overrightarrow{r}$ (54.59) Crores in FY 2022-23 as against Loss before tax of  $\overrightarrow{r}$  (4.25) Crores in FY 2021-22. Loss for the year remains at  $\overrightarrow{r}$  (29.80) Crores in FY 2022-23 as compared to Profit of  $\overrightarrow{r}$  18.01 Crores in FY 2021-22.

Earnings per share for the FY 2022-23 remains at  $\overrightarrow{r}$  (1.90) per share as against  $\overrightarrow{r}$  1.15 per share in FY 2021-22. Cash Earning per share for the current year works out to  $\overrightarrow{r}$  19.07 as against  $\overrightarrow{r}$  21.70 in the previous year.

The net loss on a consolidated basis can mainly be attributable to the impact on financial performance because of EDQM observations as explained on a standalone basis and to certain one-time/exceptional items on a consolidated basis.

A detail analysis of the performance of the Company, its subsidiaries and financial results is given in the Management Discussion and Analysis Report, which forms part of this report. There was a joint inspection carried out during the quarter ending March, 2020 by the Swissmedic and European Directorate for the Quality of Medicines & HealthCare (EDQM), due to which there were certain audit observations issued deficient to EU GMP Part II and other relevant Annexes for the Company's Bavla site. There was an impact on the production at the Company's Bavla manufacturing site due to the observations received, which impacted the revenue and profitability of the Company's operations at Bavla since March 2020 till now.

Your Company has been steadily ramping up manufacturing activities at the Bavla site in order to meet the customer requirements including successfully passing certain key customer audits at the Company's Bavla site. Further, pursuant to implementation of the Corrective Action Plan submitted to the EDQM on 21<sup>st</sup> August, 2020, the Company had informed the EDQM on 18<sup>th</sup> October, 2022 regarding its readiness for a re-inspection of its Bavla site with an objective of getting a clearance for this site by the EDQM.

The re-inspection by the EDQM of the Bavla site is scheduled from 18<sup>th</sup> September, 2023 to 20<sup>th</sup> September, 2023. Your Company expects to receive a clearance from the EDQM in the said upcoming re-inspection.

### **JAPANESE PMDA**

Your Company's Bavla site was successfully inspected by the Japanese Pharmaceuticals and Medical Devices Agency (PMDA) from 31<sup>st</sup> July, 2023 to 3<sup>rd</sup> August, 2023 though the final report is awaited.

### DIVIDEND

The results of the Company do not permit payment of any dividend. Hence your Directors do not recommend the payment of any dividend for the financial year ended 31<sup>st</sup> March, 2023.

### **TRANSFER TO RESERVES**

Your Company has not transferred any amount to the general reserves.

### DEPOSIT

The Company has neither accepted nor invited any deposit from public, falling within the ambit of Section 73 of the Companies Act, 2013 and The Companies (Acceptance of Deposits) Rules, 2014.

### **OPERATIONS**

Your company on the back of customer approvals restarted manufacturing of certain APIs, intermediates and Key Starting Materials (KSMs) from its Bavla manufacturing site. A few significant projects were completed while there was a continuous focus on improving operational efficiency keeping into view the future growth of the company. Your company is on track to deliver high growth in the coming years both in the revenue and operational profitability. There was a visible ramp up in the operations of the Company and its subsidiaries in the last financial year as compared to the previous one. The Carbogen Amcis entities continued delivering good performance both in terms of revenue and profitability even though the world economy is grappling with the effects of the COVID-19 pandemic followed by geopolitical issues. The India business is steadily returning to normalcy with lot of actions taken and planned for to ensure that this business becomes one of the major growth contributors for the group. Below are some of the operational measures taken in the last financial year as well as the ones which are currently being undertaken for the India business:

- Several processes are under improvements at both the Bavla and Naroda site. Qualification is planned along with the installation of the new Agitated Nutsche Filter Dryers (ANFDs) at Naroda Plant.
- Multiple Effect Evaporator (MEE) plant construction has been started at Naroda site. Infrastructure including qualification is supposed to be completed by second quarter of FY 2023-24. MEE plant will significantly decrease the site cost and at the same time improve the compliance.
- Powder processing area Line 1 at Naroda site was completed introducing Reverse Laminar Air Flow (RLAF) and pass boxes. Line 1 is now in line with the GMP requirements. The same was already audited and no remarks were found.
- At Naroda site, switched several projects from filter
   + drier operations to single filter-drier operation saving a lot of time.
- A New QC lab at Bavla site was fully qualified and it is now operational. In the past few months, several equipment were shifted into the new lab. Currently the QC facilities size has doubled and capable to sustain the future site expansions.
- The new stability chambers at Bavla site were fully qualified, and all the stability samples were shifted into them. Also, the new retain samples areas were qualified and are now fully operational.
- A new GC-MS (Gaschromatograph-Mass) quadrupole was installed in QC at Bavla site. This will allow to be compliant with our APIs release and also to analyse the nitrosamine impurities.
- MEE plant at Bavla site was opened and currently is up and running. This is a major milestone which club together EHS compliance and high operational equipment.
- Raw material warehouses (RM1 and RM2) at Bavla site were completed and opened. RM1 and RM2 are now adhering to the highest standards.
- Erection of the purified water plant was started. More than 10 Kms of purified waters pipelines have been laid down.

Your company's manufacturing subsidiaries under CARBOGEN AMCIS, have been consistently delivering growth performance. The additional capacity to manufacture a recently approved Antibody Drug Conjugate (ADC) molecule shall help the Swiss subsidiary to scale up its business for this molecule significantly over the next few years. Moreover, the recently completed greenfield project in France for developing and manufacturing injectable formulation products will help the French subsidiary scale up its revenues over the next 5 years. The Dutch business had a flat year in terms of revenue due to significant business ramp up during the previous couple of years on account of increased demand for Vitamin D analogue products due to COVID-19 impact. The raw material price increase globally and energy cost increase on account of Russia-Ukraine war also led to decline in margins in FY23 as compared to previous years. However, due to company's focus on passing on the increased costs to its customers to the extent possible, the margins are expected to improve in the Dutch subsidiary over the next years.

### CRAMS

The CRAMS segment remains one of the major focus areas for your Company on both the New Product development and commercial side. There is a continuous push to add more and more molecules, which are niche in nature and which meet your minimum margin requirements. Due to continued focus on developing niche molecules, today we have a healthy basket of such molecules across all phases of development. Your Company has as many as 15 molecules in late Phase III development, which is a significant number. Your Company has been targeting small and mid sized biotech companies for securing molecules in early phases of development, which has proven to be a great strategy both from a customer diversification point of view as well as for increasing development revenue from such niche molecules on a consistent basis. Your Company is also focussed on improving capacity utilization levels in your Shanghai plant by transferring manufacturing of more intermediates to Shanghai rather than manufacturing them in Switzerland. The Manchester facility of your Company has been supporting the Swiss facility as well as catering to the customers directly quite well due to which the capacity utilization has increased to the maximum level. Your Company's new parenteral facility in France will enable it to forward integrate the existing API business into manufacturing finished dosage for your customers and thus complete the entire loop of services that your Company can offer to their customers. The CRAMS business out of India is expected to scale up significantly once the regulatory hurdles are overcome and clearance is received from the EDQM in FY24. The India business is strategically a very important growth driver for the CRAMS business for the group in the future due to its capability to manufacture on a larger scale and in a cost efficient manner.

### Vitamin D Analogues and Cholesterol

Your company's Vitamin D analogues and Cholesterol business showed a decline in revenues mainly on

account of higher stocking up of Vitamin D analogues in the previous year by many customers due to COVID-19 situation. Moreover, the profitability was impacted due to significant increase in energy costs on account of Russia-Ukraine war and also due to increase in prices of a key raw material i.e. the wool grease in the last financial year. Your company expects the conditions to improve in the mid-term due to which the revenue and profitability should improve. Your company is also working on developing other Vitamin D analogues and consider the possibility of manufacturing Vitamin D3 in the next years in India. Your company is also working along with the Boston University on certain novel applications of Vitamin D analogues. Your company has also been working towards ramping up its production of softgel capsules for formulation Vitamin D analogues in India.

### **Generic API and Disinfectant Business**

Your Company shall keep focussing only on those quaternary compounds and generic APIs which meet the minimum margin criteria. Certain low margin products are being discontinued or shall be sold only in those geographies where the margin realizations are greater than the minimum threshold. Your Company plans to expand the portfolio of imaging dyes as it sees a lot of unmet need in that segment of generic products and expects the demand to keep growing. Your Company has been making lot of improvements in its facility in Naroda location as well as in Bavla location in order to reduce the costs of manufacturing these generic products and thus fetch a better margin.

# Capital Expenditure Plan at the Company's subsidiaries located at Switzerland and France

Your company inaugurated its new manufacturing facility in France in February, 2023, which is expected to add significantly to both the revenues and profitability of the French entity as well as to the Group. Your company also completed its planned expansion of the ADC project in Switzerland, which is also expected to improve the financial position of the Group substantially over the next few years. Your company has undertaken a digital transformation project across all Global entities with the idea of bringing all of the entities on a single platform and having common digital systems for all processes globally.

### **Performance of Major Subsidiary Associates**

The major subsidiary companies have performed quite well during the year under review. CARBOGEN AMCIS AG., Switzerland has performed quite satisfactorily as it reported a healthy revenue of ₹ 1503.86 Crores and operating profit of ₹ 285.15 Crores

CARBOGEN AMCIS BV. during the year, reported revenue of ₹ 308.66 Crores and operating profit of ₹ 50.69 Crores. CARBOGEN AMCIS Ltd. (UK) reported a revenue of around ₹ 118.06 Crores and operating profit of ₹ 9.12 Crores. CARBOGEN AMCIS SAS (RIOM) reported revenue of ₹ 39.61 Crores and operating loss of ₹ 32.57 Crores. CARBOGEN AMCIS (Shanghai) Co. Ltd. has reported revenue of ₹ 117.97 Crores and operating profit of ₹ 18.55 Crores. The major marketing subsidiaries viz. Dishman USA Inc. reported revenue of  $\overrightarrow{\tau}$  102.46 Crores and operating profit of  $\overrightarrow{\tau}$  6.21 Crores. Dishman CARBOGEN AMCIS (Europe) Ltd reported revenue of  $\overrightarrow{\tau}$  203.66 Crores and operating profit of  $\overrightarrow{\tau}$  6.78 Crores during the year under review. Other subsidiaries have performed reasonably well during the year under review.

### NON-CONVERTIBLE DEBENTURES ISSUED ON A PRIVATE PLACEMENT BASIS

The Board of Directors in its meeting held on 17<sup>th</sup> January, 2023, have approved the issuance up to 10,000 (Ten thousand) senior, secured, rated, listed, redeemable, principal protected, market linked, non-convertible debentures of a face value of ₹ 1,00,000 (Indian Rupees One Lakh only) each, aggregating to not more than ₹ 100,000,000 (Indian Rupees One Hundred Crores only) on a private placement basis in one or more tranches ("Debentures") and on 20<sup>th</sup> January, 2023 the Company has allotted 5,000 (five thousand) Debentures amounting to ₹ 50.00 Crores (Indian Rupees Fifty Crores Only). The said Debentures are listed on BSE Limited under Scrip Code: 974556.

The proceeds of the said issue have been fully utilized for the purpose for which it has been raised i.e. for repayment of existing debt and bona fide purposes in the normal course of business. There is no deviation/ variation in use of proceeds from the objects for which Debentures has been raised. The said Debentures are market linked and Repayable/Redemption along with premium on 21st April, 2025.

### **RESEARCH AND DEVELOPMENT**

This year your Company focused on the efforts to finish, qualify and get certification for its group entity's new site in France. This is a major investment for your Company which support Company's desire to come always closer to patients by bringing customer's science to life.

This state of the art fill and finish facility contains two manufacture lines, it is starting to operate, your Company already serve several European customers on challenging formulations at the R&D centre there and plan to support their clinical parenteral drug manufacturing. The Company is able to formulate any kind of sterile liquid form. Company's versatile line are able to rapidly shift from vials to Pre Filled Syringes (PFS) thanks to the high modularity of those lines conception which offers Company's customer a lot of options in their therapeutics strategy. Moreover, in term of vials size, Company can go from 2R to 100R which covers the most part of drug applications. Thanks to this brand new asset will definitely deliver new clinical products to customer patients in need of breakthroughs treatments.

Parallelly, your Company continued to support customers' filing for New Drug applications bringing major improvement to patient wellness. As a matter of fact, the Company works around key therapeutics areas, especially in oncology, endocrinology, rare diseases and orphan applications. This is enabled by Company's world-class global R & D, Company's first mission remains to solve complex technical challenges. Company's large set of technologies and broad capabilities enabling the Company to manufacture APIs, complex starting materials and intermediates. This deep know-how across the board sustains and helps to bring customers' science to life. However, Company haven't abandoned its focus to support treating all diseases in other therapeutic areas and do this using its best sciences, technologies, and a passion for solving complex technical issues.

Indeed, your Company supported all around the world large and smaller pharmaceutical companies with a premium service to optimize their time to market and better sustainability of their entire supply chain.

Company's global R&D effort has also been focused on developing new applications around its own product portfolio, a big focus has been given to demonstrate the added value brought by Calcifediol versus classical vitamin D3 (cholecalciferol) over the past few years. Indeed, some new patents are under way for approval.

Moreover, the Dishman group is continuing its promising partnership with companies to test a number of New Chemical Entities with the perspective of massive changes for people's wellness. The results are promising, and the Company has large hope in this domain.

Your Company's global R & D pipeline is still at the highest level ever achieved, both in terms of a number of projects but also importantly in diversity of client base. Guaranteeing strong sustainability and multiple future success. The Company's global R & D teams continually demonstrate their skills for making the complex and challenging tasks that lie before their transition to real products that are benefiting patients today.

As usual, Company's product R & D teams also have a pivotal role to play in the growth of Company's business by developing new Quaternary Compounds, Phase Transfer Catalysts, Disinfectants and Vitamin D analogues to keep Dishman at the forefront of innovation in these markets.

Your Company also demonstrated this year its ability to pull all leverages in its global entities to better use of all the skills that exist across all R & D platforms in India, Switzerland, Holland, China and UK in a more coordinated way to further support customers changing and diverse.

### SAFETY, HEALTH & ENVIRONMENT (SHE)

Your Company is committed towards excellence in Quality, Health, Safety and Environment Management and ensure that those working with the Company are safe at work and that everyone takes responsibility for achieving this. We include Environment, Health and Safety (EHS) and climate change-related considerations in our business decisions and strive to minimize

### Dishman Carbogen Amcis Limited / Annual Report 2022-23

the environmental impact of our operations on the environment.

Measuring, monitoring, reviewing, analysing and reporting on environmental, health and safety performance is an important part of continuous improvement in our EHS performance. Dishman's EHS conducts strategic planning to establish long-term EHS goals, assess resources required to achieve specific goals, and ensure critical business alignment.

Dishman evaluates customer feedback and satisfaction by internal and external communication in proposing and establishing its long-term relations and to achieve goals in manufacturing operations. Dishman's products and processes are developed in accordance with strictly defined local and international rules to ensure safety and Health of workers as well as the environment. This is achieved by conducting the Risk Assessments to identify potential hazards and analyse what could happen if a hazard occurs. Dishman has the standard operating procedures/guidelines/policy for SHE and Identification of significant environmental aspects, Safety Audits, customer audits and environment audits. Safety & Environment Management Program are being taken to reduce the Significant Risk & Environment Aspects.

Dishman continues to pursue world class operational excellence on Process Safety Management (PSM). Dishman has established the capabilities within the Company and developed in-house experts in various facets of PSM. Dishman has the process safety management (PSM) program, which is the proactive identification, evaluation and mitigation or prevention of chemical releases that could occur as a result of failures in processes, procedures or equipment at site. Process Hazard Analysis (PHA) at various plants is being carried out to reduce process safety risks. Process Safety Management covers the 14 elements required as per the standards.

The Company's QHSE policy is being implemented, among others, through

- (i) Upgradation of existing Effluent treatment system by investing ₹ 40 Crores. The revamped conventional effluent treatment system and MEE will be state of the art and fully automated units.
- (ii) Maintaining the "Zero Discharge" of waste water by series of treatment.
- (iii) Stripper system, Multiple effect evaporator and ATFD for concentrated effluent stream.
- (iv) Biological Effluent Treatment System, Tertiary treatment, Two Stage R.O. System and Multiple Effect Evaporator for Dilute Stream Effluent.
- (v) Safe disposal of all types of solid and liquid waste ensuring zero harm to the environment and compliance of all norms established by law of the land.

- (vi) Practicing On-site emergency plan by conducting mock-drills.
- (vii) Training on first aid and emergency response team incorporated at regular intervals by third party, Maintain and displayed the First aider and ERT list.
- (viii) Replacement of hazardous process/chemical to non-hazardous process for converting to low hazards by PSI/PHA/Hazop study and Provide recommendation and also tracking the CAPA sheet and ensure closure.
- (ix) Fire detection and protection system available at site.
- (x) Revised QSHE policy on June 2023 with committed to Proactive identification and implementation of occupational health hazard, safety and environment aspects.
- (xi) Ensure 100% PPE's compliance to all employees as well as contractors/visitors also.
- (xii) Conducting intensive QHSE Training programs including contractor employees and monitoring the effectiveness of the same.
- (xiii) Participation of employees in Safety committee meetings at all levels and celebrating the National Safety Day/Week and World Environment Day as well as observing Fire Service Day.
- (xiv) Tree plantation to increase the green cover at site.
- (xv) Independent safety and environment audits at regular intervals by third party and also in-house by cross functional team.
- (xvi) Independent safety and environment audit at regular intervals for hazardous waste disposal vendors.
- (xvii) In-house medical and health facility at site for pre- employment & periodical medical check-up of all employees including contract employees.
- (xviii) Additional health checkup for employees based on their occupational needs.
- (xix) Blood Donation Camp at site 2023 in association with the Sanjivani Blood Bank, Ahmedabad for social cause.

Dishman, certified of excellence towards sustainable development and to go beyond compliance, integrated its ISO 14001:2015 for EMS, ISO 9001:2015 for QMS and ISO 45001:2018 for Occupational, Health and Safety Management systems. The Company is also certified EN/ ISO 13485:2016 for Medical Device Quality Management System for Disinfectant Products. The adopted systems are being monitored for continual improvements.

### **CREDIT RATING**

India Ratings & Research Pvt. Ltd. ("Ind-Ra") has assigned both the Long-Term Loan and Short-Term Loan rating of the Company as IND A+ with a Stable Outlook and IND A1+ with a Stable Outlook, respectively. It has also assigned Rating for non-convertible debentures as Ind PP-MLD A+ emr/stable.

# INVESTOR EDUCATION AND PROTECTION FUND (IEPF)

Pursuant to the provisions of Section 124(5) and 125 of the Companies Act, 2013, the Company has transferred the unpaid or unclaimed dividend up to and for the financial years 2014-15 (for final dividend declared) and 2015-16 (for interim dividend declared), to the Investor Education and Protection Fund ('IEPF') established by the Central Government.

Year wise amount of unpaid/unclaimed dividend lying in the unpaid account up to the Year and the corresponding shares, which are liable to be transferred to the IEPF, and the due dates for such transfer are given in details in the report on Corporate Governance which forms part of this Annual Report.

### LISTING

The equity shares of the Company are listed on the National Stock Exchange of India Ltd., Mumbai (NSE) and BSE Ltd., Mumbai; while market linked non-convertible debentures issued by the Company are listed on BSE Ltd. w.e.f. 24<sup>th</sup> January, 2023. Annual listing fees for the FY 2023-24, as applicable, have been paid before due date to the concerned Stock Exchanges.

### FORMATION OF VARIOUS COMMITTEES

Your Company has several Committees which have been established as part of the best Corporate Governance practices and are in compliance with the requirements of the relevant provisions of applicable laws and statutes.

The Company has following Committees:

- Audit Committee
- Stakeholders Relationship Committee
- Nomination and Remuneration Committee
- Corporate Social Responsibility Committee
- Risk Management Committee
- · Management Committee
- Internal Complaints Committee (for redressal of Sexual Harassment complaint)

During the year, the Board has accepted all the recommendations made by various committees including Audit Committee. The details with respect to the compositions, powers, terms of reference, number and dates of meetings of such committees held during the year are given in details in the report on Corporate Governance which forms part of this Annual Report.

# DISCLOSURES UNDER THE COMPANIES ACT, 2013

### i) Annual Return

In accordance with the Companies Act, 2013, the annual return in the prescribed format is available at <u>https://imdcal.com/images/files/Investor-Relations/</u><u>Annual%20Return/Annual%20Return%20for%20</u><u>the%20year%20ended%2031.03.2023.pdf</u>

### ii) Board Meetings

Regular Meetings of the Board are held, *inter-alia*, to review the financial result of the Company. Additional Board Meetings are convened to discuss and decide on various business policies, strategies and other businesses. Due to business exigencies, certain business decisions are taken by the board through circulation from time to time.

During the FY 2022-23, the Board met 6 (Six) times i.e. on 10<sup>th</sup> May, 2022, 9<sup>th</sup> August, 2022, 11<sup>th</sup> November, 2022, 17<sup>th</sup> January, 2023, 10<sup>th</sup> February, 2023 and 10<sup>th</sup> March, 2023. Detailed information on the meetings of the Board is included in the report on Corporate Governance, which forms part of this Annual Report.

### iii) Related Party Transactions

All Related Party Transactions are placed before the Audit Committee and also the Board for approval. All the related party transactions entered into during the financial year were on an arm's length basis and were in the ordinary course of business. Particulars of contracts or arrangements with related parties referred to in Section 188(1) of the Companies Act, 2013, in the prescribed Form AOC-2, is appended as **Annexure A** to this Board's report. The policy on Related Party Transactions has been approved by the Board and uploaded on the website of the Company. The details of the transactions with Related Party are provided in the accompanying financial statements vide note no.31 of notes on financial statement as per requirement of Ind AS 24 -related party disclosure. These transactions are not likely to conflict with the interest of the Company at large. All significant transaction with related parties is placed before audit committee periodically.

### iv) Particulars of Loans, Guarantees or Investments under Section 186

The details of Loans, Investments and Guarantees covered under the provisions of Section 186 of the Companies Act, 2013 are given in the Notes to the Financial Statements forming part of Annual Report.

### v) Material Changes and Commitments affecting the Financial Position of the Company occurred after the end of Financial Year

There are no material changes and commitments affecting the Financial Position of the Company occurred after the end of financial year.

# vi) Subsidiaries, Joint Ventures and Associate Companies

During the year, following changes happened in Subsidiary, Joint Ventures and Associate Companies:

- During the year, two dormant wholly owned subsidiaries viz. Dishman Australasia Pty Ltd., and Dishman Middle East FZE were struck off/wound-up.
- A wholly owned subsidiary Company namely "Visible Investment Pvt. Ltd." has been converted into Public Limited Company w.e.f. 27<sup>th</sup> July, 2023.
- A new wholly owned subsidiary Company namely "Dishman Carbogen Amcis Technology AG" has been incorporated in Switzerland w.e.f. 7<sup>th</sup> March, 2023. The said subsidiary has been formed to provide centralized IT and technology services to the Company's global entities.

In view of the above, the total number of subsidiaries including step down subsidiaries as on 31st March, 2023 was 19 (Nineteen).

# vii) Accounting Impact due to revision in useful life of Goodwill

The amalgamation held between erstwhile Dishman Pharmaceuticals and Chemical Limited and the Company accounted in the year 2016-17 under the "PurchaseMethod" asperthethenprevailing Accounting Standard 14 – Accounting for Amalgamations, as referred to in the Scheme of Amalgamation sanctioned by the Hon'ble High Court, Gujarat, which is different from Ind AS 103 "Business Combinations". The excess of consideration payable over net assets acquired had been recorded as goodwill amounting to ₹ 1,326.86 Crores, represented by underlying intangible assets acquired on amalgamation and was being amortized over the period of 15 years from the Appointed Date i.e.  $1^{st}$  January, 2015.

During the year, Board of Directors has re-assessed the life of goodwill in accordance with the power confirmed by Hon'ble High Court of Gujarat through scheme, considering the benefits to be available to the Company going forward, and accordingly has decided to amortize the carrying value of  $\vec{*}$  685.58 Crores over a revised life of 15 years starting from 1<sup>st</sup> April, 2022. Had the useful life of the Goodwill not been revised by the Board of Directors, the Depreciation and Amortization expense for the year ended 31<sup>st</sup> March, 2023 would have been higher by  $\vec{*}$  42.75 Crores and profit before tax year ended 31<sup>st</sup> March, 2023 would have been lower by equivalent amount.

### **CONSOLIDATED FINANCIAL STATEMENT**

Pursuant to the provisions of Sections 129, 134 and 136 of the Companies Act, 2013 read with rules framed thereunder and pursuant to Regulations 33 and 52 of SEBI (LODR) Regulations, 2015, your Company had prepared consolidated financial statements of the Company and its subsidiaries and a separate statement containing the salient features of financial statement of subsidiaries, joint ventures and associates in Form AOC-1 forms part of the Annual Report. The annual financial statements and related detailed information of the subsidiary companies will be provided on specific request made by any shareholders and the said financial statements and information of subsidiary companies are open for inspection at the registered office of the Company during office hours on all working day except Saturdays, Sundays and Public holidays between 2 p.m. to 4 p.m. The separate audited financial statement in respect of each of the subsidiary companies is also available on the website of the Company at <u>www.imdcal.com</u>.

As required under Regulations 33 and 52 of SEBI (LODR) Regulations, 2015 and in accordance with the requirements of Ind AS 110, the Company has prepared Consolidated Financial Statements of the Company and its subsidiaries and is included in the Annual Report.

### **GENERAL DISCLOSURE**

# i) Issue of Equity Shares with differential rights as to dividend, voting or otherwise:

During the year 2022-23, the Company has not issue any of Equity Shares including sweat equity with differential rights as to dividend, voting or otherwise.

### ii) Issue of shares (including sweat equity shares) to employees of the Company under any scheme save and ESOS:

During the year, the Company has not issued any shares under Employee Stock Option Scheme.

### **Employee Stock Option Plan 2021**

As the members are aware that members in their Annual General Meeting held on 19<sup>th</sup> July, 2021 approved an employee stock option plan for the benefits of employees of the Company and employees of its existing and future subsidiary companies in India or abroad, namely, "Dishman Carbogen Amcis Limited - Employee Stock Option Plan 2021" to be implemented through an employee welfare trust ("ESOP Trust") ("DCAL ESOP 2021") and administered by the Company through Board of Directors and/or Nomination and Remuneration Committee ("NRC") in accordance with the applicable laws.

Till date the Company has not granted any option under DCAL ESOP 2021. Hence, Disclosures with respect to Compliance to section 62 of the Companies Act, 2013 read with Rule 12 of Companies (Share Capital and Debentures) Rules, 2014 and Regulation 14 of the Securities and Exchange Board of India (Share Based Employee Benefits and Sweat Equity) Regulations, 2021 is not required for the year under review.

### iii) Whether the Managing Director or the Wholetime Directors of the Company receive any remuneration or commission from any of its holding/subsidiary companies:

Mr. Arpit J. Vyas, Global Managing Director of the Company has received remuneration

Mrs. Deohooti J. Vyas, Whole-time Director, being a Partner of Adimans Technologies LLP, a holding LLP of the Company, has right to receive profit in the ratio of 40% from the said LLP.

Mr. Arpit J. Vyas has voluntarily decided not to draw any remuneration from the Company during financial year 2022-23. Other details of remuneration pertaining to Mr. Arpit J. Vyas and Mrs. Deohooti J. Vyas have been disclosed in report on Corporate Governance.

### iv) Any significant or material orders were passed by the Regulators or Courts or Tribunals which impact the going concern status and Company's operations in future:

There are no significant and material orders passed by the Regulators or Courts or Tribunals which could impact the going concern status and the Company's future operations.

### v) Secretarial Standards

Secretarial Standards issued by the Institute of Company Secretaries of India as applicable to the Company were followed and complied with during 2022-23. The Company has devised proper systems to ensure compliance with the provisions of all applicable Secretarial Standards issued by the Institute of Company Secretaries of India and that such systems are adequate and operating effectively.

### **DIRECTORS & KMPS**

### **Retire by Rotation**

Mr. Janmejay R. Vyas, Director of the Company retires by rotation at the forthcoming Annual General Meeting and being eligible offers himself for reappointment. Based on the performance evaluation and the recommendation of the Nomination and Remuneration Committee, the Board recommends his re-appointment, as a Director. A resolution seeking shareholders' approval for his re-appointment forms part of the Notice.

### **Retirement & cessation of Director**

Mr. Mark Christopher Griffiths (DIN: 06981744) Director – Global Marketing and Strategy, retired as member of the Board effective 1<sup>st</sup> April, 2022. The Board expressed its deep sense of appreciation for the assistance and guidance provided by Mr. Mark Christopher Griffiths during his tenure as a Director of the Company. The disclosure in this regard is available at <a href="https://www.imdcal.com/images/files/Investor-Relations/Listing%20">https://www.imdcal.com/images/files/Investor-Relations/Listing%20</a> Requirements/2021-22/Disclosure%20pursuant%20 to%20Regulation%2030%20of%20SEBI%20(LODR)%20 Regulations,%202015%20-%20Retirement%20of%20

### **Re-Appointment**

The term of office of Ms. Maitri K. Mehta, as an Independent Director, will expire on 31st March, 2024. The Board of Directors, on recommendation of the Nomination and Remuneration Committee has recommended re-appointment of Ms. Maitri K. Mehta, as an Independent Director of the Company for a second term of 5 (five) consecutive years on the expiry of her current term of office. The Board also opine that Ms. Maitri K. Mehta is a person of integrity and possess vide experience and expertise beneficial to the Company and she has also cleared online proficiency self-assessment test conducted by Indian Institute of Corporate Affairs. The approval of members for her reappointment as an Independent Directors along with rational for such re-appointment is being sought vide Item Nos. 5 in Notice of the Annual Report.

### **Key Managerial Personnel**

The Board of Directors on recommendation of Nomination and Remuneration Committee has reappointed Mr. Arpit J. Vyas as a Global Managing Director of the Company for a further period of 5 (five) years with effect from 1<sup>st</sup> June, 2024, subject to approval of shareholders, as his current term of office is upto 31<sup>st</sup> May, 2024. The approval of members for his reappointment as a Global Managing Director is being sought vide Item Nos. 6 in Notice of the Annual Report.

Further, pursuant to the provisions of Section 203 of the Act, the Key Managerial Personnel of the Company as on 31<sup>st</sup> March, 2023 are i) Mr. Arpit J. Vyas, Global Managing Director; ii) Mr. Harshil R. Dalal, Global Chief Financial Officer and iii) Ms. Shrima Dave, Company Secretary.

# Statement of Declaration by Independent Directors

The Company has received the necessary declaration from each Independent Director in accordance with Section 149(7) of the Companies Act, 2013, read with Regulation 25(8) of the SEBI (LODR) Regulation, 2015 ("Listing Regulations") that he/she meets the criteria of independence as laid out in the Companies Act, 2013 and the Listing Regulations.

Also, Independent Directors affirmed that they have complied with the Code for Independent Directors prescribed in Schedule IV to the Act as well as Code of Conduct for Directors and senior management personnel formulated by the Company.

In the opinion of the Board, there has been no change in the circumstances which may affect their status as Independent Directors of the Company and the Board is satisfied of the integrity, expertise, and experience (including proficiency in terms of Section 150(1) of the Act and applicable rules thereunder) of all Independent Directors on the Board. Further, in terms of Section 150 read with Rule 6 of the Companies (Appointment and Qualification of Directors) Rules, 2014, as amended, Independent Directors of the Company have included their names in the data bank of Independent Directors maintained with the Indian Institute of Corporate Affairs.

## **Board Evaluation & Criteria**

Pursuant to the provisions of the Companies Act, 2013 and Regulation 17 of SEBI (LODR) Regulations, 2015, a structured questionnaire was prepared after taking into consideration the various aspects of the Board's functioning, composition, effectiveness of processes & information etc. of the Board and its committees. The Board has carried out an annual performance evaluation of its own performance, the directors individually as well as the evaluation of the working of its Committees and Independent Directors after seeking inputs from all the members of the Board and its Committees. The Board of Directors expressed their satisfaction with the evaluation process.

Nomination and Remuneration Committee also reviewed the performance of individual directors on the basis of criteria such as the contribution of the individual director to the Board and Committee Meetings like preparedness on the issues to be discussed, meaningful and constructive contribution and inputs in meetings, etc.

## Independent Directors' Meeting

A Separate meeting of Independent Directors was held on 10<sup>th</sup> February, 2023 without the attendance of Non-Independent Directors and members of the Management. In the said meeting, Independent Directors reviewed the followings:

- Performance evaluation of Non Independent Directors and Board of Directors as a whole;
- Performance evaluation of the Chairperson of the Company taking into account the views of executive directors and non-executive directors;
- Evaluation of the quality of flow of information between the Management and Board for effective performance by the Board.

The Independent Directors expressed their satisfaction with the evaluation process.

## **Board Diversity**

The Company recognizes and embraces the importance of a diverse board in its success. We believe that a truly diverse board will leverage differences in thought, perspective, knowledge, skill, regional and industry experience, cultural and geographical background, age, ethnicity, race and gender, which will help to retain our competitive advantage. The Board has adopted the Board Diversity Policy which sets out the approach to diversity of the Board of Directors. The Board Diversity Policy is available on Company's website <u>www.imdcal.com</u>.

## POLICY ON DIRECTOR'S APPOINTMENT AND REMUNERATION

The salient features of the Policy on Directors' appointment and remuneration of Directors, KMP & senior employees and other related matters as provided under Section 178(3) of the Companies Act, 2013 is stated in the report on Corporate Governance which is a Part of the Board's Report. The detailed Policy is placed on the

website of the Company at <u>https://imdcal.com/images/</u> files/Investor-Relations/Policies%20of%20Dishman%20 Carbogen%20Amcis%20Limited/Policy%20on%20 Remuneration%20of%20Directors,%20Key%20 Managerial%20Personnel%20&%20Senior%20 Employees%20AND%20Succession%20Policy.pdf

## DISCLOSURE UNDER RULE 5 OF THE COMPANIES (APPOINTMENT & REMUNERATION) RULES, 2014

The information required under Section 197 of the Companies Act, 2013 read with Rule 5(1) of the Companies (Appointment and Remuneration of Managerial Personnel) Rules, 2014 are provided in separate annexure forming part of this Report as **Annexure B**.

The statement containing particulars of employees as required under Section 197 of the Companies Act, 2013 read with Rule 5(2) & (3) of the Companies (Appointment and Remuneration of Managerial Personnel) Rules, 2014, forming part of this report as **Annexure C**.

# FAMILIARIZATION PROGRAMME FOR INDEPENDENT DIRECTOR

The Independent Directors are provided with necessary documents, brochures, reports and internal policies to enable them to familiarize with the Company's procedures and practices. The Company undertook various steps to make the Independent Directors have full understanding about the Company. The Company has through presentations at regular intervals, familiarized and updated the Independent Directors with the strategy, operations and functions of the Company and Pharma Industry as a Whole. Generally, site visits to various plant locations are organized for the Directors to enable them to understand the operations of the Company. The details of such familiarisation programmes have been disclosed on the Company's website at https:// imdcal.com/ir-index.php?Policies%20of%20Dishman%20 Carbogen%20Amcis%20Limited/Familiarisation%20 Programme%20for%20Independent%20Directors As a part of familiarisation programme, the Company has updated the Independent Directors with the strategy, operations and functions of the Company including its subsidiaries in Board Meetings held on 10<sup>th</sup> May, 2022, 9<sup>th</sup> August, 2022, 11<sup>th</sup> November, 2022 and 10<sup>th</sup> February, 2023.

## DIRECTORS' RESPONSIBILITY STATEMENT

Pursuant to Section 134(5) of the Companies Act, 2013, the Board of Directors, to the best of their knowledge and ability, state that:

- in the preparation of the annual accounts for the financial year ended 31<sup>st</sup> March, 2023, the applicable accounting standards have been followed along with proper explanation relating to material departures;
- the Directors have selected such accounting policies and applied them consistently and made judgments and estimates that are reasonable and prudent so as to give a true and fair view of

the state of affairs of the Company at the end of the financial year and of the profit or loss of the Company for that period;

- the Directors have taken proper and sufficient care for the maintenance of adequate accounting records in accordance with the provisions of the Companies Act, 2013 for safeguarding the assets of the Company and for preventing and detecting fraud and other irregularities;
- the Directors have prepared the annual accounts on a going concern basis;
- the Directors, have laid down internal financial controls to be followed by the Company and that such internal financial controls are adequate and were operating effectively;
- the Directors have devised proper systems to ensure compliance with the provisions of all applicable laws and that such systems were adequate and operating effectively.

## INTERNAL FINANCIAL CONTROL SYSTEM

The details in respect of internal financial control system and their adequacy are included in Management Discussion and Analysis Report, which forms part of this report.

## **INSURANCE**

Assets of your Company are adequately insured against various perils.

## **RISK MANAGEMENT FRAMEWORK & POLICY**

In compliance with the provisions of Regulation 21 of SEBI (LODR) Regulations, 2015, the Board of Directors has constituted a Risk Management Committee. The details of Committee and its terms of reference are set out in the Corporate Governance Report forming part of the Director's Report. The Risk Management policy is formulated and implemented by the Company in compliance with the provisions of the Companies Act, 2013 and SEBI (LODR) Regulations, 2015. The policy helps to identify the various elements of risks faced by the Company, which in the opinion of the Board may threaten the existence of the Company.

As per Regulation 17(9) of SEBI (LODR) Regulations, 2015, the Company has framed formal Risk Management framework for risk assessment and risk minimization for Indian operation which is periodically reviewed by the Board of Directors to ensure smooth operations and effective management control. The Audit Committee has additional oversight in the area of financial risks and control.

Risk management is an integral part of business practices of the Company. The framework of risk management concentrates on formalizing a system to deal with the most relevant risks, building on existing management practices, knowledge and structures. The Company has framed formal Risk Management framework to identify, evaluate business risks and opportunities. Corporate Risk Evaluation and Management is an ongoing process within the Organization. The Company's Risk Management framework is well-defined to identify, monitor and minimizing/mitigating risks. While defining and developing the formalized risk management system, leading standards and practices have been considered. The risk management system is relevant to business reality, pragmatic and simple.

The Risk Management framework has been developed and approved by the Risk Management Committee in accordance with the business strategy. Risk Management and Risks & concerns have also been discussed in the Management Discussion and Analysis Report, which forms part of this report.

The key elements of the framework include Risk Structure; Risk Portfolio and Risk Measuring & Monitoring and Risk Optimising. The implementation of the framework is supported through criteria for Risk assessment, Risk forms & MIS.

The brief role of Risk Management Committee as per amended SEBI (LODR) Regulations, 2015 are:

- To formulate a detailed Risk Management Policy;
- To ensure that appropriate methodology, processes and systems are in place to monitor and evaluate risks associated with the business of the Company;
- To monitor and oversee implementation of the risk management policy, including evaluating the adequacy of risk management systems;
- To periodically review the risk management policy including by considering the changing industry dynamics and evolving complexity;
- To keep the board of directors informed about the nature and content of its discussions, recommendations and actions to be taken.

## WHISTLE BLOWER POLICY/VIGIL MECHANISM

The Company has adopted a Whistle Blower Policy pursuant to the requirements of the Companies Act, 2013 and the SEBI (LODR) Regulations, 2015. The Policy empowers all the stakeholders to raise concerns by making protected disclosures as defined in the Policy.

The policy also provides for adequate safeguards against victimization of whistle blower who avail of such mechanism and also provides for direct access to the Chairman of the Audit Committee, in exceptional cases. The details of the Whistle Blower Policy are explained in the Report on Corporate Governance and the Policy is available on the website of the Company at www.imdcal.com.

# SEXUAL HARASSMENT OF WOMEN AT WORKPLACE

The Company has in place an Anti-Sexual Harassment Policy in line with the requirements of Sexual Harassment of Women at the Workplace (Prevention, Prohibition & Redressal) Act, 2013. Internal Complaints Committee (ICC) has been set up to redress complaints received regarding sexual harassment. All employees (permanent, contractual, temporary, trainees) are covered under this policy. The Company has complied with provisions relating to the constitution of Internal Complaints Committee under the Sexual Harassment of Women at Workplace (Prevention, Prohibition and Redressal) Act, 2013.

There were no incidences of sexual harassment reported during the year under review, in terms of the provisions of the Sexual Harassment of Women at Workplace (Prevention, Prohibition and Redressal) Act, 2013.

## **AUDITORS AND AUDITORS' REPORT**

## **Statutory Auditors**

M/s. T R Chadha & Co. LLP, Chartered Accountants (Firm Registration No.006711N/N500028) were appointed as Statutory Auditors of the Company to hold office until the conclusion of 19<sup>th</sup> AGM to be held in the year 2026.

The Company has received a confirmation from M/s. T R Chadha & Co. LLP, Chartered Accountants (Firm Registration No.006711N/N500028) to the effect that they are not disqualified from continuing as Auditors of the Company.

The Notes on Financial Statements referred to in the Auditors' Report are self-explanatory and do not call for any further comments. The Auditors' Report does not contain any qualification or reservation. There is also no fraud has been reported by the Auditors in their Audit Report for the year ended 31<sup>st</sup> March, 2023.

## **Internal Auditors**

M/s. Sharp & Tannan Associates, Chartered Accountants (Firm Registration No. 109983W) have been internal auditors of the Company for the year 2022-23. Internal auditors are appointed by the Board of Directors of the Company on a yearly basis, based on the recommendation of the Audit Committee. The Internal Auditors' reports and their findings on the internal audit, have been reviewed by the Audit Committee on a quarterly basis. The scope of internal audit is also reviewed and approved by the Audit Committee.

## **Secretarial Auditors**

Pursuant to the provisions of Section 204 of the Companies Act, 2013 and the rules made thereunder, the Company had appointed Mr. Ashok P. Pathak, Practicing Company Secretary (Membership No. ACS: 9939; CP No: 2662), as Secretarial Auditors to undertake the Secretarial Audit of the Company. The Secretarial Audit Report is appended in the **Annexure D** to the Directors' Report. The observations and comments, if any, appearing in the Secretarial Audit Report are selfexplanatory and do not call for any further explanation/ clarification. The Secretarial Auditors Report does not contain any qualification, reservation or adverse remark and also no fraud has been reported for the year ended 31st March, 2023.

## **Cost Audit**

Central Government has notified rules for Cost Audit and as per Companies (Cost Records and Audit) Rules, 2014 issued by Ministry of Corporate Affairs, Company is not falling under the Industries, which will subject to Cost Audit. Therefore, filing of cost audit report for the FY 2022-23 is not applicable to the Company. However, as required under Section 148(1) of the Companies Act, 2013, Company has maintained necessary Cost Records.

# CORPORATE GOVERNANCE & MANAGEMENT DISCUSSION AND ANALYSIS REPORT

As per Regulation 34 of SEBI (LODR) Regulations, 2015, a separate section on corporate governance practices followed by the Company, as well as "Management Discussion and Analysis Report" confirming compliance, is set out in the Annexure forming an integral part of this Report. A certificate from Practicing Company Secretary regarding compliance with corporate governance norms stipulated in Regulation 34 of SEBI (LODR) Regulations, 2015 is annexed to the report on Corporate Governance.

In compliance with one of the Corporate Governance requirements as per Regulation 34 read with Schedule V of the SEBI (LODR) Regulations, 2015, the Company has formulated and implemented a Code of Conduct for all Board members and senior management personnel of the Company, who have affirmed compliance thereto.

## CONSERVATION OF ENERGY, TECHNOLOGY ABSORPTION AND FOREIGN EXCHANGE

Information of conservation of energy, technology absorption and foreign exchange earnings and outgo as required under Section 134 (3) (m) of the Companies Act, 2013 read with rule 8 of the Companies (Accounts) Rules, 2014, is given in the **Annexure E** and forms part of this Report.

## CORPORATE SOCIAL RESPONSIBILITY

As a part of Corporate Social Responsibility (CSR), the Company continued extending help towards social and economic development of the villages and the communities located close to its operations and also providing assistance to improving their quality of life. Company's intention is to ensure that we meet the development needs of the local community. CSR is not just a duty; it is an approach towards existence. The Company see CSR as a creative opportunity to fundamentally strengthen the Company's business, while contributing to the society and creating social, environmental and economic impact. The Company's motto is to build a sustainable life for the weaker and under-privileged sections of the Society. The Company has constituted CSR Committee and has framed a CSR Policy. The brief details of CSR Committee is provided in the report on Corporate Governance. The details of contents of CSR Policy and CSR activities carried out by the Company are appended in the **Annexure F** to the Director's Report. The CSR Policy is available on the website of the Company at – www.imdcal.com.

(URL: https://imdcal.com/images/files/Investor-Relations/Policies%20of%20Dishman%20 Carbogen%20Amcis%20Limited/Corporate%20 Social%20Responsibility%20Policy..pdf

# BUSINESS RESPONSIBILITY AND SUSTAINABILITY REPORT

SEBI vide its circular no. SEBI/LAD-NRO/GN/2021/2 dated 5<sup>th</sup> May, 2021 had introduced new requirements for sustainability reporting by listed entities. The new reporting called the Business Responsibility and Sustainability Report ('BRSR') has replaced the existing Business Responsibility Report. In terms of the aforesaid amendment in Regulation 34(2)(f) of the SEBI (LODR) Regulations, 2015, with effect from the financial year 2022 -2023, reporting of BRSR is made mandatory for the top 1000 listed companies (by market capitalisation) which includes performance against the nine principles of the National Guidelines on Responsible Business Conduct and the report under each principle which is divided into essential and leadership indicators. A separate report on Business Responsibility and Sustainability Report is annexed herewith as **Annexure G**.

## **DIVIDEND DISTRIBUTION POLICY**

As per Regulation 43A of SEBI (LODR) Regulations, 2015, top 1000 companies based on market capitalization (calculated as on 31st March of every financial year) are required to formulate Dividend Distribution Policy. In this regard, the Board has approved the Dividend Distribution Policy in line with said Regulation. The said policy is available on website of the Company and can be accessed at <a href="https://imdcal.com/images/files/Investor-Relations/Policies%200f%20Dishman%20">https://imdcal.com/images/files/Investor-Relations/Policies%200f%20Dishman%20</a> Carbogen%20Amcis%20Limited/Dividend%20 Distribution%20Policy.pdf.

## ACKNOWLEDGEMENT

Your Directors would like to express their appreciation for the assistance and co-operation received from foreign institutions, banks, associates, Government authorities, customers, supplier, vendors and members during the year under review. Your Directors also wish to place on record their deep sense of appreciation for the committed services and teamwork by the executives, staff members and workers of the Company for enthusiastic contribution to the growth of Company's business.

For and on behalf of the Board of Directors

Date: 9<sup>th</sup> August, 2023 Place: Ahmedabad Janmejay R. Vyas Chairman DIN - 00004730

# Annexure A

Form No. AOC-2

(Pursuant to clause (h) of sub-section (3) of section 134 of the Act and Rule 8(2) of the Companies (Accounts) Rules, 2014)

# Form for disclosure of particulars of contracts/arrangements entered into by the Company with related parties referred to in sub-section (1) of section 188 of the Companies Act, 2013 including certain arms length transactions under third proviso thereto

1. Details of contracts or arrangements or transactions not at arm's length basis

Sr. No.	Name(s) of the related party and nature of relationship	Nature of contracts/ arrangements/ transactions	Duration of the contracts/ arrangements/ transactions	Salient terms of the contracts or arrangements or transactions including the value, if any	Justification for entering into such contracts or arrangements or transactions	Date(s) of approval by the Board	Amount paid as advances, if any:	Date on which the special resolution was passed in general meeting as required under first proviso to section 188
	(a)	(b)	(c)	(d)	(e)	(f)	(g)	(h)

### 2. Details of material contracts or arrangement or transactions at arm's length basis

Sr. No.	Name(s) of the related party and nature of relationship	Nature of contracts/ arrangements/ transactions	Duration of the contracts/ arrangements/ transactions	Salient terms of the contracts or arrangements or transactions including the value, if any	Date(s) of approval by the Board and Audit Committee, if any	Amount paid as advances, if any:	Date on which the special resolution was passed in general meeting u/s 188(1)	Amount involved during the year (쿡 in Crores)
	(a)	(b)	(c)	(d)	(e)	(f)	(g)	(h)
1.	Dishman CARBOGEN AMCIS (Europe) Ltd. (Wholly owned subsidiary)	Sale of Goods/ Export of Services	On going	Based on transfer pricing guidelines	As per Companies Act, 2013 and Regulation 23 of SEBI (LODR) Regulations, 2015, all transaction are being placed	Advance paid have been adjusted against billings/ invoice/debit note, etc. wherever applicable	As the transactions were with wholly owned subsidiary companies are being exempt under Companies Act, 2013 and SEBI (LODR) Regulations,	176.18
2.	Dishman USA Inc (Wholly owned subsidiary)	Sale of Goods/ Export of Services	On going	Based on transfer pricing guidelines	before the Audit Committee and Board on quarterly basis and at regular intervals	Advance paid have been adjusted against billings/ invoice/debit note, etc. wherever applicable	2015, therefore no approval of shareholder is required. However, as per Section 188 of the Act and Regulation 23 of SEBI (LODR) Regulations, 2015, arm length material contracts or arrangements above 10% of the Standalone and Consolidated Turnover, respectively, if any, are being shown as material transactions.	57.99

For and on behalf of the Board of Directors

Janmejay R. Vyas Chairman DIN - 00004730

Date: 9<sup>th</sup> August, 2023 Place: Ahmedabad

# Annexure B

Details Pertaining to Remuneration As Required Under Section 197(12) of the Companies Act, 2013 Read With Rule 5(1) of the Companies (Appointment And Remuneration of Managerial Personnel) Rules, 2014

1. Ratio of the remuneration of each Director to the median remuneration of the employees of the Company for FY 2022-23, the percentage increase in remuneration of each Director, Chief Financial Officer and Company Secretary during FY 2022-23 are as under:

Sr. No.	Name & Designation	Ratio of Remuneration of Director to Medians Remuneration of employees	% increase in Remuneration In FY 2022-23
		[Sub-clause (i) of Rule 5(1)]	[Sub-clause (ii) of Rule 5(1)]
Executi	ive Directors		
1.	Mr. Arpit J. Vyas*, Global Managing Director	-	-
2.	Mrs. Deohooti J. Vyas, Whole-time Director	29.11:1	0.00%
Non-ex	ecutive Director & Non-Independent Direct	ctor	
3.	Mr. Janmejay R. Vyas, Chairman	26.68:1	(45.00)%
4.	Mr. Mark C. Griffiths, Non-Executive Director	-	-
Non-ex	ecutive Director & Independent Directors		
5.	Mr. Sanjay S. Majmudar, Independent Director	3.64:1	0.00%
6.	Mr. Ashok C. Gandhi, Independent Director	2.67:1	0.00%
7.	Mr. Subir Kumar Das, Independent Director	2.67:1	0.00%
8.	Mr. Rajendra S. Shah, Independent Director	1.94:1	0.00%
9.	Ms. Maitri K. Mehta, Independent Director	1.94:1	14.29%
Key Ma	nagerial Personnel (other than Director)		
10.	Ms. Shrima Dave, Company Secretary	NA	8.33%
11.	Mr. Harshil R. Dalal Global CFO	NA	0.00%

\*Mr. Arpit J. Vyas, Global Managing Director has voluntarily decided not to draw any remuneration during FY 2022-23, hence, Ratio of Remuneration of Director to Medians Remuneration of employees and % increase in Remuneration in FY 2022-23 have not been given.

- 2. Sub-clause (iii) of Rule 5(1): The median remuneration of the employees in FY 2022-23 increased by 5.56%. While calculating % of Median Remuneration, the Company has considered only permanent employees and unionized employee's/Contract labour whose remuneration is based on periodic settlements has been excluded for this purpose.
- 3. Sub-clause (iv) of Rule 5(1): The number of permanent employees on the rolls of Company as on 31st March, 2023 was 1295.
- 4. Sub-clause (viii) & (x) of Rule 5(1): The average percentage increase already made in the salaries of employees other than the managerial personnel in FY 2022-23 was 2.92% (excluding rewards in cash or kinds), whereas the total managerial remuneration (excluding independent Directors) remains the same since in managerial

## Dishman Carbogen Amcis Limited / Annual Report 2022-23

personnel has not taken any increment for the FY 2022-23, hence it is not comparable. Also, the comparison between average percentage increase in the salaries of employees other than the managerial personnel is not comparable since in FY 2022-23 there is no increase in the salaries of employees. Increase/decrease in salary of employees other than managerial personnel is decided based on criteria like Company's policy and Performance, Individual Performance, inflation, prevailing industry trends; while Managerial Remuneration does not have any variable component, but it is based on the remuneration approved by the members of the Company. The Managerial Remuneration also reviewed by Nomination and Remuneration Committee and Board annually.

5. Sub-clause (xii) of Rule 5(1): It is hereby affirmed that the remuneration paid is as per the Remuneration policy of the Company.

For and on behalf of the Board of Directors

Date: 9<sup>th</sup> August, 2023 Place: Ahmedabad Janmejay R. Vyas Chairman DIN - 00004730

# Annexure C

Statement of particulars of employees pursuant to provisions of Section 197(12) of the Companies Act, 2013 read with Rule 5(2) and (3) of the Companies (Appointment and Remuneration of Managerial Personnel) Rules, 2014

Sr. No.	Name of the Employee
1	Mrs. Deohooti J. Vyas
2	Mr. Harshil R. Dalal
3	Mr. Paolo Armanino
4	Mr. Anand C. Joshi
5	Mr. Sanjeev K. Jain
6	Mr. Badarinarayan Herur
7	Ms. Mansi J. Vyas
8	Ms. Aditi J. Vyas
9	Mr. Amish J. Trivedi
10	Mr. Saleem Raza Shaikh

## Name of top ten employees in terms of remuneration drawn during the year 2022-23#

## Names of Employees who were: #

i. employed throughout the financial year, was in receipt of remuneration for that year which, in the aggregate, was not less than ₹ 1,02,00,000 per annum:

Sr. No.	Name of the Employee		
1	Mrs. Deohooti J. Vyas		
2	Mr. Harshil R. Dalal		

ii. employed for a part of the financial year, was in receipt of remuneration for any part of that year, at a rate which, in the aggregate, was not less than ₹ 8,50,000 per month:

## None

iii. employee who employed throughout the financial year or part thereof, was in receipt of remuneration during the year which, in the aggregate, or as the case may be, at a rate which, in the aggregate, is in excess of that drawn by the managing director or whole-time director or manager and holds by himself or along with his spouse and dependent children, not less than two percent of the equity shares of the Company:

## None

\*The details required under sub-rule 3 of Rule 5 of the Companies (Appointment and Remuneration of Managerial Personnel) Rules, 2014 will be provided on specific request made by any shareholder, which is forming part of this report. Any shareholder interested in obtaining a copy of the same may write to the Company Secretary.

For and on behalf of the Board of Directors

Date: 9<sup>th</sup> August, 2023 Place: Ahmedabad Janmejay R. Vyas Chairman DIN - 00004730

# Annexure D

FORM NO. MR.3

## SECRETARIAL AUDIT REPORT

### FOR THE FINANCIAL YEAR ENDED ON 31st MARCH, 2023

[Pursuant to section 204(1) of the Companies Act, 2013 and Rule 9 of the Companies (Appointment and Remuneration of Managerial Personnel) Rules, 2014 r/w Regulation 24A(1) of SEBI(Listing Obligation and Disclosure Requirements) Regulations, 2015]

To, The Members, **Dishman Carbogen Amcis Limited** Dishman Corporate House, Iscon-Bopal Road, Ambli, Ahmedabad – 380 058

We have conducted the secretarial audit of the compliance of applicable statutory provisions and the adherence to good corporate practices by **Dishman Carbogen Amcis Limited (hereinafter called "the Company")**. Secretarial Audit was conducted in a manner that provided us a reasonable basis for evaluating the corporate conducts/statutory compliances and expressing our opinion thereon.

Based on our verification of the Dishman Carbogen Amcis Limited's books, papers, minute books, forms and returns filed and other records maintained by the Company and also the information/representations provided by its officers, agents and authorized representatives during the conduct of Secretarial Audit, we hereby report that in our opinion, the Company has, during the audit period covering the financial year ended on 3<sup>1st</sup> March 2023, complied with the statutory provisions listed hereunder and also that the Company has proper Board-processes and compliancemechanism in place to the extent, in the manner and subject to the reporting made hereinafter:

We have examined the books, papers, registers, minute books, forms and returns filed and other records maintained by the Company for the financial year ended on 31<sup>st</sup> March, 2023 according to the provisions of

- (i) The Companies Act, 2013 (the Act) and the rules made thereunder;
- (ii) The Securities Contracts (Regulation) Act, 1956 ('SCRA') and the rules made thereunder;
- (iii) The Depositories Act, 1996 and the Regulations and Bye-laws framed thereunder;
- (iv) Foreign Exchange Management Act, 1999 and the rules and regulations made thereunder to the extent of Foreign Direct Investment, Overseas Direct Investment and External Commercial Borrowings;
- (v) The following Regulations and Guidelines prescribed under the Securities and Exchange Board of India Act, 1992 ('SEBI Act'):

- (a) The Securities and Exchange Board of India (Substantial Acquisition of Shares and Takeovers) Regulations, 2011;
- (b) The Securities and Exchange Board of India (Prohibition of Insider Trading) Regulations, 2015;
- (c) The Securities and Exchange Board of India (Issue of Capital and Disclosure Requirements) Regulations, 2018;
- (d) \*The Securities and Exchange Board of India (Share Based Employee Benefits and Sweat Equity) Regulations, 2021;
- (e) The Securities and Exchange Board of India (Issue and Listing of Non-Convertible Securities) Regulations, 2021;
- (f) The Securities and Exchange Board of India (Registrars to an Issue and Share Transfer Agents) Regulations, 1993 regarding the Companies Act and dealing with client;
- (g) \*The Securities and Exchange Board of India (Delisting of Equity Shares) Regulations, 2021;
- (h) \*The Securities and Exchange Board of India (Buyback of Securities) Regulations, 2018;
- \*The Securities and Exchange Board of India (Issue and Listing of Non-Convertible and Redeemable Preference Shares) Regulations, 2013; and
- (j) The Securities and Exchange Board of India (Depositories and Participants) Regulations, 2018;

\* No event took place under these regulations during the audit period.

- (vi) Other laws specifically applicable to the Company namely:
  - a. Drugs and Cosmetics Act, 1940;
  - b. Narcotics Drugs and Psychotropic Substances Act, 1985;
  - c. Conservation of Foreign Exchange and Prevention of Smuggling Activities Act, 1974;
  - d. Food Safety and Standards Act, 2006;

- e. The Patents Act, 1970;
- f. The Trade Marks Act, 1999;
- g. Indian Boilers Act, 1923.

We have also examined compliance with the applicable clauses of the following:

- i. Secretarial Standard on Meetings of the Board of Directors (SS-1) and on General Meetings (SS-2) issued by The Institute of Company Secretaries of India
- ii. The Listing Agreements entered into by the Company with the BSE Limited and National Stock Exchange of India Limited r/w SEBI (Listing Obligation and Disclosure Requirements) Regulations, 2015.

During the period under review, the Company has generally complied with the provisions of the Act, Rules, Regulations, Guidelines, Standards, etc. mentioned above.

## We report that

The Board of Directors of the Company is duly constituted with proper balance of Executive Directors, Non-Executive Directors, Independent Directors and Women Director. The changes in the composition of the Board of Directors that took place during the period under review were carried out in compliance with the provisions of the Act.

Adequate notices were given to all directors to schedule the Board Meetings, Agenda and detailed notes on agenda were sent atleast seven days in advance other than those held at a shorter notice, and a system exists for seeking and obtaining further information and clarifications on the agenda items before the meeting and for meaningful participation at the meeting.

Board decisions are carried out with unanimous consent and therefore, no dissenting views were required to be captured and recorded as part of the minutes.

## We report that

Based on the compliance mechanism established by the Company and on the basis of the Compliance Certificate(s) issued by the Respective Plant Heads/ Department Heads and take on record by the Board of Directors at their meeting(s), we are of the opinion that the management has adequate systems and processes commensurate with its size and operation, to monitor and ensure compliance with applicable laws, rules, regulations and guidelines.

### We further report, on the basis of advisory issued by the Institute of Company Secretaries of India (ICSI) on the observations received from Securities and Exchange Board of India (SEBI), that

Pursuant to the Scheme of arrangement and amalgamation, on  $6^{\rm th}$  June, 2017, the Company has issued and allotted 16,13,94,272 equity shares of 7 2/-

each, as fully paid-up equity shares, to the shareholders of erstwhile Dishman Pharmaceuticals and Chemicals Limited (DPCL) in the ratio of 1 (one) share of the Company for every 1 (one) share held in erstwhile DPCL to those shareholders whose names appear in the Register of Members/List of Beneficial owners as on the Record Date i.e 31/05/2017. There were 5 (five) shares certificates comprising of 183 equity shares of  $\overline{\tau}$  2/- each allotted to 5 (five) shareholders were returned undelivered to the RTA i.e. Link Intime India Private Limited, due to incorrect address or for some other reason.

In compliance with sub- regulation (4) of Regulation 39 read with the procedure laid down in Schedule VI of the SEBI (Listing Obligations and Disclosure Requirements) Regulations, 2015 with respect to the unclaimed shares held in physical form lying with the RTA, the Company had sent four reminders vide letters dated 07/12/2020, 24/12/2020, 13/01/2021 and 16/02/2021 on 08/12/2020, 24/12/2020, 13/01/2021 and 16/02/2021 respectively through Speed Post and by air mail to the concern shareholders on the last available address with the Company/RTA to claim their shares. Also, the Company has published Newspaper Advertisement as a part of good corporate governance on 18th March, 2021 regarding the same. As a result, 143 equity shares were remained unclaimed of 4 (four) shareholders. Thereafter, the Company has transferred the Unclaimed 143 Shares lying in physical form to the demat suspense account of the Company opened with JM Financial Services Limited in the name of Dishman Carbogen Amcis Limited – Unclaimed Securities Suspense Account on 30/12/2021. The outstanding unclaimed shares lying in Dishman Carbogen Amcis Limited - Unclaimed Securities Suspense Account as on 31/03/2023 was 143 shares held by 4 shareholders.

# We further report that during the period under review:

- 1. India Ratings & Research Pvt. Ltd. has assigned both the Long-Term Loan and Short-Term Loan rating of the Company as IND A+ with a Stable Outlook and IND A1+ with a Stable Outlook, respectively. It has also assigned Rating for non-convertible debentures as Ind PP-MLD A+ emr/stable.
- The Board of Directors in its meeting held on 2. 17th January, 2023, have approved the issuance of upto 10000 (Ten Thousand) senior, secured, rated, listed, redeemable, principal protected, market linked, non-convertible debentures of a face value of ₹ 1,00,000 (Indian Rupees One Lac Only) each, aggregating to not more than ₹ 100,00,00,000 (Indian Rupees One Hundred Crores only) on a private placement basis in one or more tranches and on 20th January, 2023 the Company has allotted 5,000 (Five Thousand) Debentures amounting to ₹ 50,00,00,000 (Indian Rupees Fifty Crores Only) and has received Listing and trading approval from BSE Limited vide its notice dated 24th January, 2023. Accordingly trading has been started in the Company's Debenture vide BSE Script Code 974556.

- 3. The Board of Directors, at its meeting held on 17<sup>th</sup> January, 2023, has re-assessed the life of goodwill in accordance with the power confirmed by Hon'ble High Court of Gujarat through scheme, considering the benefits to be available to the Company going forward, and accordingly has decided to amortize the carrying value of ₹ 685.58 Crores over a revised life of 15 years starting from 1<sup>st</sup> April, 2022.
- 4. The new wholly owned subsidiary of the Company Dishman CARBOGEN AMCIS Technology AG has been incorporated w.e.f. 7<sup>th</sup> March, 2023 for providing centralized IT Services to all DCAL entities. Two dormant wholly owned subsidiaries Dishman Middle East (FZE) and Dishman Australasia Pvt. Ltd., were struck-off/wound off during the year.

## For, Ashok P. Pathak & Co.,

Company Secretaries, ICSI Unique Code: S1997GJ020700

## CS Ashok P. Pathak\*

Proprietor ACS No: 9939 | COP No: 2662 Peer Review Certificate No.: 1519/2021 ICSI UDIN: A009939E000354459

Date: 23<sup>rd</sup> May, 2023 Place: Ahmedabad

\* Insolvency Professional (IP) registered with the Institute of Insolvency and Bankruptcy Board of India. (IBBI) IBBI/IPA-002/IP-N00329/2017-18/10934

Note: This report is to be read with our letter of even date which is annexed as Annexure I and forms an integral part of this report.

## **ANNEXURE- I TO SECRETARIAL AUDIT REPORT**

To, The Members, **Dishman Carbogen Amcis Limited** Dishman Corporate House, Iscon-Bopal Road, Ambli, Ahmedabad – 380 058.

Our report of even date is to be read along with this letter

- 1. Maintenance of Secretarial records is the responsibility of the management of the Company. Our responsibility is to express an opinion on these secretarial records based on our audit.
- 2. We have followed the audit practices and processes as were appropriate to obtain reasonable assurance about the correctness of the contents of secretarial records. The verification was done on test basis to ensure that correct facts are reflected in secretarial records. We believe that the processes and practices, we follow provide a reasonable basis for our opinion.
- 3. We have not verified the correctness and appropriateness of financial records and books of accounts of the Company.
- 4. Wherever required, we have obtained the management representation about the compliance of laws, rules and regulations and happening of events etc.
- 5. The compliance of the provision of corporate and other applicable laws, rules, regulations, standards is the responsibility of management. Our examination was limited to verification of procedures on test basis.
- 6. The secretarial audit report is neither an assurance as to the future viability of the Company nor the efficacy or effectiveness with which the management has conducted the affairs of the Company.

## For, Ashok P. Pathak & Co.,

Company Secretaries, ICSI Unique Code: S1997GJ020700

## CS Ashok P. Pathak

Proprietor ACS No: 9939 | COP No: 2662 Peer Review Certificate No.: 1519/2021

Date: 23<sup>rd</sup> May, 2023 Place: Ahmedabad

# Annexure E

## A. CONSERVATION OF ENERGY

### MEASURES TAKEN & INVESTMENT MADE FOR REDUCTION OF CONSUMPTION OF ENERGY AND CONSEQUENTIAL IMPACT ON COST OF PRODUCTION

The Company has taken all the necessary measures from the beginning for energy conservation as part of maintaining the operating cost to the minimum.

The Company had conducted Energy Audit through government approved auditors and identified saving potential and implementation on the same has already been started.

During the year, the Company has taken following steps:

- The Company has installed Variable Frequency Drive (VFD) for process chilling pump and brine pump.
- The Company has installed auto temperature controller for Cooling Tower (CT) Fans.
- The Company has installed all newly procured equipmets at site with I-3 more efficient motor.
- The Company has installed new screw type chillers with better kw/tr compared to reciprocating chillers.

These initiatives taken by your Company helped in energy conservation and minimize the cost of production.

## **B. TECHNOLOGY ABSORPTION**

Efforts made in Technology absorption - Research & Development (R & D)

## • SPECIFIC AREAS IN WHICH R&D CARRIED OUT AND BENEFITS DERIVED:

Your Company has fully equipped R & D facilities with sophisticated instruments and is constantly engaged in developing and updating manufacturing processes of the existing products leading to reduction in process time and cost of production and also in developing new products.

Based on the R & D activities carried out for the client, if the molecule is commercialized, it can be converted into contract manufacturing during the entire life cycle of the drug. A further detail on R & D activities carried out by the Company is also given under the head "Research and Development" in Directors' Report.

### • FUTURE PLAN OF ACTION:

Your Company has created a state-of-the-art R & D center and cGMP pilot facility at Bavla plant. The Company has been investing aggressively in its R & D activities. During the year Company has invested in its R & D activities to the level of 2.89% of its turnover over and above CRAMS R&D expenditure and continues augmenting R & D capabilities & productivity through technological innovations, use of modern scientific and technological techniques, training and development.

EXPENDITURE ON R & D	(₹ in Crores)
Capital	2.30
Recurring	8.64
Total	10.94
Total R & D Expenditure as a percentage of Total Turnover	2.89 %

The Company's wholly owned subsidiary CARBOGEN AMCIS AG. has taken up the new Antibody Drug Conjugate ("ADC") expansion project in Switzerland. The said project will generate a future economic benefit for the group.

# TECHNOLOGY ABSORPTION, ADAPTION & INNOVATION:

The Company has successfully scaled up processes using enzyme catalyzed conversion. These processes were water based reactions which are environment friendly.

Dishman added an ultrafiltration equipment in one of its commercial plant which allows Dishman to undertake projects with special requirement of membrane filtration. One large filter dryer with special facilities was on site for specific drying requirements of certain products.

We have also optimized our current processes in order to make them more energy efficient and also reduce the effluent load.

We are continuously working on various other options for our existing products as well as new ones. Further, the Company has not imported any technology during last three years.

# C. FOREIGN EXCHANGE EARNINGS AND OUTGO

## INITIATIVES TAKEN TO INCREASE EXPORTS, DEVELOPMENT OF NEW EXPORT MARKETS FOR PRODUCTS & SERVICES & EXPORT PLANS:

The Exports of the Company has increased to ₹ 340.79 Crores during the year compared to previous year's export of ₹ 183.94 Crores. The export sales constitute 89.94% of the total net sales of the Company during

## Dishman Carbogen Amcis Limited / Annual Report 2022-23

financial year 2022-23. The Company is exporting mainly to USA, UK, the Netherlands, Japan, Switzerland, Spain and Brazil. Your Company is making aggressive efforts to increase exports and develop new export markets.

## FOREIGN EXCHANGE EARNINGS AND OUTGO

		(₹ In Crores)
Particulars	Year ended 31 <sup>st</sup> March, 2023	Year ended 31 <sup>st</sup> March, 2022
Total Foreign exchange expenditures	76.11	56.21
Total Foreign exchange earnings	398.04	219.44

For and on behalf of the Board of Directors

Date: 9<sup>th</sup> August, 2023 Place: Ahmedabad Janmejay R. Vyas Chairman

DIN - 00004730

# Annexure F

**Corporate Social Responsibilities (CSR) Report** 

# 1. BRIEF OUTLINE ON CSR POLICY OF THE COMPANY

The Company has framed a CSR Policy in compliance with the provisions of the Companies Act, 2013 and the same has been approved by the Board at the meeting held on  $17^{th}$  March, 2017.

Dishman Carbogen Amcis Limited has always been committed to the cause of social service and have repeatedly channelized a part of its resources and activities, such that it positively affects the society socially, ethically and also environmentally. Over the years, we have been focusing on sustainable business practices encompassing economic, environmental and social imperatives that not only cover business, but also the communities around us. We focus on our social and environmental responsibilities to fulfil the needs and expectations of the communities around us.

As an integral part of our commitment to Good Corporate Citizenship, Dishman believes in actively assisting in improvement of the quality of life of people in communities, giving preference to local areas around our business operations. Towards achieving long-term stakeholder value creation, we shall always continue to respect the interests of and be responsive towards our key stakeholders - the communities, especially those from socially and economically backward groups, the underprivileged and marginalized; and the society at large.

In order to leverage the demographic dividend of our country, Company's CSR efforts shall focus on Health, Education, Environment and Employability interventions for relevant target groups, ensuring diversity and giving preference to needy and deserving. CSR at Dishman shall be underpinned by 'More from Less for More People' philosophy which implies striving to achieve greater impacts, outcomes and outputs of our CSR projects and programmes by judicious investment and utilization of financial and human resources, engaging in like-minded stakeholder partnerships for higher outreach benefitting more lives.

While the Company is eligible to undertake any suitable/rightful activity as specified in Schedule VII of the Companies Act, 2013, it proposes to undertake its Projects (Direct/through implementing agency) on priority basis in its Thrust Areas. The Company, in every financial year shall endeavour to spend the feasible amount for its CSR Projects and shall not be restricted by the statutory limit, the minimum spend being 2% of the Company's average Net Profits for three immediately preceding financial years. The Policy provides for identification of the CSR Projects and approval by the CSR Committee, with estimated expenditure and phase wise implementation schedules in the form of CSR Plan.

The total expenditure in the CSR Annual Plan shall be approved by the Board upon recommendation by the CSR Committee. The CSR Projects may be implemented as under:

1. Direct Method whereby the Company may implement the CSR Projects on its own or through its Trust/Society/ Section 8 Company or Group Company Trust/Society/ Section 8 Company and

2. Indirect Method whereby the Company may implement the CSR Projects through an external Trust/ Society/registered NGO/Section 8 Company fulfilling the criteria under the Act.

The Policy also provides for monitoring of the CSR Projects at regular intervals.

The CSR Policy further lists the duties and responsibilities of the Board, the CSR Committee, details about allocation of funds for CSR activities, and the review periodicity/amendment of the CSR Policy and CSR Plan.

## 2. COMPOSITION OF CSR COMMITTEE

Sr. No.	Name of Director	Designation/Nature of Directorship	Number of meetings of CSR Committee held during the year *	Number of meetings of CSR Committee attended during the year
1.	Mr. Janmejay R. Vyas	Chairman – Non- Executive & Non- Independent Director		1
2.	Mr. Arpit J. Vyas	Member - Global Managing Director	10/05/2022 (one meeting)	1
3.	Mr. Sanjay S. Majmudar	Member - Independent Director		1

\* The Committee has also passed circular resolutions on 18<sup>th</sup> November, 2022.

# **3. PROVIDE THE WEB-LINK WHERE COMPOSITION OF CSR COMMITTEE, CSR POLICY AND CSR PROJECTS APPROVED BY THE BOARD ARE DISCLOSED ON THE WEBSITE OF THE COMPANY**

Composition of the CSR committee mentioned above and is available on the Company's website on: <u>https://www.imdcal.com/images/files/Investor-Relations/Listing%20Requirements/Composition%20of%20Various%20</u> <u>Committee%20of%20Board.pdf</u>

CSR Policy: <u>https://www.imdcal.com/images/files/Investor-Relations/Policies%20of%20Dishman%20Carbogen%20</u> <u>Amcis%20Limited/Corporate%20Social%20Responsibility%20Policy..pdf</u>

CSR projects: The spending on CSR activities for FY 2022-23 and FY 2023-24 is not applicable to the Company since the average net profit as per Section 135 comes into negative.

## 4. PROVIDE THE EXECUTIVE SUMMARY ALONG WITH WEB-LINK(S) OF IMPACT ASSESSMENT OF CSR PROJECTS CARRIED OUT IN PURSUANCE OF SUB-RULE (3) OF RULE 8, IF APPLICABLE.

The Company is not required to undertake impact assessment of its CSR Project through an independent agency since average CSR obligation of the Company is less than ₹ 10 Crores in the three immediately preceding financial years.

- 5. (a) Average net profit/(loss) of the Company as per sub-section (5) of section 135: ₹ (7705.76) Lakhs
  - (b) Two percent of average net profit/(loss) of the Company as per sub-section (5) of section 135: ₹(154.12) Lakhs (The spending on CSR activities for FY 2022-23 was not applicable to the Company since the average net profit as per Section 135 is negative. However, Company has voluntarily spent ₹ 25 Lakhs towards CSR activities).
  - (c) Surplus arising out of the CSR projects or programmes or activities of the previous financial years: NIL
  - d) Amount required to be set off for the financial year, if any: NIL
  - (e) Total CSR obligation for the financial year [(b)+(c)+(d)]: ₹(154.12) Lakhs (The spending on CSR obligation for FY 2022-23 was not applicable to the Company since the average net profit as per Section 135 is negative.)
- 6. (a) Amount spent on CSR Projects (both Ongoing Project and other than Ongoing Project): ₹ 25.00 Lakhs during FY 2022-23 towards project of establishment and maintenance of schools and hostels for poor and marginalized children through "Shree Shraddha Education and Charitable Trust", Botad, Gujarat having CSR Registration No. CSR00029026.
  - (b) Amount spent in Administrative Overheads: NIL
  - (c) Amount spent on Impact Assessment, if applicable: Not Applicable
  - (d) Total amount spent for the Financial Year [(a)+(b)+(c)]: ₹ 25.00 Lakhs
  - (e) CSR amount spent or unspent for the financial year:

Total Amount Spent for the Financial Year. (in ₹)	Amount Unspent (in ₹)					
		t transferred to Account as per 5)	under Schedul	Amount transferred to any fund specified under Schedule VII as per second proviso to section 135(5)		
	Amount	Date of transfer	Name of the Fund	Amount	Date of transfer	
₹ 25.00 Lakhs	00 LakhsNot Applicable					

(f) Excess amount for set off, if any:

Sr. No.	Particular	Amount (in ₹)
(1)	(2)	(3)
(i)	Two percent of average net profit of the Company as per section 135(5)	Nil*
(ii)	Total amount spent for the Financial Year	₹ 25.00 Lakhs
(iii)	Excess amount spent for the financial year [(ii) - (i)]	₹ 25.00 Lakhs
(i∨)	Surplus arising out of the CSR projects or programmes or activities of the previous financial years, if any	Nil
(∨)	Amount available for set off in succeeding financial years [(iii)-(iv)]	₹ 25.00 Lakhs

\*As per Section 135(5), two percent of average net profit is negative i.e. ₹(154.12) Lakhs, hence the spending on CSR activities for FY 2022-23 was not applicable to the Company.

Note:  $\overrightarrow{\tau}$  1.20 Lakhs and  $\overrightarrow{\tau}$  15.00 Lakhs excess amount towards CSR activities spent during financial years 2020-21 and 2021-22 respectively are available for set-off up to immediate succeeding three financial years as per the provision of Rule 7(3) of Companies (Corporate Social Responsibility Policy) Rules, 2014.

- 7. Details of Unspent CSR amount for the preceding three financial years: Not Applicable
- 8. Whether any capital assets have been created or acquired through Corporate Social Responsibility amount spent in the Financial Year: **No**
- 9. Specify the reason(s), if the Company has failed to spend two per cent of the average net profit as per subsection (5) of section 135.: **Not Applicable**

For and on behalf of the Board of Directors

Date: 9<sup>th</sup> August, 2023

**Janmejay R. Vyas** Chairman of CSR Committee DIN – 00004730 Place: Ahmedabad Arpit J. Vyas Global Managing Director DIN- 01540057 Place: Ahmedabad

# **Annexure G** Business Responsibility & Sustainability Report

## **SECTION A: GENERAL DISCLOSURES**

## I. Details of the listed entity

		-
1-1	Corporate Identity Number (CIN)	L74900GJ2007PLC051338
I-2	Name of the listed entity	Dishman Carbogen Amcis Limited
I-3	Year of incorporation	2007
1-4	Registered office address	Dishman Corporate House, Iscon – Bopal Road, Ambli, Ahmedabad – 380058
I-5	Corporate address	Dishman Corporate House, Iscon – Bopal Road, Ambli, Ahmedabad – 380058
I-6	E-mail address	grievance@imdcal.com
I-7	Telephone	02717-420 102/124
I-8	Website	www.imdcal.com
I-9	Financial Year for which reporting is being done	01.04.2022 to 31.03.2023
I-10	Name of the Stock Exchange(s) where shares are listed	BSE Limited, Mumbai (BSE); and National Stock Exchange of India Limited, Mumbai (NSE)
1-11	Paid-up Capital	₹ 31.36 Crores
I-12	Name and contact details (telephone, email address) of the person who may be contacted in case of any queries on the BRSR report	Mr. Harshil R. Dalal, Global CFO, Telephone: 02717-420102/124 Email: <u>grievance@imdcal.com</u>
I-13	Reporting boundary - Are the disclosures under this report made on a standalone basis (i.e. only for the entity) or on a consolidated basis (i.e. for the entity and all the entities which form a part of its consolidated financial statements, taken together)	Standalone Basis

## II. Products/services

II-14. Details of business activities (accounting for 90% of the turnover)

Sr. No.	Description Of Main Activity	Description Of Business Activity	% Of Turnover Of The Entity
1	Manufacturing of bulk drugs & API	We are a globally reputed Contract Manufacturing and Research ("CRAMs") player and engaged in CRAMs and manufacturing of Bulk Drugs and APIs.	100%

## II-15. Products/Services sold by the entity (accounting for 90% of the entity's Turnover)

Sr. No.	Product/Service	NIC Code	% of Turnover of the entity	
1	Bulk Drug & API	21001	100%	

## **III. Operations**

## III-16. Number of locations where plants and/or operations/offices of the entity are situated

Location	Number of plants	Number of offices	Total
National	2	2	4
International	0	0	0

## III-17. Markets served by the entity:

## a. Number of locations

Locations	Number
National (No. of States)	As a global CRAMs player, the Company has a significant presence globally
International (No. of Countries)	and we serve multiple states as well as multiple countries directly and through our subsidiaries.

# b. What is the contribution of exports as a percentage of the total turnover of the entity? FY 2022-23: 89.94%

#### c. A brief on types of customers

We innovate to provide the highest standards of quality, reliability, and timeliness; these standards are underpinned by a wide range of capabilities in an ever-diversifying environment and range of localities to meet clients' needs. We facilitate the effective development and manufacturing of API under cGMP, in helping customers bring highly potent drugs to patients. We also have a soft-gel manufacturing facility with a wide range of technologies which means our products are manufactured to meet the highest international quality standards. All major pharmaceutical manufacturers are our valued customer.

## **IV. Employees**

## IV-18. Details as at the end of Financial Year

a. Employees and Workers (including differently abled):

Sr.	Particulars	Total (A)	Male		Female	
No.			No. (B)	% (B/A)	No. (C)	% (C/A)
		EMP	LOYEES			
1	Permanent (D)	1,295	1,202	92.82%	93	7.18%
2	Other than Permanent (E)	0	0	0.00%	0	0.00%
3	Total employees (D + E)	1,295	1,202	92.82%	93	7.18%
		wo	RKERS			
1	Permanent (F)	0	0	0.00%	0	0.00%
2	Other than Permanent (G)	699	696	99.57%	3	0.43%
3	Total Workers (F + G)	699	696	99.57%	3	0.43%

#### b. Differently abled Employees and Workers:

Sr.	Particulars	Total (A)	м	Male		nale
No.			No. (B)	% (B/A)	No. (C)	% (C/A)
	D	IFFERENTLY A		YEES		-
1	Permanent (D)	1	1	100.00%	0	0.00%
2	Other than Permanent (E)	0	0	0.00%	0	0.00%
3	Total differently abled employees (D + E)	1	1	100.00%	0	0.00%
		DIFFERENTLY	ABLED WORK	ERS	-	-
1	Permanent (F)	0	0	0.00%	0	0.00%
2	Other than Permanent (G)	2	2	100.00%	0	0.00%
3	Total differently abled Workers (F + C)	2	2	100.00%	0	0.00%

## IV-19. Participation/Inclusion/Representation of women

	Total (A)	No. and percer	tage of Females
		No. (B)	% (B/A)
Board of Directors	8	2	25%
Key Management Personnel	3	1	33.33%

## IV-20. Turnover rate for permanent employees and workers. (Disclose trends for the past 3 years)

	(Turnover rate in current FY)		(Turnover rate in previous FY)			(Turnover rate in the year prior to the previous FY)			
	Male	Female	Total	Male	Female	Total	Male	Female	Total
Permanent Employees	18%	23%	19%	18%	22%	19%	15%	18%	16%
Permanent Workers	0	0	0	0	0	0	0	0	0

## V. Holding, Subsidiary and Associate Companies (including joint ventures)

Sr. No	Name of the holding/subsidiary/ associate companies/joint ventures (A)	Indicate whether holding/ Subsidiary/ Associate/ Joint Venture	% of shares held by listed entity	Does the entity indicated at column A, participate in the Business Responsibility initiatives of the listed entity? (Yes/No)
1	Adimans Technologies LLP	Holding	NA	No
2	Dishman CARBOGEN AMCIS (Europe) Ltd.	Wholly owned Subsidiary	100.00%	No
3	Dishman USA Inc.	Wholly owned Subsidiary	100.00%	No
4	Dishman International Trade (Shanghai) Co. Ltd	Wholly owned Subsidiary	100.00%	No
5	Dishman CARBOGEN AMCIS Technology AG	Wholly owned Subsidiary	100.00%	No
6	CARBOGEN AMCIS Holdings AG.	Wholly owned Subsidiary	100.00%	No
7	CARBOGEN AMCIS Real Estate	Wholly owned step- down subsidiary	100.00%	No
8	CARBOGEN AMCIS (Shanghai) Co. Ltd.	Wholly owned step- down subsidiary	100.00%	No
9	CARBOGEN AMCIS AG, Switzerland	Wholly owned step- down subsidiary	100.00%	No
10	CARBOGEN AMCIS Ltd., U.K.	Wholly owned step- down subsidiary	100.00%	No
11	CARBOGEN AMCIS BV	Wholly owned step- down subsidiary	100.00%	No
12	Dishman CARBOGEN AMCIS (Japan) Ltd.	Wholly owned step- down subsidiary	100.00%	No
13	CARBOGEN AMCIS SAS	Wholly owned step- down subsidiary	100.00%	No

V-21. (a) Names of holding/subsidiary/associate companies/joint venture

Sr. No	Name of the holding/subsidiary/ associate companies/joint ventures (A)	Indicate whether holding/ Subsidiary/ Associate/ Joint Venture	% of shares held by listed entity	Does the entity indicated at column A, participate in the Business Responsibility initiatives of the listed entity? (Yes/No)
14	Shanghai Yiqian International Trade Co. Ltd.	Wholly owned step- down subsidiary	100.00%	No
15	Dishman CARBOGEN AMCIS (Singapore) Pte. Ltd.	Wholly owned subsidiary	100.00%	No
16	CARBOGEN AMCIS Specialities AG.	Wholly owned step- down subsidiary	100.00%	No
17	CARBOGEN AMCIS Innovations AG.	Wholly owned step- down subsidiary	100.00%	No
18	DISHMAN CARBOGEN AMCIS AG.	Wholly owned step- down subsidiary	100.00%	No
19	Dishman Biotech Limited	Wholly owned Subsidiary	100.00%	No
20	Visible Investment Limited	Wholly owned Subsidiary	100.00%	No

## VI. CSR Details

VI-22.

(i) Whether CSR is applicable as per section 135 of Companies Act, 2013: (Yes/No) Yes

(ii) Turnover (in ₹): ₹ **378.92 Crores** 

(iii) Net worth (in ₹): ₹ 4114.31 Crores

## VII. Transparency and Disclosures Compliances

VII-23. Complaints/Grievances on any of the principles (Principles 1 to 9) under the National Guidelines on Responsible Business Conduct

Stakeholder	Grievance Redressal		FY 2022-23		FY 2021-22		
group from whom complaint is received	Mechanism in Place (Yes/ No) (If Yes, then provide web-link for grievance redress policy)	Number of complaints filed during the year	Number of complaints pending resolution at close of the year	Remark	Number of complaints filed during the year	Number of complaints pending resolution at close of the year	Remark
Communities		0	0		0	0	NA
Investors (other than shareholders)	-	0	0		0	0	NA
Shareholders	Yes, Policies which are required by the law are available on the Company's website <u>www.imdcal.com</u> and the policies which are internal to the Company are available on the Company's	2	0	The Company has designated the email Id (grievance@ imdcal.com) for grievance redressal and for registering	6	3*	*The complaints pending at the end of the year were resolved in the month of April, 2022.
Employees and workers	intranet portal.	0	0	complaints from any stakeholders.	0	0	NA
Customers		0	0		0	0	NA
Value Chain partners		0	0		0	0	NA
Other (please specify)	NA	NA	NA	NA	NA	NA	NA

VII-24. Overview of the entity's material responsible business conduct issues. Please indicate material responsible business conduct and sustainability issues pertaining to environmental and social matters that present a risk or an opportunity to your business, rationale for identifying the same, approach to adapt or mitigate the risk along-with its financial implications, as per the following format.

Sr. No	Material issue identified	Indicate whether risk or opportunity (R/O)	Rationale for identifying the risk/ opportunity	In case of risk, approach to adapt or mitigate	Financial implications of the risk or opportunity (Indicate positive or negative implications)
1	Regulatory Compliance	R/O	Company's operations are regulated by standards and guidelines of all local and global regulatory agencies, non- adherence of which may result in financial loss, penalties, and legal action. Robust compliances provide competitive advantages.	<ol> <li>Standard Operating Practices (SOPs) and protocols laid down for every compliance requirement.</li> <li>Expert consultants for internal audits.</li> <li>Appropriate monitoring and enforcement activities and actions are undertaken by management.</li> </ol>	Positive: It reflects the Company's commitment towards complying with regulatory requirements and in being a responsible business. Negative: Non- compliance with regulatory requirements, may affect the Company's image and impact its business continuity in
2	Waste Management and Energy efficiency and carbon emissions	R/O	Waste management has been identified as a key material issue under environmental and climate change risk. The risk is addressed to emphasize on the Company's climate consciousness and its contribution towards mitigation action plans against climate change. Resource management plans and company's environment conservation strategy will highlight commitment towards improving environment preservation and its contribution towards climate change mitigation action plans.	<ol> <li>Ensuring compliance through strong governance and review mechanisms, strengthening capabilities of EHS and legal compliance teams, conducting risk assessments and periodic reviews and monitoring adherence to all applicable regulatory requirements.</li> <li>Taking proactive initiatives towards mitigating physical and transitional risks linked to climate change.</li> <li>Implementing precautionary principle through ERM framework to mitigate environment risks.</li> </ol>	the long term. <b>Positive:</b> The Company's focus will strengthen climate and environment initiatives. This will bolster long term value creation and enable the Company to respond effectively to rising stakeholders expectations. <b>Negative:</b> Lack of robust waste management action plan and initiative to contribute climate change could adversely impact on business operations.

Sr. No	Material issue identified	Indicate whether risk or opportunity (R/O)	Rationale for identifying the risk/ opportunity	In case of risk, approach to adapt or mitigate	Financial implications of the risk or opportunity (Indicate positive or negative implications)
3	Employees welfare, health and safety	R/O	The Company's ability to create and maintain a safe and healthy workplace that is free of injuries, fatalities and illness for all employees and ensuring fair employment practices.	The Company has implemented robust HSW (Health, Safety and Wellness) policies and is actively monitoring compliance with it. Training on safe	<b>Positive:</b> Strong workforce creates a conducive work environment in addition to creating a positive approach towards workforce development
				working practices and corrective actions on reported cases are undertaken to avoid re-occurrence.	<b>Negative:</b> Inability to meet the employees' expectations may result in adverse impacts on the workforce productivity and the company's growth plan in a long run.
4	Data Security	/ R/O	Management of risks related to collection, retention and share of sensitive, confidential data and use of proprietary or user data. With a robust information security structure reduce cyber threats and ensure privacy, data security for all confidential and sensitive data.	The Company has implemented policies related to IT, cyber security risk which set mitigation strategies and internal controls. These policies are in place for protecting	<b>Positive:</b> Smooth business process automation increases trust and credibility, improved data management and protected brand reputation.
				organisation's sensitive and confidential information and cyber threats.	<b>Negative:</b> Breach of privacy and data security compromises trust in the business operations.

## SECTION B: MANAGEMENT AND PROCESS DISCLOSURES

## Policy and management processes

Dis	Disclosure Questions			P2	P3	P4	P5	P6	P7	P8	Р9
1	a.	Whether your entity's policy/policies cover each principle and its core elements of the NGRBCs. (Yes/No)									
	b.	Has the policy been approved by the Board? (Yes/No)	The policies have been either approved by the Board or senior functional head authorised by the Board or Internal Committees in this respect.								
	C.	Web Link of the Policies, if available	Policies which are required by the law are available on the website of the Company <u>www.imdcal.com</u> and the policies which are internal to the Company are available on the intranet portal of the Company.						olicies		
2	Whether the entity has translated the policy into procedures. (Yes/No)						Yes				

Di	sclosure Questions	P1	P2	P3	P4	P5	P6	P7	P8	Р9
3	Do the enlisted policies extend to your value chain partners? (Yes/No)	to al Subs effort active Resp resou other and p	l Depa idiaries to en ely eng onsibil urces. r entitie proced	artmen s and C ncourag gages v ity initia The Co es in the	ts in t contrac ge oth vith th atives mpan e value wards	the Con stors, the er enti- lem to depend y also e chain	mpany le Com ties in particip ding up provide to initia	, its Jo pany r the val pate in pon the es activ ate thei	oint Ve nakes ue cha the B eir mea re sup r own j	plicable entures, its best ain and usiness uns and port to oolicies pployee
4	Name of the national and international codes/ certifications/labels/standards (e.g. Forest Stewardship Council, Fairtrade, Rainforest Alliance, Trustea) standards (e.g. SA 8000, OHSAS, ISO, BIS) adopted by your entity and mapped to each principle.	<ol> <li>IS</li> <li>BS</li> <li>Sa</li> <li>E1</li> </ol>	O 9001 S OHSA afety M N/ISO	01:2015 f 1:2015 fc AS 450( lanager 13485 ment S	or QMS 01:2018 ment s 5:2016	for Occ systems for	; Medica	al De	vice	nd Quality
5	Specific commitments, goals and targets set by the entity with defined time lines, if any.	Management System for Disinfectant Products. As part of our focus on Environmental, Social and Governand (ESG) considerations, the Company is working hard ar striving towards developing a well-defined ESG framewo with key goals and targets in due course. These goals w encompass a range of areas aimed at driving positi environmental and social impacts while maintaining stror governance practices.						rd and nework bals will bositive		
6	Performance of the entity against the specific commitments, goals and targets along-with reasons in case the same are not met.	as me	ention		ve, per	forman				nalised will be
2.	Governance, leadership and oversight									
7	Statement by director responsible for the business responsibility report, highlighting ESG related challenges, targets and achievements (listed entity has flexibility regarding the placement of this disclosure)	I am pleased to present our first Business Responsibility and Sustainability Report FY 2022-23 which has become								ecome a as per ility go uences
		our employees and communities. We are committed to environmental protection ac all operations, aiming for continuous improvement make our operations sustainable and resilient. We ens our operations meet all regulatory requirements, emphasise on reducing both direct (emissions) and indi (eco-balance) environmental impact through 'Gr Chemistry' process optimisation.								across ient to ensure s, and ndirect
		Our commitment to responsible waste managem is exemplified through our strict adherence to a zer discharge approach for wastewater. In a strategic mo we are investing ₹47 crores to upgrade to a modern a fully automated effluent treatment plant and multi effect evaporator (MEE). We further ensure the se disposal of all types of solid and liquid waste, ensur zero harm to the environment and compliance with norms and regulations. We have transitioned varie hazardous processes and chemicals to non-hazardo alternatives through comprehensive analysis. Further, have undertaken significant tree plantation to increase green cover at sites.							a zero- move, ern and nultiple e safe nsuring with all various cardous ner, we	

8       Details of the highest authority responsible for implementation and oversight of the Business Responsibility policy (ies).       DIN: 01540057         Name: Mr. Arpit J. Vyas       Designation: Global Managing Director	Dis	closure Questions	P1	P2	P3	P4	P5	P6	P7	P8	Р9
<ul> <li>and their families as well as business continuity to safeguary stakeholders' interests. This is ensured by providing a saf workplace. We have in place various standard operating procedures (SOPs), guidelines and policies for Safety, Health and Safety consideration are integral to our business decisions, with orgoing SHE performance measurement and reporting. Ou commitment extends to pursuing world-class operationa excellence in Process Safety Management (PSM) supporter by internal capabilities and an inhouse team of experts. We have adopted a social impact perspective in everything we do. This enables us to obter writhin for stakeholder which in turn allows us to have strong and stablinelationships with our stakeholders including employees customers, and vendors. We periodically engage with all out stakeholders and address their expectations and concern in a collaborative way. This approach allows us to have is social license to operate.</li> <li>We uphold the highest standards of governance the ensure transparency, accountability, and integrity in thorganizational DNA. We have a strong policy framework including the Code of Ethics and Business Conduct with adequate monitoring and oversight enables ethic conduct all levels and times. As a result, there have been no instances of fines, penalties or punishments issue to our company or its Directors and employees. We also undertake periodic training and awareness sessions to ensure all employees are aware of the internal policy an regulatory changes.</li> <li>Betails of the highest authority responsible for the Business Responsible corporate citizen who i committed to bringing a change in this world and a positiv impact on the communities through sustainable practices of the Board and the Clobal Managing Director. The BRSR performance of the Company is monitored of the Board and the Clobal Managing Director. The aresponded by the respective departmental head</li> </ul>			throu	lghout	oursup	plych	ainsyst	teman			
<ul> <li>we do. This enables us to do the right thing for stakeholder which in turn allows us to have strong and stability relationships with our stakeholders including employees customers, and vendors. We periodically engage with all ou stakeholders and address their expectations and concern in a collaborative way. This approach allows us to have is social license to operate.</li> <li>We uphold the highest standards of governance to ensure transparency, accountability, and integrity in the organizational DNA. We have a strong policy framework including the Code of Ethics and Business Conduct with adequate monitoring and oversight enables ethics conduct at all levels and times. As a result, there have been no instances of fines, penalties or punishments issued to our company or its Directors and employees. We also undertake periodic training and awareness sessions to ensure all employees are aware of the internal policy and regulatory changes.</li> <li>Details of the highest authority responsible for implementation and oversight of the Business Responsibility policy (ies).</li> <li>Dees the entity have a specified Committee of the Board/Director responsible for decision making on sustainability related issues? (Yees)</li> </ul>			and t stake work proce and are SHE comi excel	cheir fai cholder cplace. edures Enviror integra perfo mitme llence i	milies a We ha (SOPs); nment Il to c rmance nt exte n Proce	s well a ests. T ve in , guide (SHE). our bu e mea nds to ess Safe	as busir his is e place lines ar Health usiness asurem pursu ety Mar	nessico various nd poli n and s decis nent a ing wo nagem	ntinuit standa cies for safety c ions, v and re orld-clas ent (PS	y to safe oviding ard op Safety, conside vith of porting ss oper 5M) sup	eguard g a safe erating Health erations ngoing g. Our rational pported
<ul> <li>ensure transparency, accountability, and integrity in the organizational DNA. We have a strong policy framework including the Code of Ethics and Business Conduct with adequate monitoring and oversight enables ethica conduct at all levels and times. As a result, there have beer no instances of fines, penalties or punishments issued to our company or its Directors and employees. We also undertake periodic training and awareness sessions to ensure all employees are aware of the internal policy and regulatory changes.</li> <li>Betails of the highest authority responsible for implementation and oversight of the Business Responsibility policy (ies).</li> <li>Dees the entity have a specified Committee of the Board/Director responsible for decision making on sustainability related issues? (Yes/</li> </ul>			we d whic relati custo stake in a	o. This h in ionship omers, collabo	enables turn a os with and ver os and a orative	s us to Ilows our st ndors. ' addres way. T	do the us to takeho We per s their	right t have Iders in iodical expect	hing foi strong ncludin ly enga ations	r stakeł g and g emp ge witł and co	holders stable ployees, n all our pncerns
<ul> <li>8 Details of the highest authority responsible for implementation and oversight of the Business Responsibility policy (ies).</li> <li>9 Does the entity have a specified Committee of the Board/Director responsible for decision making on sustainability related issues? (Yes/</li> </ul>			ensu organ inclu with cond no in to ou unde	re tran nization ding t adequ luct at nstance ur com ertake re all e	nal DN nal DN nate Co nate mo all level es of f pany c periodi employe	icy, ac A. We de of onitori s and ines, p or its E c train ees are	counta have Ethic ng and times. benaltie Director ning a	bility, a stron s and d overs As a res es or p rs and nd aw	and in ng polic Busin sight er sult, the punishi employ varenes	tegrity cy fram ess Co nables ere hav ments yees. V s sessi	in the nework, onduct, ethical ve been issued Ve also ions to
<ul> <li>implementation and oversight of the Business Responsibility policy (ies).</li> <li>Does the entity have a specified Committee of the Board/Director responsible for decision making on sustainability related issues? (Yes/</li> <li>Name: Mr. Arpit J. Vyas</li> <li>Designation: Global Managing Director</li> <li>The BRSR performance of the Company is monitored by the Board and the Global Managing Director. The are supported by the respective departmental head</li> </ul>			We continue to be a responsible corporate citizen who is committed to bringing a change in this world and a positive impact on the communities through sustainable practices.							oositive	
Responsibility policy (ies).       Name: Mr. Arpit J. Vyas         9       Does the entity have a specified Committee of the Board/Director responsible for decision making on sustainability related issues? (Yes/       Designation: Global Managing Director	8			015400	)57						
Designation: Clobal Managing Director           9         Does the entity have a specified Committee of the Board/Director responsible for decision making on sustainability related issues? (Yes/ are supported by the respective departmental head			Name: Mr. Arpit J. Vyas								
of the Board/Director responsible for decision by the Board and the Global Managing Director. The making on sustainability related issues? (Yes/ are supported by the respective departmental head			Desig	gnatio	<b>n:</b> Globa	al Man	aging	Directo	or		
	9	of the Board/Director responsible for decision making on sustainability related issues? (Yes/	by th are	he Boa suppor	ard and ted by	d the / the	Global respec	Mana ctive c	iging [ departn	Directo	r. They
If yes, provide details.		If yes, provide details.									

10	Details of Review of NGRBCs by the Company:																		
	Subject for Review	und	cate v ertak Boarc	en b	y Dir	ecto	or/Co	mmi	ttee of		Frequ Quart								)
		P1	P2	P3	P4	P5	P6	P7	P8	9 F	21 F	2 F	53	P4	P5	P6	P7	P8	P9
	Performance against above policies and follow up action	resp the year activ	ective perfo ly bas	e de orma sis d This	parti nce leper s ass	mer on a ndin sessr	ntal l an ai g or ment	head nnua n the t is c	s asse I or h type overse	ss alf of				Aı	าทนส	illy	-	-	-
	statutory requirements of relevance to the principles, and,	npliance with The Company adheres with t cutory requirements existing regulations as applicable relevance to the the Company and Periodical Certifican nciples, and, on applicable laws is provided to t tification of any non-Board of Directors by Global Ch				te ne				Aı	าทนล	illy							
	compliances	Fina	incial	Offic															
11		Fina dep t inde	incial artme	Officent.	cer/re asses	espe ssm	ent/e	e hea evalu	d of t	ne	e wor	king	ofi	ts p	olicie	es by	an e	xterr	nal
11	compliances Has the entity carried out	Fina dep t inde	artme epend le nar	Officent.	cer/re asses	espe ssm	ent/e	e hea evalu	d of t	ne	e wor	king P6	ofi		olicie 7		an e <b>28</b>		nal <b>29</b>
11	compliances Has the entity carried out	Fina dep t inde provic	artme epend le nar 1	Officent. Jent me o P2	asses f the	espe ssme age P	ent/e ency. 3	e hea evalu P	d of t	ne of the <b>P5</b>		P6		F	97	F	98	F	9
11	compliances Has the entity carried out	Fina dep t inde provic <b>P</b> No,	incial artme epenc le nar <b>1</b> the Co	Officent. lent me o <b>P2</b> omp	cer/re asses f the 2 any i	espe ssme age P	ent/e ency. <b>3</b> rnally	e hea evalu P y revi	d of t ation o 4 ews th	ne of the <b>P5</b> ie wo	orking	<b>P6</b> g of t	he	F abov	<b>7</b> ve-m	F	<b>8</b> onec	F I poli	9
	compliances Has the entity carried out agency? (Yes/No). If yes, p	Fina dep t inde provic <b>P</b> No,	incial artme epenc le nar <b>1</b> the Co	Officent. lent me o <b>P2</b> omp	cer/re asses f the 2 any i	espe ssme age P	ent/e ency. <b>3</b> rnally	e hea evalu P y revi	d of t ation o 4 ews th	ne of the <b>P5</b> ie wo	orking	<b>P6</b> g of t	he icy,	F abov reas	<b>7</b> ve-m	F	<b>8</b> onec	F I poli	9
	compliances Has the entity carried out agency? (Yes/No). If yes, p If answer to question (1) a	Fina dep t inde provic P No, above	incial artme epence le nar <b>1</b> the Co is "No	Officent. lent me o P2 omp	cer/re asses f the 2 any i	espe ssme age P inter all P	ent/e ent/e ency. <b>3</b> Princi	e hea evalu p y revi iples	d of t ation o 4 ews th	ne of the <b>P5</b> le wo	orking d by a	P6 g of t a pol	he icy,	F abov reas	<b>7</b> ve-m	F enti- to be	<b>28</b> Onec	F I poli ied:	<b>9</b> cies.
	compliances Has the entity carried out agency? (Yes/No). If yes, p If answer to question (1) a Questions The entity does not consi	Fina dep t inde provic <u>P</u> No, above ider t	epence le nar the Co is "No he Pri ere it	Officent. Jent me o P2 omp o" i.e	asses f the any i . not lles n a po	espe ssme age inter all P nate	ent/e ent/e ancy. <b>3</b> Princi erial t	e hea evalu y revi iples co its	d of t ation o 4 ews th are co ulate	ne of the <b>P5</b> le wo	orking d by a	P6 g of t a pol	he icy, P	F abov reas	<b>7</b> ve-m ons <b>P5</b>	F enti- to be P6	<b>28</b> Onec	F I poli ied:	<b>9</b> cies.
	compliances Has the entity carried out agency? (Yes/No). If yes, p If answer to question (1) a Questions The entity does not consi business (Yes/No) The entity is not at a stag	Fina dep t inde provic No, above ider t ge wh ties or the fi	ncial artme penc le nar the Co is "No he Pri ere it n spec	Officent. Jent. Jent me o P2 omp o" i.e is in cifiec ial or	asses f the any i . not les n a po d prir	espe ssm age P inter all P nate sitio	ent/e ent/e and rnally Princi	e hea evalu y revi iples co its form ⁄es/N	d of t ation o 4 ews th are co ulate o)	ne of the <b>P5</b> le wo	orking d by a	P6 g of t a pol	he icy, P	F abov reas	<b>7</b> ve-m	F enti- to be P6	<b>28</b> Onec	F I poli ied:	<b>9</b> cies.

Any other reason (please specify)

## SECTION C: PRINCIPLE WISE PERFORMANCE DISCLOSURE

# PRINCIPLE 1 Businesses should conduct and govern themselves with integrity, and in a manner that is Ethical, Transparent and Accountable.

## **Essential Indicators**

EI-1: Percentage covered by training and awareness programmes on any of the Principles during the financial year:

Segment	Total number of training and awareness programs held	Topics/principles covered under the training and its impact	Percentage of persons in respective category covered by the awareness programmes
Board of directors	4 (Four).	• BRSR Reporting	100%
		• Company's Core Values	
		<ul> <li>Code of Business</li> <li>Conduct</li> </ul>	
		<ul> <li>Material development impacting the Company</li> </ul>	
		<ul> <li>Regulatory updates</li> </ul>	

Segment	Total number of training and awareness programs held	Topics/principles covered under the training and its impact	Percentage of persons in respective category covered by the awareness programmes
		<ul> <li>Compliance management</li> </ul>	
		<ul> <li>Risk and governance matters</li> </ul>	
		• ESG performance	
Key Managerial personnel	2 (two)	• BRSR Reporting	100%
		• Company's Core Values	
		<ul> <li>Code of Business</li> <li>Conduct</li> </ul>	
		• Regulatory updates	
		<ul> <li>Compliance management</li> </ul>	
		<ul> <li>Risk and governance matters</li> </ul>	
		<ul> <li>ESG regulatory framework and performance</li> </ul>	
		<ul> <li>Operational improvements</li> </ul>	
Employees other than BoD and KMPs	1956 (One Thousand Nine Hundred and Fifty Six)	The employees/workers undergo various training/ awareness sessions throughout the year. The topics covered under these sessions include	100%
		<ul> <li>Good Manufacturing Practice;</li> </ul>	
		<ul> <li>Good Laboratory Practices;</li> </ul>	
		• SOP Related Trainings;	
		<ul> <li>Safety Training;</li> </ul>	
		<ul> <li>Induction Training;</li> </ul>	
		<ul> <li>Skill updating programmes;</li> </ul>	
		• Cyber Security;	
		<ul> <li>Programmes on mental and physical well-being, and</li> </ul>	
		<ul> <li>Interpersonal skills &amp; Leadership development.</li> </ul>	
Workers	NA	NA	NA
	The Company does not have any personnel categorised as 'workers'.		

## Dishman Carbogen Amcis Limited / Annual Report 2022-23

EI-2. Details of fines/penalties/punishment/award/compounding fees/settlement amount paid in proceedings (by the entity or by directors/KMPs) with regulators/law enforcement agencies/judicial institutions, in the financial year, in the following format (Note: the entity shall make disclosures on the basis of materiality as specified in Regulation 30 of SEBI (Listing Obligations and Disclosure Obligations) Regulations, 2015 and as disclosed on the entity's website)

	Monetary							
Category	NGRBC Principle	Name of the regulatory/ enforcement agencies/ judicial institutions	Amount (In ₹)	Brief of the Case	Has an appeal been preferred? (Yes/No)			
Penalty/Fine	During the financial year,	NA	0	NA	NA			
Settlement	no penalty/fine, settlement, - compounding fee,							
Compounding fee	imprisonment, or any kind of punishment has been imposed on the Company or its Directors/KMPs.							

	_	Non-Monetary	Non-Monetary						
Category	NGRBC Principle	Name of the regulatory/ enforcement agencies/judicial institutions	Brief of the Case	Has an appeal been preferred? (Yes/No)					
Penalty/Fine	NA	NA	NA	NA					
Settlement	_								
Compounding fee									

EI-3. Of the instances disclosed in Question 2 above, details of the Appeal/Revision preferred in cases where monetary or non-monetary action has been appealed.

Sr. No	Case Details	Name of the regulatory/enforcement agencies/ judicial institutions
1	NA	NA

## EI-4. Does the entity have an anti-corruption or anti-bribery policy? If yes, provide details in brief and if available, provide a web link to the policy.

Yes, as part of the company's Code of Conduct for Directors and Senior Management & Employees and Whistle Blower Policy/Vigil Mechanism we have an anti-corruption and anti-bribery policy applicable to all its employees including part time/temporary/contractual employees, trainees, consultants, volunteers, and members of the Board of Directors. It is enshrined in the company's Code of Conduct for Directors and Senior Management & Employees and Whistle Blower Policy/Vigil Mechanism and can be accessed at <u>imdcal.com/images/files/Investor-Relations/</u> Policies%200f%20Dishman%20Carbogen%20Amcis%20Limited/CoC%20for%20Directors%20and%20Senior%20 Management%20&%20Employees.pdf and <u>https://imdcal.com/images/files/Investor-Relations/Policies%20of%20Dishman%20Carbogen%20Limited/Whistle%20Blower%20Policy-Vigil%20Mechanism.pdf</u>. respectively. The Company firmly believes and adheres to transparent, fair, and ethical governance practices to foster professionalism, honesty, integrity and ethical behaviour.

Category	(Current Financial Year)	(Previous Financial Year)
Directors	0	0
KMPs	0	0
Employees	0	0
Workers	0	0

EI-6. Details of complaints with regard to conflict of interest:

Category	Number (CY)	Remarks (CY)	Number (PY)	Remarks (PY)
Number of complaints received in relation to issues of Conflict of Interest of the Directors		0	0	0
Number of complaints received in relation to issues of Conflict of Interest of the KMPs	0	0	0	0

EI-7. Provide details of any corrective action taken or underway on issues related to fines/penalties/action taken by regulators/law enforcement agencies/judicial institutions, on cases of corruption and conflicts of interest. Not Applicable.

## **PRINCIPLE 2 Businesses should provide goods and services in a manner that is sustainable and safe** Essential Indicators

EI-1. Percentage of R&D and capital expenditure (capex) investments in specific technologies to improve the environmental and social impacts of product and processes to total R&D and capex investments made by the entity, respectively.

Category	Current Financial Year	Previous Financial Year	Details of improvements in environmental and social impacts
R&D	— Defeu	to Nieto	Note: The Company believes in innovation and identifying sustainable ways of conducting business activities and hence has high expenditure in R&D and Capex areas. However, such expenditure incurred specifically to improve environmental and social impacts of products and processes have not been separately recorded. Means and ways to separately record this information will be explored for
Сарех	– Refer to Note.		reporting in future years. In the meantime, the Company is pleased to state that it undertook various projects focused on improving the environmental impacts (energy conservation, water conservation, increasing renewable energy adoption, etc.) and/or develop life- saving healthcare solutions that can help address the challenges of the environment, communities and promote better health.

EI-2.a. Does the entity have procedures in place for sustainable sourcing? (Yes/No): Yes

EI-2.b. If yes, what percentage of inputs were sourced sustainably?:

The Company is strengthening sustainable sourcing, production and distribution practices ensuring quality and safety of raw materials, Active Pharmaceutical Ingredient (API), intermediates and packaging materials procured from suppliers as well as of products manufactured, stored, and distributed throughout the value chain. Our Company prefers to enter long term commitments with those suppliers who fulfil their responsibility towards society as well as environment. The Company has laid down a robust process for vendor evaluation and selection mechanism. The Company also emphasises on safe transportation, optimization of logistics and reduction of vehicular air emissions. Sustainability in the operations is critically important if the Company is to deliver continued innovation. In the best interests of human beings, the Company endeavour to work with responsible suppliers who adhere to the same quality, social and environmental standards. The Company has standard operating procedures for the evaluation and selection of its vendors for sourcing of material. This includes sample approvals, performance trials, plant audit and regulatory clearances. All procurement of materials is from the approved suppliers who have responsible practices and operations with regards to ESG obligations. The Company has system of identifying or developing alternate vendors where single vendor is considered critical for business continuity. In past few years alternate sourcing for more than 90% of critical materials have been approved and regulatory approval have been received or is in process.

EI-3. Describe the processes in place to safely reclaim your products for reusing, recycling and disposing at the end of life, for (a) Plastics (including packaging) (b) E-waste (c) Hazardous waste and (d) other waste:

Plastic, E-waste and hazardous waste are sold/disposed to recyclers/authorized vendors respectively, while other waste is sold to recyclers with SOPs NDSH-108, NDSH-109 and NDSH-110 in place.

# EI-4. Whether Extended Producer Responsibility (EPR) is applicable to the entity's activities (Yes/No). If yes, whether the waste collection plan is in line with the Extended Producer Responsibility (EPR) plan submitted to Pollution Control Boards? If not, provide steps taken to address the same:

EPR Liability is applicable and an approved recycler is appointed to fulfill the EPR Liabilities.

# PRINCIPLE 3 Businesses should respect and promote the well-being of all employees, including those in their value chains

## **Essential Indicators**

EI-1. a. Details of measures for the well-being of employees (Permanent Employees).

Category	% of Employees covered by												
	Total (A)	Health ir	Health insurance		Accident insurance		Maternity benefits		Benefits	Day Care facilities			
		Number (B)	% (B/A)	Number (C)			% (D/A)	Number (E)	% (E/A)	Number (F)	% (F/A)		
					Permanent	employees							
Male	1202	1202	100%	1202	100%	0	0.00%	0	0 0.00%		0.00%		
Female	93	93	100%	93	100%	93	100%	0	0 0.00%		0.00%		
Total	1295	1295	100%	1295	100%	93	100%	0	0.00%	0	0.00%		
				Othe	r than Perm	anent emplo	oyees						
Male	0	0	0.00%	0	0.00%	0	0.00%	0	0.00%	0	0.00%		
Female	0	0	0.00%	0	0.00%	0	0.00%	0	0.00%	0	0.00%		
Total	0	0	0.00%	0	0.00%	0	0.00%	0	0.00%	0	0.00%		

EI-1.b. Details of measures for the well-being of workers. (Permanent Workers).

Category	y % of Workers covered by												
	Total (A)	Health ir	nsurance	Accident	insurance	Maternity	/ benefits	Paternity	Benefits	Day Care facilities			
		Number (B)	er % (B/A) Number % (C/A (C)		% (C/A)	Number (D)	% (D/A)	Number (E)	% (E/A)	Number (F)	% (F/A)		
Permanent Workers													
Male	0	0	0.00%	0	0.00%	0	0.00%	0	0.00%	0	0.00%		
Female	0	0	0.00%	0	0.00%	0	0.00%	0	0 0.00%		0.00%		
Total	0	0	0.00%	0	0.00%	0	0.00%	0	0.00%	0	0.00%		
	-			Oth	er than Peri	manent Worl	kers			-			
Male	696	0	0.00%	696	100%	0	0.00%	0	0.00%	0	0.00%		
Female	3	0	0.00%	3	100%	0	0.00%	0	0.00%	0	0.00%		
Total	699	0	0.00%	699	100%	0	0.00%	0	0.00%	0	0.00%		

EI-2. Details of retirement benefits, for Current FY and Previous Financial Year.

Benefits	employees workers covered as covered as a % of total a % of total employees. workers. (CY) (CY)		Deducted and deposited with the authority (Y/N/N.A.). (CY)	No. of employees covered as a % of total employees. (PY)	No. of workers covered as a % of total workers. (PY)	Deducted and deposited with the authority (Y/N/N.A.). (PY)
PF	97.73%	0	Yes	90.79%	0	Yes
Gratuity	100%	0	N.A.	100%	0	N.A.
ESI	12.5%	0	Yes	2.63%	0	Yes
Others- please specify: NPS	4.55%	0	Yes	0.00%	0	0

# EI-3. Are the premises/offices of the entity accessible to differently abled employees and workers, as per the requirements of the Rights of Persons with Disabilities Act, 2016? If not, whether any steps are being taken by the entity in this regard.-

The entity has ensured that its premises/offices are accessible to differently abled employees and workers as per the requirements of the Rights of Persons with Disabilities Act, 2016.

## EI-4. Does the entity have an equal opportunity policy as per the Rights of Persons with Disabilities Act, 2016? If so, provide a web-link to the policy.-

Yes, the entity has an equal opportunity policy as per the Rights of Persons with Disabilities Act, 2016. It can be found on the website on the below link. <a href="http://www.imdcal.com/images/files/Investor-Relations/Policies%200f%20Dishman%20">www.imdcal.com/images/files/Investor-Relations/Policies%200f%20Dishman%20</a> Carbogen%20Amcis%20Limited/Non%20Discrimination%20&%20Equal%20Opportunity%20Policy.pdf

EI-5. Return to work and Retention rates of permanent employees and workers that took parental leave.

Category	Permane	nt employees	Permanent workers			
	Return to work rate	Retention rate	Return to work rate	Retention rate		
Male	0	0	0	0		
Female	100	66.67	0	0		
Total	100	66.67	0	0		

EI-6. Is there a mechanism available to receive and redress grievances for the following categories of employees and worker? If yes, give details of the mechanism in brief.

Category	Yes/No (If Yes, then give details of the mechanism in brief)
Permanent Workers	Not applicable
Other than Permanent Workers	Yes. Grievance Redressal is a part of Company's code of business ethics and
Permanent Employees	conduct which is applicable to all employees, suppliers, business partners, contractual workers etc. In case of any grievance, the concerned personnel provide a written application to the local HR team and the matter is appropriately investigated and actioned based on the escalation matrix. The Company also has a robust Whistle Blower Policy – Vigil Mechanism that provides a channel to employees, workers, and other stakeholders to raise concerns and issues and it provides a meaningful mechanism to redress it.
Other than Permanent Employees	Not applicable

EI-7. Membership of employees and worker in association(s) or Unions recognised by the listed entity:

Category		FY2022-2023			FY2021-2022	
	Total employees/ workers in respective category (A)	No. of employees/ workers in respective category, who are part of association(s) or Union(B)	% (B/A)	Total employees/ workers in respective category (C)	No.of employees/ workers in respective category, who are part of association(s) or Union(D)	%(D/C)
Total Permanent Employees	1295	0	0.00%	1168	0	0.00%
Male	1202	0	0.00%	1082	0	0.00%
Female	93	0	0.00%	86	0	0.00%
Total Permanent Workers	0	0	0.00%	0	0	0.00%
Male	0	0	0.00%	0	0	0.00%
Female	0	0	0.00%	0	0	0.00%

Category		F	Y 2022-23	5		FY 2021-22							
	Total	On Health ar measu	-	On Skill upgradation		Total	On Health ar measu	•	On Skill upgradation				
	(A)	Number (B)	% (B/A)	Number (C)	% (C/A)	(D)	Number (E)	% (E/D)	Number (F)	% (F/D)			
					Employees								
Male	1,202	669	55.66%	316	26.29%	1,082	461	42.60%	290	26.80%			
Female	93	32	34.41%	10 10.75%		86	24	27.91%	10	11.63%			
Total	1,295	701	54.13%	326	25.17%	1,168	485	41.52%	391	80.62%			
					Workers								
Male	696	349	50.14%	349	50.14%	640	292	45.63%	292	45.63%			
Female	3	1	33.33%	1	33.33%	2	1	50.00%	1	50.00%			
Total	699	350	50.07%	350 50.07%		642	293 45.64%		293	45.64%			

EI-8. Details of training given to employees and workers:

EI-9. Details of performance and career development reviews of employees and workers

Category		FY2022-202	.3		FY2021-2022					
	Total (A)	No. (B)	% (B/A)	Total (C)	No. (D)	% (D/C)				
			Employees							
Male	1,202	554	46.09%	1,082	119	11.00%				
Female	93	36	38.71%	86	4	4.65%				
Total	1,295	590	45.56%	1,168	123	10.53%				
			Workers							
Male	696	0	0.00%	640	0	0.00%				
Female	3	0	0.00%	2	0	0.00%				
Total	699	0	0.00%	642	0	0.00%				

# EI-10.a. Whether an occupational health and safety management system has been implemented by the entity? (Yes/No). If yes, the coverage such system?

A Robust Health & Safety Management system has been implemented by the entity since its inception. OHMS is backed by EHSQ policy and various SOPs implemented across the Bavla & Naroda Manufacturing sites. It focuses on Hazard identification, its prevention, regular biological monitoring of employees and trainings.

# EI-10.b. What are the processes used to identify work-related hazards and assess risks on a routine and non-routine basis by the entity?

The entity identifies work-related hazards and assesses risks through a combination of procedures, such as a daily walk-through survey, a permit to work procedure for non-routine work, and HIRA and HAZOP studies for routine activities.

# EI-10.c. Whether you have processes for workers to report the work related hazards and to remove themselves from such risks. (Y/N)

Yes, we have processes for workers to report work-related hazards and to remove themselves from such risks.

# EI-10.d. Do the employees/worker of the entity have access to non-occupational medical and healthcare services? (Yes/No)

Yes. Entity does provide non - occupational health services to employees/workers like the following:

- medi-claim policy for employees, family, and parents,
- on site medical treatment of illness,
- care during phase of pandemic and vaccination,
- · on site wellness initiatives like yoga, diet & nutrition lectures,
- · sessions on female health matters,
- guidance on life style related diseases.

## EI-11. Details of safety related incidents, in the following format:

Category	FY2022-2023	FY2021-2022
Employees	0	0
Workers	0	0
Employees	0	0
Workers	0	0
Employees	0	0
Workers	0	0
Employees	0	0
Workers	0	0
	Employees Workers Employees Workers Employees Workers Employees	Employees0Workers0Employees0Workers0Employees0Workers0Workers0Employees0Employees0

## EI-12. Describe the measures taken by the entity to ensure a safe and healthy work place.

The Company also has a strong health and safety culture within the organisation. To ensure a safe and healthy workplace, the entity has implemented Process Hazard Assessments (PHA), Standard Operating Procedures (SOPs), Employee Participation, Training, and Mechanical Integrity (MI). Statutory inspections and certifications are conducted for all equipment. Near-miss reporting and corrective action for a safe workplace is undertaken. Training is imparted as per training needs to all employees and workers. Workplace monitoring is conducted, Regular safety inspection is conducted to identify and unsafe act and unsafe conditions.

### EI-13. Number of complaints on the following made by employees and workers

		FY2022-2	023	FY2021-2022				
	FiledPendingduring theresolutionyearat the endof year		Remarks	Filed during the year	Pending resolution at the end of year	Remarks		
Working Conditions	0.00	0.00	There is no working condition or health	0.00	0.00	There is no working condition or health		
Health & Safety	0.00	0.00	& safety related complaint received from employees or workers.	0.00	0.00	& safety related complaint received from employees or workers		

#### EI-14. Assessments for the year:

Category	% of your plants and offices that were assessed (by entity or statutory authorities or third parties)
Health and safety practices	100%
Working Conditions	100%

## EI-15. Provide details of any corrective action taken or underway to address safety-related incidents (if any) and on significant risks/concerns arising from assessments of health & safety practices and working conditions.-

There are no major observations that have been highlighted during assessments. However, we are always proactive and take pre-emptive actions to further enhance safety within our organisation.

## **PRINCIPLE 4:** Businesses should respect the interests of and be responsive to all its stakeholders Essential Indicators

### EI-1. Describe the processes for identifying key stakeholder groups of the entity.

Stakeholders of the company have been mapped through a formal process of consultations at all levels of operations. The Company's key stakeholders include employees, customers, government & regulatory authorities, shareholders and investors, NGOs, and local communities around its sites of operations. The process of identifying key stakeholder groups at the Company involves a comprehensive analysis of the company's operations, stakeholder consultation, consideration of legal and regulatory requirements, assessment of impacts, and alignment with industry best practices. By undertaking this diligent process, we strive to foster constructive relationships, address concerns, and meet the expectations of its diverse range of stakeholders.

EI-2. List stakeholder	groups	identified	as ke	y for	your	entity	and	the	frequency	of	engagement w	ith each
stakeholder group.												

Sr. No	Stakeholder Group	Whether identified as Vulnerable & Marginalized Group (Yes/No)	Channels of communication (Email, SMS, Newspaper, Pamphlets, Advertisement, Community Meetings, Notice Board, Website), Other	Frequency of engagement (Annually/Half yearly/Quarterly/ others – please specify)	Purpose and scope of engagement including key topics and concerns raised during such engagement
1	Employees	No	Conference Room meetings, emails, employee engagement surveys, grievance mechanisms, training activities, senior management interactions, and appraisals.	Annual, half yearly and on needs basis.	Employee well-being and satisfaction is an integral part of the Company's growth strategy. Employee engagement through various means of communication provides an insight into the key action areas for employee well-being and growth. The key areas of concerns are, learning and development, professional growth, well being initiatives, employee recognition, fair remuneration, and work life balance.
2	NGOs	No	Direct engagement at the project site, CSR activities and project team engagement, and visit to NGO facilities and offices	Annual and on needs basis.	<ul> <li>Provide support to NGOs for social upliftment</li> <li>Ensure communities we operate in are supported through a network of NGOs</li> <li>Creating shared value</li> </ul>
3	Local Communities	Yes, based on predefined criteria such as income, gender, etc.	CSR activities, local community visits	Annual, regular and on a continuous basis.	Ensuring community growth and development with regards to employment, healthcare, sanitation, education & knowledge enhancement and social care and concern etc.
4	Government and Regulatory Authorities	No	By email, phone, in person, and meetings (visual and/or face to face)	Annual, event driven and on needs basis	We believe in full compliance with all the regulations. In the fast-changing world of sustainability related regulations and laws, we interact with the Government and Regulators to deep dive into requirements for our Company, and pharmaceutical sector in general.

Sr. No	Stakeholder Group	Whether identified as Vulnerable & Marginalized Group (Yes/No)	Channels of communication (Email, SMS, Newspaper, Pamphlets, Advertisement, Community Meetings, Notice Board, Website), Other	Frequency of engagement (Annually/Half yearly/Quarterly/ others – please specify)	Purpose and scope of engagement including key topics and concerns raised during such engagement
5	Customers (B2B)	No	Customer feedback forms, emails, telephone calls, in person meetings	Annual, regular and on a continuous basis	<ul> <li>Ensuring customer satisfaction and needs are met</li> <li>Resolving customer grievances</li> </ul>
6	Shareholders and Investors	No	Earning calls, Meetings, Investor Conferences, Annual General Meetings, Website, Website Information, Quarterly/Annual Results	Annual, Quarterly, on a needs basis	To discuss about business performance and outlook, details of the announced events and to discuss about concerns/ issues (if any) and to ensure transparency and accountability.

## **PRINCIPLE 5** Businesses should respect and promote human rights

## **Essential Indicators**

EI-1. Employees and workers who have been provided training on human rights issues and policy(ies) of the entity, in the following format:

Category		FY2022-2023			FY2021-2022			
	Total (A)	No. of employees/ workers covered (B)	%(B/A)	Total(C)	No. of employees/ workers covered (D)	%(D/C)		
		Emp	loyees					
Permanent	1,295	1,242	96.00%	1,168	1,152	98.60%		
Other than permanent	0	0	0.00%	0	0	0.00%		
Total Employees	1,295	1,242	96.00%	1,168	1,152	98.60%		
		Wo	rkers					
Permanent	0	0	0.00%	0	0	0.00%		
Other than permanent	699	699	100.00%	642	642	100.00%		
Total Workers	699	699	100.00%	642	642	100.00%		

EI-2. Details of minimum wages paid to employees, in the following format:

Category	FY 2022-23						FY 2021-22					
	Total	Equal to Minimum Wage		More than Minimum Wage		Total	Equal to Minimum Wage		More than Minimum Wage			
	(A)	Number (B)	% (B/A)	Number (C)	% (C/A)	(D)	Number (E)	% (E/D)	Number (F)	% (F/D)		
					Employees		_					
Permanent	1,295	0	0.00%	1,295	100.00%	1,168	0	0.00%	1,168	100%		
Male	1,202	0	0.00%	1,202	100.00%	1,082	0	0.00%	1082	100%		
Female	93	0	0.00%	93	100.00%	86	0	0.00%	86	100%		
Other than Permanent	0	0	0.00%	0	0.00%	0	0	0.00%	0	0.00%		
Male	0	0	0.00%	0	0.00%	0	0	0.00%	0	0.00%		
Female	0	0	0.00%	0	0.00%	0	0	0.00%	0	0.00%		

Category	FY 2022-23						FY 2021-22					
	Total	Equal to Minimum Wage		More than Minimum Wage		Total	Equal to Minimum Wage		More than Minimum Wage			
	(A)	Number (B)	% (B/A)	Number (C)	% (C/A)	(D)	Number (E)	% (E/D)	Number (F)	% (F/D)		
					Workers							
Permanent	0	0	0.00%	0	0.00%	0	0	0.00%	0	0.00%		
Male	0	0	0.00%	0	0.00%	0	0	0.00%	0	0.00%		
Female	0	0	0.00%	0	0.00%	0	0	0.00%	0	0.00%		
Other than Permanent	699	175	25.04%	524	74.96%	642	140	21.81%	502	78.19%		
Male	696	175	25.14%	521	74.86%	640	140	21.88%	500	78.13%		
Female	3	0	0.00%	3	100.00%	2	0	0.00%	2	100.00%		

EI-3. Details of remuneration/salary/wages, in the following format:

Category		Male	Female			
	Number	Median remuneration/ salary/wages of respective category	Number	Median remuneration/ salary/wages of respective category		
Board of Directors (BoD)	6	11,00,000	2	64,00,000		
Key Managerial Personnel	2	1,19,81,726	1	9,87,734		
Employees other than BoD and KMP	1200	4,20,000	92	3,60,000		
Workers	0*	N.A.	0*	N.A.		

\* The Company does not have any permanent workers.

# EI-4. Do you have a focal point (Individual/Committee) responsible for addressing human rights impacts or issues caused or contributed to by the business? (Yes/No)

Yes, we have a focal point responsible for addressing human rights impacts or issues caused or contributed to by the business, with separate committees/individuals for Canteen, POSH, Safety, Insurance, Social Benefits, Post Employment Benefits and Administration related rights of employees.

## EI-5. Describe the internal mechanisms in place to redress grievances related to human rights issues.

We have internal mechanisms in place to redress grievances related to human rights issues, including separate committees/individuals for various topics such as canteen, POSH, safety, insurance, social benefits, post employment benefits and administration rights, as well as processes for written or email-based complaints with immediate investigation and addressing of grievances.

## EI-6. Number of Complaints on the following made by employees and workers:

		FY 2022-2023			FY 2021-2022			
	Filed during the year	Pending resolution at the end of year	Remarks	Filed during the year	Pending resolution at the end of year	Remarks		
Sexual Harassment	0	0	N.A.	0	0	N.A.		
Discrimination at workplace	0	0	N.A.	0	0	N.A.		
Child Labour	0	0	N.A.	0	0	N.A.		
Forced Labour/Involuntary Labour	0	0	N.A.	0	0	N.A.		
Wages	0	0	N.A.	0	0	N.A.		
Other human rights related issues	0	0	N.A.	0	0	N.A.		

## EI-7. Mechanisms to prevent adverse consequences to the complainant in discrimination and harassment cases.

We have implemented policies to inform and deter against any type of discrimination or harassment including to the complainant. These policies include the Policy on Sexual Harassment of Employees and the Whistle Blower Policy – Vigil Mechanism to protect women from harassment. Our policy requires the entire process of making a complaint under discrimination and harassment to be handled with utmost confidentiality. Any person handling or dealing with any such complaint contravenes our internal policies relating to confidentiality shall be liable for penalty. Also, our whistle blower policy provides necessary safeguards to all whistle blowers and stakeholders.

## EI-8. Do human rights requirements form part of your business agreements and contracts? (Yes/No)

Yes, it certain extends to Business Associates/Joint Ventures/Contractors. Human Rights are fundamental in nature and applicable universally. The Company respects the Human Rights Principle and has developed its policies which are aligned to such principles in all its day-to-day operations. The Company is committed to promotion of human rights, in spirit and action. The Company strives to provide a non-discriminatory and harassment-free work-place for all its employees and contractual staff.

Category	% of your plants and offices that were assessed (by entity or statutory authorities or third parties)
Child labour	100%
Forced/involuntary labour	100%
Sexual harassment	100%
Discrimination at workplace	100%
Wages	100%
Others - please specify	NA

#### EI-9. Assessments for the year:

EI-10. Provide details of any corrective actions taken or underway to address significant risks/concerns arising from the assessments at Question 9 above.

No significant risks or concerns were identified or had arisen from the above assessments. We have a continuous improvement mentality and hence continually monitor such matters and take adequate preventative and corrective actions as and when necessary.

## **PRINCIPLE 6: Businesses should respect and make efforts to protect and restore the environment** Essential Indicators

EI-1. Details of total energy consumption (in Joules or multiples) and energy intensity.

Parameter	FY 2022-2023	FY 2021-2022
Total electricity consumption (A)	69,780.45	77,731.49
Total fuel consumption (B)	10,34,346	7,58,692
Energy consumption through other sources(C)	0	0
Total energy consumption (A+B+C)	11,04,126.45	8,36,423.49
Energy intensity per rupee of turnover (Total energy consumption/turnover in rupees)	2913.86 GJ/ Crore	3782.11 GJ/ Crore
Energy intensity (optional) – the relevant metric may be selected by the entity	-	-

EI-1. Indicate if any independent assessment/evaluation/assurance has been carried out by an external agency? (Y/N) If yes, name of the external agency: No

EI-2. Does the entity have any sites/facilities identified as designated consumers (DCs) under the Performance, Achieve and Trade (PAT) Scheme of the Government of India? (Y/N) If yes, disclose whether targets set under the PAT scheme have been achieved. In case targets have not been achieved, provide the remedial action taken, if any: No

EI-3. Provide details of the following disclosures related to water, in the following format: Water withdrawal by source (in kilolitres)

Parameter	FY 2022-2023	FY 2021-2022
Water withdrawal by source (in kilolitres)		
(i) Surface water	0	0
(ii)Ground water	50,634	40,883
(iii)Third party water	0	0
(iv)Seawater/desalinated water	0	0
(v) Others	0	0
Total volume of water withdrawal (in kilolitres) (i + ii + iii + iv + v)	50,634	40,883
Total volume of water consumption (in kilolitres)	50,634	50,634
Water intensity per rupee of turnover (Water consumed/turnover)	133.6265 KL/Crore	184.8632 KL/Crore
Water intensity (optional) – the relevant metric may be selected by the entity.	-	-

## EI-3. Indicate if any independent assessment/evaluation/assurance has been carried out by an external agency? (Y/N) If yes, name of the external agency:

Yes, an external agency (BVQI) has carried out an assessment/evaluation/assurance.

## EI-4. Has the entity implemented a mechanism for Zero Liquid Discharge? If yes, provide details of its coverage and implementation:

Yes, the entity has implemented a Zero Liquid Discharge system with primary, secondary, and tertiary treatment facilities. This includes an effluent treatment plant, solvent stripper, multiple effect evaporator, aromatics recovery unit and reverse osmosis unit.

#### EI- 5. Please provide details of air emissions (other than GHG emissions) by the entity, in the following format:

Parameter	Please specify unit	Current Financial Year	Previous Financial Year
NOx	ppm	58.07	67.64
SOx	ppm	71.72	84.26
Particulate matter (PM)	mg/Nm3	165.02	214.03
Persistent organic pollutants (POP)	NA	0	0
Volatile organic compounds (VOC)	NA	1.52	1.98
Hazardous air pollutants (HAP)	NA	0	0
Others – please specify	NA	0	0

## EI-5. Indicate if any independent assessment/evaluation/assurance has been carried out by an external agency? (Y/N) If yes, name of the external agency:

Yes, external assessment by M/s Shree Green Environmental Laboratories and M/s Nirma University has been carried out, both of which are GPCB approved Schedule II and Schedule I auditors respectively in addition to annual third-party audit by BVQI.

## EI-6. Provide details of greenhouse gas emissions (Scope 1 and Scope 2 emissions) & its intensity, in the following format:

Parameter	Unit	Current Financial Year	Previous Financial Year
Total Scope 1 emissions (Break-up of the GHG into CO2, CH4, N2O, HFCs, PFCs, SF6, NF3, if available)	TCO2E	68,113.60	48,975.80
Total Scope 2 emissions (Break-up of the GHG into CO2, CH4, N2O, HFCs, PFCs, SF6, NF3, if available)	TCO2E	15,700.60	17,489.60

Parameter	Unit	Current Financial Year	Previous Financial Year
Total Scope 1 and Scope 2 emissions per rupee of turnover	TCO2E/rupee of turnover	221.19 TCO2E/Crore	300.54 TCO2E/Crore
Total Scope 1 and Scope 2 emission intensity (optional) – the relevant metric may be selected by the entity	TCO2E/KG of Bulk Drugs & API	0.06	0.05

## EI-6. Indicate if any independent assessment/evaluation/assurance has been carried out by an external agency? (Y/N) If yes, name of the external agency.-

We have integrated management system for QMS, EMS, SMS (ISO IMS System). Every year, a third party agency, BVQI has carried out an audit.

#### EI-7. Does the entity have any project related to reducing Green House Gas emission? If Yes, then provide details:

No. However, we are focusing on energy efficiency through process improvements and investments in newer technologies. Over the years, the Company has implemented a number of measures to reduce green house gas emissions including use of natural gas and agro waste as fuel. We have also adopted a general practice to have green measures for our manufacturing plants like plantation on the boundary wall with plants, and rainwater harvesting.

#### EI-8. Provide details related to waste management by the entity, in the following forma:

Parameter	FY 2022-2023	FY 2021-2022
Total Waste generated (in metric tonnes)		
Plastic waste (A)	36,615	30,115
E-waste(B)	659	0
Bio-medical waste (C)	45.52	23.51
Construction and demolition waste (D)	0	0
Battery waste (E)	1,040	0
Radioactive waste (F)	0	0
Other Hazardous waste. Please specify, if any. (G)	3,913.62	1,671.87
Other Non-hazardous waste generated (H). Please specify, if any.(Break- up by composition i.e. by materials relevant to the sector)	781.22	139.50
	43,054.36	31,949.88
operations (in metric tonnes) Category of waste – Plastic		
		20115
(i) Recycled	<u> </u>	30,115
(iii) Other recovery operations	0	0
Total		30,115
Category of waste - E-Waste	50,015	50,115
(i) Recycled	659	0
(ii) Re-used	0	0
(iii) Other recovery operations	0	0
	0 659	0 0
(iii) Other recovery operations		
(iii) Other recovery operations Total		
(iii) Other recovery operations Total Category of waste - Battery waste	659	0
(iii) Other recovery operations Total Category of waste - Battery waste (i) Recycled	659 0	0

Parameter	FY 2022-2023	FY 2021-2022
Category of waste - Other Hazardous waste		
(i)Recycled	2,961.53	1,391.81
(ii)Re-used	4.63	5.07
(iii)Other recovery operations	0	0
Total	2,966.16	1396.88
For each category of waste generated, total waste disposed	by nature of disposal method (	in metric tonnes)
Category of waste - Bio-medical Waste		
(i)Incineration	45.52	23.51
(ii)Landfilling	0	0
(iii)Other disposal operations	0	0
Total	45.52	23.51
Category of waste - Other Hazardous waste. Please specify, i	if any	
(i)Incineration	0	0
(ii)Landfilling	809.48	138.59
(iii)Other disposal operations	137.98	136.40
Total	947.46	274.99
Category of waste - Other Non-hazardous waste generated		
(i)Incineration	0	0
(ii)Landfilling	781.22	139.50
(iii)Other disposal operations	0	0
Total	781.22	139.50

EI-8. Indicate if any independent assessment/evaluation/assurance has been carried out by an external agency? (Y/N) If yes, name of the external agency.

Yes, assessment/evaluation/assurance has been carried out by GPCB Approved Schedule I Auditor and BVQI annually.

# EI-9. Briefly describe the waste management practices adopted in your establishments. Describe the strategy adopted by your company to reduce usage of hazardous and toxic chemicals in your products and processes and the practices adopted to manage such wastes.

The Company has adopted a strategy to reduce the usage of hazardous and toxic chemicals in our products and processes and has also implemented practices to manage such wastes, such as selling hazardous waste, plastic waste and e-waste to GPCB/CPCB approved vendors and recyclers and the sale of other wastes such as paper to vendors who can recycle them for reuse. We do not use single-use plastics or non-standard plastics in the premises, and we follow pre-validated standard procedures in manufacturing to avoid rejection and off-specifications. We also have established Standard Operating Procedures (SOPs) for Hazardous Waste Management (NDSH-101, NDSH-108, NDSH-109, and NDSH-110).

EI-10. If the entity has operations/offices in/around ecologically sensitive areas (such as national parks, wildlife sanctuaries, biosphere reserves, wetlands, biodiversity hotspots, forests, coastal regulation zones etc.) where environmental approvals/clearances are required, please specify details in the following format:

S. No.	Location of operations/offices	Type of operations	Whether the conditions of environmental approval/ clearance are being complied with? (Y/N) If no, the reasons thereof and corrective action taken, if any.
1	N.A.	N.A.	N.A.

EI-11. Details of environmental impact assessments of projects undertaken by the entity based on applicable laws, in the current financial year:

S. No.	Name and brief details of project	EIA Notification No.	Date	Whether conducted by independent external agency (Yes/No)	Results communicated in public domain (Yes/No)	Relevant Web link
1	DCAL - Proposed expansion of product range	5(F) SIA/GJ/ IND/426084/2023	14/04/2023	EXTERNAL AGENCY	Yes	https://environm entclearance.nic. in/TrackState_ proposal.aspx? type=TOR &status=TOR_ new&statename =Gujarat&pno= SIA/GJ/IND3/42 6084/2023& pid=242368

EI-12. Is the entity compliant with the applicable environmental law/regulations/guidelines in India; such as the Water (Prevention and Control of Pollution) Act, Air (Prevention and Control of Pollution) Act, Environment protection act and rules thereunder (Y/N). If not, provide details of all such non-compliances, in the following format:

Yes

S. No.	Specify the law/ regulation/guidelines which was not complied with	Provide details of the non-compliance	Any fines/penalties/ action taken by regulatory agencies such as pollution control boards or by courts	Corrective action taken, if any
1	NA	NA	NA	NA

## PRINCIPLE 7 Businesses, when engaging in influencing public and regulatory policy, should do so in a manner that is responsible and transparent

**Essential Indicators** 

EI-1.a. Number of affiliations with trade and industry chambers/associations.

The Company is associated with 3 (three) trade and industry chambers/associations.

EI-1.b. List the top 10 trade and industry chambers/associations (determined based on the total members of such body) the entity is a member of/affiliated to.

S. No.	Name of the trade and industry chambers/associations	Reach of trade and industry chambers/ associations (State/National)	
1	Gujarat Chamber of Commerce & Industry (GCCI)	State	
2	Confederation of Indian Industry (CII)	National	
3	Pharmaceuticals Export Promotional council of India (Pharmexcil)	National	

EI-2. Provide details of corrective action taken or underway on any issues related to anti-competitive conduct by the entity, based on adverse orders from regulatory authorities.

S. No.	Name of authority	Brief of the case	Corrective action taken
1	N.A.	For the reporting year, there were no cases issued against the Company for issues pertaining to anticompetitive conduct based on adverse orders from regulatory authorities.	NA

## PRINCIPLE 8 Businesses should promote inclusive growth and equitable development

### **Essential Indicators**

EI-1. Details of Social Impact Assessments (SIA) of projects undertaken by the entity based on applicable laws, in the current financial year.

S. No.	Name and brief details of project	SIA Notification No.	Date of notification	Whether conducted by independent external agency (Yes/No)	Results communicated in public domain (Yes/ No)	Relevant Web link
1	As per Companies (Corporate Social responsibility Policy) Rules, 2014, the Company is not required to undertake impact assessment of its CSR Project through an independent agency since average CSR obligation of the Company is less than ₹ 10 crores in the three immediately preceding financial years. However, the Company undertakes timely impact assessments of CSR projects under implementation to ensure their desired impact and continued sustenance. The impact assessment is also presented to the CSR Committee.	NA	NA	NA	NA	NA

EI-2. Provide information on project(s) for which ongoing Rehabilitation and Resettlement (R&R) is being undertaken by your entity, in the following format:

S. No.	Name of Project for which R&R is ongoing	State	District	No. of Project Affected Families (PAFs)	% of PAFs covered by R&R	Amounts paid to PAFs in the FY (In ₹)
1	NA	NA	NA	NA	NA	NA

#### EI-3. Describe the mechanisms to receive and redress grievances of the community.-

We are taking suitable and sufficient actions to address complaints received from stakeholders. We ensure timely follow up on closure of the issues to avoid reoccurrence of such complaints. Our Whistle Blower Policy - Vigil Mechanism has specific clauses and a systematic operational procedure to act on stakeholder grievances. The Policy also outlines the reporting procedure and investigation mechanism to be followed.

#### EI-4. Percentage of input material (inputs to total inputs by value) sourced from suppliers:

Category	FY 2022-2023	FY 2021-2022
Directly sourced from MSMEs/small producers	11.75%	4.88%
Sourced directly from within the district and neighbouring districts	59.84%	50.61%

## PRINCIPLE 9 Businesses should engage with and provide value to their consumers in a responsible manner

#### Essential Indicators

#### EI-1. Describe the mechanisms in place to receive and respond to consumer complaints and feedback.-

A written procedure for handling of complaints is available. Quality Assurance (QA) personnel are responsible for logging, classifying, investigating the complaint and for maintaining records. The QA person shall investigate the customer complaint along with concern department/s. A written report is prepared with investigation details, root cause, conclusion, and corrective and preventive actions. The QA-Head will follow through the status of actions being taken. The reports are reviewed for root cause adequacy and corrective and preventive action by the QA Head before closing the complaints. In case complaint is minor or major, it shall be completed within 30 working days and if critical, it shall be completed within 20 working days from the receipt date of the complaint.

## EI-2. Turnover of products and/services as a percentage of turnover from all products/service that carry information about:

Category	As a percentage to total turnover
Environmental and social parameters relevant to the product	N.A.*
Safe and responsible usage	100%
Recycling and/or safe disposal	100%

\*The Company is in the B2B space and manufactures products which become input materials for other Pharmaceutical companies. There are no specific environmental and social parameters relevant to our products. The Company adheres to all environmental norms and follows socially progressive and sustainable policies and practices. The Company exhibits it's environmental and social credentials through its publicly available documents, for e.g. Annual Report.

#### EI-3. Number of consumer complaints in respect of the following:

		FY2022-2023		FY2021-2022			
	Received during the year	Pending resolution at end of year	Remarks	Received during the year	Pending resolution at end of year	Remarks	
Data privacy	0	0	0	0	0	0	
Advertising	0	0	0	0	0	0	
Cyber-security	0	0	0	0	0	0	
Delivery of essential services	0	0	0	0	0	0	
Restrictive Trade Practices	0	0	0	0	0	0	
Unfair Trade Practices	0	0	0	0	0	0	
Other	0	0	0	0	0	0	

EI-4. Details of instances of product recalls on account of safety issues:

Category	Number	Reasons for recall	
Voluntary recalls	0	0	
Forced recalls	0	0	

## EI-5. Does the entity have a framework/policy on cyber security and risks related to data privacy? (Yes/No) If available, provide a web-link of the policy.

Yes, the Company has a Cyber security and information security policy. It can be found on the website on the below link. <u>https://imdcal.com/images/files/Investor-Relations/Policies%20of%20Dishman%20Carbogen%20Amcis%20</u> Limited/Information%20and%20Cyber%20Security%20Policy.pdf.

EI-6. Provide details of any corrective actions taken or underway on issues relating to advertising, and delivery of essential services; cyber security and data privacy of customers; re-occurrence of instances of product recalls; penalty/action taken by regulatory authorities on safety of products/services. - N.A.

For and on behalf of the Board of Directors

Date: 9<sup>th</sup> August, 2023 Place: Ahmedabad Janmejay R. Vyas Chairman DIN - 00004730

## **Corporate Governance Report**

## 1. THE COMPANY'S PHILOSOPHY ON CODE OF GOVERNANCE

Our corporate governance framework ensures that we make timely disclosure and share accurate information regarding our financial and performance, as well as leadership and governance of the Company.

Your Company believes that corporate governance is an ethical business process that is committed to value aimed at enhancing an organization's wealth generating capacity. This is ensure by taking ethical business decision and conducting business with firm commitment to values, while meeting stakeholder's expectations. Corporate Governance is globally recognized as a key component for superior long term performance of every corporate entity.

Effective Corporate Governance practices constitutes the strong foundation on which successful commercial enterprises are built to the last. Our corporate governance is a reflection of our value system encompassing our culture, policies, and relationships with our stakeholders. Integrity and transparency are key to our corporate governance practices to ensure that we gain and retain the trust of our stakeholders at all times. The Company firmly believes that adherence to business ethics and sincere commitment to corporate governance will help the Company to achieve its vision of being the most respected Company.

We are committed for maximizing stakeholder value by improving good governance, quality and commitment with a spirit of integrity.

The Company's philosophy on investor service and protection envisages the attainment of the highest levels of transparency, accountability and equity, in all facets of its operations and in all its interactions with its stakeholders including shareholders, debenture holders, employees, the government and lenders. The Company is committed to achieve the highest standards of corporate governance. The Company believes that all its operations and actions must serve the underlying goal of enhancing overall shareholders' value, over a sustained period of time. The Company continues to take necessary steps towards achieving this goal.

A report on compliance with corporate governance principles as prescribed under Regulation 17 to 27 read with Schedule V of SEBI (Listing Obligations and Disclosure Requirements) Regulations, 2015 ("SEBI Listing Regulations" or "SEBI (LODR) Regulations, 2015"), as applicable, is given below.

## **2. BOARD OF DIRECTORS**

### (a) Composition

The Company has a very balanced structure of Board of Directors. As on 31<sup>st</sup> March, 2023, the Company has 8 (Eight) directors with a Non-Executive Non-Independent Chairman on its Board. Out of these, 2 (two), [25.00%] are Executive Directors; 1 (one), [12.50%] is Non-Executive Non-Independent Director and 5 (five) [62.50%] are Non-Executive & Independent Directors including Woman Director.

The composition of the board is in conformity as stipulated under Companies Act, 2013 and SEBI (LODR) Regulations, 2015.

All Non-Executive & Independent Directors on the Board are highly experienced, competent and renowned persons from their respective field. They actively participate in the Board and Committee Meetings which is a great value addition in the decision making process.

Independent Directors are non-executive directors as defined under Regulation 16(1)(b) of SEBI (LODR) Regulations, 2015 and Section 149 of the Companies Act, 2013. The maximum tenure of the Independent Directors is in compliance with the Companies Act, 2013. All the Independent Directors have confirmed that they meet the criteria as mentioned in Regulation 16(1)(b) of SEBI (LODR) Regulations, 2015 and Section 149 of the Companies Act, 2013 and are independent of the management.

## (b) Information on Board of Directors

None of the directors on the board is a Member of more than 10 (ten) committees or Chairman of more than 5 (five) committees across all the companies in which he is a director. None of the Independent Directors serve as an Independent Director in more than seven listed entities provided that any Independent Director who is serving as a whole time director in any listed entity shall serve as an independent director in not more than three listed entities. Necessary disclosures regarding their Directorship/Membership in other companies have been made by all directors. For the purpose of determination of limit, chairpersonship and membership of the Audit Committee and the Stakeholders' Relationship Committee alone shall be considered.

Name of Director	Category	Indian Listed Companies*	Total No. of Directorship in all other	No. of Chairmanship/ Membership in other Companies <sup>##</sup>		
			Companies	Chairmanships	Memberships	
Mr. Janmejay R. Vyas	Promoter & Non- Executive Director	-	7 <sup>@</sup>	-	-	
Mrs. Deohooti J. Vyas	Promoter & Executive Director	-	7	-	-	
Mr. Arpit J. Vyas	Promoter & Executive Director	-	20 <sup>\$\$</sup>	-	-	
Mr. Mark C. Griffiths**	Non-Executive & Non-Independent Director	NA	NA	NA	NA	
Mr. Sanjay S. Majmudar	Non-Executive & Independent Director	4	6^	3	7	
Mr. Ashok C. Gandhi	Non-Executive & Independent Director	2	4#	0	2	
Mr. Subir Kumar Das	Non-Executive & Independent Director	1	4	1	3	
Mr. Rajendra S. Shah	Non-Executive & Independent Director	3	4	1	4	
Ms. Maitri K. Mehta	Non-Executive & Independent Director	2	9^^	0	6\$	

\*\* Retired w.e.f. 1st April, 2022.

\* Excluding Directorship in the Company.

<sup>®</sup>Including Directorship in 2 overseas subsidiary Company.

<sup>\$\$</sup> Including Directorship in 12 overseas subsidiary Companies and 2 overseas Company.

^ Including Directorship in 1 overseas Company.

<sup>#</sup> Including Directorship in 2 overseas subsidiary Companies

^^ Including Directorship in 1 overseas subsidiary Company.

<sup>\$</sup> Including membership held in Audit Committee of two Private Limited Companies which are deemed Public Companies as per the provision of the Companies Act, 2013

<sup>##</sup> As required by Regulation 26 of SEBI (LODR) Regulations, 2015, the disclosure includes chairpersonship and membership of the audit committee and the Stakeholders' Relationship Committee in other Indian public companies (listed and unlisted)

Details of Directorship held in other Listed and Unlisted Indian Companies by the Directors along with Category as on 31st March, 2023:

Name of the Director	Name of other Listed Company	Category of Directorship	Name of other Indian Unlisted Company	Category of Directorship
Mr. Janmejay R. Vyas	-	-	• B R Laboratories Limited	Director
			<ul> <li>Dishman Biotech Limited</li> </ul>	Director
			<ul> <li>Dishman Infrastructure Limited</li> </ul>	Director
			<ul> <li>JRV Technochem Pvt. Ltd.</li> </ul>	Director
			• RTV Technopark Pvt. Ltd.	Director
Mrs. Deohooti J. Vyas	-	-	• B R Laboratories Limited	Director
			<ul> <li>Dishman Biotech Limited</li> </ul>	Director
			<ul> <li>Azafran Innovacion Limited</li> </ul>	Director
			<ul> <li>Leon Hospitality Private Limited</li> </ul>	Director
			<ul> <li>JRV Technochem Pvt. Ltd.</li> </ul>	Director
			• RTV Technopark Pvt. Ltd.	
			<ul> <li>Visible Investment Pvt. Ltd.</li> </ul>	Whole-Time Director
Mr. Arpit J. Vyas	-	-	<ul> <li>Dishman Biotech Limited</li> </ul>	Director
			<ul> <li>Leon Hospitality Private Limited</li> </ul>	Director
			<ul> <li>Aham Brahmasmi</li> <li>Entertainment Private</li> <li>Limited</li> </ul>	Director
			<ul> <li>Visible Investment Pvt. Ltd.</li> </ul>	Director
			• DAPS Infra Pvt. Ltd.	Director
			<ul> <li>Aamanya Organics Pvt. Ltd.</li> </ul>	Director
Mr. Sanjay S. Majmudar	<ul> <li>Aarvee Denims and Exports Ltd.</li> </ul>	Independent	<ul> <li>M &amp; B Engineering Limited</li> </ul>	Director
	<ul> <li>Ashima Ltd.</li> </ul>	Independent		
	<ul> <li>AIA Engineering Ltd.</li> </ul>	Independent		
	Welcast Steels Ltd.	Independent		
Mr. Ashok C. Gandhi	<ul> <li>Aarvee Denims and Exports Ltd.</li> </ul>	Independent	-	-
	<ul> <li>Ahmedabad Steel</li> <li>Craft Limited</li> </ul>	Independent		
Mr. Subir Kumar Das	<ul> <li>Transformers and Rectifiers (India)</li> </ul>	Independent	<ul> <li>Troikaa Pharmaceuticals Limited</li> </ul>	Director
	Limited		<ul> <li>IRM Enterprises Private Limited</li> </ul>	Director
			<ul> <li>Troikaa Pharmachem</li> <li>Pvt. Ltd.</li> </ul>	Director

Category of Directorship	Category of Directorship	
Independent	<ul> <li>Changodar Green Enviro Projects Association</li> </ul>	Director
Independent		

		Limited				
		Harsha Engineers International Limited (formerly known as Harsha Engineers International Pvt. Ltd. and Harsha Abakus Solar Pvt. Ltd.)	Whole-Time Director			
Ms. Maitri K. Mehta		Gujarat Ambuja Exports Limited	Independent		Adani Power (Jharkhand) Limited	Director
	·	Aksharchem (India) Limited	Independent	·	Adani Logistics Services Private Limited	Independent Director
				•	Adani Wind Energy Kutchh One Limited	Director
					Mundra Solar Technopark Private Limited	Director
					Adani Infrastructure Management Services Limited	Director
				•	Adani Transmission Bikaner Sikar Private Limited	Director

### Chart/Matrix setting out the skills/expertise/competence of the Present Board of Directors

The following is the list of core skills/expertise/competencies identified by the Board of Directors as required in the context of the Company's business and that the said skills are available with the Board Members:

#### i. Knowledge:

Understand the Company's businesses, policies and culture (including the Mission, Vision and Values) major risks/ threats and potential opportunities and knowledge of the industry in which the Company operates.

#### ii. Behavioural Skills:

Attributes and competencies to use their knowledge and skills to contribute effectively to the growth of the Company.

#### iii. Experience in managing large corporations:

Name of the Director Name of other Listed

Mr. Rajendra S. Shah

Company

Ltd.

AIA Engineering

Transformers and

Rectifiers (India)

Experience in leading and managing large corporations and have an understanding of the business environment, complex business processes, strategic planning, risk management, etc. Also, possess experience in driving growth through acquisitions and other integration plans with the ability to evaluate opportunities that are in line with the Company's strategy.

#### iv. Business Leadership:

Leadership experience including in the areas of Business Strategy, Administration, Decision Making and guiding the Company and its senior management towards its vision and values.

#### v. Financial Management skills:

Experience in financial management of large corporations with understanding of capital allocation & funding and financial reporting processes.

#### vi. Global landscape:

Experience in driving business success in markets around the world, with an understanding of diverse business environments, economic conditions, cultures, and regulatory frameworks, and a broad perspective on global market opportunities.

#### vii. Knowledge of Governance and Law:

Understanding of the legal ecosystem within which the Company operates and possess knowledge on matters of regulatory compliance, governance, internal controls.

#### viii. Knowledge of technology and innovation:

Understanding of emerging trends in technology and innovation that may have an impact on the business and have the ability to guide necessary interventions that can be utilised in making the business more competitive and sustainable.

#### ix. Sales and Marketing:

Experience in developing strategies to grow sales and market share, build brand awareness and thereby enhance enterprise value.

The mapping of these skills | expertise | competence among the Directors is as given below:

Name of				Areas of Ski	lls/Expertise/co	mpetence			
Director	Knowledge	Behavioral Skills	Experience in managing large corporations	Business Leadership	Financial Management skills	Global landscape	Knowledge of Governance and Law	Knowledge of technology and innovation	Sales and Marketing
Mr. Janmejay R. Vyas	√	√	√	√	$\checkmark$	√	√	√	√
Mrs. Deohooti J. Vyas	√	√	$\checkmark$	$\checkmark$	$\checkmark$	$\checkmark$	$\checkmark$	$\checkmark$	×
Mr. Arpit J. Vyas	√	$\checkmark$	√	$\checkmark$	$\checkmark$	$\checkmark$	$\checkmark$	$\checkmark$	$\checkmark$
Mr. Sanjay S. Majmudar	√	$\checkmark$	$\checkmark$	$\checkmark$	$\checkmark$	$\checkmark$	√	$\checkmark$	×
Mr. Ashok C. Gandhi	$\checkmark$	$\checkmark$	$\checkmark$	$\checkmark$	$\checkmark$	$\checkmark$	$\checkmark$	$\checkmark$	×
Mr. Subir Kumar Das	$\checkmark$	$\checkmark$	$\checkmark$	$\checkmark$	$\checkmark$	$\checkmark$	$\checkmark$	$\checkmark$	×
Mr. Rajendra S. Shah	√	√	$\checkmark$	$\checkmark$	$\checkmark$	√	√	$\checkmark$	×
Ms. Maitri K. Mehta	$\checkmark$	$\checkmark$	$\checkmark$	$\checkmark$	$\checkmark$	$\checkmark$	$\checkmark$	$\checkmark$	×

## (c) Declaration by the Board

In terms of Regulation 25(8) of Listing Regulations, each Independent Director has confirmed that he/she meets the criteria of independence in accordance with the provisions of the Companies Act, 2013 and the Listing Regulations and also confirmed that they are not aware of any circumstance or situation, which exist or may be reasonably anticipated, that could impair or impact his/her ability to discharge his/her duties with an objective independent judgment and without any external influence. Based on the declaration received from each Independent Director under Section 149(7) of the Companies Act, 2013 read with Regulation 25(8) of Listing Regulations, Board of Directors has confirmed that the Independent Directors fulfil the conditions specified in these sections and regulations and are independent of the management.

### (d) Resignation of Independent Director

During the year under review, there is no instance of resignation of an Independent Director.

### (e) Board Membership Criteria

The Nomination and Remuneration Committee works with the entire Board to determine the appropriate characteristic, skills and experience required for the Board as a whole and for individual members. Board Members are expected to possess the expertise, skills, and experience to manage and guide a high growth.

#### (f) Independent Director databank registration

Pursuant to Section 150 of the Companies Act, 2013 read with Rule 6 of Companies (Appointment and Qualification of Directors) Rules, 2014, all Independent Directors have completed the registration with the Independent Directors Databank. Requisite disclosures have been received from all Independent Directors in this regard.

## (g) Number of meetings of the Board of Directors held and dates on which held

6 (Six) Board Meetings were held during the year 2022-23. The dates on which the Board meetings were held are: 10<sup>th</sup> May, 2022, 9<sup>th</sup> August, 2022, 11<sup>th</sup> November, 2022, 17<sup>th</sup> January, 2023, 10<sup>th</sup> February, 2023 and 10<sup>th</sup> March, 2023.

Management Committee formed by Board of Directors to oversee day to day operations of the Company, which consist of 2 (Two) Executive Directors and 1 (One) Non-Executive Director subject to supervision and control of the Board of Directors. The Management Committee formed by the Board makes decision within the authority delegated. All decisions/recommendation of the Committees is placed before the Board for information and/or its approval. As per the requirement of Regulation 17 of SEBI (LODR) Regulations, 2015, the Board meets at least four times in a year and the maximum time gap between any two meetings was not more than one hundred and twenty days.

The information as required under Regulation 17(7) of SEBI (LODR) Regulations, 2015 is made available to the Board. The agenda and the papers for consideration at the Board meeting are circulated to the Directors in advance before the meetings. Adequate information is circulated as part of the Board papers and is also made available at the Board Meetings to enable the Board to take informed decisions. Where it is not practicable to attach supporting/relevant document(s) to the Agenda, the same are tabled at the meeting and specific reference to this is made in the Agenda. As required under Regulation 17(3) of SEBI (LODR) Regulations, 2015, the Board periodically reviews compliances of various laws applicable to the Company.

The Companies Act, 2013 read with the relevant rules made thereunder and as per Secretarial Standards on Board Meeting ("SS-1") issued by the Institute of Company Secretaries of India, facilitates the participation of a Director in Board/Committee Meetings through video conferencing or other audio-visual mode. Accordingly, the option to participate in the Meeting through video conferencing was made available for the Directors.

Name of No. of Board Meeting held & attended during 2022-23 Total % of Whether Director attended attendance attended Last AGM 10.05.2022 09.08.2022 11.11.2022 17.01.2023 10.02.2023 10.03.2023 held on 29th (1) (2) (3) (4) (5) (6) September, 2022 Mr. Janmejay R. × 5 83.33 Yes 2 2 <u>\_\_\_\_</u> <u>.</u> Vvas Mrs. Deohooti × 4 66.67 8 × 00 Yes 00 J. Vyas Mr. Arpit J. Vyas 2 2 2 6 100 Yes <u>.</u> <u>00</u> 00 Mr. Mark C NA NA NA NA NA NA NA NA NA Griffiths\* Mr. Sanjay S. 6 100 -2 2 2 Yes <u>.</u> Majmudar Mr. Ashok C. 6 100 Yes 2 2 2 2 2 00 Gandhi Mr. Subir 6 2 100 Yes 2 2 2 2 <u>.</u> Kumar Das Mr. Rajendra S. 5 83.33 2 Yes 2 2 2 Shah Ms. Maitri K. 6 100 Yes 8 8 8 8 8 <u>\_\_\_\_</u> Mehta

Names of the Directors on the Board, their Attendance in the Board Meeting, % of attendance and Attendance in last Annual General Meeting during the year 2022-23 is given below:

\*Retired w.e.f. 01/04/2022

🙎 / 🙎 - Attended in person

📽 - Attended through Video Conference

× - Leave of Absence

Name of Directors	Relationship with other Directors
Mr. Janmejay R. Vyas	Husband of Mrs. Deohooti J. Vyas, Whole-time Director and Father of Mr. Arpit J. Vyas, Global Managing Director of the Company
Mrs. Deohooti J. Vyas	Wife of Mr. Janmejay R. Vyas, Chairman and Mother of Mr. Arpit J. Vyas, Global Managing Director of the Company
Mr. Arpit J. Vyas	Son of Mr. Janmejay R. Vyas, Chairman and Mrs. Deohooti J. Vyas, Whole-Time Director of the Company
Mr. Sanjay S. Majmudar	Not, in any way, concerned/interested/related with any of the other Directors of the Company.
Mr. Ashok C. Gandhi	Not, in any way, concerned/interested/related with any of the other Directors of the Company.
Mr. Subir Kumar Das	Not, in any way, concerned/interested/related with any of the other Directors of the Company.
Mr. Rajendra S. Shah	Not, in any way, concerned/interested/related with any of the other Directors of the Company.
Ms. Maitri K. Mehta	Not, in any way, concerned/interested/related with any of the other Directors of the Company.

## (h) Disclosure of Relationship between Directors inter se

## (i) Shareholding of Non-Executive Directors

Name of Non-Executive Directors	No. of Equity Shares held in	Convertible Securities held
Mr. Janmejay R. Vyas	1000	Nil
Mr. Sanjay S. Majmudar	24700	Nil
Mr. Ashok C. Gandhi	Nil	Nil
Mr. Subir Kumar Das	Nil	Nil
Mr. Rajendra S. Shah	Nil	Nil
Ms. Maitri K. Mehta	Nil	Nil

## (j) Code of Conduct

The Company has formulated and implemented a Code of Conduct for all Board members and senior management personnel of the Company in compliance with Regulation 17(5) of the SEBI (LODR) Regulations, 2015. The said Code of Conduct has been posted on the Company's website <u>www.imdcal.com</u>. A declaration in respect of affirmation on compliance with Code of Conduct, by the Board Members and senior management personnel for the financial year ended on 31<sup>st</sup> March, 2023, duly signed by Global Managing Director of the Company is attached herewith and forms part of Corporate Governance Report. The Board has also adopted separate code of conduct with respect to duties of Independent Directors as per the provisions of the Companies Act, 2013.

## (k) Disclosures regarding appointment/reappointment of Directors

Mr. Janmejay R. Vyas, Director is retiring at the ensuing Annual General Meeting and being eligible, has offered himself for re-appointment. A resolution seeking shareholders' approval for his re-appointment forms part of the Notice of the Annual Report.

The Board of Directors on recommendation of the Nomination and Remuneration Committee has reappointed Mr. Arpit J. Vyas as Global Managing Director of the Company for the further period of 5 (five) years with effect from 1<sup>st</sup> June, 2024, subject to approval of shareholders, as his current term of office is up to 31<sup>st</sup> May, 2024.

The term of office of Ms. Maitri K. Mehta, as an Independent Director, will expire on 1<sup>st</sup> April, 2024. The Board of Directors, on recommendation of Nomination and Remuneration Committee has recommended reappointment of Ms. Maitri K. Mehta, as an Independent Director of the Company for a second term of 5 (five) consecutive years on the expiry of her current term of office.

The brief resume and other information required to be disclosed under Regulation 36(3) of SEBI (LODR) Regulations, 2015 is provided in the Notice of the Annual General Meeting.

## (I) Familiarization Programme for Independent Director

The Company undertook various steps to make the Independent Directors have full understanding about the Company. The details of such familiarisation programmes have been disclosed on the Company's website at https://imdcal.com/ir-index.php?Policies%20 of%20Dishman%20Carbogen%20Amcis%20 Limited/Familiarisation%20Programme%20for%20 Independent%20Directors. As a part of familiarisation programme, the Company has updated the Independent Directors with the strategy, operations and functions of the Company including its subsidiaries in Board Meetings held on 10<sup>th</sup> May, 2022, 9<sup>th</sup> August, 2022, 11<sup>th</sup> November, 2022 and 10<sup>th</sup> February, 2023.

## **3. AUDIT COMMITTEE**

The Audit Committee serves as the link between the Statutory and internal auditors and the Board of Directors. The primary objective of the Audit Committee is to monitor and provide effective supervision of the Management's financial reporting process with the view to ensure accurate, timely and proper disclosures and transparency, integrity and quality of financial reporting.

#### (a) Terms of reference and Powers

Terms of reference of the Audit Committee include approving and implementing the audit procedures, reviewing financial reporting systems, internal control systems and control procedures and ensuring compliance with the regulatory guidelines and also include those specified under the Regulation 18 of SEBI (LODR) Regulations, 2015 as well as under Section 177 of the Companies Act, 2013.

With the introduction of SEBI Notification No. SEBI/ LAD-NRO/GN/2021/22 dated 5<sup>th</sup> May, 2021 amending SEBI (LODR) Regulations, 2015 which will be effective from different dates in phase manner, the role of the Audit Committee has been amended by addition of one new role of Audit Committee i.e. consider and comment on rationale, cost-benefits and impact of schemes involving merger, demerger, amalgamation etc., on the listed entity and its shareholders. Accordingly, the Company has revised the role of Audit Committee in the meeting of Board of Directors held on 11th May, 2021. Further, with the introduction of SEBI Circular no. SEBI/ HO/CFD/CMD1/CIR/P/2021/662 dated 22<sup>nd</sup> November, 2021 with regard to disclosure obligations of listed entities in relation to Related Party Transactions which will be effective from 1st April, 2022 which is related to SEBI Notification no. SEBI/LAD-NRO/GN/2021/55 dated 9<sup>th</sup> November, 2021 amending provisions of Regulation 23, the role of the Audit Committee has been amended by addition of one new role of Audit Committee i.e. review the status of long-term (more than one year) or recurring RPTs on an annual basis. Accordingly, the Company has revised the role of Audit Committee in the meeting of Board of Directors held on 3<sup>rd</sup> February, 2022. Besides, other than role of the Audit Committee, there is no change in other matters including Terms of Reference, the matters which is mandatorily reviewed by the Audit Committee, constitution, etc.

The Committee reviews the information as listed under Regulation 18(3) of SEBI (LODR) Regulations, 2015 read with Schedule II Part C (B) as well as under Section 177 of the Companies Act, 2013 as amended from time to time.

### (b) Composition

The Board of Directors of the Company has constituted an Audit Committee on 17<sup>th</sup> March, 2017. Presently, the Audit Committee comprises qualified and independent members of the Board, who have expertise knowledge and experience in the field of accounting and financial management and have held or hold senior positions in other reputed organizations. The constitution, composition and functioning of the Audit Committee also meets the requirements of Section 177 of the Companies Act, 2013 and Regulation 18 of SEBI (LODR) Regulations, 2015. The present composition of the Audit committee during the financial year 2022-23 is as follow:

Name	Designation	Category
Mr. Sanjay S. Majmudar	Chairman	Non-Executive and Independent Director
Mr. Ashok C. Gandhi	Member	Non-Executive and Independent Director
Mr. Subir Kumar Das	Member	Non-Executive and Independent Director

#### (c) Audit Committee Meetings

4 (Four) Audit Committee Meetings were held during the year 2022-23. The dates on which the Audit Committee Meetings were held are: 10<sup>th</sup> May, 2022, 9<sup>th</sup> August, 2022, 11<sup>th</sup> November, 2022 and 10<sup>th</sup> February, 2023.

The maximum time gap between two meetings was not more than 120 days.

The Statutory Auditors, Internal Auditors of the Company and Finance personnel are invited to attend and participate in the meetings of the Audit Committee. The Committee holds discussions with them on various matters including limited review of results, audit plan for the year, matters relating to compliance with accounting standards, auditors' observations and other related matters.

Company Secretary acts as Secretary to the Committee.

Mr. Sanjay S. Majmudar, Chairman of Audit Committee, attended the last Annual General Meeting held on 29<sup>th</sup> September, 2022.

Names of the members of the Committee, their Attendance in the Audit Committee Meetings, % of attendance during the year 2022-23 is given below:

Name of Member	No. of Audit Committee Meeting held & attended during 2022-23			Total attended	% of attendance	
	10.05.2022 (1)	09.08.2022 (2)	11.11.2022 (3)	10.02.2023 (4)		
Mr. Sanjay S. Majmudar	2	2	2	2	4	100
Mr. Ashok C. Gandhi	2	2	2	2	4	100
Mr. Subir Kumar Das	2	2	2	2	4	100

👗 - Attended in person

× - Leave of Absence

## 4. NOMINATION AND REMUNERATION COMMITTEE

## (a) Composition

In compliance with the provisions of Section 178 of the Companies Act, 2013 and Regulation 19 of SEBI (LODR) Regulation, 2015, Nomination and Remuneration Committee has been constituted by the Board of Directors on 17<sup>th</sup> March, 2017. Presently the "Nomination and Remuneration Committee" comprises following qualified and Independent Directors being a member of the Committee.

Name	Designation	Category
Mr. Sanjay S. Majmudar	Chairman	Non-Executive and Independent Director
Mr. Ashok C. Gandhi	Member	Non-Executive and Independent Director
Mr. Subir Kumar Das	Member	Non-Executive and Independent Director

#### (b) Nomination and Remuneration Committee Meeting

During the year under review, Nomination and Remuneration Committee ("NRC") Meeting was held on 10<sup>th</sup> May, 2022 where all members were present.

The Chairman of the NRC, Mr. Sanjay S. Majmudar was present at the last Annual General Meeting of the Company held on 29<sup>th</sup> September, 2022.

## (c) Terms of reference and Powers of the committee inter alia, includes the following:

Terms of Reference and role of the NRC cover the matters specified in SEBI (LODR) Regulations, 2015 and Section 178 of the Companies Act, 2013 as amended from time to time, which, inter alia, includes the following:

- formulation of the criteria for determining qualifications, positive attributes and independence of a director and recommend to the board of directors a policy relating to the remuneration of the directors, key managerial personnel and other employees;
- formulation of criteria for evaluation of performance of independent directors and the Board Of Directors;
- devising a policy on diversity of Board of Directors;
- identifying persons who are qualified to become directors and who may be appointed in senior management in accordance with the criteria laid down and recommend to the board of directors their appointment and removal and carrying out evaluation of performance of every Director;
- whether to extend or continue the term of appointment of the independent director, on the basis of the report of performance evaluation of Independent Directors;
- recommending and Determining remuneration of the Executive Directors as per the Policy;
- to recommend to the board, all remuneration, in whatever form, payable to senior management.

### (d) Performance evaluation criteria for directors:

Nomination and Remuneration Committee has devised criteria for evaluation of the performance of the Directors including Independent Directors. The said criteria provide certain parameters like attendance, effective participation, domain knowledge and so on, which are considered by the Committee and/or Board while evaluating the performance of each Director. The performance evaluation of the Independent Directors was carried out by the entire Board as well as Nomination and Remuneration Committee.

#### (e) Salient features of policy on remuneration of Directors, Key Managerial Personnel & Senior Employees:

The Company has formulated the remuneration policy for its Directors, Key Managerial Personnel and Senior Employees keeping in view the following objectives:

- to guide the Board in relation to appointment and removal of Directors, Key Managerial Personnel and Senior Management;
- to evaluate the performance of the members of the Board and provide necessary report to the Board for further evaluation of the Board;
- to recommend to the Board on Remuneration payable to the Directors, Key Managerial Personnel and Senior Management.
- (1) Criteria for Selection of Directors:
  - a. The Non-Executive Directors shall be of high integrity with relevant expertise and experience so as to have a diverse Board with Directors having expertise in the fields of manufacturing, marketing, finance, taxation, law, governance and general management.
  - b. In case of appointment of Independent Directors, the Nomination and Remuneration Committee ("NRC") satisfies itself with regard to the independence nature of the Directors vis-a-vis the Company so as to enable the Board to discharge its function and duties effectively.
  - c. NRC ensures that the candidate identified for Appointment/Re-Appointment as an Independent Director is not disqualified for Appointment/Re-Appointment under Section 164 of the Companies Act, 2013.
  - d. NRC considers the following attributes/criteria, whilst recommending to the Board the candidature for appointment as Director:
    - 1. Qualification, expertise and experience of the Directors in their respective fields;
    - 2. Personal, Professional or business standing;
    - 3. Diversity of the Board.
  - e. Board of Directors take into consideration the performance evaluation of the Directors and their engagement level.
- (2) Criteria for Selection of KMP/Senior Management:
  - a. NRC ensures that the candidate possesses the required qualifications, experience, skills & expertise to effectively discharge their duties and responsibilities.

- b. NRC considers the practice and encourage professionalism and transparent working environment.
- c. NRC considers to build teams and carry the team members along for achieving the goals/ objectives and corporate mission.
- (3) Remuneration:
  - A. Remuneration to Executive Directors and KMP:
    - i) The Board, on the recommendation of the NRC, shall review and approve the remuneration payable to the Executive Directors of the Company within the overall limits approved by the shareholders.
    - ii) The Board, on the recommendation of the NRC, shall also review and approve the remuneration payable to the KMP of the Company.
    - iii) The remuneration structure to the Executive Directors and KMP shall include the following components:
      - Basic Pay
      - Perquisites and Allowances
      - Stock Options
      - Commission (Applicable in case of Executive Directors)
      - Retiral benefits
  - B. Remuneration to Non-Executive Directors:
    - i) The Board, on the recommendation of the NRC, shall review and approve the remuneration payable to the Non-Executive Directors of the Company within the overall limits approved by the shareholders.
    - Non-Executive Directors shall be entitled to sitting fees for attending the meetings of the Board and the Committees thereof. The Non-Executive and Independent Directors shall also be entitled to remuneration by way of commission in addition to the sitting fees.
  - C. Remuneration to Senior Employees:

Employees shall be assigned grades according to their qualifications and work experience, competencies as well as their roles and responsibilities in the organisation. Individual remuneration shall be determined within the appropriate grade and shall be based on various factors such as job profile, skill sets, seniority, experience and prevailing remuneration levels for equivalent jobs.

The remuneration policy is directed towards rewarding performance, based on review of achievements

on a periodical basis. The remuneration policy is in consonance with the existing industry practice.

## **5. REMUNERATION OF DIRECTORS**

# (a) All pecuniary relationship or transactions of the Non-Executive Directors vis-à-vis the listed entity:

There have been no materially significant related party transactions, pecuniary transactions or relationships between the Company and its Non-Executive Directors that may have potential conflict with the interests of the Company at large.

#### (b) Disclosures with respect to remuneration:

All elements of remuneration package of individual directors summarized under major groups, such as salary, benefits, bonuses, stock options, pension etc.;

#### **Executive & Whole-Time Directors**

The Nomination and Remuneration Committee of the Directors is authorized to decide the remuneration of the Whole-Time Directors, subject to the approval of Members, if required. The remuneration structure of the Company comprises salary/remuneration, perquisites & Allowances etc. The nature of employment of all executive and whole-time directors is contractual as per the Company's policy.

The Company have two whole-time Directors on its Board, who are eligible to draw remuneration as per the Board and Shareholder's approval. However, Mr. Arpit J. Vyas, Global Managing Director has decided not to draw any remuneration from the Company and accordingly no remuneration including any allowances and/or performance linked Bonus/Commission was paid to him during financial year 2022-23.

The details of remuneration paid to Managing and Whole-Time Directors during the year 2022-23 are as follows:

					(₹ In Lakhs)
	me & Designation of the rector	Salary/ Remuneration (p.a.)	Perquisites & Allowances	Performance Linked/Bonus/ Commission	Stock Options
1.	Mrs. Deohooti J. Vyas, Whole-time Director	120	Nil	Nil	Nil
2.	Mr. Arpit J. Vyas, Global Managing Director	Nil	Nil	Nil	Nil

Apart from remuneration details mentioned above of the Company, Mr. Arpit J. Vyas, Global Managing Director of the Company has received remuneration as a Director from one Foreign wholly owned subsidiary companies namely CARBOGEN AMCIS AG., Switzerland for an amount of CHF 6,31,750 (equivalent to ₹ 5,32,18,936/-) per annum.

### Terms of Appointment of Directors

As required under Regulation 36(3) of SEBI (LODR) Regulations, 2015, particulars of Directors seeking appointment/reappointment are given in Notice of the 16<sup>th</sup> Annual General Meeting.

Terms of Appointment of the Managing and Wholetime Directors as per the resolutions passed by Board and Shareholders are as under:

#### I. Executive Directors

#### 1. Mrs. Deohooti J. Vyas, Whole-Time Director

**Tenure:** 5 (Five) Years w.e.f. 3<sup>rd</sup> September, 2021. The period of office of Mrs. Deohooti J. Vyas shall be liable to determination by retirement of Director by rotation.

**Remuneration:** Subject to overall limit on remuneration payable to all Managerial Personnel taken together, as laid down in the Companies Act, 2013, read with Schedule V thereto, Mrs. Deohooti J. Vyas shall be paid ₹ 15.00 Lakhs (Rupees Fifteen Lakhs only) per month and

the above remuneration payable to her may comprise salary, allowances and perquisites etc. as may be determined by the Board of Directors from time to time and may be payable monthly or otherwise provided that the perquisites shall be evaluated as per Income Tax Act and Rules wherever applicable. The remuneration for a part of the year shall be computed on pro-rata basis. The Board of Directors of the Company is authorised to increase or revise the remuneration of Mrs. Deohooti J. Vyas subject to maximum remuneration of ₹ 20.00 Lakhs (Rupees Twenty Lakhs only) per month, from time to time during the tenure of said five years.

**Sitting Fees:** Mrs. Deohooti J. Vyas shall not be entitled to any sitting fees.

**Note:** Shareholders of the Company has also approved the remuneration of Mrs. Deohooti J. Vyas by way of special resolution as required under Regulation 17(6)(e) of SEBI (LODR) (Amendment) Regulations, 2018 in their Annual General Meeting held on 19<sup>th</sup> July, 2021.

#### 2. Mr. Arpit J. Vyas, Global Managing Director

**Tenure:** 5 (Five) Years w.e.f. 1<sup>st</sup> June, 2019. The period of office of Mr. Arpit J. Vyas shall be liable to determination by retirement of Director by rotation.

**Remuneration:** Subject to overall limit on remuneration payable to all Managerial Personnel taken together, as

laid down in the Companies Act, 2013, read with Schedule V thereto, Mr. Arpit J. Vyas shall be paid ₹ 15.00 Lakhs (Rupees Fifteen Lakhs only) per month and the above remuneration payable to him may comprise salary, allowances and perquisites, etc. as may be determined by the Board of Directors from time to time and may be payable monthly or otherwise provided that the perquisites shall be evaluated as per Income Tax Act and Rules wherever applicable. The remuneration for a part of the year shall be computed on pro-rata basis. The Board of Directors of the Company is authorised to increase or revise the remuneration of Mr. Arpit J. Vyas subject to maximum remuneration of ₹ 20.00 Lakhs (Rupees Twenty Lakhs only) per month, from time to time during the tenure of said five years.

**Sitting Fees:** Mr. Arpit J. Vyas shall not be entitled to any sitting fees.

#### Note:

- Shareholders of the Company has also approved the remuneration of Mr. Arpit Vyas by way of special resolution as required under Regulation 17(6)(e) of SEBI (LODR) (Amendment) Regulations, 2018 in their Annual General Meeting held on 24<sup>th</sup> September, 2019.
- (ii) Upon recommendation of the Nomination and Remuneration Committee, the Board of Directors of the Company at its meeting held on 9<sup>th</sup> August, 2023 has re-appointed Mr. A. J. Vyas as Global Managing Director of the Company for a further period of five years w.e.f. 1<sup>st</sup> June, 2024, subject to approval of members at the General Meeting. For this purpose, an Special Resolution is being proposed in the Notice of this Annual General Meeting.

#### II. Non-Executive & Independent Directors

On 20<sup>th</sup> September, 2018 by passing a special resolution as such, Members of the Company given their consent and authorized Board of Directors for payment of commission to Non-Executive Director(s) as may be determined by the Board of Directors for each such Non-Executive Director for each financial year starting from FY ending on 31<sup>st</sup> March, 2019 upto and including financial year ending on 31<sup>st</sup> March, 2023 to be calculated in accordance with the provisions of Section 198 of the Companies Act, 2013 and distributed between such Non-Executive Director(s) and in such a manner as the Board of Directors may from time to time determine within the maximum limit of 1% of net profits of the Company, which shall be in addition to the sitting fees being paid by the Company to all the Non-Executive Directors for attending the Board/Committee meetings of the Company.

As per amended Section 149(9) and Section 197 including Schedule V of the Companies Act, 2013 allow the Non-Executive Directors to take remuneration in case of no profit or inadequate profit based on limits laid down in Table A of Section II of Part II of Schedule V. As per the said changes, in accordance with Schedule V of the Companies Act, 2013 the Company can pay remuneration to Non-Executive Directors including an independent director, if a Company fails to make profits or makes inadequate profits in a financial year on the basis of effective capital as on the end of financial year. Accordingly, since in FY 2020-21 the Company had loss and the Company has passed Special Resolution in Annual General Meeting held on 19<sup>th</sup> July, 2021 for payment of remuneration to Non-Executive Directors including an independent director upto and inclusive of financial year ending on 31<sup>st</sup> March, 2023 in case of no profit or inadequate profit in terms of limits laid down in Table A of Section II of Part II of Schedule V and also amended the Remuneration Policy as per the amendment.

For the FY 2022-23, the Company has incurred loss, however pursuant to special resolution passed on 19<sup>th</sup> July, 2021 Company has paid remuneration by way of commission to Independent Directors within the limits prescribed in Section II of Part II of Schedule V of the Companies Act, 2013.

## Commission & Sitting fees to Non-Executive Directors & Independent Directors

The details of payment of commission and sitting fees paid to Non-Executive & Independent Directors for the FY 2022-23 are as under:

			(₹ In Lakhs)
Sr. No.	Name of Director	Commission	Sitting Fees
1.	Mr. Sanjay S. Majmudar	15.00	3.80
2.	Mr. Ashok C. Gandhi	11.00	3.20
3.	Mr. Subir Kumar Das	11.00	2.40
4.	Mr. Rajendra S. Shah	8.00	1.00
5.	Ms. Maitri K. Mehta	8.00	1.40

The Company also reimburses out of pocket expenses incurred by the Directors, if any, for attending Board & Committee meetings.

**Note:** Since the shareholder's approval for payment of Commission to Non-Executive Directors including an independent director are upto and inclusive of financial year ending on 31<sup>st</sup> March, 2023 and on recommendation of the Nomination and Remuneration Committee, the Board of Directors of the Company at its meeting held on 9<sup>th</sup> August, 2023 has approved payment of remuneration to Non-Executive Directors including an independent director upto and inclusive of financial year ending on 31<sup>st</sup> March, 2027 in case of no profit or inadequate profit in terms of limits laid down in Table A of Section II of Part II of Schedule V, subject to approval of members at the General Meeting. For this purpose, a Special Resolution is being proposed in the Notice of this Annual General Meeting.

## III. Non-Executive & Non-Independent Director Mr. Janmejay R. Vyas, Chairman

Terms of remuneration of Mr. Janmejay R. Vyas as approved by the Shareholders are as under:

**Remuneration:** In the 12<sup>th</sup> Annual General Meeting held on 24<sup>th</sup> September, 2019, the members of the Company had granted their approval for payment of remuneration to Mr. Janmejay R. Vyas, Director of the Company, for the professional services availed/to be availed by the Company w.e.f. 1<sup>st</sup> April, 2019, in such manner and on such other terms, as the Board of Directors (with liberty to the Board of Directors to delegate this power) may, from time to time determine in consultation with Mr. J. R. Vyas, subject to maximum of ₹ 2.00 Crores (Rupees Two Crores only) per annum (excluding any tax incidence applicable upon the Company under the applicable tax laws and the payment of sitting fees, if any). The said approval has been given by the members is ongoing basis i.e. without any reference to specific duration subject to limit of remuneration of ₹ 2.00 Crores per annum and subject to regulation 17(6)(ca) of Listing Regulations.

**Sitting Fees:** Mr. J. R. Vyas shall be entitled to sitting fees. However, during the year 2022-23 voluntarily he has decided not to take any sitting fees for attending all Board and its Committee Meetings.

## Remuneration paid to Mr. J. R. Vyas during the year 2022-23: ₹ 110.00 Lakhs

**Note:** As per Regulation 17(6)(ca) of the SEBI (LODR) Regulations, 2015, the approval of the members of the Company by way of special resolution, giving details of remuneration, is required every year for payment of annual remuneration to single non-executive Director exceeding 50% (fifty percent) of the total annual remuneration payable to all non-executive Directors of the Company. For this purpose, a Special Resolution is being proposed at Item No. 3 in the Notice of this Annual General Meeting.

## (b) Stakeholders' Relationship Committee Meetings:

## 4 (Four) meetings were held during the year 2022-23. The dates on which the Stakeholders' Relationship Committee Meetings were held are: 10<sup>th</sup> May, 2022, 9<sup>th</sup> August, 2022, 11<sup>th</sup> November, 2022 and 10<sup>th</sup> February, 2023.

Names of the members of the Committee, their Attendance in the Stakeholders' Relationship Committee Meetings, % of attendance during the year 2022-23 is given below:

Name of Member	No. of Stakeholders Relationship Committee Meeting held & attended during 2022-23			Total attended	% of attendance	
	10.05.2022 (1)	09.08.2022 (2)	11.11.2022 (3)	10.02.2023 (4)		
Mr. Sanjay S. Majmudar	2	2	2	2	4	100
Mr. Ashok C. Gandhi	2	2	2	2	4	100
Mr. Janmejay R. Vyas	<u>.</u>	2	×	60 1	3	75

## (c) Stock Option

The Company has not granted any stock options to its Directors.

The Criteria of making payment to Non-Executive Directors is placed on the website of the Company at <u>www.imdcal.com</u>.

## 6. STAKEHOLDERS RELATIONSHIP COMMITTEE

## (a) Composition

The Company has constituted Stakeholders Relationship Committee on 17th March, 2017. The constitution, composition and functioning of the Stakeholders Relationship Committee also meets the requirements of Section 178 of the Companies Act, 2013 and Regulation 20 of SEBI (LODR) Regulations, 2015. The Committee specifically looks into issues relating to various aspects of shareholders, inter alia, share related matters and redressal of grievances of Security holders. The Committee comprises 3 (three) directors and committee functions under the Chairmanship of an Independent Director. The present composition of the Stakeholders Relationship Committee during the financial year 2022-23 is as follow:

Name	Designation	Category
Mr. Sanjay S. Majmudar	Chairman	Non-Executive and Independent Director
Mr. Ashok C. Gandhi	Member	Non-Executive and Independent Director
Mr. Janmejay R. Vyas	Member	Non-Executive Director and Non-Independent Director

🚨 - Attended in person

**\*** - Attended through Video Conference

× - Leave of Absence

Mr. Sanjay S. Majmudar, Chairman of Stakeholders' Relationship Committee of the Company, attended the last Annual General Meeting held on 29th September, 2022.

#### (c) Terms of reference, Role and Powers

The Company has adopted terms of reference and role of Stakeholders Relationship Committee as per Section 178 of the Companies Act, 2013 and Regulation 20 read with Part D of Schedule II of SEBI (LODR) Regulations, 2015

#### **Role of Stakeholders Relationship Committee:**

- Resolving the grievances of the security holders 1 of the Company including complaints related to transfer/transmission of shares, non-receipt of annual report, non-receipt of declared dividends, issue of new/duplicate certificates, general meetings etc.
- Review of measures taken for effective exercise of 2 voting rights by shareholders.
- 3. Review of adherence to the service standards adopted by the Company in respect of various services being rendered by the Registrar & Share Transfer Agent.

Review of the various measures and initiatives 4. taken by the Company for reducing the quantum of unclaimed dividends and ensuring timely receipt of dividend warrants/annual reports/statutory notices by the shareholders of the Company.

#### (d) Other Information

To expedite the process of share transfer, transmission, split, consolidation, rematerialization and dematerialization etc. of securities of the Company, the Board of Directors has delegated the powers of approving the same to the Company's RTA namely Link Intime India Pvt. Ltd., Mumbai under the supervision and control of the Company Secretary/Compliance Officer of the Company, who is placing a summary statement of transfer/ transmission, etc. of securities of the Company at the meetings of the said Committee.

#### Name, Designation and address of the Compliance Officer

Ms. Shrima Dave, Company Secretary Dishman Carbogen Amcis Ltd. Dishman Corporate House, Iscon - Bopal Road, Ambli, Ahmedabad - 380 058 Tel. No.: 02717-420102/124 Email: grievance@imdcal.com

The Company has designated the email id (grievance@imdcal.com) for grievances redressal and registering complaints by investor.

#### Quarter-wise Summary of Investors Complaints received and resolved during the Financial Year 2022-23.

Quarter-wise Summary of Investors' Complaints received and resolved					
Quarter Period		Opening	Received	Resolved	Pending
From	То				
01/04/2022	30/06/2022	3	NIL	3	NIL
01/07/2022	30/09/2022	NIL	2	2	NIL
01/10/2022	31/12/2022	NIL	NIL	NIL	NIL
01/01/2023	31/03/2023	NIL	NIL	NIL	NIL

#### (e) Non-receipt/Unclaimed dividends

In case of non-receipt of dividend or request for unclaimed dividend including interim dividend for the FY 2016-17 till FY 2018-19, shareholders are requested to write an application on plain paper to the Company at following address or send request letter at the e-mail id mentioned below:

Company Secretary/Compliance Officer, Dishman Carbogen Amcis Ltd. Dishman Corporate House, Iscon – Bopal Road, Ambli, Ahmedabad - 380 058 Contact No.: 02717-420102/124 Email: grievance@imdcal.com

The details of unclaimed dividend amounts to sub section (2) of Section 125 read with Rule 8 of Investor Education and Protection Fund Authority (Accounting, Audit, Transfer and Refund) Rules, 2016 of the Companies Act, 2013, is available on the Company's website: www.imdcal.com.

#### (f) Amount Transferred to IEPF Account

As per the provision of Section 124(5) and Section 125 of the Companies Act, 2013, the Company is required to transfer the unclaimed Dividends, remaining unclaimed and unpaid for a period of seven years from the due date to the Investor Education and Protection Fund (IEPF) set up by the Central Government. As the dividend declared in years 2014-15 (final dividend

declared) and 2015-16 (Interim dividend declared), the seven years completed on 28<sup>th</sup> October, 2022 and 9<sup>th</sup> April, 2023 respectively, the Company has transferred the unpaid or unclaimed dividend amount for the financial years 2014-15 and 2015-16, to the IEPF on 17<sup>th</sup> November, 2022 and 26<sup>th</sup> April, 2023 respectively.

As a part of good Corporate Governance, the Company has sent reminder letters/e-mails to the shareholders whose dividend has not been claimed/encashed for seven years to claim their unclaimed amount before due date through Inland Letters whose e-mail ids are not registered with the Depository/RTA and through e-mails whose e-mail ids are registered with the Depository/RTA.

## (g) Due Date for transfer of Unclaimed and Unpaid Dividend and shares in respect of which dividend is unpaid or has not been claimed by the shareholders for seven consecutive years or more to the IEPF in respect of dividend declared by erstwhile Dishman Pharmaceuticals and Chemicals Ltd. ("DPCL") and the Company

Dividend for the Financial Year	Dividend Declaration Date	Proposed due date for transfer of Unclaimed and Unpaid Dividend amount and shares to the IEPF	Year wise amount of unpaid/unclaimed dividend lying in the unpaid account as on 31/03/2023
2016-17 (Interim Dividend)	13 <sup>th</sup> February, 2017	12 <sup>th</sup> March, 2024	3,06,008.40
2018-19	24 <sup>th</sup> September, 2019	23 <sup>rd</sup> October, 2026	42,293.20

**Note:** No claims will lie against the Company or the IEPF in respect of the said unclaimed amounts and shares when transferred to the IEPF, therefore, shareholders are requested to claim before the aforesaid due dates.

## (h) Details of Unclaimed Shares

As per Regulation 39(4) read with Schedule VI of SEBI (LODR) Regulations, 2015, erstwhile DPCL has one case consists of 500 unclaimed shares which were transferred to the Investor Education and Protection Fund (IEPF) of the Central Government as per Investors Education and Protection Fund Authority (Accounting, Audit, Transfer and Refund) Rules, 2016 by the Company on 27<sup>th</sup> December, 2017.

Further, as the members are aware that as per the Scheme of Merger, erstwhile DPCL, has been merged into Dishman Carbogen Amcis Ltd. (DCAL/the Company), vide order of Hon'ble High Court, Gujarat dated 16<sup>th</sup> December, 2016. Pursuant to the Scheme of arrangement and amalgamation, on 6<sup>th</sup> June, 2017, the Company has issued and allotted 16,13,94,272 equity shares of ₹ 2/- each, as fully paid-up equity shares to the shareholders of erstwhile DPCL in the ratio of 1 (one) share of the Company for every 1 (one) share held in erstwhile DPCL to those shareholders whose names appear in the Register of Members/List of Beneficial owners as on the Record Date.

Pursuant to the said Scheme, when the Company has sent physical shares certificate to the shareholders who holds shares in physical mode, some of them were returned undelivered by the Postal Authorities. Also, when the Corporate Action for the allotment of shares was carried out through National Security Depository Limited and Central Depository Services Limited for crediting the equity shares allotted pursuant to the Scheme, various technical errors such as Incorrect Demat Account Number, Incorrect order of the names etc. were found. Thereafter, the Company has allotted and issued physical shares certificate against their old shares and the Company has dispatched the new shares certificate for their equity shares at their registered address. However, some of the share certificate(s) of the Company sent to them at their registered address has been returned undelivered by the Postal Authorities. Hence, there were 5 (five) shares certificates comprising of 183 equity shares of 7/2 each allotted to 5 (five) shareholders were returned undelivered to the RTA i.e. Link Intime India Private Limited, due to incorrect address or for some other reason

As per Regulation 39(4) read with Schedule VI of SEBI (LODR) Regulations, 2015, the Company had sent four reminders vide letter dated 7<sup>th</sup> December, 2020, 24<sup>th</sup> December, 2020, 13<sup>th</sup> January, 2021 and 16<sup>th</sup> February, 2021 on 8<sup>th</sup> December, 2020, 24<sup>th</sup> December, 2020, 13<sup>th</sup> January, 2021 and 16<sup>th</sup> February, 2021 respectively to the unclaimed shareholders to claim their shares certificate. Also, the Company has published Newspaper Advertisement as a part of good corporate governance on 18<sup>th</sup> March, 2021 regarding the same. As a result, 143 equity shares were remained unclaimed of 4 (four) shareholders.

Thus, the status of unclaimed physical shares as of date is as under:

Particulars	Aggregate at the beginning of the year	Approached the Company for transfer of shares from suspense account during the year	To whom shares were transferred from suspense account during the year	Number of shares transferred to IEPF of the Central Government during the year	Aggregate at the end of the year
No. of outstanding Shareholders	4	NIL	NIL	NIL	4
No. of outstanding unclaimed shares	143	NIL	NIL	NIL	143

As per Regulation 39(4) read with Schedule VI of SEBI (LODR) Regulations, 2015, Company has opened Separate Demat Suspense Account with the Depository Participant namely JM Financial Services Limited, 7<sup>th</sup> Floor, Cnergy, Appasaheb Marathe Marg, Prabhadevi Mumbai – 400025, Maharashtra and transferred the outstanding 143 unclaimed shares to the said Account and voting rights relating to these shares shall remain frozen till the rightful owner of such shares claim the shares.

#### Shares transferred to IEPF during the year

Pursuant to the said IEPF Rules, the Equity shares in respect of which dividend has not been claimed/ encashed for seven or more consecutive years is require to transfer to the Investor Education and Protection Fund (IEPF) of the Central Government. In this regard, during the Financial Year 2022-23, after completing necessary procedure prescribed in the said IEPF Rules, the Company had transferred 3257 equity shares pertaining to Financial Year 2014-15 and 4427 equity shares pertaining to Financial Year 2015-16 aggregating to 7684 equity shares to the IEPF pursuant to Section 124 (6) of the Companies Act, 2013 read with Rule 6 of the IEPF Rules. The details of such Shareholders are available at the website of the Company at www. imdcal.com. The voting rights on the shares transferred to IEPF shall remain frozen till the rightful owner claims the shares. Please note that once such shares are transferred to the IEPF, the same can be claimed from the IEPF Authority as per the procedure prescribed under the Rules.

## 7. CORPORATE SOCIAL RESPONSIBILITY (CSR) COMMITTEE

#### (a) Constitution & Composition of CSR Committee

The Company has constituted CSR Committee on 17<sup>th</sup> March, 2017 as required under Section 135 of the Companies Act, 2013 and rules framed there under.

The composition of the CSR Committee is given below:

Name	Designation	Category
Vyas		Non-Executive and Non-Independent Director
Mr. Arpit J. Vyas	Member	Non-Independent Director
Mr. Sanjay S. Majmudar	Member	Independent Director

The Committee's constitution and terms of reference meet with the requirements of the Companies Act, 2013, as amended from time to time.

#### (b) Corporate Social Responsibility (CSR) Committee Meetings:

During the year under review, CSR Committee Meeting was held through video conferencing/other auditvisual mode on 10<sup>th</sup> May, 2022 where all members were present. The Committee has also passed circular resolutions on 18<sup>th</sup> November, 2022.

## (c) Terms of reference of the Committee, *inter alia*, includes the following:

- To formulate and recommend to the Board, a Corporate Social Responsibility Policy which shall indicate the activities to be undertaken by the Company as specified in Schedule VII of the Companies Act, 2013 and rules made there under.
- 2. To recommend the amount of expenditure to be incurred on the CSR activities.
- 3. To monitor the implementation of framework of CSR Policy.
- 4. To carry out any other function as is mandated by the Board from time to time and/or enforced by any statutory notification, amendment or modification as may be applicable or as may be necessary or

### Dishman Carbogen Amcis Limited / Annual Report 2022-23

appropriate for performance of its duties.

## (d) CSR Policy

Your Company has formulated a CSR Policy, which is uploaded on the Company's website <u>www.imdcal.com</u>.

## 8. RISK MANAGEMENT COMMITTEE

#### (a) Composition

The Company has constituted Risk Management Committee on 23<sup>rd</sup> January, 2019 pursuant to the SEBI Notification No. SEBI/LAD-NRO/GN/2018/10 dated 9<sup>th</sup> may, 2018 read with Regulation 21 of SEBI (LODR) Regulations, 2015. The constitution, composition and functioning of the Risk Management Committee also meets the requirements of Regulation 21 of SEBI (LODR) Regulations, 2015.

Further, with the introduction of SEBI Notification No. SEBI/LAD-NRO/GN/2021/22 dated 5<sup>th</sup> May, 2021 read with amended Regulation 21 of SEBI (LODR) Regulations, 2015, the Company has revised the composition of the Committee.

The composition of the Risk Management Committee during the financial year 2022-23 is as follow:

Name	Designation	Category
Mr. Janmejay R. Vyas	Chairman	Non-Executive and Non-independent Director
Mr. Arpit J. Vyas	Member	Executive Director
Mr. Harshil R. Dalal	Member	Global CFO
Mr. Sanjay S. Majmudar	Member	Non-Executive and Independent Director

Terms of reference of the Risk Management Committee include oversight of risk management performed by the executive management; Reviewing the Corporate Risk Management Policy and framework within the local legal requirements; Reviewing risks and evaluate treatment including initiating mitigation actions and ownerships as per a predefined cycle; defining framework for identification, assessment, monitoring, mitigation and reporting of risks; to monitor and review the risk management plan including Cyber security and also include those specified under the Regulation 21 of SEBI (LODR) Regulations, 2015.

With the introduction of SEBI Notification No. SEBI/ LAD-NRO/GN/2021/22 dated 5<sup>th</sup> May, 2021 amending SEBI (LODR) Regulations, 2015 which will be effective from different dates in phase manner, role of the risk management committee has been set out in Paragraph C of Part D of Schedule II of SEBI (LODR) Regulations, 2015 and delegated a power to seek information from any employee, obtain outside legal or other professional advice and secure attendance of outsiders with relevant expertise, if it considers necessary. Accordingly, the Company had revised the role and power of Risk Management Committee in the meeting of Board of Directors held on 11<sup>th</sup> May, 2021.

The Committee reviews the information as listed under Regulation 21 of SEBI (LODR) Regulations, 2015 read with Schedule II Part D (C) as amended from time to time.

## (c) Meetings and attendance

2 (Two) Risk Management Committee ("RMC") Meetings were held during the year 2022-23. The dates on which the RMC Meetings were held are: 27<sup>th</sup> July, 2022 and 23<sup>rd</sup> January, 2023.

### (b) Terms of Reference

Names of the members of the Committee, their Attendance in the RMC Meetings, % of attendance during the year 2022-23 is given below:

Name of Member	No. of Risk Manag Meeting held & atter		Total attended	% of attendance	
	27.07.2022 (1)	27.07.2022 (1) 23.01.2023 (2)			
Mr. Janmejay R. Vyas	2	2	2	100	
Mr. Arpit J. Vyas	2	2	2	100	
Mr. Harshil R. Dalal	2	2	2	100	
Mr. Sanjay S. Majmudar	2	2	2	100	

## 🙎 - Attended in person

The Audit Committee and Board shall also periodically oversee and review the Risk Management System and compliance thereto.

## 9. SENIOR MANAGEMENT:

Pursuant to the provisions of Regulation 16(1)(d) of SEBI (LODR) Regulations, 2015, the Senior Management of the Company as on 31<sup>st</sup> March, 2023 are i) Ms. Aditi Vyas, Management Representative (Technical Services); ii) Ms. Mansi Vyas, Management Representative (Finance); iii) Mr. Harshil R. Dalal, Global Chief Financial Officer; iv) Mr. Paolo Armanino, Chief Operating Officer; v) Mr. Anand C. Joshi, Senior Vice President (Finance & Accounts); vi)Mr.KalpeshJoshi,VicePresident(SupplyChainManagement);vii)Mr.NileshDeshmukh,VicePresident(HR&Support); viii) Mr. Pawan Kumar, Vice President (Quality); ix) Mr. Sanjeev Jain, Vice President (IT & Communication); x) Mr. Sunny Joseph, Vice President (Commercial) and xi) Ms. Shrima Dave, Company Secretary.

There was no change in Senior Management of the Company since the close of previous financial year.

## **10. INFORMATION ABOUT GENERAL BODY MEETINGS:**

## (a) Annual General Meeting

Details of Venue, Date and Time of the Last Three Annual General Meetings are as follows:

Year	Venue	Date	Time
2019-2020	Meeting conducted through Video Conferencing (VC)/ Other Audio-Visual Means (OAVM) as per MCA and SEBI Circulars	28/09/2020	01:00 p.m.
2020-2021	Meeting conducted through Video Conferencing (VC)/ Other Audio-Visual Means (OAVM) as per MCA and SEBI Circulars	19/07/2021	03:00 p.m.
2021-2022	Meeting conducted through Video Conferencing (VC)/ Other Audio-Visual Means (OAVM) as per MCA and SEBI Circulars	29/09/2022	03:00 p.m.

#### (b) Special Resolution (without postal ballot) passed at the Last Three AGM

Year	Date of AGM	No. of Resolutions Passed	Particulars
2019-20	28/09/2020	2	<ul> <li>Re-appointment of Mrs. Deohooti J. Vyas (DIN: 00004876) as a Whole-time Director for a term of 5 (five) consecutive years effective from 3<sup>rd</sup> September, 2021 up to 2<sup>nd</sup> September, 2026.</li> </ul>
			<ul> <li>Payment of remuneration to Mr. Janmejay R. Vyas (DIN: – 00004730), Director of the Company for rendering professional service to the Company.</li> </ul>
2020-21	19/07/2021	9	<ul> <li>Appointment of M/s. T R Chadha &amp; Co. LLP (FRN. 006711N/ N500028) as a Statutory Auditor in the place of retiring joint statutory auditors viz. M/s. V D Shukla &amp; Co. LLP (FRN.110240W) and M/s. Haribhakti &amp; Co. LLP (FRN.103523W/W100048) and fix their remuneration.</li> </ul>
			<ul> <li>Payment of remuneration to Mr. Janmejay R. Vyas (DIN: – 00004730), Director of the Company for rendering professional service to the Company.</li> </ul>
			• Payment of remuneration to Executive Director viz. Mrs. Deohooti J. Vyas (DIN: 00004876), who is Promoter in excess of threshold limits as per Regulation 17(6)(e) of SEBI (Listing Obligations and Disclosure Requirements) Regulations, 2015.
			• The continuation of payment of remuneration to Non-Executive Directors of the Company even in case of absence or inadequacy of profit in view of the amendment in Section 197(3) of the Companies Act, 2013 introduced by the Companies (Amendment) Act, 2020 read with Table A of Section II of Part II of Schedule V as notified on 18 <sup>th</sup> March, 2021.
			<ul> <li>Approval of Dishman Carbogen Amcis Limited - Employee Stock Option Plan 2021.</li> </ul>

Year	Date of AGM	No. of Resolutions Passed	Particulars
			• Approval for extension Dishman Carbogen Amcis Limited - Employee Stock Option Plan 2021 ("DCAL ESOP 2021") to the employees of the existing and future subsidiary Company(ies) of the Company in India or outside India.
			Approval of Implementation of Dishman Carbogen Amcis     Limited - Employee Stock Option Plan 2021 through Trust route.
			<ul> <li>Approval for acquisition of equity shares from secondary market through Trust route for implementation of Dishman Carbogen Amcis Limited - Employee Stock Option Plan 2021.</li> </ul>
			<ul> <li>For approval of provisions of money to the ESOP Trust by the Company for purchase its own shares for Dishman Carbogen Amcis Limited - Employee Stock Option Plan 2021.</li> </ul>
2021-22	29/09/2022	1	<ul> <li>Payment of remuneration to Mr. Janmejay R. Vyas (DIN: – 00004730), Director of the Company for rendering professional service to the Company.</li> </ul>

#### (c) Postal Ballot Resolutions

The Company did not pass any special resolution through Postal Ballot during the last year.

## (d) Whether any resolution is proposed to be conducted through postal ballot

No Special resolution is proposed to be conducted through postal ballot.

### **11. MEANS OF COMMUNICATION**

#### (a) Financial Results

The Company regularly intimates quarterly unaudited as well as yearly audited financial results to the stock exchanges, immediately after the same are taken on record by the Board.

## (b) Newspapers wherein results normally published

Results are normally published in Indian Express (English edition) and in Financial Express (Gujarati edition). These are not sent individually to the shareholders.

#### (c) Website, News Releases, Presentation etc.

The website of the Company i.e. www.imdcal.com contains a separate and dedicated "Investors Relations" section to serve shareholders, by giving complete information pertaining to the Company's business, the Board of Directors and its Committees, official news releases, annual reports along with supporting documents, financial results including subsidiaries financials, stock exchange disclosures and compliances such as shareholding pattern, corporate governance report and press releases, Notice of the Board and General Meetings, contact details of Registrar and share Transfer Agents, contact information of the designated officials of the Company who are responsible for assisting and handling investor grievances, details of unclaimed or unpaid dividend and Investor Education and Protection Fund ('IEPF') related information, amongst others. These are made available on the website in a user-friendly.

The Company had meetings with and made presentations to the institutional investors and analysts during the year and intimation about analysts/Investor meet and the presentation made to analysts and investors are uploaded on the website of the Company. Also, Recordings and transcripts of Con-call made with institutional investors and analysts are made available on website of the Company thereafter.

## NSE Electronic Application Processing System (NEAPS) and new Digital Portal of NSE

The NEAPS and new Digital Portal of NSE are web based applications designed by National Stock Exchange of India Ltd. (NSE) for corporates. The Shareholding Pattern, Financial Result, Corporate Governance Report and all the intimation/disclosures of the Company are also filed electronically on NEAPS and new Digital Portal of NSE.

#### **BSE Listing Center**

BSE Limited has also launched a web based system for corporates to make their periodic submission of compliances online. Your Company is also filing the Shareholding Pattern, Financial Result, Corporate Governance Report and all the intimation/disclosures through the BSE Listing Center.

#### Processing of investor complaints in SEBI Complaints Redress System (SCORES)

SEBI has commenced processing of investor complaints in a centralized web based complaints redress system "SCORES". By this facility investors can file their complaints online and also view online movement of their complaints. The salient features of this system are: Centralised database of all complaints, online upload of Action Taken Reports (ATRs) by the concerned companies and online viewing by investors of action taken on the complaint and its current status.

#### **Price Sensitive Information**

All price sensitive information and announcements are communicated immediately after the Board decisions to the Stock Exchanges, where the Company's shares and Debentures are listed, for dissemination to the Shareholders and Debenture holders. The said information are also uploaded on the Company's website.

## **12. OTHER DISCLOSURES:**

#### (a) Disclosures on materially significant related party transactions that may have potential conflict with the interests of the Company at large

There were no materially significant related party transactions that may have potential conflict with the interests of the Company.

#### (b) Details of non-compliance by the Company, penalties, strictures imposed on the listed entity by stock exchange(s) or the board or any statutory authority, on any matter related to capital markets, during the last three years

Your Company has complied with all the requirements of regulatory authorities. No penalty/strictures were imposed on the Company by stock exchanges or SEBI or any statutory authority on any matter related to capital market.

#### (c) Vigil Mechanism/Whistleblower Policy

The Company has adopted the Whistleblower Policy and has established the necessary vigil mechanism for stakeholders, including individual employees and their representative bodies and directors to report concerns about illegal or unethical practices, unethical behavior, actual or suspect fraud or violation of Code of Conduct. It also provides adequate safeguard against the victimization of employees who avail of the mechanism and allows direct access to the Chairman of the Audit Committee. No person has been denied access to the Chairman of Audit Committee. The said policy is uploaded on the Company's website <u>www.imdcal.com</u>.

#### (d) Material Subsidiary

Company has Seven Material Subsidiary Companies i.e. (i) CARBOGEN AMCIS AG.; (ii) Dishman CARBOGEN AMCIS (Europe) Ltd.; (iii) CARBOGEN AMCIS Holding AG; (iv) CARBOGEN AMCIS B.V.; (v) Dishman Carbogen Amcis (Singapore) Pte. Ltd.; (vi) CARBOGEN AMCIS Specialities AG and (vii) CARBOGEN AMCIS Innovations AG whose income or net worth exceeds 10% of the consolidated income or net worth respectively, of the Company and its subsidiaries in the immediately preceding accounting year. The Company has complied with all compliances related to its Material Subsidiary.

The Company does not have any Unlisted Material Indian Subsidiary.

The Company has policy for determining "Material Subsidiary" which is uploaded on the website of the Company on <a href="https://www.imdcal.com/images/files/lnvestor-Relations/Policies%200f%20Dishman%20">https://www.imdcal.com/images/files/lnvestor-Relations/Policies%200f%20Dishman%20</a> Carbogen%20Amcis%20Limited/Policy%20for%20</a> Determining%20Material%20Subsidiary.pdf

# Details of material subsidiaries of the listed entity As on 31<sup>st</sup> March, 2023; including the date and place of incorporation and the name and date of appointment of the statutory auditors of such subsidiaries:

Name of Material Subsidiaries	Nature of Subsidiary	Date of Incorporation	Place of Incorporation	Name of the Statutory Auditors	Date of appointment of the Statutory Auditors			
Dishman CARBOGEN AMCIS (Europe) Limited	Wholly-owned subsidiary	15.07.1997	United Kingdom	MHA MacIntyre Hudson	21.02.2017			
CARBOGEN AMCIS Holding AG	Wholly-owned subsidiary	08.08.2006	Switzerland	Ernst & Young AG, Aarau	01.04.2019			
CARBOGEN AMCIS AG	Wholly-owned subsidiary	11.02.1982 (Acquired on 22.08.2006)	Switzerland	Ernst & Young AG, Aarau	13.11.2019			
CARBOGEN AMCIS Speciality AG	Wholly-owned subsidiary	26.09.2019	Switzerland	Ernst & Young AG, Aarau	01.04.2019			
CARBOGEN Amcis B. V.	Wholly-owned subsidiary	20.03.1981 (Acquired on 08.11.2007)	The Netherlands	Elysee Accountants	04.01.2018			
CARBOGEN AMCIS Innovations AG	Wholly-owned subsidiary	26.09.2019	Switzerland	Ernst & Young AG, Aarau	01.04.2019			
Dishman CARBOGEN AMCIS (Singapore) Pte Ltd.	Wholly-owned subsidiary	13.07.2016	Singapore	TT Assurance PAC, Singapore	25.03.2021			

## (e) Basis of Related Party Transaction

There are no materially significant related party transactions i.e. transactions of the Company of material nature, with its promoters, the directors or the management, their subsidiaries or relatives etc., that may have potential conflict with the interests of Company at large in the financial year 2022-23. Related party transaction during the year have been disclosed vide note no. 31 of notes on financial statement as per requirement of Ind AS 24 on related party disclosure issued by ICAI.

These transactions are not likely to conflict with the interest of the Company at large. All significant transaction with related parties is placed before audit committee periodically.

Also, transactions of the Company with entity belonging to the promoter group which hold(s) 10% or more shareholding in the listed entity i.e. Adimans Technologies LLP, during the year under review has been disclosed in note no. 31 of notes on financial statement.

The Board has approved a policy of materiality of related party transactions which is uploaded on the website of the Company <u>https://www.imdcal.com/images/files/Investor-Relations/Policies%20</u> of%20Dishman%20Carbogen%20Amcis%20Limited/ Policy%20on%20materiality%20of%20Related%20 Party%20Transactions%20and%20on%20dealing%20 with%20Related%20Party%20Transactions.pdf

The Company's major related party transactions are generally with its wholly owned subsidiaries. The related party transactions are entered into based on considerations of various business exigencies such as synergy in operations, sectoral specialization and the Company's long-term strategy for sectoral investments, optimization of market share, profitability, legal requirements, liquidity and capital resources of subsidiaries and associates. All related party transactions are negotiated on arms length basis and are intended to further the interests of the Company.

# (f) Details of compliance with the mandatory requirements and extent of compliance with non-mandatory requirements

- Compliance with the Corporate Governance Code The Company has complied with all the mandatory Corporate Governance requirements as well as specified in Regulation 17 to 27 and clause (b) to (i) of sub-regulation (2) of regulation 46 of SEBI (LODR) Regulations, 2015.
- The Company has complied with the requirement of corporate governance report mentioned under sub-para (2) to (10) of Part C of Schedule V of SEBI (LODR) Regulations, 2015.
- Extent of compliance with the non-mandatory requirements and Discretionary Requirements specified in Part E of Schedule II

- o **The Board:** The Company has non-executive Chairperson and allowed to reimbursement of expenses incurred in performance of his duties. However Chairperson of the Company voluntarily decided not to take any sitting fees for attending Board and Committee Meetings as well as any reimbursement for attending the office.
- o **Shareholder's Rights:** Quarterly, Half yearly and yearly financial results including summary of significant events are presently not being sent to the shareholders of the Company. However, quarterly financial results are published in the leading news papers and are also available on the website of the Company.
- Modified Opinion(s) in Audit Report: There is no qualification on Auditor's report on standalone and consolidated financial statement to the shareholder of the Company.
- o **Reporting of Internal Auditor:** The Board has appointed Internal Auditor of the Company. The Internal Auditor of the Company is regularly invited to the Audit Committee meeting and regularly attends the meeting. The Internal Auditors give quarterly presentation on their audit observation to the Audit Committee and they directly report to the Audit Committee.
- Separate posts of Chairperson and the Managing Director or the Chief Executive Officer: Now, the requirement to mandatory separates the positions of Chairperson and Managing Director or CEO, has been made voluntary by the SEBI. However, to ensure enhanced corporate governance practices, the Company has separated the role of Chairman and the Managing Director to create a more balanced governance structure.

The Company has obtained a Certificate from CS Ashok P. Pathak of M/s. Ashok P. Pathak & Co., Company Secretaries, Ahmedabad on compliance of conditions of Corporate Governance requirement as required under Schedule V(E) read with Regulation 34(3) of SEBI (LODR) Regulations, 2015 and has attached the said certificate with the Boards' Report.

## (g) Disclosure of accounting treatment in preparation of Financial Statements

Your Company has followed all relevant Accounting Standards laid down by the Institute of Chartered Accountants of India (ICAI) while preparing financial statement.

## Accounting Impact Pursuant to Scheme of Arrangement and Amalgamation:

As the members are aware that the Hon'ble High Court of Gujarat, vide its order dated 16<sup>th</sup> December, 2016 sanctioned a Scheme of Arrangement and Amalgamation amongst the Company; Dishman Pharmaceuticals and Chemicals Limited (DPCL); Dishman Care Limited (DCL) and their respective shareholders and Creditors ("Scheme") in terms of the provisions of Section 391 to 394 of the Companies Act, 1956. The appointed date for the Scheme was 1st January, 2015. The Scheme has become effective upon filing of certified copy of said order of Hon'ble High Court with the Office of Registrar of Companies, Gujarat/MCA on 17<sup>th</sup> March, 2017.

Accordingly, DPCL as a going concern, stands amalgamated with the Company with effect from the Appointed Date and the amalgamation had been accounted in the year 2016-17 under the "Purchase Method" as per the then prevailing Accounting Standard 14 – Accounting for Amalgamations, as referred to in the Scheme of Amalgamation approved by the Hon'ble High Court, Gujarat, which is different from Ind AS 103 "Business Combinations".

Further, the details of accounting impact pursuant to amalgamation and revision in useful life of Goodwill are provided in the accompanying financial statements vide note no.28A of notes on financial statement.

## (h) MDA

Management Discussion and Analysis Report is set out in a separate section included in this Annual Report and forms part of this Report.

## (i) CEO/CFO Certificate

In compliance of the Regulation 17(8) of SEBI (LODR) Regulations, 2015, the Global Managing Director and Global Chief Financial Officer of the Company give Annual Certification on financial reporting and Internal Control to the Board. As per the requirement of Regulation 33(2)(a) of SEBI (LODR) Regulations, 2015 the Global Managing Director and Global Chief Financial Officer also gives quarterly Certification on financial results while placing the financial results before the Board.

### (j) Risk Management Policy

The Company has framed formal Risk Management framework for risk assessment and risk minimization for Indian operation which is periodically reviewed by the Board of Directors to ensure smooth operations and effective management control. The Audit Committee also reviews the adequacy of the risk management Frame Work of the Company, the key risks associated with the business and measures and steps in place to minimize the same.

## (k) Dividend Distribution Policy

As per the Regulation 43A of SEBI (LODR) Regulations, 2015, top 1000 companies based on market capitalization (calculated as on March 31 of every financial year) are required to formulate Dividend Distribution Policy. The Board has approved the Dividend Distribution Policy in line with said Regulation which is uploaded on the website of the Company <a href="https://imdcal.com/images/files/Investor-Relations/Policies%200f%20Dishman%20">https://imdcal.com/images/files/Investor-Relations/Policies%200f%20Dishman%20</a> Carbogen%20Amcis%20Limited/Dividend%20 <a href="https://images/bittibution%20Policy.pdf">Distribution%20Policy.pdf</a>.

### (I) Other Policies

The Company has also formulated Policy for preservation & Archival of documents as per SEBI (LODR) Regulation, 2015.

## Policy for determining materiality of event and information:

The Board approved policy for determining materiality of event and infomation, as per SEBI (LODR) Regulations, 2015 and made amendment from time to time.

Further, with the introduction of SEBI Notification No. SEBI/LAD-NRO/GN/2023/131 dated 14<sup>th</sup> June, 2023, certain changes relating to the provisions for determination of materiality of events/information and its policy have been made in SEBI (LODR) Regulations, 2015. Accordingly, the Company has revised the said Policy to that extent.

The said policy is available on the website of the Company at: <u>https://imdcal.com/images/files/Investor-Relations/Policies%20of%20Dishman%20Carbogen%20</u> Amcis%20Limited/Policy%20for%20Determination%20 of%20Materiality%20of%20Event.pdf.

### (m) Conflict of Interest

The designated Senior Management Personnel of the Company have disclosed to the Board that no material, financial and commercial transactions have been made during the year under review in which they have personal interest, which may have a potential conflict with the interest of the Company at large.

### (n) Details of utilization of funds raised through preferential allotment or qualified institutions placement as specified under Regulation 32 (7A)

No funds were raised through preferential allotment or Qualified Institutional Placement as per the Regulation 32(7A) of Listing Regulations.

However, the Board of Directors in its meeting held on 17<sup>th</sup> January, 2023, have approved the issuance up to 10,000 (Ten thousand) senior, secured, rated, listed, redeemable, principal protected, market linked, nonconvertible debentures of a face value of ₹ 1,00,000 (Indian Rupees One Lakh only) each, aggregating to not more than ₹ 100,00,000 (Indian Rupees One Hundred Crores only) on a private placement basis in one or more tranches ("Debentures") and on 20th January, 2023 the Company has allotted 5,000 (five thousand) Debentures amounting to ₹ 50,00,00,000 (Indian Rupees Fifty Crores) and has received Listing and trading approval from BSE Limited vide its notice dated 24th January, 2023. The proceeds of the issue has been fully utilized for the purpose for which it was raised i.e. for repayment of existing debt and bona fide purposes in the normal course of business. There is no deviation/variation, in the utilization.

### (o) Confirmation and Certification

On an annual basis, the Company obtains from each Director, details of the Board and Board Committee

positions he/she occupies in other Companies, and changes if any regarding their Directorships. The Company has obtained a certificate from CS Ashok P. Pathak of M/s. Ashok P. Pathak & Co., Company Secretaries, Ahmedabad, confirming that none of the Directors on the Board of the Company have been debarred or disqualified from being appointed or continuing as Directors of Companies by the Securities and Exchange Board of India and Ministry of Corporate Affairs or any such authority and the same forms part of this report.

## (p) Payment to Statutory Auditors

During 2022-23, total fees for all services paid by the Company and the subsidiaries, on a consolidated basis, to the Statutory Auditors i.e. M/s. T R Chadha & Co. LLP, and all the entities in the network firm/network entity of which Statutory Auditors is a part is ₹ 35 Lakhs.

## (q) Sexual Harassment of Women at Workplace

The Company has in place an Anti-Sexual Harassment Policy in line with the requirements of Sexual Harassment of Women at the Workplace (Prevention, Prohibition & Redressal) Act, 2013 ("Sexual Harassment Act"). Internal Complaints Committee (ICC) has been constituted for the Company's various sites and workplace in compliance with the provisions of Sexual Harassment Act to redress complaints received regarding sexual harassment. There were no incidences of sexual harassment reported during the year under review, in terms of the provisions of the Sexual Harassment Act.

### (r) SEBI (Prohibition of Insider Trading) Regulations, 2015

The Company has approved/adopted Code of Conduct for Insider Trading, as per SEBI (Prohibition of Insider

Trading) Regulations, 2015 ["SEBI (PIT) Regulations"] on 17<sup>th</sup> March, 2017 and amended from time to time. The Company is availing "Trackin Software" facility of RTA i.e. Link Intime India Pvt. Ltd. to track Insider Trading transactions which help to monitor, report and maintain digital database with adequate & effective internal control and checks on insider trading as required under SEBI (PIT) Regulations.

This software helps to maintain following to comply with the requirement of SEBI (PIT) Regulations:

- i) structured digital database with adequate internal controls and checks such as time stamping and audit trails to ensure non-tampering of the database; and
- ii) adequate and effective system of internal controls to ensure compliance with the requirements given in SEBI (PIT) Regulations to prevent insider trading; and
- iii) to monitor and reporting of trading by the designated persons.

Various Report generate from the said Trackin Software which helps the Company to comply SEBI (PIT) Regulations and to monitor transaction done by Designated Person in effective way. The necessary changes also made from time to time in this software according to the amendments made in SEBI (PIT) Regulations.

(s) During the year, the Board has accepted all the recommendations made by various committees including Audit Committee. There have been no instances during the year where recommendations of any Committee were not accepted by the Board.

## (t) Disclosure by listed entity and its subsidiaries of 'Loans and advances in the nature of loans to Firms/companies in which directors are interested by name and amount':

#### • Loans and advances in the nature of loans to subsidiaries

						(₹ in Crores)
Name of the Company	Outstanding at the beginning of the year	Given during the year	Adjusted/ repaid during the year	Other Adjustments	Closing at the end of the year	Maximum amount outstanding during the year
Visible Investment Private Limited	-	0.57	-	-	0.57	0.57
Dishman Infrastructure Ltd. ("DIL")*	38.00	-	38.00	-	-	38.00
Dishman CARBOGEN AMCIS (Singapore) Pte. Ltd.	47.07	-	-	3.96	51.03	51.38
Dishman Biotech Ltd.	65.35	34.68	-	-	100.03	100.03

\*At the time of giving loan, DIL was the wholly-owned subsidiary of the Company.

### • Loans and advances in the nature of loans to other companies/Firms in which directors are interested

	1					(₹ in Crores)	
Name of the Company/Firms	Outstanding at the beginning of the year	Given during the year	Adjusted/ repaid during the year	Other Adjustments	Closing at the end of the year	Maximum amount outstanding during the year	
NIL							

**13. GENERAL SHAREHOLDER INFORMATION** 

### (a) Company Registration Details

The Company is registered under the Companies Act, 1956 with the Office of Registrar of Companies, Gujarat, India. The Corporate Identity Number (CIN) allotted to the Company by the Ministry of Corporate Affairs (MCA) is: L74900GJ2007PLC051338.

#### (b) 16<sup>th</sup> Annual General Meeting

	(₹ in Crores)
Date & Time	Venue
27 <sup>th</sup> day of September, 2023 at IST 15:00 hrs.	The Company is conducting meeting through VC/OAVM pursuant to the MCA Circulars and SEBI Circular and as such there is no requirement to have a venue for the AGM. For details please refer to the Notice of this AGM.

### (c) Financial Year

Financial Year is commencing from 1<sup>st</sup> April to 31<sup>st</sup> March and financial results will be declared as per the following schedule.

Financial Results ended	Timeline
30 <sup>th</sup> June, 2023	- 45 days from end of Quarter 30 <sup>th</sup> June, 2023
30 <sup>th</sup> September, 2023	- 45 days from end of Quarter 30 <sup>th</sup> September, 2023
31st December, 2023	- 45 days from end of Quarter 31st December, 2023
Audited Results for the year ended on 31st March, 2024	- 60 days from end of Financial Year (i.e. on or before 30 <sup>th</sup> May, 2024)

### (d) Date of Book Closure

Not Applicable.

### (e) Dividend Payment Date

Not Applicable. The Board of Directors of the Company does not recommend any dividend for the financial year ended 31st March, 2023.

## (f) Listing on Stock Exchanges

## A. Equity Shares

The equity shares of the Company are listed on following two Stock Exchanges having nationwide trading terminals:

Name of Stock Exchanges	Address				
BSE Ltd.	Phiroze Jeejeebhoy Towers, Dalal Street, Mumbai-400 001.				
National Stock Exchange of India Ltd. (NSE)	"Exchange Plaza", Bandra-Kurla Complex, Bandra (E Mumbai – 400 051.				

## **B. Debt Security**

The senior, secured, rated, listed, redeemable, principal protected, market linked, non-convertible debentures of ₹ 50.00 Crores issued by the Company is listed at BSE Ltd., Mumbai (BSE), Phiroze Jeejeebhoy Towers, Dalal Street, Mumbai-400 001. As on 31<sup>st</sup> March, 2023, all amount of ₹ 50.00 Crores is outstanding since due date for payment of interest and principal amount is 21<sup>st</sup> April, 2025.

#### Debenture Trustees:

Catalyst Trusteeship Ltd. 810, 8<sup>th</sup> Floor, Kailash Building, 26, Kasturba Gandhi Marg, New Delhi –110001 Tel: 011-43029101 Email: <u>ComplianceCTL-Mumbai@ctltrustee.com</u> Website: <u>www.catalysttrustee.com</u>

- Annual listing fees for the FY 2023-24, as applicable, have been paid before due date to the concerned Stock Exchanges for Equity as well as Debt Securities.
- The Company has also paid Annual custodial fees for the year 2023-24 as applicable, to National Securities Depository Limited (NSDL) and Central Depository Services (India) Limited (CDSL) for Equity as well as Debt Securities.
- As on 31st March, 2023, there were 57,920 shareholders of the Company.

## (g) Stock Code of Equity Shares and Debt Securities of the Company

BSE Ltd.	540701 (Equity)
	974556 (Debt)
National Stock Exchange of India Ltd.	'DCAL, 'EQ'
Group/Index for Equity Shares	A/S&P BSE 500
ISIN Number in NSDL & CDSL for Equity Shares	INE385W01011
ISIN Number in NSDL & CDSL for Debt Securities	INE385W07018

### (h) Market Price Data

The table below sets forth, for the periods indicated, the Closing high and low, volume and total volume of trading activity on the BSE and NSE for the equity shares of the Company.

						(Price	in ₹ Per share)
Month Volume		NSE			BSE		Total
	High (₹)	Low (₹)	Volume	High (₹)	Low (₹)	Volume	(NSE & BSE)
Apr-22	195.10	164.80	6,66,996	194.90	165.05	1,27,581	7,94,577
May-22	164.00	109.05	29,96,505	163.75	109.15	3,32,937	33,29,442
Jun-22	133.65	102.60	25,33,385	133.40	102.90	3,12,789	28,46,174
Jul-22	128.55	116.65	5,26,198	128.60	116.40	77,460	6,03,658
Aug-22	125.15	113.60	5,59,268	124.75	113.50	47,294	6,06,562
Sep-22	120.95	92.30	16,88,970	121.05	92.60	4,77,247	21,66,217
Oct-22	106.30	91.95	15,62,352	106.15	92.00	1,27,391	16,89,743
Nov-22	112.80	98.80	14,28,544	112.90	98.75	2,21,424	16,49,968
Dec-22	99.80	85.15	25,73,478	99.85	85.55	2,13,182	27,86,660
Jan-23	96.40	82.75	9,28,481	96.20	82.95	65,247	9,93,728
Feb-23	122.10	82.10	1,02,43,077	122.00	81.90	9,80,218	1,12,23,295
Mar-23	137.85	115.20	17,41,702	138.10	115.45	1,15,179	18,56,881





## (j) Distribution of Shareholding Pattern as on 31st March, 2023

No. of Equity Shares Held			No. of Share Holders	% of Share Holders	No. of Equity Shares Held	% of total Holding
1	-	500	49306	85.13	5824179	3.71
501	-	1000	3871	6.68	3115597	1.99
1001		2000	2169	3.74	3357122	2.14
2001	-	3000	804	1.39	2056239	1.31
3001		4000	420	0.73	1505897	0.96
4001	-	5000	327	0.56	1539817	0.98
5001	-	10000	526	0.91	3913186	2.50
10001	and	Above	497	0.86	135471058	86.41
Total			57920	100.00	156783095	100.00

Sr. No.	Category	No. of Shares Held	% of Holding
1	Promoters	93007442	59.32
2	Mutual Fund & UTI	3631964	2.32
3	Alternate Investment Fund	360000	0.23
4	Bank, Financial Institutions (FI's), Insurance Companies	0.00	0.00
5	Foreign Portfolio Investors (FPIs)	14644326	9.34
6	Private Bodies Corporate	3363496	2.15
7	Indian Public	38624936	24.63
8	 Any Other		
	i) Non Resident Indian	1583563	1.01
	ii) HUF	1459794	0.93
	iii) Clearing Members	26418	0.02
	iv) Independent Directors & Relatives and their holding	67300	0.04
	v) IEPF	12166	0.01
	vi) Trust	1690	0.00
	Total	156783095	100.00%

## (k) Shareholding pattern as on 31<sup>st</sup> March, 2023

### (I) Dematerialization of Shares & Liquidity

The Company's shares are in compulsory demat segment and as on 31<sup>st</sup> March, 2023, 15,67,82,390 equity shares of the Company, forming 99.99% of the Company's paid-up equity share capital, is in dematerialized form. Also, Company's shares are easily traded on both the stock exchanges i.e. BSE and NSE.

Also, all 5000 Debentures issued by the Company are in dematerialized form.

#### (m) Outstanding GDRs/ADRs/Warrants or any Convertible Instruments, Conversion date and likely impact on equity

The Company has no outstanding GDRs/ADRs/ Warrants/Options or any convertible Instruments as on 31<sup>st</sup> March, 2023.

### (n) Commodity Price Risk/Foreign Exchange Risk and Hedging Activities

Company sources its raw material requirement from domestic and international markets. The import bills are paid out of disbursements of foreign currency packing credit loans and the currency risk is avoided to the extent. The Company is major exporter and the Export sales constitute around 90% of the total sales of the Company. Export proceeds are used to liquidate PCFC loans, leaving surplus in EEFC account for utilization to meet other remittances. Because of natural hedging through substantial export receivables the fluctuations may get offset. However, in view of availability of forex being net earner, repayment obligations are met out of natural hedge.

The Company has also Risk Management framework to pro-actively mitigate the impact through measures like

cost-based price increases, cost reduction measures, portfolio rationalization, re-negotiating procurement contracts etc. The Company also develops on an ongoing basis alternate supply sources for key products subject to economic justification.

The Company has significant revenues emanating from overseas countries, which are subject to currency risk, in addition to financing activities. Exchange rate fluctuations could significantly impact earnings and net equity because of invoicing in foreign currencies, expenditures in foreign currencies, foreign currency borrowings and translation of financial statement of overseas subsidiaries into Indian Rupees.

Your Company has managed the foreign exchange risk with appropriate hedging activities in accordance with policies of the Company. The Company uses forward exchange contracts to hedge against its foreign currency exposures relating to firm commitment. Foreign exchange transactions are fully covered with strict limits placed on the amount of uncovered exposure, if any, at any point in time. There are no materially uncovered exchange rate risks in the context of the Company's imports and exports.

Company does not have any exposure to commodity and any exposure hedge through commodity during the financial year 2022-23.

### (o) Share Transfer System

All transfer, transmission or transposition of securities are conducted in accordance with the provisions of Regulation 40, Regulation 61 and Schedule VII of SEBI Listing Regulations. For Equity Shares and Debt Securities, the Company has appointed Link Intime India Pvt. Ltd., Mumbai as RTA.

In terms of amended Regulation 40 of SEBI Listing Regulations, with effective from 1<sup>st</sup> April, 2019, physical transfer of securities of the listed companies are barred and mandated transfers only in dematerialised form. However, shareholders are not barred from holding shares in physical form. Further, with effect from 24<sup>th</sup> January, 2022, SEBI has made it mandatory for listed companies to issue securities in demat mode only while processing any investor service requests viz. issue of duplicate share certificates, exchange/sub-division/ splitting/consolidation of securities, transmission/ transposition of securities. Vide its Circular dated 25<sup>th</sup> January, 2022, SEBI has clarified that listed entities/ RTAs shall now issue a Letter of Confirmation in lieu of the share certificate while processing any of the aforesaid investor service request which shall be valid for a period of 120 days, within which the shareholder shall make a request to the Depository Participant for dematerializing those shares. If the shareholders fail to submit the dematerialisation request within 120 days, then the Company shall credit those shares in the Suspense Escrow Demat account held by the Company. Shareholders can claim these shares transferred to Suspense Escrow Demat account on submission of necessary documentation. In view of this and in order to eliminate the risks associated with physical shares, shareholders holding shares in physical form are advised to dematerialise the shares held by them.

## Simplified Norms for processing Investor Service Request

SEBI, vide its Circular dated 16<sup>th</sup> March, 2023, has made it mandatory for holders of physical securities to furnish PAN, KYC and Nomination/Opt-out of Nomination details to avail any investor service. Folios wherein any one of the above mentioned details are not registered by 30<sup>th</sup> September, 2023, shall be frozen. Necessary forms in this regard are available on the website of the Company/RTA. The concerned Members are therefore urged to furnish PAN, KYC and Nomination/Opt out of Nomination.

The Company has obtained and filed with the Stock Exchange(s), the yearly certificate from a Company Secretary in practice for due compliance with the share transfer formalities as required under Regulation 40(9) and compliance with the debenture transfer formalities as required under Regulation 61(4) of SEBI (LODR) Regulations, 2015.

#### (p) Reconciliation of Share Capital Audit Report

The Reconciliation of Share Capital Audit Report of the Company prepared in terms of Regulation 76 of SEBI (Depositories and Participants) Regulations, 2018, reconciling the total shares held in both the depositories, viz. NSDL and CDSL and in physical form with the total issued/paid-up capital of the Company were placed before the Stakeholders Relationship Committee every quarter and also submitted to the Stock Exchange(s) every quarter.

### (q) Registrar and Share Transfer Agent (RTA)

Link Intime India Pvt. Ltd. C-101, 247 Park, L.B.S Marg, Vikhroli West, Mumbai–400083 Tel. No.: 91-22-49186000; Fax No.: 91-22-49186060 E mail: <u>mumbai@linkintime.co.in</u>

#### **Branch Offices: Ahmedabad**

506-508, Amarnath Business Centre-1, (ABC-1), Besides Gala Business Centre, Near St. Xavier's College Corner, Off C G Road, Ellisebridge, Ahmedabad - 380 006. Tel No.: 079-26465179; Fax No.: 079-26465179; E-mail: <u>ahmedabad@linkintime.co.in</u>

#### Coimbatore

Surya 35, Mayflower Avenue, Behind Senthil Nagar, Sowripalayam Road, Coimbatore–641028, Tel: 0422-2314792, E-mail: coimbatore@linkintime.co.in

#### Kolkata

Vaishno Chamber, 5<sup>th</sup> Floor, Flat Nos-502 & 503 6, Brabourne Road, Kolkata - 700 001 Tel: 033 - 033 4004 9728/033 4073 1698; Telefax: 033 - 4073 1698, E-mail: <u>kolkata@linkintime.co.in</u>

#### **New Delhi**

Noble Heights, 1<sup>st</sup> floor, Plot No NH-2, C-1 Block, LSC, Near Savitri Market, Janakpuri, New Delhi – 110058 Tel: 011 - 4141 0592/93/94; Telefax: 011 - 4141 0591, E-mail: <u>delhi@linkintime.co.in</u>

#### Pune

Block No. 202, 2<sup>nd</sup> Floor, Akshay Complex, Near Ganesh Temple, Off. Dhole Patil Road, Pune - 411 001 Tel: 020-26161629/26160084; Fax: 020-26163503, E-mail: <u>pune@linkintime.co.in</u>

#### Vadodara

Shangrila Complex, 1<sup>st</sup> Floor, Opp. HDFC Bank, B Tower, 102 B and 103, Nr. Radhekrishna Char Rasta, Akota, Vadodara 390020, Tel: 0265-2356573/2356794; Fax: 0265-2356791,

E-mail: <u>vadodara@linkintime.co.in</u>

#### (r) Credit Rating:

India Ratings & Research Pvt. Ltd. ("Ind-Ra") has assigned both the Long Term Loan and Short Term Loan rating of the Company as Ind A+ with a Stable Outlook and Ind AI+ with a Stable Outlook, respectively. It has also assigned Rating for non-convertible debentures as 'Ind PP-MLD A+ emr/stable'.

#### (s) Plant Location (Indian Operation)

#### Naroda Plant:

Phase - IV, 1216/20, G.I.D.C. Estate, Naroda, Ahmedabad – 382 330. (Also other Plots in Phase-I and IV ).

#### Bavla Plant:

Survey No. 47, Paiki Sub Plot No. 1, Village -Lodariyal, Taluka- Sanand, District - Ahmedabad. (Also various other Adjacent Plots).

## (t) Address of the Correspondence

For Share Transfers/Dematerialization or other queries relating to shares of the Company (RTA)	For Dividend and other queries relating to shares/ Debentures: Company Address (Secretarial Department)
Link Intime India Pvt Ltd C-101, 247 Park, L.B.S Marg, Vikhroli West, Mumbai–400083 Tel. No. 91-22-4918 6000, Fax No.: 91-22-4918 6060 E mail: <u>mumbai@linkintime.co.in</u>	<b>Dishman Carbogen Amcis Limited</b> Dishman Corporate House, Iscon – Bopal Road, Ambli, Ahmedabad – 380 058 Tel. No.: 02717-420102/124 Email: grievance@imdcal.com

## CERTIFICATE OF COMPLIANCE WITH THE CODE OF CONDUCT SCHEDULE V(D) OF REGULATION 34(3) OF SEBI (LODR) REGULATIONS, 2015

This is to certify that the Company has laid down the rules for Code of Conduct for the members of the Board and senior management, as per the Regulation 17 of SEBI (LODR) Regulations, 2015.

I hereby further certify that the Company has received affirmation on compliance with rules of Code of Conduct, from the Board Members and senior management personnel for the financial year ended on 31<sup>st</sup> March, 2023, as per the requirement of Regulation 26(3) of SEBI (LODR) Regulations, 2015.

Date: 9<sup>th</sup> August, 2023 Place: Ahmedabad Arpit J. Vyas Global Managing Director DIN: 01540057

## **CERTIFICATE BY COMPANY SECRETARY IN PRACTICE**

[Pursuant to Regulation 34(3) and Schedule V Para C Clause (10)(i) of the SEBI (Listing Obligations and Disclosure Requirements) Regulations, 2015]

#### То

## The Members of **Dishman Carbogen Amcis Limited**

Dishman Carbogen Amcis Ltd (CIN- L74900GJ2007PLC051338) is having it registered office at Dishman Corporate House, Iscon-Bopal Road, Ambli, Ahmedabad GJ 380058 (hereinafter referred to as 'the Company'). The equity shares of the Company are listed on BSE Limited (Script Code 540701) and National Stock Exchange of India Limited (Symbol: DCAL Series: EQ).

1. We have examined the relevant registers, records, forms, returns and disclosures received from the Directors of the Company, produced before us by the Company for the purpose of issuing this Certificate in accordance with sub-regulation (3) of Regulation 34 read with Schedule V Para C Clause 10(i) of the Securities and Exchange Board of India (Listing Obligations and Disclosure Requirements) Regulations, 2015.

2. 7630	z. As on shi March, 2025 the board of Directors of the company comprised of.						
Sr. No.	Name of Director	DIN	DIN Status	Date of Appointment			
1.	Janmejay Rajnikant Vyas	00004730	Approved	17/07/2007			
2.	Deohooti Janmejay Vyas	00004876	Approved	17/03/2017			
3.	Ashok Chandrakant Gandhi	00022507	Approved	17/03/2017			
4.	Rajendra Shantilal Shah	00061922	Approved	17/03/2017			
5.	Sanjay Shaileshbhai Majmudar	00091305	Approved	17/07/2007			
6.	Arpit Janmejay Vyas	01540057	Approved	07/04/2012			
7.	Subir Kumar Das	02237356	Approved	17/03/2017			
8.	Maitri Kirankumar Mehta	07549243	Approved	01/04/2019			

2. As on 31<sup>st</sup> March, 2023 the Board of Directors of the Company comprised of:

- 3. In our opinion and to the best of our information and according to the verifications (including DIN based search on MCA Portal <u>www.mca.gov.in</u>) and examinations of the disclosures/registers under Section 184, 189, 170, 164, 149 of the Companies Act, 2013 ('the Act'), and information and explanations furnished to us by the Company and its officers, we hereby certify as under:
  - None of the above named directors on the Board of the Company have been debarred or disqualified from being appointed or continuing as directors of companies by the Securities and Exchange Board of India (SEBI), the Ministry of Corporate Affairs – MCA or any such statutory authority for the Financial Year ending 31<sup>st</sup> March, 2023.
- 4. It is the responsibility of the Directors to submit relevant documents with complete and accurate information in accordance with the provisions of the Act.

#### For, Ashok P. Pathak & Co.,

Company Secretaries, ICSI Unique Code: S1997GJ020700

#### CS Ashok P. Pathak\*

Proprietor ACS No: 9939 | COP No: 2662 Peer Review Certificate No.: 1519/2021 ICSI UDIN: A009939E000354448

Date: 23<sup>rd</sup> May, 2023 Place: Ahmedabad

- 5. Ensuring the eligibility of the appointment/ continuity of every director on the Board is the responsibility of the management of the Company. Our responsibility is to express an opinion on these based on our verification.
- 6. This certificate is neither an assurance as the future viability of the Company nor of the efficiency or effectiveness with which the management has conducted the affairs of the Company.
- 7. This certificate is based on the information and records available up to this date and we have no responsibility to update this certificate for the events and circumstances occurring after the date of the certificate.
- 8. This Certificate has been issued at the requested of the Company to make disclosure in its Corporate Governance Report for the financial year ended on 31<sup>st</sup> March, 2023.

\_\_\_\_

\* Insolvency Professional (IP) registered with the Institute of Insolvency and Bankruptcy Board of India. (IBBI) IBBI/IPA-002/IP-N00329/2017-18/10934

### **CERTIFICATE ON CORPORATE GOVERNANCE**

### [Pursuant to Schedule V of SEBI (LODR) Regulations, 2015]

### To, The Members, **Dishman Carbogen Amcis Limited**

We have examined the compliance of condition of corporate governance by Dishman Carbogen Amcis Limited ("the Company") for the year ended 31<sup>st</sup> March, 2023, as stipulated under Regulations 17 to 27, and clauses (b) to (i) and (t) of sub-regulation (2) of Regulation 46 and Para C, D and E of Schedule V to the Securities and Exchange Board of India (Listing Obligations and Disclosure Requirements) Regulations, 2015 ("SEBI Listing Regulations").

### MANAGEMENTS' RESPONSIBILITY

The compliance of condition of corporate governance is the responsibility of the management of the Company. This responsibility includes the design, implementation and maintenance of internal control and procedures to ensure the compliance with the conditions of the Corporate Governance stipulated in SEBI Listing Regulations.

### AUDITORS RESPONSIBILITY

Our responsibility is limited to examining the procedures and implementation thereof, adopted by the Company

for ensuring the compliance with the conditions of the corporate governance as stipulated in the Regulation 34 read with Schedule V of SEBI Listing Regulations. It is neither an audit nor an expression of opinion of the financial statements of the Company.

We have examined the relevant records and documents maintained by the Company for the purposes of providing reasonable assurance on the compliance with Corporate Governance requirements by the Company.

### **OPINION**

In our opinion and to the best of our information and according to the explanations given to us, we certify that Company has complied with the conditions of corporate governance as stipulated under Regulations 17 to 27, and clauses (b) to (i) and (t) of sub-regulation (2) of Regulation 46 and Para C, D and E of Schedule V to the SEBI Listing Regulations during the year ended on 31st March, 2023.

We state that such compliance is neither an assurance as to the future viability of the Company, nor of the efficiency or effectiveness with which the management has conducted the affairs of the Company.

For, Ashok P. Pathak & Co.,

Company Secretaries, ICSI Unique Code: S1997CJ020700

### CS Ashok P. Pathak\*

Proprietor ACS No: 9939 | COP No: 2662 Peer Review Certificate No.: 1519/2021 ICSI UDIN: A009939E000804271\*\*

Date: 14<sup>th</sup> August, 2023 Place: Ahmedabad

\* Insolvency Professional (IP) registered with the Institute of Insolvency and Bankruptcy Board of India. (IBBI) IBBI/ IPA-002/IP-N00329/2017-18/10934

\*\*Note: Certificate on the compliance of Corporate Governance was issued on 23.05.2023 bearing UDIN A009939E000354470. The Corporate Governance report was modified to the extent of incorporation of reappointment of two Directors in the forthcoming Annual General Meeting as approved in the Company's Board Meeting dated 09.08.2023.

# **Independent Auditor's Report**

To the Members of **Dishman Carbogen Amcis Limited** 

### **Report on the Audit of the Standalone Financial Statements**

### **AUDITOR'S OPINION**

We have audited the accompanying Standalone Financial Statements of **Dishman Carbogen Amcis Limited** ("the Company"), which comprise the balance sheet as at 31<sup>st</sup> March, 2023, and the statement of Profit and Loss (including Other Comprehensive income), statement of changes in equity and statement of cash flows for the year then ended, on that date and notes to the financial statements, including a summary of significant accounting policies and other explanatory information (hereinafter referred to as "standalone financial statements").

In our opinion and to the best of our information and according to the explanations given to us, the aforesaid standalone financial statements give the information required by the Companies Act, 2013 ("the Act") in the manner so required and give a true and fair view in conformity with the Indian Accounting Standards prescribed under section 133 of the Act read with the Companies (Indian Accounting Standards) Rules, 2015, as amended, ("Ind As") and other accounting principles generally accepted in India, of the state of affairs of the Company as at 31st March, 2023, its Loss including other comprehensive Income, changes in equity and its cash flows for the year ended on that date.

### **BASIS FOR OPINION**

We conducted our audit of the standalone financials statements in accordance with the Standards on Auditing (SAs) as specified under section 143(10) of the Companies Act, 2013. Our responsibilities under those Standards are further described in the Auditor's Responsibilities for the Audit of the standalone financial statements section of our report. We are independent of the Company in accordance with the Code of Ethics issued by the Institute of Chartered Accountants of India (ICAI) together with the independence requirements that are relevant to our audit of the standalone financial statements under the provisions of the Act and the Rules thereunder, and we have fulfilled our other ethical responsibilities in accordance with these requirements and the ICAI's Code of Ethics. We believe that the audit evidence we have obtained is sufficient and appropriate to provide a basis for our audit opinion on the standalone financial statements.

### **EMPHASIS OF MATTER**

a) We draw attention to Note 28A the Statement detailing the accounting treatment relating to the Scheme involving merger of Dishman Pharmaceuticals and Chemicals Limited and Dishman Care Limited with Dishman Carbogen Amcis Limited, which has been accounted in the year 2016-17 under the "Purchase Method" as per the then prevailing Accounting Standard 14 -Accounting for Amalgamation in compliance with the Scheme of Amalgamation pursuant to Sections 391 to 394 of Companies Act, 1956 approved by the Hon'ble High Court of Gujarat. In accordance with the Scheme, the Company had recognized Goodwill on Amalgamation amounting to ₹ 1,326.86 Crores which is amortised Considering life of 15 years from the Appointed date i.e., January 01,2015 to till 30<sup>th</sup> September, 2022. This accounting treatment is different from that prescribed under Indian Accounting Standard (Ind AS - 103 Business Combination).

Further, Board of directors has re-assessed the life of goodwill during the year, considering the benefits to be available to the company going forward, and accordingly has decided to amortize the carrying value of ₹ 685.58 Crores as on 1<sup>st</sup> April, 2022 over a revised life of 15 Years, starting from 1<sup>st</sup> April, 22. Had the useful life of the Goodwill not been revised by the Board of Directors, retrospectively from 1<sup>st</sup> April, 2022, the Depreciation and Amortization expense for year ended 31<sup>st</sup> March, 2023 would have been higher by ₹ 42.75 Crores and profit before tax for the year ended 31<sup>st</sup> March, 2023 would have been lower by equivalent amount.

Had the goodwill not been amortized as required under Ind AS 103, the Depreciation and Amortization expense for the year ended  $31^{st}$  March, 2023, would have been lower by ₹ 45.71 crores, respectively, and the Profit Before Tax for the corresponding periods would have been higher by an equivalent amount. Goodwill amounting to ₹ 639.87 Crores is outstanding as on  $31^{st}$  March, 2023. Had the goodwill not been amortized, assets of the company would have been higher by ₹ 686.99 Crores.

b) We draw attention to Note 41 to the standalone financial statements in relation to certain audit observation issued by the Swissmedic and European Directorate for the quality of medicines & Healthcare (EDQM) on account of joint inspection carried out by them for the Company's manufacturing plant at Bavla and certain Certificate of suitability (CEPs) were also suspended. As a result, Company's operations at Bavla, production, revenue and profitability has been adversely impacted since March 2020 till now.

Our opinion is not modified in respect of the above matters.

### **KEY AUDIT MATTERS**

Key audit matters are those matters that, in our professional judgment, were of most significance in our audit of the standalone financial statements of the financial year ended 31<sup>st</sup> March 2023. These matters were addressed in the context of our audit of the standalone financial statements as a whole, and in forming our opinion thereon, and we do not provide a separate opinion on these matters. We have determined the matters described below to be the key audit matters to be communicated in our report.

We have fulfilled the responsibilities described in the 'Auditor's Responsibilities for the Audit of the Standalone Financial Statements' section of our report, including in relation to these matters. Accordingly, our audit included the performance of procedures designed to respond to our assessment of the risks of material misstatement of the standalone financial statements. The results of our audit procedures, including the procedures performed to address the matters below, provide the basis for our audit opinion on the accompanying standalone financial statements.

**Key Audit Matter** 

### How our Audit addressed the Key Audit Matter

### Impairment assessment of the carrying value of Goodwill

Company carries goodwill amounting to **Our procedures included the following:** 

### (Refer Note 3 to the standalone financial statements)

company cames goodwin amounting to	Uu	r procedures included the following.
₹ 639.87 Crores in its standalone financial statements as at 31 <sup>st</sup> March, 2023 which was recorded due to the merger of Dishman Pharmaceuticals and Chemical Limited and Dishman Care Limited into Dishman Carbogen Amcis Limited.		Obtained an understanding from the management with respect to process and controls followed by the Company to perform annual impairment test related to goodwill and performed necessary audit procedures to test the operating effectiveness of the relevant internal controls during the year ended and as of 31 <sup>st</sup> March, 2023;
In terms with Ind AS 36, goodwill is tested for impairment annually at the CGU level whereby the carrying amount of the CGU (including goodwill) is compared with the recoverable amount of the CGU. However,		Evaluated management's identification of CGU's, the carrying value of each CGU and the methodology followed by management for the impairment assessment in compliance with the prevailing accounting standards;
the goodwill generated on the merger is amortized over a period of 15 years (i.e., revised life derived as on 1 <sup>st</sup> April, 2022)		Involved our valuation specialists to assists us in evaluating methodologies, impairment calculations and underlying assumptions applied by the management in the impairment testing;
The recoverable amount is determined on the basis of the value in use which is the present value of future cash flows of the CGU using discounted cash flow model 'Model'), which involves estimates pertaining to expected business and earnings forecasts and key assumptions including those related to discount and long-term growth		Evaluated appropriateness of key assumptions included in the cash flow forecasts used in computing recoverable amount of each CGU, such as growth rates, profitability, discount rates, etc., with reference to our understanding of their business and historical trends; and comparing past projections with actual results, including discussions with management relating to these projections;
rates. These estimates require high degree of management judgment resulting in inherent subjectivity.		Considered the impairment testing valuation report for goodwill outstanding in standalone books carried on by independent valuer;
We considered this as a key audit matter due to significant judgement and assumption involved in estimating future	•	Performed sensitivity analysis on these key assumptions to assess potential impact of downside in the underlying cash flow forecasts and assessed the possible mitigating actions

assess potential impact of downside in the underlying cash flow forecasts and assessed the possible mitigating actions identified by management; and

 Evaluated the appropriateness of the disclosure in the standalone financial statements and assessed the completeness and mathematical accuracy.

cashflow using the model.

### Key Audit Matter

### How our Audit addressed the Key Audit Matter

Obtained understanding of design and implementation of relevant internal controls w.r.t Investments including its

Performed necessary audit procedures to test the operating effectiveness of the relevant internal controls with respect to

valuation of Investments including impairment assessment

Obtained management's evaluation of impairment analysis

including future cash flows used by the management in the

Obtained the valuation report on Impairment testing of

Obtained the subsidiary auditors Impairment testing working

file certifying the fair value of Investment at various subsidiaries.

Involved our valuation specialists to assists us in evaluating

methodologies, impairment calculations and underlying

assumptions applied by the management in the impairment

appropriateness of the

the standalone financial statements and assessed the

disclosure

in

thereof during the year ended as of 31st March, 2023.

model to compute the recoverable value / value in use.

Our procedures included the following:

investments in standalone books.

testing.

Evaluated the

impairment assessment.

### Impairment assessment of carrying value of investments in subsidiaries

### (Refer Note 4(a)(i) to the standalone financial statements)

The Company has equity investments
in its unlisted wholly owned subsidiaries
amounting to ₹ 2,757.58 Crores as at
31st March, 2023 ("Investments") which are
carried at cost (net of provision) as per Ind
AS 27 on 'Separate Financial Statements'.

We considered the valuation of such Investments to be significant to the audit, because of the materiality of the Investments to the standalone financial statements of the Company.

The management assesses at least annually the existence of impairment indicators of each investment. The management has assessed the impairment of its investments by reviewing the business forecasts of subsidiaries, using discounted cashflow valuation model. The recoverable amounts of the investments are determined based • on the management's estimates of future cashflows and their judgement w.r.t the investee's performance including key assumptions related to discount and longterm growth rates.

Accordingly, the impairment assessment of Investments was determined to be a key audit matter in our audit of the standalone financial statements.

### Evaluation of uncertain tax positions (Refer Note 29 to the standalone financial statements)

The Company operates in multiple jurisdictions and is subject to periodic challenges by local tax authorities on a range of tax matters during the normal course of business including transfer pricing and indirect tax matters. This involves significant management judgment to determine the possible outcome of the uncertain tax positions, consequently having an impact on related accounting and disclosures in the standalone financial statements. Hence, this has been considered as a key audit matter.

### operates in multiple **Our procedures included the following:**

completeness and mathematical accuracy.

- Gained an understanding of the process of identification of claims, litigations and contingent liabilities and identified key controls in the process. For selected controls we have performed tests of controls.
- Obtained the summary of Company's legal and tax cases and critically assessed management's position through discussions with the Legal Counsel, Head of Tax and operational management, on both the probability of success in significant cases, and the magnitude of any potential loss.
- Inspected external legal opinions (where considered necessary) and other evidence to corroborate management's assessment of the risk profile in respect of legal claims.
- Engaged our tax specialists to technically appraise the tax positions taken by management with respect to local tax issues.
- Assessed the relevant disclosures made within the financial statements to address whether they appropriately reflect the facts and circumstances of the respective tax and legal exposures and the requirements of relevant accounting standards.

### **Key Audit Matter**

### How our Audit addressed the Key Audit Matter

### Accounting and valuation of Hedging Instrument

### (Refer Note 11(d) to the standalone financial statements)

The Company hedges its foreign currency **Our procedures included the following:** risk and interest rate risk through derivative instruments and applies hedge accounting principles for derivative instruments as prescribed by Ind AS 109. Liability pertaining to derivative instruments as at 3]st March, 2023 is amounting to 30.87 Crores and debit balance ₹ of Cash Flow Hedge Reserve of ₹ 42.67 Crores as on that date.

These contracts are recorded at fair value and cash flow hedge accounting is applied, such that gains and losses arising from fair value changes are deferred in equity and recognized in the standalone statement of profit and loss when hedges mature and/or when the hedge item occurs.

The valuation of hedging instruments and consideration of hedge effectiveness has been identified as a key audit matter as it involves a significant degree of complexity and management judgment and are subject to an inherent risk of error.

- Obtained understanding of the company's overall hedge accounting strategy, forward contract valuation and hedge accounting process from initiation to settlement of derivative financial instruments including assessment of the design and implementation of controls, and tested the operating effectiveness of those controls.
- Assessed company's accounting policy for hedge accounting in accordance with Ind AS.
- Tested the existence of hedging contracts by tracking to the confirmations obtained from respective counter parties.
- Tested management's hedge documentation and contracts, on sample basis.
- Involved our valuation specialists to assist in reperforming the year end fair valuations of derivative financial instruments on a sample basis and compared these valuations with those records by the company including assessing the valuation methodology and key assumptions used therein.
  - Assessed the relevant disclosures of hedge transactions in the financial statements.

### INFORMATION OTHER THAN THE FINANCIAL STATEMENTS AND AUDITOR'S **REPORT THEREON**

The Company's Board of Directors is responsible for the other information. The other information comprises the information included in the Board's report and Annexure to Board's Report but does not include the financial statements and our auditor's report thereon.

Our opinion on the standalone financial statements does not cover the other information and we do not express any form of assurance conclusion thereon.

In connection with our audit of the standalone financial statements, our responsibility is to read the other information and, in doing so, consider whether the other information is materially inconsistent with the standalone financial statements or our knowledge obtained in the audit or otherwise appears to be materially misstated. If, based on the work we have performed, we conclude that there is a material misstatement of this other information, we are required to report that fact. We have nothing to report in this regard.

### MANAGEMENT'S RESPONSIBILITY FOR THE STANDALONE FINANCIAL STATEMENT

The Company's Board of Directors is responsible for the matters stated in section 134(5) of the Act, with respect to the preparation of these standalone financial statements that give a true and fair view of the financial position, financial performance, total comprehensive income, changes in equity and cash flows of the Company in accordance with the accounting principles generally accepted in India, including the Indian Accounting Standards (Ind AS) specified under section 133 of the Act read with the Companies (Indian Accounting Standards) Rules, 2015, as amended. This responsibility also includes maintenance of adequate accounting records in accordance with the provisions of the Act for safeguarding of the assets of the Company and for preventing and detecting frauds and other irregularities; selection and application of appropriate accounting policies; making judgments and estimates that are reasonable and prudent; and design, implementation and maintenance of adequate internal financial controls, that were operating effectively for ensuring the accuracy and completeness of the accounting records, relevant to the preparation and presentation of the standalone financial statements that give a true and fair view and are free from material misstatement, whether due to fraud or error.

In preparing the standalone financial statements, management is responsible for assessing the Company's ability to continue as a going concern, disclosing, as applicable, matters related to going concern and using the going concern basis of accounting unless management either intends to liquidate the Company or to cease operations, or has no realistic alternative but to do so.

Those Board of Directors are also responsible for overseeing the Company's financial reporting process.

### AUDITOR'S RESPONSIBILITIES FOR THE AUDIT OF THE STANDALONE FINANCIAL STATEMENTS

Our objectives are to obtain reasonable assurance about whether the standalone financial statements as a whole are free from material misstatement, whether due to fraud or error, and to issue an auditor's report that includes our opinion. Reasonable assurance is a high level of assurance, but is not a guarantee that an audit conducted in accordance with SAs will always detect a material misstatement when it exists. Misstatements can arise from fraud or error and are considered material if, individually or in the aggregate, they could reasonably be expected to influence the economic decisions of users taken on the basis of these standalone financial statements.

As part of an audit in accordance with SAs, we exercise professional judgment and maintain professional scepticism throughout the audit. We also:

- Identify and assess the risks of material misstatement of the standalone financial statements, whether due to fraud or error, design and perform audit procedures responsive to those risks, and obtain audit evidence that is sufficient and appropriate to provide a basis for our opinion. The risk of not detecting a material misstatement resulting from fraud is higher than for one resulting from error, as fraud may involve collusion, forgery, intentional omissions, misrepresentations, or the override of internal control.
- Obtain an understanding of internal control relevant to the audit in order to design audit procedures that are appropriate in the circumstances. Under section 143(3)(i) of the Act, we are also responsible for expressing our opinion on whether the company has adequate internal financial controls with reference in financial statements in place and the operating effectiveness of such controls.
- Evaluate the appropriateness of accounting policies used and the reasonableness of accounting estimates and related disclosures made by management.
- Conclude on the appropriateness of management's use of the going concern basis of accounting and, based on the audit evidence obtained, whether a material uncertainty exists related to events or

conditions that may cast significant doubt on the Company's ability to continue as a going concern. If we conclude that a material uncertainty exists, we are required to draw attention in our auditor's report to the related disclosures in the standalone financial statements or, if such disclosures are inadequate, to modify our opinion. Our conclusions are based on the audit evidence obtained up to the date of our auditor's report. However, future events or conditions may cause the Company to cease to continue as a going concern.

 Evaluate the overall presentation, structure and content of the standalone financial statements, including the disclosures, and whether the financial statements represent the underlying transactions and events in a manner that achieves fair presentation.

We communicate with those charged with governance regarding, among other matters, the planned scope and timing of the audit and significant audit findings, including any significant deficiencies in internal control that we identify during our audit.

We also provide those charged with governance with a statement that we have complied with relevant ethical requirements regarding independence, and to communicate with them all relationships and other matters that may reasonably be thought to bear on our independence, and where applicable, related safeguards.

From the matters communicated with those charged with governance, we determine those matters that were of most significance in the audit of the standalone financial statements of the current period and are therefore the key audit matters. We describe these matters in our auditor's report unless law or regulation precludes public disclosure about the matter or when, in extremely rare circumstances, we determine that a matter should not be communicated in our report because the adverse consequences of doing so would reasonably be expected to outweigh the public interest benefits of such communication.

# REPORT ON OTHER LEGAL AND REGULATORY REQUIREMENTS

- As required by the Companies (Auditor's Report) Order, 2020 ("the Order"), issued by the Central Government of India in terms of sub-section (11) of section 143 of the Act, we give in the "Annexure A", a statement on the matters specified in paragraphs 3 and 4 of the Order, to the extent applicable.
- 2. As required by Section 143(3) of the Act, we report that:
  - (a) We have sought and obtained all the information and explanations which to the best of our knowledge and belief were necessary for the purposes of our audit.

- (b) In our opinion, proper books of account as required by law have been kept by the Company so far as it appears from our examination of those books.
- (c) The Balance Sheet, the Statement of Profit and Loss including Other Comprehensive income, the statement of changes in equity and the Cash Flow Statement dealt with by this Report are in agreement with the books of account.
- (d) In our opinion, the aforesaid standalone financial statements comply with the Accounting Standards specified under Section 133 of the Act, read with Rule 7 of the Companies (Indian Accounting Standards) Rules, 2015, as amended.
- (e) On the basis of the written representations received from the directors as on 31<sup>st</sup> March, 2023 taken on record by the Board of Directors, none of the directors is disqualified as on 31<sup>st</sup> March, 2023 from being appointed as a director in terms of Section 164 (2) of the Act.
- (f) With respect to the adequacy of the internal financial controls with reference to these standalone financial statements of the Company and the operating effectiveness of such controls, refer to our separate Report in "Annexure B" to this report;
- (g) With respect to the other matters to be included in the Auditor's Report in accordance with the requirements of section 197(16) of the Act, as amended:

In our opinion and to the best of our information and according to the explanations given to us, the managerial remuneration has been paid by the company to its directors during the year is in accordance with provisions of Section 197 of the Act read with Schedule V to the Act;

- (h) With respect to the other matters to be included in the Auditor's Report in accordance with Rule 11 of the Companies (Audit and Auditors) Rules, 2014, as amended in our opinion and to the best of our information and according to the explanations given to us:
  - The Company has disclosed the impact of pending litigations on its financial position in its standalone financial statements – Refer Note 29 to the standalone financial statements;
  - ii. Provision has been made in the financial statements, as required under the applicable law or accounting standards, for material foreseeable losses, if any, on

long-term contracts including derivative contracts.

iii. There has been no delay in transferring amounts, required to be transferred, to the investor's education and protection fund by the company.

There were no amounts which were required to be transferred to the investor's education and protection fund by the company.

- iv. (a) The Management has represented that, to the best of their knowledge and belief, no funds have been advanced or loaned or invested (either from borrowed funds or share premium or any other sources or kind of funds) by the company to or in any other person(s) or entities, including foreign entities ("Intermediaries"), with the understanding, whether recorded in writing or otherwise, that the Intermediary shall, whether, directly or indirectly lend or invest in other persons or entities identified in any manner whatsoever by or on behalf of the company ("Ultimate Beneficiaries") or provide any guarantee, security or the like on behalf of the Ultimate Beneficiaries;
  - (b) The management has represented, that, to the best of their knowledge and belief, no funds have been received by the company from any person(s) or entity(ies), including foreign entities ("Funding Parties"), with the understanding, whether recorded in writing or otherwise, that the company shall, whether, directly or indirectly, lend or invest in other persons or entities identified in any manner whatsoever by or on behalf of the Funding Party ("Ultimate Beneficiaries") or provide any guarantee, security or the like on behalf of the Ultimate Beneficiaries; and
  - (c) Based on such audit procedures performed that have been considered reasonable and appropriate in the circumstances, nothing has come to our notice that has caused us to believe that the representations under sub-clause (a) and (b) contain any material mis-statement.
- v. Company has not declared or paid any dividend during the year.

vi. Proviso to rule 3(1) of the companies (Accounts) Rules 2014 for maintaining books of account using accounting software which has a feature of recording audit trail (edit log) facility is applicable to the company with effect from 1<sup>st</sup> April, 2023 and accordingly reporting under rule 11(g) of the companies (Audit and Auditors) Rules, 2014 is not applicable for the financial year ended 31<sup>st</sup> march, 2023.

### For T R Chadha & Co LLP

Chartered Accountants Firm's Reg. No.: 006711N/N500028

### Brijesh Thakkar

(Partner) Membership No.: 135556 UDIN: 23135556BGUWWH2598

Date: 23<sup>rd</sup> May, 2023 Place: Ahmedabad

# **Annexure A**

### DISHMAN CARBOGEN AMCIS LIMITED

### Annexure to Independent Auditors' Report for the year ended 31st March, 2023

(Referred to in Paragraph 1 under the Heading of "Report on Other Legal and Regulatory Requirements" section of our Report of even date)

Based on the Audit procedures performed for the purpose of reporting a true and fair view on the financial statements of the Company and taking into consideration the information and explanations given to us and the books of accounts and other records examined by us in the normal course of audit, we report that:

### (i) Property, Plant & Equipment and Intangible Assets

- a) A) The Company has maintained proper records showing full particulars, including quantitative details and situtation of Property, Plant & Equipment.
  - B) The Company has maintained proper records showing full particulars, of Intangible Assets.
- b) The company has a programme of physical verification to cover all the items of Property, Plant & Equipment in a phased manner which, in our opinion, is reasonable having regard to the size of the Company and the nature of its assets. Pursuant to the program, certain Property, Plant & Equipment were physically verified by the management during the year and no material discrepancies were noticed on such verification.
- c) The title deeds of immovable properties (other than those that have been taken on lease & self constructed properties) disclosed in the standalone financial statements included in (Property, Plant and Equipment and Capital Work in Progress) are held in the name of erstwhile Dishman Pharmaceuticals and Chemicals Limited. Subsequent to merger, the transfer of immovable properties from Dishman Pharmaceuticals and Chemicals Limited

into the name of company is under process. However, in respect of one lease hold land with gross block of ₹ 104.70 Crores and net block of ₹ 95.63 Crores, the lease deed has been executed but not registered with relevant authorities.

- d) The company has not revalued its Property, Plant and Equipment or intangible assets or both during the year.
- e) No proceeding have been initiated nor pending against the company for holding any benami property under the Benami Transactions (Prohibition) Act,1988 (45 of 1988) and rules made thereunder.

### (ii) Inventories

- a) Inventories were physically verified during the year by the Management at reasonable intervals. The coverage and procedure of such verification by the management is appropriate having regard to size of the company and nature of its operations. No discrepancies of 10% or more in the aggregate for each class of inventories were noticed on physical verification of inventories when compared with books of account.
- b) The company has been sanctioned working capital limits in excess of ₹ 5 Crores, in aggregate, at any points of time during the year, from banks on the basis of security of current assets. In our opinion and according to the information and explanations given to us, the quarterly returns or statements filed by the company with such banks are in agreement with the unaudited books of account of the company of the respective quarters.

(Fin Creater)

### (iii) Loans given

a) The Company has provided loans or advances in the nature of loans, given guarantee or provided security during the year and details of which are given below:

				( <del>र</del> in Crores)
Particulars	Loans	Advances in nature of loans	Guarantees	Security
A. Aggregate amount granted/provided during the year				
- Subsidiaries	38.32	-	-	Nil
- Others	7.90	-	-	Nil

				(₹ in Crores)
Particulars	Loans	Advances in nature of loans	Guarantees	Security
B. Balance outstanding at balance sheet date in respect of above cases including given in earlier years				
- Subsidiaries	151.63	-	184.87	Nil
- Others	0.82	-	-	Nil

- b) During the year the investments made, guarantees provided, security given and the terms and conditions of the grant of all loans and advances in the nature of loans and guarantees provided are not prejudicial to the company's interest.
- c) The Company has granted loans or provided advances in the nature of loan amounting to ₹ 100.60 Crores which are repayable on demand. During the year, Company has not demanded such loan or advances in the nature of loan and interest on such loans. Having regard to the fact that the repayment of principal and interest thereon has not been demanded by the Company, in our opinion the repayments of principal & interest amount is regular. Further, company has granted loans or provided advances in the nature of loan amounting to ₹ 51.03 Crores where the repayment of principal has been stipulated and the repayment of principal is not due as per terms during the period under audit.
- d) In respect of loans granted or advances in the nature of loans provided by the company, there is no overdue amount remaining outstanding as at the balance sheet date, considering company has not demanded the loans given which is repayable on demand.
- e) None of the loans or advances in the nature of loans granted by the Company have fallen due during the year as per repayment schedule. Furthers loans given amounting to ₹ 100.60 Crores are repayable on demand and the same has not been demanded by the company.
- f) The company has granted loans or advances in the nature of loans which are repayable on demand. Details are as under.

				(₹ in Crores)
Particulars	Loans	Advances in nature of loans	Guarantees	Security
Aggregage of Loans/Advances in the nature of Loan, Repayable on Demand	100.60	-	100.60	
% of loans/advances in the nature of loans to the total loans	65.94%	-	65.94%	

### (iv) Compliance of Sec. 185 & 186

The Company has complied with the provisions of section 185 & 186 of the Act, in respect of grant of loans, making investments and providing guarantees and securities.

### (v) Public Deposit

The Company has neither accepted any deposits from the public nor accepted any amounts which are deemed to be deposits within the meaning of sections 73 to 76 of the Companies Act and the rules made thereunder, to the extent applicable.

### (vi) Cost Records

The company is maintaining the cost records as specified by the Central Government under sub-section (1) of section 148 of the Companies Act in respect of service carried out by the company. We have broadly reviewed the cost records maintained by the Company pursuant to the Companies (Cost Records and Audit) Rules, 2014, as amended prescribed by the Central Government under sub-section (1) of Section 148 of the Companies Act, 2013 and are of the opinion that, prima facie, the prescribed cost records have been made and maintained. We have, however not made a detailed examination of the cost records with a view to determine whether they are accurate or complete.

 $\cap$ 

### (vii) Statutory Dues

- a) The Company is generally been regular in depositing its undisputed statutory dues including Provident Fund, Income-tax, Goods and Service Tax, Customs duty, cess and other material statutory dues applicable to it to the appropriate authorities. There are no undisputed statutory dues outstanding for more than six months as on 31st March, 2023.
- b) Detail of dues of Income-tax, Sales Tax, Service Tax, Customs Duty, Excise Duty and Value Added Tax which have not been deposited as on 31<sup>st</sup> March, 2023 on account of disputes are given below:

Name of Statute	Nature of Dues	Forum where the dispute is pending	Period to which the amount	(₹ in Crores) Amount unpaid (including interest	
			relates	and penalty)	
	Demand u/s 143(3)	Gujarat High Court	FY 2001-02	0.93	
			FY 2002-03	3.58	
			FY 2003-04	1.51	
			FY 2004-05	5.16	
	Demand u/s 143(3) r.w.s 144		FY 2005-06	11.31	
	Demand u/s 271(1) (c)	-	FY 2005-06	3.04	
	Demand u/s 143(3) r.w.s 144		FY 2006-07	11.62	
	Demand u/s 271(1) (c)	- Gujarat High Court -	FY 2006-07	4.73	
Income Tax Act, 1961	Demand u/s 143(3) r.w.s 144		FY 2007-08	8.41	
	Demand u/s 271(1) (c)		FY 2008-09		
		_	FY 2010-11	43.49	
		_	FY 2011-12	65.51	
			FY 2012-13	36.88	
			FY 2013-14	39.23	
	Demand u/s 153A	Commissioner	FY 2014-15	10.10	
	r.w.s. 144C r.w.s. 143(3)	of Income Tax - (Appeals)	FY 2015-16	14.65	
			FY 2016-17	55.46	
			FY 2017-18	28.17	
		-	FY 2018-19	57.76	
			FY 2019-20	48.87	
Central Sales Tax Act	Sales Tax	Commissioner Tax Gujarat, VAT Tribunal	FY 2006-07	1.18	
Gujarat Sales Tax	Sales Tax	Joint	FY 2006-07	2.84	
Act		Commissioner, Commercial Tax	FY 2001-02	0.05	

				(₹ in Crores)
Name of Statute	Nature of Dues	Forum where the dispute is pending	Period to which the amount relates	Amount unpaid (including interest and penalty)
		Commissioner	FY 2006-07	2.90
		(Appeals), Ahmedabad	FY 2015-16	_
		,	FY 2017-18	(including interest and penalty) 2.90 2.90 0.01 0.01 0.01 0.45 1.94 0.60 0.09
			FY 2019-20	
		Assistant Commissioner CGST (Audit) Circle - 5	FY 2017-18	0.01
		Assistant Commissioner/ <sup>–</sup> Excise Duty & Deputy –	FY 2008-09	0.01
Central Excise Act,	Excise Duty &		FY 2009-10	0.01 0.45 1.94 0.60
	Service Tax	Commissioner,	Commissioner, FY 2016-17	1.94
		Ahmedabad	FY 2017-18	0.60
		High Court,	FY 2006-07	0.09
		Ahmedabad	FY 2007-08	
		Central Excise & Service Tax Appellate Tribunal (CESTAT)	FY 2006-07 to FY 2010-11 & FY 2013- 14 to FY 2017-18	23.19
		Assistant Commissioner Customs, Mumbai	FY 2013-14 to FY 2017-18	0.32

(viii) There are no transactions/previously unrecorded income which are required to be recorded in the books of accounts have been surrendered of disclosed as income during the year in the tax assessments under the Income-Tax Act, 1961.

### (ix) Appplication & Repayment of Loans & Borrowings:

- a) The company has not defaulted in repayment of loans or other borrowings or in the payment of interest thereon to any lender during the year.
- b) The company has not been declared willful defaulter by any bank or financial institution or government or any government authority.
- c) Term loans availed by the company during the year were applied for the purpose for which loans were obtained.
- d) On an overall examination of the standalone financial statements of the company, funds raised on short-term basis have, prima facie, not been used during the year for long-term purposes by the company.
- e) On an overall examination of the standalone financial statements of the company, the company has not taken any funds from any entity or person on account of or to meet the

obligations of its subsidiaries, associates or joint ventures.

f) The company has not raised any loans during the year on the pledge of securities held in its subsidiaries, joint ventures or associate companies. Accordingly reporting under paragraph 3 clause (ix)(f) of the order does not arise.

### x) Application of funds raised through Public Offer:

- a) During the year, company has not raised any funds through Initial Public Offer or Further Public Offer (including debt instruments). Accordingly, reporting under paragraph 3 clause (x)(a) of the order does not arise.
- b) During the year, Company has not made any preferential allotment or private placement of shares or convertible debentures (fully or partly or optionally). Accordingly, reporting under paragraph 3 clause (x)(b) of the order does not arise.

### (xi) Fraud:

We have neither come across any instances of fraud by the company or any fraud on the company noticed or reported during the year, nor have been informed of any such instances by the management. Accordingly, reporting under paragraph 3 clause (xi) (b) & (c) of the order does not arise.

- (xii) The company is not a Nidhi Company. Accordingly, reporting under paragraph 3 clause (xii) of the order does not arise.
- (xiii) All the transactions with the related parties are in compliance with section 177 and 188 of the Companies Act, 2013, where applicable, and the details of such transactions have been disclosed in the standalone financial statements as required by the applicable Indian accounting standards.

### (xiv)Internal Audit:

- a) The company has an adequate internal control system commensurate with the size and the nature of its business.
- b) We have considered internal audit reports of the company issued till date of the audit report, for the period under audit.
- (xv) The company has not entered into any non-cash transactions with directors or persons connected with them, during the year. Accordingly, provisions of section 192 of the Act are not applicable.

### (xvi)Registration u/s 45-IA of RBI Act:

- a) The company is not required to be registered under section 45-IA of the Reserve Bank of India, 1934. Accordingly, reporting under paragraph 3 clause (xvi)(a),(b)&(c) of the order does not arise.
- d) The group does not have any CIC as part of the group. Accordingly, reporting under paragraph 3 clause (xvi)(d) of the order does not arise.

- (xvii) The company has not incurred cash losses in the current financial year and in immediately preceding financial year.
- (xviii) There has been no resignation of the statutory auditors during the year. Accordinlgy, reporting under paragraph 3 Clause (xviii) of the order does not arise.
- (xix) On the basis of the financial ratios as disclosed in note 47 to the standalone financial statements. ageing and expected dates of realisation of financial assets and payment of financial liabilities, other information accompanying the standalone financial statements, Our knowledge of the Board of Directors and management plans, and based on our examination of the evidence supporting the assumptions, nothing has come to our attention, which causes us to believe that any material uncertainty exists as on the date of the audit report that company is not capable of meeting its liabilities existing at the date of balance sheet as and when they fall due within a period of one year from the balance sheet date. We, however, state that this is not an assurance as to the future viability of the company. We further state that our reporting is based on the facts up to the date of the audit report and we neither give any guarantee nor any assurance that all liabilities falling due within a period of one year from the balance sheet date, will get discharged by the company as and when they fall due.

### (xx) Corporate Social Responsibility:

The Company is having net worth of rupees five hundred crores or more and accordingly provisions of Section 135 of the Act are applicable to the Company. However, in absence of adquate profit, the company is not required to spent any amount during the year. Accordingly, reporting under paragraph 3 Clause (xx) of the order does not arise.

For **T R Chadha & Co LLP** Chartered Accountants Firm's Reg. No.: 006711N/N500028

### Brijesh Thakkar

(Partner) Membership No.: 135556 UDIN: 23135556BGUWWH2598

Date: 23<sup>rd</sup> May, 2023 Place: Ahmedabad

# **Annexure B**

The Independent Auditor's Report of Even Date on The Standalone Financial Statements of Dishman Carbogen Amcis Limited

(Referred to in Paragraph 2(F) under the Heading of "Report on Other Legal and Regulatory Requirements" section of our Report of even date)

Report on the Internal Financial Controls under Clause (i) of Sub-section 3 of Section 143 of the Companies Act, 2013 ("the Act")

We have audited the internal financial controls with reference to Standalone Financial Statements of **Dishman Carbogen Amcis Limited** ("the Company") as of 31<sup>st</sup> March, 2023 in conjunction with our audit of the standalone financial statements of the Company for the year ended on that date.

### MANAGEMENT'S RESPONSIBILITY FOR INTERNAL FINANCIAL CONTROLS

The Company's management is responsible for establishing and maintaining internal financial controls based on, "the internal financial controls with reference to financial statements criteria established by the Company considering the essential components of internal control stated in the Guidance Note on Audit of Internal Financial Controls over Financial Reporting issued by the Institute of Chartered Accountants of India". These responsibilities include the design, implementation and maintenance of adequate internal financial controls that were operating effectively for ensuring the orderly and efficient conduct of its business, including adherence to company's policies. the safeguarding of its assets, the prevention and detection of frauds and errors, the accuracy and completeness of the accounting records, and the timely preparation of reliable financial information, as required under the Companies Act, 2013.

### **AUDITORS' RESPONSIBILITY**

Our responsibility is to express an opinion on the Company's internal financial controls with reference to financial statements based on our audit. We conducted our audit in accordance with the Guidance Note on Audit of Internal Financial Controls Over Financial Reporting (the "Guidance Note") and the Standards on Auditing, issued by ICAI and deemed to be prescribed under section 143(10) of the Companies Act, 2013, to the extent applicable to an audit of internal financial controls, both applicable to an audit of Internal Financial Controls and, both issued by the Institute of Chartered Accountants of India. Those Standards and the Guidance Note require that we comply with ethical requirements and plan and perform the audit to obtain reasonable assurance about whether adequate internal financial controls with reference to financial statements was established and maintained and if such controls operated effectively in all material respects.

Our audit involves performing procedures to obtain audit evidence about the adequacy of the internal financial controls with reference to financial statements and their operating effectiveness. Our audit of internal financial controls with reference to financial statements included obtaining an understanding of internal financial controls with reference to financial statements, assessing the risk that a material weakness exists, and testing and evaluating the design and operating effectiveness of internal control based on the assessed risk. The procedures selected depend on the auditor's judgement, including the assessment of the risks of material misstatement of the financial statements, whether due to fraud or error.

We believe that the audit evidence we have obtained is sufficient and appropriate to provide a basis for our audit opinion on the Company's internal financial controls with reference to financial statements.

### MEANING OF INTERNAL FINANCIAL CONTROLS WITH REFERENCE TO THESE STANDALONE FINANCIAL STATEMENTS

A company's internal financial control with reference to financial statements is a process designed provide reasonable assurance regarding the to reliability of financial reporting and the preparation of standalone financial statements for external purposes in accordance with generally accepted accounting principles. A company's internal financial control with reference to financial statements includes those policies and procedures that (1) pertain to the maintenance of records that, in reasonable detail, accurately and fairly reflect the transactions and dispositions of the assets of the company; (2) provide reasonable assurance that transactions are recorded as necessary to permit preparation of financial statements in accordance with generally accepted accounting principles, and that receipts and expenditures of the company are being made only in accordance with authorisations of management and directors of the company; and (3) provide reasonable assurance regarding prevention or timely detection of unauthorised acquisition, use, or disposition of the company's assets that could have a material effect on the standalone financial statements.

### INHERENT LIMITATIONS OF INTERNAL FINANCIAL CONTROLS WITH REFERENCE TO FINANCIAL STATEMENTS

Because of the inherent limitations of internal financial controls with reference to financial statements, including the possibility of collusion or improper management override of controls, material misstatements due to error or fraud may occur and not be detected. Also, projections of any evaluation of the internal financial controls with reference to financial statements to future periods are subject to the risk that the internal financial control with reference to financial statements may become inadequate because of changes in conditions, or that the degree of compliance with the policies or procedures may deteriorate.

### **OPINION**

In our opinion, the Company has, in all material respects, an adequate internal financial controls system with reference to financial statements and such internal financial controls with reference to financial statements were operating effectively as at 31<sup>st</sup> March, 2023, based on, "the internal control with reference to financial statements criteria established by the Company considering the essential components of internal control stated in the Guidance Note on Audit of Internal Financial Controls Over Financial Reporting issued by the Institute of Chartered Accountants of India".

For **T R Chadha & Co LLP** Chartered Accountants Firm's Reg. No.: 006711N/N500028

Brijesh Thakkar

(Partner) Membership No.: 135556 UDIN: 23135556BGUWWH2598

Date: 23<sup>rd</sup> May, 2023 Place: Ahmedabad

# **Standalone Balance Sheet**

as at 31<sup>st</sup> March, 2023

Particulars	Note No.	As at 31 <sup>st</sup> March, 2023	As at 31st March, 2022
ASSETS			
Non-current assets			
(a) Property, plant and equipment	2	727.12	655.03
(b) Right of use assets	2	7.41	11.43
(c) Capital work-in-progress	2	141.88	114.12
(d) Goodwill	3	639.87	685.58
(e) Other intangible assets	3	7.90	3.94
(f) Intangible assets under development		1.01	3.65
(g) Financial assets			
i. Investments	4(a)(i)	2,837.36	2,811.09
ii. Loans	4(c)	51.03	47.07
iii. Other Financial Assets	4(e)	7.14	10.52
(h) Non-current tax assets (Net)	7	101.53	97.98
(i) Other non-current assets		9.18	8.11
Total non-current assets		4,531.43	4,448.52
Current assets			
(a) Inventories	6	182.66	196.90
(b) Financial assets			130.30
i. Investments	4(a)(ii)	75.49	221.19
ii. Trade receivables	4(b)	146.80	65.66
iii. Cash and cash equivalents	4(d)(i)	14.07	24.88
iv. Bank balances other than (iii) above	4(d)(ii)	54.36	61.59
v. Loans	4(c)	101.52	103.64
vi. Other Financial Assets	4(e)	27.60	49.08
(c) Other current assets	8	47.11	43.00
	6		
Total current assets Total assets	· ·	649.61	765.79
EQUITY AND LIABILITIES		5,181.04	5,214.31
EQUITY			
		71.70	71.70
(a) Equity share capital	9	31.36	31.36
(b) Other equity	10	4,082.95	4,200.42
Total equity		4,114.31	4,231.78
LIABILITIES			
Non-current liabilities			
(a) Financial Liabilities			
i. Borrowings	11(a)	162.57	134.42
ii. Lease liabilities		<u> </u>	3.55
iii. Other financial liabilities	11(d)	24.17	-
(b) Provisions	12	6.94	7.68
(c) Deferred tax liabilities (Net)	13	60.15	114.41
(d) Other non-current liabilities	14	171.30	171.28
Total non-current liabilities		425.13	431.34
Current liabilities			
(a) Financial liabilities			
i. Borrowings	11(b)	427.28	392.54
ii. Lease liabilities		3.55	4.31
iii. Trade payables	11(c)		
a. Total Outstanding dues of Micro Enterprises and Small Enterprises		1.25	1.56
b. Total Outstanding dues of creditors other than Micro Enterprises and Small Enterprises		84.09	52.26
iv. Other financial liabilities	11(d)	52.51	11.80
(b) Other current liabilities	15	71.00	86.82
(c) Provisions	12	1.92	1.90
Total current liabilities		641.60	551.19
Total liabilities		1,066.73	982.53
Total equity and liabilities		5,181.04	5,214.31

The accompanying notes form an integral part of these Financial Statements.

As per our attached report of even date

### For T R Chadha & Co. LLP

Chartered Accountants. Firm's Reg. No-: 006711N/N500028

### Brijesh Thakkar

Partner Membership No. 135556

Place: Ahmedabad Date: 23<sup>rd</sup> May, 2023

For and on behalf of the Board of Directors

### Arpit J. Vyas

Global Managing Director DIN: 01540057 Place: Vitznau

### Harshil R. Dalal

Global CFO

### Deohooti J. Vyas WholeTime Director DIN: 00004876

Shrima G. Dave Company Secretary ACS 29292

Place: Ahmedabad Date: 23<sup>rd</sup> May, 2023

# **Standalone Statement of Profit and Loss**

for the year ended 31<sup>st</sup> March, 2023

Particulars	Notes	For the year ended 31 <sup>st</sup> March, 2023	For the year ended 31 <sup>st</sup> March, 2022
Income			
(a) Revenue from operations	16	402.55	306.61
(b) Other income	17	52.16	60.39
Total income		454.71	367.00
Expenses			
(a) Cost of materials consumed	18(a)	163.35	104.60
(b) Purchases of stock-in-trade		-	2.51
(c) Changes in inventories of finished goods and work-in-Progress	18(b)	8.00	(7.70)
(d) Employee benefit expense	19	86.13	79.04
(e) Finance costs	20	57.92	37.23
(f) Depreciation and amortisation expense	21	96.20	140.07
(g) Other expenses	22	137.31	88.65
Total expenses		548.91	444.40
(Loss)/Profit before exceptional items and tax		(94.20)	(77.40)
Exceptional items	38	(2.00)	(5.91)
(Loss)/Profit before tax		(96.20)	(83.31)
Tax expense	23		
(a) Current tax		-	-
(b) Deferred tax		(37.33)	(22.16)
(c) Short/(Excess) provision of Income Tax of earlier years		-	(30.68)
(Loss)/Profit for the year from Continued Operations		(58.87)	(30.47)
(Loss)/Profit for the year from Discontinued Operations		-	(1.08)
(Loss)/Profit for the year		(58.87)	(31.55)
Other Comprehensive Income			
(A) Items that will not be reclassified to profit or loss			
(a) Remeasurements of the defined benefit plans		0.50	0.15
(b) Income Tax impact on above		(0.17)	(0.05)
(c) Equity Instruments designated through other comprehensive income		(15.43)	(395.12)
(d) Income Tax impact on above		5.39	8.30
(B) Items that will be reclassified to profit or loss-			
(a) Foreign exchange fluctuation in respect of cash flow hedge		(60.61)	(32.11)
(b) Income Tax effect on above		11.71	11.22
Other Comprehensive Income for the year		(58.61)	(407.61)
Total Comprehensive Income for the year		(117.48)	(439.16)
Earnings per equity share of face value of ₹ 2/- each:			
(a) Basic earnings per share (in ₹)	33	(3.75)	(2.01)
(b) Diluted earnings per share (in ₹)	33	(3.75)	(2.01)

Significant accounting policies

The accompanying notes form an integral part of these Financial Statements.

As per our attached report of even date

For T R Chadha & Co. LLP Chartered Accountants. Firm's Reg. No: 006711N/N500028

**Brijesh Thakkar** Partner Membership No: 135556

Place: Ahmedabad Date: 23<sup>rd</sup> May, 2023 For and on behalf of the Board of Directors

**Arpit J. Vyas** Global Managing Director DIN: 01540057 Place: Vitznau

1

Harshil R. Dalal Global CFO **Deohooti J. Vyas** WholeTime Director DIN: 00004876

Shrima G. Dave Company Secretary ACS 29292

Place: Ahmedabad Date: 23<sup>rd</sup> May, 2023

# **Standalone Statement of Cash Flow**

for the year ended 31<sup>st</sup> March, 2023

Particulars	For the year ended 31 <sup>st</sup> March, 2023	For the year ended 31 <sup>st</sup> March, 2022
Cash flows from operating activities		
(Loss)/Profit before income tax (Including Discountinued Operations)	(96.20)	(84.39)
Adjustments for		
Depreciation and amortisation expense	96.20	140.07
Loss/(Gain) on Sale of Investments	1.68	(4.77)
Loss/(Gain) on disposal of property, plant and equipment	1.12	(0.35)
Unrealised foreign exchange (gain)/loss	(7.20)	0.40
Interest Income	(24.22)	(21.21)
Dividend Income	(26.70)	(22.90)
Interest Expenses	57.92	37.23
Provision for doubtful debts and advances/(written back)	2.16	(11.15)
Operating profit before working capital changes	4.76	32.93
(Increase)/Decrease in trade receivables	(82.32)	43.86
(Increase)/Decrease in loans and advances	(4.56)	(1.50)
(Increase)/Decrease in inventories	14.25	(28.36)
Increase/(Decrease) in trade payables and provisions	18.52	186.55
Cash (used in)/generated from operations	(49.35)	233.48
Income taxes paid	(3.55)	(6.13)
Net cash flows (used in)/generated from operating activities	(52.90)	227.35
Cash flows from investing activities		
Purchase of property, plant and equipment including Capital work in progress and Capital advance	(123.24)	(39.00)
Net Proceeds from sale of property, plant and equipment	1.48	1.35
Net proceeds/(Investment) from/in marketable instruments	146.26	(149.38)
Investment in subsidiary company	(0.90)	-
Loans and Advances received/(given) to related parties(net)	(35.25)	(15.93)
Decrease/(Increase) in balance held as Margin Money	9.12	(8.77)
Dividends received	26.70	22.88
Interest received	16.54	16.18
Net cash flows generated from/(used in) investing activities	40.71	(172.67)
Cash flows from financing activities		
Proceeds from non-current borrowings	72.22	121.94
Repayment of non-current borrowings	(114.26)	(113.87)
Proceeds/(Repayment) from/of current borrowings (net)	104.39	(12.54)
Interest paid	(55.97)	(36.69)
Payment of Lease liabilities	(5.00)	(5.00)
Net cash flows generated from/(used in) financing activities	1.38	(46.16)
Net (decrease)/increase in cash and cash equivalents	(10.81)	8.52
Cash and cash equivalents at the beginning of the financial year	24.88	16.36
Cash and cash equivalents at end of the year	14.07	24.88

# RECONCILIATION OF CASH AND CASH EQUIVALENTS AS PER THE CASH FLOW STATEMENT

Cash and cash equivalents as per above comprise of the following:

		(₹ in Crores)
Particulars	For the year ended 31 <sup>st</sup> March, 2023	For the year ended 31 <sup>st</sup> March, 2022
Balance with banks (Refer Note no. 4(d)(i))		
- in current account	13.90	24.76
Cash on hand	0.11	0.06
Fixed Deposits having original maturity of less than 90 days	0.06	0.06
Balances as per statement of cash flows	14.07	24.88

### Note:

- 1. The Statement of Standalone Cash Flows has been prepared under the Indirect method as set out in Ind AS 7 "Statement of Cash Flows".
- 2. All figures in bracket are outflow.
- 3. Income taxes paid are treated as arising from operating activities and are not bifurcated between investing and financing activities.
- 4. The amendments to Ind AS 7 Statement of Cash Flow requires the entities to provide disclosures that enable users of financial statements to evaluate changes in liabilities arising from financial activities, including both changes arising from cash flows and non-cash changes, suggesting inclusion of a reconciliation between the opening and closing balances in the balance sheet for liabilities arising from financing activities, to meet the disclosure requirement. The amendment has become effective from 1st April, 2017 and the required disclosure is made below:

					(≺ in Crores)
Particulars	As at	Cash Flows	sh changes	As at 31st	
	1 <sup>st</sup> April, 2022	Net Proceeds/ (Repayment)	Fair value changes	Others	March, 2023
Long-Term Borrowings (Current and non-current)	251.26	(42.04)	-	(0.84)	210.06
Short-Term Borrowings	275.70	104.39	(0.30)		379.79

					(₹ in Crores)
Particulars	As at	Cash Flows	Non-ca	sh changes	As at 31st
	1 <sup>st</sup> April, 2021	Net Proceeds/ (Repayment)	Fair value changes	Others	March, 2022
Long-Term Borrowings (Current and non-current)	238.03	8.07	5.16	-	251.26
Short-Term Borrowings	288.24	(12.54)	-		275.70

Significant accounting policies (Note No. 1)

The accompanying notes form an integral part of these Financial Statements.

As per our attached report of even date

For T R Chadha & Co. LLP Chartered Accountants. Firm's Reg. No: 006711N/N500028

Brijesh Thakkar Partner Membership No. 135556 Place: Ahmedabad Date: 23<sup>rd</sup> May, 2023 en date For and on behalf of the Board of Directors

Arpit J. Vyas Global Managing Director DIN: 01540057 Place: Vitznau

Harshil R. Dalal Global CFO **Deohooti J. Vyas** WholeTime Director DIN: 00004876

Shrima C. Dave Company Secretary ACS 29292 Place: Ahmedabad Date: 23<sup>rd</sup> May, 2023

# **Standalone Statement of Changes in Equity**

For the year ended 31st March, 2023

### A. EQUITY SHARE CAPITAL

Particulars	As at 31 <sup>st</sup> Ma	arch, 2023	As at 31 <sup>st</sup> March, 2022		
	No. of Shares	(₹ in Crores)	No. of Shares	(₹ in Crores)	
Balance at the beginning of the year	15,67,83,095	31.36	15,67,83,095	31.36	
Changes in equity share capital due to prior period	-	-	-	-	
errors					
Restated balances as at beginning of the year	15,67,83,095	31.36	15,67,83,095	31.36	
Add: Issued during the year	-	-	-	-	
Balance at the end of the year	15,67,83,095	31.36	15,67,83,095	31.36	

### **B. OTHER EQUITY**

				1		(₹ i	n Crores)
Particulars	Reserves & Surplus			Other Comprehe	nsive Income		
	Securities Premium Reserve	Capital Redemption Reserve	Retained Earnings	Equity instruments through OCI	Cash flow hedge reserves	Capital Reserve	Total
Balance as on 1 <sup>st</sup> April, 2021	4,738.75	0.92	(144.46)	20.94	27.12	-	4,643.26
Change in accounting policies or prior period errors	-	-	-		-	-	-
Restated balance as at 1 <sup>st</sup> April, 2021	4,738.75	0.92	(144.46)	20.94	27.12	-	4,643.26
Profit/(Loss) for the year	-	-	(31.55)	-	-	-	(31.55)
Other comprehensive income for the year	-	-	0.10	(386.82)	(20.89)	-	(407.61)
Total Comprehensive Income for the year	-	-	(31.45)	(386.82)	(20.89)	-	(439.15)
Addition during the year	-	-		-	-	(3.68)	(3.68)
Balance as on 31 <sup>st</sup> March, 2022	4,738.75	0.92	(175.91)	(365.88)	6.23	(3.68)	4,200.42
Change in accounting policies or prior period errors	-	-	-	-	-	-	-
Restated balance as at 31 <sup>st</sup> March, 2022	4,738.75	0.92	(175.91)	(365.88)	6.23	(3.68)	4,200.42
Profit/(Loss) for the year		-	(58.87)	-	-		(58.87)
Other comprehensive income for the year	-	-	0.33	(10.04)	(48.90)	-	(58.61)
Total Comprehensive Income for the year	-	-	(58.54)	(10.04)	(48.90)	-	(117.48)
Balance as on 31 <sup>st</sup> March, 2023	4,738.75	0.92	(234.45)	(375.92)	(42.67)	(3.68)	4,082.95

Significant accounting policies (Note No. 1)

The accompanying notes form an integral part of these Financial Statements.

As per our attached report of even date

For T R Chadha & Co. LLP Chartered Accountants. Firm's Reg. No: 006711N/N500028

**Brijesh Thakkar** Partner Membership No. 135556

Place: Ahmedabad Date: 23<sup>rd</sup> May, 2023 For and on behalf of the Board of Directors

Arpit J. Vyas Global Managing Director DIN: 01540057 Place: Vitznau

Harshil R. Dalal Global CFO **Deohooti J. Vyas** WholeTime Director DIN: 00004876

Shrima C. Dave Company Secretary ACS 29292

Place: Ahmedabad Date: 23<sup>rd</sup> May, 2023

# **Significant Accounting Policies**

Standalone Financial Statements

### **1.0 BACKGROUND OF THE COMPANY**

Carbogen Dishman Amcis Limited (CIN: U74900GJ2007PLC051338) is a public company limited by shares incorporated on 17th July, 2007 under the provisions of the Companies Act, 1956, having its registered office at Dishman Corporate House, Iscon-Bopal Road, Ambli, Ahmedabad - 380058, Gujarat and is engaged in Contract Research and Manufacturing Services (CRAMS) and manufacture and supply of marketable molecules such as specialty chemicals, vitamins & chemicals and disinfectants. The equity shares of Dishman Carbogen Amcis Limited are listed on National Stock Exchange of India Ltd. ("NSE") and BSE Ltd. ("BSE") (collectively, the "Stock Exchanges").

### 2.0 SIGNIFICANT ACCOUNTING POLICIES

### 2.1 Basis of Preparation

These financial statements are the separate financial statements of the Company (also called standalone financial statements) prepared in accordance with Indian Accounting Standards ('Ind AS') notified under section 133 of the Companies Act 2013, read together with the Companies (Indian Accounting Standards) Rules, 2015 (as amended).

These financial statements have been prepared and presented under the historical cost convention, on the accrual basis of accounting except for certain financial assets and financial liabilities that are measured at fair values at the end of each reporting period, as stated in the accounting policies set out below. The accounting policies have been applied consistently over all the periods presented in these financial statements except as mentioned below in 2.2.

### 2.2 Statement of Compliance

The financial statements comply in all material aspects with Indian Accounting Standards (Ind AS) and other relevant provisions of the Act.

### 2.3 Inventories

Inventories are valued at cost as per moving weighted average price or net realisable value, whichever is lower after providing for obsolescence and other losses, where considered necessary. Cost includes all charges in bringing the goods to the point of sale, including octroi and other levies, transit insurance and receiving charges. Work-in-progress and finished goods include appropriate proportion of overheads and, where applicable, excise duty.

Inventories of stores and spare parts are valued at cost.

Net realizable value is the estimated selling price in the ordinary course of business, less estimated costs of completion and to make the sale.

### 2.4 Property, plant and equipment

Freehold land is carried at historical cost and not depreciated. All other property, plant and equipment are stated at historical cost less accumulated depreciation and accumulated impairment losses. Historical cost includes expenditure that is directly attributable to the acquisition of the items. Cost includes its purchase price including non cenvatable taxes and duties, directly attributable costs of bringing the asset to its present location and condition and initial estimate of costs of dismantling and removing the item and restoring the site on which it is located. Properties in the course of construction are carried at cost, less any recognised impairment loss. Such properties are classified to the appropriate categories of property, plant and equipment when completed and ready for intended use. Depreciation of these assets, on the same basis as other property assets, commences when the assets are ready for their intended use.

Subsequent costs are included in the asset's carrying amount or recognised as a separate asset, as appropriate, only when it is probable that future economic benefits associated with the item will flow to the Company and the cost of the item can be measured reliably.

The carrying amount of any component accounted for as a separate asset is derecognised when replaced. All other repairs and maintenance are charged to statement of profit or loss during the reporting period in which they are incurred.

Machinery spares, stand-by equipment and servicing equipment are recognised as property, plant and equipment when they meet the definition of property, plant and equipment. Otherwise, such items are classified as inventory.

An asset's carrying amount is written down immediately to its recoverable amount if the asset's carrying amount is greater than its estimated recoverable amount.

The residual values and useful lives of property, plant and equipment are reviewed at each financial year end and changes, if any, are accounted in the line with revisions to accounting estimates.

### Depreciation

Depreciation is calculated using the straight-line method to allocate their cost, net of their residual values, over their estimated useful lives. Depreciation on the subsequent cost capitalisation are depreciated over the remaining useful life of the assets.

Depreciation has been provided on straight line method and in the manner specified in Schedule II of the Companies Act, 2013 based on the useful life specified in Schedule II except where management estimate of useful life is different. The useful lives have been determined based on technical evaluation done by the management's expert taking into account the nature of the asset, past history of replacement, anticipated technology changes etc, which are different than those specified by Schedule II to the Companies Act; 2013 are given below:

Assets	Estimated useful life
Plant and Machinery	20/13/10 years
Electrical Installation	15 years
Laboratory Equipment	20/13/10 years

The residual values are not more than 5% of the original cost of the asset. The assets' residual values and useful lives are reviewed, and adjusted if appropriate, at the end of each reporting period.

### 2.5 Goodwill and Intangible assets

Intangible assets that are acquired by the Company, which have finite useful lives, are measured at cost less accumulated amortisation and accumulated impairment losses. Cost includes expenditures that are directly attributable to the acquisition of the intangible asset.

In respect of business combination that occurred prior to transition date, goodwill is included on the basis of its deemed cost, which represents the amount recorded under previous GAAP.

### Subsequent expenditure

Subsequent expenditure is capitalised only when it increase the future economic benefits embodied in the specific assets to which it relates. All other expenditure are recognised in profit or loss as incurred.

### Amortisation

Amortisation is recognised in profit or loss on a straight line basis over the estimated useful lives of the intangible assets from the date that they are available for use. The estimated useful lives are as follows:

Assets	Estimated useful life
Copyrights, patents and intellectual property rights	5 years
Computer Software	5 years

Goodwillarising on merger of Dishman Pharmaceuticals and Chemicals Ltd (DPCL) with the Company has been recognised as per the Court scheme. Said Goodwill was being amortized over the period of 15 years from the Appointed Date i.e. 1<sup>st</sup> January, 2015. In accordance with the power confirmed to Board of Directors by Honorable High Court through scheme, the Company has revised the balance estimate useful life to 15 years from 1<sup>st</sup> April, 2022.

## Internally generated intangible asset: Research and Development

Expenditure on research activity is recognised as expense in the period in which it is incurred. An internally generated intangible asset arising from development is recognised, if any only if, all of the following conditions have been fulfilled:

- Development costs can be measured reliably
- The product or process is technically and commercially feasible. Future economic benefits are probable and
- The Company intends to and has sufficient resources to complete development and to use or sell the asset.

### 2.6 Borrowing cost

General and specific borrowing costs that are directly attributable to the acquisition, construction or production of a qualifying asset are capitalised during the period of time that is required to complete and prepare the asset for its intended use. Qualifying assets are assets that necessarily take a substantial period of time to get ready for their intended use. Other borrowing costs are expensed in the period in which they are incurred.

# 2.7 Impairment of property, plant and equipment and intangible assets

Consideration is given at each balance sheet date to determine whether there is any indication of impairment of the carrying amount of the Company's each class of the property, plant and equipment or intangible assets. If any indication exists, an asset's recoverable amount is estimated. An impairment loss is recognized whenever the carrying amount of an asset exceeds its recoverable amount. The recoverable amount is the greater of the net selling price and value in use. In assessing value in use, the estimated future cash flows are discounted to their present value based on an appropriate discount factor.

### 2.8 Impairment of non-financial assets

Goodwill is tested for impairment annually as at 31<sup>st</sup> March and when circumstances indicate that the carrying value may be impaired.

Impairment is determined for goodwill by assessing the recoverable amount of each CGU (or group of CGU's) to which the goodwill relates. When the recoverable amount of the CGU is less than its carrying amount, an impairment loss is recognised. Impairment losses relating to goodwill are not reversed in future periods.

### 2.9 Foreign Currency translation

### **Functional and Presentation currency**

Items included in the financial statements of the Company are measured using the currency of the primary economic environment in which the entity operates ('the functional currency'). The financial statements are presented in Indian rupee (INR), which is Company's functional and presentation currency.

### **Transaction and balances**

Transactions in foreign currencies are initially recognised in the financial statements using exchange rates prevailing on the date of transaction. Monetary assets and liabilities denominated in foreign currencies are translated to the functional currency at the exchange rates prevailing at the reporting date and foreign exchange gain or loss are recognised in profit or loss.

Non-monetary items that are measured at fair value in a foreign currency are translated using the exchange rates at the date when the fair value was determined. Translation differences on non-monetary assets and liabilities such as equity instruments held at fair value through profit or loss are recognised in profit or loss as part of the fair value gain or loss and translation differences on non-monetary assets such as equity investments classified as FVOCI are recognised in other comprehensive income. Non-monetary items denominated in a foreign currency and measured at historical cost are translated at the exchange rate prevalent at the date of transaction. Foreign exchange differences regarded as an adjustment to the borrowing cost are presented in the Statement of profit or loss with in finance cost. All other foreign currency differences arising on translation are recognised in statement of profit and loss on net basis with in other gain/(losses).

### 2.10 Revenue recognition

Revenue is recognised to the extent that it is probable that the economic benefits will flow to the Company and the revenue can be reliably measured, regardless of when the payment is being made. Revenue is measured at the fair value of the consideration received or receivable, taking into account contractually defined terms of payment. Amounts disclosed as revenue are net of returns, trade discount, rebates, sales tax, value added taxes and Goods & Services Tax.

### Sale of goods

Revenue from sale of goods is recognised when the control of the goods have been transferred to the buyer, the associated costs and possible return of goods can be estimated reliably, there is no continuing management involvement with the goods, and the amount of revenue can be measured reliably. The performance obligation in the case of sale of goods is satisfied at a point in time i.e. when the material shift to the customer or on delivery to the customer as may be specified in the contract.

### Sales of services

Revenue from services rendered is generally recognized in proportion to the stage of completion of the transaction at the reporting date. The stage of completion of the contract is determined based on actual service provided as a proportion of the total service to be provided. Revenues from contracts priced on a time and material basis are recognised when services are rendered and related costs are incurred.

### **Dividend and interest income**

Dividend is recognised as income when the shareholder's right to receive payment has been established (provided that it is probable that the economic benefits will flow to the Company and the amount of income can be measured reliably).

Interest income is accrued on time basis, by reference

to the principal outstanding and at the effective interest rate applicable, which is the rate that exactly discounts estimated future cash receipts through the expected life of the financial asset to that asset's net carrying amount on initial recognition.

### **Export Incentives**

Duty drawback is recognized at the time of exports and the benefits in respect of licenses received by the Company against export made by it are recognized as and when goods are imported against them.

### 2.11 Employee benefits

Employee benefits include provident fund, superannuation fund, employee state insurance scheme, gratuity fund, compensated absences, long service awards and post-employment medical benefits.

### Defined contribution plans

The Company's contribution to provident fund, employee state insurance scheme and superannuation fund are considered as defined contribution plans and are charged as an expense based on the amount of contribution required to be made and when services are rendered by the employees.

### Defined benefit plans

For defined benefit plans in the form of gratuity fund, the cost of providing benefits is determined using the Projected Unit Credit method, with actuarial valuations being carried out at each balance sheet date. The present value of the defined benefit obligation is determined by discounting the estimated future cash outflows by reference to market yields at the end of the reporting period on government bonds that have terms approximating to the terms of the related obligation.

The net interest cost is calculated by applying the discount rate to the net balance of the defined benefit obligation and the fair value of plan assets. This cost is included in employee benefit expense in the statement of profit and loss.

Re-measurement gains and losses arising from experience adjustments and changes in actuarial assumptions are recognised in the period in which they occur, directly in other comprehensive income. They are included in retained earnings in the statement of changes in equity and in the balance sheet and will not be reclassified to profit or loss.

Changes in the present value of the defined benefit obligation resulting from plan amendments or curtailments are recognised immediately in profit or loss as past service cost.

### Short-term employee benefits

The undiscounted amount of short-term employee benefits expected to be paid in exchange for the services rendered by employees are recognised during the year when the employees render the service. These benefits include performance incentive and compensated absences which are expected to occur within twelve months after the end of the period in which the employee renders the related service.

The cost of short-term compensated absences is accounted as under:

- (a) In case of accumulated compensated absences, when employees render the services that increase their entitlement of future compensated absences; and
- (b) In case of non-accumulating compensated absences, when the absences occur.

### Long-term employee benefits

Compensated absences which are not expected to occur within twelve months after the end of the period in which the employee renders the related service are recognised as a liability at the present value of the defined benefit obligation as at the balance sheet date less the fair value of the plan assets out of which the obligations are expected to be settled.

### 2.12 Taxation

Income tax expense represents the sum of the tax currently payable and deferred tax.

### **Current tax**

The current income tax charge is calculated on the basis of the tax laws enacted or substantively enacted at the end of the reporting period. Taxable profit differs from 'profit before tax' as reported in the statement of profit and loss because of items of income or expense that are taxable or deductible in other years and items that are never taxable or deductible.

### **Deferred tax**

Deferred tax is recognised on temporary differences between the carrying amounts of assets and liabilities in the financial statements and the corresponding tax bases used in the computation of taxable profit. Deferred tax liabilities are generally recognised for all taxable temporary differences. Deferred tax assets are generally recognised for all deductible temporary differences to the extent that it is probable that taxable profits will be available against which those deductible temporary differences can be utilised. Such deferred tax assets and liabilities are not recognised if the temporary difference arises from the initial recognition (other than in a business combination) of assets and liabilities in a transaction that affects neither the taxable profit nor the accounting profit. In addition, deferred tax liabilities are not recognised if the temporary difference arises from the initial recognition of goodwill.

The carrying amount of deferred tax assets is reviewed at the end of each reporting period and reduced to the extent that it is no longer probable that sufficient taxable profits will be available to allow all or part of the asset to be recovered.

Deferred tax liabilities and assets are measured at the tax rates that are expected to apply in the period in which the liability is settled or the asset realised, based on tax rates (and tax laws) that have been enacted or substantively enacted by the end of the reporting period.

The measurement of deferred tax liabilities and assets reflects the tax consequences that would follow from the manner in which the Company expects, at the end of the reporting period, to recover or settle the carrying amount of its assets and liabilities.

Deferred tax assets and liabilities are offset if such items relate to taxes on income levied by the same governing tax laws and the company has a legally enforceable right for such setoff.

MAT Credits are in the form of unused tax credits that are carried forward by the Company for a specified period of time, hence it is grouped with Deferred Tax Asset.

### Current and deferred tax for the year

Current and deferred tax are recognised in profit or loss, except when they relate to items that are recognised in other comprehensive income or directly in equity, in which case, the current and deferred tax are also recognised in other comprehensive income or directly in equity respectively.

### 2.13 Leases

The Company, as a lessee, recognises a right-of-use asset and a lease liability for its leasing arrangements, if the contract conveys the right to control the use of an identified asset.

The contract conveys the right to control the use of an identified asset, if it involves the use of an identified asset and the Company has substantially all of the economic benefits from use of the asset and has right to direct the use of the identified asset. The cost of the right-of-use asset shall comprise of the amount of the initial measurement of the lease liability adjusted for any lease payments made at or before the commencement date plus any initial direct costs incurred. The right-ofuse assets is subsequently measured at cost less any accumulated depreciation, accumulated impairment losses, if any and adjusted for any remeasurement of the lease liability. The right of- use assets is depreciated using the straight-line method from the commencement date over the shorter of lease term or useful life of right-of-use asset.

The Company measures the lease liability at the present value of the lease payments that are not paid at the commencement date of the lease. The lease payments are discounted using the interest rate implicit in the lease, if that rate can be readily determined. If that rate cannot be readily determined, the Company uses incremental borrowing rate.

For short-term and low value leases, the Company recognises the lease payments as an operating expense on a straight-line basis over the lease term.

### 2.14 Financial instruments

A financial instrument is any contract that gives rise to a financial asset of one entity and a financial liability or equity instrument of another entity.

### A. Financial assets:

### (i) Classification, recognition and measurement:

Financial assets are recognized when the Company becomes a party to the contractual provisions of the instrument.

The company classifies its financial assets in the following measurement categories:

a) those to be measured subsequently at fair value (either through other comprehensive income, or through profit or loss), and

b) those to be measured at amortised cost.

The classification depends on the company's business model for managing the financial assets and whether the contractual terms of the financial asset give rise on specified dates to cash flows that are solely payments of principal and interest on the principal amount outstanding.

For assets measured at fair value, gains and losses will either be recorded in profit or loss or other comprehensive income. For investments in debt instruments, this will depend on the business model in which the investment is held. For investments in equity instruments, this will depend on whether the company has made an irrevocable election at the time of initial recognition to account for the equity investment at fair value through other comprehensive income.

Type of instruments	Classification	Rationale for classification	Initial measurement	Subsequent measurement
Debt instruments	Amortized cost	Assets that are held for collection of contractual cash flows where those cash flows represent solely payments of principal and interest on principal amount outstanding are measured at amortised cost.	At fair value plus transaction costs that are directly attributable to the acquisition of the financial asset.	Amortized cost is calculated using Effective Interest Rate (EIR) method, taking into account interest income, transaction cost and discount or premium on acquisition. EIR amortization is included in finance Income. Any gain and loss on derecognition of the financial instrument measured at amortised cost recognised in profit and loss account.
	Fair value through other comprehensive income (FVOCI)	Assets that are held for collection of contractual cash flows and for selling the financial assets, where the assets' cash flows represent solely payments of principal and interest on principal amount	At fair value plus transaction costs that are directly attributable to the acquisition of the financial asset.	Changes in carrying value of such instruments are recorded in OCI except for impairment losses, interest income (including transaction cost and discounts or premium on amortization) and foreign exchange gain/loss which is recognized in income statement.
		outstanding, are measured at FVOCI.		Interest income, transaction cost and discount or premium on acquisition are recognized in to income statement (finance income) using effective interest rate method.
	_			On derecognition of the financial assets measured at FVOCI, the cumulative gain or loss previously recognized in OCI is classified from Equity to Profit and Loss account in other gain and loss head.

	Fair value	Assets that do not	At fair value.	Change in fair value of
	through profit or loss (FVTPL)	meet the criteria for amortised cost or FVOCI are measured at fair value through profit or loss. A gain and loss on a debt instrument that is subsequently measured at fair value through profit or loss and is not part of a hedging relationship is recognized in profit or loss in the period in which arise.	Transaction costs of financial assets expensed to income statement.	such assets are recorded in income statement as other gains/(losses) in the period in which it arises. Interest income from these financial assets is included in the finance income.
Equity instruments	FVOCI	The Company's management has made an irrevocable election at the time of initial recognition to account for the equity investment (On an instrument basis) at fair value through other comprehensive income. This election is not permitted if the equity investment is held for trading. The classification is made on initial recognition and is irrevocable.	At fair value plus transaction costs that are directly attributable to the acquisition of the financial asset.	Change in fair value of such instrument are recorded in OCI. On disposal of such instruments, no amount is reclassified to income statement. Impairment losses (and reversal of impairment losses) on equity investments measured at FVOCI are not reported separately from other changes in fair value. Dividend income from such instruments are however recorded in income statement.
	FVTPL	When no such election is made, the equity instruments are measured at FVTPL.	At fair value. Transaction costs of financial assets expensed to income statement.	Change in fair value of such assets are recorded in income statement.

All financial assets are recognised initially at fair value and for those instruments that are not subsequently measured at FVTPL, plus/minus transaction costs that are attributable to the acquisition of the financial assets.

Trade receivables are carried at original invoice price as the sales arrangements do not contain any significant financing component. Purchases or sales of financial assets that require delivery of assets within a time frame established by regulation or convention in the market place (regular way trades) are recognised on the trade date, i.e., the date that the Company commits to purchase or sell the asset.

### (ii) Impairment:

In accordance with Ind AS 109, the Company applies Expected Credit Loss (ECL) model for measurement

and recognition of impairment loss on the following financial assets and credit risk exposure:

- a) Financial assets that are debt instruments, and are measured at amortised cost e.g., loans, debt securities, deposits, and bank balance.
- b) Trade receivables.

The Company follows 'simplified approach' for recognition of impairment loss allowance on trade receivables which do not contain a significant financing component.

The application of simplified approach does not require the Company to track changes in credit risk. Rather, it recognises impairment loss allowance based on lifetime ECLs at each reporting date, right from its initial recognition. The Company uses a provision matrix to determine impairment loss allowance on the portfolio of trade receivables. The provision matrix is based on its historically observed default rates over the expected life of the trade receivable and is adjusted for forward looking estimates. At every reporting date, historical observed default rates are updated and changes in the forward-looking estimates are analysed.

### (iii) Derecognition of financial assets:

A financial asset is derecognised only when

- (a) the company has transferred the rights to receive cash flows from the financial asset; or
- (b) retains the contractual rights to receive the cash flows of the financial asset, but assumes a contractual obligation to pay the cash flows to one or more recipients.

Where the company has transferred an asset, the company evaluates whether it has transferred substantially all risks and rewards of ownership of the financial asset. In such cases, the financial asset is derecognised. Where the company has not transferred substantially all risks and rewards of ownership of the financial asset, the financial asset is not derecognised.

Where the company has neither transferred a financial asset nor retains substantially all risks and rewards of ownership of the financial asset, the financial asset is derecognised if the company has not retained control of the financial asset. Where the company retains control of the financial asset, the asset is continued to be recognised to the extent of continuing involvement in the financial asset.

### (iv) Foreign exchange gain or losses:

The fair value of financial assets denominated in a foreign currency is determined in that foreign currency and translated at the spot rate at the end of each reporting period.

For foreign currency denominated financial assets measured at amortised cost and FVTPL, the exchange difference are recognised in profit or loss except for those which are designated and outstanding as hedging instruments in the hedging relationship.

Changes in the carrying amount of investments in equity instruments at FVTOCI relating to changes in foreign currency rates are recognised in other comprehensive income.

For the purpose of recognising foreign exchange gain and losses, FVTOCI debt instruments are treated as financial assets measured at amortised cost. Thus, the exchange differences on the amortised cost are recognised in profit or loss and other changes in the fair value of FVTOCI financial assets are recognised in other comprehensive income.

### (v) Investments in Subsidiaries:

The Company can value its investment in subsidiary as per one of the below options:

- 1. As per the option stated under Ind AS 101 and measured investments in equity instruments of subsidiaries at Cost as per Ind AS 27. The Carrying amount is reduced to recognise impairment, if any, in value of investments or
- 2. At fair value through OCI or fair value through profit or loss method as per the option given under Ind AS 109.

### B. Financial liabilities and equity instruments:

Debt and equity instruments issued by a entity are classified as either financial liabilities or as equity in accordance with the substance of the contractual arrangements and the definitions of a financial liability and an equity instrument.

### Classification, recognition and measurement:

### (a) Equity Instruments:

An equity instrument is any contract that evidences a residual interest in the assets of an entity after deducting all of its liabilities. Equity instruments issued by the company are recognised at the proceeds received, net of direct issue costs.

### (b) Financial liabilities:

### Initial recognition and measurement:

Financial liabilities are initially recognised at fair value plus any transaction costs that are attributable to the acquisition of the financial liabilities except financial liabilities at FVTPL which are initially measured at fair value.

### Subsequent measurement:

The financial liabilities are classified for subsequent measurement into following categories:

- at amortised cost
- at fair value through profit or loss (FVTPL)

### (i) Financial liabilities at amortised cost:

The company is classifying the following under amortised cost;

- Borrowings from banks
- Borrowings from others
- Finance lease liabilities
- Trade payables

Amortised cost for financial liabilities represents amount at which financial liability is measured at initial recognition minus the principal repayments, plus or minus the cumulative amortisation using the effective interest method of any difference between that initial amount and the maturity amount.

### (ii) Financial liabilities at fair value through profit or loss:

Financial liabilities held for trading are measured at FVTPL.

### Derecognition:

A financial liability is removed from the balance sheet when the obligation is discharged, or is cancelled, or expires. When an existing financial liability is replaced by another from the same lender on substantially different terms, or the terms of an existing liability are substantially modified, such an exchange or modification is treated as the derecognition of the original liability and the recognition of a new liability. The difference in the respective carrying amounts is recognised in the Statement of Profit and Loss.

paid on the financial liability and is included in the

### (c) Financial guarantees contracts:

'other gains and losses' line item.

Financial guarantee contracts issued by the Company are those contracts that require a payment to be made to reimburse the holder for a loss it incurs because the specified debtor fails to make a payment when due in accordance with the terms of a debt instrument. Financial guarantee contracts are recognised initially as a liability at fair value, adjusted for transaction costs that are directly attributable to the issuance of the guarantee. Subsequently, the liability is measured at the higher of the amount of loss allowance determined as per impairment requirements of Ind AS 109 and the amount recognised less cumulative amortisation.

### C. Derivative financial instruments:

Foreign exchange forward contracts are entered into by the Company to mitigate the risk of changes in foreign exchange rates associated with certain payables, receivables and forecasted transactions denominated in certain foreign currencies. Derivative contracts which do not qualify for hedge accounting under Ind AS109, are initially recognized at fair value on the date the contract is entered into and subsequently measured at fair value through profit or loss. Gain or loss arising from changes in the fair value of the derivative contracts are recognised in other comprehensive income. Realized gain or loss arising on forward contract/hedging instrument relating to forecast sales are included under Other Operating Revenue in the Statement of Profit and Loss. Derivatives contracts which are qualified for hedge accounting under Ind AS 109, are initially recognized at fair value on the date the contract is entered into and subsequently measured at fair value through other comprehensive income.

### D. Offsetting financial instruments:

Financial assets and liabilities are offset and the net amount is reported in the balance sheet where there is a legally enforceable right to offset the recognised amounts and there is an intention to settle on a net basis or realise the asset and settle the liability simultaneously.

### 2.15 Fair value measurement

The Company measures financial instruments, such as, certain investments at fair value at each balance sheet date.

Fair value is the price that would be received to sell an asset or paid to transfer a liability in an orderly transaction between market participants at the measurement date. The fair value measurement is based on the presumption that the transaction to sell the asset or transfer the liability takes place either:

- In the principal market for the asset or liability, or
- In the absence of a principal market, in the most advantageous market for the asset or liability.

The principal or the most advantageous market must be accessible by the company.

The fair value of an asset or a liability is measured using the assumptions that market participants would use when pricing the asset or liability, assuming that market participants act in their economic best interest.

All assets and liabilities for which fair value is measured or disclosed in the financial statements are categorised within the fair value hierarchy, described as follows, based on the lowest level input that is significant to the fair value measurement as a whole:

- Level 1 Quoted (unadjusted) market prices in active markets for identical assets or liabilities;
- Level 2 Valuation techniques for which the lowest level input that is significant to the fair value measurement is directly or indirectly observable;
- Level 3 Valuation techniques for which the lowest level input that is significant to the fair value measurement is unobservable.

### 2.16 Provisions and Contingencies

Provisions are recognised when the company has a present legal or constructive obligation as a result of past events, it is probable that an outflow of resources will be required to settle the obligation and the amount can be reliably estimated. Provisions are not recognised for future operating losses.

Provisions are measured at the present value of management's best estimate of the expenditure required to settle the present obligation at the end of the reporting period. The discount rate used to determine the present value is a pre-tax rate that reflects current market assessments of the time value of money and the risks specific to the liability. The increase in the provision due to the passage of time is recognised as interest expense.

A provision for onerous contracts is recognized when the expected benefits to be derived by the Company from a contract are lower than the unavoidable cost of meeting its obligations under The provision has been recognised where cost to fulfil the terms of the project contracts are estimated to be higher than financial and economics benefits to be received. Before a provision is established, the Company recognizes any impairment loss on the assets associated with that contract.

Contingent liabilities are recognised at their fair value only, if they were assumed as part of a business combination. Contingent assets are not recognised. However, when the realisation of income is virtually certain, then the related asset is no longer a contingent asset, and is recognised as an asset. Information on contingent liabilities is disclosed in the notes to the financial statements, unless the possibility of an outflow of resources embodying economic benefits is remote. The same applies to contingent assets where an inflow of economic benefits is probable.

### 2.17 Segment reporting

Operating segments are reported in a manner consistent with the internal reporting provided to the CODM. The CODM monitors the operating results of its business Segments separately for the purpose of making decision about the resources allocation and performance assessment. Segment performance is evaluated based on the profit or loss and is measured consistently with profit or loss in the financial statements. CODM reviews the results of the Group engaged in the business of Contract Research and Manufacturing Services (CRAMS), quats, specialty chemicals, Vitamins D3 and its analogues, cholesterols, disinfectants etc. Accordingly, the Company as a whole is a single segment.

### 2.18 Cash and cash equivalent

Cash and cash equivalent in the balance sheet comprises cash at bank and on hand and short-term deposits with an original maturity of three months or less, which are subject to an insignificant risk of changes in value. Bank overdrafts are shown within borrowings in current liabilities in the balance sheet.

### 2.19 Dividend distribution to equity shareholders

Dividend distributed to Equity shareholders is recognised as distribution to owners of capital in the Statement of Changes in Equity, in the period in which it is paid.

### 2.20 Earnings per share

The basic Earnings Per Share ("EPS") is computed by dividing the net profit/(loss) after tax for the year attributable to the equity shareholders by the weighted average number of equity shares outstanding during the year.

For the purpose of calculating diluted earnings per share, net profit/(loss) after tax for the year attributable to the equity shareholders and the weighted average number of equity shares outstanding during the year are adjusted for the effects of all dilutive potential equity shares.

### 2.21 Current/Non-current classification

An assets is classified as current if:

- (a) it is expected to be realised or sold or consumed in the Company's normal operating cycle;
- (b) it is held primarily for the purpose of trading;
- (c) it is expected to be realised within twelvemonths after the reporting period; or
- (d) it is cash or a cash equivalent unless it is restricted from being exchanged or used to settle a liability for at least twelve months after the reporting period.

All other assets are classified as non-current.

A liability is classified as current if:

- (a) it is expected to be settled in normal operating cycle;
- (b) it is held primarily for the purpose of trading;
- (c) it is expected to be settled within twelvemonths after the reporting period;
- (d) it has no unconditional right to defer the settlement of the liability for at lease twelvemonths after the reporting period.

All other liabilities are classified as non-current.

The operating cycle is the time between acquisition of assets for processing and their realisation in cash and cash equivalents. The Company's normal operating cycle is twelve months.

# 2.22 Significant accounting estimates, judgements and assumptions

The preparation of the Company's financial statements in conformity with Ind AS requires management to make judgements, estimates and assumptions that affect the reported amounts of revenues, expenses, assets and liabilities and the accompanying disclosures. and the disclosure of contingent liabilities. Uncertainty about these assumptions and estimates could result in outcomes that require a material adjustment to the carrying amount of assets or liabilities affected in future periods. The estimates and associated assumptions are based on historical experience and various other factors that are believed to be reasonable under the circumstances existing when the financial statements were prepared. The estimates and underlying assumptions are reviewed on an ongoing basis. Revision to accounting estimates is recognised in the year in which the estimates are revised and in any future year affected.

In the process of applying the Company's accounting policies, management has made the following judgements which have significant effect on the amounts recognised in the financial statements:

# a. Useful lives of property, plant and equipment and Goodwill: Determination of the estimated useful life of tangible assets and the assessment as to which components of the cost may be capitalised.

Useful life of tangible assets is based on the life specified in Schedule II of the Companies Act, 2013 and also as per management estimate for certain category of assets. Assumption also need to be made, when company assesses, whether as asset may be capitalised and which components of the cost of the assets may be capitalised. The goodwill recorded on merger has been amortised in accordance with the power confirmed to Board of Directors by Honorable High Court through scheme.

- b. Arrangement containing lease: At the inception of an arrangement whether the arrangement is or contain lease. At the inception or reassessment of an arrangement that contains a lease, Company separates payments and other consideration required by the arrangement into those for the lease and those for the other elements on the basis of their relative fair values. The Company has determined, based on an evaluation of the terms and conditions of the arrangements, that such contracts are not in the nature of leases.
- c. Service Income: The Company uses the percentage of completion method in accounting for its fixed price contract. Use of percentage of completion requires the Company to estimate the service performed to date as a proportion of the total service to be performed. Determination of the stage of completion is technical matter and determined by the management experts.
- d. Fair value measurement of financial instruments: When the fair values of financial assets and financial liabilities recorded in the Balance Sheet cannot be measured based on quoted prices in active markets, their fair value is measured using appropriate valuation techniques. The inputs for these valuations are taken from observable sources where possible, but where this is not feasible, a degree of judgement is required in establishing fair values. Judgements include considerations of various inputs including liquidity risk, credit risk, volatility etc. Changes in assumptions/judgements about these factors could affect the reported fair value of financial instruments.
- e. Defined benefit plan: The cost of the defined benefit gratuity plan and other post-employment benefits and the present value of the gratuity obligation are determined using actuarial valuations. An actuarial valuation involves making various assumptions that may differ from actual developments in the future. These include the determination of the discount rate, future salary increases and mortality rates. Due to the complexities involved in the valuation and its long term nature, a defined benefit obligation is highly sensitive to changes in these assumptions. All assumptions are reviewed at each reporting date.
- f. Allowances for uncollected accounts receivable and advances: Trade receivables do not carry interest and are stated at their normal value as

reduced by appropriate allowances for estimated irrecoverable amounts. Individual trade receivables are written off when management deems them not collectable. Impairment is made on the expected credit loss model, which are the present value of the cash shortfall over the expected life of the financial assets. The impairment provisions for financial assets are based on assumption about the risk of default and expected loss rates. Judgement in making these assumption and selecting the inputs to the impairment calculation are based on past history, existing market condition as well as forward looking estimates at the end of each reporting period.

- g. Allowances for inventories: Management reviews the inventory age listing on a periodic basis. This review involves comparison of the carrying value of the aged inventory items with the respective net realizable value. The purpose is to ascertain whether an allowance is required to be made in the financial statements for any obsolete and slow-moving items. Management is satisfied that adequate allowance for obsolete and slow-moving inventories has been made in the financial statements.
- h. Impairment of non-financial assets: The Company assesses at each reporting date whether there is an indication that an asset may be impaired. If any indication exists, the Company estimates the asset's recoverable amount. An asset's recoverable amount is the higher of an asset's or Cash Generating Units (CGU's) fair value less costs of disposal and its value in use. It is determined for an individual asset, unless the asset does not generate cash inflows that are largely independent of those from other assets or a groups of assets. Where the carrying amount of an asset or CGU exceeds its recoverable amount, the asset is considered impaired and is written down to its recoverable amount.

In assessing value in use, the estimated future cash flows are discounted to their present value using pre-tax discount rate that reflects current market assessments of the time value of money and the risks specific to the asset. In determining fair value less costs of disposal, recent market transactions are taken into account, if no such transactions can be identified, an appropriate valuation model is used.

i. Taxation: Deferred tax assets are recognised for unused tax losses to the extent that it is probable that taxable profit will be available against which the losses can be utilised. Significant management judgment is required to determine the amount of deferred tax assets that can be recognised, based upon the likely timing and the level of future taxable profits together with future tax planning strategies. Management judgement is required for the calculation of provision for income taxes and deferred tax assets and liabilities. Company reviews at each balance sheet date the carrying amount of deferred tax assets. The factors used in estimates may differ from actual outcome which could lead to significant adjustment to the amounts reported in the financial statements.

j. Contingencies: Management judgement is required for estimating the possible outflow of resources, if any, in respect of contingencies/claim/ litigation against company as it is not possible to predict the outcome of pending matters with accuracy.

### 2.23 Recent Accounting Pronouncements

MCA notifies Companies (Indian Accounting Standards) Amendment Rules, 2023 vide Notification No. G.S.R 242(E) Dated: 31<sup>st</sup> March, 2023 and further amended Companies (Indian Accounting Standards) Rules, 2015, which shall come into force with effect from 1<sup>st</sup> day of April, 2023.

The MCA has carried amendments to the following existing standards which will be effective from 1<sup>st</sup> April, 2023. The Company is not expecting any significant impact in the financial statements from these amendments. The quantitative impacts would be finalized based on a detailed assessment which has

been initiated to identify the key impacts along with evaluation of appropriate transition options.

- 1. Ind AS1 Presentation of Financial Statements
- 2. Ind AS 8 Accounting Policies, Changes in Accounting Estimates and Errors
- 3. Ind AS 12 Income Taxes
- 4. Ind AS 101 First-time Adoption of Indian Accounting Standards
- 5. Ind AS 102 Share Based Payment
- 6. Ind AS 103 Business Combinations
- 7. Ind AS 107 Financial Instruments: Disclosures
- 8. Ind AS 109 Financial Instruments
- 9. Ind AS115 Revenue from Contracts with Customers
- 10. Ind AS 34 Interim Financial Reporting

atements
nancial St
<b>S Finar</b>
A bul ar
tandalor
f the Sta
Part of
orming
Notes f

# NOTE 2: PROPERTY, PLANT AND EQUIPMENT

												(₹ in Crores)
Particulars	Freehold land	Leasehold land	Buildings	Plant and Equipment	Furniture & Fixtures	Vehicles	Office equipment & Computer & Printers	Electrical Installations	Laboratory Equipments	Total	Right of use of assets	Capital work- in-progress
Year ended 31st March, 2022												
Gross carrying amount												
Opening balance	137.23	149.34	133.83	450.55	11.29	15.75	24.86	57.36	25.78	1,005.98	23.13	79.36
Additions			3.48	9.37	1.06	1.66	2.06	0.85	1.06	19.51		40.49
Disposals (refer note (v) below)		(16.69)	(7.79)	(15.10)	(0.18)	(3.25)	(0.72)	(1.48)	(0.07)	(45.28)	1	
Transfers										1		(5.73)
Closing balance	137.23	132.64	129.52	444.83	12.16	14.15	26.19	56.73	26.77	980.20	23.13	114.12
Accumulated depreciation												
Opening balance	1	11.56	26.25	187.11	5.75	8.88	9.82	29.93	11.41	290.70	7.68	T
Charge for the year		2.03	4.62	27.99	0.84	1.84	3.91	4.36	1.70	47.27	4.0J	1
Disposals (refer note (v) below)		(2.56)	(1.70)	(4.78)	(0.07)	(2.40)	(0.59)	(0.67)	(0.03)	(12.80)		I
<b>Closing balance</b>	·	11.03	29.15	210.32	6.51	8.33	13.12	33.62	13.07	325.17	11.70	I
Net carrying amount	137.23	121.61	100.36	234.51	5.65	5.82	13.07	23.10	13.70	655.03	11.43	114.12
Year ended 31st March, 2023												
Gross carrying amount												
Opening balance	137.23	132.64	129.52	444.83	12.16	14.15	26.19	56.73	26.77	980.20	23.13	114.12
Additions		I	22.03	73.42	2.27	7.03	3.71	4.91	6.16	119.53		110.39
Disposals			-	(4.19)	(U.11)	(1.29)	(0.49)	(0.77)	(0.23)	(7.08)		
Transfers										'		(82.63)
Closing balance	137.23	132.64	151.55	514.06	14.32	19.89	29.41	60.87	32.70	1,092.67	23.13	141.88
Accumulated depreciation												
Opening balance		11.03	29.15	210.32	6.51	8.33	13.12	33.62	13.07	325.17	11.70	I
Charge for the year		1.52	4.62	26.09	16:0	1.98	4.25	3.95	1.72	45.04	4.02	I
Disposals				(2.24)	(60:0)	(1.02)	(0.39)	(12:0)	(0.22)	(4.67)		I
Closing balance		12.56	33.78	234.17	7.33	9.29	16.99	36.86	14.57	365.54	15.72	ı
Net carrying amount	137.23	120.08	77.711	279.89	6.99	10.60	12.42	24.01	18.13	727.12	7.41	141.88

### Note:

(i) Property, plant & Equipment pledged as a security:

Refer Note 11(a) for information on Property, Plant & Equipment pledged as a security by the Company

(ii) Contractual Obligation:

Refer Note 30 for disclosure of Contractual Obligation for the acquisition of Property, plant & Equipment.

(iii) Amount of interest capitalised during the year ₹ 4.64 Crores (Previous year ₹ 3.73 Crores).

(iv) Right of use assets are rights for lease of factory building and other assets.

(v) Disposals of assets in FY 21-22 includes transfer of net block of ₹ 17.34 Crores on business transfer agreement (refer note 37).

(vi) Ageing of Capital Work in Progress:

### 2022-23

Capital Work in Progress	Am	ount in CW	P for a perio	od of	Total
	Less than 1 year	1-2 years	2-3 years	More than 3 years	
Projects in progress	111.20	21.62	7.37	1.69	141.88
Projects temporarily suspended	-	-	-	-	-

### 2021-22

Capital Work in Progress	Am	ount in CW	P for a perio	od of	Total
	Less than 1 year	1-2 years	2-3 years	More than 3 years	
Projects in progress	39.74	24.58	23.73	26.07	114.12
Projects temporarily suspended	-	-	-	-	-

The company does not have any project under capital work-in-progress, whose completion is overdue w.r.t to its cost & timeline compared to its original plan.

### **NOTE 3: INTANGIBLE ASSETS**

				(₹ in Crores)
Particulars	Computer software	Copyrights, patents & other Intellectual property rights, services and operating rights	Total	Goodwill
Year ended 31 <sup>st</sup> March, 2022				
Gross carrying amount				
Opening balance	7.53	0.78	8.31	1,326.86
Additions	0.25	-	0.25	-
Closing balance	7.78	0.78	8.56	1,326.86
Accumulated amortisation			-	
Opening balance	2.74	0.65	3.39	552.83
Charge for the year	1.21	0.02	1.23	88.45
Closing balance	3.95	0.67	4.62	641.28
Closing net carrying amount	3.83	0.11	3.94	685.58
Year ended 31 <sup>st</sup> March, 2023				
Gross carrying amount				

### NOTE 3: INTANGIBLE ASSETS (Contd.)

				(₹ in Crores)
Particulars	Computer software	Copyrights, patents & other Intellectual property rights, services and operating rights	Total	Goodwill
Opening balance	7.78	0.78	8.56	1,326.86
Additions	5.40	-	5.40	-
Closing balance	13.18	0.78	13.96	1,326.86
Accumulated amortisation				
Opening balance	3.95	0.67	4.62	641.28
Charge for the year	1.42	0.02	1.44	45.71
Closing balance	5.37	0.69	6.06	686.99
Net carrying amount	7.81	0.09	7.90	639.87

# Intangible assets under development aging schedule 2022-23

				(=	₹ in Crores)
Intangible assets under development	Amount in Intangible under development for a period of				Total
	Less than 1 year	1-2 years	2-3 years	More than 3 years	
Projects in progress	0.26	0.02	0.73	-	1.01
Projects temporarily suspended	-	-	-	-	-

### 2021-22

(₹ in Crores)

Intangible assets under development	Amount ir	Amount in Intangible under development for a period of			Total
	Less than 1 year	1-2 years	2-3 years	More than 3 years	
Projects in progress	1.77	1.88	-	_	3.65
Projects temporarily suspended	-	-	-	-	-

The company does not have any project under Intangible Assets Under Development, whose completion is overdue w.r.t to its cost & timeline compared to its original plan.

### Goodwill

The goodwill at each CGU level (acquisition on account of merger of erstwhile DPCL) is tested for impairment at least annually and when events occur or changes in circumstances indicate that the recoverable amount is less than its carrying value. The recoverable amount is based on a value-in-use calculation using the discounted cash flow method. The value-in-use calculation is made using the net present value of the projected post-tax cashflows for next 5 years and the Terminal Value at the end of the 5 years (after considering the relevant long-term growth rate).

### Key assumptions used in the value in use calculations

The Cash flow projections includes specific estimates for 5 years developed using expected margins, internal forecast and a terminal growth rate thereafter of 3.50% p.a. The value assigned to the assumption reflects past experience and are consistent with the management's plan for focusing operation in these locations. The management believes that the planned market share growth per year for next 5 years is reasonably achievable.

Discount rate reflects the current market assessment of the risks specific to a CGU. The discount rate is estimated based on the weighted average cost of capital for respective CGU. Post-tax discount rate used was 13.33% p.a.

The Company believes that any reasonably possible change in the key assumptions on which a recoverable amount is based would not cause the aggregate carrying amount to exceed the aggregate recoverable amount of the cash generating unit.

Based on the above assumptions and analysis, no impairment was identified for any of the CGU as at 31st March, 2023.

### **NOTE 4: FINANCIAL ASSETS**

### 4(a) (i) Non-current investments

			(₹ in Crores)
Particulars	% of holding	As at 31 <sup>st</sup> March, 2023	As at 31 <sup>st</sup> March, 2022
Investment in equity instruments (fully paid-up)			
A) Quoted			
(i) Investment in Quoted Equity shares carried at Fair value through Other Comprehensive Income			
Bank of India (31st March, 2023: 2,100 (Previous Year: 2,100) equity shares of Face value of ₹ 10/- each fully paid up)		0.02	0.01
(ii) Other investment carried at cost			
IRB INVIT FUND* (31st March, 2023: 5,80,000 (Previous Year: 5,80,000) bonds of Face value of ₹ 100/- each)		4.11	4.30
B) Unquoted			
(i) Investment in subsidiaries carried at cost			
(a) Dishman Carbogen Amcis (Europe) Ltd. (31 <sup>st</sup> March, 2023: 1,59,000 (Previous Year: 1,59,000) equity shares of Face value of GBP 1/- each fully paid up)	100%	364.00	364.00
(b) Dishman Australasia Pty Ltd. (31 <sup>st</sup> March, 2023: Nil (Previous Year: 1,00,000) equity shares of Face value of AUD 1/- each fully paid up)	100%	-	0.38
(c) Dishman International Trade (Shanghai) Co. Ltd. (No. of Shares not specified)	100%	7.00	7.00
(d) Dishman USA Inc. (31st March, 2023: 3,00,000 (Previous Year: 3,00,000) equity shares of Face value of USD 1/- each fully paid up)	100%	16.00	16.00
(e) CARBOGEN AMCIS Holding AG (31 <sup>st</sup> March, 2023: 2,80,00,000 (Previous Year: 2,80,00,000) equity shares of Face value of CHF 1/- each fully paid up)	76.92%	2,155.00	2,155.00
(f) Dishman Cabogen Amcis (Singapore) Pte Ltd. (31 <sup>st</sup> March, 2023: 3,90,77,125 (Previous Year: 3,90,77,125) equity shares of Face value of SGD 1/- each fully paid up)	31.04%	188.91	188.91
(g) Dishman Middle East FZE (31st March, 2023: Nil (Previous Year: 6) equity shares of Face value of AED 1,50,000/- each fully paid up)	100%	-	2.00
(h) Dishman Carbogen Amcis (Japan) Ltd. (31 <sup>st</sup> March, 2023: 3,000 (Previous Year: 3,000) equity shares of Face value of JPY 50,000/- each fully paid up)	49%	6.27	6.27
(i) Dishman Biotech Ltd. (3] <sup>st</sup> March, 2023: 65,00,000 (Previous Year: 65,00,000) equity shares of Face value of ₹ 10/- each fully paid up)	100%	19.50	19.50
(j) Dishman Carbogen Amcis Technology AG (31 <sup>st</sup> March, 2023: 1000 (Previous Year: Nil) equity shares of Face value of CHF 100/- each fully paid up)	100%	0.90	-

### **NOTE 4: FINANCIAL ASSETS**

### 4(a) (i) Non-current investments (Contd.)

			(₹ in Crores)
Particulars	% of holding	As at 31 <sup>st</sup> March, 2023	As at 31 <sup>st</sup> March, 2022
(ii) Investment in subsidiaries which are carried at Fair value through Other Comprehensive Income			
Visible Investments Private Limited (Refer Note no. 28B) (31st March, 2023: 20,214,800 (Previous Year: 20,214,800) equity shares of Face value of ₹ 10/- each fully paid up)	100%	20.21	20.21
(iii) Investment in other entities which are carried at Fair value through Other Comprehensive Income			
(a) Dishman Infrastructure Limited** (31st March, 2023: 263,159 (Previous Year: Nil) equity shares of Face value of ₹ 10/- each fully paid up)	5.00%	43.37	-
(b) CAD Middle East Pharmaceuticals Ind LLC (31st March, 2023: 21,900 (Previous Year: 21,900) equity shares of Face value of SAR 1,000/- each fully paid up)	10.95%	12.03	27.48
(c) Nami Trading Co-FZE LLC (31st March, 2023: 15 (Previous Year: 15) equity shares of Face value of AED 1,000/- each fully paid up)	-	0.04	0.04
(d) Stuti(Ambawadi) Owners' Association <sup>#</sup> (31 <sup>st</sup> March, 2023: 30 (Previous Year: 30) equity shares of Face value of ₹ 100/- each fully paid up)	-	0.00	0.00
(e) Sangeeta Plaza iflex Office Premises Co-op Society Ltd. <sup>#</sup> (31 <sup>st</sup> March, 2023: 50 (Previous Year: 50) equity shares of Face value of ₹ 50/- each fully paid up)	-	0.00	0.00
Total (equity instruments)		2,837.36	2,811.09
Total non-current investments		2,837.36	2,811.09
Aggregate amount of quoted investments and market value thereof		0.02	0.01
Aggregate amount of quoted investments and carried at cost thereof		4.11	4.30
Aggregate amount of unquoted investments- book value/market value		2,833.23	2,806.79

\*For Investments pledged as security against working capital loan from Bajaj Finance Limited (see Note 11).

\*\* Conversion of Loan including accrued interest into Investment.

<sup>#</sup> Amount is below ₹1 Lakh.

1. Equity Shares designated as at Fair value through Other Comprehensive Income:

At 1<sup>st</sup> April, 2016 the company designated the investments in other entities shown below as equity shares at Fair value through other comprehensive income because these equity shares represent investments that the company intends to hold for long term strategic purpose.

		(₹ in Crores)
Particulars	Fair value as at 31-03-2023	Fair value as at 31-03-2022
1. Dishman Infrastructure Limited	43.37	-
2. CAD Middle East Pharmaceuticals Ind LLC	12.03	27.48
3. Nami Trading Co-FZE LLC	0.04	0.04
4. Bank of India	0.02	0.01

**Investments:** The investment at each CGU level is tested for impairment at least annually and when events occur or changes in circumstances indicate that the recoverable amount is less than its carrying value. The recoverable amount is based on a value-in-use calculation using the discounted cash flow method. The value-in-use calculation is made using the net present value of the projected post-tax cash flows for next 5 years and the Terminal Value at the end of the 5 years (after considering the relevant long-term growth rate).

**Key assumptions used in the value in use calculations:** The Cash flow projections includes specific estimates for 5 years developed using expected margins, internal forecast and a terminal growth rate thereafter of 2.50% p.a. The value assigned to the assumption reflects past experience and are consistent with the management's plan for focusing operation in these locations. The management believe that the planned market share growth per year for next 5 years is reasonably achievable. Discount rate reflects the current market assessment of the risks specific to a CGU.

The discount rate is estimated based on the weighted average cost of capital for respective CGU. Post-tax discount rate used was 8.5% p.a. for the year ended 31<sup>st</sup> March, 2023.

The Company believes that any reasonably possible change in the key assumptions on which a recoverable amount is based would not cause the aggregate carrying amount to exceed the aggregate recoverable amount of the cash generating unit.

Based on the above assumptions and analysis, no impairment was identified for any of the CGU as at 31st March, 2023.

### 4(a) (ii) Current investments

		(₹ in Crores)
Particulars	As at 31⁵t March, 2023	As at 31 <sup>st</sup> March, 2022
Investment in equity instruments (fully paid-up)		
Quoted		
Other investment which are carried at Fair value through statement of profit and loss		
Tata Capital Financial Services Limited: Bond* (31st March, 2023: 250 (previous Year Nil) bonds of face value ₹ 10,00,000)	26.50	-
Union Bank Perpetual Bond (31st March, 2023: Nil (previous Year 10 having face value of ₹ 1,00,00,000) bonds of face value ₹ 1,00,00,000)	-	10.39
Canara Bank Perpetual Bond (31st March, 2023: Nil (previous Year 5 having face value of ₹ 1,00,00,000) bonds of face value ₹ 1,00,00,000)	-	5.03
Union OverNight Fund (31st March, 2023: 926.66 (previous Year 926.66) Units of Mutual Fund)	0.11	0.10
Union Liquid Fund (31st March, 2023: Nil (previous Year 1,23,126.17) Units of Mutual Fund)	-	25.03
Aditya Birla Sun Life Money Manager Fund (31st March, 2023: Nil (previous Year 35096.950) Units of Mutual Fund)	-	1.04
Axis Liquid Fund-Growth# (31st March, 2023: 25919.462 (previous Year 25919.462) Units of Mutual Fund)	6.48	6.13
SBI MLDF R-GROWTH (31st March, 2023: Nil (Previous Year 1,61,180.599) Units of Mutual fund)	-	55.21
Bank of Baroda Perpetual Bond* (31st March, 2023: 15 (Previous Year: 15) bonds of Face value of ₹ 100,00,000/- each)	15.57	15.50
State Bank of India Perpetual Bond (31st March, 2023: Nil (Previous Year: 15) bonds of Face value of ₹ 100,00,000/- each)	-	15.18
Muthoot Microfin Limited (31st March, 2023: Nil (Previous Year: 100) unit of NCD of Face value of ₹ 10,00,000/- each)	-	10.80

# 4(a) (ii) Current investments (Contd.)

		(₹ in Crores)
Particulars	As at 31st March, 2023	As at 31 <sup>st</sup> March, 2022
Union Corporate Bond Fund (31st March, 2023: Nil (previous Year 4,102,392.645) Units of Mutual Fund)	-	5.13
Baroda Cycle Fund (31st March, 2023: Nil (previous Year 4,999,740.013) Units of Mutual Fund)	-	4.96
SBI Focus Fund (31st March, 2023: 297,101.787 (previous Year 297,101.787) Units of Mutual Fund)	6.47	6.94
AEL-Comercial Paper (31st March, 2023: Nil (previous year: Commercial paper having face value of ₹ 50 Crores)	-	49.73
SBI Magnum (31st March, 2023: Nil (previous Year 35,149.018) Units of Mutual Fund)	-	10.01
Spandana Sphoorty Financial Limited: Bond (31st March, 2023: 515 (previous Year Nil) bonds of face value ₹ 1,00,000)	8.03	-
Urgo Capital Limited: Bond (31st March, 2023: 10 (previous Year Nil) bonds of face value ₹ 10,00,000)	1.06	-
Baroda BNP Paribas Flexi Cap Fund (31st March, 2023: 19,99,890.005 (previous Year Nil) Units of Mutual Fund)	1.93	-
Baroda BNP Paribas Multi Asset Fund (31st March, 2023: 24,99,875.006 (previous Year Nil) Units of Mutual Fund)	2.50	-
Baroda BNP Paribas NIFTY Index Fund (31st March, 2023: 5,00,345.256 (previous Year Nil) Units of Mutual Fund)	0.51	-
Axis Money Market Mutual Fund 31 <sup>st</sup> March, 2023: 52,028.413 (previous Year Nil) Units of Mutual Fund	6.34	-
Total current investments	75.49	221.19
Aggregate amount of quoted investments and market value thereof	75.49	221.19
Aggregate amount of unquoted investments	-	

\*For Investments pledged as security against working capital loan from Bajaj Finance Limited (see Note 11). # Pledged as margin

# 4(b) Trade receivables

		(₹ in Crores)
Particulars	As at 31 <sup>st</sup> March, 2023	As at 31 <sup>st</sup> March, 2022
Trade receivable considered good, Unsecured	147.83	66.31
Less: Impairment loss allowance	(1.03)	(0.65)
Total receivables	146.80	65.66

# Trade Receivables ageing schedule as on 31-03-2023

						(₹ in	Crores)
Particulars	Not Due	0-180	180- 365	1-2 year	2-3 year	More than 3 year	TOTAL
(i) Undisputed Trade receivables – considered good	105.78	18.32	21.91	0.29	0.77	0.76	147.83
<ul> <li>Undisputed Trade Receivables – which have significant increase in credit risk</li> </ul>	-	-	-	-	-	-	-
(iii) Undisputed Trade Receivables – credit impaired	-	-	-	-	-	-	-
(iv) Disputed Trade Receivables – considered good	-	-	-	-	-	-	-
<ul> <li>(v) Disputed Trade Receivables – which have significant increase in credit risk</li> </ul>	-	-	-	-	-	-	-
(vi) Disputed Trade Receivables – credit impaired	-	-	-		-	-	-
	105.78	18.32	21.91	0.29	0.77	0.76	147.83
Less: impairment loss allowance							(1.03)
Total							146.80

### Trade Receivables ageing schedule as on 31-03-2022

						(₹ in	Crores)
Particulars	Not Due	0-180	180- 365	1-2 year	2-3 year	More than 3 year	TOTAL
(i) Undisputed Trade receivables – considered good	52.27	9.26	0.97	0.97	0.49	2.33	66.31
<ul> <li>Undisputed Trade Receivables – which have significant increase in credit risk</li> </ul>	-	-	-	-	-	-	-
(iii) Undisputed Trade Receivables – credit impaired	-	-	-	-	-	-	-
(iv) Disputed Trade Receivables – considered good	-	-	-	-	-	-	-
<ul> <li>(v) Disputed Trade Receivables – which have significant increase in credit risk</li> </ul>	-	-	-	-	-	-	-
(vi) Disputed Trade Receivables – credit impaired	-	-	-	-	-	-	-
	52.27	9.26	0.97	0.97	0.49	2.33	66.31
Less: impairment loss allowance							(0.65)
Total							65.66

1. Of the above, trade receivables from related parties are as below:

		(₹ in Crores)
Particulars	As at 31 <sup>st</sup> March, 2023	As at 31 <sup>st</sup> March, 2022
Trade Receivables (Refer Note No. 31)	117.44	57.06
Less: Impairment loss allowance	-	-
	117.44	57.06

2. No trade or other receivables are due from directors or other officers of the Company either severally or jointly with any other person.

3. Trade receivable due from private companies in which any director is a partner, director or a member is ₹ 0.28 Crores (Previous Year: ₹ 0.34 Crores).

4. Trade receivable are non- interest bearing and are generally on credit terms in the rage of 30 to 120 days.

- 5. The company's exposure to credit and currency risk and loss allowances related to trade receivables are disclosed in Note 25.
- 6. For receivables pledge as securities against borrowings see Note 11.
- 7. Ageing of customers are considered from due date of invoice.
- 8. Trade receivables includes unbilled amount of ₹ 8.16 Crores

# 4 (c) Loans

				(₹ in Crores)
Particulars	As at 3	<sup>st</sup> March, 2023	As at 31	<sup>st</sup> March, 2022
	Current	Non-current	Current	Non-current
Loans considered good - Unsecured				
Loan to related parties (refer Note 31)	100.60	51.03	103.35	47.07
Loan to employees	0.92	-	0.29	-
Total loans	101.52	51.03	103.64	47.07

Loans or Advances in the nature of loans are granted to promoters, Directors, KMPs and the related parties (as defined under Companies Act, 2013), either severally or jointly with any other person, that are repayble on demand.

# 4 (c) Loans

				(₹ in Crores)
Type of Borrower	Current	Period	Previous	Period
	Amount outstanding	% of Total	Amount outstanding	% of Total
Promoters	-	-	-	-
Directors	-	-	_	-
KMPs	-	-	-	-
Related Parties	100.60	66.35%	103.35	68.71%
Total	100.60		103.35	

# 4 (d) (i) Cash and cash equivalents

		(₹ in Crores)
Particulars	As at 31 <sup>st</sup> March, 2023	As at 31 <sup>st</sup> March, 2022
Balances with banks		
- in current accounts	13.90	24.76
Cash on hand	0.11	0.06
Fixed Deposits having original maturity less than 90 days	0.06	0.06
Total cash and cash equivalents	14.07	24.88

# 4 (d) (ii) Bank Balances Other than Cash and cash equivalents

		(₹ in Crores)
Particulars	As at 31st March, 2023	As at 31 <sup>st</sup> March, 2022
(a) Earmarked balances with banks for:		
(i) Unpaid Dividend	0.06	0.07
(ii) Balances held as margin money	7.60	9.95
(b) Deposits held as security against borrowings, guarantees and other commitments	46.70	51.57
Total Bank Balances Other than Cash and cash equivalents	54.36	61.59

# 4 (e) Other financial assets

				(₹ in Crores)
Particulars	As at 31 <sup>st</sup> M	arch, 2023	As at 31 <sup>st</sup> M	arch, 2022
	Current	Non-current	Current	Non-current
Unsecured, considered good unless otherwise stated				
(a) Deposits held as margin money or security against borrowings, guarantees and other commitments	4.17	5.71	2.49	9.30
(b) Interest Receivable *	21.30	0.30	19.16	0.13
(c) Security Deposits	0.22	1.13	0.33	1.09
(d) Receivable towards hedge instruments	-	-	25.38	-
(e) Dividend Receivable (Refer Note 31)	1.91	-	1.72	-
Total other financial assets	27.60	7.14	49.08	10.52

(\* Out of the ₹ 21.60 Crores (PY ₹ 19.29 Crores), interest receivable from related party ₹ 20.44 Crores (PY ₹ 18.59 Crores) Refer note no. 31).

# **NOTE 5: OTHER NON-CURRENT ASSETS**

		(₹ in Crores)
Particulars	As at 31 <sup>st</sup> March, 2023	As at 31 <sup>st</sup> March, 2022
Unsecured considered good, unless otherwise stated		
(a) Capital advances	7.58	2.97
(b) Prepaid Expenses	0.51	0.53
(c) Balances with government authorities	1.79	4.61
Less: Provision for doubtful receivable	(0.70)	-
	1.09	4.61
Total other non-current assets	9.18	8.11

# NOTE 6: INVENTORIES (AT LOWER OF COST OR NET REALISABLE VALUE)

		(₹ in Crores)
Particulars	As at 31st March, 2023	As at 31 <sup>st</sup> March, 2022
(a) Raw materials	70.06	82.51
(b) Work-in-progress	73.04	79.22
(c) Finished goods	27.89	29.71
(d) Stores and spares	11.67	5.46
Total inventories	182.66	196.90

### Note:

1. For Inventories pledged as securities against borrowings, see Note 11.

# NOTE 7: NON-CURRENT TAX ASSETS (NET)

		(₹ in Crores)
Particulars	As at 31 <sup>st</sup> March, 2023	As at 31 <sup>st</sup> March, 2022
Advance Payment of Income tax (Net of Provision of ₹ 147.12 Crores) (P.Y. ₹ 147.12 Crores)	101.53	97.98
Total Non-Current tax assets (Net)	101.53	97.98

# **NOTE 8: OTHER CURRENT ASSETS**

		(₹ in Crores)
Particulars	As at 31 <sup>st</sup> March, 2023	As at 31 <sup>st</sup> March, 2022
Unsecured considered good, unless otherwise stated		
(a) Advances other than Capital advances		
(i) Prepaid Expenses	6.55	6.18
(ii) Advances & recoverables	11.01	12.06
(b) Balances with government authorities	29.55	24.61
Total other current assets	47.11	42.85

# **NOTE 9: EQUITY SHARE CAPITAL**

# Authorised equity share capital

Particulars	Number of shares	₹ in Crores
As at 1 <sup>st</sup> April, 2021	17,02,50,000	34.05
Addition during the year	-	-
As at 31 <sup>st</sup> March, 2022	17,02,50,000	34.05
Addition during the year	<u> </u>	-
As at 31 <sup>st</sup> March, 2023	17,02,50,000	34.05

Particulars	Number of shares	Face Value	Equity share capital (par value) ₹ in Crores
As at 1 <sup>st</sup> April, 2021	15,67,83,095	2.00	31.36
Changes in equity share capital due to prior period errors	-		-
Restated balances as at 1 <sup>st</sup> April, 2021	15,67,83,095	2.00	31.36
Issued during the year	-	-	-
As at 31 <sup>st</sup> March, 2022	15,67,83,095	2.00	31.36
Changes in equity share capital due to prior period errors	-	-	-
Restated balances as at 31 <sup>st</sup> March, 2022	15,67,83,095	2.00	31.36
Issued during the year			-
As at 31 <sup>st</sup> March, 2023	15,67,83,095	2.00	31.36

# (i) Issued, subscribed & paid up capital

# (ii) Shares of the company held by holding/ultimate holding company

Particulars	As at 31 <sup>st</sup> March, 2023	As at 31 <sup>st</sup> March, 2022
Adimans Technologies LLP	9,30,02,442	9,30,02,442

# (iii) Details of shareholders holding more than 5% shares in the company

Particulars	As at 31 <sup>st</sup> March, 2023		As at 31 <sup>st</sup> Ma	rch, 2022
	Number of shares	% holding	Number of shares	% holding
Adimans Technologies LLP	9,30,02,442	59.32%	9,30,02,442	59.32%

(iv) The Company has only one class of shares referred to as equity shares having a par value of ₹ 2/- per share. Each holders of equity shares carry one vote per share without restrictions and are entitled to dividend, as and when declared. In the event of liquidation of the Company, the holders of equity shares will be entitled to receive the remaining assets of the Company, after distribution of all preferential amounts. All shares rank equally with regard to the Company's residual assets.

(v) The Company has not declared any dividend during the year.

(vi) Details of shareholding of promoters:

# FY 2022-23

Name of Promotors	As at 31 <sup>st</sup> M	As at 31 <sup>st</sup> March, 2023		arch, 2022	% Change
	Number of shares	Percentage of holding	Number of shares	Percentage of holding	during the year
Janmejay R. Vyas	1,000	0.00	1,000	0.00	-
Deohooti J. Vyas	1,000	0.00	1,000	0.00	-
Arpit J. Vyas	1,000	0.00	1,000	0.00	-
Adimans Technologies LLP	9,30,02,442	59.32	9,30,02,442	59.32	
Total	9,30,05,442	59.32	9,30,05,442	59.32	

# FY 2021-22

Name of Promotors	As at 31 <sup>st</sup> Ma	arch, 2022	As at 31 <sup>st</sup> M	arch, 2021	% Change
	Number of shares	Percentage of holding	Number of shares	Percentage of holding	during the year
Janmejay R. Vyas	1,000	0.00	1000	0.00	-
Deohooti J. Vyas	1,000	0.00	1000	0.00	-
Arpit J. Vyas	1,000	0.00	1000	0.00	
Adimans Technologies LLP	9,30,02,442	59.32	9,30,02,442	59.32	-
Total	9,30,05,442	59.32	9,30,05,442	59.32	

# NOTE 10: OTHER EQUITY

		(₹ in Crores)
Particulars	As at 31 <sup>st</sup> March, 2023	As at 31 <sup>st</sup> March, 2022
(a) Securities Premium Reserve	4,738.75	4,738.75
(b) Capital Redemption Reserve	0.92	0.92
(c) Surplus/(Deficit) in Statement of Profit and Loss	(234.45)	(175.91)
(d) Other Comprehensive Income		
- Equity instruments through OCI	(375.92)	(365.88)
- Cash flow hedge reserves	(42.67)	6.23
(e) Capital Reserve	(3.68)	(3.68)
Total reserves and surplus	4,082.95	4,200.42

### **Movement in Reserves**

(i) Retained earnings

		(₹ in Crores)
Particulars	As at 31⁵ <sup>t</sup> March, 2023	As at 31 <sup>st</sup> March, 2022
Surplus/(Deficit) in Statement of Profit and Loss		
Opening Balance	(175.91)	(144.47)
Add: Net profit/(loss) for the year	(58.87)	(31.55)
Add/(Less): Remeasurements of the defined benefit plans	0.33	0.10
Closing balance	(234.45)	(175.91)

Retained earnings represents surplus/accumulated earnings of the Company and are available for distribution to shareholders.

# (ii) Other Comprehensive Income

		(₹ in Crores)
Particulars	As at 31 <sup>st</sup> March, 2023	As at 31 <sup>st</sup> March, 2022
- Equity instruments through OCI		
Opening Balance	(365.88)	20.94
Add: Addition during the year	(10.04)	(386.82)
Closing balance	(375.92)	(365.88)

### (ii) Other Comprehensive Income (Contd.)

		(₹ in Crores)
Particulars	As at 31 <sup>st</sup> March, 2023	As at 31 <sup>st</sup> March, 2022
- Cash flow hedge reserves		
Opening Balance	6.23	27.12
Add: Addition during the year	(48.90)	(20.89)
Closing balance	(42.67)	6.23

### Equity instruments through Other Comprehensive Income

This represents the cumulative gains and losses arising on the revaluation of equity instruments measured at fair value through Other Comprehensive Income, under an irrevocable option, net of amounts reclassified to retained earnings when such assets are disposed off.

### Cash flow hedge reserve

The Company has designated its hedging instruments as cash flow hedges and any gain/loss on cash flow hedge is maintained in the said reserve. At the time of settlement of instrument, the gain/loss is recognised in the Statement of Profit and Loss.

### (iii) Capital Reserve

		(₹ in Crores)
Particulars	As at 31 <sup>st</sup> March, 2023	As at 31 <sup>st</sup> March, 2022
Opening Balance	(3.68)	-
Add: Addition during the year		(3.68)
Closing balance	(3.68)	(3.68)

The difference between book value of assets and consideration on the transfer of identified Disinfectant Undertaking through slump sale, on a going concern basis, to its wholly owned subsidiary viz., Invisible Biotech Limited with effect from 1<sup>st</sup> October, 2021 vide a Business Transfer agreement had been accounted for as a Capital Reserve.

### (iv) Securities Premium movement

There is no movement in securities premium during the year.

### (v) Capital Redemption Reserve

There is no movement in capital redemption reserve during the year.

# NOTE 11: FINANCIAL LIABILITIES

### 11 (a) Borrowings

			(₹ in Crores)
Particulars	Note	As at 31 <sup>st</sup> March, 2023	As at 31 <sup>st</sup> March, 2022
Secured			
Market Linked Debentures	(a) (i)	49.92	-
Term loans			
From banks/Financial Institutions			
Rupee Currency Loan	(a) (ii)	109.22	133.96
Long-term maturities of Hire purchase obligations	(b)	3.43	0.46
Total borrowings		162.57	134.42

# Note: (a) (i) Market Linked Debentures

				(₹ in Crores)
Particulars	Terms of repayment and security		As at 31 <sup>st</sup> March, 2023	As at 31 <sup>st</sup> March, 2022
Market Linked Debentures (Senior, Secured, Rated, Listed, Redeemable, Principal Protected, Market Linked, privately placed Non- Convertible )#	The Market Linked Debenture is secunon-agricultural identified land parce at Survey No. 1376, 1380, 1384, 1386, 13 1392 Mouje: Gangad, Sub District: Bay Ahmedabad of Promoter owned ent Infrastructure Limited. Repayable/Re with premium at 21 <sup>st</sup> April 2025.	49.92	-	
	Particulars	Amount (₹ in Crores)		
	Principal	50.00		
	Accrued Premium	0.84		
	Debt issue Cost	(0.92)		
	Total	49.92		
Total			49.92	-

# (a) (ii) Term loans from Bank in Rupee currency

			(₹ in Crores)
Name of the bank	Terms of repayment and security	As at 31st March, 2023	As at 31 <sup>st</sup> March, 2022
Bank of Baroda#	The Term Loan is secured by First pari passu Charge on Company's immovable and movable fixed assets along with other term lenders at Bavla unit and second charge on entire current assets of the company present and future. Repayable in 20 equal quarterly installments starting from March 2021 ending on December 2025.	35.52	35.04
Axis Bank	The Term Loan is secured by 100% Credit Guarantee by NCGTC and second pari-passu charge on existing securities. Repayable in 48 monthly instalments starting from March 2022 ending on Feb 2026.	3.83	5.81
IDFC Bank Limited#	The Term loan is secured by first pari-passu charge on all piece and parcel of properties located at Dishman Corporate House, Ambli Bopal Road, Ahmedabad. Repayble in 54 monthly installments starting from June 2022 and ending on November 2026.	12.65	16.66
IDFC Bank Limited	The Term Loan is secured by 60% of sanctioned amount of Rs. 10 cr. in the form of lien marked fixed deposit with bank. Repayble in 54 monthly installments starting from October 2022 and ending on March 2027.	6.99	9.00*
Bajaj Finance Limited <sup>#</sup>	The term loan is secured by first pari-passu charge on all piece and parcel of properties located at Dishman Corporate House, Ambli Bopal Road, Ahmedabad. Repayble in 26 equal quarterly installments starting from March 2022 and ending on June 2028.	45.77	56.54
Bank of Baroda#	The Corporate Loan is secured by first pari passu charge on company's fixed assets at Bavla unit along with existing term lenders and second pari passu charge on Current Assets of the company with existing lenders, repayable in 20 quarterly installment starting from May 2019 and ending on November 2024.	4.46	10.91
Total Term loans from Ba	ank in Rupee currency	109.22	133.96

### (b) Long-term maturities of Hire purchase obligations

			(₹ in Crores)
Name of the bank	Terms of repayment and security	As at 31st March, 2023	As at 31 <sup>st</sup> March, 2022
HDFC Bank Limited	Hire Purchase Finances are secured by hypothecation of respective assets	3.43	0.46
Total of Long-term mat	urities of Hire purchase obligations	3.43	0.46

(c) Long Term Loan facility from banks caring interest-rate ranging from HDFC Bank 1 year MCLR+0.55% to MCLR+1.60% p.a. for different facilities. These facilities were repayable as per the repayment schedule.

(d) For current maturities of long term borrowings, refer Note -11(b)

<sup>#</sup> (e) Foreign currency swap contract have been entered in to for these loans. For details of foreign currency swap, refer note no. 25(C).

# 11 (b) Current borrowings

			(₹ in Crores)
Particulars	Note	As at 31 <sup>st</sup> March, 2023	As at 31 <sup>st</sup> March, 2022
Secured			
Loans repayable on demand			
From banks		322.33	248.70
From others	(a)	57.46	27.00
Current maturities of long term debt		47.49	116.84
Total Current borrowings		427.28	392.54

### Note:

### (a) Details of current borrowings

			(₹ in Crores)
Name of the bank	Security	As at 31st March, 2023	As at 31 <sup>st</sup> March, 2022
Union Bank of India	Hypothecation of Inventories, book debts, first charge	24.10	23.76
Bank of Baroda	on the Company's fixed asset (Including Land) at	99.71	70.24
State Bank Of India	<ul> <li>Naroda DTA plant located at Plot No. 1216/12, 1216/20</li> <li>to 23, Phase IV, and Plot No. 67, Phase I, GIDC Estate,</li> </ul>	33.71	50.14
Indian Bank <sup>#</sup>	Naroda, Ahmedabad unit and second pari passu	60.83	20.43
IDFC Bank	charge on fixed asset (Including Land) at Bavla Plant.	4.44	0.02
HDFC Bank Ltd.#	Secured against fixed deposit	15.00	15.10
Axis Bank	Short term loan is secured by Charge on land, Building, Plant and Machinery at plot No 1216/11, 1216/24 to 27, Phase IV, GIDC Estate Naroda on pari passu basis with DCB Bank.	39.50	25.82
DCB Bank	Short term Ioan is secured by Charge on Iand, Building, Plant and Machinery at plot No 1216/11, 1216/24 to 27, Phase IV, GIDC Estate Naroda on pari passu basis with Axis Bank.	45.04	43.19
Deiei Einen en Itel#	Secured against investments.	28.96	
Bajaj Finance Ltd.#	Secured against fixed deposit with Bajaj Fianance Ltd	28.50	27.00
Current maturities of long-term debt	Refer note 11(a)	47.49	116.84
Total Current borrowings		427.28	392.54

(a) Short Term Loan facility (Secured and Unsecured) from banks caring interest-rate ranging from SARON + 4.1% to MCLR + 1.25% p.a. for different facilities these facilities were repayable on demand.

<sup>#</sup> (b) Foreign currency swap contract have been entered in to for these loans. For details of foreign currency swap, refer note no. 25(C).

# 11 (c) Trade payables

		(₹ in Crores)
Particulars	As at 31 <sup>st</sup> March, 2023	As at 31 <sup>st</sup> March, 2022
a. Total Outstanding dues of Micro Enterprises and Small Enterprises	1.25	1.56
b. Total Outstanding dues of creditors other than Micro Enterprises and Small Enterprises	84.09	52.26
Total trade payables	85.34	53.82

Trade Payable ageing as on 31-03-2023	Unbilled	Not Due	upto 1 year	1-2 year	2-3 year	More than 3 year	Grand Total
MSME	-	0.39	0.86	-	-	-	1.25
Other	4.60	15.52	62.87	0.54	0.21	0.35	84.09
Disputed dues – MSME		-	-		-	-	-
Disputed dues - Others	-	-	-		-	-	-
TOTAL	4.60	15.91	63.73	0.54	0.21	0.35	85.34

Trade Payable ageing as on 31-03-2022	Unbilled	Not Due	upto 1 year	1-2 year	2-3 year	More than 3 year	Grand Total
MSME	-	1.00	0.41	0.15	-	-	1.56
Other	3.08	30.18	13.13	1.65	3.04	0.71	51.79
Disputed dues – MSME		-	-		-	-	-
Disputed dues - Others	-	-	-	0.25	0.23	-	0.48
Total	3.08	31.18	13.54	2.04	3.27	0.71	53.82

# Note:

1. All trade payables are current.

2. The company's exposure to currency and liquidity risks related to trade payable is disclosed in Note 25.

3. Out of the above trade payable, payable to related party is ₹ 6.17 Crores (Previous Year: ₹ 5.84 Crores).

4. Unbilled payable contains provision for expenses.

5. Ageing of vendors are considered from due date of payment.

# 11 (d) Other financial liabilities

Particulars	As at 31 <sup>st</sup> M	larch, 2023	As at 31 <sup>st</sup> March, 2022		
	Current	Non-current	Current	Non-current	
(a) Interest accrued but not due on borrowings	0.82		0.40		
(b) Unpaid dividends	0.06		0.07		
(c) Employee related provisions	8.54		7.69		
(d) Payable towards hedge instruments	30.87		-		
(e) Capital creditors (Refer Note no. 31)	10.71	24.17	3.27	-	
(f) Others	1.51		0.37		
Total other current financial liabilities	52.51	24.17	11.80	-	

# **NOTE 12: PROVISIONS**

					(₹	in Crores)
Particulars	As at 2	As at 31 <sup>st</sup> March, 2023		As at 31 <sup>st</sup> March, 2022		22
	Current	Non- current	Total	Current	Non- current	Total
(a) Provision for compensated absences	0.90	0.30	1.20	1.20	0.71	1.91
(b) Provision for gratuity (net) (Refer note No. 27)	1.02	6.64	7.66	0.70	6.97	7.67
Total Provisions	1.92	6.94	8.86	1.90	7.68	9.58

# NOTE 13: DEFERRED TAX LIABILITIES

# Movements in deferred tax liabilities

					(*	₹ in Crores)
Particulars				As at	t 31 <sup>st</sup> March, 2	2023
	Net balance as at 1 <sup>st</sup> April, 2022	Recognised in profit or loss	Recognised in OCI	Net	Deferred tax asset	Deferred tax liability
Deferred tax assets/ (liabilities)						
Property, plant and equipment & Intangible assets & Goodwill	(340.32)	19.82	-	(320.50)	-	(320.50)
Investments	5.59	0.04	5.39	11.02	11.02	-
Loans and advances and receivables	0.22	0.38	-	0.60	0.60	-
Provisions	3.30	0.20	(0.17)	3.33	3.33	-
Unabsorbed losses	124.41	16.89	-	141.32	141.30	-
DTA on Cashflow hedge	11.22	-	11.71	22.93	22.93	
Deferred tax assets (Liabilities)	(195.58)	37.33	16.93	(141.32)	179.18	(320.50)
Minimum Alternate Tax (MAT) credit entitlement	81.17	_	_	81.17	81.17	-
Net Deferred tax assets/ (Liabilities)	(114.41)	37.33	16.93	(60.15)	260.35	(320.50)

# Movements in deferred tax liabilities

					(=	₹ in Crores)
Particulars				As at	t 31 <sup>st</sup> March, 2	2022
	Net balance as at 1 <sup>st</sup> April, 2021	Recognised in profit or loss	Recognised in OCI	Net	Deferred tax asset	Deferred tax liability
Deferred tax assets/ (liabilities)						
Property, plant and equipment & Intangible assets & Goodwill	(372.88)	32.56	-	(340.32)	-	(340.32)
Investments	(2.23)	(0.48)	8.30	5.59	5.59	-
Loans and advances and Receivables	4.08	(3.86)	-	0.22	0.22	-
Provisions	3.53	(0.18)	(0.05)	3.30	3.30	-
Unabsorbed losses	130.29	(5.88)	-	124.41	124.41	-
DTA on MTM	-	-	11.22	11.22	11.22	-
Deferred tax assets (Liabilities)	(237.21)	22.16	19.47	(195.58)	144.74	(340.32)
Minimum Alternate Tax (MAT) credit entitlement	50.49	30.68	-	81.17	81.17	-
Net Deferred tax assets/ (Liabilities)	(186.71)	52.84	19.47	(114.41)	225.91	(340.32)

The company offsets tax assets and liabilities if and only if it has a legally enforceable right to set off current tax assets and current tax liabilities and the deferred tax assets and deferred tax liabilities relate to income taxes levied by the same tax authority. The Company has cumulative tax losses of ₹ 424.06 Crores as on 31st March, 2023. The tax losses of ₹ 424.06 Crores pertains to unabsorbed depreciation, that are available for set off against future taxable profits, without any limitation of the number of years for set off.

Minimum Alternative Tax (MAT credit) balance as on 31<sup>st</sup> March, 2023 amounts to ₹ 81.17 Crores (31<sup>st</sup> March, 2022: ₹ 81.17 Crores). The Company is reasonably certain of availing the said MAT credit in future years against the normal tax expected to be paid in those years.

# NOTE 14: OTHER NON-CURRENT LIABILITIES

		(₹ in Crores)
Particulars	As at 31 <sup>st</sup> March, 2023	As at 31 <sup>st</sup> March, 2022
Advances from customers - Related party (Refer note No. 31)	169.41	171.28
Others (Refer note no. 31)	1.89	-
Total other non-current liabilities	171.30	171.28

# **NOTE 15: OTHER CURRENT LIABILITIES**

		(₹ in Crores)
Particulars	As at 31 <sup>st</sup> March, 2023	As at 31 <sup>st</sup> March, 2022
(a) Statutory tax payables	3.89	2.07
(b) Advances from customers Include amount received from related party of ₹ 66.44 Crores (P.Y. ₹ 82.51 Crores) (Refer Note No. 31)	67.11	84.75
Total other current liabilities	71.00	86.82

# NOTE 16: REVENUE FROM OPERATIONS

# The entity derives the following types of revenue:

		(₹ in Crores)
Particulars	For the year ended 31 <sup>st</sup> March, 2023	For the year ended 31 <sup>st</sup> March, 2022
(a) Sale of products (Refer Note (i))	369.54	207.99
(b) Sale of services (Refer Note (ii))	9.38	13.16
(c) Other operating revenue (Refer Note (iii))	23.63	85.46
Total revenue from continuing operations	402.55	306.61

		(₹ in Crores)
Particulars	For the year ended 31 <sup>st</sup> March, 2023	For the year ended 31st March, 2022
Note:		
(i) Sale of products comprises:		
Sale of manufactured goods	369.54	205.41
Sale of traded goods	-	2.58
Total - Sale of products	369.54	207.99
(ii) Sale of services comprises:		
Product Development Services	9.38	13.16
Total - Sale of services	9.38	13.16
(iii) Other operating revenues comprise:		
Sale of scrap	1.49	0.93
Duty Drawback income	-	7.56
Forex Gain on forward contracts against sales	1.89	54.47
Sales of Raw Material	16.14	15.77
Others	4.11	6.73
Total - Other operating revenues	23.63	85.46

# **NOTE 17: OTHER INCOME**

		(₹ in Crores)
Particulars	For the year ended 31 <sup>st</sup> March, 2023	For the year ended 31 <sup>st</sup> March, 2022
(a) Interest income (Refer Note (i))	24.22	21.21
(b) Dividend income from Long term Investments (Refer Note 31)	26.70	22.90
(c) Net gain on Long Term Investments	0.32	4.77
(d) Net gain on foreign currency transactions and translation (other than considered as finance cost)	-	0.45
(e) Income from Travel Business	0.55	0.20
(f) Gain on PPE sold/scrapped/written off	-	0.35
(g) Management fees income (Refer Note No. 31)	-	0.35
(h) Surrender value of Key Man Insurance	-	9.45
(i) Other income	0.26	0.56
(j) Lease Rent Income from Related party (Refer note no. 31)	0.01	0.05
(k) Rent Income	0.10	0.10
Total other income	52.16	60.39

		(₹ in Crores)
Particulars	For the year ended 31 <sup>st</sup> March, 2023	For the year ended 31 <sup>st</sup> March, 2022
Note (i): Interest income comprises:		
Interest from deposits/investment:		
Banks	3.67	3.37
Others	7.92	9.43
Interest on loans and advances:		
Subsidiaries/group company	12.59	8.31
Others	0.04	0.10
Total - Interest income	24.22	21.21

# NOTE 18 (a): Cost of materials Consumed

		(₹ in Crores)
Particulars	For the year ended 31 <sup>st</sup> March, 2023	For the year ended 31 <sup>st</sup> March, 2022
Raw materials at the beginning of the year	82.51	73.49
Add: Purchases (Refer note no. (i))	150.90	113.61
	233.41	187.10
Less: Raw material at the end of the year	(70.06)	(82.51)
Total cost of materials consumed	163.35	104.60

((i) previous year figure is net of discontinued operations).

# NOTE 18 (b): Changes in inventories of finished goods and work-in-progress

		(₹ in Crores)
Particulars	For the year ended 31 <sup>st</sup> March, 2023	For the year ended 31 <sup>st</sup> March, 2022
Inventories at the begining of the year		
Work-in progress	79.22	72.55
Finished goods	29.71	33.69
Total opening balance	108.93	106.24
Inventories at the end of the year		
Work-in progress	73.04	79.22
Finished goods	27.89	29.71
Total closing balance	100.93	108.93
Effect of discountinued operation	-	5.01
Total changes in inventories of finished goods and work-in- progress	8.00	(7.70)

# NOTE 19: EMPLOYEE BENEFIT EXPENSE

		(₹ in Crores)
Particulars	For the year ended 31 <sup>st</sup> March, 2023	For the year ended 31 <sup>st</sup> March, 2022
(a) Salaries and wages (for gratuity benefit: Refer Note 27A)	81.07	74.60
(b) Contributions to provident and other funds (Refer Note 27B)	2.54	2.18
(c) Staff welfare expenses	2.52	2.26
Total employee benefit expense	86.13	79.04

# **NOTE 20: FINANCE COSTS**

		(₹ in Crores)
Particulars	For the year ended <b>31<sup>st</sup> March, 202</b> 3	For the year ended 31 <sup>st</sup> March, 2022
(a) Interest on debts and borrowings	48.47	25.02
(b) Interest on lease liability	0.69	1.13
(c) Other Borrowing Cost	4.56	2.42
(d) Forex loss considered as finance cost	4.20	8.66
Total Finance costs	57.92	37.23

# NOTE 21: DEPRECIATION AND AMORTISATION EXPENSE

		(₹ in Crores)
Particulars	For the year ended 31 <sup>st</sup> March, 2023	For the year ended 31 <sup>st</sup> March, 2022
(a) Depreciation of property, plant and equipment	45.04	46.37
(b) Depreciation of Right of Use asset	4.02	4.01
(c) Amortisation of intangible assets and Goodwill (Refer note no. 28A)	47.14	89.69
Total depreciation and amortisation expense	96.20	140.07

# **NOTE 22: OTHER EXPENSES**

		(₹ in Crores)
Particulars	For the year ended 31 <sup>st</sup> March, 2023	For the year ended 31 <sup>st</sup> March, 2022
Consumption of stores and spare parts	4.05	1.48
Other Manufacturing Expenses	11.24	7.61
Power and fuel	32.43	24.27
Laboratory Expenses	4.26	3.20
ETP Expenses	7.73	4.71
Rent, Rates and Taxes	2.36	2.30
Repairs and maintenance - Buildings	3.80	3.06
Repairs and maintenance - Machinery	8.31	8.36
Repairs and maintenance - Others	3.81	2.06
Insurance	6.78	4.14

# NOTE 22: OTHER EXPENSES (Contd.)

		(₹ in Crores)
Particulars	For the year ended 31 <sup>st</sup> March, 2023	For the year ended 31 <sup>st</sup> March, 2022
Communication	0.44	0.33
Travelling and conveyance	5.66	4.67
Printing and stationery	0.86	0.62
Freight and forwarding	8.86	7.36
Sales commission	0.38	0.29
Business promotion	0.03	0.03
Donations and contributions	0.40	0.54
Corporate Social Responsibility Expenses (Refer note 22(b)	0.25	0.15
Legal and professional	12.59	14.64
Payments to auditors (Refer note 22(a))	0.40	0.35
Membership & Subscription	0.79	1.35
Office Electricity	0.64	0.56
Recruitment Expenses	0.88	1.51
Loss on Property, Plant and Equipment sold/scrapped/written off	1.11	
Provision for doubtful trade and other receivables, loans and advances (net)	1.08	(5.72)
Net loss on foreign currency transactions and translation	9.54	
Miscellaneous expenses	8.10	0.25
Commission to Non-Wholetime Directors	0.52	0.52
Total other expenses	137.31	88.65

# Note 22(a): Details of payments to auditors

		(₹ in Crores)
Particulars	For the year ended 31 <sup>st</sup> March, 2023	For the year ended 31 <sup>st</sup> March, 2022
Payment to auditors (excluding Goods & Service Tax)		
As auditor:		
Audit fee	0.35	0.30
In other capacities		
Certification fees & Consultancy fees	0.05	0.05
Total payments to auditors	0.40	0.35

# Note 22(b): Corporate social responsibility expenditure

		(₹ in Crores)
Particulars	For the year ended 31 <sup>st</sup> March, 2023	For the year ended 31 <sup>st</sup> March, 2022
Amount required to be spent as per Section 135 of the Act		
Amount spent during the year on		
(i) Construction/acquisition of an asset	-	
(ii) On purposes other than (i) above	0.25	0.15
Total	0.25	0.15

Note: Related party transactions in relation to Corporate Social Responsibility: Nil

# The additional disclosures with regard to CSR activities:

		(₹ in Crores)
Particulars	FY 2022-23	FY 2021-22
(i) The amount of shortfall at the end of the year out of the amount required to be spent by the Company during the yea	nr;	Nil
(ii) The total of previous years' shortfall amounts;	Nil	Nil
(iii) The reason for above shortfalls by way of a note;	NA	NA
(iv) The nature of CSR activities undertaken by the Company;	1. Promoting Education	1. Promoting Education
<ul> <li>(v) Provision is made with respect to a liability incurred by enteri into a contractual obligation.</li> </ul>	ng NA	NA

# NOTE 23: INCOME TAX EXPENSE

# (a) Income tax expense:

		(₹ in Crores)
Particulars	For the year ended 31 <sup>st</sup> March, 2023	For the year ended 31 <sup>st</sup> March, 2022
Current tax		
Current tax on profits for the year	-	-
Total current tax expense	-	-
Deferred tax		
Increase in deferred tax liabilities	(37.33)	(22.16)
(Excess)/Short provisions of earlier years	-	(30.68)
MAT Credit	-	-
Total deferred tax expense/(benefit)	(37.33)	(52.84)
Income tax expense	(37.33)	(52.84)

# (b) Reconciliation of effective tax rate:

		(₹ in Crores)
Particulars	As at 2022-23	As at 2021-22
(Loss)/Profit before income tax expense (including Discontinued operations)	(96.20)	(84.39)
Enacted income tax rate in India applicable to the Company 34.944% (PY 34.944%)	(33.61)	(29.49)
Tax effect of:		
Permanent allowance (net)	0.11	0.12
Others	(3.82)	(1.19)
(Excess)/short provisions of earlier years	-	(30.68)
Tax impact on Mark to Market	-	8.40
Income tax expense	(37.33)	(52.84)
Weighted average tax rate for the year	(38.80%)	62.62%

### (c) Amounts recognised in Other Comprehensive Income

					(	(₹ in Crores)
Particulars		the year en <sup>st</sup> March, 202			the year end <sup>at</sup> March, 202	
	Before tax	Tax exp. (benefit)	Net of tax	Before tax	Tax exp. (benefit)	Net of tax
Items that will not be reclassified to profit or loss						
Remeasurement of the defined benefit plans	0.50	(0.17)	0.33	0.15	(0.05)	0.10
Equity instruments through Other Comprehensive Income- net change in fair value	(15.43)	5.39	(10.04)	(395.12)	8.30	(386.82)
Items that will be reclassified to profit or loss						
Foreign exchange fluctuation in respect of cash flow hedge	(60.61)	11.71	(48.90)	(32.11)	11.22	(20.89)

# (d) Amounts recognised directly in equity

No aggregate amounts of current and deferred tax have arisen in the reporting period which have been recognised in equity and not in Statement of Profit or Loss or Other Comprehensive Income.

NOTE 24: FAIR VALUE MEASUREMENTS

# A. Accounting classification and fair values

The following table shows the carrying amounts and fair values of financial assets and financial liabilities, including their levels in the fair value hierarchy. It does not include fair value information for financial assets and financial liabilities not measured at fair value if the carrying amount is a reasonable approximation of fair value.

(₹ in Crores)

Financial Assets and Liabilities as at	Cal	<b>Carrying value</b>		Rout	<b>Routed through Profit and Loss</b>	Profit and I	Loss		Routed through OCI	ugh OCI		0	Carried at amortised cost	ortised cost		Total	Total
31 <sup>st</sup> March, 2023	Non	Current	Total	Level 1	Level 2	Level 3	Total	Level 1	Level 2	Level 3	Total	Level 1	Level 2	Level 3	Total	Amount	Fair
	Current																Value
Financial Assets																	
Investments																	
- Equity instruments	2,833.25		2,833.25			1		0.02		75.65	75.67			2,757.58	2,757.58	2,833.25	2,833.25
- Mutual Fund/Debt Instruments	4.11	75.49	79.60	75.49		1	75.49	1	1	1	1	1	1	4.11	4.11	79.60	79.41
Loans	51.03	101.52	152.55	•		•		•	•	1	•	•		152.55	152.55	152.55	152.55
Trade receivable	•	146.80	146.80		•	•		•	•	'	•	•	•	146.80	146.80	146.80	146.80
Cash and Cash equivalents	•	14.07	14.07	1	1	1	1	1	1	1	1	1	T.	14.07	14.07	14.07	14.07
Other Bank Balance	•	54.36	54.36	•	1	1	1	•		1	1	•		54.36	54.36	54.36	54.36
Other Financial Assets	7.14	27.60	34.74											34.74	34.74	34.74	34.74
Total	2,895.53	419.84	3,315.37	75.49	•	'	75.49	0.02	•	75.65	75.67	'	1	3.164.21	3,164.21	3.315.37	3,315.18
Financial Liabilities																	
Borrowings	162.57	427.28	589.85	1	1	1	1	1	1	1	1	•	•	589.85	589.85	589.85	589.85
Trade Payables	•	85.34	85.34	•	1	1	1	•	•	•	1	•	•	85.34	85.34	85.34	85.34
Derivative financial liabilities	•	30.87	30.87	•	1	1	1	•	30.87	1	30.87	•	•	1	1	30.87	30.87
Lease liability	•	3.55	3.55		•	'	•	•	•	'	•	•	•	3.55	3.55	3.55	3.55
Other Financial Liabilities	24.17	21.64	45.81	'	•	1	'	•	'	'	•	•	1	45.81	45.81	45.81	45.81
Total	186.74	568.68	755.42						30.87	•	30.87	T	I.	724.55	724.55	755.42	755.42

# Dishman Carbogen Amcis Limited / Annual Report 2022-23

																₹)	(국 in Crores)
Financial Assets and Liabilities as at		Carr	Carrying value		Routed thi	chrough Profit and Loss	and Loss			Routed through OCI	ugh OCI		õ	Carried at amortised cost	ortised cost	Total	Total
31ª March, 2022	Non Current	Current	Total	Level 1	Level 2	Level 3	Total	Level 1	Level 2	Level 3	Total	Level 1	Level 2	Level 3	Total	Amount	Fair Value
Financial Assets																	
Investments																	
- Equity instruments	2,806.79	і   т	2,806.79	'   '		   1	   1 	0.0	   1	47.73	47.74	ı   ı	1	2,759.05	2,759.05	2,806.79	2,806.79
- Mutual Fund/Debt Instruments	4.30	221.19	225.49	221.19		   1	221.19							4.30	4.30	225.49	224.23
Loans	47.07	103.64	150.71	1	'   1	   1	   1	,   ,	   1	, ,	   1	   1	1	150.71	150.71	150.71	150.71
Trade receivable	I	65.66	65.66	'   '	'   '	   1	   1	   1	   1	   1	   1	1   1	1	65.66	65.66	65.66	65.66
Cash and Cash equivalents	і 	24.88	24.88	'   '	'   '	   ı	   1	'	   '		   1	ı   ı	1	24.88	24.88	24.88	24.88
Other Bank Balance	і 	61.59	61.59	'   '	'   '	   '	   1	'	   '	'	   1	'	1	61.59	61.59	61.59	61.59
Other Financial Assets	10.52	49.08	59.60	-   -	1   1	   •	   1	·	25.38		25.38	1   1		34.22	34.22	59.60	59.60
Total	2,868.68	526.04	3,394.72	221.19	•	•	221.19	0.0	25.38	47.73	73.12	1	1	3,100.41	3,100.41	3,394.72	3,393.46
Financial Liabilities																	
Borrowings	134.42	392.54	526.96	•	·	1   1	   •	'   '	   ·	   ·	   •	·		526.96	526.96	526.96	526.96
Trade Payables		53.82	53.82	'   '	'   '	   '	   1	'   '	'	   '	   1	'	1	53.82	53.82	53.82	53.82
Lease liability	3.55	4.31	7.86	'   '	'   '	   1	   1	'	   ·	   '	   1		1	7.86	7.86	7.86	7.86
Other Financial Liabilities		11.80	11.80	- - -	·		   •	·	   •		   1	·		11.80	11.80	11.80	11.80
Total	137.97	462.47	600.44	•	•	•	•	•	•	•	•	•	'	600.44	600.44	600.44	600.44
B. Measurement of fair value	value																
The fair values of the financial assets and liabilities are included at the amount at which the instrument could be exchanged in a parties, other than in a forced or liquidation sale. The following methods and assumptions were used to estimate the fair values:	ial assets ed or liqu	s and lia uidation	bilities an sale. The	e incluc e follow	ded at th ing met	ie amou hods an	nt at wh d assum	ich the i ptions v	instrume vere use	ent could d to esti	d be exc mate th	hanged e fair va	in a cur lues:	the amount at which the instrument could be exchanged in a current transaction between willing ethods and assumptions were used to estimate the fair values:	Isaction	betweer	guilling
<ol> <li>Fair value of cash and short-term deposits, trade and other short term receivables, trade payables, other current liabilities, short term loans from banks and other financial institutions approximate their carrying amounts largely due to short term maturities of these instruments.</li> </ol>	short-terr oproxima	m depos ate their	sits, trade carrying	and ot amour	her shor nts large	t term re Iy due to	eceivable o short t	es, trade erm ma	payable turities o	s, other of these	current instrum	liabilitie ents.	s, short	term loar	ns from k	oanks ar	id othe
<ol> <li>Financial instruments with fixed and variable interest rates are evaluated by the Company based on parameters such as interest rates and individual credit worthiness of the counterparty. Based on this evaluation, allowances are taken to account for expected losses of these receivables.</li> </ol>	with fixe Iterparty	ed and v Based	/ariable i on this e	nterest valuatic	rates ar nn, allow	e evalua ances ar	ited by t e taken	to accol	unt for e	ased on xpected	parame losses c	ters suc f these	ch as int receivak	erest rat Jes.	es and i	ndividua	al credi
3. The fair values for investment in equity shares other than subsidiaries, joint venture and associate were calculated based on cash flows discounted using current lending rate. They are classified as level 3 fair values in the fair value hierarchy due to the inclusion of unobservable inputs.	sstment ney are c	in equit lassifiec	y shares I as level	other t 3 fair va	chan suk Iues in t	bsidiaries he fair va	s, joint v alue hiei	enture a archy d	and assoure to the	ociate w	ere calc on of ur	ulated k observa	iased oi Ible inpu	n cash flo uts.	ows disc	counted	using a
C. Fair Value Hierarchy																	
The fair value of financial instruments as referred to above have been classified into three categories depending on the inputs used in the valuation technique. The hierarchy gives the highest priority to quoted prices in active markets for identical assets or liabilities (Level 1 measurements) and lowest priority to unobservable inputs (Level 3 measurements).	istrumer c priority nts).	its as rei to quot	erred to ed price	above h s in acti	ive mar	en classi tets for i	fied into dentical	three c assets (	ategorie or liabilit	s depen ies (Lev	ding on el 1 mea	the inp sureme	uts useo nts) and	d in the v I lowest J	aluation priority t	technic to unobs	lue. The servable

237

# Dishman Carbogen Amcis Limited / Annual Report 2022-23

Level 1: Level 1 hierarchy includes financial instruments measured using quoted prices. This includes listed equity instruments, traded bonds and mutual funds that have quoted price. The fair value of all equity instruments which are traded in the stock exchanges is valued using the closing price as at the reporting period.

Level 2: The fair value of financial instruments that are not traded in an active market is determined using valuation techniques which maximise the use of observable market data and rely as little as possible on entity-specific estimates. If all significant inputs required to fair value an instrument are observable, the instrument is included in level 2.

Level 3: If one or more of the significant inputs is not based on observable market data, the instrument is included in level 3. This is the case for unlisted equity securities included in level 3.

**D.** The carrying amount of financial assets and financial liabilities measured at amortised cost in the financial statements are a reasonable approximation of their fair values since the Company does not anticipate that the carrying amounts would be significantly different from the values that would eventually be received or settled.

# E. Valuation technique used to determine fair value

The following is the valuation technique used in measuring Level 2 and Level 3 fair values, for the financial instruments measured at fair value in the statement of financial position, as well as significant unobservable inputs used.

### Financial Instruments measured at fair value

Туре	Valuation technique	Significant unobservable input	Inter-relationship between significant unobservable input and fair valuation
Investments in unquoted instruments accounted for as Fair value through Other Comprehensive Income - Level 3	DCF method	For Visible Investment Private Limited: (i) Discounting rate: March 2023: 13.5 % p.a. (ii) Growth rate: March 2023: 9% p.a. For Other Investments: (i) Discounting rate: March 2023: 8.25 % p.a. (Previous Year: 8.25 % p.a.) (ii) Growth rate: March 2023: 7% p.a. (Previous Year: 9% p.a.)	Increase/(Decrease) in significant unobservable input will Increase/ (Decrease) fair value of the instrument
Derivative instruments- forward exchange contracts - Level 2	Forward pricing: The fair value is determined using quoted forward exchange rate at the reporting date.	Not applicable	Not applicable

**F.** For the fair value of unquoted equity shares, reasonable possible change at the reporting date to one of the significant observable inputs, holding other inputs constant, would have the following effect:

Significant unobservable inputs		Profit or Loss		
		As at 31 <sup>st</sup> March, 2023	As at 31 <sup>st</sup> March, 2022	
+/- 0.5% Discount rate and Growth	Increase	1.78	0.48	
rate	Decrease	1.78	0.48	

# NOTE 25: FINANCIAL RISK MANAGEMENT

The Company's financial risk management is an integral part of how to plan and execute its business strategies. The Company's activities expose it to a variety of its financial risk including

- Credit risk
- Liquidity risk
- Market risk

### **Risk management framework**

The Company's board of directors has overall responsibility for the establishment and oversight of the Company's risk management framework.

The Company's activities expose it to market risk, liquidity risk and credit risk. The Company seeks to minimise the effects of these risks by using derivative financial instruments to hedge risk exposures. The use of financial derivatives is governed by the Company's policies approved by the Board of directors, which provides principles on foreign exchange risk, interest rate risk, credit risk, use of financial derivatives etc. Compliance with policies and exposure limits is reviewed by risk management committee and internal auditors. The Company does not enter into or trade financial instruments, including derivative financial instruments, for speculative purpose.

The Company's audit committee also oversees how management monitors compliance with the Company's risk management policies and procedures, and reviews the adequacy of the risk management framework in relation to the risks faced by the Company. The audit committee is assisted in its oversight role by internal audit. Internal audit undertakes both regular and ad hoc reviews of risk management controls and procedures, the results of which are reported to the audit committee.

### (A) Credit risk

Credit risk is the risk of financial loss to the Company if a customer or counterparty to a financial instrument fails to meet its contractual obligations, and arises principally from the Company's trade and other receivables. The carrying amounts of financial assets represent the maximum credit risk exposure.

### 1. Trade and Other receivables

The Company's exposure to credit risk is influenced mainly by the individual characteristics of each customer. The demographics of the customer, including the default risk of the industry and country in which the customer operates, also has an influence on credit risk assessment. Credit risk is managed through credit approvals, establishing credit limits and continuously monitoring the creditworthiness of customers to which the Company grants credit terms in the normal course of business. The Company has adopted a policy of only dealing with creditworthy counterparties and obtaining sufficient collateral, where appropriate, as a means of mitigating the risk of financial loss from defaults.

The Company has established a credit policy under which each new customer is analysed individually for creditworthiness before the standard payment and delivery terms and conditions are offered. The Company's review includes external ratings, if they are available, financial statements, credit agency information, industry information and in some cases bank references. Sale limits are established for each customer and reviewed periodically.

As at 31st March, 2023, the carrying amount of the Company's largest customer which is its subsidiary (excluding advances) was ₹ 59.47 Crores (Previous Year - ₹ 21.61 Crores).

As at 31st March, 2023 and 31st March, 2022, the Company did not have any significant concentration of credit risk with any external customers.

### (i) Expected credit loss assessment for Trade and Other receivables as at 31st March, 2023 and 31st March, 2022:

An impairment analysis is performed at each reporting date. The expected credit losses over lifetime of the asset are estimated by adopting the simplified approach using a provision matrix. The loss rates are computed using a 'roll rate' method based on the probability of receivable progressing through successive stages till full provision for the trade receivable is made. The following table provides information about the exposure to credit risk and expected credit loss for trade and other receivables:

			(₹ in Crores)
	Gross Carrying amount	Loss allowances	Net Carrying amount
As at 31st March, 2023	147.83	1.03	146.80
As at 31st March, 2022	66.31	0.65	65.66

# (ii) The movement in the loss allowance in respect of trade and other receivables during the year was as follows:

	(₹ in Crores)
Balance as at 1 <sup>st</sup> April, 2021	6.37
Movement during the year	(5.72)
Balance as at 31st March, 2022	0.65
Movement during the year	0.38
Balance as at 31 <sup>st</sup> March, 2023	1.03

# 2. Cash and bank balances

The Company held Bank balance of ₹ 68.43 Crores at 31st March, 2023 (Previous Year: ₹ 86.47 Crores). The same are held with bank and financial institution counterparties with good credit rating.

# 3. Derivatives

The forward cover has been entered into with banks/financial institution counterparties with good credit rating.

# 4. Others

Other than trade receivables reported above, the Company has no other financial assets which carries any significant credit risk.

# (B) Liquidity risk

Liquidity risk is the risk that the Company will encounter difficulty in meeting the obligations associated with its financial liabilities that are settled by delivering cash or another financial asset. The Company's approach to managing liquidity is to ensure, as far as possible, that it will have sufficient liquidity to meet its liabilities when they are due, under both normal and stressed conditions, without incurring unacceptable losses or risking damage to the Company's reputation.

Management monitors rolling forecasts of the Company's liquidity position (comprising the undrawn borrowing facilities) and cash and cash equivalents on the basis of expected cash flows. The Company's objective is to maintain a balance between continuity of funding and flexibility through the use of bank overdraft/cash credit facility. The Company also monitors the level of expected cash inflows on trade receivables and loans together with expected cash outflows on trade payables and other financial liabilities. The Company has access to a sufficient variety of sources of short term funding with existing lenders. The Company has arrangements with the reputed banks and has unused line of credit that could be drawn upon should there be need.

# (i) Maturities of financial liabilities

The following are the remaining contractual maturities of financial liabilities at the reporting date. The amounts are gross and undiscounted, and exclude the impact of netting agreements.

				(₹	in Crores)
Contractual maturities of financial liabilities as at 31 <sup>st</sup> March, 2023	1 year or less	1-2 years	2- 5 years	More than 5 year	Total
Non-derivatives					
Long term borrowings	47.49	45.77	113.81	2.99	210.06
Working Capital Facility and Short term loans and borrowings	379.79	-	-	-	379.79
Lease liabilities	3.75	-	-	-	3.75

### (i) Maturities of financial liabilities (Contd.)

The following are the remaining contractual maturities of financial liabilities at the reporting date. The amounts are gross and undiscounted, and exclude the impact of netting agreements.

			1	(₹	in Crores)
Contractual maturities of financial liabilities as at 31 <sup>st</sup> March, 2023	1 year or less	1-2 years	2- 5 years	More than 5 year	Total
Trade payables	85.34	-	-	-	85.34
Other financial liabilities	21.64	24.17	-	-	45.81
Total non-derivative liabilities	538.01	69.94	113.81	2.99	724.75
Derivatives (net settled)					
Foreign exchange forward contracts	30.87	-	-	-	30.87
Total derivative liabilities	30.87	-	-	-	30.87

				(₹	in Crores)
Contractual maturities of financial liabilities as at 31 <sup>st</sup> March, 2022	1 year or less	1-2 years	2- 5 years	More than 5 year	Total
Non-derivatives					
Long term borrowings	116.84	46.18	74.78	13.46	251.26
Working Capital Facility and Short term loans and borrowings	275.70		-		275.70
Lease liabilities	5.00	3.75	-		8.75
Trade payables	53.82	-	-		53.82
Other financial liabilities	11.80	-	-		11.80
Total non-derivative liabilities	463.16	49.93	74.78	13.46	601.33
Derivatives (net settled)					
Foreign exchange forward contracts	-	_	_		-
Total derivative liabilities	-	-	_	-	-

### (C) Market risk

Market risk is the risk of loss of future earnings, fair values or future cash flows that may result from adverse changes in market rates and prices (such as interest rates and foreign currency exchange rates) or in the price of market risksensitive instruments as a result of such adverse changes in market rates and prices. Market risk is attributable to all market risk-sensitive financial instruments, all foreign currency receivables and payables and all short-term and long-term debt. The Company is exposed to market risk primarily related to foreign exchange rate risk and interest rate risk.

### (i) Foreign currency risk

The Company operates internationally and is exposed to foreign exchange risk arising from foreign currency transactions, primarily with respect to the USD, EURO, GBP, CHF, Chinese Renminbi (RMB) and SGD. The Company has in place a Risk management policy to manage the foreign exchange exposure.

The Foreign currency exchange rate exposure is partly balanced through natural hedge, where in the company's borrowing is in foreign currency and cash flow generated from financial assets is also in same foreign currency. This provide an economic hedge without derivatives being entered into and therefore hedge accounting not applied in these circumstances.

In respect of other monetary assets and liabilities denominated in foreign currencies, the Company's policy is to ensure that its net exposure is kept to an acceptable level by buying or selling foreign currencies at spot rates when necessary to address short-term imbalances.

The Company enters into foreign currency forward contracts and other authorized derivative contracts, which are not intended for trading or speculative purposes but for hedge purposes to establish the amount of reporting currency required or available at the settlement date of certain payables/receivables and borrowings.

The Company uses derivative instruments, mainly foreign exchange forward contracts to mitigate the risk of changes in foreign currency exchange rates in line with the policy.

The Company hedges majority of its estimated foreign currency exposure in respect of annual forecast sales and certain portion of forecast sales for future years. The Company uses forward exchange contracts to hedge its currency risk, most with a maturity of one year or less from the reporting date.

### Foreign currency risk exposure:

The Company exposure to foreign currency risk at the end of the reporting period expressed in ₹, are as follows:

Sr no	Particulars	Currency	As at 31 <sup>st</sup> M	arch, 2023	As at 31 <sup>st</sup> Ma	arch, 2022
			(₹ in Crores)	FC in Million	(₹ in Crores)	FC in Million
Α	Financial assets					
(i)	Trade receivables	EURO	1.25	0.14	5.64	0.67
		USD	42.63	5.19	15.20	2.01
		CHF	73.03	8.13	22.29	2.71
(ii)	Loans and Advances	USD	51.03	6.21	47.07	6.21
(iii)	Interest receivable	USD	4.77	0.58	1.83	0.24
(i∨)	Dividend receivable	USD	1.91	0.23	1.76	0.23
В	Financial liabilities					
(i)	Foreign currency loan					
	Bank loan	USD	8.19	1.00	179.69	23.71
		CHF	41.54	4.63		-
	Interest Payable	USD		-	0.39	0.05
(ii)	Trade payables	USD	7.24	0.88	5.13	0.68
		EURO	0.21	0.02	0.66	0.08
		GBP	0.40	0.04	0.46	0.05
		CHF	2.58	0.29	2.97	0.36
		CNY	2.86	2.39	2.04	1.71
		SGD		-	0.24	0.04
(iii)	Other Non-Current Financial Liabilities	CHF	24.17	2.69	-	-

The Company has entered into forward contract transactions, which are not intended for trading or speculative purpose but to hedge the export receivables including future receivables. The Company has following forward cover outstanding:

Type of	Purpose		Buy or Sell	Cross	As at 31 <sup>st</sup> Ma	rch, 2023	As at 31 <sup>st</sup> March, 2022	
transaction			Currency	Amount in Foreign currency in Million	(₹ in Crores)	Amount in Foreign currency in Million	(₹ in Crores)	
Forward Cover	To hedge export receivables	USD	Sell	INR	121.67	999.72	72.50	549.46
		CHF	Sell	INR	47.00	422.14	23.50	193.04
	To hedge	EURO	Buy	USD	2.50	22.26	-	-
	import payables	GBP	Buy	USD	2.50	25.33	-	-

Type of Purpose	Currency	Buy or Sell	Buy or Sell Cross	As at 31 <sup>st</sup> Ma	As at 31 <sup>st</sup> March, 2023		As at 31 <sup>st</sup> March, 2022	
transaction			Currency	Amount in Foreign currency in Million	(₹ in Crores)	Amount in Foreign currency in Million	(₹ in Crores)	
Swap Cover	To hedge	USD	Sell	INR	6.63	54.45	24.15	183.02
	Foreign	CHF	Sell	INR	27.27	244.95	7.93	65.17
Currency Receivables	CHF	Sell	USD	-	-	11.21	92.11	

### (c) Sensitivity

A reasonably possible strengthening (weakening) of the Indian Rupee against various currency mentioned in the table below as at 31<sup>st</sup> March would have affected the measurement of financial instruments denominated in foreign currency and affected equity and profit or loss by the amounts shown below. This analysis assumes that all other variables, in particular interest rates, remain constant and ignores any impact of forecast sales and purchases.

	Profit/(loss) before tax gain/(loss)		Equity, gross	of tax
	Strengthening	Weakening	Increased	(Decreased)
31 <sup>st</sup> March, 2023				
Effect in INR				
1% movement				
USD	(9.69)	9.69	(9.69)	9.69
EUR	0.23	(0.23)	0.23	(0.23)
GBP	0.25	(0.25)	0.25	(0.25)
CHF	(6.62)	6.62	(6.62)	6.62
31 <sup>st</sup> March, 2022				
Effect in INR				
1% movement				
USD	(8.52)	8.52	(8.52)	8.52
EUR	0.05	(0.05)	0.05	(0.05)
GBP	(0.00)	0.00	(0.00)	0.00
CHF	(3.31)	3.31	(3.31)	3.31
SGD	0.00	(0.00)	0.00	(0.00)

### (ii) Cash flow and fair value interest rate risk

Interest rate risk is the risk that the fair value or future cashflows of a financial instrument will fluctuate because of changes in market interest rates. The Company's main interest rate risk arises from long-term borrowings with variable rates, which expose the Company to cash flow interest rate risk. During 31<sup>st</sup> March, 2023, the Company's borrowings at variable rate were mainly denominated in USD and CHF.

The company's fixed rate borrowings are carried at amortised cost. They are therefore not subject to interest rate risk as defined in Ind AS 107, since neither the carrying amount nor the future cash flows will fluctuate because of a change in market interest rates.

The Company's approach to managing interest rate risk is to have a judicious mix of borrowed funds with fixed and floating interest rate obligation.

### (a) Interest rate risk exposure

The exposure of the Company's borrowing to interest rate changes at the end of the reporting period are as follows:

		(₹ in Crores)
Particulars	As at 31 <sup>st</sup> March, 2023	As at 31 <sup>st</sup> March, 2022
	Nominal amount	Nominal amount
Variable rate borrowings	585.17	526.96
Fixed rate borrowings	4.68	-
Total borrowings	589.85	526.96

### (b) Cash flow sensitivity analysis for variable-rate instruments

A reasonably possible change of 50 basis points in interest rates at the reporting date would have increased (decreased) profit or loss by the amounts shown below. This analysis assumes that all other variables, in particular foreign currency exchange rates, remain constant.

		(₹ in Crores)
Particulars	culars Impact on profit/(loss) - Inc (Decrease) in profit	
	As at 31st March, 2023	As at 31 <sup>st</sup> March, 2022
Interest rates – increase by 50 basis points *	(2.93)	(2.63)
Interest rates – decrease by 50 basis points *	2.93	2.63

\* Holding all other variables constant

### (D) Hedge Accounting

The Company's business objective includes safe-guarding its earnings against adverse effect of foreign exchange and interest rates. The Company has adopted a structured risk management policy to hedge all these risks within an acceptable risk limit and an approved hedge accounting framework which allows for Cash Flow hedges. Hedging instruments include forwards and swap as derivative instruments to achieve this objective. The table below shows the position of hedging instruments and hedged items as on the balance sheet date.

### Cash Flow Hedge Hedging instruments

						(₹ in Crores)
Particulars	lars Nominal Carrying amount Change in Value Assets Liabilities	Carrying	arrying amount C		Hedge	Line item in
		fair value	fair value	maturity	Balance sheet	
Foreign Currency Risk						
Forward contract	1,469.46	-	-	50.52	April 2023 to April 2024*	Other current liabilities
Interest and currency Swap	299.40	-	309.20	9.80	April 2023 to April 2024	Long term borrowings and Other financial liabilities
Foreign currency loans	49.73	-	50.02	0.29	Till June 2023	Short term borrowings

\* The forward contracts can be rolled over and hence the maturity date can be extended.

(∋ in Croros)

### **Hedge items**

Particulars	Nominal Value	Change in fair value	Hedge reserve	Line item in Balance sheet
Foreign Currency Risk				
Highly probable exports	1,818.59	60.61	60.61	Other equity

# **NOTE 26: CAPITAL MANAGEMENT**

For the purpose of the Company's capital management, capital includes issued equity capital and all other equity reserves attributable to the equity holders of the Company. The primary objective of the Company's capital management is to safeguard the Company's ability to remain as a going concern and maximise the shareholder value.

The Company manages its capital structure and makes adjustments in light of changes in economic conditions, annual operating plans and long term and other strategic investment plans. In order to maintain or adjust the capital structure, the Company may adjust the amount of dividends paid to shareholders or return capital to shareholders.

The Company's goal is to continue to be able to return excess liquidity to shareholders by continuing to distribute annual dividends in future periods. The amount of future dividends of equity shares will be balanced with efforts to continue to maintain an adequate liquidity status.

The Company monitors capital using a ratio of 'adjusted net debt' to 'equity'. For this purpose, adjusted net debt is defined as total liabilities, comprising interest-bearing loans and borrowings less cash and cash equivalents and Investment in marketable instruments. Equity comprises all components of equity including share premium and all other equity reserves attributable to the equity share holders.

The Company's adjusted net debt to equity ratio at at 31st March, 2023 and 31st March, 2022 was as follows:

		(₹ in Crores)
Particulars	As at 31 <sup>st</sup> March, 2023	As at 31 <sup>st</sup> March, 2022
Borrowings		
Long term and Short term borrowings	589.85	526.96
Less: Cash and cash equivalents	(68.43)	(86.47)
Less: Investment in Marketable instruments	(75.49)	(221.19)
Adjusted net debt	445.93	219.30
Total Equity	4,114.31	4,231.78
Adjusted net equity	4,114.31	4,231.78
Adjusted net debt to equity ratio	0.11	0.05

In order to achieve this overall objective, the Company's capital management, amongst other things, aims to ensure that it meets financial covenants attached to the interest-bearing loans and borrowings that define capital structure requirements. There have been no breaches in the financial covenants of any interest-bearing loans and borrowings in the current period.

No changes were made in the objectives, policies or processes for managing capital of the Company during the current and previous year.

# **NOTE 27: EMPLOYEE BENEFITS**

The Company has an obligation towards gratuity, a defined benefit obligation. The benefits are governed by the Payment of Gratuity Act, 1972. The company makes lumpsum payment to vested employees an amount based on 15 days last drawn basic salary including dearness allowance (if any) for each completed year of service or part thereof in excess of six months. Vesting occurs upon completion of five years of service.

The most recent actuarial valuation of the defined benefit obligation was carried out at the balance sheet date. The present value of the defined benefit obligations and the related current service cost and past service cost were measured using the Projected Unit Credit Method.

Based on the actuarial valuation obtained in this respect, the following table sets out the details of the employee benefit obligation as at balance sheet date:

A: D	efined benefit plans -	For the year ended 31 <sup>st</sup> March, 2023	For the year ended 31 <sup>st</sup> March, 2022
		Gratuity (Non-funded)	Gratuity (Non-funded)
I	Expenses recognised in statement of profit and loss during the year:		
1	Current Service Cost	1.03	0.90
2	Past Service Cost	-	
3	Interest cost	0.50	0.46
	Total Expenses	1.53	1.36
II	Expenses recognised in OCI		
1	Actuarial changes arising from changes in demographic assumptions	-	(0.42)
2	Actuarial changes arising from changes in financial assumptions	(0.33)	(0.22)
3	Actuarial changes arising from changes in experience adjustments	(0.17)	0.49
	Total Expenses	(0.50)	(0.15)
ш	Net (Asset)/Liability recognised as at balance sheet date:		
1	Present value of defined benefit obligation	7.66	7.68
2	Net (Asset)/Liability - Current	1.02	0.71
	Net (Asset)/Liability - Non-Current	6.64	6.97
IV	Reconciliation of Net (Asset)/Liability recognised as at balance sheet date:		
1	Defined benefit obligation at the beginning of the year	7.68	7.57
2	Current Service Cost	1.03	0.90
3	Past Service Cost	0.00	0.00
4	Interest cost	0.50	0.46
5	Actuarial loss/(gain) due to change in financial assumptions	(0.33)	(0.22)
6	Actuarial loss/(gain) due to change in demographic assumption	-	(0.42)
7	Actuarial loss/(gain) due to experience adjustments	(0.17)	0.49
8	Benefit paid	(1.05)	(1.11)
	Net (asset)/liability at the end of the year	7.66	7.68

			(₹ in Crores)
A: C	Defined benefit plans -	For the year ended 31 <sup>st</sup> March, 2023	For the year ended 31 <sup>st</sup> March, 2022
		Gratuity (Non-funded)	Gratuity (Non-funded)
v	Maturity profile of defined benefit obligation		
1	Within the next 12 months (next annual reporting period)	1.02	0.71
2	Between 2 and 5 years	2.32	3.33
3	Between 6 and 10 years	4.32	3.64
VI	Quantitative sensitivity analysis for significant assumptions is as below:		
1	Increase/(decrease) on present value of defined benefit obligation at the end of the year		
	(i) 0.5% increase in discount rate	(0.28)	(0.30)
	(ii) 0.5% decrease in discount rate	0.30	0.31
	(iii) 0.5% increase in rate of salary increase	0.31	0.32
	(iv) 0.5% decrease in rate of salary increase	(0.29)	(0.31)
	(v) 10% increase in employee turnover rate	0.06	0.05
	(vi) 10% decrease in employee turnover rate	(0.06)	(0.06)
2	Sensitivity analysis method		
	Sensitivity analysis is performed by varying a single parameter while keeping all the other parameters unchanged. Sensitivity analysis fails to focus on the interrelationship between underlying parameters. Hence, the results may vary if two or more variables are changed simultaneously. The method used does not indicate anything about the likelihood of change in any parameter and the extent of the change if any.		
VII	Actuarial Assumptions:	As at 31 <sup>st</sup> March, 2023	As at 31 <sup>st</sup> March, 2022
1	Discount rate	7.45% p.a	6.90% p.a
2	Expected rate of salary increase	3.00% p.a	3.00% p.a
3	Attrition rate		
	Age Band		
	25 & Below	15.00% p.a	15.00% p.a
	26 to 35	12.00% p.a	12.00% p.a
	36 to 45	3.00% p.a	3.00% p.a
	46 to 55	3.00% p.a	3.00% p.a
	56 & above	3.00% p.a	3.00% p.a
4	Mortality	Indian Assured Lives Mortality	Indian Assured Lives Mortality

### Notes:

a) Amount recognised as an expense in the Statement of Profit and Loss and included in Note 19 under "Salaries and wages":

Gratuity ₹1.52 Crores (Previous year - ₹2.86 Crores) and Leave encashment (₹0.29 Crores) (Previous year - ₹0.94 Crores)

(2012-14) Ultimate

b) The estimates of future salary increases considered in the actuarial valuation take account of inflation, seniority, promotion and other relevant factors, such as supply and demand in the employment market.

(2012-14) Ultimate

### B Defined contribution plan

The Company makes contributions towards provident fund and super annuation fund which are in the nature of defined contribution post employment benefit plans. Under the plan, the Company is required to contribute a specified percentage of payroll cost to fund the benefits. Amount recognised as an expense in the Statement of Profit and Loss - included in Note 19 - "Contribution to provident and other funds" ₹ 2.34 Crores (Previous Year - ₹ 2.09 Crores). The contributions payable to these plans by the Company are at rates specified in the rules of the schemes.

# NOTE 28 A: MERGER OF DISHMAN PHARMACEUTICALS AND CHEMICALS LTD WITH THE COMPANY

The amalgamation held between Dishman Pharmaceuticals and Chemical Limited and Dishman Care Limited into Dishman Carbogen Amcis Limited accounted in the year 2016-17 under the "Purchase Method" as per the then prevailing Accounting Standard 14 – Accounting for Amalgamations, as referred to in the Scheme of Amalgamation approved by the Hon'ble High Court, Gujarat, which is different from Ind AS 103 "Business Combinations". The excess of consideration payable over net assets acquired had been recorded as goodwill amounting to ₹ 1,326.86 Crores, represented by underlying intangible assets acquired on amalgamation and was being amortized over the period of 15 years from the Appointed Date i.e. 1<sup>st</sup> January, 2015.

Had the goodwill not been amortized as required under Ind AS 103, the Depreciation and Amortization expense for the year ended 31<sup>st</sup> March, 2023 would have been lower by ₹ 45.71 Crores (Previous year ₹ 88.45 Crores) and the Loss Before Tax for the year ended 31<sup>st</sup> March, 2023 have been lower by an equivalent amount.

During the year, Board of Directors has re-assessed the life of goodwill with the power confirmed by Honorable High Court through scheme, considering the benefits to be available to the company going forward, and accordingly has decided to amortize the carrying value of ₹ 685.58 Crores over a revised life of 15 years starting from 1st April, 2022. Had the useful life of the Goodwill not been revised by the Board of Directors, the Depreciation and Amortization expense for the year ended 31st March, 2023 would have been higher by ₹ 42.75 Crores and profit before tax year ended 31st March, 2023 would have been lower by equivalent amount.

### NOTE 28 B: AMALGAMATION OF WHOLLY OWNED SUBSIDIARIES INVISIBLE BIOTECH LIMITED (IBL), DISHMAN IT XCELLENCE PVT. LTD. (DIXPL) AND DISHMAN ENGINEERING XCELLENCE PVT. LTD. (DEXPL) WITH VISIBLE INVESTMENT PRIVATE LIMITED (VIPL)

During the previous year, the Hon'ble National Company Law Tribunal ('NCLT), Ahmedabad Bench approved scheme of arrangement in the nature of amalgamation of wholly owned subsidiaries and step-down wholly owned subsidiary of the Company viz., Invisible Biotech Limited, Dishman IT Xellence Private Limited and Dishman Engineering Xellence Private Limited (collectively referred to as 'Transferor Companies') with Visible Investment Private Limited ('Transferee Company') on 28<sup>th</sup> March, 2022. The order was filed with the Registrar of Companies on 29<sup>th</sup> March, 2022, being the effective date of amalgamation.

The consideration under the scheme was fixed as 1:1 i.e., shareholder of the Transferor Companies received 1 (one) equity share of Transferee Company for every 1 (one) equity share held in Transferor Companies. Consequent upon scheme of amalgamation, Visible Investment Private Limited issued 2,02,14,800 fully paid-up equity shares of ₹ 20.21 Crores to Dishman Carbogen Amcis Limited. Pursuant to the same, the company had selected a option to measure this investments at Fair value through Other Comprehensive Income as per the option available in Ind AS 27 - Separate Financial Statement. Accordingly, the remeasurement loss in this regard of ₹ 371.36 Crores was shown under Other Comprehensive Income. This restructuring does not impact the Company's profit after tax for the previous year.

	JTE 29: CONTINGENT LIABILITIES		(₹ in Crores)
Pa	ticulars	As at 31 <sup>st</sup> March, 2023	As at 31⁵t March, 2022
a)	Labour Law claims against the Company not acknowledged as debt	1.12	3.89
b)	(i) Outstanding guarantees furnished to the bank in respect of wholly owned subsidiaries	184.87	215.99
	(ii) Outstanding guarantees furnished to the bank in respect of former subsidiaries and a joint venture company	12.33	11.39
C)	Disputed central excise duty (including service tax) liability	29.50	28.66

# NOTE 29: CONTINGENT LIABILITIES

# NOTE 29: CONTINGENT LIABILITIES (Contd.)

		(쿡 in Crores)
Particulars	As at 31 <sup>st</sup> March, 2023	As at 31⁵t March, 2022
d) Disputed income tax liability including interest for variou assessment years from AY 2010-11 to AY 2020-21 for whic appeals are pending with Appellate authorities, out of the sai amount, the Company has paid ₹ 44.49 Crores (Previous yea ₹ 56.01 Crores) under protest.*	h d	346.14
e) Disputed sales tax and central sales tax liability	4.07	4.07

\*The Company has shown contingent liability of income tax amounting to ₹ 50.69 Crores as on 31st March, 2022 related to AY 2002-03 to 2009-10. Matters are pending with High Court/Supreme Court for the said Assessment Years. The Company has received favourable orders on most of the matters involved in said assessment years from CIT(A)/ITAT/High Court. Based on the decisions of the Appellate authorities and the interpretations of other relevant provisions of the Income tax Act, 1961, the Company has been legally advised that the demand raised is likely to be either deleted or substantially reduced and accordingly no provision/contingent liabilities are considered necessary. Further, the Company has taken the same stand for the common matters from AY 2010-11 to AY 2020-21 and accordingly, no provision/contingent liabilities are considered necessary.

# **NOTE 30: COMMITMENTS**

### (a) Capital commitments

Capital expenditure contracted for at the end of the reporting period but not recognised as liabilities is as follows:

		(₹ in Crores)
Particulars	As at 31 <sup>st</sup> March, 2023	As at 31 <sup>st</sup> March, 2022
Property, plant and equipment	35.44	15.05

# (b) Disclosures in respect of Assets acquired under Hire Purchase Arrangements

The total of minimum hire installments payable for vehicle acquired at the Balance sheet date are as under:

		(₹ in Crores)
Particulars	As at 31 <sup>st</sup> March, 2023	As at 31st March, 2022
Commitments for minimum lease payments in relation to non- cancellable finance leases are payable as follows:		
Within one year	1.71	0.71
Later than one year but not later than five years	3.09	0.46
Later than five years	0.34	-
	5.14	1.17

### Finance lease in respect of lease hold land:

The Company has entered into finance lease for land. These leases are generally for a period of 99 years. These leases can be extended for further 99 years. No part of the land has been sub leased. Except for the initial payment, there are no material annual payments for the aforesaid leases.

# (c) Disclosures in respect of Assets taken on short term lease

The Company has taken offices space on short term lease. Lease payment is recognised in Statement of Profit and Loss for the year is ₹ 0.84 Crores (PY. ₹ 0.79 Crores ).

# (d) Disclosure as per Ind AS 116

(i) Movement in Right of use assets (Refer Note 2)

# (ii) Movement in lease liability

		(₹ in Crores)
Particulars	As at 31 <sup>st</sup> March, 2023	As at 31⁵t March, 2022
Opening balance	7.86	11.74
Additions	-	-
Interest charged during the year	0.69	1.12
Repayment	(5.00)	(5.00)
Closing balance	3.55	7.86

# (iii) Lease payment to be made in

		(₹ in Crores)
Particulars	As at 31 <sup>st</sup> March, 2023	As at 31 <sup>st</sup> March, 2022
Within one year	3.55	4.31
Later than one year but not later than five years	-	3.55
Later than five years	-	-
	3.55	7.86

# NOTE 31: RELATED PARTY DISCLOSURE AS PER IND AS 24 RELATED PARTY DISCLOSURE Details of related parties:

Description of relationship	Name of the related party
Holding Company	Adimans Technologies LLP
Subsidiary	Dishman USA Inc.
Subsidiary	Dishman Carbogen Amcis (Europe) Ltd.
Subsidiary	Dishman International Trade (Shanghai) Co. Ltd
Subsidiary	CARBOGEN AMCIS Holding AG
Subsidiary	Dishman Australasia Pty Ltd. (Ceased to exist from 28.06.2022)
Subsidiary	Dishman Middle East FZE (Ceased to exist from 30.11.2022)
Subsidiary	Dishman Biotech Ltd.
Subsidiary	Dishman IT Xellence Pvt. Ltd. (Ceased as Amalgamation with VIPL w.e.f 29.03.2022)
Subsidiary	Dishman Engineering Xellence Pvt. Ltd. (Ceased as Amalgamation with VIPL w.e.f 29.03.2022)
Subsidiary	Invisible Biotech Ltd. (Ceased as Amalgamation with VIPL w.e.f 29.03.2022)
Subsidiary	Visible Investment Pvt. Ltd. (From 29-03-2022)
Subsidiary	Dishman Carbogen Amcis Technology AG
Step Down Subsidiary	CARBOGEN AMCIS (Shanghai) Co. Ltd.
Step Down Subsidiary	CARBOGEN AMCIS AG
Step Down Subsidiary	CARBOGEN AMCIS B.V.
Step Down Subsidiary	CARBOGEN AMCIS SAS
Step Down Subsidiary	CARBOGEN AMCIS Ltd., U.K.
Step Down Subsidiary	Shanghai Yiqian International Trade Co. Ltd.
Step Down Subsidiary	Dishman Carbogen Amcis (Singapore) Pte Ltd.
Step Down Subsidiary	Dishman Carbogen Amcis (Japan) Ltd.
Step Down Subsidiary	CARBOGEN AMCIS Innovacions AG
Step Down Subsidiary	CARBOGEN AMCIS Specialities AG

# NOTE 31: RELATED PARTY DISCLOSURE AS PER IND AS 24 RELATED PARTY DISCLOSURE

# **Details of related parties:** (Contd.)

Description of relationship	Name of the related party
Step Down Subsidiary	Dishman Carbogen Amcis AG
Step Down Subsidiary	CARBOGEN AMCIS Real Estate SAS
Step Down Subsidiary	Visible Investment Pvt. Ltd. (Up to 28-03-2022)
Key Management Personnel (KMP)	Mr. Janmejay R.Vyas
Key Management Personnel (KMP)	Mrs. Deohooti J.Vyas
Key Management Personnel (KMP)	Mr. Arpit J.Vyas
Key Management Personnel (KMP) - Non Executive Director	Mr. Sanjay S. Majmudar
Key Management Personnel (KMP) - Non Executive Director	Mr. Ashok C. Gandhi
Key Management Personnel (KMP) - Non Executive Director	Mr. Subir Kumar Das
Key Management Personnel (KMP) - Non Executive Director	Mr. Rajendra S. Shah
Key Management Personnel (KMP) - Non Executive Director	Ms. Maitri K. Mehta
Key Management Personnel (KMP) - Global CFO	Mr. Harshil R. Dalal
Key Management Personnel (KMP) - Company Secretary and Compliance Officer	Ms. Shrima G. Dave
Relative of Key Management Personnel	Ms. Aditi J. Vyas
Relative of Key Management Personnel	Ms. Mansi J. Vyas
Relative of Key Management Personnel	Mrs. Pankti H. Dalal
Relative of Key Management Personnel	Mr. Nikunj A. Desai* (w.e.f. 1st December, 2021)
Key Management Personnel is Karta	Mr. J. R.Vyas HUF
Key Management Personnel is Karta	Mr. Harshil R. Dalal HUF
Entity in which KMP can exercise significant influence	B. R. Laboratories Ltd.*
Entity in which KMP can exercise significant influence	Azafran Innovacion Ltd.*
Entity in which KMP can exercise significant influence	Leon Hospitality Pvt. Ltd.*
Entity in which KMP can exercise significant influence	Aham Brahamasmi Entertainment Pvt. Ltd.*
Entity in which KMP can exercise significant influence	Dishman Infrastructure Ltd.*
Entity in which KMP can exercise significant influence	Azafran Ventures Pvt. Ltd.*
Entity in which Relatives of KMP can exercise significant influence	Creciente Direct Pvt. Ltd.* (w.e.f. 1st December, 2021)
Entity in which Relatives of KMP can exercise significant influence	Discus IT Pvt. Ltd.*
Entity in which Relatives of KMP can exercise significant influence	Discus Business Services LLP*
* Only where transactions have taken place	e

Details of related party transactions for the year ended on 31<sup>st</sup> March, 2023 and balances outstanding as at 31<sup>st</sup> March, 2023:

Particulars	Holding Company	Subsidiaries	Step Down Subsidiaries	КМР	Relatives of KMP	Entities in which KMP/ relatives of KMP have significant influence	Total
Purchase of goods	-	0.06	4.98	-	-	0.01	5.05
		(0.01)	(8.23)		_	(0.06)	(8.30)
Sale of goods/services		237.27	52.88			0.08	290.23
	-	(130.08)	(49.62)		-	(0.03)	(179.73)
Rendering of services	0.01	4.69	10.08		-	0.08	14.87
	(0.01)	(4.42)	(2.74)		-	(0.08)	(7.24)
Receiving of services	0.02	4.37	24.17	1.19	0.11	5.61	35.47
		(2.22)		(2.09)	(0.10)	(3.84)	(8.26)
Rent paid^		5.00					5.00
I	(-)	(5.00)	(-)	(-)	(-)	(-)	(5.00)
Royalty expenses			0.22				0.22
	(-)	(-)	(-2.20)	(-)	(-)	(-)	(-2.20)
Investment		0.90				43.37*	44.27
(pursuant to scheme of amalgamation of DEXPL,DIXPL & IBL with VIPL) (Refer Note no.28B)**	(-)	(20.21)	(-)	(-)	(-)	(-)	(20.21)
Interest income	-	6.68	2.91	_	-	3.00	12.59
	-	(4.27)	(1.52)	_	-	(3.03)	(8.82)
Interest expenses	-	10.37			-		10.37
		(1.46)			_		(1.46)
Dividend income		21.10	5.60		-		26.70
		(22.90)			_		(22.90)
Loans given/(repaid), net#	-	35.25				(38.00)*	(2.75)
	-	(17.48)	(-2.53)	_	-	-	(14.95)
Post retirement benefit				-			-
				(2.00)			(2.00)
Remuneration				2.50	1.64		4.14
				(2.47)	(1.53)		(4.00)
Sitting fees to Non-	-	-	-	0.12		-	0.12
Executive Directors				(0.13)	-	_	(0.13)
Executive Directors	-	-		(0.15)			(0110)
Commission to Non- Executive Directors	-			0.52	-	-	0.52

Details of related party transactions for the year ended on 31<sup>st</sup> March, 2023 and balances outstanding as at 31<sup>st</sup> March, 2023: (Contd.)

						(रू	in Crores)
Particulars	Holding Company	Subsidiaries	Step Down Subsidiaries	КМР	Relatives of KMP	Entities in which KMP/ relatives of KMP have significant influence	Total
Guarantees and collaterals given/ (withdrawn) during the period (net)	-	(31.12)	-	-	-	-	(31.12)
	-	(197.71)	-	-	-	-	(197.71)
Trade advances Received/(settled)	-	(42.64)	24.72	-	-	-	(17.92)
	_	(215.52)	(32.11)	-	-		(247.63)

\* Conversion of Loan including accrued interest into Investment, No cash impact as no cash consideration exchanged.

\*\* No cash impact as no cash consideration exchanged.

						(₹ i	in Crores)
Particulars	Holding Company	Subsidiaries	Step Down Subsidiaries	КМР	Relatives of KMP	Entities in which KMP/ relatives of KMP have significant influence	Total
Balances outstanding at the end of the year							
Trade receivables	0.00	100.19	16.97	-	-	0.28	117.44
	(0.02)	(48.24)	(8.46)	-	-	(0.34)	(57.06)
Trade advances received	-	179.02	56.83	-	-	-	235.85
		(221.67)	(32.11)	-			(253.77)
Guarantees and collaterals given	-	184.87	-	-	-	-	184.87
		(215.99)		-			(215.99)
Loans and advances given (Including accrued Interest)	-	115.56	55.73	-	-	0.78	172.07
	-	(78.65)	(48.88)	-	-	(41.45)	(168.99)
Dividend receivable	-		1.91	-	-	_	1.91
	-		(1.72)		-		(1.72)
Trade payables	0.02	3.32	26.63	0.08	0.10	0.18	30.34
		(1.74)	(3.21)	(0.08)	(0.09)	(0.74)	(5.87)
Advances received					0.47	1.42	1.89
					(0.38)	(1.03)	(1.41)

Note: Figures in bracket relates to the previous year.

<sup>#</sup> The loans to related parties is presented net of repayment due to multiple transactions.

<sup>^</sup> Rent paid has been disclosed as Right of Use assets and lease liabilities in accordance with Ind AS 116.

Market Linked Debentures issued by Dishman Carbogen Amcis Limited have been securitized by property belonging to Dishman Infrastructure Limited.

Information Pertaining to Loans and Guarantees given to Subsidiaries (Information Pursuant to Regulation 34(3) of SEBI (LISTING OBLIGATION AND DISCLOSURE REQUIREMENTS) REGULATIONS, 2015 and section 186(4) of Companies Act, 2013):

(i) Loans and advances in the nature of loans to subsidiaries/others

							(₹ in Crore
Name of the Company	Outstanding at the beginning of the year	Given during the year	Adjusted/ repaid during the year	Other adjustments	Closing at the end of the year	Maximum amount outstanding during the year	Purpose
Dishman Infrastructure Ltd.	38.00	-	38.00	-	-	38.00	Other corporate purpose
Dishman Carbogen Amcis (Singapore) Pte. Ltd.	47.07	-	-	3.96	51.03	51.38	Other corporate purpose
Dishman Biotech Ltd.	65.35	34.68	-	-	100.03	100.03	Other corporate purpose
Visible Investment Private Limited	-	0.57	-		0.57	0.57	Other corporate purpose

#### (ii) Guarantees given to subsidiaries:

Name of the Company	As at 31st	March, 2023	As at 31 <sup>st</sup> M	arch, 2022	Purpose
	Foreign currency in Million	<b>₹ in Crores</b>	Foreign currency in Million	₹ in Crores	
Dishman Carbogen Amcis (Europe) Limited	USD 22.5	184.87	USD 28.5	215.99	For loan obtained by subsidiary for business purpose.

# NOTE 32: DISCLOSURE UNDER MICRO, SMALL AND MEDIUM ENTERPRISES DEVELOPMENT ACT, 2006:

			(₹ in Crores)
Pa	rticulars	As at 2022-23	As at 2021-22
a)	Principal amount due to suppliers under MSMED Act, 2006	1.25	1.56
b)	Interest accrued, due to suppliers under MSMED Act on the above amount, and unpaid	0.03	-
C)	Payment made to suppliers (other than interest) beyond the appointed day during the year	17.20	10.20
d)	Interest paid to suppliers under MSMED Act (Section 16)	-	-
e)	Interest due and payable towards suppliers under MSMED Act for payments already made	0.10	0.09
f)	Interest accrued and remaining unpaid at the end of the year to suppliers under MSMED Act (including interest mentioned in (e) above)	0.13	0.10

# NOTE 33: EARNINGS PER SHARE

		(₹ in Crores)
Particulars	For the year ended 31 <sup>st</sup> March, 2023	For the year ended 31 <sup>st</sup> March, 2022
(a) Basic earnings per share: from Continuing operations		
Total basic earnings per share attributable to the equity holders of the Company	(3.75)	(1.94)

### NOTE 33: EARNINGS PER SHARE (Contd.)

		(₹ in Crores)
Particulars	For the year ended 31 <sup>st</sup> March, 2023	For the year ended 31 <sup>st</sup> March, 2022
(b) Diluted earnings per share: from Continuing operations		
Total diluted earnings per share attributable to the equity holders of the Company	(3.75)	(1.94)
(c) Basic earnings per share: from Discontinued operations		
Total basic earnings per share attributable to the equity holders of the Company	0.00	(0.07)
(d) Diluted earnings per share: from Discontinued operations		
Total diluted earnings per share attributable to the equity holders of the Company	0.00	(0.07)
(e) Basic earnings per share: from Continuing and discontinued operations	(3.75)	(2.01)
(f) Diluted earnings per share: from Continuing and discontinued operations	(3.75)	(2.01)

# Reconciliations of earnings used in calculating earnings per share

		(₹ in Crores)
Particulars	For the year ended 31 <sup>st</sup> March, 2023	For the year ended 31 <sup>st</sup> March, 2022
Basic earnings per share: From continuing operations Profit attributable to the equity holders of the company used in calculating basic earnings per share	(58.87)	(30.47)
Basic earnings per share: From Discontinued operations Profit attributable to the equity holders of the company used in calculating basic earnings per share	0.00	(1.08)
Diluted earnings per share: From continuing operations Profit attributable to the equity holders of the company used in calculating diluted earnings per share	(58.87)	(30.47)
Diluted earnings per share: From Discontinued operations Profit attributable to the equity holders of the company used in calculating diluted earnings per share	0.00	(1.08)
Total Profit attributable to the equity holders of the company used in calculating basic and diluted earnings per share	(58.87)	(31.55)

### Weighted average number of shares used as the denominator

		(₹ in Crores)
Particulars	2022-23	2021-22
	Number of shares	Number of shares
Weighted average number of equity shares used as the denominator in calculating basic earnings per share	15,67,83,095	15,67,83,095
Adjustments for calculation of diluted earnings per share	-	-
Weighted average number of equity shares and potential equity shares used as the denominator in calculating diluted earnings per share	15,67,83,095	15,67,83,095

As per Ind AS – 33 "Earnings per share", EPS is to be calculated on the basis of Net Profit after tax and amounts under Other Comprehensive Income (Net of tax) are not to be considered.

# NOTE 34: OFF SETTING FINANCIAL ASSETS AND FINANCIAL LIABILITIES

The are no financial instruments which are offset, or subject to enforceable master netting arrangements and other similar agreements but not offset, as at 31<sup>st</sup> March, 2023 and 31<sup>st</sup> March, 2022.

# **NOTE 35: (I)** DETAILS OF RESEARCH AND DEVELOPMENT EXPENDITURE RECOGNISED AS REVENUE EXPENSE (OTHER THAN CONTRACT RESEARCH EXPENSES)

		(₹ in Crores)
Particulars	For the year ended 31 <sup>st</sup> March, 2023	For the year ended 31 <sup>st</sup> March, 2022
Annual Maintenance	0.40	0.19
Consumables	1.98	0.57
Others	0.48	0.40
Repair & maintenance	0.24	0.13
Raw Material Consumption	0.11	0.08
Salary & Wages	4.77	4.33
Subscription Expenses	0.66	1.05
Total	8.64	6.75

#### NOTE 35: (ii) Details of research and development expenditure recognised as capital expenses

		(₹ in Crores)
Particulars	For the year ended 31 <sup>st</sup> March, 2023	For the year ended 31 <sup>st</sup> March, 2022
Office Equipments, Computers, furniture-fixture and Vehicle	0.09	0.14
Laboratory equipment	1.41	0.27
CWIP - Laboratory equipment	0.17	0.26
Intangible assets	0.63	_
Total	2.30	0.67

### **NOTE 36: SEGMENT REPORTING**

Group is required to disclose segment information based on the 'management approach' as defined in Ind AS 108-Operating Segments, which is how the Chief Operating Decision Maker (CODM) evaluates the Group's performance and allocates resources based on the analysis of the various performance indicators. CODM reviews the results of the Group engaged in the business of Contract Research and Manufacturing Services (CRAMS), quats, specialty chemicals, Vitamins D3 and its analogues, cholesterols, disinfectants etc. Accordingly, Group as a whole is a single segment. The information as required under Ind AS 108 is available directly from the financial statements, hence no separate disclosure has been made.

# NOTE 37: SLUMP SALE OF DISNFECTANT UNDERTAKING TO WHOLLY OWNED SUBSIDIARY (INVISIBLE BIOTECH LIMITED)

During the previous year, the Board of Directors of the Dishman Carbogen Amcis Limited had inter alia approved the transfer of identified Disinfectant Undertaking through slump sale, on a going concern basis, to its wholly owned subsidiary viz., Invisible Biotech Limited with effect from 1<sup>st</sup> October, 2021 vide a Business Transfer agreement. The same had been shown as a Discontinued operation in the Financial Statement as per Ind AS 105.

#### **NOTE 38: EXCEPTIONAL ITEMS**

- a) During the year, upon application made by the Company, name of the wholly owned subsidiary viz. Dishman Middle East (FZE) has been struck-off, which was dormant since long. The loss of ₹ 2 Crores on the same has been reported as an exceptional item.
- b) During the previous year, the Company discarded certain inventory, which was not expected to be usable for projects that the company estimated to undertake in near to mid-term. The loss on account of this impairment was ₹ 3.31 Crores for the previous year.

c) During the previous year, the Company surrendered its land allotted in Dahej SEZ to the authority for which the authority recovered ₹ 2.60 Crores as a one time charge.

**NOTE 39:** The Company is not as large Corporate as per applicability of criteria given under the SEBI circular SEBI/ HO/DDHS/CIR/2018/144 dated 20<sup>th</sup> November, 2018.

# **NOTE 40: ADDITIONAL REGULARY INFORMATION**

#### A. Title deed of immovable property:

The title deeds of all the immovable properties are held in the name of the company, however, in respect of one lease hold land with gross block of ₹ 104.70 Crores and net block of ₹ 95.63 Crores, the lease deed has been executed but not registered with relevant authorities.

#### B. Valuation of Property Plant & Equipment, intangible asset:

The Company has not revalued its property, plant and equipment or intangible assets or both during the current or previous year.

#### C. Details of benami property held:

No proceedings have been initiated on or are pending against the Company for holding benami property under the Benami Transactions (Prohibition) Act, 1988 (45 of 1988) and rules made thereunder.

#### D. Borrowing secured against current assets

The Company has borrowings from banks on the basis of security of current assets. The quarterly returns or statements of current assets filed by the Company with banks are in agreement with the books of accounts.

#### E. Wilful defaulter:

The Company has not been declared wilful defaulter by any bank or financial institution or other lender.

#### F. Relationship with struck off companies:

The Company has no transactions with the companies struck off under Section 248 of the Companies Act, 2013 or Section 560 of the Companies Act, 1956.

#### G. Registration of charges or satisfaction with Registrar of Companies (ROC):

There are no charges or satisfaction yet to be registered with Registrar of Companies (ROC) beyond the statutory period except for an Export Credit Facility availed by the Company, amounting to ₹ 15 Crores for which charge has not been registered with ROC as the same is secured by 100% margin of Fixed Deposit.

#### H. Compliance with number of layers of companies:

The Company has complied with the number of layers prescribed under the Section 2(87) of the Companies Act, 2013 read with Companies (Restriction on number of layers) Rules, 2017.

#### I. Utilisation of borrowed funds and share premium:

No funds have been advanced or loaned or invested (either from borrowed funds or share premium or any other sources or kind of funds) by the Company to or in any other person or entity, including foreign entities ("Intermediaries") with the understanding, whether recorded in writing or otherwise, that the Intermediary shall lend or invest in party identified by or on behalf of the Company (Ultimate Beneficiaries). The Company has not received any fund from any party(Funding Party) with the understanding that the Company shall whether, directly or indirectly lend or invest in other persons or entities identified by or on behalf of the Company ("Ultimate Beneficiaries") or provide any guarantee, security or the like on behalf of the Ultimate Beneficiaries.

#### J. Undisclosed income:

There is no income surrendered or disclosed as income during the current or previous year in the tax assessments under the Income Tax Act, 1961, that has not been recorded previously in the books of account.

#### K. Details of crypto currency or virtual currency:

The Company has not traded or invested in crypto currency or virtual currency during the current or previous year.

#### L. Utilisation of borrowings availed from banks and financial institutions:

The borrowings obtained by the company from banks and financial institutions have been applied for the purposes for which such loans were taken.

**NOTE 41:** There was a joint inspection carried out during the quarter ending March, 2020 by the Swissmedic and European Directorate for the Quality of Medicines & HealthCare (EDQM), due to which there were certain audit observations issued deficient to EU GMP Part II and other relevant Annexes for the Company's Bavla site. There was an impact on the production at the Company's Bavla manufacturing site due to the observations received, which impacted the revenue and profitability of the Company's operations at Bavla since March 2020 till now.

The Company has been steadily ramping up manufacturing activities at the Bavla site in order to meet the customer requirements including successfully passing certain key customer audits at the Company's Bavla site.

Further, pursuant to implementation of the Corrective Action Plan submitted to the EDQM on 21<sup>st</sup> August, 2020, the Company has informed the EDQM on 18<sup>th</sup> October, 2022 regarding its readiness for a re-inspection of its Bavla site with an objective of getting a clearance for this site by the EDQM.

EDQM had re-approached DCAL on 9<sup>th</sup> May, 2023 asking for additional information about the Indian bank holidays, DCAL holidays and several other information regarding performed or planned authorities audits. DCAL timely replied to all the EDQM requirements, and the expectation is to be re-inspected within next few months. Meanwhile the EDQM inspection is expected within the coming months, DCAL has agreed to be inspected by the Japanese PMDA for its Bavla site for a specific product from 1<sup>st</sup> to 4<sup>th</sup> August, 2023. The same has been communicated to the EDQM too.

**NOTE 42:** The Code on Social Security, 2020 ('Code') relating to employee benefits during employment and post-employment benefits received Presidential assent in September 2020. The Code has been published in the Gazette of India. However, the date on which the Code will come into effect has not been notified. The Company will assess the impact of the Code when it comes into effect and will record any related impact in the period the Code becomes effective.

**NOTE 43:** Previous year figures are regrouped/ reclassified wherever required to make them comparable.

**NOTE 44:** The Company evaluates events and transactions that occur subsequent to the balance sheet date but prior to the financial statements to determine the necessity for recognition and/or reporting of any of these events and transactions in the financial statements. As of 23<sup>rd</sup> May, 2023 there were no subsequent events to be recognized or reported that are not already disclosed.

**NOTE 45:** The financial statements were authorised for issue by the Company's Audit Committee and Board of directors at their respective meetings on 23<sup>rd</sup> May, 2023.

# NOTE 46: RATIO IN COMPLIANCE WITH SCHEDULE III

Particulars	2022-23	2021-22	UoM	Change between Current FY & Previous FY	Formulas	Explanation
(a) Current Ratio	1.01	1.39	Times	-27%	Current Assets/ Current Liabilities	Variance is primarily on account of decrease in current assets.
(b) Debt-Equity Ratio*1 *On consideration of net debt (i.e.Total debt (excluding lease liability) - Cash & cash equivalent - investment in Marketable instruments), Debt equity ratio is 0.11 (PY 0.05)	0.14	0.12	Times	15%	Total Debt/ Shareholder' Equity	
(c) Debt Service Coverage Ratio⁵	0.85	1.14	Times	25%	Earning available for debt Service <sup>2</sup> / Debt Service <sup>3</sup>	Variance primarily on account of increase in Debt service cost.

# NOTE 46: RATIO IN COMPLIANCE WITH SCHEDULE III (Contd.)

Particulars	2022-23	2021-22	UoM	Change between Current FY & Previous FY	Formulas	Explanation
(d) Return on Equity Ratio* *Amortisation of intangible assets (net tax) of ₹ 30.67 Crores is included in net profit, gross of which return of equity ratio is -0.73% (PY 0.69%)	-1.43%	-0.75%	Percentage	-92%	(Net profit after taxes - Preference share Dividend)/ Equity share holder's fund	Variance is primarily on account of decrease net profit.
(e) Inventory turnover ratio,	2.12	1.61	Times	32%	Sales/Average Inventory	Variance is primarily on account of increase in net revenue.
(f) Trade Receivables turnover ratio	3.79	3.32	Times	14%	Credit Sales/ Average Accounts Receivable	
(g) Trade payables turnover ratio	4.14	3.78	Times	9%	Annual net Credit Purchases+ Expenses/ Average Accounts Payable	
(h) Net capital turnover ratio	50.27	1.43	Times	3419%	Sale/Working Capital	Variance is primarily on account of decrease in current assets.
(i) Net profit ratio	-14.62%	-10.29%	Percentage	-42%	Net Profit/Net Sales	Variance is primarily on account of decrease in net profit.
(j) Return on Capital employed <sup>*4</sup> *Amortisation of Intangible assets of ₹ 47.14 Crores is included in net profit, gross of which return on capital employed ratio is 0.20% (PY 0.98%)	-0.93%	-1.10%	Percentage	16%	EBIT/Capital Employed	
(k) Return on investment	6.39%	9.50%	Percentage	-33%	Income from Investment/ Weighted average Investment	Variance is primarily on account of increase in interest rates and decrease in yield of the investments.

#### Notes:

- Total Debt include Long term debt + Short term debt (excluding lease liability) + Interest accrued but not due 1. on bank borrowing. Share holder equity represents equity share capital plus reserves.
- 2. Earning for Debt Service includes Net profit+non cash expenses+Interest on term loan.
- 3. Debt Service includes Interest on term loan+current maturity of Long term borrowing.
- Capital Employed includes Tangible Net Worth + Total Debt + Deferred Tax Liability. 4.
- Available Cash and cash equivalents, Other Bank Balances and Current Investments as at 31st March, 2023 for 5. debt service is ₹ 143.92 Crores.

As per our attached report of even date For and on behalf of the Board of Directors

For T R Chadha & Co. LLP Chartered Accountants. Firm's Reg. No-: 006711N/N500028

Brijesh Thakkar Partner Membership No. 135556

Place: Ahmedabad Date: 23rd May, 2023 Arpit J. Vyas Global Managing Director DIN: 01540057 Place: Vitznau

Harshil R. Dalal Global CFO

Place: Ahmedabad Date: 23rd May, 2023 Deohooti J. Vyas WholeTime Director DIN: 00004876

Shrima G. Dave Company Secretary ACS 29292

# **Independent Auditor's Report**

To the Members of Dishman Carbogen Amcis Limited

#### **Report on the Audit of the Consolidated Financial Statements**

#### **AUDITOR'S OPINION**

We have audited the accompanying consolidated financial statements of **Dishman Carbogen Amcis Limited** (hereinafter referred to as "the Holding") and its subsidiary Companies (the Holding company and its subsidiaries together referred to as "the Group"), comprising the Consolidated Balance Sheet as at 31<sup>st</sup> March, 2023, the Consolidated statement of Profit and Loss (including other comprehensive income), the Consolidated statement of changes in equity and the Consolidated statement of cash flows for the year then ended, and notes to the consolidated financial statements, including a summary of significant accounting policies and other explanatory information (hereinafter referred to as "Consolidated financial statements").

In our opinion and to the best of our information and according to the explanations given to us and based on the consideration of reports of other auditors on separate financial statements and on the other financial information of the subsidiaries, the aforesaid Consolidated financial statements give the information required by the Companies Act, 2013 ("the Act") in the manner so required and give a true and fair view in conformity with the accounting principles generally accepted in India, of the consolidated state of affairs of the Group as at 31<sup>st</sup> March, 2023, their Consolidated Loss (including other comprehensive income), their Consolidated changes in equity and their Consolidated cash flows for the year ended on that date.

#### **BASIS FOR OPINION**

We conducted our audit of the consolidated financial statements in accordance with the Standards on Auditing (SAs) as specified under section 143(10) of the Companies Act, 2013. Our responsibilities under those Standards are further described in the Auditor's Responsibilities for the Audit of the Consolidated Financial Statements section of our report. We are independent of the Group in accordance with the Code of Ethics issued by the Institute of Chartered Accountants of India (ICAI) together with the ethical requirements that are relevant to our audit of the Consolidated financial statements under the provisions of the Companies Act, 2013 and the Rules thereunder, and we have fulfilled our other ethical responsibilities in accordance with these requirements and the ICAI's Code of Ethics. We believe that the audit evidence obtained by us is sufficient and appropriate to provide a basis for our opinion on the Consolidated financial statements.

#### **EMPHASIS OF MATTERS**

a) We draw attention to Note 28A the Statement detailing the accounting treatment relating to the Scheme involving merger of Dishman Pharmaceuticals and Chemicals Limited and Dishman Care Limited with Dishman Carbogen Amcis Limited, which has been accounted in the year 2016-17 under the "Purchase Method" as per the then prevailing Accounting Standard 14 -Accounting for Amalgamation in compliance with the Scheme of Amalgamation pursuant to Sections 391 to 394 of Companies Act, 1956 approved by the Hon'ble High Court of Gujarat. In accordance with the Scheme, the Company had recognized Goodwill on Amalgamation amounting to ₹1,326.86 Crores which is amortised Considering life of 15 years from the Appointed date i.e., 1st January, 2015 to till 30<sup>th</sup> September, 2022. This accounting treatment is different from that prescribed under Indian Accounting Standard (Ind AS - 103 Business Combination).

Further, Board of Directors has re-assessed the life of goodwill during the year, considering the benefits to be available to the company going forward, and accordingly has decided to amortize the carrying value of ₹ 685.58 Crores as on 1<sup>st</sup> April, 2022 over a revised life of 15 Years, starting from 1<sup>st</sup> April, 2022. Had the useful life of the Goodwill not been revised by the Board of Directors, retrospectively from 1<sup>st</sup> April, 2022, the Depreciation and Amortization expense for year ended 31<sup>st</sup> March, 2023 would have been higher by ₹ 42.75 Crores and profit before tax for the year ended 31<sup>st</sup> March, 2023 would have been lower by equivalent amount.

Had the goodwill not been amortized as required under Ind AS 103, the Depreciation and Amortization expense for the year ended  $31^{st}$  March, 2023, would have been lower by ₹ 45.71 Crores, respectively, and the Profit Before Tax for the corresponding periods would have been higher by an equivalent amount. Goodwill amounting to ₹ 639.87 Crores is outstanding as on  $31^{st}$  March, 2023. Had the goodwill not been amortized, assets of the company would have been higher by ₹ 686.99 Crores.

b) We draw attention to Note 38 to the consolidated financial statements in relation to certain audit observation issued by the Swissmedic and European Directorate for the quality of medicines & Healthcare (EDQM) on account of joint inspection carried out by them for the Holding Company's manufacturing plant at Bavla and certain Certificate of suitability (CEPs) were also suspended. As a result, Holding Company's operations at Bavla, production, revenue and profitability has been adversely impacted since 31<sup>st</sup> March, 2020 till now.

Our opinion is not modified in respect of the above matters.

### **KEY AUDIT MATTERS**

Key audit matters are those matters that, in our professional judgment, were of most significance in our audit of the consolidated financial statements of the financial year ended 31<sup>st</sup> March, 2023. These matters were addressed in the context of our audit of the consolidated financial statements as a whole, and in forming our opinion thereon, and we do not provide a separate opinion on these matters.

We have determined the matters described below to be the key audit matters to be communicated in our report. We have fulfilled the responsibilities described in the 'Auditor's Responsibilities for the Audit of the consolidated Financial Statements' section of our report, including in relation to these matters. Accordingly, our audit included the performance of procedures designed to respond to our assessment of the risks of material misstatement of the consolidated financial statements. The results of audit procedures performed by us and by other auditors of components not audited by us, as reported by them in their audit reports furnished to us by the management, including those procedures performed to address the matters below, provide the basis for our audit opinion on the accompanying consolidated financial statements.

Key Audit Matter

#### How our Audit addressed the Key Audit Matter

#### Impairment assessment of the carrying value of Goodwill - Holding Company (Refer Note 4 to the consolidated financial statements)

#### The Holding Company carries goodwill amounting to ₹ 639.87 Crores in its standalone financial statements as at 31<sup>st</sup> March, 2023 which was recorded due to the merger of Dishman Pharmaceuticals and Chemical Limited and Dishman Care Limited into Dishman Carbogen Amcis Limited.

In terms with Ind AS 36, goodwill is tested for impairment annually at the CGU level whereby the carrying amount of the CGU (including goodwill) is compared with the recoverable amount of the CGU. However, the goodwill generated on the merger is amortized over a period of 15 years.

The recoverable amount is determined on the basis of the value in use which is the present value of future cash flows of the CGU using discounted cash flow model 'Model'), which involves estimates pertaining to expected business and earnings forecasts and key assumptions including those related to discount and long-term growth rates. These estimates require high degree of management judgment resulting in inherent subjectivity.

We considered this as a key audit matter due to significant judgement and assumption involved in estimating future cashflow using the model.

#### The Holding Company carries goodwill **Our procedures included the following**

- Obtained an understanding from the management with respect to process and controls followed by the Company to perform annual impairment test related to goodwill and performed necessary audit procedures to test the operating effectiveness of the relevant internal controls during the year ended and as of 31st March, 2023;
- Evaluated management's identification of CGU's, the carrying value of each CGU and the methodology followed by management for the impairment assessment in compliance with the prevailing accounting standards.
- Involved our valuation specialists to assists us in evaluating methodologies, impairment calculations and underlying assumptions applied by the management in the impairment testing.
- Evaluated appropriateness of key assumptions included in the cash flow forecasts used in computing recoverable amount of each CGU, such as growth rates, profitability, discount rates, etc., with reference to our understanding of their business and historical trends; and comparing past projections with actual results, including discussions with management relating to these projections;
- Considered the impairment testing valuation report for goodwill outstanding in standalone books carried on by independent valuer;
- Performed sensitivity analysis on these key assumptions to assess potential impact of downside in the underlying cash flow forecasts and assessed the possible mitigating actions identified by management; and
- Evaluated the appropriateness of the disclosure in the consolidated financial statements and assessed the completeness and mathematical accuracy.

#### (

#### **Key Audit Matter**

#### How our Audit addressed the Key Audit Matter

#### Impairment assessment of carrying value of Goodwill on Consolidation

#### (Refer Note 4 to the consolidated financial statements)

The consolidated financial statements of the Holding Company has Goodwill on Consolidation amounting to ₹ 3,223.89 Crores as at 31<sup>st</sup> March, 2023 which are tested for impairment. These impairment tests are based on future business forecasts and budgets and other parameters.

We considered the valuation of such Goodwill on Consolidation to be significant to the audit, because of the materiality of the Goodwill amount to the consolidated financial statements of the Holding Company.

The management assesses at least annually the existence of impairment indicators for Goodwill on consolidation. The Management has assessed the impairment by reviewing the business forecasts of the Holding Company and its subsidiaries, using discounted cash flow valuation model (the "Model").

The recoverable amounts of the Investments is determined based on the management's estimates of future cash flows and their judgment with respect to the investees' performance including key assumptions related to discount and longterm growth rates.

Accordingly, the impairment assessment of Goodwill on consolidation was determined to be a key audit matter in our audit of the consolidated financial statements.

#### The consolidated financial statements of **Our procedures included the following:**

- Obtained an understanding from the management with respect to process and controls followed by the Holding Company to perform annual impairment test related to goodwill and performed necessary audit procedures to test the operating effectiveness of the relevant internal controls during the year ended and as of 31st March, 2023;
- Evaluated management's identification of CGU's, the carrying value of each CGU and the methodology followed by management for the impairment assessment in compliance with the prevailing accounting standards.
- Involved our valuation specialists to assists us in evaluating methodologies, impairment calculations and underlying assumptions applied by the management in the impairment testing.
- Evaluated appropriateness of key assumptions included in the cash flow forecasts used in computing recoverable amount of each CGU, such as growth rates, profitability, discount rates, etc., with reference to our understanding of their business and historical trends; and comparing past projections with actual results, including discussions with management relating to these projections;
- Considered the impairment testing valuation report for goodwill outstanding in consolidated books carried on by independent valuer;
- Performed sensitivity analysis on these key assumptions to assess potential impact of downside in the underlying cash flow forecasts and assessed the possible mitigating actions identified by management; and
- Evaluated the appropriateness of the disclosure in the consolidated financial statements and assessed the completeness and mathematical accuracy.

#### Evaluation of uncertain tax positions (Refer Note 25 to the consolidated financial statements)

The Group operates in multiple jurisdictions and is subject to periodic challenges by local tax authorities on a range of tax matters during the normal course of business including transfer pricing and indirect tax matters. This involves significant management judgment to determine the possible outcome of the uncertain tax positions, consequently having an impact on related accounting and disclosures in the consolidated financial statements. Hence, this has been considered as a key audit matter.

- The Group operates in multiple jurisdictions **Our procedures included the following:** 
  - Gained an understanding of the process of identification of claims, litigations and contingent liabilities and identified key controls in the process. For selected controls we have performed tests of controls.
  - Obtained the summary of Company's legal and tax cases and critically assessed management's position through discussions with the Legal Counsel, Head of Tax and operational management, on both the probability of success in significant cases, and the magnitude of any potential loss.
  - Inspected external legal opinions (where considered necessary) and other evidence to corroborate management's assessment of the risk profile in respect of legal claims.
  - Engaged our tax specialists to technically appraise the tax positions taken by management with respect to local tax issues.

Key Audit Matter	How our Audit addressed the Key Audit Matter
	<ul> <li>Assessed the relevant disclosures made within the financial statements to address whether they appropriately reflect the facts and circumstances of the respective tax and legal exposures and the requirements of relevant accounting standards.</li> </ul>

#### Accounting and valuation of Hedging Instrument (Refer Note 12(d) to the consolidated financial statements)

	<b>F</b>
The Group Company hedges its foreign	Our procedures included the following:
currency risk and interest rate risk through derivative instruments and applies hedge accounting principles for derivative instruments as prescribed by Ind AS 109. Liability pertaining to derivative instruments as at 31 <sup>st</sup> march, 2023 is amounting to ₹ 30.87 Crores and debit balance of Cash	<ul> <li>Obtained understanding of the Group's overall hedge accounting strategy, forward contract valuation and hedge accounting process from initiation to settlement of derivative financial instruments including assessment of the design and implementation of controls, and tested the operating effectiveness of those controls.</li> </ul>
Flow Hedge Reserve of ₹ 42.79 Crores as on that date.	• Assessed Group company's accounting policy for hedge accounting in accordance with Ind AS.
These contracts are recorded at fair value and cash flow hedge accounting is applied, such that gains and losses arising from fair	• Tested the existence of hedging contracts by tracking to the confirmations obtained from respective counter parties.
value changes are deferred in equity and recognized in the consolidated statement of profit and loss when hedges mature and	• Tested management's hedge documentation and contracts, on sample basis.
/ or when the hedge item occurs.	Involved our valuation specialists to assist in reperforming the
The valuation of hedging instruments and consideration of hedge effectiveness has been identified as a key audit matter as it involves a significant degree of complexity	year end fair valuations of derivative financial instruments on a sample basis and compared these valuations with those records by the company including assessing the valuation methodology and key assumptions used therein.
and management judgment and are subject to an inherent risk of error.	• Assessed the relevant disclosures of hedge transactions in the financial statements.

### INFORMATION OTHER THAN THE CONSOLIDATED FINANCIAL STATEMENTS AND AUDITOR'S REPORT THEREON

The Holding Company's Board of Directors is responsible for the preparation of other information. The other information comprises the information included in the Annual report but does not include the Consolidated financial statements and our auditor's report thereon.

Our opinion on the Consolidated financial statements does not cover the other information and we do not express any form of assurance conclusion thereon.

In connection with our audit of the Consolidated financial statements, our responsibility is to read the other information and, in doing so, consider whether the other information is materially inconsistent with the Consolidated financial statements or our knowledge obtained in the audit, or otherwise appears to be materially misstated. If, based on the work we have performed, we conclude that there is a material misstatement of this other information, we are required to report that fact. We have nothing to report in this regard.

# MANAGEMENT'S RESPONSIBILITY FOR THE CONSOLIDATED FINANCIAL STATEMENT

The Holding Company's Board of Directors is responsible for the matters stated in section 134(5) of the Companies Act, 2013 ("the Act") with respect to the preparation of these Consolidated financial statements that give a true and fair view of the Consolidated financial position, consolidated financial performance, consolidated changes in equity and consolidated cash flows of the Group in accordance with the accounting principles generally accepted in India, including the accounting Standards specified under section 133 of the Act. This responsibility also includes maintenance of adequate accounting records in accordance with the provisions of the Act for safeguarding of the assets of the Group and for preventing and detecting frauds and other irregularities; selection and application of appropriate accounting policies; making judgments and estimates that are reasonable and prudent; and design, implementation and maintenance of adequate internal financial controls, that were operating effectively for ensuring the accuracy and completeness of the accounting records, relevant to the preparation and presentation of the consolidated financial statements that give a true and fair view and

are free from material misstatement, whether due to fraud or error, which have been used for the purpose of preparation of the consolidated financial statements by the Directors of the Holding Company, as aforesaid.

In preparing the consolidated financial statements, the respective Board of Directors of the companies included in the Group are responsible for assessing the ability of the Group to continue as a going concern, disclosing, as applicable, matters related to going concern and using the going concern basis of accounting unless management either intends to liquidate or to cease operations, or has no realistic alternative but to do so.

The respective Board of Directors of the companies included in the Group are also responsible for overseeing the financial reporting process of the Group.

## AUDITOR'S RESPONSIBILITIES FOR THE AUDIT OF THE CONSOLIDATED FINANCIAL STATEMENTS

Our objectives are to obtain reasonable assurance about whether the consolidated financial statements as a whole are free from material misstatement, whether due to fraud or error, and to issue an auditor's report that includes our opinion. Reasonable assurance is a high level of assurance, but is not a guarantee that an audit conducted in accordance with SAs will always detect a material misstatement when it exists. Misstatements can arise from fraud or error and are considered material if, individually or in the aggregate, they could reasonably be expected to influence the economic decisions of users taken on the basis of these consolidated financial statements.

As part of an audit in accordance with SAs, we exercise professional judgment and maintain professional skepticism throughout the audit. We also:

- Identify and assess the risks of material misstatement of the consolidated financial statements, whether due to fraud or error, design and perform audit procedures responsive to those risks, and obtain audit evidence that is sufficient and appropriate to provide a basis for our opinion. The risk of not detecting a material misstatement resulting from fraud is higher than for one resulting from error, as fraud may involve collusion, forgery, intentional omissions, misrepresentations, or the override of internal control.
- Obtain an understanding of internal control relevant to the audit in order to design audit procedures that are appropriate in the circumstances. Under section 143(3)(i) of the Companies Act, 2013, we are also responsible for expressing our opinion on whether the Holding company has adequate internal financial controls system in place and the operating effectiveness of such controls.

- Evaluate the appropriateness of accounting policies used and the reasonableness of accounting estimates and related disclosures made by management.
- Conclude on the appropriateness of management's use of the going concern basis of accounting and, based on the audit evidence obtained, whether a material uncertainty exists related to events or conditions that may cast significant doubt on the ability of the Group to continue as a going concern. If we conclude that a material uncertainty exists, we are required to draw attention in our auditor's report to the related disclosures in the consolidated financial statements or, if such disclosures are inadequate, to modify our opinion. Our conclusions are based on the audit evidence obtained up to the date of our auditor's report. However, future events or conditions may cause the Group to cease to continue as a going concern.
- Evaluate the overall presentation, structure and content of the consolidated financial statements, including the disclosures, and whether the consolidated financial statements represent the underlying transactions and events in a manner that achieves fair presentation.
  - Obtain sufficient appropriate audit evidence regarding the financial information of the entities or business activities within the Group of which we are the independent auditors, to express an opinion on the consolidated financial statements. We are responsible for the direction, supervision and performance of the audit of the financial statements of such entities included in the consolidated financial statements of which we are the independent auditors. For the other entities included in the consolidated financial statements, which have been audited by other auditors, such other auditors remain responsible for the direction, supervision and performance of the audits carried out by them. We remain solely responsible for our audit opinion.

We communicate with those charged with governance of the Holding Company, among other matters, the planned scope and timing of the audit and significant audit findings, including any significant deficiencies in internal control that we identify during our audit.

Wealsoprovide those charged with governance with a statement that we have complied with relevant ethical requirements regarding independence, and to communicate with them all relationships and other matters that may reasonably be thought to bear on our independence, and where applicable, related safeguards. From the matters communicated with those charged with governance, we determine those matters that were of most significance in the audit of the consolidated financial statements of the current year and are therefore the key audit matters. We describe these matters in our auditor's report unless law or regulation precludes public disclosure about the matter or when, in extremely rare circumstances, we determine that a matter should not be communicated in our report because the adverse consequences of doing so would reasonably be expected to outweigh the public interest benefits of such communication.

## **OTHER MATTERS**

We did not audit, the financial statements and a) other financial information, in respect of 19 subsidiary companies, whose financial statement include total assets of ₹ 6,404.51 Crores as at 31<sup>st</sup> march, 2023, total revenue of ₹ 2,680.41 Crores and total net profit after tax of ₹ 102.68 Crores and total comprehensive income of ₹ 50.91 Crores for the year ended 31st march, 2023 respectively and net cash inflow of ₹ 32.36 Crores for the year ended on 31<sup>st</sup> march, 2023 as considered in the consolidated financial statement have been audited by their respective independent auditors. The independent auditors' reports on financial statements of these entities have been furnished to us by the management and our opinion on the Statement, in so far as it relates to the amounts and disclosures included in respect of these entities, is based solely on the reports of the such auditors and the procedures performed by us are as stated in section above.

Certain of these subsidiaries are located outside India whose financial results have been prepared in accordance with accounting principles generally accepted in their respective countries and which have been reviewed by their respective independent auditors under generally accepted auditing standards applicable in their respective countries. The Holding company's management has converted the financial results of such subsidiaries located outside India from accounting principles generally accepted in their respective countries to accounting principles generally accepted in India. We have audited these conversion adjustments made by the Holding Company's management. Our opinion in so far as it relates to the balances and affairs of such subsidiaries located outside India is based on the report of their respective independent auditors and the conversion adjustments prepared by the management of the Holding Company and audited by us.

Our opinion above on the consolidated financial statements and our report on Other Legal and Regulatory Requirements below, is not modified in respect of the above matters with respect to our reliance on the work done and the reports of other auditors.

# REPORT ON OTHER LEGAL AND REGULATORY REQUIREMENTS

- As required by the Companies (Auditor's Report) Order, 2020 ("the Order"), issued by the Central Government of India in terms of sub-section (II) of section 143 of the Act, based on our audit and on the consideration of report of the other auditors on separate financial statements and the other financial information of the subsidiary companies incorporated in India, as noted in the 'Other Matter' paragraph we give in the "Annexure A" a statement on the matters specified in paragraph 3(xxi) of the Order.
- 2. As required by Section 143(3) of the Act, based on our audit and on the consideration of report of the other auditors on separate financial statements and the other financial information of subsidiaries, as noted in the 'other matter' paragraph we report, to the extent applicable, that:
  - (a) We / the other auditors whose reports we have relied upon have sought and obtained all the information and explanations which to the best of our knowledge and belief were necessary for the purposes of audit of the aforesaid consolidated financial statements;
  - (b) In our opinion, proper books of account as required by law relating to preparation of the aforesaid consolidated financial statements have been kept so far as it appears from our examination of those books and the report of the other auditors;
  - (c) The Consolidated Balance Sheet, the Consolidated Statement of Profit and Loss (including Other Comprehensive Income), the Consolidated Cash Flow Statement and Consolidated Statement of Changes in Equity dealt with by this Report are in agreement with the relevant books of account maintained for the purpose of preparation of the consolidated financial statements;
  - (d) In our opinion, the aforesaid Consolidated financial statements comply with the Indian Accounting Standards prescribed under Section 133 of the Act, read with Rule 7 of the Companies (Accounts) Rules, 2015, as amended;

- (e) On the basis of the written representations received from the directors of the Holding Company as on 31<sup>st</sup> march, 2023 taken on record by the Board of Directors of the Holding Company and the reports of the statutory auditors who are appointed under Section 139 of the Act, of its subsidiary companies, none of the directors of the Group Companies incorporated in India is disqualified as on 31<sup>st</sup> march, 2023 from being appointed as a director in terms of Section 164 (2) of the Act.
- (f) With respect to the adequacy of the internal financial controls with reference to consolidated financial statements of Holding Company and its Subsidiary companies incorporated in India, and the operating effectiveness of such controls, refer to our Report in **"Annexure B"** to this report.
- (g) In our opinion and to the best of our information and according to the explanations given to us by the Holding Company and the report of the statutory auditor of its subsidiary companies, incorporated in India, the remuneration paid / provided to their directors during the year by the Holding Company and subsidiary companies incorporated in India is in accordance with the provisions of section 197 of the Act;
- (h) With respect to the other matters to be included in the Auditor's Report in accordance with Rule 11 of the Companies (Audit and Auditors) Rules, 2015, as amended, in our opinion and to the best of our information and according to the explanations given to us and based on the consideration of the report of the other auditors on separate financial statements and also the other financial information of the subsidiaries, as noted in the 'Other matter' paragraph:
  - i. The consolidated financial statement discloses the impact of pending litigations on the consolidated financial position of the Group. Refer Note 25 to the Consolidated financial statements;
  - ii. Provision has been made in the consolidated financial statements, as required under the applicable law or accounting standards, for material foreseeable losses, if any, on long-term contracts including derivative contracts.
  - iii. There has been no delay in transferring amounts which were required to be transferred to the investor's education and protection fund by the Holding Company and its subsidiary companies incorporated in India;

- (i) The respective managements of the iv. Holding Company and its subsidiary companies incorporated in India and whose financial statements have been audited under the Act have represented to us and the other auditors of such subsidiaries respectively that, to the best of its knowledge and belief, no funds have been advanced or loaned or invested (either from borrowed funds or share premium or any other sources or kind of funds) by the Group to or in any other person or entity, including foreign entities ("Intermediaries"), with the understanding, whether recorded in writing or otherwise, that the Intermediary shall, whether, directly or indirectly lend or invest in other persons or entities identified in any manner whatsoever by or on behalf of the Group ("Ultimate Beneficiaries") or provide any guarantee, security or the like on behalf of the Ultimate Beneficiaries:
  - (ii) The respective managements of the Holding Company and its subsidiary companies incorporated in India and whose financial statements have been audited under the Act have represented to us and the other auditors of such subsidiaries respectively that, to the best of its knowledge and belief, no funds have been received by the Group from any person or entity, including foreign entities ("Funding Parties"), with the understanding, whether recorded in writing or otherwise, that the Group shall, whether, directly or indirectly, lend or invest in other persons or entities identified in any manner whatsoever by or on behalf of the Funding Party ("Ultimate Beneficiaries") or provide any guarantee, security or the like on behalf of the Ultimate Beneficiaries; and
  - (iii) Based on the audit procedures that have been considered reasonable and appropriate in the circumstances performed by us and that performed by the auditors of the subsidiary companies which are incorporated in India and whose financial statements have been audited under the Act, nothing has come to our or other auditor's notice that has caused us or the other auditors to believe that the representations under sub-clause (a) and (b) contain any material misstatement;

- v. Company has not declared or paid any dividend during the year.
- vi. Proviso to rule 3(1) of the companies (Accounts) Rules 2014 for maintaining books of account using accounting software which has a feature of recording audit trail (edit log) facility is applicable to the Company with effect from 1<sup>st</sup> April, 2023 and accordingly reporting under rule 11(g) of the companies (Audit and Auditors) Rules, 2014 is not applicable for the financial year ended 31<sup>st</sup> march, 2023.

## For T R Chadha & Co LLP

Chartered Accountants Firm's Reg. No.: 006711N/N500028

#### Brijesh Thakkar

(Partner) Membership No.: 135556 UDIN: 23135556BGUWW16529

Date: 23<sup>rd</sup> May, 2023 Place: Ahmedabad

#### $\bigcirc$

# Annexure A

## DISHMAN CARBOGEN AMCIS LIMITED

### Annexure to Independent Auditors' Report for the year ended 31st March, 2023

(Referred to in Paragraph 1 under the Heading of "Report on Other Legal and Regulatory Requirements" section of our Report of even date)

(xxi) Qualifications or adverse remarks by the respective auditors in the Companies (Auditors Report) Order (CARO) reports of the companies included in the consolidated financial statements are:

In terms of the information and explanations sought by us and given by the Company and the books of account and records examined by us in the normal course of audit and to the best of our knowledge and belief, we state that:

Based on the CARO reports issued by the auditors of the subsidiaries included in the consolidated financial statements of the Company, to which reporting under CARO is applicable, provided to us by the management of the Company and based on the identification of matters of qualifications or adverse remarks in their CARO reports by the respective component auditors and provided to us, we report that the auditors of such companies have not reported any qualifications or adverse remarks in their CARO report.

For **T R Chadha & Co LLP** Chartered Accountants Firm's Reg. No.: 006711N/N500028

#### Brijesh Thakkar

(Partner) Membership No.: 135556 UDIN: 23135556BGUWW16529

Date: 23<sup>rd</sup> May, 2023 Place: Ahmedabad

# **Annexure B**

#### The Independent Auditor's Report of Even Date on The Consolidated Financial Statements of Dishman Carbogen Amcis Limited

[Referred to in paragraph 2(f) under 'Report on Other Legal and Regulatory Requirements' section in our Independent Auditor's Report of even date to the members of Dishman Carbogen Amcis Limited on the consolidated financial statements for the year ended 31<sup>st</sup> march, 2023]

# Report on the Internal Financial Controls under Clause (i) of Sub-section 3 of Section 143 of the Companies Act, 2013 ("the Act")

In Conjunction with our audit of the Consolidated financial statements of the Company as of and for the year ended March, 2023, we have audited the internal financial controls with reference to consolidated financial statements of **Dishman Carbogen Amcis Limited** (hereinafter referred to as "the Holding Company") and its subsidiary companies which are incorporated in India, as of that date.

# MANAGEMENT'S RESPONSIBILITY FOR INTERNAL FINANCIAL CONTROLS

The respective board of directors of the Holding company and its subsidiary companies, to whom reporting under clause (i) of sub section 3 of Section 143 of the Act in respect of the adequacy of the internal financial controls with reference to consolidated financial statements is applicable, which are companies incorporated in India, are responsible for establishing and maintaining internal financial controls based on. "the internal controls with reference to consolidated financial statements criteria established by the Holding Company considering the essential components of internal control stated in the Guidance Note on Audit of Internal Financial Controls over financial reporting issued by the Institute of Chartered Accountants of India". These responsibilities include the design, implementation and maintenance of adequate internal financial controls that were operating effectively for ensuring the orderly and efficient conduct of its business, including adherence to company's policies, the safeguarding of its assets, the prevention and detection of frauds and errors, the accuracy and completeness of the accounting records, and the timely preparation of reliable financial information, as required under the Companies Act, 2013.

#### **AUDITORS' RESPONSIBILITY**

Our responsibility is to express an opinion on the Holding Company's internal financial controls with reference to consolidated financial statements based on our audit. We conducted our audit in accordance with the Guidance Note on Audit of Internal Financial Controls over financial reporting (the "Guidance Note") and the Standards on Auditing, issued by ICAI and deemed to be prescribed under section 143(10) of the Companies Act, 2013, to the extent applicable to an audit of internal financial controls, both applicable to an audit of Internal Financial Controls and, both issued by the Institute of Chartered Accountants of India. Those Standards and the Guidance Note require that we comply with ethical requirements and plan and perform the audit to obtain reasonable assurance about whether adequate internal financial controls with reference to consolidated financial statements was established and maintained and if such controls operated effectively in all material respects.

Our audit involves performing procedures to obtain audit evidence about the adequacy of the internal financial controls with reference to consolidated financial statements and their operating effectiveness. Our audit of internal financial controls with reference to consolidated financial statements included obtaining an understanding of internal financial controls with reference to financial statements, assessing the risk that a material weakness exists, and testing and evaluating the design and operating effectiveness of internal control based on the assessed risk. The procedures selected depend on the auditor's judgement, including the consolidated financial statements, whether due to fraud or error.

We believe that the audit evidence obtained by us and the other auditors in terms of their reports referred to in the Other Matters paragraph below, is sufficient and appropriate to provide a basis for our audit opinion on the Holding Company's internal financial controls system with reference to consolidated financial statements.

## MEANING OF INTERNAL FINANCIAL CONTROLS WITH REFERENCE TO CONSOLIDATED FINANCIAL STATEMENTS

A company's internal financial control with reference to consolidated financial statements is a process designed to provide reasonable assurance regarding the reliability of financial reporting and the preparation of consolidated financial statements for external purposes in accordance with generally accepted accounting principles. A company's internal financial control with reference to consolidated financial statements includes those policies and procedures that (1) pertain to the maintenance of records that, in reasonable detail, accurately and fairly reflect the transactions and dispositions of the assets of the company; (2) provide reasonable assurance that transactions are recorded as necessary to permit preparation of consolidated financial statements in accordance with generally accepted accounting principles, and that receipts and expenditures of the company are being made only in accordance with authorizations of management and directors of the company; and (3) provide reasonable assurance regarding prevention or timely detection

of unauthorized acquisition, use, or disposition of the company's assets that could have a material effect on the consolidated financial statements.

# INHERENT LIMITATIONS OF INTERNAL FINANCIAL CONTROLS WITH REFERENCE TO CONSOLIDATED FINANCIAL STATEMENTS

Because of the inherent limitations of internal financial controls with reference to the consolidated financial statements, including the possibility of collusion or improper management override of controls, material misstatements due to error or fraud may occur and not be detected. Also, projections of any evaluation of the internal financial controls with reference to consolidated financial statements to future periods are subject to the risk that the internal financial control with reference to consolidated financial statements may become inadequate because of changes in conditions, or that the degree of compliance with the policies or procedures may deteriorate.

#### **OPINION**

In our opinion, to the best of our information and according to the explanations given to us and based on the consideration of reports of other auditors, as referred to in the Other Matters paragraph, the Holding and its subsidiary Companies which are incorporated in India, have, in all material respects, an adequate internal financial controls with reference to consolidated financial statements and such internal financial controls with reference to consolidated financial statements were operating effectively as at 31<sup>st</sup> March, 2023, based on the internal control over financial reporting criteria established by the respective companies, considering the essential components of internal control stated in the Guidance Note on Audit of Internal Financial Controls Over Financial Reporting issued by the Institute of Chartered Accountants of India.

## **OTHER MATTERS**

Our aforesaid report under section 143(3)(i) of the Act on the adequacy and operating effectiveness of the internal financial controls with reference to consolidated financial statements in so far as it relates to 02 subsidiary companies, which are companies incorporated in India, is based solely on the corresponding reports of the auditor of such subsidiary companies incorporated in India.

Our opinion is not modified in respect of the above matter.

# For **T R Chadha & Co LLP** Chartered Accountants

Firm's Reg. No.: 006711N/N500028

#### Brijesh Thakkar

(Partner) Membership No.: 135556 UDIN: 23135556BGUWW16529

Date: 23<sup>rd</sup> May, 2023 Place: Ahmedabad

# **Consolidated Balance Sheet**

as at 31<sup>st</sup> March, 2023

Particulars	Note No.	As at	As at
ASSETS		31 <sup>st</sup> March, 2023	31 <sup>st</sup> March, 2022
Non-current assets		·	
(a) Property, plant and equipment		1,960.93	1,742.95
(b) Right of use assets	2	269.92	289.11
(c) Capital work-in-progress	2	996.27	754.82
(d) Investment property		4.56	4.56
(e) Goodwill	4	3,863.76	3,645.68
(f) Other intangible assets	4	88.56	90.40
(g) Intangible assets under development		46.98	24.69
(h) Financial assets			
i. Investments	5(a)(i)	72.10	31.83
ii. Loans	5(c)	47.39	43.50
iii. Other financial assets	5(e)	22.76	27.77
(i) Deferred tax assets (Net)	6(a)	14.01	3.25
(j) Non-current tax Assets (Net)	9	138.72	132.06
(k) Other non-current assets	7	9.18	8.11
Total non-current assets		7,535.14	6,798.73
Current assets			
(a) Inventories	8	803.80	645.12
(b) Financial assets			
i. Investments	5(a)(ii)	176.97	292.53
ii. Trade receivables	5(b)	589.91	473.42
iii. Cash and cash equivalents	5(d) (i)	131.79	110.24
iv. Bank balances other than (iii) above	5(d) (ii)	57.38	61.85
v. Loans	5(c)	3.38	42.94
vi. Other financial assets	5(e)	6.21	32.72
(c) Other current assets	10	148.92	179.90
Total current assets		1,918.36	1,838.72
Total assets		9,453.50	8,637.45
EQUITY AND LIABILITIES			
Equity			
(a) Equity share capital	11(a)	31.36	31.36
(b) Other equity	11(b)	5,778.31	5,517.58
Total equity		5,809.67	5,548.94
LIABILITIES			
Non-current liabilities			
(a) Financial Liabilities			
i. Borrowings	12(a)	1,046.65	761.96
ii. Lease liabilities		323.70	348.20
(b) Provisions	13	233.16	277.09
(c) Deferred tax liabilities (Net)	6(b)	74.92	128.56
(d) Other non-current liabilities	14	167.01	152.91
Total non-current liabilities		1,845.44	1,668.72
Current liabilities			
(a) Financial liabilities	12/b)	777.06	658.83
i. Borrowings	12(b)	777.86	
ii. Lease liabilities iii. Trade payables	12(c)	60.64	60.90
a. Total Outstanding dues of Micro Enterprises and Small Enterprises	12(0)	1.25	1.56
b. Total Outstanding dues of creditors other than Micro Enterprises and Small		218.48	191.81
Enterprises		210.40	101.01
iv. Other financial liabilities	12(d)	183.22	123.91
(b) Other current liabilities	14	500.68	351.41
(c) Provisions	13	52.51	30.22
(d) Current tax liabilities (Net)		3.75	1.15
Total current liabilities		1,798.39	1,419.79
Total liabilities		3,643.83	3,088.51
Total equity and liabilities		9,453.50	8,637.45

Significant accounting policies

The accompanying notes form an integral part of these Financial Statements.

As per our attached report of even date

For T R Chadha & Co. LLP

Chartered Accountants. Firm's Reg. No: 006711N/N500028

Brijesh Thakkar Partner Membership No. 135556 Place: Ahmedabad Date: 23<sup>rd</sup> May, 2023 For and on behalf of the Board of Directors

1

Arpit J. Vyas Global Managing Director DIN: 01540057 Place: Vitznau

Harshil R. Dalal Global CFO

Place: Ahmedabad Date: 23<sup>rd</sup> May, 2023 Deohooti J. Vyas WholeTime Director DIN: 00004876

Shrima G. Dave Company Secretary ACS 29292

# **Consolidated Statement of Profit and Loss**

for the year ended 31<sup>st</sup> March, 2023

Particulars	Note No.	For the year ended 31 <sup>st</sup> March, 2023	For the year ended 31 <sup>st</sup> March, 2022
Income			
(a) Revenue from operations	15	2,412.92	2,140.69
(b) Other income	16	27.77	43.42
Total income		2,440.69	2,184.11
Expenses			
(a) Cost of materials consumed	17	624.99	460.50
(b) Changes in inventories of finished goods and work-in-progress	18	(113.58)	(13.08)
(c) Employee benefit expense	19	1,035.27	981.49
(d) Finance costs	20	85.69	56.81
(e) Depreciation and amortisation expense	21	280.72	307.59
(f) Other expenses	22	523.46	361.98
(g) SaaS IT project cost	41	10.58	18.43
Total expenses		2,447.13	2,173.72
(Loss)/Profit before exceptional items and tax		(6.44)	10.39
Exceptional items	40	(48.15)	(14.64)
(Loss) before tax		(54.59)	(4.25)
Tax expense	23		
(a) Current tax		30.12	
(b) Deferred tax		(54.91)	(13.31)
(c) Short/(Excess) provision of Income Tax of earlier years		-	(30.68)
(Loss)/Profit for the year		(29.80)	18.01
Other Comprehensive Income			
(A) Items that will not be reclassified to profit or loss			
(a) Remeasurements of the defined benefit plans		58.84	61.72
(b) Income Tax impact on above		(7.60)	(7.29)
(c) Equity Instruments designated at fair value through other comprehensive income		(15.43)	(395.12)
(refer note no.27B)			
(d) Income Tax impact on above		5.39	8.30
(B) Items that will be reclassified to profit or loss			
(a) (i) Movement in Foreign Currency Translation Reserve		298.24	189.07
(b) (i) Foreign Exchange Fluctuation in respect of cash flow hedge		(60.61)	(32.11)
(ii) Tax effect		11.71	11.22
Other Comprehensive Income for the year		290.54	(164.20)
Total Comprehensive Income for the year		260.74	(146.19)
Profit for the year attributable to:			
(a) Owners of the Company		(29.80)	18.01
(b) Non Controlling Interest			
Other Comprehensive Income for the year attributable to:		(29.80)	18.01
(a) Owners of the Company		290.54	(164.20)
(b) Non Controlling Interest			
Total Comprehensive Income for the year attributable to:		290.54	(164.20)
(a) Owners of the Company		260.74	(146.19)
(b) Non Controlling Interest			
		260.74	(146.19)
Earnings per equity share of face value of ₹ 2/- each:			
(a) Basic earnings per share (in ₹)	24	(1.90)	1.15
(b) Diluted earnings per share (in ₹)	24	(1.90)	1.15

Significant accounting policies

The accompanying notes form an integral part of these Financial Statements.

As per our attached report of even date

For T R Chadha & Co. LLP Chartered Accountants. Firm's Reg. No.: 006711N/N500028

**Brijesh Thakkar** Partner Membership No.: 135556

Place: Ahmedabad Date: 23<sup>rd</sup> May, 2023 For and on behalf of the Board of Directors

1

Arpit J. Vyas Global Managing Director DIN: 01540057 Place: Vitznau

#### Harshil R. Dalal

Global CFO

Place: Ahmedabad Date: 23<sup>rd</sup> May, 2023 **Deohooti J. Vyas** WholeTime Director DIN: 00004876

Shrima G. Dave Company Secretary ACS 29292

# **Consolidated Statement of Cash Flow**

for the year ended 31<sup>st</sup> March, 2023

Particulars	For the year ended	For the year ended
	<b>31</b> <sup>st</sup> March, 2023	31 <sup>st</sup> March, 2022
Cash flow from operating activities		
(Loss)/Profit before tax	(54.59)	(4.25)
Adjustments for		
Depreciation and amortisation expense	280.72	307.59
Interest Income	(18.25)	(19.15)
Interest Expenses	85.69	56.81
Unrealised foreign exchange loss	47.32	4.16
Gain on Sale of Investments	(0.32)	(4.77)
Loss on disposal of Property, plant and equipment	3.57	1.93
Bad debts written off/(back)	0.29	(5.72)
Provision for doubtful trade and other receivables, loans and advances (net)	(0.20)	(5.23)
Exchange difference on translation of assets and liabilities, net	(51.98)	(10.26)
Operating profit before working capital changes	292.25	321.09
(Increase) in trade receivables	(119.64)	(59.36)
(Increase) in inventories	(158.68)	(143.30)
Increase in trade payables and others	208.08	235.71
Decrease in other assets	32.51	57.03
Cash generated from operations	254.52	411.18
Income taxes paid	(34.18)	(56.33)
Net cash flows generated from operating activities	220.34	354.85
Cash flow from investing activities		
Purchase from property, plant and equipment including Capital work in progress and Capital Advance	(574.06)	(463.80)
Net Proceeds from sale of property, plant and equipment	1.48	8.33
Net proceeds/(Investment) from/in marketable instruments	115.88	(171.15)
Investment in Long Term Securities	(12.34)	-
(Increase)/Decrease in balance held as Margin Money	5.27	(21.83)
Loans and Advances (given)/received back	(0.29)	2.80
Interest received	15.60	27.12
Net cash flows from/(used in) investing activities	(448.46)	(618.53)
Cash flows from financing activities		
Proceeds from Non-current borrowings	332.19	448.67
Repayment of Non-current borrowings	(165.68)	(166.67)
Proceeds / (Repayment) from/of current borrowings (net)	188.40	(65.18)
Interest paid	(73.28)	(59.79)
Payment of Lease liabilities	(31.96)	(26.66)
Net cash flow generated from financing activities	249.67	130.37
Net increase in cash and cash equivalents	21.55	(133.30)
Cash and cash equivalents at the beginning of the financial year	110.24	243.54
Cash and cash equivalents at end of the year	131.79	110.24

#### Reconciliation of cash and cash equivalents as per the cash flow statement.

Cash and cash equivalents as per above comprise of the following:

		(₹ in Crores)
Particulars	For the year ended 31 <sup>st</sup> March, 2023	For the year ended 31 <sup>st</sup> March, 2022
Balance with banks (Refer Note no. 5(d)(i))		
- in current account	130.66	110.05
- fixed Deposits having original maturity less than 90 Days	0.06	0.05
Cash on hand	1.07	0.14
Total Cash and cash equivalents	131.79	110.24

#### Note:

- 1. The above Cash Flow Statement has been prepared under the "Indirect Method" as set out in the Indian Accounting Standard (Ind AS 7) Statement of Cash Flows.
- 2. All figures in bracket are outflow.
- 3. Income taxes paid are treated as arising from operating activities and are not bifurcated between investing and financing activities.
- 4. The amendments to Ind AS 7 Statement of Cash Flow requires the entities to provide disclosures that enable users of financial statements to evaluate changes in liabilities arising from financial activities, including both changes arising from cash flows and non-cash changes, suggesting inclusion of a reconciliation between the opening and closing balances in the balance sheet for liabilities arising for financing activities, to meet the disclosure requirement. The amendment has become effective from 1<sup>st</sup> April, 2017 and the required disclosure is made below:

	1				(국 in Crores)
Particulars	As at	Cash Flows	Non-ca	As at 31st	
	1 <sup>st</sup> April, 2022	Net Proceeds/ (Repayment)	Fair value changes	Others	March, 2023
Long-Term Borrowings (Current and Non-current)	928.15	166.51	49.09	-	1,143.75
Short-Term Borrowings	492.64	188.40	(0.29)	-	680.75

					(국 in Crores)
Particulars	As at	Cash Flows	Non-cash changes		As at 31st
	1 <sup>st</sup> April, 2021	Net Proceeds/ (Repayment)	Fair value changes	Others	March, 2022
Long-Term Borrowings (Current and non current)	623.42	282.00	22.73	-	928.15
Short-Term Borrowings	542.47	(65.18)	15.35		492.64

Significant accounting policies (Note no. 1)

The accompanying notes form an integral part of these Financial Statements.

As per our attached report of even date

For T R Chadha & Co. LLP Chartered Accountants. Firm's Reg. No: 006711N/N500028

**Brijesh Thakkar** Partner Membership No.: 135556

Place: Ahmedabad Date: 23<sup>rd</sup> May, 2023 For and on behalf of the Board of Directors

Arpit J. Vyas Global Managing Director DIN: 01540057 Place: Vitznau

Harshil R. Dalal Global CFO

Place: Ahmedabad Date: 23<sup>rd</sup> May, 2023 **Deohooti J. Vyas** WholeTime Director DIN: 00004876

Shrima G. Dave Company Secretary ACS 29292  $( \rightarrow \cdot )$ 

# **Consolidated Statement of Changes in Equity**

for the year ended 31st March, 2023

# A. EQUITY SHARE CAPITAL

Particulars	As at 31 <sup>st</sup> Ma	irch, 2023	As at 31 <sup>st</sup> March, 2022		
	No. of Shares	(₹ in Crores)	No. of Shares	(₹ in Crores)	
Balance at the beginning of the year	15,67,83,095	31.36	15,67,83,095	31.36	
Changes in equity share capital due to prior period errors	-	-			
Restated balances as at beginning of the year	15,67,83,095	31.36	15,67,83,095	31.36	
Add: Issued during the year					
Balance at the end of the year	15,67,83,095	31.36	15,67,83,095	31.36	

# **B. OTHER EQUITY**

Particulars	Re	serves & Surplu	IS	Other C	omprehensive l	ncome	Capital	n Crores) Total
	Securities Premium	Capital Redemption Reserve	Retained Earnings	Foreign currency translation reserve	Equity Instrument through OCI	Cash flow hedge reserves	Reserve	
Balance as on 1 <sup>st</sup> April, 2021	4,738.76	0.92	350.69	542.00	8.09	27.00	-	5,667.46
Change in accounting policies or prior period errors								-
Restated balance as at 1 <sup>st</sup> April, 2021	4,738.76	0.92	350.69	542.00	8.09	27.00	-	5,667.46
Profit/(loss) for the year	-	-	18.01	-	-	-	-	18.01
Other comprehensive income for the year	-	-	54.43	189.07	(386.82)	(20.89)	-	(164.20)
Total Comprehensive Income for the year	-	-	72.44	189.07	(386.82)	(20.89)	-	(146.19)
Addition during the year	-	-	-	-	-	-	(3.68)	(3.68)
Balance as on 31 <sup>st</sup> March, 2022	4,738.76	0.92	423.13	731.07	(378.73)	6.11	(3.68)	5,517.58
Change in accounting policies or prior period errors	-	-	-	-	-	-	-	-
Restated balance as at 31 <sup>st</sup> March, 2022	4,738.76	0.92	423.13	731.07	(378.73)	6.11	(3.68)	5,517.58
Profit/(loss) for the year	-	-	(29.80)	-	-	-	-	(29.80)
Other comprehensive income for the year	-	-	51.23	298.24	(10.04)	(48.90)	-	290.53
Total Comprehensive Income for the year	-	-	21.43	298.24	(10.04)	(48.90)	-	260.73
Balance as on 31 <sup>st</sup> March, 2023	4,738.76	0.92	444.56	1,029.31	(388.77)	(42.79)	(3.68)	5,778.31

Significant accounting policies (Note No. 1)

The accompanying notes form an integral part of these Financial Statements.

As per our attached report of even date

For T R Chadha & Co. LLP Chartered Accountants. Firm's Reg. No: 006711N/N500028

**Brijesh Thakkar** Partner Membership No.: 135556

Place: Ahmedabad Date: 23<sup>rd</sup> May, 2023 For and on behalf of the Board of Directors

Arpit J. Vyas Global Managing Director DIN: 01540057 Place: Vitznau

Harshil R. Dalal Global CFO

Place: Ahmedabad Date: 23<sup>rd</sup> May, 2023 **Deohooti J. Vyas** WholeTime Director DIN: 00004876

Shrima C. Dave Company Secretary ACS 29292

# **Notes to Consolidated Financial Statements**

## **1.0 BACKGROUND**

Amcis Limited (CIN: Dishman Carbogen L74900GJ2007PLC051338) is a public Company limited by shares incorporated on 17th July, 2007 under the provisions of the Companies Act, 1956, having its registered office at Dishman Corporate House, Iscon-Bopal Road, Ambli, Ahmedabad- 380058, Gujarat. The Company and its subsidiaries (the 'Group') is engaged in Contract Research and Manufacturing Services (CRAMS) and manufacture and supply of marketable molecules such as specialty chemicals, vitamins & chemicals and disinfectants with presence in Switzerland, UK, Europe, China and other countries. It has manufacturing and research facilities in India, Switzerland, France, Netherlands, United Kingdon and China. The equity shares of Dishman Carbogen Amcis Limited are listed on National Stock Exchange of India Ltd. ("NSE") and BSE Ltd. ("BSE") (collectively, the "Stock Exchanges").

## 2.0 SIGNIFICANT ACCOUNTING POLICIES

#### 2.1 Basis of Preparation

These financial statements are the consolidated financial statements of the Group prepared in accordance with Indian Accounting Standards ('Ind AS') notified under section 133 of the Companies Act 2013, read together with the Companies (Indian Accounting Standards) Rules, 2015 (as amended).

These consolidated financial statements have been prepared and presented under the historical cost convention, on the accrual basis of accounting except for certain financial assets and financial liabilities that are measured at fair values at the end of each reporting period, as stated in the accounting policies set out below. The accounting policies have been applied consistently over all the periods presented in these financial consolidated statements except as mentioned below in 2.2.

#### 2.2 Statement of Compliance

The consolidated financial statements comply in all material aspects with Indian Accounting Standards (Ind AS) and other relevant provisions of the Act.

#### 2.3 Basis of Consolidation:

#### **Subsidiaries**

Subsidiaries are all entities that are controlled by the Company. Control exist when the Company is exposed to or has rights to variable returns from its involvement with the entity and has the ability to affects those returns through power over the entity. In accessing control, potential voting rights are considered only if the rights are substantive. The financial statements of subsidiaries are included in these consolidated financial statements from the date that control commences until the date that control ceases. The Group combines the financial statements of the parent and its subsidiaries line by line adding together like items of assets, liabilities, income and expenses. For the purpose of preparing these consolidated financial statements, the accounting policies of the subsidiaries have been changed where necessary to align them with the policies adopted by the Company. Non-controlling interests in the results and equity of subsidiaries are shown separately in the Consolidated Statement of Profit and Loss, Consolidated Statement of Changes in Equity and Consolidated Balance sheet respectively.

# Associates and Joint ventures (Equity accounted investee)

Associates are those entities over which the Company has significant influence. Significant influence is the power to participate in the financial and operating policy decisions of the entities but is not control or joint control of those policies. Significant influence is generally presumed to exist when the Company holds between 20% and 50% of the voting power of another entity.

Joint arrangements are those arrangements over which the Company has joint control, established by contractual agreement and requiring unanimous consent for strategic financial and operating decisions. Investments in associates and jointly controlled entities are accounted for using the equity method (equity accounted investees) and are initially recognized at cost. Investments in such entities are accounted by the equity method of accounting. When the Company's share of losses exceeds its interest in an equity accounted investee, the carrying amount of that interest (including any long-term investments) is reduced to zero and the recognition of further losses is discontinued except to the extent that the Company has an obligation or has made payments on behalf of the investee.

#### Transactions eliminated on consolidation

Intra-group balances and transactions, and any unrealized income and expenses arising from intragroup transactions, are eliminated in full while preparing these consolidated financial statements. Unrealized gains or losses arising from transactions with equity accounted investees are eliminated against the investment to the extent of the Company's interest in the investee.

#### 2.4 Business Combination

- (i) The Group accounts for each business combination by applying the acquisition method. The acquisition date is the date on which control is transferred to the acquirer. Judgment is applied in determining the acquisition date and determining whether control is transferred from one party to another.
- (ii) Control exists when the Company is exposed to, or has rights to, variable returns from its involvement with the entity and has the ability to affect those returns through power over the entity. In assessing

control, potential voting rights are considered only if the rights are substantive.

- (iii) The Company measures goodwill as of the applicable acquisition date at the fair value of the consideration transferred, including the recognized amount of any non-controlling interest in the acquiree, less the net recognized amount of the identifiable assets acquired and liabilities (including contingent liabilities in case such a liability represents a present obligation and arises from a past event, and its fair value can be measured reliably) assumed. When the fair value of the net identifiable assets acquired and liabilities assumed exceeds the consideration transferred, a bargain purchase gain is recognized as capital reserve.
- (iv) Consideration transferred includes the fair values of the assets transferred, liabilities incurred by the Company to the previous owners of the acquiree, and equity interests issued by the Company. Consideration transferred also includes the fair value of any contingent consideration. Consideration transferred does not include amounts related to settlement of pre-existing relationships.
- (v) Any contingent consideration is measured at fair value at the date of acquisition. If an obligation to pay contingent consideration that meets the definition of a financial instrument is classified as equity, then it is not remeasured and settlement is accounted for within equity. Otherwise subsequent changes in the fair value of the contingent consideration are recognised in the Consolidated Statement of Profit and Loss.
- (vi) Transaction costs that the Company incurs in connection with a business combination, such as finder's fees, legal fees, due diligence fees and other professional and consulting fees, are expensed as incurred.
- (vii) On an acquisition-by-acquisition basis, the Company recognizes any non-controlling interest in the acquiree either at fair value or at the noncontrolling interest's proportionate share of the acquiree's identifiable net assets.
- (viii) Any goodwill that arises on account of such business combination is tested annually for impairment.
- (ix) Acquisitions of non-controlling interests are accounted for as transactions with equity holders in their capacity as equity holders. The difference between any consideration paid and the relevant share acquired of the carrying value of net assets of the subsidiary is recorded in equity.
- (x) In respect of merger of Dishman Pharmaceuticals and Chemicals Limited and Dishman Care Limited with the Holding Company, the accounting treatment has been given as per the Court approved scheme.

#### 2.5 Inventories

Inventories are valued at cost as per moving weighted average price or net realisable value, whichever is lower after providing for obsolescence and other losses, where considered necessary. Cost includes all charges in bringing the goods to the point of sale, including octroi and other levies, transit insurance and receiving charges. Work-in-progress and finished goods include appropriate proportion of overheads and, where applicable, excise duty.

Inventories of stores and spare parts are valued at cost.

Net realizable value is the estimated selling price in the ordinary course of business, less estimated costs of completion and to make the sale.

#### 2.6 Property, plant and equipment

Freehold land is carried at historical cost and not depreciated. All other property, plant and equipment are stated at historical cost less accumulated depreciation and accumulated impairment losses. Historical cost includes expenditure that is directly attributable to the acquisition of the items. Cost includes its purchase price including non cenvatable taxes and duties, directly attributable costs of bringing the asset to its present location and condition and initial estimate of costs of dismantling and removing the item and restoring the site on which it is located. Properties in the course of construction are carried at cost, less any recognised impairment loss. Such properties are classified to the appropriate categories of property, plant and equipment when completed and ready for intended use. Depreciation of these assets, on the same basis as other property assets, commences when the assets are ready for their intended use.

Subsequent costs are included in the asset's carrying amount or recognised as a separate asset, as appropriate, only when it is probable that future economic benefits associated with the item will flow to the Group and the cost of the item can be measured reliably.

The carrying amount of any component accounted for as a separate asset is derecognised when replaced. All other repairs and maintenance are charged to statement of profit or loss during the reporting period in which they are incurred.

Machinery spares, stand-by equipment and servicing equipment are recognised as property, plant and equipment when they meet the definition of property, plant and equipment. Otherwise, such items are classified as inventory.

An asset's carrying amount is written down immediately to its recoverable amount if the asset's carrying amount is greater than its estimated recoverable amount.

The residual values and useful lives of property, plant and equipment are reviewed at each financial year end and changes, if any, are accounted in the line with revisions to accounting estimates.

#### Depreciation

Depreciation is calculated using the straight-line

method to allocate their cost, net of their residual values, over their estimated useful lives. Depreciation on the subsequent cost capitalisation are depreciated over the remaining useful life of the assets.

Depreciation has been provided on straight line method and in the manner specified in Schedule II of the Companies Act, 2013 based on the useful life specified in Schedule II except where management estimate of useful life is different.

The useful lives have been determined based on technical evaluation done by the management's expert taking into account the nature of the asset, past history of replacement, anticipated technology changes etc.

The residual values are not more than 5% of the original cost of the asset. The assets' residual values and useful lives are reviewed, and adjusted if appropriate, at the end of each reporting period.

#### 2.7 Goodwill and Intangible assets

Intangible assets that are acquired by the Group, which have finite useful lives, are measured at cost less accumulated amortisation and accumulated impairment losses. Cost includes expenditures that are directly attributable to the acquisition of the intangible asset.

In respect of business combination that occurred prior to transition date, goodwill is included on the basis of its deemed cost, which represents the amount recorded under previous GAAP.

#### Subsequent expenditure

Subsequent expenditure is capitalised only when it increase the future economic benefits embodied in the specific assets to which it relates. All other expenditure are recognised in profit or loss as incurred.

#### Amortisation

Amortisation is recognised in profit or loss on a straight line basis over the estimated useful lives of the intangible assets upto ten years from the date that they are available for use.

Goodwill arising on merger of Dishman Pharmaceuticals and Chemicals Ltd (DPCL) with the Company has been recognised as per the Court scheme. Said Goodwill was being amortized over the period of 15 years from the Appointed Date i.e. 1<sup>st</sup> January, 2015. In accordance with the power confirmed to Board of Directors by Honorable High Court through scheme, the Company has revised the balance estimate useful life of 15 years starting from 1<sup>st</sup> April, 2022.

# Internally generated intangible asset: Research and Development

Expenditure on research activity is recognised as expense in the period in which it is incurred. An internally generated intangible asset arising from development is recognised, if any only if, all of the following conditions have been fulfilled:

- · Development costs can be measured reliably;
- The product or process is technically and commercially feasible. Future economic benefits are probable; and
- The Group intends to and has sufficient resources to complete development and to use or sell the asset.

#### 2.8 Investment properties

Property that is held for long-term rental yields or for capital appreciation or both, and that is not occupied by the group, is classified as investment property. Investment property is measured initially at its cost, including related transaction costs and where applicable borrowing costs. Subsequent expenditure is capitalised to the asset's carrying amount only when it is probable that future economic benefits associated with the expenditure will flow to the group and the cost of the item can be measured reliably. All other repairs and maintenance costs are expensed when incurred. When part of an investment property is replaced, the carrying amount of the replaced part is derecognised. Investment properties are depreciated using the straight-line method over their estimated useful lives.

#### 2.9 Borrowing cost

General and specific borrowing costs that are directly attributable to the acquisition, construction or production of a qualifying asset are capitalised during the period of time that is required to complete and prepare the asset for its intended use. Qualifying assets are assets that necessarily take a substantial period of time to get ready for their intended use. Other borrowing costs are expensed in the period in which they are incurred.

# 2.10 Impairment of property, plant and equipment and intangible assets

Consideration is given at each balance sheet date to determine whether there is any indication of impairment of the carrying amount of the Group's each class of the property, plant and equipment or intangible assets. If any indication exists, an asset's recoverable amount is estimated. An impairment loss is recognized whenever the carrying amount of an asset exceeds its recoverable amount. The recoverable amount is the greater of the net selling price and value in use. In assessing value in use, the estimated future cash flows are discounted to their present value based on an appropriate discount factor.

#### 2.11 Impairment of non-financial assets

Goodwill is tested for impairment annually as at 31<sup>st</sup> March and when circumstances indicate that the carrying value may be impaired. Impairment is determined for goodwill by assessing the recoverable amount of each CGU (or group of CGU's) to which the goodwill relates. When the recoverable amount of the CGU is less than its carrying amount, an impairment loss is recognised. Impairment losses relating to goodwill are not reversed in future periods.

### **2.12 Foreign Currency transaction/ translation** Transaction and balances

Transactions in foreign currencies are initially recognised in the financial statements using exchange rates prevailing on the date of transaction. Monetary assets and liabilities denominated in foreign currencies are translated to the functional currency at the exchange rates prevailing at the reporting date and foreign exchange gain or loss are recognised in profit or loss. Non-monetary items that are measured at fair value in a foreign currency are translated using the exchange rates at the date when the fair value was determined. Translation differences on non-monetary assets and liabilities such as equity instruments held at fair value through profit or loss are recognised in profit or loss as part of the fair value gain or loss and translation differences on non-monetary assets such as equity investments classified as FVOCI are recognised in other comprehensive income. Nonmonetary items denominated in a foreign currency and measured at historical cost are translated at the exchange rate prevalent at the date of transaction. Foreign exchange differences regarded as an adjustment to the borrowing cost are presented in the Statement of profit or loss with in finance cost. All other foreign currency differences arising on translation are recognised in statement of profit and loss on net basis with in other gain/(losses).

In case of foreign operations whose functional currency is different from the parent Company's functional currency, the assets and liabilities of such foreign operations, including goodwill and fair value adjustments arising upon acquisition, are translated to the reporting currency at exchange rates at the reporting date. The income and expenses of such foreign operations are translated to the reporting currency at the average exchange rates prevailing during the year. Resulting foreign currency differences are recognized in other comprehensive income/(loss) and presented within equity as part of FCTR. When a foreign operation is disposed of, in part or in full, the relevant amount in the FCTR is reclassified to the Consolidated Statement of Profit and Loss as a part of gain or loss on disposal.

#### 2.13 Revenue recognition

Revenue is recognised to the extent that it is probable that the economic benefits will flow to the Group and the revenue can be reliably measured, regardless of when the payment is being made. Revenue is measured at the fair value of the consideration received or receivable, taking into account contractually defined terms of payment. Amounts disclosed as revenue are net of returns, trade discount, rebates, sales tax, value added taxes and Goods & Services Tax.

#### Sales of goods

Revenue from sale of goods is recognised when the control of the goods have been transferred to the buyer, the associated costs and possible return of goods can be estimated reliably, there is no continuing management involvement with the goods, and the amount of revenue can be measured reliably. The performance obligation in the case of sale of goods is satisfied at a point in time i.e. when the material shift to the customer or on delivery to the customer as may be specified in the contract.

#### Sales of services

Revenue from services rendered is generally recognized in proportion to the stage of completion of the transaction at the reporting date. The stage of completion of the contract is determined based on actual service provided as a proportion of the total service to be provided. Revenues from contracts priced on a time and material basis are recognised when services are rendered and related costs are incurred.

#### Dividend and interest income

Dividend is recognised as income when the shareholder's right to receive payment has been established (provided that it is probable that the economic benefits will flow to the Group and the amount of income can be measured reliably).

Interest income is accrued on time basis, by reference to the principal outstanding and at the effective interest rate applicable, which is the rate that exactly discounts estimated future cash receipts through the expected life of the financial asset to that asset's net carrying amount on initial recognition.

#### **Export Incentives**

Duty drawback benefits are recognized at the time of exports and the benefits in respect of licenses received by the Group against export made by it are recognized as and when goods are imported against them.

#### 2.14 Employee benefits

Employee benefits include provident fund, superannuation fund, employee state insurance scheme, gratuity fund, compensated absences, long service awards and post-employment medical benefits.

#### Defined contribution plans

The Group's contribution to provident fund, employee state insurance scheme, superannuation fund and certain pension schemes are considered as defined contribution plans and are charged as an expense based on the amount of contribution required to be made and when services are rendered by the employees.

#### Defined benefit plans

For defined benefit plans in the form of gratuity fund and pension, the cost of providing benefits is determined using the Projected Unit Credit method, with actuarial valuations being carried out at each balance sheet date. The present value of the defined benefit obligation is determined by discounting the estimated future cash outflows by reference to market yields at the end of the reporting period on government bonds that have terms approximating to the terms of the related obligation.

The net interest cost is calculated by applying the discount rate to the net balance of the defined benefit obligation and the fair value of plan assets. This cost is

included in employee benefit expense in the statement of profit and loss.

Re-measurement gains and losses arising from experience adjustments and changes in actuarial assumptions are recognised in the period in which they occur, directly in other comprehensive income. They are included in retained earnings in the statement of changes in equity and in the balance sheet and will not be reclassified to profit or loss.

Changes in the present value of the defined benefit obligation resulting from plan amendments or curtailments are recognised immediately in profit or loss as past service cost.

#### Short-term employee benefits

The undiscounted amount of short-term employee benefits expected to be paid in exchange for the services rendered by employees are recognised during the year when the employees render the service. These benefits include performance incentive and compensated absences which are expected to occur within twelve months after the end of the period in which the employee renders the related service.

The cost of short-term compensated absences is accounted as under:

- (a) in case of accumulated compensated absences, when employees render the services that increase their entitlement of future compensated absences; and
- (b) in case of non-accumulating compensated absences, when the absences occur.

#### Long-term employee benefits

Compensated absences which are not expected to occur within twelve months after the end of the period in which the employee renders the related service are recognised as a liability at the present value of the defined benefit obligation as at the balance sheet date less the fair value of the plan assets out of which the obligations are expected to be settled.

#### 2.15 Taxation

Income tax expense represents the sum of the tax currently payable and deferred tax.

#### **Current tax**

The current income tax charge is calculated on the basis of the tax laws enacted or substantively enacted at the end of the reporting period. Taxable profit differs from 'profit before tax' as reported in the statement of profit and loss because of items of income or expense that are taxable or deductible in other years and items that are never taxable or deductible.

#### **Deferred tax**

Deferred tax is recognised on temporary differences between the carrying amounts of assets and liabilities in the financial statements and the corresponding tax bases used in the computation of taxable profit. Deferred tax liabilities are generally recognised for all taxable temporary differences. Deferred tax assets are generally recognised for all deductible temporary differences to the extent that it is probable that taxable profits will be available against which those deductible temporary differences can be utilised. Such deferred tax assets and liabilities are not recognised if the temporary difference arises from the initial recognition (other than in a business combination) of assets and liabilities in a transaction that affects neither the taxable profit nor the accounting profit. In addition, deferred tax liabilities are not recognised if the temporary difference arises from the initial recognition of goodwill.

The carrying amount of deferred tax assets is reviewed at the end of each reporting period and reduced to the extent that it is no longer probable that sufficient taxable profits will be available to allow all or part of the asset to be recovered.

Deferred tax liabilities and assets are measured at the tax rates that are expected to apply in the period in which the liability is settled or the asset realised, based on tax rates (and tax laws) that have been enacted or substantively enacted by the end of the reporting period.

The measurement of deferred tax liabilities and assets reflects the tax consequences that would follow from the manner in which the Company expects, at the end of the reporting period, to recover or settle the carrying amount of its assets and liabilities.

Deferred tax assets and liabilities are offset if such items relate to taxes on income levied by the same governing tax laws and the Company has a legally enforceable right for such setoff.

MAT Credits are in the form of unused tax credits that are carried forward by the Company for a specified period of time, hence it is grouped with Deferred Tax Asset.

#### Current and deferred tax for the year

Current and deferred tax are recognised in profit or loss, except when they relate to items that are recognised in other comprehensive income or directly in equity, in which case, the current and deferred tax are also recognised in other comprehensive income or directly in equity respectively.

#### 2.16 Leases

The Company, as a lessee, recognises a right-of-use asset and a lease liability for its leasing arrangements, if the contract conveys the right to control the use of an identified asset.

The contract conveys the right to control the use of an identified asset, if it involves the use of an identified asset and the Company has substantially all of the economic benefits from use of the asset and has right to direct the use of the identified asset. The cost of the right-of-use asset shall comprise of the amount of the initial measurement of the lease liability adjusted for any lease payments made at or before the commencement date plus any initial direct costs incurred. The right-of-use assets is subsequently measured at cost less any accumulated depreciation, accumulated impairment

losses, if any and adjusted for any remeasurement of the lease liability. The right-of-use assets is depreciated using the straight-line method from the commencement date over the shorter of lease term or useful life of right-of-use asset.

The Company measures the lease liability at the present value of the lease payments that are not paid at the commencement date of the lease. The lease payments are discounted using the interest rate implicit in the lease, if that rate can be readily determined. If that rate cannot be readily determined, the Company uses incremental borrowing rate.

For short-term and low value leases, the Company recognises the lease payments as an operating expense on a straight-line basis over the lease term.

### 2.17 Financial instruments

A financial instrument is any contract that gives rise to a financial asset of one entity and a financial liability or equity instrument of another entity.

#### A. Financial assets

#### (i) Classification, recognition and measurement:

Financial assets are recognized when the Company becomes a party to the contractual provisions of the instrument.

The Company classifies its financial assets in the following measurement categories:

- a) Those to be measured subsequently at fair value (either through other comprehensive income, or through profit or loss); and
- b) Those to be measured at amortised cost.

The classification depends on the Company's business model for managing the financial assets and whether the contractual terms of the financial asset give rise on specified dates to cash flows that are solely payments of principal and interest on the principal amount outstanding.

For assets measured at fair value, gains and losses will either be recorded in profit or loss or other comprehensive income. For investments in debt instruments, this will depend on the business model in which the investment is held. For investments in equity instruments, this will depend on whether the Company has made an irrevocable election at the time of initial recognition to account for the equity investment at fair value through other comprehensive income.

Type of instruments	Classification	Rationale for classification	Initial measurement	Subsequent measurement
	Amortized cost	Assets that are held for collection of contractual cash flows where those cash flows represent solely payments of principal and interest on principal amount outstanding are measured at amortised cost.	At fair value plus transaction costs that are directly attributable to the acquisition of the financial asset.	Amortized cost is calculated using Effective Interest Rate (EIR) method, taking into account interest income, transaction cost and discount or premium on acquisition. EIR amortization is included in finance Income. Any gain and loss on derecognition of the financial instrument measured at amortised cost recognised in profit and loss account.
Debt instruments	Fair value through other comprehensive income (FVOCI)	Assets that are held for collection of contractual cash flows and for selling the financial assets, where the assets' cash flows represent solely payments of principal and interest on principal amount outstanding, are measured at FVOCI.	At fair value plus transaction costs that are directly attributable to the acquisition of the financial asset.	Changes in carrying value of such instruments are recorded in OCI except for impairment losses, interest income (including transaction cost and discounts or premium on amortization) and foreign exchange gain/loss which is recognized in income statement. Interest income, transaction cost and discount or premium on acquisition are recognized in to income statement (finance income) using effective interest rate method. On derecognition of the financial assets measured at FVOCI, the cumulative gain or loss previously recognized in OCI is classified from Equity to Profit and Loss account in other gain and loss head.

Fair value	Assets that do not	At fair value.	Change in fair value of such
through profit or loss (FVTPL)	meet the criteria for amortised cost or FVOCI are measured at fair value through profit or loss. A gain and loss on a debt instrument that is subsequently measured at fair value through profit or loss and is not part of a hedging relationship is recognized in profit or loss in the period in which arise.	Transaction costs of financial assets expensed to income statement.	Change in fair value of such assets are recorded in income statement as other gains/ (losses) in the period in which it arises. Interest income from these financial assets is included in the finance income.
FVOCI	The Company's management has made an irrevocable election at the time of initial recognition to account for the equity investment (On an instrument by instrument basis) at fair value through other comprehensive income. This election is not permitted if the equity investment is held for trading. The classification is made on initial recognition and is irrevocable.	At fair value plus transaction costs that are directly attributable to the acquisition of the financial asset.	Change in fair value of such instrument is recorded in OCI. On disposal of such instruments, no amount is reclassified to income statement. Impairment losses (and reversal of impairment losses) on equity investments measured at FVOCI are not reported separately from other changes in fair value. Dividend income from such instruments is however recorded in income statement.
FVTPL	When no such election is made, the equity instruments are measured at FVTPL.	At fair value. Transaction costs of financial assets expensed to income statement.	Change in fair value of such assets is recorded in income statement.
	Ioss (FVTPL)	Ioss (FVTPL)amortised cost or FVOCI are measured at fair value through profit or loss. A gain and loss on a debt instrument that is subsequently measured at fair value through profit or loss and is not part of a hedging relationship is recognized in profit or loss in the period in which arise.FVOCIThe Company's management has made an irrevocable election at the time of initial recognition to account for the equity investment (On an instrument by instrument basis) at fair value through other comprehensive income. This election is not permitted if the equity investment is held for trading. The classification is made on initial recognition and is irrevocable.FVTPLWhen no such election is made, the equity instruments are measured at	Ioss (FVTPL)amortised cost or FVOCI are measured at fair value through profit or loss. A gain and loss on a debt instrument that is subsequently measured at fair value through profit or loss and is not part of a hedging relationship is recognized in profit or loss in the period in which arise.of financial assets expensed to income statement.FVOCIThe Company's management has made an irrevocable election at the time of initial recognition to account for the equity investment (On an instrument by instrument by instrument by instrument is held for trading. The classification is made on initial recognition and is irrevocable.At fair value plus transaction costs that are directly attributable to the acquisition of the financial asset.FVTPLWhen no such election is made, the equity instruments are measured atAt fair value. Transaction costs of financial assets expensed to income

All financial assets are recognised initially at fair value and for those instruments that are not subsequently measured at FVTPL, plus/minus transaction costs that are attributable to the acquisition of the financial assets.

Trade receivables are carried at original invoice price as the sales arrangements do not contain any significant financing component. Purchases or sales of financial assets that require delivery of assets within a time frame established by regulation or convention in the market place (regular way trades) are recognised on the trade date, i.e., the date that the Company commits to purchase or sell the asset.

## (ii) Impairment:

In accordance with Ind AS 109, the Company applies Expected Credit Loss (ECL) model for measurement

and recognition of impairment loss on the following financial assets and credit risk exposure:

- a) Financial assets that are debt instruments, and are measured at amortised cost e.g., loans, debt securities, deposits, and bank balance;
- b) Trade receivables.

The Company follows 'simplified approach' for recognition of impairment loss allowance on trade receivables which do not contain a significant financing component.

The application of simplified approach does not require the Company to track changes in credit risk. Rather, it recognises impairment loss allowance based on lifetime ECLs at each reporting date, right from its initial recognition. The Company uses a provision matrix to determine impairment loss allowance on the portfolio of trade receivables. The provision matrix is based on its historically observed default rates over the expected life of the trade receivable and is adjusted for forward looking estimates. At every reporting date, historical observed default rates are updated and changes in the forward-looking estimates are analysed.

#### (iii) Derecognition of financial assets:

A financial asset is derecognised only when

- (a) The Company has transferred the rights to receive cash flows from the financial asset; or
- (b) Retains the contractual rights to receive the cash flows of the financial asset, but assumes a contractual obligation to pay the cash flows to one or more recipients.

Where the Company has transferred an asset, the Company evaluates whether it has transferred substantially all risks and rewards of ownership of the financial asset. In such cases, the financial asset is derecognised. Where the Company has not transferred substantially all risks and rewards of ownership of the financial asset, the financial asset is not derecognised.

Where the Company has neither transferred a financial asset nor retains substantially all risks and rewards of ownership of the financial asset, the financial asset is derecognised if the Company has not retained control of the financial asset. Where the Company retains control of the financial asset, the asset is continued to be recognised to the extent of continuing involvement in the financial asset.

#### (iv) Foreign exchange gain or losses:

The fair value of financial assets denominated in a foreign currency is determined in that foreign currency and translated at the spot rate at the end of each reporting period.

For foreign currency denominated financial assets measured at amortised cost and FVTPL, the exchange difference are recognised in profit or loss except for those which are designated as hedging instruments in the hedging relationship.

Changes in the carrying amount of investments in equity instruments at FVTOCI relating to changes in foreign currency rates are recognised in other comprehensive income.

For the purpose of recognising foreign exchange gain and losses, FVTOCI debt instruments are treated as financial assets measured at amortised cost. Thus, the exchange differences on the amortised cost are recognised in profit or loss and other changes in the fair value of FVTOCI financial assets are recognised in other comprehensive income.

#### B. Financial liabilities and equity instruments:

Debt and equity instruments issued by a entity are classified as either financial liabilities or as equity in accordance with the substance of the contractual arrangements and the definitions of a financial liability and an equity instrument.

#### Classification, recognition and measurement: (a) Equity Instruments:

An equity instrument is any contract that evidences a residual interest in the assets of an entity after deducting all of its liabilities. Equity instruments issued by the Company are recognised at the proceeds received, net of direct issue costs.

#### (b) Financial liabilities:

#### Initial recognition and measurement:

Financial liabilities are initially recognised at fair value plus any transaction costs that are attributable to the acquisition of the financial liabilities except financial liabilities at FVTPL which are initially measured at fair value.

#### Subsequent measurement:

The financial liabilities are classified for subsequent measurement into following categories:

- at amortised cost;
- at fair value through profit or loss (FVTPL).

#### (i) Financial liabilities at amortised cost:

The Company is classifying the following under amortised cost:

- Borrowings from banks;
- Borrowings from others;
- Finance lease liabilities;
- Trade payables.

Amortised cost for financial liabilities represents amount at which financial liability is measured at initial recognition minus the principal repayments, plus or minus the cumulative amortisation using the effective interest method of any difference between that initial amount and the maturity amount.

#### (ii) Financial liabilities at fair value through profit or loss:

Financial liabilities held for trading are measured at FVTPL. Financial liabilities at FVTPL are stated at fair value with any gains or losses arising on remeasurement, recognised in profit or loss. The net gain or loss recognised in profit or loss incorporates any interest paid on the financial liability and is included in the 'other gains and losses' line item.

#### Derecognition:

A financial liability is removed from the balance sheet when the obligation is discharged, or is cancelled, or expires. When an existing financial liability is replaced by another from the same lender on substantially different terms, or the terms of an existing liability are substantially modified, such an exchange or modification is treated as the derecognition of the original liability and the recognition of a new liability. The difference in the respective carrying amounts is recognised in the Statement of Profit and Loss.

#### (c) Financial guarantees contracts:

Financial guarantee contracts issued by the Company are those contracts that require a payment to be made to reimburse the holder for a loss it incurs because the specified debtor fails to make a payment when due in accordance with the terms of a debt instrument. Financial guarantee contracts are recognised initially as a liability at fair value, adjusted for transaction costs that are directly attributable to the issuance of the guarantee. Subsequently, the liability is measured at the higher of the amount of loss allowance determined as per impairment requirements of Ind AS 109 and the amount recognised less cumulative amortisation.

#### C. Derivative financial instruments:

Foreign exchange forward contracts are entered into by the Company to mitigate the risk of changes in foreign exchange rates associated with certain payables, receivables and forecasted transactions denominated in certain foreign currencies. Derivative contracts which do not qualify for hedge accounting under Ind AS109, are initially recognized at fair value on the date the contract is entered into and subsequently measured at fair value through profit or loss. Gain or loss arising from changes in the fair value of the derivative contracts are recognised in profit or loss. Realized gain or loss arising on forward contract relating to forecast sales are included under Other Operating Income in the Statement of Profit and Loss. Derivatives contracts which are qualified for hedge accounting under Ind AS 109, are initially recognized at fair value on the date the contract is entered into and subsequently measured at fair value through other comprehensive income.

#### D. Offsetting financial instruments:

Financial assets and liabilities are offset and the net amount is reported in the balance sheet where there is a legally enforceable right to offset the recognised amounts and there is an intention to settle on a net basis or realise the asset and settle the liability simultaneously.

#### 2.18 Fair value measurement:

The Company measures financial instruments, such as, certain investments at fair value at each balance sheet date.

Fair value is the price that would be received to sell an asset or paid to transfer a liability in an orderly transaction between market participants at the measurement date. The fair value measurement is based on the presumption that the transaction to sell the asset or transfer the liability takes place either:

- In the principal market for the asset or liability; or
- In the absence of a principal market, in the most advantageous market for the asset or liability.

The principal or the most advantageous market must be accessible by the Company. The fair value of an asset or a liability is measured using the assumptions that market participants would use when pricing the asset or liability, assuming that market participants act in their economic best interest. All assets and liabilities for which fair value is measured or disclosed in the financial statements are categorised within the fair value hierarchy, described as follows, based on the lowest level input that is significant to the fair value measurement as a whole:

- Level 1 Quoted (unadjusted) market prices in active markets for identical assets or liabilities.
- Level 2 Valuation techniques for which the lowest level input that is significant to the fair value measurement is directly or indirectly observable.
- Level 3 Valuation techniques for which the lowest level input that is significant to the fair value measurement is unobservable Provisions and Contingencies, Provisions are recognised when the Group has a present legal or constructive obligation as a result of past events, it is probable that an outflow of resources will be required to settle the obligation and the amount can be reliably estimated. Provisions are not recognised for future operating losses.

#### 2.19 Provisions and contingencies:

Provisions are recognised when the Group has a present legal or constructive obligation as a result of past events, it is probable that an outflow of resources will be required to settle the obligation and the amount can be reliably estimated. Provisions are not recognised for future operating losses.

Provisions are measured at the present value of management's best estimate of the expenditure required to settle the present obligation at the end of the reporting period. The discount rate used to determine the present value is a pre-tax rate that reflects current market assessments of the time value of money and the risks specific to the liability. The increase in the provision due to the passage of time is recognised as interest expense

A provision for onerous contracts is recognized when the expected benefits to be derived by the Group from a contract are lower than the unavoidable cost of meeting its obligations under the contract. The provision has been recognised where cost to fulfil the terms of project contracts are estimated to be higher than financial and economics benefits to be received. Before a provision is established, the Group recognizes any impairment loss on the assets associated with that contract.

Contingent liabilities are recognised at their fair value only, if they were assumed as part of a business

combination. Contingent assets are not recognised. However, when the realisation of income is virtually certain, then the related asset is no longer a contingent asset, and is recognised as an asset. Information on contingent liabilities is disclosed in the notes to the financial statements, unless the possibility of an outflow of resources embodying economic benefits is remote. The same applies to contingent assets where an inflow of economic benefits is probable.

## 2.20 Segment reporting:

Operating segments are reported in a manner consistent with the internal reporting provided to the CODM. The CODM monitors the operating results of its business Segments separately for the purpose of making decision about the resources allocation and performance assessment. Segment performance is evaluated based on the profit or loss and is measured consistently with profit or loss in the financial statements. CODM reviews the results of the Group engaged in the business of Contract Research and Manufacturing Services (CRAMS), quats, specialty chemicals, Vitamins D3 and its analogues, cholesterols, disinfectants etc. Accordingly, Group as a whole is a single segment.

### 2.21 Cash and cash equivalent:

Cash and cash equivalent in the balance sheet comprises cash at bank and on hand and short-term deposits with an original maturity of three months or less, which are subject to an insignificant risk of changes in value. Bank overdrafts are shown within borrowings in current liabilities in the balance sheet.

#### 2.22 Dividend distribution to equity shareholders:

Dividend distributed to Equity shareholders is recognised as distribution to owners of capital in the Statement of Changes in Equity, in the period in which it is paid.

#### 2.23 Earning per share:

The basic Earnings Per Share ("EPS") is computed by dividing the net profit/(loss) after tax for the year attributable to the equity shareholders by the weighted average number of equity shares outstanding during the year. For the purpose of calculating diluted earnings per share, net profit/(loss) after tax for the year attributable to the equity shareholders and the weighted average number of equity shares outstanding during the year are adjusted for the effects of all dilutive potential equity shares.

# 2.24 Current/Non-current classification:

### An assets is classified as current if:

- (a) It is expected to be realised or sold or consumed in the Company's normal operating cycle;
- (b) It is held primarily for the purpose of trading;
- (c) It is expected to be realised within twelve months after the reporting period; or
- (d) It is cash or a cash equivalent unless it is restricted

from being exchanged or used to settle a liability for at least twelve months after the reporting period.

All other assets are classified as non-current.

A liability is classified as current if:

- (a) It is expected to be settled in normal operating cycle;
- (b) It is held primarily for the purpose of trading;
- (c) It is expected to be settled within twelve months after the reporting period;
- (d) It has no unconditional right to defer the settlement of the liability for at lease twelve months after the reporting period.

All other liabilities are classified as non-current.

The operating cycle is the time between acquisition of assets for processing and their realisation in cash and cash equivalents. The Company's normal operating cycle is twelve months.

# 2.25 Significant accounting estimates, judgements and assumptions:

The preparation of the Group's financial statements in conformity with Ind AS requires management to make judgements, estimates and assumptions that affect the reported amounts of revenues, expenses, assets and liabilities and the accompanying disclosures, and the disclosure of contingent liabilities. Uncertainty about these assumptions and estimates could result in outcomes that require a material adjustment to the carrying amount of assets or liabilities affected in future periods. The estimates and associated assumptions are based on historical experience and various other factors that are believed to be reasonable under the circumstances existing when the financial statements were prepared. The estimates and underlying assumptions are reviewed on an ongoing basis. Revision to accounting estimates is recognised in the year in which the estimates are revised and in any future year affected.

In the process of applying the Group's accounting policies, management has made the following judgements which have significant effect on the amounts recognised in the financial.

# a. Useful lives of property, plant and equipment and Goodwill:

Determination of the estimated useful life of tangible assets and the assessment as to which components of the cost may be capitalised. Useful life of tangible assets is based on the life specified in Schedule II of the Companies Act, 2013 and also as per management estimate for certain category of assets. Assumption also need to be made, when Company assesses, whether as asset may be capitalised and which components of the cost of the assets may be capitalised. The goodwill recorded on merger has been amortised based on its estimated benefit/estimated useful life of 15 years.

#### b. Arrangement containing lease:

At the inception of an arrangement whether the arrangement is or contain lease. At the inception or reassessment of an arrangement that contains a lease, Company separates payments and other consideration required by the arrangement into those for the lease and those for the other elements on the basis of their relative fair values. The Company has determined, based on an evaluation of the terms and conditions of the arrangements, that such contracts are not in the nature of lease.

#### c. Service Income:

The group uses the percentage of completion method in accounting for its fixed price contract. Use of percentage of completion requires the group to estimate the service performed to date as a proportion of the total service to be performed. Determination of the stage of completion is technical matter and determined by the management experts.

#### d. Fair value measurement of financial instruments:

When the fair values of financial assets and financial liabilities recorded in the Balance Sheet cannot be measured based on quoted prices in active markets, their fair value is measured using appropriate valuation techniques. The inputs for these valuations are taken from observable sources where possible, but where this is not feasible, a degree of judgement is required in establishing fair values. Judgements include considerations of various inputs including liquidity risk, credit risk, volatility etc. Changes in assumptions/judgements about these factors could affect the reported fair value of financial instruments.

#### e. Defined benefit plan:

The cost of the defined benefit gratuity plan and other post-employment benefits and the present value of the gratuity obligation are determined using actuarial valuations. An actuarial valuation involves making various assumptions that may differ from actual developments in the future. These include the determination of the discount rate, future salary increases and mortality rates. Due to the complexities involved in the valuation and its long term nature, a defined benefit obligation is highly sensitive to changes in these assumptions. All assumptions are reviewed at each reporting date.

# f. Allowances for uncollected accounts receivable and advances:

Trade receivables do not carry interest and are stated at their normal value as reduced by appropriate allowances for estimated irrecoverable amounts. Individual trade receivables are written off when management deems them not collectable. Impairment is made on the expected credit loss model, which are the present value of the cash shortfall over the expected life of the financial assets. The impairment provisions for financial assets are based on assumption about the risk of default and expected loss rates. Judgement in making these assumption and selecting the inputs to the impairment calculation are based on past history, existing market condition as well as forward looking estimates at the end of each reporting period.

#### g. Allowances for inventories:

Management reviews the inventory age listing on a periodic basis. This review involves comparison of the carrying value of the aged inventory items with the respective net realizable value. The purpose is to ascertain whether an allowance is required to be made in the financial statements for any obsolete and slowmoving items. Management is satisfied that adequate allowance for obsolete and slow-moving inventories has been made in the financial statements.

#### h. Impairment of non-financial assets:

The Group assesses at each reporting date whether there is an indication that an asset may be impaired. If any indication exists, the Group estimates the asset's recoverable amount. An asset's recoverable amount is the higher of an asset's or Cash Generating Units (CGU's) fair value less costs of disposal and its value in use. It is determined for an individual asset, unless the asset does not generate cash inflows that are largely independent of those from other assets or a groups of assets. Where the carrying amount of an asset or CGU exceeds its recoverable amount, the asset is considered impaired and is written down to its recoverable amount. In assessing value in use, the estimated future cash flows are discounted to their present value using pre-tax discount rate that reflects current market assessments of the time value of money and the risks specific to the asset. In determining fair value less costs of disposal, recent market transactions are taken into account, if no such transactions can be identified, an appropriate valuation model is used.

#### i. Taxation:

Deferred tax assets are recognised for unused tax losses to the extent that it is probable that taxable profit will be available against which the losses can be utilised. Significant management judgment is required to determine the amount of deferred tax assets that can be recognised, based upon the likely timing and the level of future taxable profits together with future tax planning strategies. Management judgement is required for the calculation of provision for income taxes and deferred tax assets and liabilities. Company reviews at each balance sheet date the carrying amount of deferred tax assets. The factors used in estimates may differ from actual outcome which could lead to significant adjustment to the amounts reported in the financial statements.

#### j. Contingencies:

Management judgement is required for estimating the possible outflow of resources, if any, in respect of contingencies/ claim/ litigation against company as it is not possible to predict the outcome of pending matters with accuracy.

#### 2.26 Recent Accounting Pronouncements:

MCA notifies Companies (Indian Accounting Standards) Amendment Rules, 2023 vide Notification No. G.S.R 242(E) Dated: 31<sup>st</sup> March, 2023 and further amended Companies (Indian Accounting Standards) Rules, 2015, which shall come into force with effect from 1<sup>st</sup> day of April, 2023.

The MCA has carried amendments to the following existing standards which will be effective from 1<sup>st</sup> April, 2023. The Company is not expecting any significant impact in the financial statements from these amendments. The quantitative impacts would be finalized based on a detailed assessment which has been initiated to identify the key impacts along with evaluation of appropriate transition options.

- 1. Ind AS1 Presentation of Financial Statements
- 2. Ind AS 8 Accounting Policies, Changes in Accounting Estimates and Errors
- 3. Ind AS 12 Income Taxes
- 4. Ind AS 101 First-time Adoption of Indian Accounting Standards
- 5. Ind AS 102 Share Based Payment
- 6. Ind AS 103 Business Combinations
- 7. Ind AS 107 Financial Instruments: Disclosures
- 8. Ind AS 109 Financial Instruments
- 9. Ind AS115 Revenue from Contracts with Customers
- 10. Ind AS 34 Interim Financial Reporting

Particulars	Freehold land	Leasehold land	Buildings	Plant and Equipment	Furniture & Fixtures	Vehicles	Office equipment & Computer &	Electrical Installations	Laboratory Equipments	Total	Right To Use Asset	Capital work- in- progress
Vear ended 31st March 2022							Printers					
Gross carrying amount												
Opening balance	157.52	217.63	1,032.69	1,573.77	56.72	21.06	60.98	63.56	301.56	3,485.49	361.76	424.64
Additions			48.58	31.97	4.22	1.89	9.85	1.22	21.76	119.49	12.79	330.18
Disposals		(16.69)	(2.94)	(17.25)	(0.07)	(3.25)	(0:70)		(1.76)	(42.66)		(7.13)
Exchange Difference		32.31	49.79	17.28	7.85	0.09	5.83	5.18	55.03	173.36	52.99	7.13
Closing balance	157.52	233.25	1,128.12	1,605.77	68.72	19.79	75.96	69.96	376.59	3,735.68	427.54	754.82
Accumulated depreciation												
Opening balance	(1.47)	(14.92)	(413.46)	(1,007.65)	(43.72)	(12.57)	(45.49)	(33.46)	(213.74)	(1,786.48)	(43.95)	1
Charge for the year	1	(10.92)	(39.05)	(72.25)	(2.62)	(2.21)	(6.97)	(4.54)	(27.00)	(165.56)	(41.48)	1
Disposals	   	2.56	1.25	17.21	0:06	2.40	0.58	1	1.60	25.66	0.07	1
Exchange Difference	1.47	(8.70)	(9.73)	(27.38)	(3.91)	(0.06)	(1.50)	(1.95)	(14.59)	(66.35)	(53.07)	-
<b>Closing balance</b>	I	(31.98)	(460.99)	(1,090.07)	(50.19)	(12.44)	(53.38)	(39.95)	(253.73)	(1,992.73)	(138.43)	•
Net carrying amount	157.52	201.27	667.13	515.70	18.53	7.35	22.58	30.01	122.86	1,742.95	289.11	754.82
Year ended 31st March, 2023												
Gross carrying amount												
Opening balance	157.52	233.25	1,128.12	1,605.77	68.72	19.79	75.96	69:96	376.59	3,735.68	427.54	754.82
Additions	4.05	1	116.72	158.71	2.75	7.70	9.02	4.91	20.12	323.98	3.95	520.60
Disposals	'	1	(2.45)	(11.59)	(0.24)	(1.34)	(0.71)	(0.77)	(6.24)	(23.34)	'	(48.63)
Transfers	-	1	T	T	1		1		T			(281.36)
Exchange Difference		8.01	80.31	101.57	4.92	(0.25)	4.22	(9.24)	8.24	197.78	44.67	50.84
Closing balance	161.57	241.26	1,322.70	1,854.46	76.15	25.90	88.49	64.86	398.71	4,234.10	476.16	996.27
Accumulated depreciation and impairment												
Opening balance	т   т	(31.98)	(460.99)	(1,090.07)	(50.19)	(12.44)	(53.38)	(39.95)	(253.73)	(1,992.73)	(138.43)	1
Charge for the year		(3.34)	(44.54)	(76.94)	(3.44)	(2.59)	(9.29)	(4.19)	(27.61)	(171.94)	(45.60)	
Disposals		1	1.36	9.45	0.23	1.07	0.61		4.79	17.51	0.26	I
Exchange Difference	1	11.04	(37.65)	(74.88)	(f.O1)	0.64	(3.98)	4.61	(21.78)	(126.01)	(22.47)	I
Closing balance	•	(24.28)	(541.82)	(1,232.44)	(57.41)	(13.32)	(66.04)	(39.53)	(298.33)	(2,273.17)	(206.24)	•
Net carrving amount Year	161 E7	216 00	00 002	00 000		0 L C F	1, 00					

 $\square$ 

#### Note:

2021-22

- Property, plant & Equipment pledged as a security: Refer note 12 for information on Property, plant & Equipment pledged as a security by the group.
- (ii) Contractual Obligation:

Refer note 26 for disclosure of Contractual Obligation for the acquisition of Property, plant & Equipment.

- (iii) Amount of interest capitalised during the year ₹ 4.64 Crores (Previous year ₹ 3.73 Crores).
- (iv) Right of use assets are rights for lease of factory building and other assets.
- (v) Ageing of Capital Work in Progress:

(₹ in Crores)

2022-23					
Capital Work in Progress	Am	ount in CW	P for a perio	od of	Total
	Less than 1 year	1-2 years	2-3 years	More than 3 years	
Projects in progress	439.70	290.85	149.33	15.05	894.93
Projects temporarily suspended	0.35	76.98	23.67	0.34	101.34

(₹ in Crores)

Capital Work in Progress	Am	ount in CW	IP for a perio	od of	Total
	Less than 1 year	1-2 years	2-3 years	More than 3 years	
Projects in progress	286.02	223.42	51.72	61.63	622.79
Projects temporarily suspended	79.59	52.13	0.31		132.03

The Company does not have any project under capital work-in-progress, whose completion is overdue w.r.t to its cost & timeline compared to its original plan other than disclosed below:

## Details of capital-work-in progress whose completion is overdue or has exceeded its cost compared to its original plan

Expected Completion schedule of Capital work-in-progress where cost has exceeded original project cost of Rs. 42.52 Crores (P.Y. ₹ 49.51 Crores) by ₹ 11.70 Crores (P.Y. ₹ 8.64 Crores) due to increase in input cost.

(₹ in Crores)

2022-23				Υ.	,
Particulars	Am	ount in CWI	P for a peric	od of	Total*
	Less than 1 year	1 - 2 Years	2 - 3 Years	More than 3 Years	
Project 1		1.28	16.71	4.57	22.56
Project 2	5.25	3.76	-	-	9.01
Project 3	6.26	0.67	-		6.92
Other Project*	3.14	5.95	4.73	1.91	15.73

(₹ in Crores)

2021-22					
Particulars	Amo	ount in CWIP	for a perio	od of	Total*
	Less than 1 year	1 - 2 Years	2 - 3 Years	More than 3 Years	
Project 1	1.17	15.28	2.48	1.70	20.63
Project 2	3.91	12.52	2.37		18.80
Project 3	0.02	3.08	2.54		5.64
Other Project*	5.35	3.72	3.35	0.66	13.08

\*Individual projects less than ₹ 5.00 Crores have been clubbed together in other projects.

2021-22

#### **NOTE 3: INVESTMENT PROPERTIES**

		(₹ in Crores)
Particulars	As at 31 <sup>st</sup> March, 2023	As at 31 <sup>st</sup> March, 2022
Gross carrying amount		
Opening gross carrying amount	5.37	5.49
Additions		
Reclassification		-
Translation reserve	0.33	(0.12)
Closing gross carrying amount	5.70	5.37
Accumulated depreciation		
Opening	(0.81)	(0.55)
Charge for the year	(0.27)	(0.28)
Reclassification	-	-
Translation reserve	(0.06)	0.02
Closing accumulated depreciation	(1.14)	(0.81)
Net carrying amount	4.56	4.56

#### (i) Amounts recognised in profit or loss for investment properties

		(₹ in Crores)
Particulars	As at 31 <sup>st</sup> March, 2023	As at 31 <sup>st</sup> March, 2022
Rental income	0.32	0.28
Direct operating expenses (including repairs and maintenance) generating rental income	-	-
Less: Depreciation	(0.27)	(0.28)
Net Income from investment properties	0.05	-

#### (ii) Fair value

		(₹ in Crores)
Particulars	As at 31st March, 2023	As at 31 <sup>st</sup> March, 2022
Investment properties	6.86	6.34

#### Estimation of fair value

The fair value of investment property has been determined by external, independent property valuers, having appropriate recognised professional qualifications and recent experience in the location and category of the property being valued.

The fair value measurement for all of the investment property has been categorised as a Level 3 fair value based on the inputs to the valuation technique used.

Investment property comprises of few properties that are leased to third parties. Each of the leases contains an initial noncancellable period of one month. Subsequent renewals are negotiated with the lessee.

## **NOTE 4: INTANGIBLE ASSETS**

Particulars	Computer software	Copyrights, patents & other Intellectual property rights, services and operating rights	Brands/ Trademarks	Total	Goodwill	Goodwill on consolidation	Total
Year ended 31 <sup>st</sup> March, 2022							
Gross carrying amount							
Opening balance	39.48	117.71	17.00	174.19	1,326.86	2,806.99	4,133.85
Additions	0.57	5.73	-	6.30	-		-
Disposals	(1.21)	(0.08)	-	(1.29)	-	-	-
Translation adjustments	27.08	(15.30)	(7.73)	4.05	-	153.11	153.11
Closing balance	65.92	108.06	9.27	183.25	1,326.86	2,960.10	4,286.96
Accumulated amortisation							
Opening balance	(23.90)	(39.35)	(15.43)	(78.68)	(552.83)		(552.83)
Amortisation Charge for the year	(6.27)	(5.83)	-	(12.10)	(88.45)	-	(88.45)
Disposals	1.25	0.09	-	1.34	-	-	-
Translation adjustments	(26.75)	17.09	6.25	(3.41)	-	-	-
Closing balance	(55.67)	(28.00)	(9.18)	(92.85)	(641.28)	-	(641.28)
Net carrying amount for Year Ended 31 <sup>st</sup> March, 2022	10.25	80.06	0.09	90.40	685.58	2,960.10	3,645.68
Year ended 31 <sup>st</sup> March, 2023							
Gross carrying amount							
Opening balance	65.92	108.06	9.27	183.25	1,326.86	2,960.10	4,286.96
Additions	2.41	13.23	-	15.64	-	-	-
Disposals	(0.83)	-	-	(0.83)	-	-	-
Translation adjustments	11.24	(13.45)	0.86	(1.35)	-	263.79	263.79
Closing balance	78.74	107.84	10.13	196.71	1,326.86	3,223.89	4,550.75
Accumulated amortisation and impairment							
Opening balance	(55.67)	(28.00)	(9.18)	(92.85)	(641.28)	-	(641.28)
Amortisation Charge for the year	(11.11)	(6.36)	-	(17.47)	(45.71)	-	(45.71)
Disposals	-	-	-	-	-	-	-
Translation adjustments	4.63	(1.61)	(0.85)	2.17	-	-	-
Closing balance	(62.15)	(35.97)	(10.03)	(108.15)	(686.99)	-	(686.99)
Net carrying amount for Year Ended 31 <sup>st</sup> March, 2023	16.59	71.87	0.10	88.56	639.87	3,223.89	3,863.76

## Intangible assets under development ageing schedule

2022-23

Intangible assets under development	Amount ir		under devel riod of	opment for	Total
	Less than 1 year	1-2 years	2-3 years	More than 3 years	
Projects in progress	30.10	10.20	1.90	4.78	46.98
Projects temporarily suspended	-	-	-	-	-

Intangible assets under development	Amount ir	-	under devel riod of	opment for	Total
	Less than 1 year	1-2 years	2-3 years	More than 3 years	
Projects in progress	10.95	5.74	7.74	0.26	24.69
Projects temporarily suspended	-	-	-	-	-

The Company does not have any project under Intangible Assets Under Development, whose completion is overdue w.r.t to its cost & timeline compared to its original plan.

#### Goodwill

The goodwill at each CGU level is tested for impairment at least annually and when events occur or changes in circumstances indicate that the recoverable amount is less than its carrying value. The recoverable amount is based on a value-in-use calculation using the discounted cash flow method. The value-in-use calculation is made using the net present value of the projected post-tax cashflows for next 5 years and the Terminal Value at the end of the 5 years (after considering the relevant long-term growth rate).

 ${\it Goodwill} acquired through business combinations has been allocated to their underlying geographical classification:$ 

		(₹ in Crores)
Particulars	As at 31 <sup>st</sup> March, 2023	As at 31 <sup>st</sup> March, 2022
CGUs (Goodwill)		
India	639.87	685.58
Europe and China	3,212.06	2,952.36
Rest of the World	11.83	7.74
	3,863.76	3,645.68

#### Key assumptions used in the value in use calculations

Goodwill is tested for impairment annually and when circumstances indicate that the carrying value may be impaired. Impairment is determined for goodwill by assessing the recoverable amount of each CGU (or Group of CGUs) to which the goodwill relates. When the recoverable amount of the CGU is less than its carrying amount, an impairment loss is recognised.

The recoverable amounts of the Goodwill have been determined based on value-in-use calculations which uses cash flow projections covering generally a period of five years which are based on key assumptions such as margins, expected growth rates based on past experience and Management's expectations/extrapolation of normal increase/ steady terminal growth rate and appropriate discount rates that reflects current market assessments of time value of money. The Management believes that any reasonably possible change in key assumptions on which recoverable amount is based is not expected to cause the aggregate carrying amount to exceed the aggregate recoverable amount of the cash generating unit.

## **NOTE 5: FINANCIAL ASSETS**

#### 5(a) (i) Non-current investments

				(₹ in Crores)
Particulars		% of holding	As at 31st March, 2023	As at 31 <sup>st</sup> March, 2022
Investment in e	equity instruments (fully paid-up)			
A) Quoted				
	t in Quoted Equity shares carried at Fair ugh Other Comprehensive Income			
	, 2023: 2,100 (Previous Year: 2,100) equity ace value of ₹ 10/- each fully paid up)		0.02	0.01

## **NOTE 5: FINANCIAL ASSETS**

#### 5(a) (i) Non-current investments (Contd.)

			(₹ in Crores)
Particulars	% of holding	As at 31 <sup>st</sup> March, 2023	As at 31 <sup>st</sup> March, 2022
(ii) Other investment which are carried at cost			
IRB Invit Fund* (31st March, 2023: 5,80,000 (Previous Year: 5,80,000) bonds of Face value of ₹ 100/- each)		4.11	4.30
B) Unquoted			
(i) Investment in other entities which are carried at Fair value through Other Comprehensive Income			
<ul> <li>(a) Dishman Infrastructure Limited**</li> <li>(31<sup>st</sup> March, 2023: 263,159 (Previous Year: Nil) equity shares of Face value of ₹ 10/- each fully paid up)</li> </ul>	5.00%	43.37	-
(b) CAD Middle East Pharmaceuticals Industries LLC (31 <sup>st</sup> March, 2023: 21,900 (Previous Year: 21,900) equity shares of Face value of SAR 1,000/- each fully paid up)	10.95%	12.03	27.48
<ul> <li>(c) Nami Trading Co-FZE LLC</li> <li>(31<sup>st</sup> March, 2023: 15 (Previous Year: 15) equity shares of Face value of AED 1,000/- each fully paid up)</li> </ul>	-	0.04	0.04
<ul> <li>(d) Stuti(Ambawadi) Owners' Association<sup>#</sup></li> <li>(31<sup>st</sup> March, 2023: 30 (Previous Year: 30) equity shares of Face value of ₹ 100/- each fully paid up)</li> </ul>	-	0.00	0.00
<ul> <li>(e) Sangeeta Plaza iflex Office Premises Co-op Society Ltd.<sup>#</sup></li> <li>(31<sup>st</sup> March, 2023: 50 (Previous Year: 50) equity shares of Face value of ₹ 50/- each fully paid up)</li> </ul>	-	0.00	0.00
(ii) Investment in other entities which are carried at cost			
<ul> <li>(a) Zenon Therapeutics AG</li> <li>(31<sup>st</sup> March, 2023: 12,13,817 (Previous Year: Nil) equity shares of Face value of CHF 0.01/- each fully paid up)</li> </ul>	8.31%	12.53	-
Total non-current investments		72.10	31.83
Aggregate amount of quoted investments and market value thereof		0.02	0.01
Aggregate amount of quoted investments and carried at cost thereof		4.11	4.30
Aggregate amount of unquoted investments- book value/market value		67.97	27.52

\*For Investments pledged as security against working capital loan from Bajaj Finance Limited (see Note 12).

\*\* Conversion of Loan including accrued interest into Investment.

# Amount is below ₹ 1 Lakh.

1. Equity Shares designated as at Fair value through other comprehensive income:

At 1<sup>st</sup> April, 2016 the company designated the investments in other entities shown below as equity shares at Fair value through Other Comprehensive Income because these equity shares represent investments that the company intends to hold for long term strategic purpose.

		(₹ in Crores)
Particulars	Fair value as at <b>31<sup>st</sup> March, 202</b> 3	Fair value as at 31 <sup>st</sup> March, 2022
1. Dishman Infrastructure Limited	43.37	-
2. CAD Middle East Pharmaceuticals Industries LLC	12.03	27.48
3. Nami Trading Co-FZE LLC	0.04	0.04
4. Bank of India	0.02	0.01

## 5(a) (ii) Current investments

		(₹ in Crores)
Particulars	As at 31 <sup>st</sup> March, 2023	As at 31 <sup>st</sup> March, 2022
Investment in equity instruments (fully paid-up)		
A. Quoted		
Other investment which are carried at Fair value through statement of profit and loss		
Aditya Birla Sun Life Money Manager Fund (31st March, 2023: Nil (Previous Year 35,096.950) Units of Mutual Fund)	-	1.04
AEL-Comercial Paper (3] <sup>st</sup> March, 2023: Nil (Previous year: Commercial paper having face value of ₹ 50 Crores))	-	49.73
Axis Liquid Fund-Growth <sup>#</sup> (31 <sup>st</sup> March, 2023: 25,919.462 (Previous Year 25,919.462) Units of Mutual Fund)	6.48	6.13
	6.34	-
Bank of Baroda Perpetual Bond* (31st March, 2023: 15 (Previous Year 15) bonds of Face value of ₹100,00,000/- each)	15.57	15.50
Baroda BNP Paribas Flexi Cap Fund (31st March, 2023: 19,99,890.005 (Previous Year: Nil) Units of Mutual Fund)	1.93	-
Baroda BNP Paribas Multi Asset Fund (31 <sup>st</sup> March, 2023: 24,99,875.006 (Previous Year: Nil) Units of Mutual Fund)	2.50	-
Baroda BNP Paribas NIFTY Index Fund (31 <sup>st</sup> March, 2023: 5,00,345.256 (Previous Year: Nil) Units of Mutual Fund)	0.51	-
Baroda Cycle Fund (31st March, 2023: Nil (Previous Year 4,999,740.013) Units of Mutual Fund)	-	4.96
Canara Bank Perpetual Bond (31st March, 2023: Nil (Previous Year 5 having face value of ₹ 1,00,00,000) bonds of face value ₹ 1,00,00,000)	-	5.03
Muthoot Microfin Limited (31st March, 2023: Nil (Previous Year 100) unit of NCD of Face value of ₹ 10,00,000/- each)	-	10.80
SBI Focus Fund (31 <sup>st</sup> March, 2023: 297,101.787 (Previous Year 297,101.787) Units of Mutual Fund)	6.47	6.94
	-	10.01
SBI MLDF R-Growth (31st March, 2023: Nil (Previous Year 1,61,180.599) Units of Mutual fund)	-	55.21
Spandana Sphoorty Financial Limited: Bond (31st March, 2023: 515 (Previous Year: Nil) bonds of face value ₹ 1,00,000)	8.03	
State Bank of India Perpetual Bond (31st March, 2023: Nil (Previous Year 15) bonds of Face value of ₹100,00,000/- each)	-	15.18
Tata Capital Financial Services Limited: Bond* (31st March, 2023: 250 (Previous Year: Nil) bonds of face value ₹ 10,00,000)	26.50	-

## 5(a) (ii) Current investments (Contd.)

		(₹ in Crores)
Particulars	As at 31 <sup>st</sup> March, 2023	As at 31 <sup>st</sup> March, 2022
Union Bank Perpetual Bond (31st March, 2023: Nil (Previous Year 10 having face value of ₹ 1,00,00,000) bonds of face value ₹ 1,00,00,000)	-	10.39
Union Corporate Bond Fund (31st March, 2023: Nil (Previous Year 4,102,392.645) Units of Mutual Fund)	-	5.13
Union Liquid Fund (31st March, 2023: Nil (Previous Year 1,23,126.17) Units of Mutual Fund)	-	25.03
Union OverNight Fund (31st March, 2023: 926.66 (Previous Year 926.66) Units of Mutual Fund)	0.11	0.10
Urgo Capital Limited: Bond (31st March, 2023: 10 (Previous Year: Nil) bonds of face value ₹ 10,00,000)	1.06	-
B. Others		
Fixed deposit with Bajaj Finance Ltd.	101.48	71.34
Total current investments	176.97	292.53
Aggregate amount of quoted investments and market value thereof	75.49	221.19
Aggregate amount of unquoted investments	101.48	71.34

\*For Investments pledged as security against working capital loan from Bajaj Finance Limited (see Note 12)

# Pledged as margin

## 5(b) Trade receivables

		(₹ in Crores)
Particulars	As at 31 <sup>st</sup> March, 2023	As at 31 <sup>st</sup> March, 2022
Trade receivable considered good, Unsecured	592.20	475.91
Less: Impairment loss allowance	(2.29)	(2.49)
Total receivables	589.91	473.42

### Trade Receivables ageing schedule as on 31-03-2023

						(₹ ir	Crores)
Particulars	Not Due	0-180	180- 365	1-2 year	2-3 year	More than 3 year	TOTAL
(i) Undisputed Trade receivables – considered good	494.46	89.03	4.05	1.76	0.77	1.14	591.21
(ii) Undisputed Trade Receivables – which have significant increase in credit risk	0.99	-	-	-	-	-	0.99
(iii) Undisputed Trade Receivables – credit impaired		-	-	-	-	-	-
(iv) Disputed Trade Receivables – considered good	-	-	-	-	-	-	-
<ul> <li>(v) Disputed Trade Receivables – which have significant increase in credit risk</li> </ul>	-	-	-	-	-	-	-
(vi) Disputed Trade Receivables – credit impaired	-	-	-	-	-	-	-
	495.45	89.03	4.05	1.76	0.77	1.14	592.20
Less: impairment loss allowance							(2.29)
Total							589.91

#### Trade Receivables ageing schedule as on 31-03-2022

		1				(₹ in	Crores)
Particulars	Not Due	0-180	180- 365	1-2 year	2-3 year	More than 3 year	TOTAL
(i) Undisputed Trade receivables – considered good	159.30	305.04	1.68	2.80	4.14	1.13	474.09
<ul> <li>Undisputed Trade Receivables – which have significant increase in credit risk</li> </ul>	-	1.82	-	-	-	-	1.82
(iii) Undisputed Trade Receivables – credit impaired	-						-
(iv) Disputed Trade Receivables – considered good	-						-
<ul> <li>(v) Disputed Trade Receivables – which have significant increase in credit risk</li> </ul>	-	-	-	-	-	-	-
(vi) Disputed Trade Receivables – credit impaired							-
	159.30	306.86	1.68	2.80	4.14	1.13	475.91
Less: impairment loss allowance							(2.49)
Total							473.42

1. No trade or other receivables are due from directors or other officers of the Company either severally or jointly with any other person.

- 2. Trade receivable due from private companies in which any director is a partner, director or a member is ₹ 5.39 Crores (Previous Year: ₹ 0.34 Crores).
- 3. Trade receivable are non-interest bearing and are generally on credit terms in the range of 30 to 120 days.
- 4. The Company's exposure to credit and currency risk and loss allowances related to trade receivables are disclosed in Note 34.
- 5. For receivables pledge as securities against borrowings see Note 12.
- 6. Trade receivables includes unbilled amount of ₹ 205.17 Crores.

#### 5 (c) Loans

				(₹ in Crores)
Particulars	lars As at 31 <sup>st</sup> March, 20		As at 31	<sup>st</sup> March, 2022
	Current	Non-current	Current	Non-current
Unsecured, considered good				
Loan to related parties (Refer Note 29)		47.15	38.00	42.09
Loan to employees	3.38		3.09	
Other Loans		0.24	1.85	1.41
Total loans	3.38	47.39	42.94	43.50

Loans or Advances in the nature of loans are granted to promoters, Directors, KMPs and the related parties (as defined under Companies Act, 2013), either severally or jointly with any other person, that are repayable on demand.

				(₹ in Crores)
Type of Borrower	Current Period Previous Period			Period
	Amount outstanding	% of Total	Amount outstanding	% of Total
Promoters				-
Directors				-
KMPs				-
Related Parties			38.00	47.45%
Total	-		38.00	

## 5 (d) (i) Cash and cash equivalents

		(₹ in Crores)
Particulars	As at 31 <sup>st</sup> March, 2023	As at 31 <sup>st</sup> March, 2022
Balances with banks		
- in current accounts	130.66	110.05
Cash on hand	1.07	0.13
Fixed Deposits having original maturity less than 90 Days	0.06	0.06
Total cash and cash equivalents	131.79	110.24

#### 5 (d) (ii) Bank Balances Other than Cash and cash equivalents

Particulars	As at 31st March, 2023	As at 31⁵t March, 2022
(a) Earmarked balances with banks for:		
	0.06	
	7.87	
(b) Deposit held as security against borrowings, guarantees and other commitments	49.45	51.57
Total Bank Balances Other than Cash and cash equivalents	57.38	61.85

### 5 (e) Other financial assets

					(₹ in Crores)	
Particulars		As at 3	<sup>st</sup> March, 2023	As at 31 <sup>st</sup> March, 2022		
		Current	Non-current	Current	Non-current	
Uns sta	secured, considered good unless otherwise ted					
(a)	Deposit held as margin money or security against borrowings, guarantees and other commitments	4.17	19.89	2.49	22.37	
(b)	Interest Receivable *	1.81	0.30	4.52	0.13	
(C)	Security Deposits	0.23	2.57	0.33	5.27	
(d)	Receivable towards hedge instruments	-	-	25.38		
Tot	al other financial assets	6.21	22.76	32.72	27.77	

(\* Out of the ₹1.81 Crores (P.Y. ₹4.52 Crores), interest receivable from related party ₹0.78 Crores (P.Y. ₹3.69 Crores) Refer note no.29)

### **NOTE 6** (a): Deferred tax assets

		(₹ in Crores)
Particulars	As at 31 <sup>st</sup> March, 2023	As at 31 <sup>st</sup> March, 2022
Deferred tax asset on account of:		
Unabsorbed losses	0.03	-
Provision for post retirement benefits	2.97	23.24
Others	11.24	6.81
	14.24	30.05

## NOTE 6 (a): Deferred tax assets (Contd.)

		(₹ in Crores)
Particulars	As at 31⁵t March, 2023	As at 31st March, 2022
Deferred tax liability on account of:		
Difference between written down value/capital work in progress of fixed assets as per the books of accounts and income tax	(0.19)	(9.79)
Inventory	-	(14.93)
Others	(0.04)	(2.08)
	(0.23)	(26.80)
Net deferred tax assets*	14.01	3.25

\*Represent aggregate for entities having net deferred tax assets.

## **NOTE 6 (b): Deferred tax Liabilities**

#### The balance comprises temporary differences attributable to:

		(₹ in Crores)
Particulars	As at 31 <sup>st</sup> March, 2023	As at 31st March, 2022
Deferred tax asset on account of:		
Unabsorbed losses	149.13	131.30
Provision for post retirement benefits	19.25	3.68
Loans	0.60	0.22
DTA on Cashflow hedge	22.93	11.22
Others	3.56	-
On stock reserve	11.60	3.64
	207.07	150.06
Minimum alternate tax (MAT) credit Entitlement	81.17	81.17
	288.24	231.23
Deferred tax liability on account of:		
Difference between written down value/capital work in progress of fixed assets as per the books of accounts and income tax	(343.60)	(355.80)
Inventory	(18.01)	-
Others	(1.55)	(3.99)
	(363.16)	(359.79)
Net deferred tax (Liabilities)*	(74.92)	(128.56)

\*Represent aggregate for entities having net deferred tax liabilities.

## NOTE 6 (c): Movements in deferred tax assets/liabilities

						(=	₹ in Crores)
Particulars	Net balance	Recognised	Recognised	Translation	31 <sup>st</sup> March, 2023		
	as at 1⁵t April, 2022	in profit or loss	in OCI	Adjustments	Net	Deferred tax asset	Deferred tax liability
Deferred tax assets/ (liabilities)							
Unabsorbed losses	131.30	17.83	-	0.03	149.16	149.16	-
Provision for post retirement benefits	26.92	9.32	(7.60)	(6.42)	22.22	22.22	-
Depreciation	(365.59)	16.10	-	5.70	(343.79)	-	(343.79)
Inventory	(14.93)	(1.44)	-	(1.64)	(18.01)	-	(18.01)
Loans	0.22	0.38	-	-	0.60	0.60	-
DTA on Cashflow hedge	11.22	-	11.71	-	22.93	22.93	-
On stock reserve	3.64	7.81	-	0.15	11.60	11.60	-
Others	0.74	4.91	5.39	2.17	13.21	14.80	(1.59)
Deferred tax assets (Liabilities)	(206.48)	54.91	9.50	-	(142.08)	221.31	(363.39)
Minimum Alternate Tax (MAT) credit entitlement	81.17	-	-	-	81.17	81.17	-
Net Deferred tax assets/(Liabilities)	(125.31)	54.91	9.50	-	(60.91)	302.48	(363.39)

(₹ in Crores)

Particulars	Net balance	Recognised	Recognised	Translation	:	31 <sup>st</sup> March, 202	2022	
	as at 1 <sup>st</sup> April, 2021	in profit or loss	in OCI	Adjustments	Net	Deferred tax asset	Deferred tax liability	
Deferred tax assets/ (liabilities)								
Unabsorbed losses	138.95	(7.63)	-	(0.02)	131.30	131.30	-	
Provision for post retirement benefits	31.49	5.49	(7.29)	(2.77)	26.92	26.92	-	
Depreciation	(394.08)	24.59		3.90	(365.59)	-	(365.59)	
Inventory	(10.65)	(4.89)		0.61	(14.93)	-	(14.93)	
Loans	4.05	(3.81)		(0.02)	0.22	0.22	-	
DTA on Cashflow hedge			11.22		11.22	11.22	-	
On stock reserve	7.66	(4.02)		-	3.64	3.64	-	
Others	(9.44)	3.58	8.30	(1.70)	0.74	5.85	(5.11)	
Deferred tax assets (Liabilities)	(232.02)	13.31	12.23	-	(206.48)	179.15	(385.63)	
Minimum Alternate Tax (MAT) credit entitlement	50.49	30.68	-		81.17	81.17	-	
Net Deferred tax assets/(Liabilities)	(181.53)	43.99	12.23	-	(125.31)	260.32	(385.63)	

Minimum Alternative Tax (MAT credit) balance as on 31<sup>st</sup> March, 2023 amounts to ₹ 81.17 Crores (Previous Year: ₹ 81.17 Crores). The Company is reasonably certain of availing the said MAT credit in future years against the normal tax expected to be paid in those years.

Significant management judgement is required in determining provision for income tax, deferred income tax assets and liabilities and recoverability of deferred income tax assets. The recoverability of deferred income tax assets is based on estimates of taxable income by each jurisdiction in which the relevant entity operates and the period over which deferred income tax assets will be recovered.

## **NOTE 7: OTHER NON-CURRENT ASSETS**

		(₹ in Crores)
Particulars	As at 31 <sup>st</sup> March, 2023	As at 31 <sup>st</sup> March, 2022
Unsecured considered good, unless otherwise stated		
(a) Capital advances	7.58	2.97
(b) Prepaid expenses	0.51	0.53
(c) Balances with government authorities	1.79	4.61
Less: Provision for doubtful receivable	(0.70)	-
	1.09	4.61
Total other non-current assets	9.18	8.11

## NOTE 8: INVENTORIES (AT LOWER OF COST OR NET REALISABLE VALUE)

	(₹ in Crores)	
Particulars	As at 31 <sup>st</sup> March, 2023	As at 31 <sup>st</sup> March, 2022
(a) Raw materials	309.25	269.64
(b) Work-in-progress	264.29	216.88
(c) Finished goods	216.36	150.19
(d) Stores and spares	13.90	8.41
Total inventories	803.80	645.12

#### Note:

1. For Inventories pledged as securities against borrowings, see Note 12.

2. Provision for obsolete Inventory is ₹ 45.88 Crores (P.Y. ₹ 34.94 Crores).

## NOTE 9: CURRENT TAX ASSETS (NET)

		(₹ in Crores)
Particulars	As at 31 <sup>st</sup> March, 2023	As at 31 <sup>st</sup> March, 2022
Current tax assets		
Advance income tax (Net of provisions)	138.72	132.06
	138.72	132.06
Current tax Liabilities		
Provision for current tax (Net of advance tax)	3.75	1.15
	3.75	1.15

## **NOTE 10: OTHER CURRENT ASSETS**

		(₹ in Crores)
Particulars	As at 31 <sup>st</sup> March, 2023	As at 31 <sup>st</sup> March, 2022
Unsecured considered good, unless otherwise stated		
(a) Advances other than Capital advances		
(i) Prepaid Expenses	35.73	36.18
(ii) Advances & recoverables	48.88	77.53
(b) Balances with government authorities	64.31	66.19
Total other current assets	148.92	179.90

### NOTE 11: EQUITY SHARE CAPITAL AND OTHER EQUITY

#### 11 (a) Equity share capital

Authorised equity share capital

Particulars	Number of shares	₹ in Crores
As at 1 <sup>st</sup> April, 2021	17,02,50,000	34.05
Addition during the year	-	-
As at 31 <sup>st</sup> March, 2022	17,02,50,000	34.05
Addition during the year	-	-
As at 31 <sup>st</sup> March, 2023	17,02,50,000	34.05

#### (i) Issued, subscribed & paid up capital

Particulars	Number of shares	Face Value	Equity share capital (par value) ₹ in Crores
As at 1 <sup>st</sup> April, 2021	15,67,83,095	2.00	31.36
Changes in equity share capital due to prior period errors	-		-
Restated balances as at 1 <sup>st</sup> April, 2021	15,67,83,095	2.00	31.36
Issued during the year	=	-	-
As at 31 <sup>st</sup> March, 2022	15,67,83,095	2.00	31.36
Changes in equity share capital due to prior period errors	-	-	-
Restated balances as at 31 <sup>st</sup> March, 2022	15,67,83,095	2.00	31.36
Issued during the year	_	_	-
As at 31 <sup>st</sup> March, 2023	15,67,83,095	2.00	31.36

#### (ii) Shares of the Company held by holding/ultimate holding Company

Particulars	As at 31st March, 2023	As at 31 <sup>st</sup> March, 2022
Adimans Technologies LLP	9,30,02,442	9,30,02,442

#### (iii) Details of shareholders holding more than 5% shares in the Company

Particulars	As at 31 <sup>st</sup> March, 2023		As at 31 <sup>st</sup> M	arch, 2022
	Number of shares	% holding	Number of shares	% holding
Adimans Technologies LLP	9,30,02,442	59.32%	9,30,02,442	59.32%

(iv) The Company has only one class of shares referred to as equity shares having a par value of ₹ 2/- per share. Each holders of equity shares carry one vote per share without restrictions and are entitled to dividend, as and when declared. In the event of liquidation of the Company, the holders of equity shares will be entitled to receive the remaining assets of the Company, after distribution of all preferential amounts. All shares rank equally with regard to the Company's residual assets.

(v) The Company has not declared any dividend during the year.

#### (vi) Details of shareholding of promoters:

FY 2022-23					
Name of Promotors	As at 31 <sup>st</sup> Ma	As at 31 <sup>st</sup> March, 2023		As at 31 <sup>st</sup> March, 2022	
	Number of shares	Percentage of holding	Number of shares	Percentage of holding	during the year
Janmejay R. Vyas	1,000	0.00	1,000	0.00	
Deohooti J. Vyas	1,000	0.00	1,000	0.00	-
Arpit J. Vyas	1,000	0.00	1,000	0.00	-
Adimans Technologies LLP	9,30,02,442	59.32	9,30,02,442	59.32	-
Total	9,30,05,442	59.32	9,30,05,442	59.32	

#### FY 2021-22

......

Name of Promotors	As at 31 <sup>st</sup> Ma	rch 2022	As at 31 <sup>st</sup> March 2021		% Change	
	Number of shares	"% holding"	Number of shares	"% holding"	during the year	
Janmejay R. Vyas	1,000	0.00	1000	0.00	-	
Deohooti J. Vyas	1,000	0.00	1000	0.00	-	
Arpit J. Vyas	1,000	0.00	1000	0.00	-	
Adimans Technologies LLP	9,30,02,442	59.32	9,30,02,442	59.32	-	
Total	9,30,05,442	59.32	9,30,05,442	59.32		

#### 11(b) Other Equity

		(₹ in Crores)
Particulars	As at 31 <sup>st</sup> March, 2023	As at 31 <sup>st</sup> March, 2022
(a) Securities Premium Reserve	4,738.76	4,738.76
(b) Capital Redemption Reserve	0.92	0.92
(c) Surplus in Statement of Profit and Loss	444.56	423.13
(d) Other Comprehensive Income		
- Equity instruments through OCI	(388.77)	(378.73)
- Cash flow hedge reserves	(42.79)	6.11
- Foreign currency translation reserve	1,029.31	731.07
(e) Capital reserve	(3.68)	(3.68)
Total reserves and surplus	5,778.31	5,517.58

#### **Movement in Reserves**

(i) Retained earnings

		(₹ in Crores)
Particulars	As at 31 <sup>st</sup> March, 2023	As at 31⁵t March, 2022
Surplus in Statement of Profit and Loss		
Opening Balance	423.13	350.69
Add: Net profit/(loss) for the year	(29.80)	18.01
Add: Remeasurements of the defined benefit plans	51.23	54.43
Closing balance	444.56	423.13

Retained earnings are the profits / (losses) earned till date, less any transfers to other reserves and dividends distributed.

#### (ii) Other Comprehensive Income

		(₹ in Crores)
Particulars	As at 31 <sup>st</sup> March, 2023	As at 31 <sup>st</sup> March, 2022
- Equity instruments through OCI		
Opening Balance	(378.73)	8.09
Add: Addition during the year	(10.04)	(386.82)
Closing balance	(388.77)	(378.73)
- Cash flow hedge reserves		
Opening Balance	6.11	27.00
Add: Addition during the year	(48.90)	(20.89)
Closing balance	(42.79)	6.11

#### Equity instruments through Other Comprehensive Income

This represents the cumulative gains and losses arising on the revaluation of equity instruments measured at fair value through Other Comprehensive Income, under an irrevocable option, net of amounts reclassified to retained earnings when such assets are disposed off.

#### Cash flow hedge reserve

The Company has designated its hedging instruments as cash flow hedges and any gain/loss on cash flow hedge is maintained in the said reserve. At the time of settlement of instrument, the gain/loss is recognised in the Statement of Profit and Loss.

(iii) Capital Reserve		
		(₹ in Crores)
Particulars	As at 31st March, 2023	As at 31st March, 2022
Opening Balance	(3.68)	-
Add: Addition during the year	-	(3.68)
Closing balance	(3.68)	(3.68)

The difference between book value of assets and consideration on the transfer of identified Disinfectant Undertaking through slump sale, on a going concern basis, to its wholly owned subsidiary viz., Invisible Biotech Limited with effect from 1<sup>st</sup> October, 2021 vide a Business Transfer agreement has been accounted for as a Capital Reserve.

#### (iv) Securities Premium movement

There is no movement in securities premium during the year.

#### (v) Capital Redemption Reserve

There is no movement in capital redemption reserve during the year.

## **NOTE 12: FINANCIAL LIABILITIES**

## 12 (a) Borrowings

			(₹ in Crores)
Particulars	Note	As at 31 <sup>st</sup> March, 2023	As at 31 <sup>st</sup> March, 2022
Secured			
Market Linked Debentures	(a) (i)	49.92	-
Term loans			
From banks/Financial Institutions	(a) (ii)	993.30	761.50
Long-term maturities of Hire purchase obligations	(b)	3.43	0.46
Total borrowings		1,046.65	761.96

#### Note:

#### (a) (i) Market Linked Debentures

Name of the bank	Terms of repayment and security		As at 31 <sup>st</sup> March, 2023	As at 31 March, 202
Market Linked Debentures (Senior, Secured, Rated, Listed, Redeemable, Principal Protected, Market Linked, privately placed Non- Convertible)#	The Market Linked Debenture Freehold non-agricultural identifie situated at Survey No. 1376, 1380, 1388 and 1392 Mouje: Gangad, Su District: Ahmedabad of Promote i.e. Dishman Infrastructure Limi Redemption along with premium at	ed land parcel 1384, 1386, 1387, o District: Bavla, r owned entity ted. Repayable/	49.92	
	Particulars	Amount (₹ in Crores)		
	Principal	50.00		
	Accrued Premium	0.84		
	Debt issue Cost	(0.92)		
	Total	49.92		
Total secured borrowings			49.92	

#### (a) (ii) Term loans from Bank

			(₹ in Crores)
Name of the bank	Terms of repayment and security	As at 31 <sup>st</sup> March, 2023	As at 31 <sup>st</sup> March, 2022
Axis Bank	The Term Loan is secured by 100% Credit Guarantee by NCGTC and second pari passu charge on existing securities. Repayable in 48 monthly installments starting from March 2022 ending on February 2026.	3.83	5.81
Bajaj Finance Limited	The Term Loan is secured by First and Exclusive charge on all fixed asses (present and future) including the factory land and building at Survey no. 48, paiki sub plot no. 1 village lodariyal, Sanand and charge on identified receivables of Dishman Biotech Limited. Repayable in 84 monthly installments.	1.02	1.36

Name of the bank	Terms of repayment and security	As at 31 <sup>st</sup> March, 2023	As at 31⁵t March, 2022
Bajaj Finance Limited <sup>#</sup>	The term loan is secured by first pari passu charge on all piece and parcel of properties located at Dishman Corporate House, Ambli Bopal Road, Ahmedabad. Repayable in 26 equal quarterly installments starting from March 2022 and ending on June 2028.	45.77	56.54
Bank of Baroda	The Term Loan is secured by First pari passu Charge on Company's fixed assets at Bavla unit along with existing term lenders and corporate guarantee of the Parent Company. Repayable in 20 equal quarterly installmens starting from March 2022 and ending on December 2026.	135.57	170.52
Bank of Baroda#	The Corporate Loan is secured by first pari passu charge on company's fixed assets at Bavla unit along with existing term lenders and second pari passu charge on Current Assets of the company with existing lenders. Repayable in 20 quarterly installment starting from May 2019 and ending on November 2024.	4.46	10.91
Bank of Baroda#	The Term Loan is secured by First pari passu Charge on Company's immovable and movable fixed assets along with other term lenders at Bavla unit and second charge on entire current assets of the company present and future. Repayable in 20 equal quarterly installments starting from March 2021 ending on December 2025.	35.52	35.04
Credit Suisse AG	The syndicated loan is secured by pledging all shares registered with the commercial register of the Canton of Basel Landschaft for Carbogen Amcis Innovations AG, Carbogen Amcis Specialities AG and Carbogen Amcis AG and secured by all Intra-Group Receivables (Carbogen Group). Loan is repayable in Half yearly instalment (31 <sup>st</sup> march and 30 <sup>th</sup> September) starting from i. After completion of Capex Plan or ii. 31 <sup>st</sup> March, 2026 whichever is earlier subject to entire loan being repaid by the termination date i.e. 18 <sup>th</sup> January, 2027, which is extendable by 12 months from the original termination date. This loan is mortgage on the company various assets situated at Building Hauptrasse 167, 4416 Bubendrof, Switzerland, Building Hauptrasse 145, 4416 Bubendrof, Switzerland and Freehold Land, building Neulandweg 5, 5502 Hunzenschwil, Switzerland.	747.49	455.65
IDFC Bank Limited <sup>#</sup>	The Term Ioan is secured by first pari passu charge on all piece and parcel of properties located at Dishman Corporate House, Ambli Bopal Road, Ahmedabad. Repayable in 54 monthly installments starting from June 2022 and ending on November 2026	12.65	16.66
IDFC Bank Limited	The Term Loan is secured by 60% of sanctioned amount of ₹ 10 Crores in the form of lien marked fixed deposit with bank. Repayable in 54 monthly installments starting from October 2022 and ending on March 2027.	6.99	9.00#
Total Term loans from Bank		993.30	761.50

#### (a) (ii) Term loans from Bank (Contd.)

#### (b) Long-term maturities of Hire purchase obligations

Name of the bank	Note	As at 31st March, 2023	As at 31⁵t March, 2022
HDFC Bank Limited	Hire Purchase Finances are secured by hypothecation of respective assets	3.43	0.46
Total of Long-term mat	urities of Hire purchase obligations	3.43	0.46

#### Note:

- (a) The interest from banks range from SARON+2.65% (in foreign currency Term loans) To MCLR+1.60 % (in rupee currency loans).
- (b) For current maturities of long term borrowings, refer Note -12 (b).
- (c) #Foreign currency swap contract have been entered in to for these loans. For details of foreign currency swap, refer note no. 34(C).

#### 12 (b) Current borrowings

			(₹ in Crores)
Particulars	Note	As at 31 <sup>st</sup> March, 2023	As at 31 <sup>st</sup> March, 2022
Secured			
Loans repayable on demand			
From banks		621.85	464.19
Others		58.91	28.45
Unsecured			
Current maturities of long term debt		97.10	166.19
Total Current borrowings	(a)	777.86	658.83

#### Note:

#### (a) Details of current borrowings

			(₹ in Crores)
Name of the bank	Security	As at 31 <sup>st</sup> March, 2023	As at 31 <sup>st</sup> March, 2022
Bank of Baroda	Hypothecation of Inventories, book debts, first charge	99.71	70.24
IDFC Bank	on the Company's fixed asset (Including Land) at Naroda DTA plant located at Plot No. 1216/12, 1216/20	4.44	0.02
Indian Bank#	to 23, Phase IV, and Plot No. 67, Phase I, GIDC Estate, Naroda, Ahmedabad unit and second pari passu	60.83	20.43
State Bank of India	charge on fixed asset (Including Land) at Bavla Plant.	33.71	50.14
Union Bank of India		24.10	23.76
AXIS Bank	Short term loan is secured by Charge on land, Building, Plant and Machinery at plot No 1216/11, 1216/24 to 27, Phase IV, GIDC Estate Naroda on pari passu basis with DCB Bank.	39.50	25.82
ABN AMRO Bank	Mortgage of all land and buildings and investment properties, pledge on all inventories, pledge on trade receivables, pledge on plant and equipments of CARBOGEN AMCIS BV.	14.64	-

#### Note:

(a) Details of current borrowings (Contd.)

			(₹ in Crores)
Name of the bank	Security	As at 31 <sup>st</sup> March, 2023	As at 31 <sup>st</sup> March, 2022
Credit Suisse AG	The syndicated loan is secured by pledging all shares registered with the commercial register of the Canton of Basel Landschaft for Carbogen Amcis Innovations AG, Carbogen Amcis Specialities AG and Carbogen Amcis AG and secured by all Intra-Group Receivables (Carbogen Group). This Ioan is mortgage on the Company various assets situated at Building Hauptrasse 167, 4416 Bubendrof, Switzerland, Building Hauptrasse 145, 4416 Bubendrof, Switzerland and Freehold Land, building Neulandweg 5, 5502 Hunzenschwil, Switzerland.	284.88	215.48
DCB Bank	Short term loan is secured by Charge on land, Building, Plant and Machinery at plot No 1216/11, 1216/24 to 27, Phase IV, GIDC Estate Naroda on pari passu basis with Axis Bank.	45.04	43.19
HDFC Bank Ltd.#	Secured against fixed deposit	15.00	15.10
Deiei Einenee I tel #	Secured against investments	30.41	1.45
Bajaj Finance Ltd.#	Secured against fixed deposit with Bajaj Finance Ltd	28.50	27.00
Current maturities of long-term debt		97.10	166.19
Total Current borrowings	i	777.86	658.83

(a) Short Term Loan facility (Secured and Unsecured) from banks caring interest-rate ranging from SARON+2.65% to MCLR+1.25% p.a. for different facilities. These facilities were repayable on demand.

#(b) Foreign currency swap contract have been entered in to for these loans. For details of foreign currency swap, refer note no. 34(C).

#### 12 (c) Trade payables

		(₹ in Crores)
Particulars	As at 31 <sup>st</sup> March, 2023	As at 31 <sup>st</sup> March, 2022
Current		
a. Total Outstanding dues of Micro Enterprises and Sma Enterprises	1.25	1.56
b. Total Outstanding dues of creditors other than Micro Enterprise and Small Enterprises	es <b>218.48</b>	191.81
Total trade payables	219.73	193.37

Trade Payable ageing as on 31-03-2023	Unbilled	Not Due	upto 1 year	1-2 year	2-3 year	More than 3 year	Grand Total
MSME	-	0.39	0.86	-	-	-	1.25
Other	4.60	84.44	127.46	1.15	0.56	0.27	218.48
Disputed dues – MSME	-	-	-	-	-	-	-
Disputed dues - Others	-	-	-	-	-	-	-
TOTAL	4.60	84.83	128.32	1.15	0.56	0.27	219.73

Trade Payable ageing as on 31-03-2022	Unbilled	Not Due	upto 1 year	1-2 year	2-3 year	More than 3 year	Grand Total
MSME		1.00	0.42	0.15			1.57
Other	3.08	119.48	61.29	4.86	1.01	1.60	191.32
Disputed dues – MSME				-		-	-
Disputed dues - Others				0.25	0.23		0.48
Total	3.08	120.48	61.71	5.26	1.24	1.60	193.37

#### Note:

1. All trade payables are current.

2. The Company's exposure to currency and liquidity risks related to trade payable is disclosed in Note 34.

3. Out of the above trade payable, payable to related party is ₹ 0.38 crores (Previous Year: ₹ 2.81 crores).

4. Unbilled payable contains provision for expenses.

5. Ageing of vendors are considered from due date of payment.

## 12 (d) Other financial liabilities

		(₹ in Crores)
Particulars	As at 31 <sup>st</sup> March, 2023	As at 31 <sup>st</sup> March, 2022
Current		
(i) Interest accrued but not due on borrowings	1.00	-
(ii) Unpaid dividends	0.06	0.07
(iii) Employee related provisions	141.61	119.34
(iv) Payable towards hedge instruments	30.87	-
(v) Others	9.68	4.50
Total other current financial liabilities	183.22	123.91

### **NOTE 13: PROVISIONS**

					(₹	in Crores)
Particulars	As at 31 <sup>st</sup> March, 2023		As at	As at 31 <sup>st</sup> March, 2022		
	Current	Non Current	Total	Current	Non Current	Total
(a) Provision for Employee Benefits:						
(i) Compensated absences	0.90	0.30	1.20	1.20	0.71	1.91
(ii) Gratuity (net) (Refer Note No. 31)	1.02	6.64	7.66	0.70	6.97	7.67
(iii) Pension (Refer Note No. 31)	-	188.92	188.92	-	235.68	235.68
(b) Other Provisions:						
(i) Asset Retirement Obligation (refer note (a) below)	-	37.30	37.30	-	33.73	33.73
(ii) Provision for onerous Contract (refer note (b) below)	50.54	-	50.54	28.32	-	28.32
(iii) Others	0.05	-	0.05	-	-	-
Total Provisions	52.51	233.16	285.67	30.22	277.09	307.31

## Information about provisions

#### (a) Asset Retirement Obligation

A provision has been recognised for decommissioning costs obligation as per lease agreement for factory located of Carbogen Amcis AG. The provision has been made to include the present value of expected future decommissioning cost of the site in total.

#### (b) Provision for onerous Contract

In Carbogen Amcis AG, Switzerland, a provision has been recognised where cost to fulfil the terms of project contracts are estimated to be higher than financial and economics benefits to be received. The provision is measured at best estimate of expenditure required to settle the present obligation.

#### (ii) Movements in provisions

Movements in each class of provision during FY 2022-23, are set out below:

			(₹ in Crores)
Particulars	Asset Retirement Obligation	Onerous Contract	Total
As at 1 <sup>st</sup> April, 2021	31.48	7.59	39.07
Additional provisions recognised	0.37	20.27	20.64
Amounts used during the year	-	-	-
Translation Adjustments	1.88	0.46	2.34
As at 31 <sup>st</sup> March, 2022	33.73	28.32	62.05
Additional provisions recognised	0.41	38.37	38.78
Amounts used during the year	-	(18.79)	(18.79)
Translation Adjustments	3.16	2.64	5.80
As at 31 <sup>st</sup> March,2023	37.30	50.54	87.84

## **NOTE 14: OTHER CURRENT LIABILITIES**

				(₹ in Crores)
Particulars	As at 31 <sup>st</sup> Mare	ch, 2023	As at 31 <sup>st</sup> Ma	rch, 2022
	Non-Current	Current	Non-Current	Current
(a) Statutory tax payables	-	14.33	-	13.56
(b) Advances from customers	138.32	429.65	126.50	294.58
(c) EMD and Retention money	-	56.70	-	43.27
(d) Deferred Government Grant	26.80		26.41	-
(e) Other payables (Refer note no. 29)	1.89	-	-	-
Total other current liabilities	167.01	500.68	152.91	351.41

## NOTE 15: REVENUE FROM OPERATIONS

## The entity derives the following types of revenue:

		(₹ in Crores)
Particulars	For the year ended 31 <sup>st</sup> March, 2023	For the year ended 31 <sup>st</sup> March, 2022
(a) Sale of products (Refer Note (i))	1,486.54	1,196.71
(b) Sale of services (Refer Note (ii))	828.51	858.68
(c) Other operating revenue (Refer Note (iii))	97.87	85.30
Total revenue from operations	2,412.92	2,140.69

		(₹ in Crores)
Particulars	For the year ended <b>31<sup>st</sup> March, 202</b> 3	For the year ended 31 <sup>st</sup> March, 2022
Note:		
(i) Sale of products comprises:		
Sale of manufactured goods	1,486.54	1,196.71
Total - Sale of products	1,486.54	1,196.71
(ii) Sale of services comprises:		
Product Development Services	828.51	858.68
Total - Sale of services	828.51	858.68
(iii) Other operating revenues comprise:		
Sale of scrap	1.49	0.93
Duty drawback income	-	7.84
Forex gain/(Loss) on forward contracts against sales	51.29	54.47
Sales of raw material	16.60	9.80
Others	28.49	12.25
Total - Other operating revenues	97.87	85.30

## NOTE 16: OTHER INCOME

		(₹ in Crores)
Particulars	For the year ended 31 <sup>st</sup> March, 2023	For the year ended 31 <sup>st</sup> March, 2022
(a) Interest income (Refer Note (i))	18.25	19.15
(b) Net gain on Long Term Investments	0.32	4.77
(c) Income from Travel Business	0.55	0.20
(d) Other Income	8.65	19.30
Total other income	27.77	43.42

#### Note (i): Interest income comprises:

(₹ i		(₹ in Crores)
Particulars	For the year ended 31 <sup>st</sup> March, 2023	For the year ended 31 <sup>st</sup> March, 2022
Interest on loans and advances given to related parties (Refer Note No.29)	3.94	4.01
Interest on loans and advances given to others	1.21	1.48
Other interest	13.10	13.66
Total - Interest income	18.25	19.15

## NOTE 17: COST OF MATERIALS CONSUMED

		(₹ in Crores)
Particulars	For the year ended 31 <sup>st</sup> March, 2023	For the year ended 31 <sup>st</sup> March, 2022
Raw materials at the beginning of the year	269.64	156.18
Add: Purchases	664.60	573.96
	934.24	730.14
Less: Raw material at the end of the year	(309.25)	(269.64)
Total cost of materials consumed	624.99	460.50

## NOTE 18: CHANGES IN INVENTORIES OF FINISHED GOODS AND WORK-IN-PROGRESS

		(₹ in Crores)
Particulars	For the year ended 31 <sup>st</sup> March, 2023	For the year ended 31 <sup>st</sup> March, 2022
Inventories at the beginning of the year		
Work-in progress	216.88	170.18
Finished goods	150.19	183.81
Total opening balance	367.07	353.99
Inventories at the end of the year		
Work-in progress	264.29	216.88
Finished goods	216.36	150.19
Total closing balance	480.65	367.07
Total changes in inventories of finished goods and work-in- progress	(113.58)	(13.08)

## NOTE 19: EMPLOYEE BENEFIT EXPENSE

		(₹ in Crores)
Particulars	For the year ended 31 <sup>st</sup> March, 2023	For the year ended 31 <sup>st</sup> March, 2022
(a) Salaries and wages (for gratuity benefit - Refer Note 31A)	860.48	800.15
(b) Contributions to provident and other funds (Refer Note 31B)	142.96	145.68
(c) Staff welfare expenses	31.83	35.66
Total employee benefit expense	1,035.27	981.49

## **NOTE 20: FINANCE COSTS**

		(₹ in Crores)
Particulars	For the year ended 31 <sup>st</sup> March, 2023	For the year ended 31 <sup>st</sup> March, 2022
(a) Interest on debts and borrowings	67.18	33.58
(b) Interest on lease liability	7.21	5.64
(c) Other Borrowing Cost	7.10	8.93
(d) Forex loss considered as finance cost	4.20	8.66
Total Finance costs	85.69	56.81

## NOTE 21: DEPRECIATION AND AMORTISATION EXPENSE

		(₹ in Crores)
Particulars	For the year ended 31 <sup>st</sup> March, 2023	For the year ended 31 <sup>st</sup> March, 2022
Depreciation of property, plant and equipment	171.94	165.56
Depreciation of Right of use asset	45.60	41.48
Amortisation of intangible assets and Goodwill (Refer Note 27A)	63.18	100.55
Total depreciation and amortisation expense	280.72	307.59

## **NOTE 22: OTHER EXPENSES**

	(₹ in Crores)	
Particulars	For the year ended 31 <sup>st</sup> March, 2023	For the year ended 31 <sup>st</sup> March, 2022
Consumption of stores and spare parts	4.05	1.49
Other manufacturing expenses	13.02	9.87
Power and fuel	86.91	61.99
Laboratory expenses	8.65	7.15
ETP Expenses	10.52	6.31
Rent, Rates and Taxes (Refer Note 26C)	8.76	8.49
Repairs and maintenance - Buildings	26.41	24.68
Repairs and maintenance - Machinery	74.71	59.80
Repairs and maintenance - Others	23.66	17.08
Insurance	28.11	19.34
Communication	7.88	8.42

#### NOTE 22: OTHER EXPENSES (Contd.)

		(₹ in Crores)
Particulars	For the year ended 31 <sup>st</sup> March, 2023	For the year ended 31 <sup>st</sup> March, 2022
Travelling and conveyance	21.69	11.72
Printing and stationery	4.07	4.00
Freight and forwarding	28.96	23.58
Sales commission	1.00	1.72
Business promotion	5.51	4.14
Donations and contributions	4.61	4.20
Corporate Social Responsibility Expenses (Refer note 22(a))	0.26	0.15
Legal and professional	63.69	43.81
Membership & Subscription	1.26	1.98
Office Electricity	0.66	0.59
Recruitment Expenses	7.23	6.95
Loss on Property, Plant and Equipment sold/scrapped/written off	3.57	1.93
Provision for doubtful trade and other receivables, loans and advances (net)	0.29	(5.72)
Net loss on foreign currency transactions and translation	50.43	4.16
Soil reclaimation expenses	-	4.10
Provision for Onerous Contract	18.37	20.27
Miscellaneous expenses	18.85	9.69
Royalty expenses	0.32	0.10
Total other expenses	523.46	361.98

## Note 22(a): Corporate social responsibility expenditure

		(₹ in Crores)
Particulars	For the year ended <b>31<sup>st</sup> March, 202</b> 3	For the year ended 31 <sup>st</sup> March, 2022
Amount required to be spent as per Section 135 of the Act	-	
Amount spent during the year on		
(i) Construction/acquisition of an asset	-	
(ii) On purposes other than (i) above	0.26	0.15
Total	0.26	0.15

Note: Related party transactions in relation to Corporate Social Responsibility: NIL

## The additional disclosures with regard to CSR activities:

			(₹ in Crores)
Part	iculars	FY 2022-23	FY 2021-22
. ,	The amount of shortfall at the end of the year out of the amount required to be spent by the Company during the year;	NIL	NIL
(ii)	The total of previous years' shortfall amounts;	NIL	NIL
(iii)	The reason for above shortfalls by way of a note;	NA	NA
(i∨)	The nature of CSR activities undertaken by the Company;	1. Promoting Education	1. Promoting Education
. ,	Provision is made with respect to a liability incurred by entering into a contractual obligation.	NA	NA

## NOTE 23: INCOME TAX EXPENSE

#### (a) Income tax expense

	(₹ in Crores)	
Particulars	For the year ended 31 <sup>st</sup> March, 2023	For the year ended 31 <sup>st</sup> March, 2022
Income tax expense		
Current tax		
Current tax on profits for the year	30.12	21.73
Total current tax expense	30.12	21.73
Deferred tax		
Increase in deferred tax liabilities	(54.91)	(13.31)
(Excess) / Short provisions of earlier years		(30.68)
MAT credit entitlement		
Total deferred tax expense/(benefit)	(54.91)	(43.99)
Total Income tax expense	(24.79)	(22.26)

## (b) Reconciliation of tax expense and the accounting profit multiplied by India's tax rate:

Particulars	For the year ended 31st March, 2023	For the year ended 31 <sup>st</sup> March, 2022
(Loss)/Profit before income tax expense	(54.59)	(4.25)
Enacted income tax rate in India applicable to the Company 34.944% (PY 34.944%)	(19.08)	(1.49)
Tax effect of:		
Permanent Disallowances	(0.09)	0.12
Tax effect of Remeasurement of the defined benefit plans	-	(0.01)
Foreign tax credit	-	-
Exempt Income	-	-
Profit/(Loss) of share in Associate	-	-
Deferred Tax effect on Restatements	(0.33)	(0.04)
Deferred tax assets not created on unabsorbed losses	0.77	1.47
Difference due to differential Tax rates	-	3.86
Deferred tax on stock reserve	-	3.94
Deferred tax effect from tax rate changes	-	-
Adjustment prior year tax	-	(4.95)
Tax impact due to foreign dividend income	-	-
Difference in tax rate of foreign jurisdiction and inter Company adjustments	-	1.24
R&D Tax relief	(6.74)	(3.78)
Participation deduction	(0.61)	(1.51)
(Excess)/short provisions of earlier years	-	(30.68)
Deferred tax on account of Goodwill	-	-
Tax Impact of M2M	-	8.40
Others	1.28	1.17
Income tax expense	(24.79)	(22.26)
Weighted average tax rate for the year	(45.41%)	(523.76%)

#### (c) Amounts recognised in Other Comprehensive Income

					(₹	in Crores)
Particulars	For the year ended 31 <sup>st</sup> March, 2023			For the ye	For the year ended 31 <sup>st</sup> Marc 2022	
	Before tax	Tax exp. (benefit)	Net of tax	Before tax	Tax exp. (benefit)	Net of tax
Items that will not be reclassified to profit or loss						
Remeasurement of the defined benefit plans	58.84	(7.60)	51.24	61.72	(7.29)	54.43
Equity instruments through Other Comprehensive income- net change in fair value	(15.43)	5.39	(10.04)	(395.12)	8.30	(386.82)
Items that will be reclassified to profit or loss						
Foreign exchange fluctuation in respect of cash flow hedge	(60.61)	11.71	(48.90)	(32.11)	11.22	(20.89)

#### (d) Amounts recognised directly in equity

No aggregate amounts of current and deferred tax have arisen in the reporting period which have been recognised in equity and not in Statement of Profit or Loss or Other Comprehensive Income.

(e) No deferred tax has been recognised in respect of temporary differences associated with investments in subsidiaries where the Company is in a position to control the timing of the reversal of the temporary differences and it is probable that such differences will not reverse in the foreseeable future. The temporary differences associated with such investments in subsidiaries is represented by the contribution of those investments to the Group's retained earnings.

## **NOTE 24: EARNINGS PER SHARE**

		(₹ in Crores)
Particulars	For the year ended 31 <sup>st</sup> March, 2023	For the year ended 31 <sup>st</sup> March, 2022
(a) Basic earnings per share: from Continuing operations		
Total basic earnings per share attributable to the equity holders of the Company	(1.90)	1.15
(b) Diluted earnings per share: from Continuing operations		
Total diluted earnings per share attributable to the equity holders of the Company	(1.90)	1.15

#### Reconciliations of earnings used in calculating earnings per share

		(₹ in Crores)
Particulars	For the year ended 31 <sup>st</sup> March, 2023	For the year ended 31 <sup>st</sup> March, 2022
Basic earnings per share: From continuing operations		
Profit attributable to the equity holders of the Company used in calculating basic earnings per share:	(29.80)	18.01
Diluted earnings per share: From continuing operations		
Profit attributable to the equity holders of the Company used in calculating diluted earnings per share:	(29.80)	18.01
Profit attributable to the equity holders of the Company used in calculating diluted earnings per share	(29.80)	18.01

#### Weighted average number of shares used as the denominator

Particulars	31 <sup>st</sup> March 2023 Number of shares	31 <sup>st</sup> March 2022 Number of shares
Weighted average number of equity shares used as the denominator in calculating basic earnings per share	15,67,83,095	15,67,83,095
Adjustments for calculation of diluted earnings per share:	-	-
Weighted average number of equity shares and potential equity shares used as the denominator in calculating diluted earnings per share	15,67,83,095	15,67,83,095

## NOTE 25: CONTINGENT LIABILITIES AND CONTINGENT ASSETS

			(₹ in Crores)
Pa	ticulars	As at 31 <sup>st</sup> March, 2023	As at 31 <sup>st</sup> March, 2022
a)	Labour Law claims against the Company not acknowledged as debt	1.12	3.89
b)	Outstanding guarantees furnished to the bank in respect of former subsidiaries and a joint venture Company	12.33	11.39
C)	Disputed central excise duty (including service tax) liability	29.50	28.66
d)	Disputed income tax liability including interest for various assessment years from AY 2010-11 to AY 2020-21 for which appeals are pending with Appellate authorities, out of the said amount, the Group has paid ₹ 44.49 crores (Previous year ₹ 56.01 crores) under protest.*	395.90	367.09
e)	Disputed sales tax and central sales tax liability	4.07	4.07

\*The Group has shown contingent liability of income tax amounting to ₹ 50.69 Crores as on 31st March, 2022 related to AY 2002-03 to 2009-10. Matters are pending with High Court/Supreme Court for the said Assessment Years. The Group has received favourable orders on most of the matters involved in said assessment years from CIT(A)/ITAT/ High Court. Based on the decisions of the Appellate authorities and the interpretations of other relevant provisions of the Income tax Act, 1961, the Group has been legally advised that the demand raised is likely to be either deleted or substantially reduced and accordingly no provision/contingent liabilities are considered necessary. Further, the Group has taken the same stand for the common matters from AY 2010-11 to AY 2020-21 and accordingly, no provision/contingent liabilities are considered necessary.

#### **NOTE 26: COMMITMENTS**

#### (A) Capital commitments

Capital expenditure contracted for at the end of the reporting period but not recognised as liabilities is as follows:

		(₹ in Crores)
Particulars	As at 31 <sup>st</sup> March, 2023	As at 31 <sup>st</sup> March, 2022
Property, plant and equipment	212.37	212.95
Intangible assets	4.34	6.79
Sewage Services Agreement (25 Years)	13.97	13.97
Polluted Waste Water Space Occupied Fee Agreement (25 Years)	2.18	4.94

#### Finance lease in respect of lease hold land.

The Company has entered into finance lease for land. These leases are generally for a period of 99 years. These leases can be extended for further 99 years. No part of the land has been sub leased. Except for the initial payment, there are no material annual payments for the aforesaid leases.

#### (B) Disclosures in respect of Assets acquired under finance lease agreement

The total of minimum hire installments payable for assets acquired at the Balance sheet date are as under:

		(₹ in Crores)
Particulars	As at 31st March, 2023	As at 31 <sup>st</sup> March, 2022
Commitments for minimum lease payments in relation to non- cancellable finance leases are payable as follows:		
Within one year	13.56	18.63
Later than one year but not later than five years	81.20	85.69
Later than five years	-	-
	94.76	104.32

#### (C) Disclosures in respect of Assets taken on short term lease

The Company has taken offices space on short term lease. Lease payment is recognised in Statement of Profit and Loss for the year is ₹ 2.79 Crores (PY. ₹ 3.25 Crores)

#### (D) Disclosure as per Ind AS 116

- (i) Movement in Right of use assets (Refer Note 2)
- (ii) Movement in lease liability

		(₹ in Crores)
Particulars	As at 31 <sup>st</sup> March, 2023	As at 31⁵t March, 2022
Opening balance	304.78	315.67
Additions	4.20	50.95
Interest charged during the year	3.70	6.73
Repayment	(50.93)	(86.87)
Translation adjustment	27.83	18.30
Closing balance	289.58	304.78

#### (iii) Lease payment to be made in

		(₹ in Crores)
Particulars	As at 31⁵t March, 2023	As at 31 <sup>st</sup> March, 2022
Within one year	47.09	42.27
Later than one year but not later than five years	188.71	170.71
Later than five years	53.78	91.80
	289.58	304.78

#### NOTE 27 A: Merger of Dishman Pharmaceuticals and Chemicals Ltd with the Company

The amalgamation held between Dishman Pharmaceuticals and Chemical Limited and Dishman Care Limited into Dishman Carbogen Amcis Limited accounted in the year 2016-17 under the "Purchase Method" as per the then prevailing Accounting Standard 14 – Accounting for Amalgamations, as referred to in the Scheme of Amalgamation approved by the Hon'ble High Court, Gujarat, which is different from Ind AS 103 "Business Combinations". The excess of consideration payable over net assets acquired had been recorded as goodwill amounting to ₹ 1,326.86 Crores, represented by underlying intangible assets acquired on amalgamation and was being amortized over the period of 15 years from the Appointed Date i.e. 1st January, 2015.

Had the goodwill not been amortized as required under Ind AS 103, the Depreciation and Amortization expense for the year ended 31<sup>st</sup> March, 2023 would have been lower by ₹ 45.71 Crores (Previous year ₹ 88.45 Crores) and the Loss Before Tax for the year ended 31<sup>st</sup> March, 2023 have been lower by an equivalent amount.

During the year, Board of Directors has re-assessed the life of goodwill with the power confirmed by Honorable High Court through scheme, considering the benefits to be available to the Company going forward, and accordingly has decided to amortize the carrying value of ₹ 685.58 Crores over a revised life of 15 years starting from 1<sup>st</sup> April, 2022. Had the useful life of the Goodwill not been revised by the Board of Directors, the Depreciation and Amortization expense for the year ended 31<sup>st</sup> March, 2023 would have been higher by ₹ 42.75 Crores and profit before tax year ended 31<sup>st</sup> March, 2023 would have been lower by equivalent amount.

# **NOTE 27** B: Amalgamation of wholly owned subsidiaries Invisible Biotech Limited (IBL), Dishman IT Xcellence Pvt. Ltd. (DIXPL) and Dishman Engineering Xcellence Pvt. Ltd. (DEXPL) With Visible Investment Private Limited (VIPL)

During the previous year, the Hon'ble National Company Law Tribunal ('NCLT), Ahmedabad Bench approved scheme of arrangement in the nature of amalgamation of wholly owned subsidiaries and step-down wholly owned subsidiary of the Company viz., Invisible Biotech Limited, Dishman IT Xellence Private Limited and Dishman Engineering Xellence Private Limited (collectively referred to as 'Transferor Companies') with Visible Investment Private Limited ('Transferee Company') on 28<sup>th</sup> March 2022. The order was filed with the Registrar of Companies on 29<sup>th</sup> March 2022, being the effective date of amalgamation.

The consideration under the scheme was fixed as 1:1 i.e., shareholder of the Transferor Companies received 1 (one) equity share of Transferee Company for every 1 (one) equity share held in Transferor Companies. Consequent upon scheme of amalgamation, Visible Investment Private Limited issued 2,02,14,800 fully paid-up equity shares of INR 20.21 Crores to Dishman Carbogen Amcis Limited. Pursuant to the same, the company had selected a option to measure this investments at Fair value through Other Comprehensive Income as per the option available in Ind AS 27 - Separate Financial Statement. Accordingly, the remeasurement loss in this regard of INR 371.36 Crores was shown under Other Comprehensive Income. This restructuring does not impact the Company's profit after tax for the previous year.

#### **NOTE 28: INTERESTS IN OTHER ENTITIES**

#### (a) Subsidiaries

The group's subsidiaries at 31<sup>st</sup> March, 2023 are set out below. Unless otherwise stated, they have share capital consisting solely of equity shares that are held directly by the group, and the proportion of ownership interests held equals the voting rights held by the group. The country of incorporation or registration is also their principal place of business.

Name of Entity	Place of Business/ Country of Incorporation	Ownership Interest Held by the Group	Ownership Interest held by Non-Controlling Interests
		31 <sup>st</sup> March, 2023	31 <sup>st</sup> March, 2023
Subsidiaries		%	%
Dishman Carbogen Amcis (Europe) Ltd.	UK	100%	0%
Dishman USA. Inc.	USA	100%	0%
Dishman Carbogen Amcis Technology AG	Switzerland	100%	0%
Dishman International Trade (Shanghai) Co. Ltd.	China	100%	0%
Shanghai Yiqian International Trade Co. Ltd. *	China	100%	0%

#### NOTE 28: INTERESTS IN OTHER ENTITIES (Contd.)

#### (a) Subsidiaries

The group's subsidiaries at 31<sup>st</sup> March, 2023 are set out below. Unless otherwise stated, they have share capital consisting solely of equity shares that are held directly by the group, and the proportion of ownership interests held equals the voting rights held by the group. The country of incorporation or registration is also their principal place of business.

Name of Entity	Place of Business/ Country of Incorporation	Ownership Interest Held by the Group	Ownership Interest held by Non-Controlling Interests	
		31 <sup>st</sup> March, 2023	31 <sup>st</sup> March, 2023	
CARBOGEN AMCIS Holding AG	Switzerland	100%	0%	
CARBOGEN AMCIS Innovations AG ^	Switzerland	100%	0%	
CARBOGEN AMCIS Specialities AG ^	Switzerland	100%	0%	
CARBOGEN AMCIS (Shanghai) Co. Ltd. **	China	100%	0%	
CARBOGEN AMCIS Ltd. **	UK	100%	0%	
CARBOGEN AMCIS AG **	Switzerland	100%	0%	
CARBOGEN AMCIS SAS **	France	100%	0%	
Dishman Carbogen Amcis (Japan) Ltd.**	Japan	100%	0%	
CARBOGEN AMCIS B.V. &	Holland	100%	0%	
Dishman Carbogen Amcis (Singapore) Pte Ltd. \$	Singapore	100%	0%	
Dishman Carbogen Amcis AG @	Switzerland	100%	0%	
Dishman Biotech Ltd.	India	100%	0%	
CARBOGEN AMCIS Real Estate SAS**	France	100%	0%	
Visible Investment Private Limited	India	100%	0%	

<sup>\$</sup> Through Dishman Carbogen Amcis (Europe) Ltd.

^ Through CARBOGEN AMCIS Holding AG.

\* Through Dishman International Trade (Shanghai) Co. Ltd.

\*\* Through CARBOGEN AMCIS Innovations AG.

<sup>&</sup> Through CARBOGEN AMCIS Specialities AG.

<sup>@</sup> Though Dishman Carbogen Amcis (Singapore) Pte. Ltd.

## NOTE 29: RELATED PARTY DISCLOSURE AS PER IND AS 24 RELATED PARTY DISCLOSURE

Description of relationship	Name of the related party
Holding Company	Adimans Technologies LLP
Key Management Personnel (KMP) - Non Executive Director	Mr. Janmejay R.Vyas
Key Management Personnel (KMP)- Executive Director	Mrs. Deohooti J.Vyas
Key Management Personnel (KMP)- Executive Director	Mr. Arpit J.Vyas
Key Management Personnel (KMP) - Non Executive Director	Mr. Sanjay S. Majmudar
Key Management Personnel (KMP) - Non Executive Director	Mr. Ashok C. Gandhi
Key Management Personnel (KMP) - Non Executive Director	Mr. Subir Kumar Das
Key Management Personnel (KMP) - Non Executive Director	Mr. Rajendra S. Shah

#### NOTE 29: RELATED PARTY DISCLOSURE AS PER IND AS 24 RELATED PARTY DISCLOSURE

a) Details of related parties: (Contd.)	
Key Management Personnel (KMP) - Non Executive Director	Ms. Maitri K. Mehta
Key Management Personnel (KMP) - Global CFO	Mr. Harshil R. Dalal
Key Management Personnel (KMP) - Company Secretary and Compliance Officer	Ms. Shrima G. Dave
Relative of Key Management Personnel	Ms. Aditi J Vyas
Relative of Key Management Personnel	Ms. Mansi J Vyas
Relative of Key Management Personnel	Mrs. Saloni A. Vyas
Relative of Key Management Personnel	Mrs. Pankti H. Dalal
Relative of Key Management Personnel	Mr. Nikunj A. Desai*(w.e.f. 1st December, 2021)
Key Management Personnel is Karta	Mr. J. R.Vyas HUF
Key Management Personnel is Karta	Mr. Harshil R. Dalal HUF
Entity in which KMP can exercise significant influence	B. R. Laboratories Ltd.*
Entity in which KMP can exercise significant influence	Azafran Innovacion Ltd.*
Entity in which KMP can exercise significant influence	Leon Hospitality Pvt. Ltd.*
Entity in which KMP can exercise significant influence	Aham Brahamasmi Entertainment Pvt. Ltd.*
Entity in which KMP can exercise significant influence	Dishman Infrastructure Ltd.*
Entity in which KMP can exercise significant influence	Azafran Ventures Pvt. Ltd.*
Entity in which KMP can exercise significant influence	Creciente Direct Pvt. Ltd.* (w.e.f. ] <sup>st</sup> December, 2021)
Entity in which KMP can exercise significant influence	Dishman Foundation*
Entity in which Relatives of KMP can exercise significant influence	Discus IT Pvt. Ltd.*
Entity in which Relatives of KMP can exercise significant influence	Discus Business Services LLP*

\* Only where transactions have taken place.

## b) Details of related party transactions for the year ended on 31<sup>st</sup> March, 2023 and balances outstanding as at 31<sup>st</sup> March, 2023:

					(₹ in Crores)
Particulars	Holding Company	КМР	Relatives of KMP	Entities in which KMP/relatives of KMP have significant influence	Total
Purchase of goods		-	-	0.01	0.01
	-	-	-	(0.06)	(0.06)
Sale of goods/services		-	-	0.08	0.08
	-	-	-	(0.03)	(0.03)
Rendering of services	0.01	-	-	0.08	0.09
	(0.01)	-	-	(0.08)	(0.08)
Receiving of services	0.02	1.19	0.11	11.12	12.45
	-	(2.09)	(0.10)	(3.84)	(6.04)

## b) Details of related party transactions for the year ended on 31<sup>st</sup> March, 2023 and balances outstanding as at 31<sup>st</sup> March, 2023: (Contd.)

				( -	₹ in Crores)
Particulars	Holding Company	КМР	Relatives of KMP	Entities in which KMP/relatives of KMP have significant influence	Total
Investment*			-	55.91	55.91
		-	-		-
Interest income		-	-	3.94	3.94
	-	-	-	(4.01)	(4.01)
Loans given/(repaid), net#	-	(0.28)	-	(38.00)*	(38.28)
	-	-	-	(-1.41)	(-1.41)
Post retirement benefit	-	-	-	-	-
	_	(2.00)	-		(2.00)
Remuneration	_	8.98	2.69		11.67
	-	(12.49)	(2.49)		(14.98)
Sitting fees to Non Executive	-	0.12	-		0.12
Directors	_	(0.13)	-		(0.13)
Commission to Non Executive	-	0.52	-		0.52
Directors	_	(0.52)	-		(0.52)
Lease Advance Given	_	-	-	6.08	6.08
	_	-	-	(3.01)	(3.01)
Donation		-			-
		-	-	(0.07)	(0.07)
Trade advances received back		-	-		-
		-		(-6.54)	(-6.54)

					(₹ in Crores)
Particulars	Holding Company	КМР	Relatives of KMP	Entities in which KMP/relatives of KMP have significant influence	Total
Balances outstanding at the end of the year					
Trade receivables	0.00	-	-	5.39	5.39
		-		(0.34)	(0.34)
Advances received		-	0.47	1.42	1.89
		-	(0.38)	(1.03)	(1.41)
Loans and advances given (Including interest receivable)		1.19		46.74	47.93
		-	-	(97.38)	(97.38)
Lease Advances		-	-	19.68	19.68
		-	=	(13.60)	(13.60)
Trade payables	0.02	0.08	0.10	0.18	0.38
	(1.90)	(0.08)	(0.09)	(0.74)	(2.81)

<sup>#</sup> The Loans to related parties is presented net of repayment due to multiple transactions.

\* Conversion of Loan including accrued interest into Investment, No cash impact as no cash consideration exchanged.

Market Linked Debentures issued by Dishman Carbogen Amcis Limited have been securitized by property belonging to Dishman Infrastructure Limited.

#### **NOTE 30: CAPITAL MANAGEMENT**

For the purpose of the group's capital management, capital includes issued equity capital and all other equity reserves attributable to the equity holders of the group. The primary objective of the group's capital management is to safeguard the group's ability to remain as a going concern and maximise the shareholder value.

The group manages its capital structure and makes adjustments in light of changes in economic conditions, annual operating plans and long term and other strategic investment plans. In order to maintain or adjust the capital structure, the group may adjust the amount of dividends paid to shareholders or return capital to shareholders.

The group's goal is to continue to be able to return excess liquidity to shareholders by continuing to distribute annual dividends in future periods. The amount of future dividends of equity shares will be balanced with efforts to continue to maintain an adequate liquidity status.

The group monitors capital using a ratio of 'adjusted net debt' to 'equity'. For this purpose, adjusted net debt is defined as total liabilities, comprising interest-bearing loans and borrowings less cash and cash equivalents and Investment in Marketable instruments. Equity comprises all components of equity including share premium and all other equity reserves attributable to the equity share holders.

The group's adjusted net debt to equity ratio at 31st March, 2023 and 31st March, 2022 was as follows:

		(₹ in Crores)
Particulars	As at 31 <sup>st</sup> March, 2023	As at 31 <sup>st</sup> March, 2022
Borrowings		
Long term and Short term borrowings	1,824.51	1,420.79
Less: cash and cash equivalents including bank balances	(189.17)	(172.09)
Less: Investment in Marketable instruments	(176.97)	(292.53)

		(₹ in Crores)
Particulars	As at 31 <sup>st</sup> March, 2023	As at 31st March, 2022
Adjusted net debt	1,458.37	956.17
Total Equity	5,809.67	5,548.94
Net equity	5,809.67	5,548.94
Adjusted net debt to equity ratio	0.25	0.17

In order to achieve this overall objective, the group's capital management, amongst other things, aims to ensure that it meets financial covenants attached to the interest-bearing loans and borrowings that define capital structure requirements. There have been no breaches in the financial covenants of any interest-bearing loans and borrowings in the current period.

No changes were made in the objectives, policies or processes for managing capital of the group during the current year.

### NOTE 31 (A): EMPLOYEE BENEFITS IN RESPECT OF HOLDING COMPANY

The Company has an obligation towards gratuity, a defined benefit obligation. The benefits are governed by the Payment of Gratuity Act, 1972. The Company makes lumpsum payment to vested employees an amount based on 15 days last drawn basic salary including dearness allowance (if any) for each completed year of service or part thereof in excess of six months. Vesting occurs upon completion of five years of service.

The most recent actuarial valuation of the defined benefit obligation was carried out at the balance sheet date. The present value of the defined benefit obligations and the related current service cost and past service cost were measured using the Projected Unit Credit Method.

Based on the actuarial valuation obtained in this respect, the following table sets out the details of the employee benefit obligation as at balance sheet date:

a) [	Defined benefit plans	For the year ended	(₹ in Crores) For the year ended
		31 <sup>st</sup> March, 2023	31 <sup>st</sup> March, 2022
		Gratuity (Non-funded)	Gratuity (Non-funded)
I	Expenses recognised in statement of profit and loss during the year		
1	Current Service Cost	1.03	0.90
2	Past Service Cost	-	-
3	Interest cost	0.50	0.46
	Total Expenses	1.53	1.36
П	Expenses recognised in OCI		
1	Actuarial changes arising from changes in demographic assumptions	-	(0.42)
2	Actuarial changes arising from changes in financial assumptions	(0.33)	(0.22)
3	Actuarial changes arising from changes in experience adjustments	(0.17)	0.49
	Total Expenses	(0.50)	(0.15)
ш	Net Asset/(Liability) recognised as at balance sheet date		
1	Present value of defined benefit obligation	7.66	7.68
2	Net (Asset)/Liability - Current	1.02	0.71
	Net (Asset)/Liability - Non-Current	6.64	6.97
IV	Reconciliation of Net (Asset)/Liability recognised as at balance sheet date		
1	Defined benefit obligation at the beginning of the year	7.68	7.57
2	Current Service Cost	1.03	0.90
3	Past Service Cost	-	
4	Interest cost	0.50	0.46
5	Actuarial loss/(gain) due to change in financial assumptions	(0.33)	(0.22)
6	Actuarial loss/(gain) due to change in demographic assumption	-	(0.42)
7	Actuarial loss/(gain) due to experience adjustments	(0.17)	0.49
8	Benefit paid	(1.05)	(1.11)
	Net (asset)/liability at the end of the year	7.66	7.68
V	Maturity profile of defined benefit obligation		
1	Within the next 12 months (next annual reporting period)	1.02	0.71
2	Between 2 and 5 years	2.32	3.33
3	Between 6 and 10 years	4.32	3.64

(₹ in Crores)

a) D	Defined benefit plans	For the year ended 31 <sup>st</sup> March, 2023	For the year ended 31 <sup>st</sup> March, 2022
		Gratuity (Non-funded)	Gratuity (Non-funded)
VI	Quantitative sensitivity analysis for significant assumptions is as below		
1	Increase/(decrease) on present value of defined benefit obligation at the end of the year		
	(i) 0.5% increase in discount rate	(0.28)	(0.30)
	(ii) 0.5% decrease in discount rate	0.30	0.31
	(iii) 0.5% increase in rate of salary increase	0.31	0.32
	(iv) 0.5% decrease in rate of salary increase	(0.29)	(0.31)
	(v) 10% increase in employee turnover rate	0.06	0.05
	(vi) 10% decrease in employee turnover rate	(0.06)	(0.06)
2	Sensitivity analysis method		
	while keeping all the other parameters unchanged. Sensitivity analysis fails to focus on the interrelationship between underlying parameters. Hence, the results may vary if two or more variables are changed simultaneously. The method used does not indicate anything about the likelihood of change in any parameter and the extent of the change if any.		
VII	Actuarial Assumptions	As at 31 <sup>st</sup> March, 2023	As at 31 <sup>st</sup> March, 2022
1	Discount rate	7.45% p.a	6.90% p.a
2	Expected rate of salary increase	3.00% p.a	3.00% p.a
3	Attrition rate		
	Age Band		
	25 & Below	15.00% p.a	15.00% p.a
	26 to 35	12.00% p.a	12.00% p.a
	36 to 45	3.00% p.a	3.00% p.a
	46 to 55	3.00% p.a	3.00% p.a
	56 & above	3.00% p.a	3.00% p.a
4	Mortality	Indian Assured Lives Mortality (2012-14) Ultimate	Indian Assured Lives Mortality (2012-14) Ultimate

### Notes:

- a) Amount recognised as an expense in the Statement of Profit and Loss and included in Note 19 under "Salaries and wages": Gratuity ₹ 1.52 Crores (Previous year ₹ 2.86 Crores) and Leave encashment (₹ 0.29) Crores (Previous year ₹ 0.94 Crores)
- b) The estimates of future salary increases considered in the actuarial valuation take account of inflation, seniority, promotion and other relevant factors, such as supply and demand in the employment market.

### b) Defined contribution plan

The Company makes contributions towards provident fund and super annuation fund which are in the nature of defined contribution post employment benefit plans. Under the plan, the Company is required to contribute a specified percentage of payroll cost to fund the benefits. Amount recognised as an expense in the Statement of Profit and Loss - included in Note 19 - "Contribution to provident and other funds" ₹ 2.34 Crores (Previous Year - ₹ 2.09 Crores). The contributions payable to these plans by the Company are at rates specified in the rules of the schemes.

### NOTE 31 (B): EMPLOYEE BENEFITS PLAN

### a) Defined Benefit Plan of CARBOGEN AMCIS AG and CARBOGEN AMCIS Innovations AG

(i) Pension Plan

Def	ined benefit plans	For the year ended 31 <sup>st</sup> March, 2023	For the year ended 31 <sup>st</sup> March, 2022
		Pension Plan	Pension Plan
I	Expenses recognised in statement of profit and loss during the year:		
1	Current Service Cost (including administration cost)	4.80	5.64
2	Interest cost	0.24	0.08
	Total Expenses	5.04	5.72
II	Expenses/(Income) recognised in OCI		
1	Actuarial changes arising from changes in demographicassumptions	-	
2	Actuarial changes arising from changes in financialassumptions	(9.24)	(19.57)
3	Actuarial changes arising from changes in experience adjustments	(0.50)	10.97
3	Actuarial changes arising from changes in demographic assumptions	-	(2.13)
4	Return on plan assets excluding interest income	2.02	2.27
	Total Expenses/(Income)	(7.72)	(8.44)
111	Net Asset/(Liability) recognised as at balance sheet date:		
1	Present value of defined benefit obligation	111.83	114.00
2	Fair value of Plan asset	105.23	95.39
3	Net Asset/(Liability) - Current	-	
4	Net Asset/(Liability) - Non-Current	(6.60)	(18.61)
IV	Reconciliation of Defined Benefit Obligation recognised as at balance sheet date:		
1	Defined benefit Obligation at beginning of the year	114.00	114.81
2	Current Service Cost	4.55	5.58
3	Past Service Cost	-	-
4	Interest cost	0.24	0.08
5	Contributions by plan participants	3.37	3.10
6	Administration cost (excl. cost for managing plan assets)	0.25	0.06
7	Actuarial loss/(gain)	(9.74)	(10.72)
8	_Benefit paid	(0.84)	1.09
9	Others (pensioners staying with AXA)	-	-
10	Net asset/(liability) at the end of the year	111.83	114.00
V	Reconciliation of fair value of plan assets:		
1	Fair value of plan assets at the beginning of the year	95.39	84.20
2	Interest income on plan assets	0.24	0.08
3	Contributions by the employer	5.05	4.65
4	Contributions by plan participants	3.37	3.10
5	Benefits (paid)/deposited	(0.84)	1.09

### (i) Pension Plan (Contd.)

Defi	ned benefit plans	For the year ended 31 <sup>st</sup> March, 2023	For the year ended 31 <sup>st</sup> March, 2022
		Pension Plan	Pension Plan
6	Return on plan assets excl. interest income	2.02	2.27
7	Others (pensioners staying with AXA)	-	-
8	Fair value of plan assets at the end of the year	105.23	95.39
VI	The major categories of plan assets as a percentage of the fair value of total plan assets are as follows:		
	Others - 100%	105.23	95.39
	Total	105.23	95.39
<b>/</b> 11	Maturity profile of defined benefit obligation		
	Weighted average duration of defined benefit obligation in years	18.60	18.60
2	Weighted average duration of dbo in years for active members	18.50	18.50
3	Weighted average duration of dbo in years for pensioners	21.00	21.00
VIII	Quantitative sensitivity analysis for significant assumptions is as below:		
]	Increase/(decrease) on present value of defined benefit obligation at the end of the year		
	(i) 0.25% increase in discount rate	3.41	4.32
	(ii) 0.25% decrease in discount rate	(4.23)	(4.62)
	(iii) 0.25% increase in interest rate	(1.43)	(1.57)
	(iv) 0.25% decrease in interest rate	1.41	1.56
	(v) 0.25% increase in rate of salary increase	(1.16)	(1.48)
	(vi) 0.25% decrease in rate of salary increase	1.16	1.47
	(vii) 1 year increase in life expectancy	(1.68)	(1.73)
	(viii) 1 year decrease in life expectancy	1.64	1.69
2	Sensitivity analysis method		
	Sensitivity analysis is performed by varying a single parameter while keeping all the other parameters unchanged. Sensitivity analysis fails to focus on the interrelationship between underlying parameters. Hence, the results may vary if two or more variables are changed simultaneously. The method used does not indicate anything about the likelihood of change in any parameter and the extent of the change if any.		
X	Actuarial Assumptions:	As at 31 <sup>st</sup> March, 2023	As at 31 <sup>st</sup> March, 2022
	Discount rate	1.25%	0.15%
2	Mortality decrement	BVG 2020 GT	BVG 2020 GT
3	Disability decrement	85% of BVG 2020	85% of BVG 2020
, +	Expected benefit increase	0%	0%
5	Long-term interest on retirement accounts	1.00%	0.60%
5	Expected rate of salary increase		
	Age 25 – 29	2.00%	2.00%
	Age 30 – 34	2.00%	2.00%
	Age 35 – 39 Age 40 – 44	1.50%	1.50% 1.50%
	Age 40 – 44 Age 45 – 49	1.50% 1.50%	1.50%
	Age 50 – 54	1.50%	1.50%
	Age 55 – 65	1.00%	1.00%

### (i) Pension Plan (Contd.)

				(CHF	in Million)
Def	ined benefit plans		ear ended Irch, 2023	-	ear ended arch, 2022
		Per	sion Plan	Per	nsion Plan
7	Attrition rate				
		Men	Women	Men	Women
	Age 25 – 29	20.00%	18.00%	20.00%	18.00%
	Age 30 – 34	15.00%	14.00%	15.00%	14.00%
	Age 35 – 39	11.00%	11.00%	11.00%	11.00%
	Age 40 – 44	8.00%	8.00%	8.00%	8.00%
	Age 45 – 49	6.00%	7.00%	6.00%	7.00%
	Age 50 – 54	4.00%	5.00%	4.00%	5.00%
	Age 55 – 59	2.00%	2.00%	2.00%	2.00%
	Age 60 – 65	1.00%	1.00%	1.00%	1.00%
8	Retirement probabilities	Men	Women	Men	Women
	Age 64	-	100%	-	100%
	Age 65	100%	-	100	-

### (ii) Jubilee Plan

			(CHF in Million)
Def	ined benefit plans	For the year ended 31 <sup>st</sup> March, 2023	For the year ended 31 <sup>st</sup> March, 2022
		Jubilee Plan	Jubilee Plan
I	Expenses recognised in statement of profit and loss during the year:		
1	Current Service Cost	0.66	0.48
2	Interest cost	0.06	0.01
	Total Expenses	0.72	0.49
П	Expenses recognised in OCI		
1	Actuarial changes arising from changes in financial assumptions	(0.11)	0.51
2	Actuarial changes arising from changes in demogr. assumptions	-	(0.52)
3	Actuarial changes arising from changes in experience adjustments	(0.13)	0.85
	Total Expenses	(0.24)	0.84
Ш	Net Asset/(Liability) recognised as at balance sheet date:		
1	Present value of defined benefit obligation	4.81	4.53
2	Net Asset/(Liability) - Current	-	
	Net Asset/(Liability) - Non-Current	4.81	4.53
IV	Reconciliation of Net Asset/(Liability) recognised as at balance sheet date:		
1	Defined benefit Obligation at beginning of the year	4.53	3.64
2	Current Service Cost	0.66	0.48
3	Interest cost	0.06	0.01
4	Contributions by plan participants	0.05	0.01
5	Administration cost (excl. cost for managing plan assets)		
6	Actuarial loss/(gain)	(0.24)	0.84
7	Benefits (paid)/deposited	(0.25)	(0.45)
8	Net asset/(liability) at the end of the year	4.81	4.53
V	Maturity profile of defined benefit obligation		
1	Weighted average duration of defined benefit obligation in years	6.80	6.80

328

### (ii) Jubilee Plan (Contd.)

	ined benefit plans		ear ended arch, 2023		ear ended Irch, 2022
		Ju	bilee Plan	Ju	bilee Plan
VI	Quantitative sensitivity analysis for significant assumptions is as below:				
1	Increase/(decrease) on present value of defined benefit obligation at the end of the year				
	(i) 0.25% increase in discount rate		(0.07)		(0.07)
	(ii) 0.25% decrease in discount rate		0.07		0.07
	(iii) 0.25% increase in rate of salary increase		0.07		0.07
	(iv) 0.25% decrease in rate of salary increase		(0.07)		(0.07)
	(v) 1 year increase in life expectancy		(0.69)		(0.52)
	(vi) 1 year decrease in life expectancy		(0.70)		(0.52)
2	Sensitivity analysis method				
	Sensitivity analysis is performed by varying a single parameter while keeping all the other parameters unchanged. Sensitivity analysis fails to focus on the interrelationship between underlying parameters. Hence, the results may vary if two or more variables are changed simultaneously. The method used does not indicate anything about the likelihood of change in any parameter and the extent of the change if any.				
VII	Actuarial Assumptions:	31 <sup>st</sup> Ma	As at arch, 2023	31 <sup>st</sup> Ma	As at arch, 2022
1	Discount rate		0.15%		0.15%
2	Mortality decrement	BV	G 2020 GT	BV	G 2020 GT
3	Disability decrement		BVG 2020		BVG 2020
4	Expected benefit increase		0%		0%
5	Long-term interest on retirement accounts		0.60%		0.60%
6	Expected rate of salary increase				
	"Age 25 – 29		2.00%		2.00%
	Age30 – 34		2.00%		2.00%
	Age 35 – 39 Age 40 – 44		1.50% 1.50%		1.50% 1.50%
	8				1.50%
	Age 45 – 49 Age 50 – 54		1.50% 1.50%		1.50% 1.50%
	Age 45 – 49		1.50%		
7	Age 45 – 49 Age 50 – 54		1.50% 1.50% 1.00%		1.50% 1.00%
7	Age 45 – 49 Age 50 – 54 Age 55 – 65 Attrition rate Age 25 – 29 Age 30 – 34 Age 35 – 39 Age 40 – 44 Age 45 – 49 Age 50 – 54	Men 20.00% 15.00% 11.00% 8.00% 6.00% 4.00% 2.00%	1.50% 1.50% 1.00% Women 18.00% 14.00% 11.00% 8.00% 7.00% 5.00%	Men 20.00% 15.00% 11.00% 8.00% 6.00% 4.00% 2.00%	1.50% 1.00% Women 18.00% 14.00% 11.00% 8.00% 7.00% 5.00%
7	Age 45 – 49 Age 50 – 54 Age 55 – 65 Attrition rate Age 25 – 29 Age 30 – 34 Age 35 – 39 Age 40 – 44 Age 45 – 49	20.00% 15.00% 11.00% 8.00% 6.00%	1.50% 1.50% 1.00% Women 18.00% 14.00% 11.00% 8.00% 7.00%	20.00% 15.00% 11.00% 8.00% 6.00%	1.50% 1.00% Women 18.00% 14.00% 11.00% 8.00% 7.00%
7	Age 45 – 49 Age 50 – 54 Age 55 – 65 Attrition rate Age 25 – 29 Age 30 – 34 Age 35 – 39 Age 40 – 44 Age 45 – 49 Age 50 – 54 Age 55 – 59	20.00% 15.00% 11.00% 8.00% 6.00% 4.00% 2.00%	1.50% 1.50% 1.00% Women 18.00% 14.00% 14.00% 11.00% 8.00% 7.00% 5.00% 2.00%	20.00% 15.00% 11.00% 8.00% 6.00% 4.00% 2.00%	1.50% 1.00% Women 18.00% 14.00% 11.00% 8.00% 7.00% 5.00% 2.00%

-

- 1 The Discount rate is based on the prevailing market yields of Swiss Bonds as at the Balance Sheet date for the estimated terms of the obligations.
- 2 Salary Escalation Rate: The estimates of future salary increases considered takes into account the inflation, seniority, promotion and other relevant factors.
- 3 Carbogen Amcis AG has taken an insurance for covering all risks arising from the pension plan for its employees from AXA Life Insurance Co. Ltd.

# b) Defined Contribution Pension Scheme (In respect of Carbogen Amcis SAS, Carbogen Amcis Ltd., UK and CARBOGEN AMCIS B.V.)

During the year, the group operated a defined contribution pension scheme. The assets of the scheme are held separately from those of the Group in an independently administered fund. The pension cost charge represents contributions payable by the group to the fund and amounted to ₹ 8.77 Crores (Previous Year: ₹ 6.34 Crores) and the outstanding pension liability as at 3<sup>1st</sup> March 2023 is ₹ 3.67 Crores (Previous Year: ₹ 4.86 Crores).

### **NOTE 32: SEGMENT REPORTING**

Group is required to disclose segment information based on the 'management approach' as defined in Ind AS 108-Operating Segments, which is how the Chief Operating Decision Maker (CODM) evaluates the Group's performance and allocates resources based on the analysis of the various performance indicators. CODM reviews the results of the Group engaged in the business of Contract Research and Manufacturing Services (CRAMS), quats, specialty chemicals, Vitamins D3 and its analogues, cholesterols, disinfectants etc. Accordingly, Group as a whole is a single segment. The information as required under Ind AS 108 is available directly from the financial statements, hence no separate disclosure has been made.

**NOTE 33: FAIR VALUE MEASUREMENTS** 

# A. Accounting classification and fair values

The following table shows the carrying amounts and fair values of financial assets and financial liabilities, including their levels in the fair value hierarchy. It does not include fair value if the carrying amount is a reasonable approximation of fair value.

																(₹ in	(국 in Crores)
Financial Assets and Liabilities as at	Ca	Carrying value		Rout	ed through	<b>Routed through Profit and Loss</b>	oss		<b>Routed through OCI</b>	Dugh OCI		Ŭ	Carried at amortised cost	ortised cost		Total	Total
31st March, 2023	Non	Current	Total	Level 1	Level 2	Level 3	Total	Level 1	Level 2	Level 3	Total	Level 1	Level 2	Level 3	Total	Amount	Fair
	Current																Value
Financial Assets																	
Investments								-									
- Equity instruments	67.99		67.99		•	•	•	0.02	•	55.44	55.46		1	12.53	12.53	67.99	67.99
- Fixed deposit	•	101.48	101.48	•	•	•	•	•	•	•	•			101.48	101.48	101.48	101.48
- Mutual Fund/Debt Instruments	4.11	75.49	79.60	75.49	•		75.49	•						4.11	4.11	79.60	79.41
Loans	47.39	3.38	50.77	1							1			50.77	50.77	50.77	50.77
Trade receivable		589.91	589.91	1							1			589.91	589.91	589.91	589.91
Cash and Cash equivalents	1	131.79	131.79	1	1	T	1	1	1	1	1	1	1	131.79	131.79	131.79	131.79
Other Bank Balance	1	57.38	57.38	1	1	T.	1		1	1				57.38	57.38	57.38	57.38
Other Financial Assets	22.76	6.21	28.97	1			1	•		1	1			28.97	28.97	28.97	28.97
Total	142.25	965.64	1,107.89	75.49			75.49	0.02		55.44	55.46		1	976.94	976.94	1,107.89	1,107.70
Financial Liabilities																	
Borrowings	1,046.65	777.86	1,824.51	1	•	•	1	•	•	1				1,824.51	1,824.51	1,824.51	1,824.51
Lease liability	323.70	60.64	384.34	1		1	1			1				384.34	384.34	384.34	384.34
Trade Payables	1	219.73	219.73	1	1	T.	1			1			1	219.73	219.73	219.73	219.73
Derivative financial liabilities		30.87	30.87											30.87	30.87	30.87	30.87
Other Financial Liabilities	1	152.35	152.35	1	1			1						152.35	152.35	152.35	152.35
Total	1,370.35	1,241.45	2,611.80	1	1	•	1				1	1	1	2,611.80	2,611.80	2,611.80	2,611.80

																₹)	(국 in Crores)
Financial Assets and Liabilities as at	ö	Carrying value		Rout	ed through	<b>Routed through Profit and Loss</b>	oss.		Routed through OCI	ugh oci		0	Carried at amortised cost	ortised cost		Total	Total
31ªt March, 2022	Non Current	Current	Total	Level 1	Level 2	Level 3	Total	Level 1	Level 2	Level 3	Total	Level 1	Level 2	Level 3	Total	Amount	Fair Value
Financial Assets																	
Investments																	
- Equity instruments	27.52		27.52			1	,   , 	10.0		27.51	27.52		-		1	27.52	27.52
- Fixed deposit		71.35	71.35								1	1		71.35	71.35	71.35	71.35
- Mutual Fund/Debt Instruments	4.30	221.19	225.49	221.19		' 	221.19							4.30	4.30	225.49	224.23
Loans	43.50	42.94	86.44			1		1				ı		86.44	86.44	86.44	86.44
Trade receivable	1	473.42	473.42				·	1				1	.	473.42	473.42	473.42	473.42
Cash and Cash equivalents	1	110.24	110.24			1								110.24	110.24	110.24	110.24
Other Bank Balance	-	61.85	61.85					1			1	1	-	61.85	61.85	61.85	61.85
Other Financial Assets	27.77	32.72	60.49						25.38		25.38			35.11	35.11	60.49	60.49
Total	103.09	1,013.71	1,116.80	221.19	'	'	221.19	0.01	25.38	27.51	52.90	'	'	842.71	842.71	1,116.80	1,115.54
Financial Liabilities																	
Borrowings	761.96	658.83	1,420.79	1		ı	1	1		1	1	1		1,420.79	1,420.79	1,420.79	1,420.79
Lease liability	348.20	60.90	409.10	I	I	I	I	I	I	1	1	I		409.10	409.10	409.10	409.10
Trade Payables	-	193.37	193.37					1			1	1		193.37	193.37	193.37	193.37
Derivative financial liabilities											1	1					
Other Financial Liabilities	1	123.91	123.91	1	ı	1	1	,	1	1	ı	1	1	123.91	123.91	123.91	123.91
Total	1,110.16	1,037.01	2,147.17	I	I	I	I	ı		•	I	ı		2,147.17	2,147.17	2,147.17	2,147.17

č t

### B. Measurement of fair value

The fair values of the financial assets and liabilities are included at the amount at which the instrument could be exchanged in a current transaction between willing parties, other than in a forced or liquidation sale.

The following methods and assumptions were used to estimate the fair values:

- 1. Fair value of cash and short-term deposits, trade and other short term receivables, trade payables, other current liabilities, short term loans from banks and other financial institutions approximate their carrying amounts largely due to short term maturities of these instruments.
- 2. Financial instruments with fixed and variable interest rates are evaluated by the Group based on parameters such as interest rates and individual credit worthiness of the counterparty. Based on this evaluation, allowances are taken to account for expected losses of these receivables.
- 3. The fair values for investment in equity shares other than subsidiaries, joint venture and associate were calculated based on cash flows discounted using a current lending rate. They are classified as level 3 fair values in the fair value hierarchy due to the inclusion of unobservable inputs.
- 4. Forward pricing The fair value is determined using quoted forward exchange rate at the reporting date and respective present value calculations based on high quality credit yield curves in the respective currency.

### C. Fair Value Hierarchy

The fair value of financial instruments as referred to above have been classified into three categories depending on the inputs used in the valuation technique. The hierarchy gives the highest priority to quoted prices in active markets for identical assets or liabilities (Level 1 measurements) and lowest priority to unobservable inputs (Level 3 measurements).

Level 1: Level 1 hierarchy includes financial instruments measured using quoted prices. This includes listed equity instruments, traded bonds and mutual funds that have quoted price. The fair value of all equity instruments which are traded in the stock exchanges is valued using the closing price as at the reporting period.

Level 2: The fair value of financial instruments that are not traded in an active market is determined using valuation techniques which maximise the use of observable market data and rely as little as possible on entity-specific estimates. If all significant inputs required to fair value an instrument are observable, the instrument is included in level 2.

Level 3: If one or more of the significant inputs is not based on observable market data, the instrument is included in level 3. This is the case for unlisted equity securities included in level 3.

**D.** The carrying amount of financial assets and financial liabilities measured at amortised cost in the financial statements are a reasonable approximation of their fair values since the Group does not anticipate that the carrying amounts would be significantly different from the values that would eventually be received or settled.

### E. Valuation technique used to determine fair value

The following is the valuation technique used in measuring Level 2 and Level 3 fair values, for the financial instruments measured at fair value in the statement of financial position, as well as significant unobservable inputs used.

Financial Instruments measured at fair value:

Туре	Valuation technique	Significant unobservable input	Inter-relationship between significant unobservable input and fair valuation
Investments in unquoted instruments accounted for as Fair value through Other Comprehensive	DCF method	(i) Discounting rate: March 2023: 8.25 % p.a. (Previous Year: 8.25 % p.a.)	Increase/(Decrease) in significant unobservable input will Increase/ (Decrease) fair value of the
Income - Level 3		(ii) Growth rate: March 2023: 7% p.a.(Previous Year: 9% p.a.)	instrument
Derivative instruments- forward exchange contracts - Level 2	Forward pricing: The fair value is determined using quoted forward exchange rate at the reporting date.	Not applicable	Not applicable

F. For the fair value of unquoted equity shares, reasonable possible change at the reporting date to one of the significant observable inputs, holding other inputs constant, would have the following effect:

Significant unobservable inputs		Profit or Loss As at 31 <sup>st</sup> March 2023	Profit or Loss As at 31 <sup>st</sup> March 2022
+/- 0.5% Discount rate and	Increase	0.72	0.48
Growth rate	Decrease	0.72	0.48

### NOTE 34: FINANCIAL RISK MANAGEMENT

The group's financial risk management is an integral part of how to plan and execute its business strategies. The group's activities expose it to a variety of its financial risk including:

- Credit risk
- Liquidity risk
- Market risk

### **Risk management framework**

The group's board of directors has overall responsibility for the establishment and oversight of the group's risk management framework.

The group's activities expose it to market risk, liquidity risk and credit risk. The group seeks to minimise the effects of these risks by using derivative financial instruments to hedge risk exposures. The use of financial derivatives is governed by the group's policies approved by the Board of directors, which provides principles on foreign exchange risk, interest rate risk, credit risk, use of financial derivatives etc. Compliance with policies and exposure limits is reviewed by internal auditors. The group does not enter into or trade financial instruments, including derivative financial instruments, for speculative purpose.

The Company's audit committee also oversees how management monitors compliance with the group's risk management policies and procedures, and reviews the adequacy of the risk management framework in relation to the risks faced by the group. The audit committee is assisted in its oversight role by internal audit. Internal audit undertakes both regular and ad hoc reviews of risk management controls and procedures, the results of which are reported to the audit committee.

### (A) Credit risk

Credit risk is the risk of financial loss to the group if a customer or counterparty to a financial instrument fails to meet its contractual obligations, and arises principally from the group's trade and other receivables. The carrying amounts of financial assets represent the maximum credit risk exposure.

### Trade and Other receivables

The group's exposure to credit risk is influenced mainly by the individual characteristics of each customer. The demographics of the customer, including the default risk of the industry and country in which the customer operates, also has an influence on credit risk assessment. Credit risk is managed through credit approvals, establishing credit limits and continuously monitoring the creditworthiness of customers to which the group grants credit terms in the normal course of business. The group has adopted a policy of only dealing with creditworthy counterparties and obtaining sufficient collateral, where appropriate, as a means of mitigating the risk of financial loss from defaults.

The group has established a credit policy under which each new customer is analysed individually for credit worthiness before the standard payment and delivery terms and conditions are offered. The group's review includes external ratings, if they are available, financial statements, credit agency information, industry information and in some cases bank references. Sale limits are established for each customer and reviewed periodically.

As at 31st March, 2023, Group did not have any significant concentration of credit risk with any external customers.

### Expected credit loss assessment for Trade and Other receivables as at 31st March, 2023

An impairment analysis is performed at each reporting date. The expected credit losses over lifetime of the asset are estimated by adopting the simplified approach using a provision matrix. The loss rates are computed using a 'roll rate' method based on the probability of receivable progressing through successive stages till full provision for the trade receivable is made. The following table provides information about the exposure to credit risk and expected credit loss for trade and other receivables.

			(₹ in Crores)
	Gross Carrying amount	Loss allowances	Net Carrying amount
As at 31 <sup>st</sup> March, 2023	592.20	2.29	589.91
As at 31 <sup>st</sup> March, 2022	475.91	2.49	473.42

The movement in the loss allowance in respect of trade and other receivables during the year was as follows:

	(₹ in Crores)
Balance as at 31st March, 2021	7.26
Movement during the year	(4.77)
Balance as at 31st March, 2022	2.49
Movement during the year	(0.20)
Balance as at 31 <sup>st</sup> March, 2023	2.29

### Cash and cash equivalents

The group held Bank balance of of ₹ 189.17 Crores as at 31<sup>st</sup> March, 2023 (Previous Year: ₹ 172.09 Crores). The same are held with bank and financial institution counterparties with good credit rating.

### Derivatives

The forward cover has been entered into with banks/financial institution counterparties with good credit rating.

### Others

Other than trade receivables reported above, the group has no other financial assets which carries any significant credit risk.

### (B) Liquidity risk

Liquidity risk is the risk that the group will encounter difficulty in meeting the obligations associated with its financial liabilities that are settled by delivering cash or another financial asset. The group's approach to managing liquidity is to ensure, as far as possible, that it will have sufficient liquidity to meet its liabilities when they are due, under both normal and stressed conditions, without incurring unacceptable losses or risking damage to the group's reputation.

Management monitors rolling forecasts of the group's liquidity position (comprising the undrawn borrowing facilities) and cash and cash equivalents on the basis of expected cash flows. The group's objective is to maintain a balance between continuity of funding and flexibility through the use of bank overdraft/cash credit facility. The group also monitors the level of expected cash inflows on trade receivables and loans together with expected cash outflows on trade payables and other financial liabilities. The group has access to a sufficient variety of sources of short term funding with existing lenders. The group has arrangements with the reputed banks and has unused line of credit that could be drawn upon should there be need.

The group manages liquidity risk by maintaining adequate reserves, banking facilities and reserve borrowing facilities, by continuously monitoring forecast and actual cashflows, and by matching the maturity profile of financial assets and liabilities. Note below set out details of additional undrawn facilities that the group has at its disposal to further reduce liquidity risk.

### (i) Maturities of financial liabilities

The following are the remaining contractual maturities of financial liabilities at the reporting date. The amounts are gross and undiscounted, and include contractual interest payments and exclude the impact of netting agreements:

					(₹ in Crores)
Contractual maturities of financial liabilities 31 <sup>st</sup> March, 2023	1 year or less	1-2 years	2- 5 years	More than 5 year	Total
Non-derivatives					
Long term borrowings (inclusive of accumulated interest)	97.12	97.15	946.45	3.03	1,143.75

					(₹ in Crores)
Contractual maturities of financial liabilities 31 <sup>st</sup> March, 2023	1 year or less	1-2 years	2- 5 years	More than 5 year	Total
Working Capital Facility and Short term loans and borrowings	680.75	-	-	-	680.75
Lease liabilities	58.27	54.84	151.37	134.74	399.22
Trade payables	219.73	-	-	-	219.73
Other financial liabilities	152.35	-	-	-	152.35
Total non-derivative liabilities	1,208.22	151.99	1,097.82	137.77	2,595.80
Derivatives (net settled)					
Foreign exchange forward contracts	30.87	-	-	-	30.87
Total derivative liabilities	30.87	-	-	-	30.87

					(₹ in Crores)
Contractual maturities of financial liabilities 31 <sup>st</sup> March, 2022	l year or less	1-2 years	2- 5 years	More than 5 year	Total
Non-derivatives					
Long term borrowings (inclusive of accumulated interest)	166.19	312.98	193.75	255.24	928.16
Working Capital Facility and Short term loans and borrowings	492.64	-	-	-	492.64
Lease liabilities	60.20	52.80	141.86	167.26	422.12
Trade payables	193.37	-	-	-	193.37
Other financial liabilities	123.91	-	-	-	123.91
Total non-derivative liabilities	1,036.31	365.78	335.61	422.50	2,160.20
Derivatives (net settled)					
Foreign exchange forward contracts		_	-	-	-
Total derivative liabilities	-	-	-	-	-

### (C) Market risk

Market risk is the risk of loss of future earnings, fair values or future cash flows that may result from adverse changes in market rates and prices (such as interest rates and foreign currency exchange rates) or in the price of market risk-sensitive instruments as a result of such adverse changes in market rates and prices. Market risk is attributable to all market risk-sensitive financial instruments, all foreign currency receivables and payables and all short-term and long-term debt. The group is exposed to market risk primarily related to foreign exchange rate risk and interest rate risk.

### (i) Foreign currency risk

The group operates internationally and is exposed to foreign exchange risk arising from foreign currency transactions, primarily with respect to the USD, EURO, GBP, Chinese renminbi (RMB), SGD and CHF. The group has in place a Risk management policy to managed the foreign exchange exposure.

The Foreign currency exchange rate exposure is partly balanced through natural hedge, where in the group's borrowing is in foreign currency and cash flow generated from financial assets is also in same foreign currency.

In respect of other monetary assets and liabilities denominated in foreign currencies, the group's policy is to ensure that its net exposure is kept to an acceptable level by buying or selling foreign currencies at spot rates when necessary to address short-term imbalances.

The group can enter into foreign currency forward contracts and other authorized derivative contracts, which are not intended for trading or speculative purposes but for hedge purposes to establish the amount of reporting currency required or available at the settlement date of certain payables/receivables and borrowings.

The group uses derivative instruments, mainly foreign exchange forward contracts to mitigate the risk of changes in foreign currency exchange rates in line with the policy.

The Group hedges 75 to 80% of its estimated foreign currency exposure in respect of annual forecast sales and certain portion of forecast sales for future years. The Group uses forward exchange contracts to hedge its currency risk, most with a maturity of one year or less from the reporting date.

### Foreign currency risk exposure:

The Company exposure to foreign currency risk at the end of the reporting period expressed in ₹ are as follows:

Sr	Particulars	Currency	Standa			diary	As at 31 <sup>st</sup> Ma	rch, 2023
no	no		(₹ in Crores)	(FC in Million)	(₹ in Crores)	(FC in Million)	(₹ in Crores)	(FC in Million)
Α	<b>Financial assets</b>							
(i)	Trade receivables	EURO	1.25	0.14	51.08	5.74	52.33	5.88
			(5.64)	(0.67)	(17.12)	(2.04)	(22.76)	(2.71)
		USD	42.63	5.19	103.63	12.61	146.26	17.80
			(15.20)	(2.01)	(64.92)	(8.57)	(80.12)	(10.58)
		GBP	-	-	3.47	0.34	3.47	0.34
					(2.32)	(0.23)	(2.32)	(0.23)
		CHF	73.03	8.13	1.43	0.16	74.46	8.29
			(22.29)	(2.71)	(5.51)	(0.67)	(27.80)	(3.38)
(ii)	Loans and Advances	USD	51.03	6.21	-	-	51.03	6.21
		AUD	(47.07)	(6.21)	-	-	(47.07)	(6.21)
(iii)	Interest receivable	USD	4.77	0.58	-	-	4.77	0.58
			(1.83)	(0.24)	-	-	(1.83)	(0.24)
i∨)	Dividend receivable	USD	1.91	0.23	-	_	-	-
			(1.76)	(0.23)	_	_	-	-
3	Financial liabilities							
i)	Foreign currency loan							
	Bank loan	USD	8.19	1.00	235.90	28.71	244.09	29.71
			(179.69)	(23.71)	(164.47)	(21.70)	(344.16)	(45.41)
		EURO			445.29	50.00	445.29	50.00
					(243.19)	(29.00)	(243.19)	(29.00)
		CHF	41.54	4.63			41.54	4.63
				-	-	_	-	-
	Interest Payable	USD	-	-	-	-	-	-
	5		(0.39)	(0.05)	-	-	(0.39)	(0.05)
ii)	Trade payables	USD	7.24	0.88	18.93	2.30	26.17	3.18
			(5.13)	(0.68)	(22.67)	(2.99)	(27.80)	(3.67)
		EURO -	0.21	0.02	33.99	3.82	34.20	3.84
			(0.66)	(0.08)	(11.26)	(1.34)	(11.92)	(1.42)
		GBP	0.40	0.04	7.55	0.74	7.95	0.78
			(0.46)	(0.05)	(0.25)	(0.03)	(0.71)	(0.08)
		CHF	2.58	0.29	50.88	5.66	53.46	5.95
			(2.97)	(0.36)	(11.24)	(1.37)	(14.21)	(1.73)
		SGD					-	-
			(0.24)	(0.04)			(0.24)	(0.04)
		CNY	2.86	2.39			2.86	2.39
		(2.04)	(1.71)	-		(2.04)	(1.71)	
iii)	Other Non Current	CHF		2.69			24.17	2.69
,	Financial Liabilities							

(Figures of previous years are reflected in bracket)

### Dishman Carbogen Amcis Limited / Annual Report 2022-23

The group has entered into forward contract transactions, which are not intended for trading or speculative purpose but to hedge the export receivables including future receivables. The group has following forward cover outstanding.

Type of transaction	Purpose	Currency	Buy or	Cross Currency	31 <sup>st</sup> Marc	31 <sup>st</sup> March, 2023	
			Sell		Amount in Foreign currency in Million	(₹ in Crores)	
Forward Cover	To hedge export	USD	Sell	INR	121.67	999.72	
	receivables				(72.50)	(549.46)	
		CHF	Sell	INR	47.00	422.14	
					(23.50)	(193.04)	
	To hedge import payables	EURO	Buy	USD	2.50	22.26	
		GBP	Buy	USD	2.50	25.33	
Swap Cover	To hedge Foreign Currency Receivables	USD	Sell	INR	6.63	54.45	
					(24.15)	(183.02)	
			CHF	Sell	INR	27.27	244.95
					(7.93)	(65.17)	
		CHF	Sell	USD	-	-	
	_				(11.21)	(92.11)	

(Figures of previous years are reflected in bracket)

### C. Sensitivity

A reasonably possible strengthening (weakening) of the Indian Rupee,US dollars, Swiss franc against all other currency at 31<sup>st</sup> March would have affected the measurement of financial instruments denominated in foreign currency and affected equity and profit or loss by the amounts shown below. This analysis assumes that all other variables, in particular interest rates, remain constant and ignores any impact of forecast sales and purchases.

				(₹ in Crores)	
Particulars	Profit/(loss) befo (loss	-	Equity, gross of tax		
	Strengthening	Weakening	Increased	(Decreased)	
31 <sup>st</sup> March, 2023					
Effect in INR					
1% movement					
USD	(0.66)	0.66	(0.66)	0.66	
EUR	(4.27)	4.27	(4.27)	4.27	
GBP	(0.04)	0.04	(0.04)	0.04	
CHF	(0.21)	0.21	(0.21)	0.21	
SGD	0.00	0.00	0.00	0.00	
31 <sup>st</sup> March, 2022					
Effect in INR					
1% movement					
USD	(9.74)	9.74	(9.74)	9.74	
EUR	(2.32)	2.32	(2.32)	2.32	
GBP	0.02	(0.02)	0.02	(0.02)	
CHF	(3.37)	3.37	(3.37)	3.37	
SGD	0.00	(0.00)	0.00	(0.00)	

### (ii) Cash flow and fair value interest rate risk

Interest rate risk is the risk that the fair value or future cashflows of a financial instrument will fluctuate because of changes in market interest rates. The group main interest rate risk arises from long-term borrowings with variable rates, which expose the group to cash flow interest rate risk. During 31<sup>st</sup> March, 2023 and 31<sup>st</sup> March, 2022, the group's borrowings at variable rate were mainly denominated in USD, EURO, INR & CHF.

The group's fixed rate borrowings are carried at amortised cost. They are therefore not subject to interest rate risk as defined in Ind AS 107, since neither the carrying amount nor the future cash flows will fluctuate because of a change in market interest rates.

The group's approch to managing interest rate risk is to have a judicious mix of borrowed funds with fixed and floating interest rate obligation.

### (a) Interest rate risk exposure

The exposure of the entity's borrowing to interest rate changes at the end of the reporting period are as follows:

		(₹ in Crores)
Particulars	As at 31 <sup>st</sup> March, 2023	As at 31 <sup>st</sup> March, 2022
Variable rate borrowings	1,819.83	1,420.79
Fixed rate borrowings	4.68	-
Total borrowings	1,824.51	1,420.79

# (b) As at the end of the reporting period, the group had the following variable rate borrowings and interest rate swap contracts outstanding:

				(₹ in Crores)
Particulars	As at 31 <sup>st</sup> Ma	arch, 2023	As at 31 <sup>st</sup> Ma	arch, 2022
	Balance	% of total loans	Balance	% of total loans
Bank loans	1,819.83	100.00	1,420.79	100.00
Interest rate swaps (notional principal amount)		-		-
Total borrowings	1,819.83	100.00	1,420.79	100.00

### (c) Cash flow sensitivity analysis for variable-rate instruments

A reasonably possible change of 50 basis points in interest rates at the reporting date would have increased (decreased) profit or loss by the amounts shown below. This analysis assumes that all other variables, in particular foreign currency exchange rates, remain constant.

		(₹ in Crores)
Particulars	Impact on profit after tax	Impact on profit after tax
	As at 31 <sup>st</sup> March, 2023	As at 31st March, 2022
Interest rates – increase by 50 basis points *	(9.10)	(7.10)
Interest rates – decrease by 50 basis points *	9.10	7.10

\* Holding all other variables constant.

### (D) Hedge Accounting

The Company's business objective includes safe-guarding its earnings against adverse effect of foreign exchange and interest rates. The Company has adopted a structured risk management policy to hedge all these risks within an acceptable risk limit and an approved hedge accounting framework which allows for Cash Flow hedges. Hedging instruments include forwards and swap as derivative instruments to achieve this objective. The table below shows the position of hedging instruments and hedged items as on the balance sheet date.

						(₹ in Crores)
Particulars	Nominal	Carrying	g amount	Change	-	Line item in
	Value	Assets	Liabilities	in fair value	maturity	Balance sheet
Foreign Currency Risk						
Forward contract	1,469.46	-	-	50.52	April 2023 to April 2024*	Other current liabilities
Interest and currency Swap	299.40	-	309.20	9.80	April 2023 to April 2024	Long term borrowings and Other financial liabilities
Foreign currency term loans	49.73	-	50.02	0.29	Till June 2023	Short term borrowings

\* The forward contracts can be rolled over and hence the maturity date can be extended.

### Hedge items

				(₹ in Crores)
Particulars	Nominal Value	Change in fair value	Hedge reserve	Line item in Balance sheet
Foreign Currency Risk				
Highly probable exports	1,818.59	60.61	60.61	Other equity

### NOTE 35: OFFSETTING FINANCIAL ASSETS AND FINANCIAL LIABILITIES

The are no financial instruments which are offset, or subject to enforceable master netting arrangements and other similar agreements but not offset, as at 31st March, 2023 and 31st March, 2022.

# **NOTE 36:** (i) Details of research and development expenditure recognised as revenue expense (Other than contract research expenses)

		(₹ in Crores)
Particulars	For the year ended 31 <sup>st</sup> March, 2023	For the year ended 31 <sup>st</sup> March, 2022
Annual Maintenance	0.40	0.19
Consumables	1.98	0.57
Others	0.48	0.40
Repair & maintenance	0.24	0.13
Raw Material Consumption	0.11	0.08
Salary & Wages	4.77	4.33
Subscription Expenses	0.66	1.05
Total	8.64	6.75

### NOTE 36: (ii) Details of research and development expenditure recognised as capital expenses

		(R In Crores)
Particulars	For the year ended 31 <sup>st</sup> March, 2023	For the year ended 31 <sup>st</sup> March, 2022
Office Equipments and Computers	0.09	0.14
Laboratory equipment	1.41	0.27
CWIP - Laboratory equipment	0.17	0.26
Intangible assets under development	0.63	
Total	2.30	0.67

### NOTE 37: ADDITIONAL REGULATORY INFORMATION

### A. Title deed of immovable property:

The title deeds of all the immovable properties are held in the name of the Company, however, in respect of one lease hold land with gross block of ₹104.70 Crores and net block of ₹95.63 Crores, the lease deed has been executed but not registered with relevant authorities.

### B. Valuation of Property Plant & Equipment, intangible asset:

The Group has not revalued its property, plant and equipment or intangible assets or both during the current or previous year.

### C. Details of benami property held:

No proceedings have been initiated on or are pending against the Group for holding benami property under the Benami Transactions (Prohibition) Act, 1988 (45 of 1988) and rules made thereunder.

### D. Borrowing secured against current assets:

The Group has borrowings from banks on the basis of security of current assets. The quarterly returns or statements of current assets filed by the Company with banks are in agreement with the books of accounts.

### E. Wilful defaulter:

The Group has not been declared wilful defaulter by any bank or financial institution or other lender.

### F. Relationship with struck off companies:

The Group has no transactions with the companies struck off under Section 248 of the Companies Act, 2013 or Section 560 of the Companies Act, 1956.

### G. Registration of charges or satisfaction with Registrar of Companies (ROC):

There are no charges or satisfaction yet to be registered with Registrar of Companies (ROC) beyond the statutory period except for an Export Credit Facility availed by the Company, amounting to ₹ 15 Crores for which charge has not been registered with ROC as the same is secured by 100% margin of Fixed Deposit.

### H. Compliance with number of layers of companies:

The Group has complied with the number of layers prescribed under the Section 2(87) of the Companies Act, 2013 read with Companies (Restriction on number of layers) Rules, 2017.

### I. Utilisation of borrowed funds and share premium:

- a) No funds have been advanced or loaned or invested (either from borrowed funds or share premium or any other sources or kind of funds) by the Group to or in any other person or entity, including foreign entities ("Intermediaries") with the understanding, whether recorded in writing or otherwise, that the Intermediary shall lend or invest in party identified by or on behalf of the Group (Ultimate Beneficiaries).
- b) The Group has not received any fund from any party(Funding Party) with the understanding that the Group shall whether, directly or indirectly lend or invest in other persons or entities identified by or on behalf of the Group ("Ultimate Beneficiaries") or provide any guarantee, security or the like on behalf of the Ultimate Beneficiaries."

### J. Undisclosed income:

There is no income surrendered or disclosed as income during the current or previous year in the tax assessments under the Income Tax Act, 1961, that has not been recorded previously in the books of account.

(Fin Croroc)

### K. Details of crypto currency or virtual currency:

The Group has not traded or invested in crypto currency or virtual currency during the current or previous year.

### L. Utilisation of borrowings availed from banks and financial institutions:

The borrowings obtained by the Group from banks and financial institutions have been applied for the purposes for which such loans were taken."

**NOTE 38:** There was a joint inspection carried out during the quarter ending March, 2020 by the Swissmedic and European Directorate for the Quality of Medicines & HealthCare (EDQM), due to which there were certain audit observations issued deficient to EU GMP Part II and other relevant Annexes for the Company's Bavla site. There was an impact on the production at the Company's Bavla manufacturing site due to the observations received, which impacted the revenue and profitability of the Company's operations at Bavla since March 2020 till now.

The Company has been steadily ramping up manufacturing activities at the Bavla site in order to meet the customer requirements including successfully passing certain key customer audits at the Company's Bavla site. Further, pursuant to implementation of the Corrective Action Plan submitted to the EDQM on 21<sup>st</sup> August, 2020, the Company has informed the EDQM on 18<sup>th</sup> October, 2022 regarding its readiness for a re-inspection of its Bavla site with an objective of getting a clearance for this site by the EDQM.

EDQM had re-approached DCAL on 9<sup>th</sup> May, 2023 asking for additional information about the Indian bank holidays, DCAL holidays and several other information regarding performed or planned authorities audits. DCAL timely replied to all the EDQM requirements, and the expectation is to be re-inspected within next few months.

Meanwhile the EDQM inspection is expected within the coming months, DCAL has agreed to be inspected by the Japanese PMDA for its Bavla site for a specific product from 1<sup>st</sup> to 4<sup>th</sup> August, 2023. The same has been communicated to the EDQM too.

**NOTE 39:** The Code on Social Security, 2020 ('Code') relating to employee benefits during employment and postemployment benefits received Presidential assent in September 2020. The Code has been published in the Gazette of India. However, the date on which the Code will come into effect has not been notified. The Group will assess the impact of the Code when it comes into effect and will record any related impact in the period the Code becomes effective.

### **NOTE 40:**

- i) The constant growth of Carbogen Amcis ("CGAM") Group led CGAMCH to invest in the new production facility in Hunzenschwil in 2021. The project is expected to generate a future economic benefit for the group. While evaluating the project in 2022, the management decided to prioritize other Capex projects like new injectables formulation project in France, Digital Transformation project at CGAM, Antibody Drug Conjugate ("ADC") expansion project in Switzerland, etc and kept this project temparory on hold. The project has detailed engineering design which can be reused in its current form at a later date while certain sub-projects are expected to have to be carried out again in future by CGAM Switzerland. Therefore, their carrying amount of ₹ 45.62 Crores does not contribute to the future economic benefit for CGAM Switzerland. These sub-projects are as such tested for impairment on a standalone basis failing which it is impaired during the year, however, the Dishman Carbogen Amcis Group is evaluating the usage of these sub-projects at other locations within the Group.
- ii) During the year, upon application made by the Company, name of the wholly owned subsidiaries viz. Dishman Middle East (FZE) and Dishman Australia Pty Ltd. has been struck-off, which were dormant since long. The loss of INR 2.53 Cr. on the same has been reported as an exceptional item.

**NOTE 41:** The SaaS cost related to current IT project (D365), for the year ended 31st March, 2023 and for the year ended 31st March, 2022 amounts to INR 10.58 Crores and 18.43 Crores respectively. These costs were directly expensed in the books of subsidiary companies and not capitalized due to the published IFRIC agenda decision (Configuration or Customisation Costs in a Cloud Computing Arrangement (IAS 38 Intangible Assets)-Agenda Paper 2) which clarified the recognition criteria for such arrangements.

**NOTE 42:** Previous year figures are regrouped/reclassified wherever required, to make them comparable.

**NOTE 43:** The Group evaluates events and transactions that occur subsequent to the balance sheet date but prior to the financial statements to determine the necessity for recognition and/or reporting of any of these events and transactions in the financial statements. As of 23<sup>rd</sup> May, 2023 there were no subsequent events to be recognized or reported that are not already disclosed.

**NOTE 44:** The financial statements were authorised for issue by the Company's Audit Committee and Board of directors at their respective meetings on 23<sup>rd</sup> May, 2023.

# Additional Information, as required under Schedule III to the Companies Act, 2013, of enterprises consolidated as Subsidiary/Associates/Joint Ventures

Name of the enterprise	Net Assets i assets minu liabiliti	us total	Share profit or		Share in other com income	prehensive	Share in to comprehensive	
	As % of consolidated net assets	Amount ₹ in Crores	As % of consolidated profit or loss	Amount ₹ in Crores	As % of consolidated other comprehensive income	Amount	As % of consolidated total comprehensive income	Amount ₹ in Crores
Parent								
Dishman Carbogen Amcis Ltd.	70.82%	4114.30	197.54%	(58.87)	-20.17%	(58.61)	-45.06%	(117.48)
Subsidiaries								
Dishman Carbogen Amcis (Europe) Ltd.	13.84%	804.26	-8.47%	2.52	-	-	0.97%	2.52
Dishman USA Inc.	0.36%	21.00	-22.03%	6.57		-	2.52%	6.57
CARBOGEN AMCIS Holding AG	33.16%	1926.76	35.54%	(10.59)	-	-	-4.06%	(10.59)
CARBOGEN AMCIS AG	15.10%	877.04	-407.81%	121.54	15.19%	44.13	63.54%	165.67
CARBOGEN AMCIS Specialities AG	14.66%	851.48	0.82%	(0.24)	-	-	-0.09%	(0.24)
Dishman International Trade (Shanghai) Co. Ltd.*	0.14%	7.97	0.78%	(0.23)	-	-	-0.09%	(0.23)
CARBOGEN AMCIS (Shanghai) Co. Ltd.	3.08%	178.80	-24.51%	7.30	-	-	2.80%	7.30
CARBOGEN AMCIS Ltd. (UK)	1.23%	71.53	-22.46%	6.69	-	-	2.57%	6.69
CARBOGEN AMCIS B.V.	6.85%	397.77	-86.39%	25.75	-	-	9.87%	25.75
CARBOGEN AMCIS Innovations AG	20.46%	1188.90	146.11%	(43.54)	2.09%	6.06	-14.37%	(37.48)
Dishman Carbogen Amcis (Japan) Ltd.	0.21%	12.26	-13.75%	4.10	-	-	1.57%	4.10
CARBOGEN AMCIS SAS	0.02%	1.10	67.76%	(20.20)	0.25%	0.72	-7.47%	(19.48)
Dishman Carbogen Amcis (Singapore) Pte. Ltd.	18.11%	1052.37	-2.36%	0.70	-	-	0.27%	0.70
Dishman Carbogen Amcis Technology AG	0.02%	0.90	0.00%	-	-	-	0.00%	-
Visible Investment Private Limited	0.28%	16.51	2.05%	(0.61)	-	-	-0.23%	(0.61)
Dishman Biotech Ltd.	0.21%	12.26	-3.57%	1.06	-	-	0.41%	1.06
Dishman Carbogen Amcis AG	0.12%	7.13	0.00%	1.90			0.73%	1.90
CARBOGEN AMCIS Real Estate SAS	0.00%	(0.04)	0.00%	(0.02)			-0.01%	(0.02)
Sub Total	198.67%	11542.29	-140.75%	43.82	-2.65%	(7.70)	13.85%	36.12
Less: Effect of Inter Company elimination/ adjustment	-98.67%	(5732.62)	240.75%	(73.62)	102.65%	298.24	86.15%	224.62

## Additional Information, as required under Schedule III to the Companies Act, 2013, of enterprises consolidated as Subsidiary/Associates/Joint Ventures (Contd.)

							(₹ i	n Crores)
Name of the enterprise	Net Assets assets min liabilit	us total	Share profit or		Share in other co incom	•	Share in to comprehensive	
	As % of consolidated net assets	Amount ₹ in Crores	As % of consolidated profit or loss	Amount ₹ in Crores	As % of consolidated other comprehensive income	Amount	As % of consolidated total comprehensive income	Amount ₹ in Crores
Total	100.00%	5809.67	100.00%	(29.80)	100.00%	290.54	100.00%	260.74

\* The Financials of the Shanghai Yiqian International Trade Co. Ltd. has been merged with Dishman International trade (Shanghai) Co. ltd.

As per our attached report of even date

For and on behalf of the Board of Directors

For T R Chadha & Co. LLP Chartered Accountants. Firm's Reg. No-: 006711N/N500028

**Brijesh Thakkar** Partner Membership No.: 135556

Place: Ahmedabad Date: 23<sup>rd</sup> May, 2023 Arpit J. Vyas Global Managing Director DIN: 01540057 Place: Vitznau

Harshil R. Dalal Global CFO

Place: Ahmedabad Date: 23<sup>rd</sup> May, 2023 **Deohooti J. Vyas** WholeTime Director DIN: 00004876

Shrima G. Dave Company Secretary ACS 29292 FORM AOC-1 - (PURSUANT TO FIRST PROVISO TO SUB-SECTION (3) OF SECTION 129 READ WITH RULE 5 OF COMPANIES (ACCOUNTS) RULES, 2014) STATEMENT CONTAINING SALIENT FEATURES OF THE FINANCIAL STATEMENT OF SUBSIDIARIES OR ASSOCIATE COMPANIES OR JOINT VENTURES

Part																			
s. Š	Name of the Subsidiary	Dishman Carbogen Amcis (Europe) Ltd.	Dishman USA Inc. (DUS)	CARBOGEN AMCIS Holding AG (CAHAG)	CARBOGEN AMCIS AG (CA AG)	CARBOGEN AMCIS SPECIALITIES AG	Dishman International Trade (Shanghai) Co. Ltd.*	CARBOGEN AMCIS (Shanghai) Co. Ltd (CASCL)	CARBOGEN AMCIS Limited (UK)	CARBOGEN AMCIS B.V. (CABV)	CARBOGEN AMCIS INNOVATIONS AG	DISHMAN CARBOGEN AMCIS (Japan) Ltd	CARBOGEN AMCIS SAS	DISHMAN CARBOGEN AMCIS (Singapore) Pte. Ltd.	Dishman Carbogen Amcis Technology AG	Visible Investment Private Limited	Dishman Biotech Ltd.	CARBOGEN AMCIS Real Estate SAS	DISHMAN CARBOGEN AMCIS AG
	The Date since when subsidiary was acquired/ created	7661/70/SI	21/07/1998	08/08/2006	22/08/2006	26/09/2019	17/02/2004	13/06/2006	21/04/2005	08/11/2007	26/09/2019	03/04/2007	01/12/2012	13/07/2016	07/03/2023	14/04/2021	30/09/2019	0202/11/61	22/1/2019
	Reporting Period of the Subsidiary	31/03/2023	31/03/2023	31/03/2023	31/03/2023	31/03/2023	31/03/2023	31/03/2023	31/03/2023	31/03/2023	31/03/2023	31/03/2023	31/03/2023	31/03/2023	31/03/2023	31/03/2023	31/03/2023	31/03/2023	31/03/2023
	Currency of presentation	British Pound	US Dollar	ΗH	ЧF	분	CNV	CNÝ	British Pound	Euro	¥	Japanese Yen	Euro	SCD	H	INR	NN.	Euro	CHF
-	Share Capital																		
	In Foreign Currency	0.16	0.30	36.40	1.45	1.00	1.65	259.63	0.00	0.23	1.00	153.23	120	169.44	0.10			10:0	010
	In Indian Rupees	1:61	2.46	326.96	13.02	8:98	1.98	310.62	00:00	2.02	898	9.48	10.69	1,045.81	06:0	20.21	6.50	0.04	06:0
2	Reserve & Surplus																		
	In Foreign Currency	12.27	226	178.12	9620	93.80	5.01	(91.011)	7.06	44.44	131.37	44.83	(1.08)	1.06				(0.01)	0.69
	In Indian Rupees	802.62	18.53	1,599.80	864.02	842.50	5.99	(131.83)	71.53	395.74	16.6/1,1	277	(9.59)	6.56		(3.70)	5.76	(0.08)	624
m	Total Assets																		
	In Foreign Currency	102.64	6.13	326.75	283.41	94.89	7.81	192.70	14.05	52.10	161.56	217.25	65.48	180.14	0.10		•	0.33	0.88
.	In Indian Rupees	1,040.13	5034	2,934.77	2,545.49	852.28	9.34	230.54	142.40	463.97	1,451.09	13.44	583.13	1,111.83	06:0	37.78	131.46	2:95	7.89
•	In Foreign	23.29	357	112.23	185.76	0.09	1.15	43.25	66:9	7.43	29.19	19.20	65.35	- 59.6				0.34	0.08
	Currency	10 0 0 0						and the											
ы	In Indian Rupees Investments	236.01	29.35	1,008.01	1,668.45	080	137	51.75		66.20	262.20	611	582.03	59.46	1	2127	- 119.20	2.98	0.75
	In Foreign Currency	74.35	ÏZ	237.00	1:40	94.89	ĪZ	, III	Nii N	Ï	151.38	, iii	, Z	169.22		Ž		, iii	Ï
	In Indian Rupees	753.41	Ĩ	2,128.69	12.54	852.25	Ni	Nil	N	Nil	1,359.69	Ν.	Ĭ	1,044.45		Ν.	101.49	Nil	Ν.
9	Turnover																		
	In Foreign Currency	21.03	12.75		170.09		924	99.15	11.76	36.88	,	119.20	4.48	0.29	'			,	
	In Indian Rupees	213.09	104.75	•	1,527.74	•	11.05	118.62	71.911	328.45		7.38	39.88	177	•	0.05	•		
7	Profit Before Tax																		
	In Foreign Currency	0.41	16:0	(126)	10.75	(0.03)	(0.21)	5.46	0.81	3.22	(521)	94.32	(3.24)	0.12				(0.00)	0.23
	In Indian Rupees	4.13	7.51	(II.29)	96.58	(0.26)	(0.25)	6.54	821	28.64	(46.78)	5.84	(28.84)	0.75		(241)	OLI	(0:03)	2.02
8	Provision for Tax																		
	In Foreign Currency	0.16	0.23	(0.05)	1.26			(0.73)	0.13	1.04	0.04	25.39	(0.83)	(0.00)				(0:00)	
	In Indian Rupees	1.62	1.92	(0.42)	11.29			(0.87)	1.30	9.25	0.35	157	(7.35)	(LO:0)		(1.80)	0.04	(0.01)	,

FORM AOC-1 - (PURSUANT TO FIRST PROVISO TO SUB-SECTION (3) OF SECTION 129 READ WITH RULE 5 OF COMPANIES (ACCOUNTS) RULES, 2014) STATEMENT CONTAINING SALIENT FEATURES OF THE FINANCIAL STATEMENT OF SUBSIDIARIES OR ASSOCIATE COMPANIES OR JOINT VENTURES (CONTAI)

Dishman CARBOGEN DISHMAN Biotech AMCIS Real CARBOGEN Ltd. Estate SAS AMCIS AG		- (0.00) 0.23	1.06 (0.02) 2.02		Nil Nil	Nil Nil Nil	100% 100% 100%
Visible Dish Investment Bio Private Limited			(0.61)			Nil	100%
Dishman Carbogen Amcis Technology AG					N	Nil	100%
DISHMAN CARBOGEN AMCIS (Singapore) Pte. Ltd.		0.12	0.75		N	Nil	100%
AMCIS SAS AMCIS SAS		(2:41)	(21.49)		Σ.	Nil	100%
DISHMAN CARBOGEN AMCIS (Japan) Ltd		68.93	4.27		Nil	Nil	100%
CARBOGEN AMCIS INNOVATIONS AG		(525)	(47.13)		ĨZ	Nil	3000L
CARBOGEN AMCIS B.V. (CABV)		218	19.39		Nil	Nil	100%
CARBOGEN AMCIS Limited (UK)		0.68	6.91		Nil	Nil	100%
CARBOGEN AMCIS (Shanghai) Co. Ltd (CASCL)		6.19	7.41		ĨŻ	Nil	100%
Dishman International Trade (Shanghai) Co. Ltd.*		(0.21)	(0.25)		Nil	Nil	100%
CARBOGEN AMCIS SPECIALITIES AG		(0.03)	(0.26)		ĨŻ	Ni	100%
CARBOGEN AMCIS AG (CA AG)		9.50	8528		Nil	Nil	100%
CARBOGEN AMCIS Holding AG (CAHAG)		(1.21)	(10.87)		Nil	Nil	100%
Dishman USA Inc. (DUS)		0.68	5.59		Ν.	Ni	100%
Dishman Carbogen Amcis (Europe) Ltd.		0.25	251		Nil	Nil	100%
Name of the Subsidiary	Profit After Tax	In Foreign Currency	In Indian Rupees	Proposed Dividend	In Foreign Currency	In Indian Rupees	% of shareholding
s. No.	6			9			

Foreign currency are in Million Indian Rupees are in Crores

# Note:

Conversion Rate	British Pound	US Dollar	CHF	CHF	CHF	CNY	CNY	British Pound	Euro	CHF	Japanese Yen	Euro	SGD	CHF	IN	INR	Euro	CHF
Foreign Currency into INR as on 31.03.2023	101.3341	82.1650	89.8174	89.8174	89.8174	11.9642	11.9642	101.3341 89.0586	89.0586	89.8174	0.6188	0.6188 89.0586	61.7200	89.8174	-	-	89.0586	89.8174
Note:																		
<ol> <li>Name of the subsidiary which is yet to commence operation: Dishman Carbogen Amcis Technology AG.</li> <li>Name of the subsidiaries which have been liquidated or sold during the year. (1) Dishman Middle East E7E. (2) Dishman Australasia (Ptv) Ltd</li> </ol>	t to commer ve heen ligu	nce operatio idated or so	n: Dishman Id during th	Carbogen / e vear: (1) Di	Amcis Techr Ishman Mid	hology AG. Idle Fast F7	E (2) Dishm	nan Austral	asia (Dtv) I tr	-								
3) * The Financials of the Shanghai Yiqian International Trade Co. Ltd. has been merged with Dishman International Trade ( Shanghai) Co. Ltd.	iqian Interna	ational Trade	e Co. Ltd. has	s been merc	ged with Dis	shman Inter	national Tr	ade ( Shang	ghai) Co. Ltc									
As per our attached report of even date	ven date		For an	For and on behalf of the Board of Directors	llf of the B	soard of Di	rectors											
<b>For T R Chadha &amp; Co. LLP</b> Chartered Accountants. Firm's Reg. No.: 006711N/N500028	028		<b>Arpit J. Vyas</b> Global Manaç DIN: 0154005 Place: Vitznau	Arpit J. Vyas Global Managing Director DIN: 01540057 Place: Vitznau	g Director						₫ ≥ ⊡	<b>Deohooti J. Vyas</b> WholeTime Director DIN: 00004876	<b>Vyas</b> Director 376					
<b>Brijesh Thakkar</b> Partner Membership No.: 135556			<b>Harshil R. D</b> Global CFO	<b>Harshil R. Dalal</b> Global CFO							<b>R</b> 0 A	<b>Shrima G. Dave</b> Company Secretary ACS 29292	<b>ave</b> ecretary					
<b>Place:</b> Ahmedabad <b>Date:</b> 23 <sup>rd</sup> May, 2023			Place:	<b>Place:</b> Ahmedabad <b>Date:</b> 23 <sup>rd</sup> May, 2023	ad 023													

Part A Subsidiaries

ł	rait b Associates and Joint Ventures										
Sr. No.	Name of . associates/ Joint Ventures	Latest audited Balance sheet	Date on which the Associate or Joint	Shares of Associa Ventures held by the year end	Shares of Associate/Joint Ventures held by the Com the year end	ite/Joint the Company on	Description of how there is significant	Reason why the associate/ Joint venture	Networth attributable to Shareholding	Profit/(Loss) for the year	r the year
		Date	Venture was associated or acquired	No. of Shares	Amount of Investment in Associates/ Joint ventures	Extend of Holding %	influence	is note consolidated	as per latest audited Balance Sheet	Considered in Consolidation	Not considered in consolidation
						Ν					
<b>Note:</b> Nam 2) Nam	<b>Note:</b> 1) Names of associates or joint ventures which are yet to commence operations: Nil 2) Names of associates or joint ventures which have been liquidated or sold during the year: Nil	tes or joint <b>`</b> tes or joint '	ventures which ventures which	i are yet to have bee	commence of n liquidated or	oerations: Nil	the year: Nil				
Eor Chá	For T R Chadha & Co. LLP Chartered Accountants Firm's Reg. No: 006711N / N500028	Co. LLP :ants 3711N / N500	)028			For an	ıd on behalf of t	For and on behalf of the Board of Directors	ctors		
<b>Jarj</b> Vei	<b>Brijesh Thakkar</b> Partner Membership No. 135556	5556				Arpit . Globa DIN: O Place:	<b>Arpit J. Vyas</b> Global Managing Director DIN: 01540057 Place: Vitznau	ector	<b>Deohooti J. Yyas</b> Whole Time Dired DIN: 00004876	<b>Deohooti J. Vyas</b> Whole Time Director DIN: 00004876	
						<b>Harshil R. C</b> Global CFO	<b>Harshil R. Dalal</b> Global CFO		<b>Shrima G. Dave</b> Company Secre ACS 29292	<b>Shrima G. Dave</b> Company Secretary ACS 29292	
ola. Dat	<b>Place:</b> Ahmedabad <b>Date:</b> 23 <sup>rd</sup> May, 2023	TM				Place: Date:	<b>Place:</b> Ahmedabad <b>Date:</b> 23 <sup>rd</sup> May, 2023				

 $\square$ 



### Dishman Carbogen Amcis Limited

Dishman Corporate House, Iscon-Bopal Road, Ambli, Ahmedabad - 380 058. Tel. No.: 91-2717-420102/124 www.imdcal.com

DCAL is a global, dynamic group of companies offering a continuum of services to the pharmaceutical industry. We are a global outsourcing partner for pharmaceutical companies, offering a portfolio of products and development, scale-up and manufacturing services. **TIL Advisors Product**