



Disclaimer

This report contains forward-looking statements, which may be identified by their use of words like 'plans', 'expects', 'will', 'anticipates', 'believes', 'intends', 'projects', 'estimates', or other words of similar meaning. All statements that address expectations or projections about the future, including but not limited to statements about the Company's strategy for growth, product development, market position, expenditures, and financial results are forward-looking statements. Forward-looking statements are based on certain assumptions and expectations of future events. The Company cannot guarantee that these assumptions and expectations are accurate or will be realized. The Company's actual results, performance or achievements could thus differ materially from those projected in any such forward looking statements. The Company assumes no responsibility to publicly amend, modify or revise any forward looking statements, on the basis of any subsequent developments, information or events.

Index


04 FLF Overview

Why grow with us

- 14 A burgeoning fashion market
- 19 A favourable shift in consumer preferences
- 38 A unique business model

Financial progress so far

- 43 Business overview
- 46 Key Deliverables
- 47 Against Competition
- 48 Key Financials
- 49 Stake Holder Value creation
- 50 Behind it all Visionary Leadership
- 53 The Road Ahead
- 56 Top 5 Reasons to Invest in FLF
- 58 Good to Know





Our Parent – Future Group

Future Group, a retail pioneer, has evolved into a CONSUMER GOODS centric company with offerings across



Home

Operates across hypermarkets, convenience stores and home segment **Fashion**



Focuses on Integrated branded fashion from design to distribution; with a portfolio of brands in fashion space

Food



Pure play integrated Food & FMCG company with a portfolio of brands across categories

Business Backed by strong retail infrastructure & supply chain operations



Offers end to end logistics and supply chain solutions to the Group



Caters to in store retail linfrastructure including furniture, fixtures, IT etc

Key Investors


























FLF - India's leading integrated fashion player from the house of Future Group

An integrated fashion company deriving its strength from

- Fashion brands
- Fashion distribution
- Investment in fast growing fashion companies



FY18 Financial Performance

Same Store Growth#

12.0%

(17.7% in FY17)

Central SSG%

10.0%

(18.1% in FY17)



Brand Factory SSG%

15.8%

(16.6% in FY17)



Revenue*

19.3%

₹ 4,498 Cr in FY18 (₹ 3.877Crin FY17)



EBITDA

₹ 443 Cr in FY18 (₹ 364Crin FY17)



PAT

182.3%

₹ 127Cr in FY18 (₹ 45 Cr in FY17)



Dividend

50.0%

60% in FY18 (40% in FY17)



279.2%

₹ 6.6 in FY18 (₹ 2.4 in FY17)



Debt EBITDA ratio



(1.8 times in FY17)

A winning combination of both – India's iconic fashion brands and popular lifestyle retail destinations

FLF Retail Formats



A seamless mall and a department store chain offering a 'complete shopping experience' and retail in HD



A monopolistic player and daily discount family shopping destination offering much better customer experience than Factory Outlets

FLF Power Brands



Global Denim Brand, aspires to be a ₹ 1000 crore brand



The Largest Selling Plus Size Brand in the Country with PAN India retail presence



Inspired by Harvard Yale race, Scullers showcases an all-inclusive range for men, women and kids



Highly fashionable and wide range of casuals and denims for young women

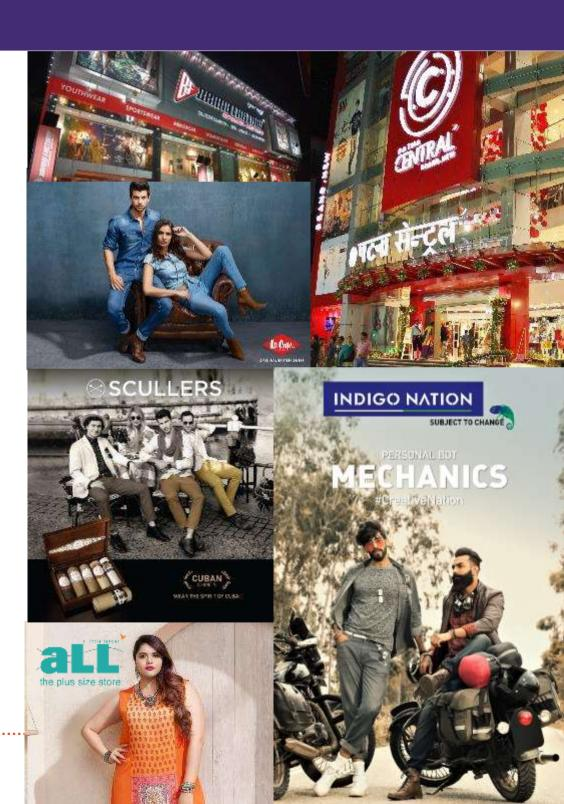


Launched with the aim of delivering Fast Fashion to the young Indians



Focus on semi-casuals and one of the few players in the relaxed office wear category





Holding an Associate company that houses investee brands



Key Investee Brands

COVER/STORY

Super Trendyand Affordable Indian Fast Fashion brand for Women. A bridge between luxury and unorganised brands







Expert shoemakerswith 190 years of experience



Offers formidable value and international style across a range of menswear apparel and accessories



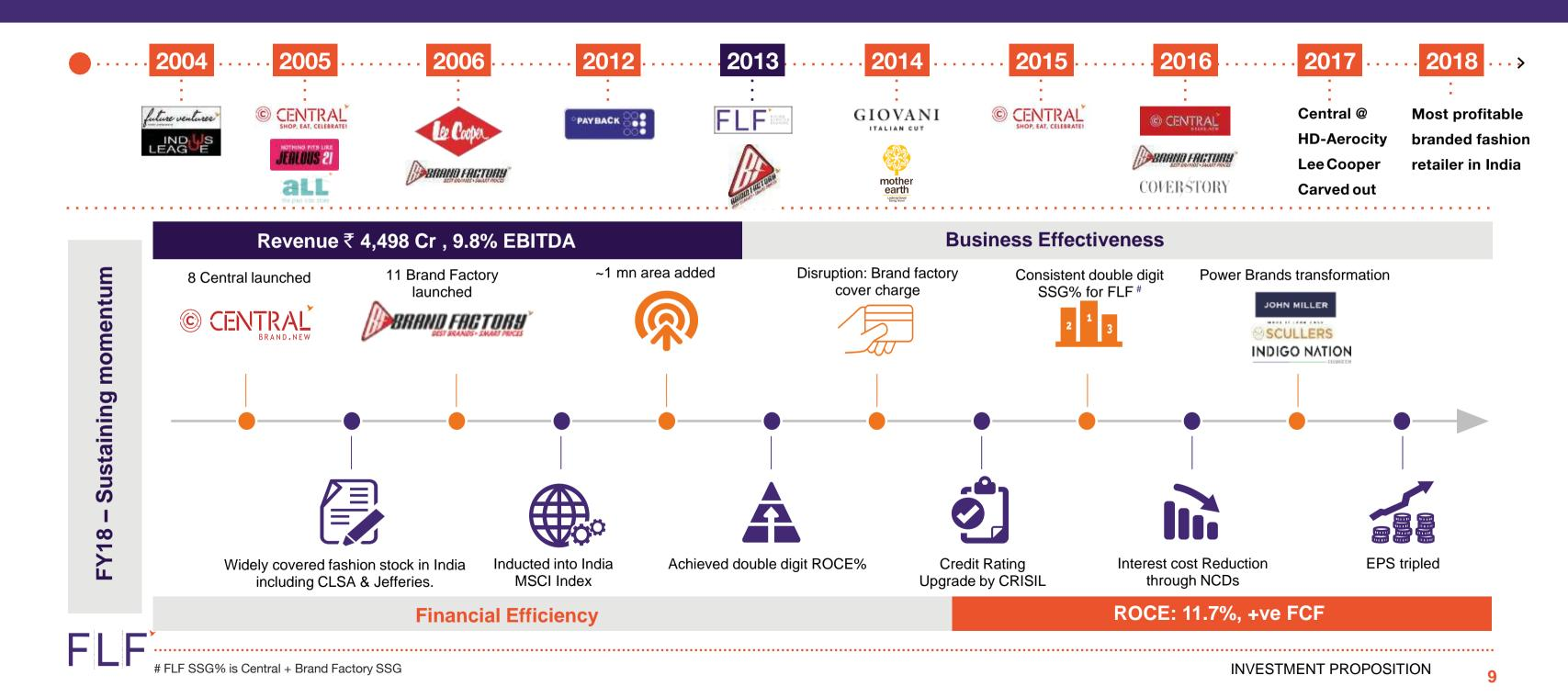








FLF Key Milestones



Awards & Recognition



Central received Gold and Merit awards for covering all 3 categories at VM & RD Retail Design Awards 2018



FLF was awarded the Most Admired Fashion Company of the year 2017.



Central @ HD was awarded the Design Concept of the Year – Theme Store.



Indigo Nation was awarded the Most Admired Fashion Brand of the Year in Men's Western Wear



Urbana won the Best Social Media Integrated Campaign of the Year at CMO Asia



BF Won the Most effective marketing & Promotions campaign award for the 2 year in 2018 as well for "Free Shopping weekend Campaign.



CoverStory was awarded the Most Admired Brand of the Year – New Launch, at the India Fashion Forum.



Brand Factory's 'Free Weekend Sale' won the Most Admired Multi Fashion Retailer of the Year award, at the India Fashion Forum.



Scullers won the Best Marketing Campaign of the Year award at CMO Asia



Jealous 21 won the Best Facebook Campaign of the Year Award at CMO Asia





Key Highlights – FY18



- Expansion of Central and Brand factory stores in line with plan about 1 mn gross sft added
- ✓ Achieved a revenue growth of 19.3 %* backed by a +ve double digit SSG#
- ✓ Acquired Lee Cooper footwear India license effective from April '18
- ✓ Successfully carried out India's first ticketed shopping event for Brand Factory with overwhelming response.
- ✓ Lee Cooper : 'Digital First' approach to market Lee Cooper
- ✓ aLL's debut ad campaign points out the 'plus points' of being a plus size person 'What's your Plus Point
- ✓ Successfully completed Ind AS compliance, implementation supported by Deloitte
- ✓ GST Roll out completed successfully
- ✓ Positive FCF achieved and EPS tripled over FY17








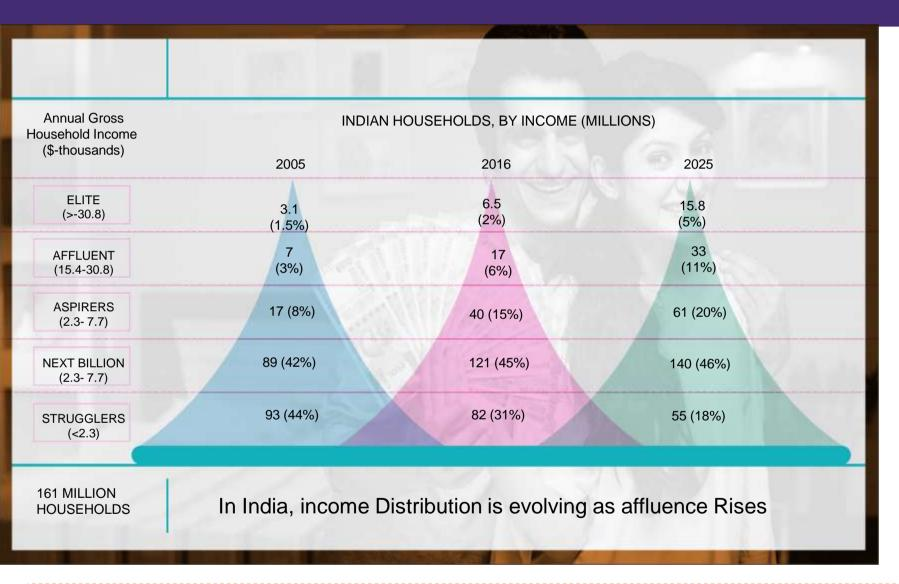
FLF

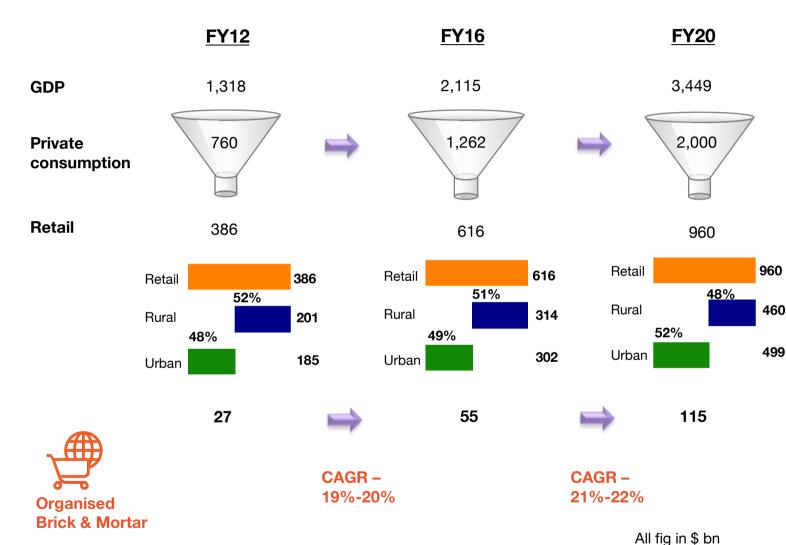
Strong macroeconomics favour the segments FLF caters to



The Burgeoning Fashion Market

India's consumption story is on the cusp of a major growth phase





India's consumption story will be shaped by its "Burgeoning middle class"

Apparel and accessories has the organised penetration at ~23%, and will be key beneficiary of the growth in organised Brick and Mortar retail



The Burgeoning Fashion Market

India's fashion market is nearing an inflection point

India's fashion industry hit \$100bn in 2015 and is growing at the CAGR of 12%

India's per capita GDP is ~\$1700 at present

Source: World Bank

Source: A T Kearney

Global examples indicate when a country's per capita GDP nears ~\$2000, its fashion industry sees an exponential growth.

	**				***
Country	China	Russia	Brazil	South Korea	Singapore
Reached GDP per capita of \$2000 in (Year)	2006	2001	1986	1984	1982
Trajectory of Retail sales after it reached \$2000 per capita GDP	3x	2x	2x	4x	3x

Source: UNESCO, CLSA Report



The Burgeoning Fashion Market

India's fashion retail market – A snapshot

The Indian Fashion Retail Market

\$46 billion fashion retail industry in India expected to grow to **\$115 billion** by 2026

9.7% CAGR expected for the next 10 years

Indian apparel industry is the second largest contributor in the retail industry after food and grocery



Men's Wear

The largest segment of the Indian fashion retail market (41% of market) \$19 billion market size, expected to reach \$45.5 billion by 2026

9% CAGR expected for the next 10 years

Men's denims, active wear and t-shirts showing double-digit growth across tiers



Region-Wise Distribution of Apparel Market

23% of the market contribution by metro cities such as Delhi/ NCR, Mumbai, Bengaluru, Chennai

54% of low and economy price segments of apparel market by rural population



Women's Wear

38% of the Indian fashion retail market \$17.5 billion market size, expected to reach \$44 billion by 2026

9.9% CAGR expected for the next 10 years

66% of the women's apparel is ethnic wear Casuals, inner wear and denims are witnessing double-digit growth



Price Segmentation of Apparel Market

The apparel market can be broadly divided into super premium, premium, medium, economy and low price segments 29% of market captured by the medium price segment 28% from the economy segment

The Indian Fashion Retail Market

2016	2026	CAGR
¢46 bp	¢115 bo	0.70/
\$46 bn	\$115 bn	9.7%

Men's Wear

2016	2026	CAGR
• • • • • • • • • • • • • • • • • • • •	• • • • • • • • • • • • • • • • • • • •	• • • • • • • • • •
\$19 bn	\$46 bn	9.0%

Women's Wear

2016	2026	CAGR
• • • • • • • • • • • • • • • • • • • •	• • • • • • • • • • • • • • • •	• • • • • • • • • •
\$18 bn	\$44 bn	10%





How they shop - Evolution of the purchase driver leading to departmental shopping

The new age Indian consumer is

- Moving from product to brand to experience
- Moving from loyalty to choice
- Moving from time consumingto convenience led shopping

Leading to evolution of channels in India

FLF offers experience led shopping for both upscale and value based branded fashion through its Departmental stores:





Departmental stores are the way forward for experience led retail





Overview

- Launched in 2004, a seamless mall and a department store chain offering a 'complete shopping experience'
- Positioned for the premium lifestyle segment, Central appeals to the fashion shopper with its spread of leading brands
- Focused strategy of premium offerings, upgrading ambience & increasing the freshness quotient
- Partnership with leading brands to widen premium offerings

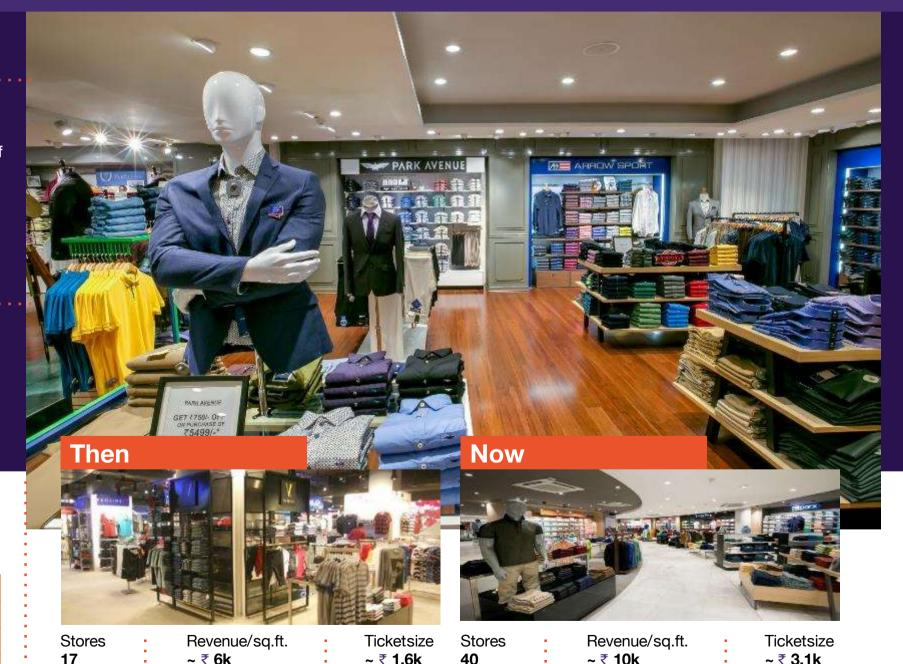
Our Reach

- About 3.7 mn sq.ft of chargeable area
- Pan India Presence in around 25 cities, 40 stores
- More than 500 brands
- More than 34 mn customers visit every year
- Urban aspirational shoppers across all age groups
- Central format has an average store size of around 100,000 sq ft



Men	48%
Women	35%
Others*	18%
Total	100%

75 %
25%
100%





Central – Hi Definition Fashion Experience

CENTRAL

Hi Definition Fashion Experience

Assisted Shopping



Valet Parking



Golf cart pickup & drop service



Central buddies & Ushers





Fashion stylists by



attendants





Ambience and Store facilities



Central













Brand Factory – India's Leading Fashion **Discount Chain**

Overview

- Family shopping destination offering much better customer experience than Factory Outlets
- Typically offers 20% -70% discounts on more than 200 brands for men, women and kids
- Perfect answer to e commerce with 365 days attractive discounts
- Strong liquidation channel not just for FLF brands but for the industry
- Efficient supply chain enables freshness of stock at both Central and Brand Factory

Our Reach

- About 1.8 mn sq.ft of chargeable area
- Pan India Presence in around 26 cities, 63 stores
- More than 20 mn customers visit every year

Our Customers

- Value seeking suburban families
- Fashion following mini-metro/smart shoppers
- Brand conscious explorative youth
- Young qualified, status seekers

Key Highlights

- Exciting growth prospectus with no offline competition
- Availability of marquee brands for fantastic shopping experience
- Brand Factory has an average store size of around 30,000 sq ft
- Apparel contributed ~90% of total sales in FY18. Aspiration to take this format to next level tapping the significant market potential



Men	74%
Women	15%
Others*	11%
Total	100%

Apparel	90%	
Accessories	10%	
Total	100%	



Stores

Revenue/sq.ft. ~ ₹ 4.5k

Ticketsize ~ ₹ 1.3k

Stores

Now

Revenue/sq.ft. ~ ₹7.6k

Ticketsize ~ ₹ 2.3k



Brand Factory - In a New Avatar

Brand Factory 2.0

- Large format contemporary branded value store catering to fashion aspiration of youth.
- Five floors covering categories like Men's Fashion, Women's Fashion & Kids Fashion, Sportswear, Travel & Handbags, Footwear and Fashion Accessories
- Store experience with more than 200 brands to choose from.

A different branding approach

- The overall thought is to give a definite character to the store
- Store reflects the brand personality visually as well as through language.
- Critical store touch points like Billing counter/CSD Desk/Entry and Exit points are also given a new twist









What they want to shop- Evident shift towards organised markets offering popular brands and best experience under one roof

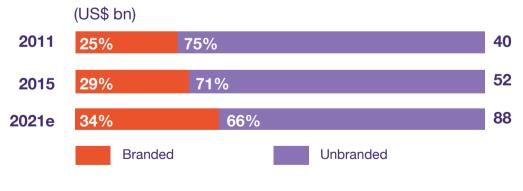
Clear and rapid shift towards branded products

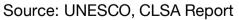
- Branded fashion grew at 24% CAGR over 2011-15
- Branded apparel growing faster than overallmarket (14% vs. 9.2% CAGR)
- Modern retail has high (~43%) penetration of branded apparel

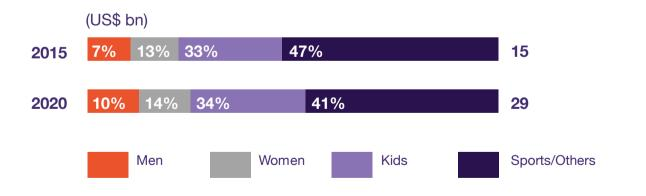
Growing desire for fast fashion

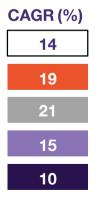
- Fast fashion in India is growing at a yearly pace of 25-30%, twice the rate of overall market.
- The rise in disposable income coupled with a growing desire for global fashion, has led the Indian consumer to go shopping, 10-12 times a year as compared to 1-2 occasion-led shopping before

Branded Apparel Market Growing Faster Than Overall Market #









Brand Profile

FLF present across all key categories and well diversified (Not overly dependent on any category for growth)

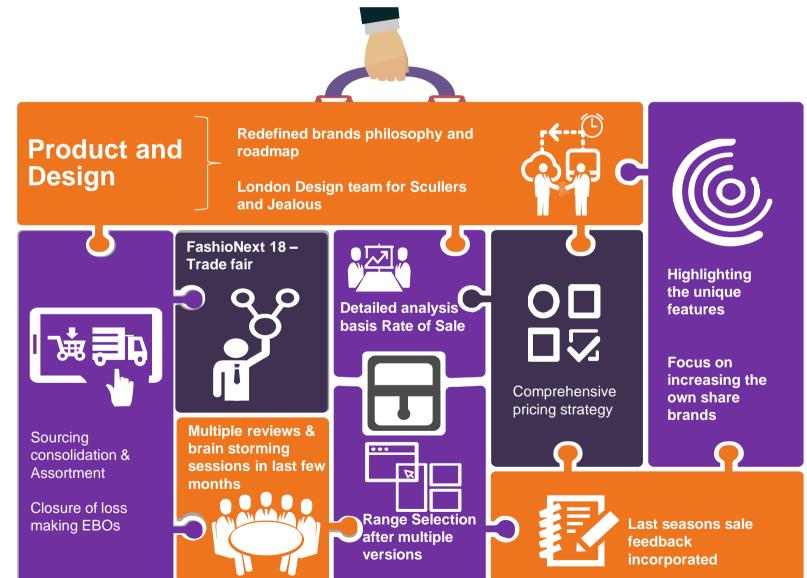
Branded Market Opportunity	FLF Brands	Investee Brands
Men's wear Size: USD 7bn Growth: 10% CAGR	INDIGO NATION CHANGEISM MAKE IT LOOK EASY DANIEL HECHTER WEIT LOOK EASY DANIEL HECHTER WEIT LOOK EASY URBANA	celio* turtle GIOVANI
Unisex Brands	SCULLERS BARE OF UNITED TO SELECT STREET OF STREET	
Women's wear Size: USD 5bn Growth: 15% CAGR	JEALOUS 21 PRIMADIVAT ATEESA Heylpanica	MINERAL © COVERSTORY
Sports / Leisure wear	CONVERSE*) Champion @URBANYOGA wmbro	SPUNIK
Footwear / Others	© CERIZ	Mother earth Looking Good Doing Good Doing Good



Brand Pyramid



Key steps taken in FY18 ... Rise of Power Brands



Journey of Power brands





INDIGO NATION

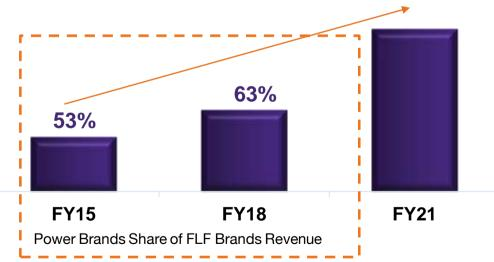






What went well in FY18

- Power brands revamp across product quality through standardized sourcing and Vendor up-gradation, achieving sharper price points.
- Lee Cooper: 'Digital First' approach to market Lee Cooper
- > aLL: aLL's debut ad campaign points out the 'plus points' of being a plus size person - 'What's your Plus Point'



Power Brands to constitute ~70% to own brand sales by FY21 and expected to grow at a rate 2x growth rate of other brands

Key Focus area for Next year









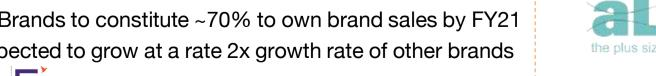
- Bangalore brands:
 - Improving the product quality through standardized sourcing and Vendor upgradation
 - Increasing the share of full price sales by having a comprehensive pricing strategy and liquidate old inventory
 - Organizing trade fairs to show case the forthcoming season collection
 - Improved merchandise to hit the floor from AW18 season



- Footwear Initiative: Introduction of LCO footwear, Launch of Ladies & Kids line
- Pilot EBO Concept: Planned launch of 5-8 Stores covering major cities
 - Footwear Initiative: Introduction of LCO footwear, Launch of Ladies & Kids line



- aLL
 - Targeting multifold growth in Online channel



Power brand – Lee Cooper



Category

Denim and Casual wear – one of the fastest growing segment



Target Customer

Young Men and Women who are relaxed, easy going yet strong and level headed



Competitors

Levi's, Pepe Jeans, Wrangler, Lee, Killer



Distribution

Sold through Central, Brand Factory, EBOs and is also available on leading ecommerce websites and third party Multi Brand Outlets

Overview

Original British Denim Brand having 100+ years of rich history with large international following. Licensed from Iconix Brand Group, Lee Cooper is sold in over 100 countries

FLF-Key Brands

Avg. Price Point (₹):

Lee Cooper Originals

1,500

Lee Cooper

Revenue (in ₹ Cr)

2,500 420







Power brand – Lee Cooper Footwear



India Market

India is the **2nd largest producer of footwear globally**, with ~95% of its produce meeting domestic demand. India is the **3rd largest footwear consuming** country in the world after China and USA..



Growth

Men's market is growing at a **CAGR of 10** %. At present, men's market contributes around 60 % of sales in the footwear segment as against women's share of 30 per cent. Women's segment, however, is growing at a much faster **CAGR of 20** %.



Category

Current offering is more classical / traditional. There is opportunity to bring in the latest in fashion with the best in technology.



Target Customer

Young Men and Women who are relaxed, easy going yet strong and level headed. 'Comfort' and 'Style' go hand-in-hand in this category.



Competitors

Red tape, Woodland, Hush Puppies

Opportunity

- ▶ Distributed through more than 2,500 multi-branded stores.
- ▶ High brand recall and higher acceptance of the brand for menswear.
- ▶ Opportunity to expand the offering to Women & Kids, since the brand is well accepted for apparels across.

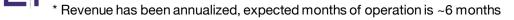
FLF-Key Brands

FY19 expected revenue (₹ Cr.):

~250*







Power brand – aLL



Category

Dedicated plus-size clothing category for men and women including everything from western to ethnic wear and accessories that make you look sexy, cool and confident



Target Customer

Population of overweight crowd that feels judged by modern culture and people who typically find it difficult to find clothes that are right for their body shapes



Competitors

Only plus size brand of meaningful scale



Distribution

Sold through the Central network. Also distributed through EBOs and its online store. aLL was also featured at the Lakme Fashion Week



Fashion for The Plus Size. aLL is the Largest Selling Plus Size Brand in the Country with PAN India retail presence. The plus size clothing category is pegged at ₹ 11,000 cr and is expected to double by 2020. It makes up 15% of the Indian apparel market.


FLF-Key Brands

Avg. Price Point (₹):

1,200

Revenue (₹Cr.)

~130





Key Investee brand– Cover Story



Category

Fast Fashion for women, which is one of the fastest growing fashion segment, recently attracted international players such as Zara



Target Customer

23 to 40 years, Independent woman with a rising disposable income, She thrives on social

media. Switches effortlessly between Indian and western wear



Competitors H&M, ZARA



Distribution Central and EBOs

Overview

Super Trendy and affordable Indian Fast Fashion brand for Women.

Fills up the gap between high priced luxury brands and low priced unorganized brands between the price point ₹ 1,000 to ₹ 5,000

F L F - Investee Brands

Avg. Price Point (₹):

1,800

Stake (%)

90%







Key Investee brand– Clarks



Category

Premium boots, sandals and shoes



Target Customer

Men and women in the age group of 25 – 45yrs, Upwardly mobile



Competitors

Hush Puppies, Aldo, Charles & Keith, Geox & Woodland



Distribution

Sold through the Central network. Also available at EBOs, third party MBOs and ecommerce sites



Distribution

Launched at a Grand Fashion Show in 2011 as part of a JV between Future Group and C. & J. Clark International Ltd by CEO of Clarks Melissa Potter. Offers excellent expertise in the category to FLF



Expert shoemakers with 190 years of experience in making fashionable shoes that are a pleasure to wear.

Known as a brand that resonates with reliability.

F L F - Investee Brands

Avg. Price Point (₹):

4,500

Sales (₹ Cr.)

~150

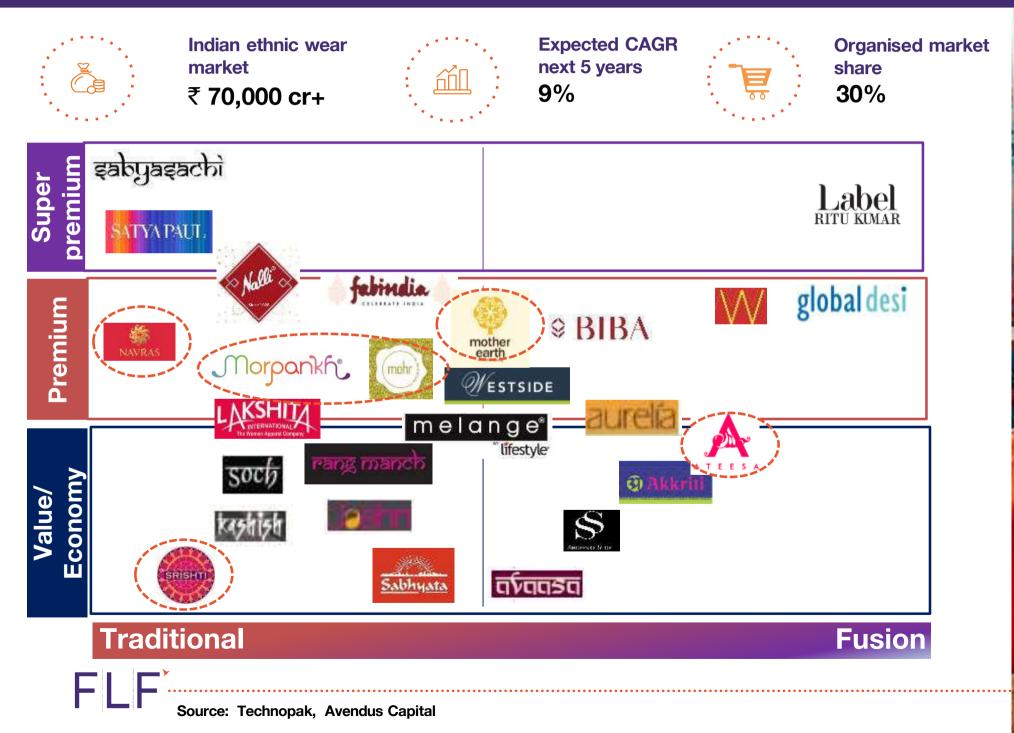
Stake (%.)

50%



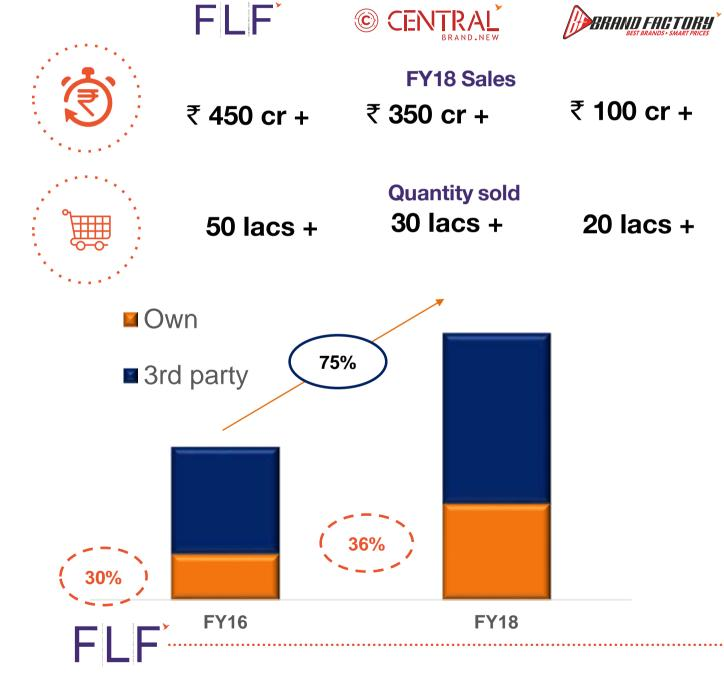


Women's ethnic wear





A favourable shift in consumer preferences Women's ethnic wear



Key initiatives journey of Women's Ethnic wear

- ✓ Focus on full price sales in Morpankh
- ✓ Focus on core increased the width to cater to categories like Dupatta, Legwear etc.
- ✓ Introduced a new category 'Core Fashion' for work wear
- Introduced a dedicated brand for Brand Factory – 'Mohr'





Investment in online space - Koovs

Koovs – Business Overview

- The emerging "ASOS" of India Koovs sells affordable western fashion online in India
- Designed in London, Made in India for Indians
- 3 key pillars: (1) Private Label; (2) Customer Experience & Engagement; (3) backed by strong management

Business

- Affordable, Aspirational & Authentic Western
 Fashion
- Western Fashion Authority & Credentials with Private Label strategy - curated in London (21% brand awareness)
- Focus on Customer Experience & Engagement (2.4m followers on social media & strong in-house content)
- Scalable technology platform, built for mobile (80% of business on mobile)
- Experienced management team in fashion and tech

Customers

- Caters to young women between age 18-30 (only western wear)
- Selling three categories Good (up to rs999 50%), Better (up to rs1999 30%), Best (rs1999 4999 20%)
- Established customer base of 500k active users
- Private label accounts for about 40% of sales
- Blended margins at 46%

Operations

- Design and top management based in London (15 staff)
- Remaining teams in Delhi (221 staff)
- Buying and Merchandising is done in India,
 Warehouse and Distribution has been
 outsourced
- Always connected via social media and lifestyle content, driving 80% of Koovs' transactions on mobile. ~40% returning customers



A favourable shift in consumer preferences

Investment in online space - Koovs

Koovs – Acquisition summary and rationale

- FLFL to acquire a 29.9% stake in Koovs Plc for a total consideration of GBP 15.3mn (Rs 140 cr). This will be done in 2 stages
 - 1. FLFL to buy 24.8% stake in the company through a board approved fund raise 2) FLFL to participate in a follow-on fund raise, taking FLFL holding to 29.9%
- Post this issuance, FLFL will emerge as the largest shareholder with 29.90%. Other large shareholders will be: Lord Waheed Alli (Chairman), Nahata Family and Hindustan Times with between 10-13% each

FLF to strengthen Koov range offering

- FLFL product range to strengthen overall Koov offering
- In particular, can tap large footwear category opportunity

Access Online E-commerce Platform

- As Fashion moves increasingly online, critical for FLFL to not be left behind the Competition
- Provides FLFL access to an online fashion platform – giving FLFL Brands a meaningful online presence immediately



Operational synergies

- Potential synergies between London design teams & management with FLFL's existing operations
- Sourcing & logistics cost reduction through FLFL ecosystem

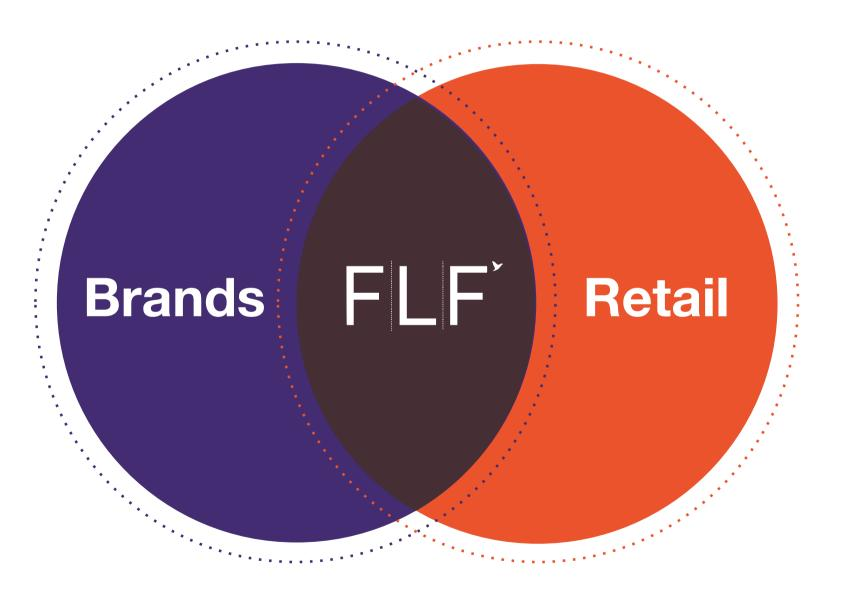
Build Koovs offline presence

- Retail Koovs Brand apparel offline across FLFL formats
- Enhance equity value of investment through enhanced distribution





Integrated play is the way forward – THE FLF Advantage



FLF is best positioned to win, since it is one of the few apparel players with:

Strong own brands and a large retail channel to support it

Own brand sales comprising ~ 40% of total FLF revenues

Own channel comprising 70% of own brands

Challenges of traditional, pure-play models

Pure Play Brand

Developed markets saw the emergence of distinct business models in fashion industry (i) Multi Brand Portfolios (ii) Specialty Retail

In emerging markets, this individualistic approach of focusing on either brands or retail has not worked

Pure-play retailers in India are facing price pressure from Ecommerce companies, leading to muted SSG growth for the last several quarters

Pure Play Retail

Retailers in India have consolidated now to big players (FLF, SS, Lifestyle)

Pure-play branded players without their own retail channel end up paying 35%-40% channel margins to large format retailers

Further, own store expansion for branded players is capital expensive and would lead to drag on ROCEs



Benefits of an integrated fashion play model

Better Brand Experience

Through better control of brand presence and display, customer experience is enhanced

Power of own distribution and brands

Quicker scale up of brands and better shopping experience

Cost and Scale Efficiency

Through multiple cross-selling avenues, efficiency is bolstered


Higher Profitability

Higher EBITDA Margins than industry average

Enhanced Value Creation

Owned channels and owned brands help in creating better business value







Company overview

Business Overview



Portfolio includes ~30 brands, catering to men, women and kids













INDIGO NATION



An integrated fashion company deriving its strength from – fashion brands, fashion distribution and investment in fast growing fashion companies





EBOs & OthersOnline

Third Party Brands (Revenue: ₹ 2,833 cr)

- Third party brands are distributed to a wide distribution network of Central and Brand Factory
- Operates an overall distribution network of ~ 332 stores in 90 odd cities, spread ~ 5.7 million square feet













Strategic Investments (FY18 Revenues ~ ₹ 660 cr)¹

COVER/STORY











Investment Proposition

Snapshot – FY18



Total Income (Operations)

₹ 4,498 cr



EBITDA Margin

~9.8%



RoCE

~11.7%



EPS Increase

279%

FLF Brands

- Contributed ~40% to Total Income from Operations in FY18
- Leading brand Lee Cooper registered a robust year on year growth of 31% in Revenue.
- aLL, John Miller and Jealous reported double digit growth

Retail

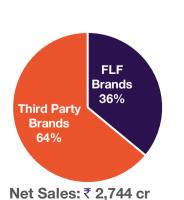
- Distributed across 332 Stores in 90 odd cities spread over 5.7 million Sqft
- ~87% of the total revenue contributed from Central & **Brand Factory**

SSGs

- Central clocks 10% and Brand Factory clocks 16% growth
- FLF clocks a double digit SSG# of 10%

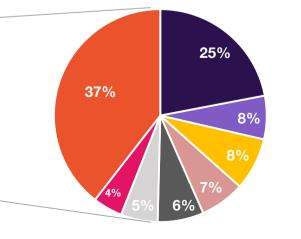
Higher Share of Own Brand Penetration **Leading to Margin Improvement**











Based on FY 18 Sales



INVESTMENT PROPOSITION Note: Store network as of 31st March 2018

Investment Proposition

Retail Formats



Department store chain that offers a complete shopping experience



Outlet model positioned as a stopover hub for graduating to lifestyle retailing

EBOs & Others

- Covers Power Brands & Converse exclusive outlets including Franchisee stores
- EBOs facilitate brand building in asset light manner



Includes third party stores such as
 Shoppers Stop, Lifestyle etc. and online sales







SHOPPERS STOP





FY17 Revenue ₹ 381 cr (8%)



of Stores

~ 550 +



Area (mn. Sq. ft)

NA

FY18 Revenue ₹ 2,513 cr (56%)



of Stores

40



Area (mn. Sq. ft)

3.7



FY18 Revenue

₹ 1,412 cr (31%)



of Stores

63



Area (mn. Sq. ft)

1.8



FY18 Revenue

₹ 192 cr (4%)

of Stores **229**



Area (mn. Sq. ft)

0.3

Total Net Sales ₹ 4,498 Cr

FLF focused on building own brand business and developing own channels



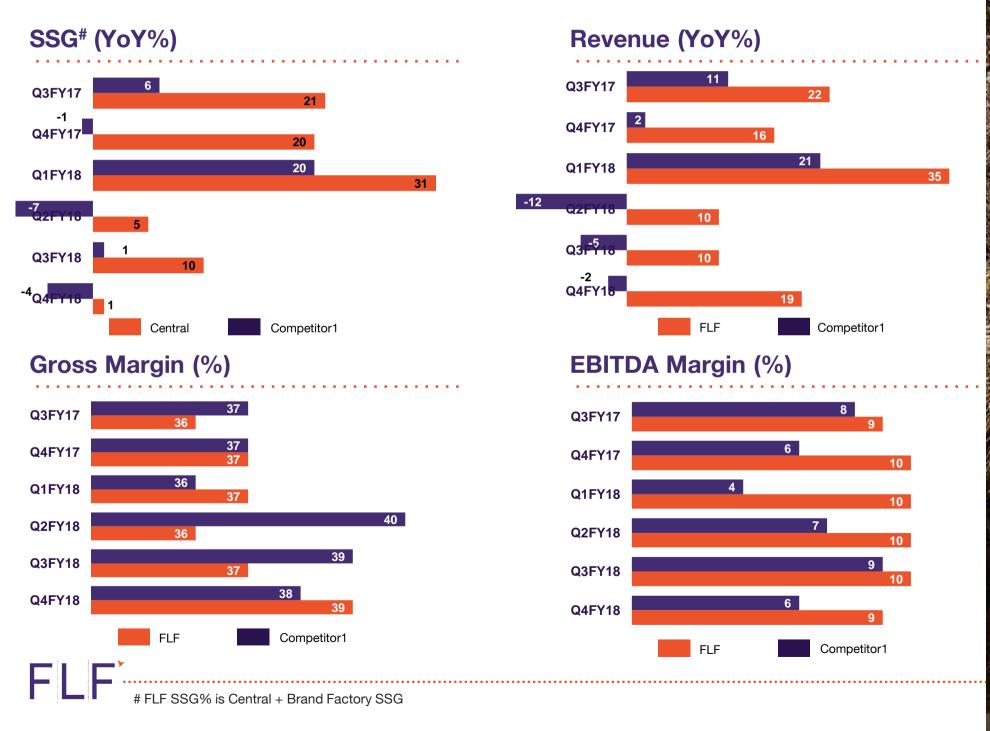
Key Deliverables

	FY17	FY18	Indicative trajectory
SSG%#	17.7%	12.0%	Sustain close to double digit SSG
Revenue Growth %	17.5%	19.3%	15-17% CAGR
Margin %	9.4%	9.8%	Expand by 50-80 bps over 3 years
ROCE%	7.8%	11.7%	Expand by 400-500 bps over 3 years
Debt/ EBITDA	1.8	1.6	Around 2 times of EBITDA





Financial Performance vs Peer





Financial Overview – FY 18

- Investment Grade Credit Rating of CARE "AA-, stable" and of Crisil "AA-, with positive outlook"
- Consistent margin delivery and SSG growth#
- Positive FCF achieved
- First Listed Brand and Retail Fashion company to reach double digit ROCE%
- Successfully completed IND AS compliance, implementation supported by Deloitte
- GST Roll out completed successfully

Income Statement (₹ cr.)	Twelve Months ended		
Particulars	FY17	FY18	
NetSales	3,800	4,408	
Other Operating Income	77	90	
TotalIncomefromOperations	3,884	4,498	
Gross Profit	1,432	1,651	
Gross Margin %	36.9%	36.7%	
TotalExpenditure	1,074	1,243	
EBITDA	364	443	
EBITDA %	9.4%	9.8%	
Net Profit	45	127	

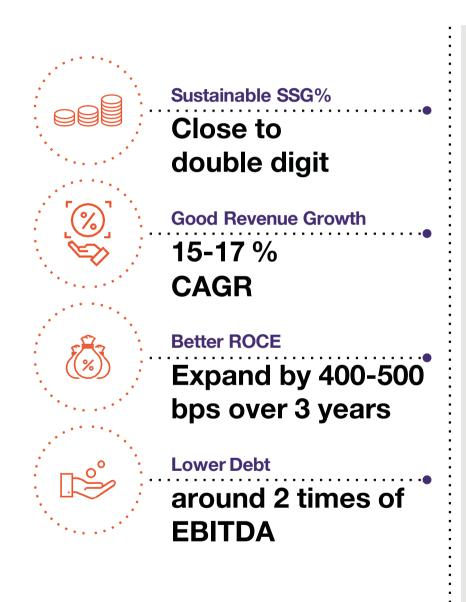
Balance Sheet (₹ cr.)	Aso	f
Particulars	31-Mar-17	31-Mar-18
Shareholders'Funds	1,383	3 1,530
NetDebt	652	2 690
Less:CurrentInvestments	4	1 42
Net Adjusted Capital Employed	1,994	4 2,177
NetNon-CurrentAssets	1,383	3 1,558
NetCurrentAssets	51 ⁻	1 619
Net Adjusted Capital Employed	1,994	4 2,177



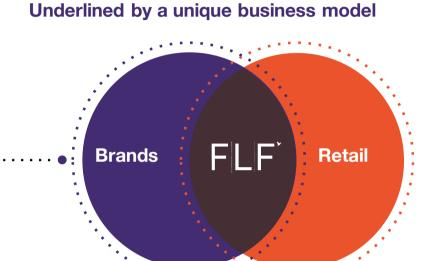


Note: all figures are based on IND AS Consolidated financial statement except FY17 income statement. For ease of reference and comparability FLFL has disclosed here above, figures of previous year under IND GAAP, which are comparable with the numbers of current year.
FLF SSG% is Central + Brand Factory SSG

Stakeholder Value Creation



MAXIMISING STAKEHOLDER VALUE



Top Institutional Holders*			
Institutions	os %		
L Catterton	8.2		
Premji Invest	7.3		
L&T MF	4.1		
Timf Holdings	2.7		
HSBC Global Investment Funds	1.3		

Share Holding Pattern*	
Promoter	54.6
Institutional Holders	29.4
Non -Institutional Holders	15.9

Stellar Shareholder Returns

FLF has time and again proved itself in the bourses with the stock prices ramping up. Compared to the benchmark indices of both the BSE and NSE, the growth of FLF stock has been exceptional




FLF

* Shareholding as on 1st June 2018

INVESTMENT PROPOSITION



Board of Directors



Shailesh Haribhakti

Is a Fellow CA and the Chairman of Haribhakti & Co. LLP. With over decades of hands-on professional involvement, he now serves on the decades of hands-on professional involvement, he now serves on the board of large multinational and Indian companies and chairs multiple audit committees. He also lends his expertise to several professional and regulatory bodies. He is currently Chairman & Trustee of the NPS Trust and Member of Pension Advisory Committee of Pension Fund Regulatory & Development Authority.




Kishore Biyani Managing Director

Is the founder and group CEO of Future Group and is widely recognised among the pioneer of modern retail in India. He has led the Future Group's emergence as among the leading consumer goods organisation in the fashion, food and personal care space.



Dr. Darlie O Koshv Non-Executive Independent Director

Is a Doctorate in Management from IIT Delhi. He was founder faculty member at NIFT from 1987 to 2000 and was Director of National Institute of Design from 2000 to 2009. He had developed the "National Design Policy" which was approved by Govt. of India in 2007. He also served the Executive Board of World Body of Design (ICSID) for 3 terms. He currently serves as Director General and CEO of Apparel and Training & Design Centre, since 2009 which have a network of 200 institutes across country.



Bijou Kurien Non-Executive Independent

Is a consumer industry veteran having been involved with the launch of iconic brands such as Titan, Fastrack and Tanishq. He started his career with Hindustan Unilever and was till recently associated as CEO of Reliance Lifestyle.



Rakesh Biyani Non-Executive Director

Part of the founding team at Future Group and has led the fashion business of the group through his strong hands-on expertise in operations management, supply chain and technology.



Sharda Agarwal Non-Executive Independent Director

• Is a noted marketing and brand expert with over two decades of experience in various industries and sectors. She was the co-founder of MarketGate Consulting and has served as Director of Marketing at Coca Cola India and was also associated with Johnson & Johnson in India and the United States. She is currently co-founder of Sepalika - a website that partners people to reverse chronic disease.



Avni Biyani Non-Executive Director

Brings on board the pulse of India's millennial generation and has been closely involved with the conceptualisation and launch of brands such as CoverStory. She is the founder and concept head of India's pre-eminent gourmet chain, Foodhall.

......



C.P Toshniwal Non-Executive Director

Has been associated with the Future Group for over 25 years leading strategic planning and finance functions across group entities. He is also the recipient of the Best • CFO Award 2011 in the services sector by ICAI.



Ravi Thakran Non-Executive Director

Mr Ravi Thakran has been working in various leading positions at the Louis Vuitton Moët Hennessey Group (LVMH) since 2001 and has been the Group Chairman of LVMH South & Southeast Asia, Australia and Middle East since September 2007.

Prior to his time at LVMH, he held senior management

positions at the Swatch Group, Nike & the Tata Group



Management Team



Vishnu Prasad CEO-FLF

Over 30 years of sales and retail experience. Joined Future Group in 2001 to set up the Big Bazaar stores in the south before moving on to head the Central business.



Hetal Kotak
Head – Lee Cooper & aLL

Over 17 years of experience across branded apparel and retail. Past experience includes Brand Director and Chief Operating Officer, Color Plus and Park Avenue at Raymond Limited.



Suresh Sadhwani Head – Brand Factory

20 years of rich retail experience. Heading Brand Factory
since 2014 since then the format has doubled its turnover
and added more than 20 new stores across India.



Manjula Tiwari Head – Cover Story

Over 22 years experience in the fashion & lifestyle industry.
Launched and developed a range of high street brands like
Esprit, Benetton bringing significant knowledge of Indian
customers. Heads Future Style Lab looking after Cover
Story



Kaleeswaran Arunachalam CFO - FLF

Comes with an experience of over 15 years in the Food & Fashion industry. Previously worked with Mondelez International, Aditya Birla Nuvo & TVS Motors. A qualified Chartered Accountant from ICAI & Masters of Business Administration (Finance), Singapore.



Venkatesh Raja Human Resources

Heads the People Office for FLF with 23 years of varied experience in organizations like Sterling Holidays, Reliance Petroleum, Reliance Infocom, MTS Group.



Sanjay Mutha Company Secretary

Corporate experience of over 16 years in the Secretarial and Legal functions and handled various corporate actions. Previously worked with Mather & Platt, Mahindra and Mahindra and CMI FPE. A qualified Company Secretary from ICSI.



Growth strategy

1 Central

Sustain efficiency

Network expansion

9 Brand Factory

Category expansion

Brand Expansion

Geographic expansion

3 Brands


Increase assortment & merchandise

Improve distribution

Optimise price points

Good revenue growth with sustainable margins





The Way Forward to maximise stakeholder value

Indicative Top line Growth / Margin Expansion



)





Growth of 15%-17% FY20

Potential EBITDA margin expansion of around 50-80 bps on the back of,

Potential for ROCE expansion of 400-500 bps over next 3 years driven by,

- Premiumization of the Portfolio
- Increasing own brand penetration
- Supply chain optimization

- Top line growth
- Higher share of own brand
- Margin expansion





The Way Forward to maximise stakeholder value



Burgeoning fashion market

FLF's offer is in the right place at the right time

- Strong macroeconomics
- Fashion industry to grow exponentially due to an inflection point

2

Consumer preferences shifting in our favour

FLF's offer is aligned to what consumers want and how they want it

- Shift towards Fast fashion and branded apparel
- Shift towards experience led shopping

3

Unique business model

FLF has an integrated fashion play model of both brands and retail – a winning combination

- Circumventschallengessuch as channel margins, price pressure and drag on ROCE inindividualist pure play models
- Benefitssuchasbetter cost and scale efficiency, higher value creation, higher profitability, better brand experiences in the FLF model



Strong financial performance

FLF has an integrated fashion play model of both brands and retail - a winning combination

High credit rating, Industry leading SSG Growth, high free cash flow, higher value unlocking and debt reduction




Maximised shareholder value creation

FLF - creating and increasing shareholder wealth

• With strong key metrics, young store vintage, and a very good room to grow, FLF is poised for high growth, thereby creating ultimate shareholder value







Future Group in Numbers

The Foremost Player Catering to the "Consumption Sector" in India













Retail Footprint

1,500 + Stores



Cities Present

~ 300



Mission & Vision

Group Core Values



Indianness



Openness & Adaptability



Leadership



Valuing & Nurturing Relationships



Respect & Humility



Simplicity & **Positivity**



Introspection



Flow

Mission



Be the most preferred fashion destination of India



Be the preferred employer in the fashion space



Create the most preferred portfolio of fashion brands



Be the trendsetter in Indian fashion through superior understanding of the culture, style code, passion and aspirations of Indian consumers



Be as the most innovative, efficient, and profitable retailer



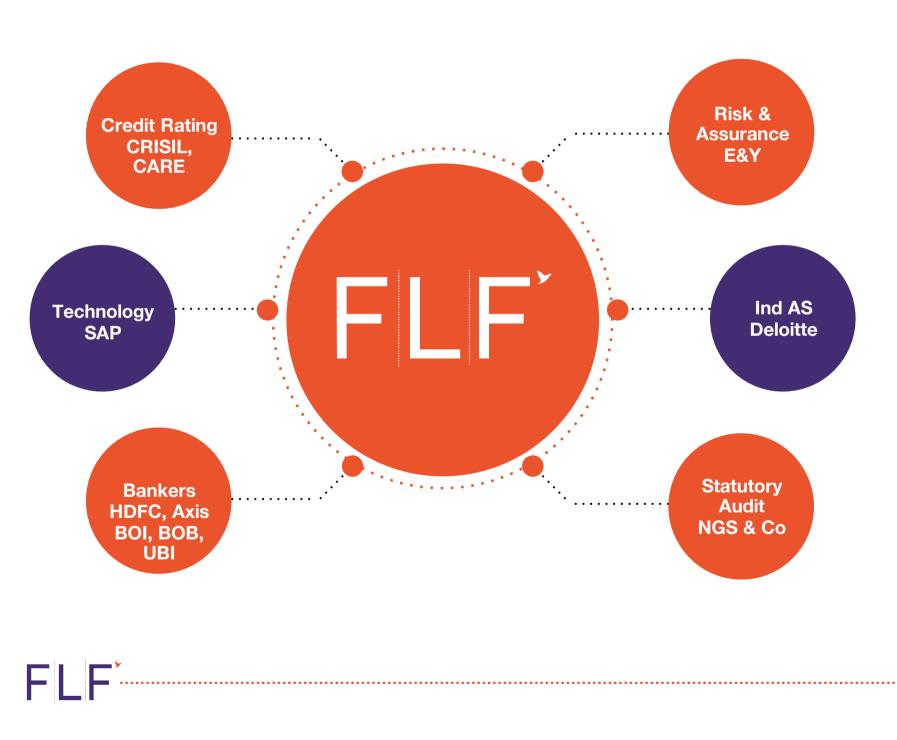
Create happiness for customers, colleagues, business partners and every stakeholder




To be the leading lifestyle fashion company in India by creating exceptional brands and shopping experiences that will bring alive the Indian idiom of fashion.



FLF Environment

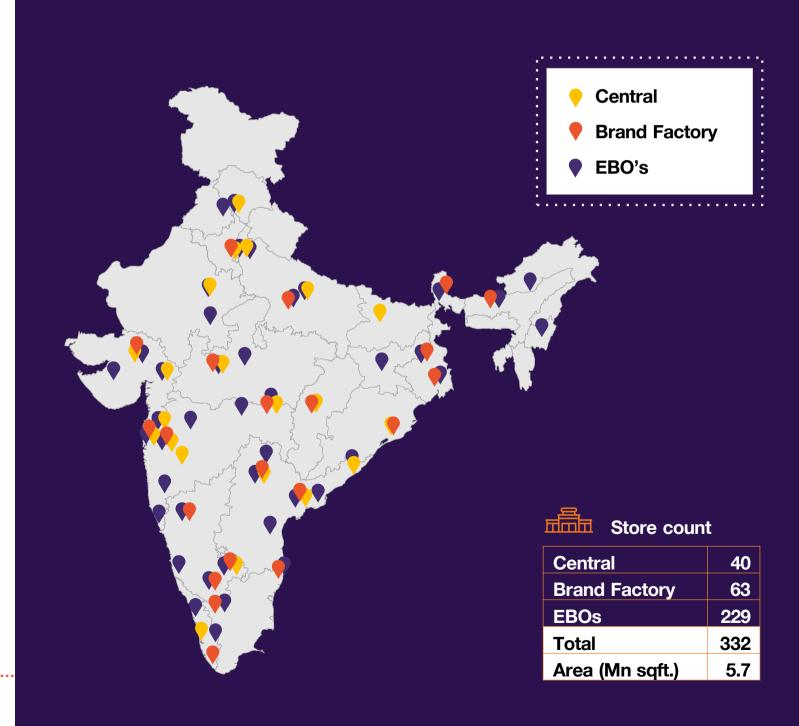




Young store vintage and vast Company store network

Age of Store	Central	Brand Factory	EBOs	Total
Greater than 5 Yrs	14	11	82	107
3-5 Yrs	9	19	63	91
Less than 2 Yrs	17	33	84	134
Total Store Count	40	63	229	332
Less than 5 Yrs Mix %	65%	83%	64%	68%

Indicative Graphical representation of store journey				
Central	Y1-Y2	Y3-Y4	Y4-Y5	Y6 Onwards
Store Maturity Cycle	Cash Break Even	Scale up	Pay Back	Matured & High ROCE
Brand Factory	Y1	Y2-Y3	Y4	Y5 onwards
Store Maturity Cycle	Cash Break Even	Scale up	Pay Back	Matured & High ROCE





Digital - Big Impact Online to Offline Campaigns





Free Shopping Weekend - India's First Ticketed Shopping Event

- Classic pass members could enter the store 11 am onwards for ₹ 150
- Premium pass members could avail early access to the store at 8 am to 11 am for ₹ 250



Overwhelming response received, with sales 12 times than any regular day;

Total unique reach on Facebook - 2 Cr







Using Social Media to Drive Consumer Interest in Fashion & Lifestyle

- SS'18 Summer Signature Fashion Launch On Instagram:
- Social engagement of 3.2 % with a reach of 8.8 Mn

Kolkata and Guwahati Central Launch:

- Kolkata: Social engagement of 1.6 % with a reach of 8.6 Mn
- Guwahati: Social engagement of 7.5 %ith a reach of 5.13 Mn

aLL and Lee Cooper – Digital initiatives

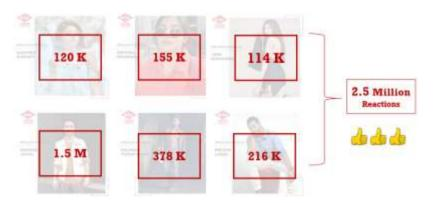


#SwaggySelfieSale



- Created a property called '#SwaggySelfieSale' to celebrate Worlds Selfie Day (on 21st June
- 10,000 + registration

#MasterOfDenim













Lakme Fashion Show Promotion



- Collaborated with ace designer, Wendell Rodricks, to create 'aLL PRIMERO' launched at Lakme Fashion
- Facebook engagement increased to 40K and Instagram views increased to 37.000



Facebook LIVE with Wendell Rodricks



1st ever Facebook
 LIVE session with
 Wendell Rodricks to
 launch the collection
 which was promoted
 aggressively on digital
 media: Google,
 Facebook & SMS

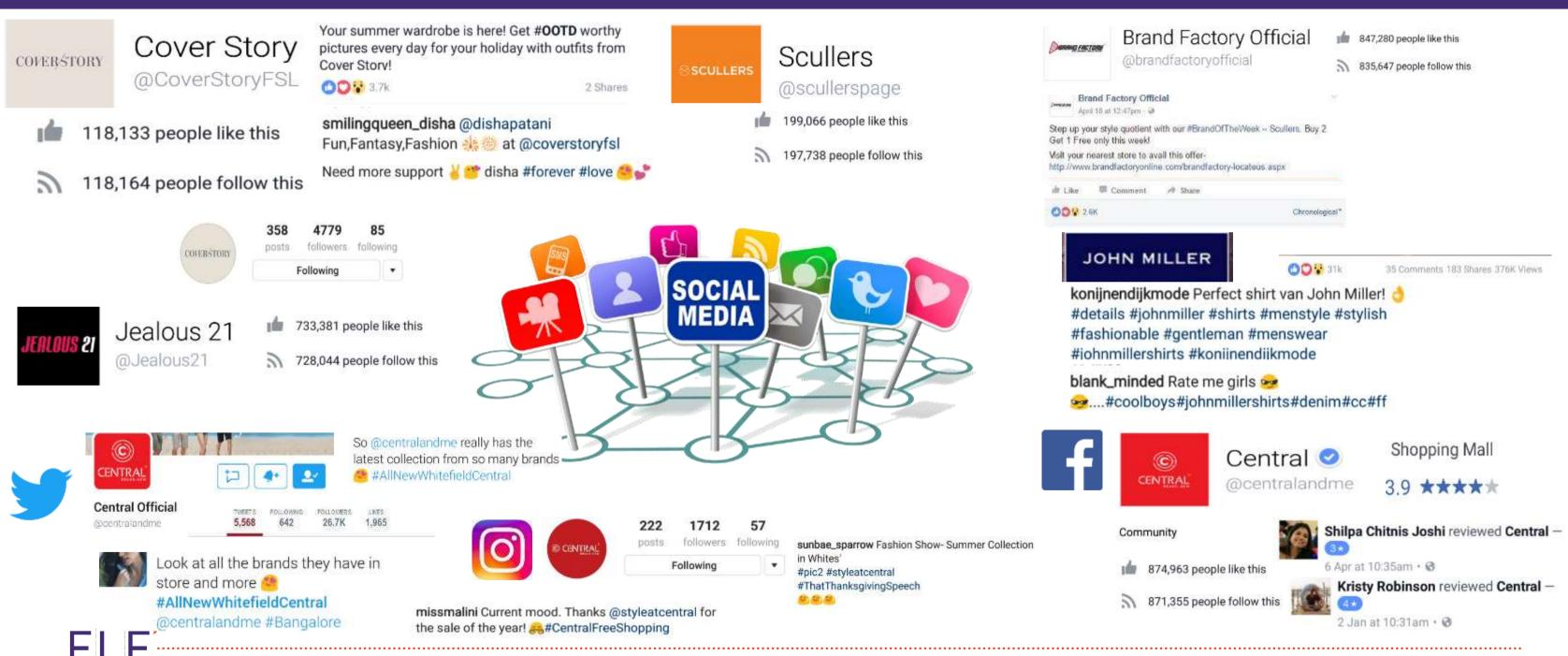
#BidToOwnAWendell Online Auction



- Created excitement & flurry among our audiences + Get New Users to the website + Give a push to the overall website traffic
- India's 1st ever LIVE online auction by a Fashion Brand
- Total registrations 5000+ & total bids across the products 1000+



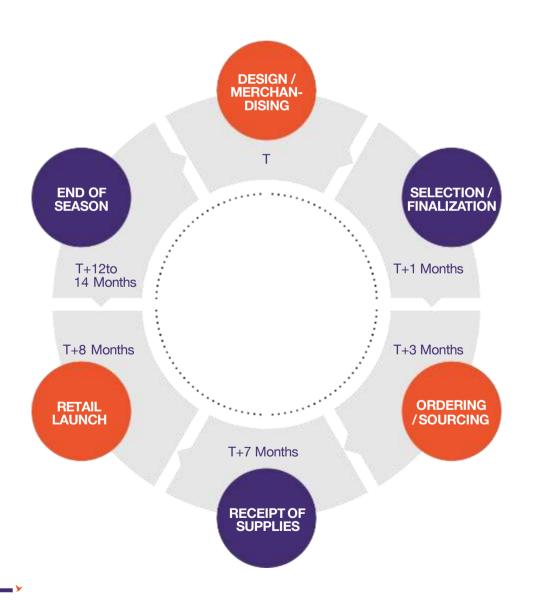
Retail and Brands Digital Footprint 3+ Mn



Typical Fashion Season

Concept to Consumption

Design to Consumer – 12 to 14 months cycle



Indicative Inventory Overview

Third Party - SoR ~ (60%)

Backed by equivalent Payables

: OwnBrands

· ~(40%)

~₹ 1,480 cr

Inventory =

Core ~(12%

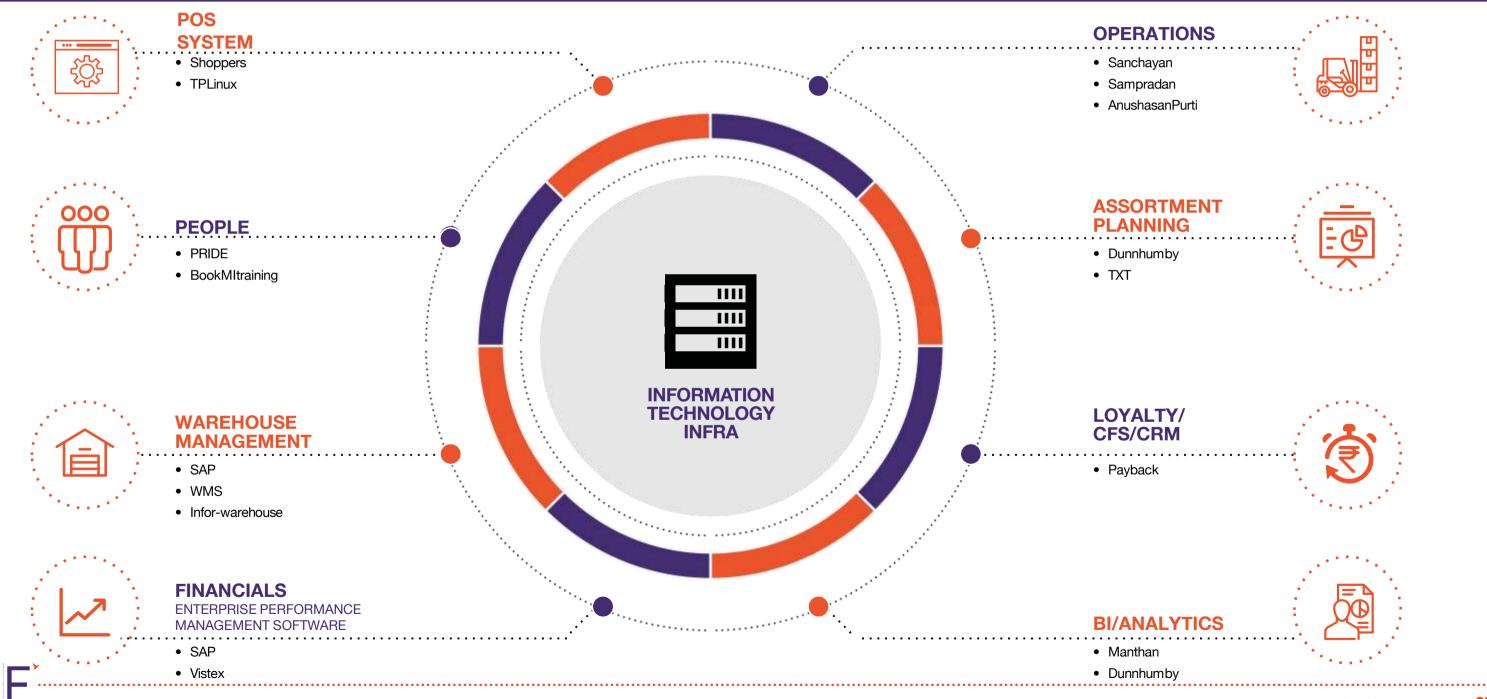
Full-year, core and non seasonal offerings

Fashion ~(28%)

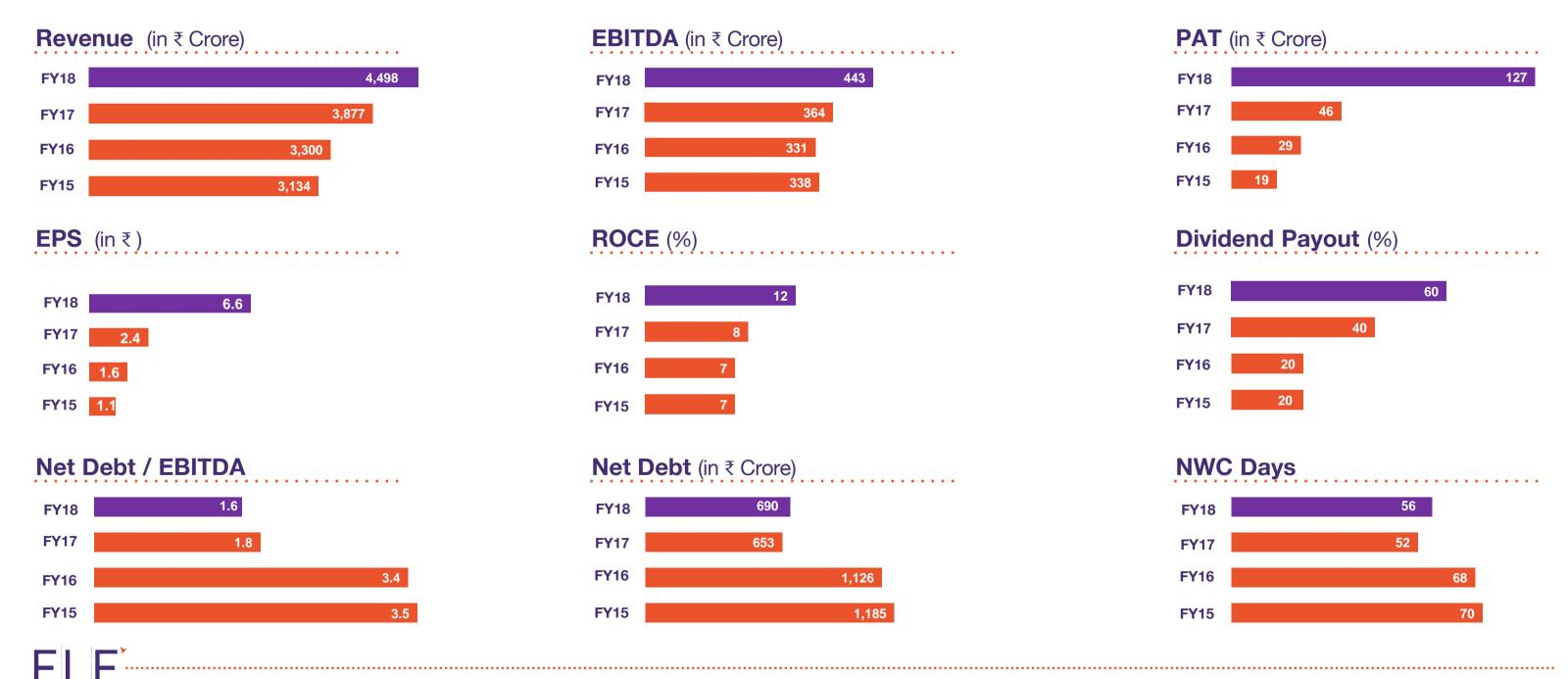
Less than 1/3rd of the overall inventory is seasonal and non core



Technological Architecture



Key Performance Highlights



Key Accounting Policies

Revenue Recognition

- Revenue is recognized basis the economic benefits that will flow to the Company and that can be reliably measured.
- Revenue from sale of products is recognized when the significant risks and rewards of ownership of the goods have been passed to the buyers.
- Sale of goods are recorded at net of trade discounts, rebates and taxes
- Revenue from services are recognized as they are rendered based on agreements/arrangements with the concerned parties and recognized net of taxes.

Fixed Assets & Depreciation

- FLFL opens its stores on leased premises and invest in fixed assets like electrical equipment, furniture & fittings. lease hold improvements etc.,
- Company depreciates its Fixed Assets over the useful life of the assets and in case of store related assets depreciation is charged basis useful life of assets or renovation period which
 ever is earlier.

Inventory

- Being the brand and retail player FLFL revenue for about 60% of its business is through third party brands. Inventory for these third party brands are in FLFL Books and equally backed by creditors hence no impact on working capital. General commercial terms for these third party brands are largely on sale or return basis.
- About 40% of FLFL revenue comes from own brands for which inventory is also owned by FLFL
- The company provides for shrinkage, aged/Damaged & Dead inventory on a periodic basis using historical rate of sales.



Ind AS adjustment

Key impact of Ind AS adjustments

- Employee stock option cost at fair value
 - Under the previous GAAP, the cost of equity-settled employee share-based plan were recognized using the intrinsic value method. Under Ind AS, the cost of equity settled share-based plan is recognized based on the fair value of the options as at the grant date
- Fair valuation of property, plant and equipment
 - In accordance with Ind AS 101, the Company has elected to measure certain items of Property, plant and equipment (PPE) at fair value as at transition date of April 01, 2016. These fair values are considered as deemed cost. All other assets are measured as per Ind AS 16. Depreciation is calculated on deemed cost effective from transition date
- Actuarial gain or loss on defined benefit obligation under OCI
 - Under Ind AS, actuarial gains and losses on re-measurements of defined benefit obligation are recognized in Other Comprehensive Income instead of Statement of Profit and Loss. Consequential tax impact is also recognised in other comprehensive income
- Discounting of interest free rent deposit
 - Under the previous GAAP, interest free lease security deposits are recorded at their transaction value. Under Ind AS, all financial assets are required to be recognized at fair value on initial recognition. Accordingly, the company has measured these deposits at fair value as at initial recognition. Difference between the fair value and transaction value of the security deposit has been recognized as prepaid rent as at initial recognition. Subsequently, security deposit is measured at amortized by recognizing interest income and prepaid rent is amortized as rent expenses
- Measurement of borrowing at amortized cost
 - Under previous GAAP, interest expense was recognized based on contractual rate and expenses directly attributable for fund raising has been charged off in statement of Profit
 and Loss when incurred. Under Ind AS, effective interest rate method is used to recognize interest expenses and for calculation of amortized cost of borrowing

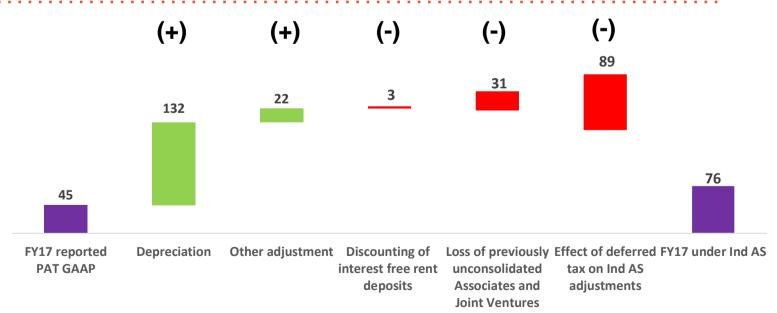


Ind AS adjustment

Key impact of Ind AS adjustments

- Employee stock option cost at fair value
- Fair valuation of property, plant and equipment
- Actuarial gain or loss on defined benefit obligation under OCI
- Discounting of interest free rent deposit
- Measurement of borrowing at amortized cost

FY17 P&L bridge with Ind AS



Particulars	2016-2017
Profit after tax as reported under previous GAAP	45
Add/(Less): Impact of Ind AS adjustments	
Impact on depreciation expenses	132
Recognition of Finance Cost on Liability portion of compound financial instrument	(2)
Discounting of interest free rent deposits	(3)
Actuarial gains/ losses on defined benefit obligation (net of tax)	(0)
Measurement of derivative at fair value	1
Income recognition on Financial Guarantee	1
Loss of previously unconsolidated Associates and Joint Ventures	(31)
Other adjustments	23
Effect of deferred tax on Ind AS adjustments	(89)
Profit or loss under Ind AS	76
Other comprehensive income under Ind AS, net of tax	0
Total comprehensive income under Ind AS	76





Thank you

Registered and Corporate Office:
Future Lifestyle Fashions Ltd
Knowledge House, Shyam Nagar, Off Jogeshwari - Vikhroli Link Road,
Jogeshwari (East), Mumbai 400 060 +91 22 30842336 www.futurelifestyle.in investorrelations@futurelifestyle.in

Contact Detail:

Kaleeswaran Arunachalam **Chief Financial Officer** Kaleeswaran.Arunachalam@futuregroup.in