

Phone : 011-46656666 Fax : 011-46656699

٦Īſ

NOTICE	ited v	BOARD
31 <sup>st</sup> ANNUAL GENERAL MEE MEMBERS OF THE COM WILL BE HELD AT	PANY	Shri Ajit Shri M.F
The Auditorium, Sri Sathya Sai Inter Institutional Area, Lodhi F	national Centre, Road	Shri S.K
Pragati Vihar, New Delhi - 1 at 3:30 P.M. on Thursday,	nited	Shri K. ł Dr. (Mrs
the 20 <sup>th</sup> day of September	- Detic	Shri Vika
SHARE TRANSFER & INVESTOR M/s RCMC Share Registry Pvt. Ltd. Unit: VLS Finance Ltd.	SERVICES	Dr. S. R
B-25/1, Ist Floor, Okhla Industrial Area New Delhi-110020 Ph. : 011 26387320-21-23 Fax : 011 2	1400	Shri. D.I
Email : investor.servies@rcmc.delhi.ii		Shri R. E
Our e-mail address : For investor services : hconsul Other than above : vls@vsnl.co		COMPA Shri H.
For investor services : hconsul		Shri H. AUDITC M/s. M.I Chartere
For investor services : hconsul Construction of the services : hconstruction	<sup>im</sup>	
For investor services : hconsul Other than above : vls@vsnl.co visit us at www.vlsfinance.com	Page No.	Shri H. AUDITC M/s. M.I Chartere 407, Ne 27, Bara New De BANKE HDFC E
For investor services : hconsul Other than above : vls@vsnl.co visit us at www.vlsfinance.com CONTENTS Directors' Report	Page No.	Shri H. AUDITC M/s. M.I Charterd 407, Ne 27, Bara New De BANKE
For investor services : hconsul Other than above : vls@vsnl.co visit us at www.vlsfinance.com CONTENTS Directors' Report Report on Corporate Governance	Page No. 1-29 e 19-26	Shri H. AUDITC M/s. M.I Chartere 407, Ne 27, Bara New De BANKE HDFC E UCO Ba
For investor services : hconsul Other than above : vls@vsnl.co visit us at www.vlsfinance.com CONTENTS Directors' Report Report on Corporate Governance Auditors' Report Balance Sheet Profit & Loss Account	Page No. Page No. 1-29 	Shri H. AUDITC M/s. M.I Chartere 407, Ne 27, Bara New De BANKE HDFC E UCO Ba EQUITY THE NA Exchang G Block
For investor services : hconsul Other than above : vls@vsnl.co visit us at www.vlsfinance.com CONTENTS Directors' Report Report on Corporate Governance Auditors' Report Balance Sheet	Page No. Page No. 1-29 	Shri H. AUDITC M/s. M.I Chartere 407, Ne 27, Bara New De BANKE HDFC E UCO Ba EQUITY THE NA Exchang G Block Bandra
For investor services : hconsul Other than above : vls@vsnl.co visit us at www.vlsfinance.com CONTENTS Directors' Report Report on Corporate Governance Auditors' Report Balance Sheet Profit & Loss Account	Page No. Page No. 1-29 	Shri H. AUDITC M/s. M.I Chartere 407, Ne 27, Bara New De BANKE HDFC E UCO Ba EQUITY THE NA Exchang G Block
For investor services : hconsul Other than above : vls@vsnl.co visit us at www.vlsfinance.com CONTENTS Directors' Report Report on Corporate Governance Auditors' Report Balance Sheet Profit & Loss Account Notes	Page No. Page No. 1-29 	Shri H. AUDITC M/s. M.I Chartere 407, Ne 27, Bara New De BANKE HDFC E UCO Ba EQUITY THE NA Exchang G Block Bandra BSE LT 25, Phire

# DIRECTORS :

Shri Ajit Kumar	Chairman-Independent Director
	(DIN:00106597)
Shri M.P. Mehrotra	Executive Vice-Chairman
	(DIN:00016768)
Shri S.K. Agarwal	Managing Director
	(DIN: 00106763)
Shri K. K. Soni	Director-Finance & CFO
	(DIN:00106037)
Dr. (Mrs.) Neeraj Arora	Non-Executive Director
	(DIN:07191167)
Shri Vikas Mehrotra	Non-Executive Director
	(DIN:06476150)
Dr. S. Ramesh	Independent Director
	(DIN:00126120)
Shri. D.K. Mehrotra	Independent Director
VLC	(DIN:00142711)
Shri R. Bandyopadhyay	Independent Director
	(DIN :01122778)
	inance -

SECRETARY nsul

uri & Co. Accountants, elhi House, amba Road, 110001

HARES LISTED AT :

ONAL STOCK EXCHANGE OF INDIA LTD. Plaza, 5th Floor, Plot No. C/1, andra Kurla Complex, Mumbai-400051.

(formerly THE BOMBAY STOCK EXCHANGE), Jeejeebhoy Towers, t, Mumbai - 400 001.

UTTA STOCK EXCHANGE LTD nge, Kolkata-700 001.

# Attention Members

In order to improve investor services and payment of dividend, we request you to update / register your postal, email address and Bank Account details with Company in case of holding in physical form. The holders in demat (electronic) form may register the same with concerned depository participant.

> N.B. : Members/Proxy are requested to bring their copy of Annual Report at the Meeting as extra copies have not been printed due to high cost of paper/Printing

# VLS VLS FINANCE LTD.

#### DIRECTORS' REPORT

Your Directors are pleased to present the 31<sup>st</sup> Annual Report of the Company together with the Audited Annual Accounts for the year ended 31<sup>st</sup> March, 2018.

1.	Financial Results	(Rs. in Lakhs)

F	or the year ended 31st March, 2018	For the year ended 31st March, 2017*
Gross Receipts	209316.72	269227.74
Profit before Interest, Finance C		0000 40
& Depreciation	2500.18	6269.13
Less: Interest & Finance Charge		12.52
Profit before Depreciation	2499.11	6256.61
Less: Depreciation	60.57	35.53
Profit before exceptional & extraordinary items & tax	2438.54	6221.08
Less: Provision for diminution o value of assets (net)	f 600.00	1150.00
Profit before Tax	1838.54	5071.08
Less: Provision for Taxation/(Cr	edits) 353.71	1321.49
Profit after Tax	1484.83	3749.59
Surplus brought forward from		
previous year	8430.49	5146.23
Less: i) Proposed dividend on Equity Shares	386.62	386.62
ii) Dividend distribution ta	ax <b>79.47</b>	78.71
Available for Appropriation	9449.23	8430.49
Appropriations:		
To General Reserve	0.00	0.00
Surplus c/f	9449.23	8430.49

 \* (Figures have been regrouped / recast to conform to current year's figures)

#### 2. Management Discussion and Analysis

## **Financial Review**

During the year under review, profit before tax was Rs.1838.54 lakhs as compared to Rs. 5071.08 lakhs for the previous year. The profit after tax stood at Rs. 1484.83 lakhs as compared to Rs. 3749.59 lakhs during the previous year.

## **Industry Structure and Development**

The global economy growth according to Goldman Sachs economic survey estimation is now at 4 percent and growth of developing Asian economies is estimated to be 6 percent, by Asian Development Bank (ADB) report. The financial markets have been showing a confident run as compared to last financial year. ADB report pegs Indian economy to grow at 7.3 percent for the current financial year. However, increasing divergence in monetary policies and volatility of capital flows coupled with foreign economic decisions viz. Brexit, United States trade agreement re-negotiations etc. paints an uncertain time ahead for our economy.

The growth prospects of the Emerging Asian economies (Southeast Asia, China and India) are expected to remain robust over the medium term amid global economic uncertainty. The Asian region is expected to grow at 6 percent in 2018–2019.

#### **Outlook, Risks and Concerns**

The country's equity markets remains promising for both global and domestic investors. The underlying strength of Indian consumption and demand, continues to remain healthy. The performance of your Company is closely linked to those of the stock markets. The growth tendencies for 2018-2019 are expected to be mostly reflective of the developments in these areas. Your Company has been making use of available opportunities in the capital markets for its operations, keeping in view its business objectives.

Our approach to risk management is based on our extensive experience and well placed risk management framework. The Company is exposed to normal industry risks such as credit, interest rate, economic, currency, political, market and operational risks. The Company views risk management as integral to its business for creating and maintaining best practices in business operations and administration.

## **Opportunities and Threats**

The continuing emphasis on 'Make in India' by government is expected to infuse further capital investment in the country and thus more opportunity for financial sector. The relaxation of foreign investment rules has received a positive response from the financial sector. The Company is looking forward to grasp the available opportunities. The Company will also focus on permitted avenues as a member of the Stock Exchange. The uncertain state of the global economy however remains a cause of concern.

## Adequacy of Internal Financial Control Systems

The management in consultation with Internal Auditors monitor and evaluate the efficacy and adequacy of internal financial control systems in the Company, its compliance with operating systems, accounting procedures and policies at all levels of the Company and its subsidiaries. The audit observations and the corrective actions thereon are presented to the Audit Committee of the Board. The control framework is established and maintained by the Company. The observations by the internal and statutory auditors are perused by the Management, the Audit committee as well as the Board for proper implementation. The Company's internal financial controls have been found to be adequate and effective.

#### Segment wise Performance

Accounting Standard (AS-17) relating to "Segment Reporting" has been complied with. The gross operating income and profit from the other segment is below the norms prescribed in AS-17, hence separate disclosure has not been made.

## **Cautionary Statement**

The statements in the above analysis, describing the Company's estimates, expectations or predictions may be 'forward looking statements' within the meaning of applicable securities laws and regulations. The actual results may differ from those expressed or implied. Important factors that could make a difference to the Company's operations include changes in government regulations, tax regimes, economic developments within the country and abroad, and other related factors.

#### 3. Dividend & Reserve

The Board has recommended 10% dividend on equity shares i.e. Rs.1/- per equity share for the year 2017-18 subject to approval of members. The dividend, if approved, will be paid to the registered members as on the date of book closure for the purpose of Annual General Meeting scheduled to be held on 20/09/2018. No amount was proposed to be transferred to the reserve during the year under review.

#### 4. Directors/ Key Managerial Personnel (KMP)

The following changes have occurred from 01/04/2017 till the date of this report in the composition of the Board of Directors/ Key Managerial Personnel of your Company:

#### Directors:

In accordance with the provisions of Article 89 of the Articles of Association of the Company, Shri K. K. Soni- Director Finance & CFO and Shri Vikas Mehrotra -Director will retire by rotation at the ensuing Annual General Meeting of your Company ('AGM') and being eligible, offer themselves for re-election. The Board recommends their appointment.

In order to comply with recent amendment in SEBI (Listing Obligation and Disclosure Requirements) Regulations, 2015, the Board also recommends for approval of Members by way of special resolution, the continuation of Non –Executive Directors, namely Shri Ajit Kumar (DIN:00106597) and Dr. S. Ramesh (DIN:00126120) – Independent Directors who have attained the age of 75 years, till their respective tenure of appointment, after 31/03/2019. Further details have been provided in the Notice for convening 31st Annual General Meeting of the Company.

### Key Managerial Personnel (KMP):

Pursuant to the provisions of sub-section (51) of Section 2 and Section 203 of the Act read with the Rules framed thereunder, the following persons were Key Managerial Personnel of the Company as on March 31, 2018:

- 1. Shri S. K. Agarwal, Managing Director
- 2. Shri K. K. Soni, Director Finance & Chief Financial Officer
- 3. Shri H. Consul, Company Secretary

There was no change in the key managerial personnel of your Company during the year under review.

#### 5. Independent Directors

In terms of the provisions of sub-section (6) of Section 149 of the Act and Regulation 16 of the Listing Regulations, the Company has received declarations from all the Independent Directors of the Company that they meet with the criteria of independence as provided in the Act and the Listing Regulations. Further, the Non-Executive Directors of the Company had no pecuniary relationship or transactions with the Company, other than sitting fees, and reimbursement of expenses, if any, incurred by them for the purpose of attending meetings of the Company.

#### 6. Annual Return extract (MGT-9)

The details forming part of the extract of the Annual Return for the year 2017-18 in Form MGT-9 is enclosed as **Annexure A**.

## 7. Contracts with Related Party

The disclosure in prescribed form AOC-2 is enclosed as Annexure B.

## 8. Directors' Responsibility Statement

Pursuant to the provisions of Section 134(3) of the Companies Act, 2013, the Directors hereby confirm:

- that in the preparation of the annual accounts for the financial year ended 31st March, 2018, the applicable accounting standards have been followed, along with proper explanation relating to material departures;
- b. that they have selected such accounting policies and applied them consistently and made judgments and estimates that are reasonable and prudent, so as to give a true and fair view of the state of affairs of the Company at the end of the financial year and of the profit of the Company for that period;
- that they have taken proper and sufficient care for the maintenance of adequate accounting records in accordance with the provisions of the Companies Act, 2013 for safeguarding the assets of the Company and for preventing and detecting fraud and other irregularities;
- d. that they have prepared the Annual Accounts for the financial year ended 31st March, 2018 on a 'going concern' basis;
- e. that they have laid down Internal Financial controls to be followed by the Company and that such Internal Financial Controls are adequate and effective and
- f. that the Directors have devised proper systems to ensure compliance with the provisions of all applicable laws and that such systems are adequate and operating.

#### 9. Evaluation of Board/Committees/Individual Directors

The Board routinely carries out the annual performance evaluation of its own performance, its Committees and Directors. The said exercise is led by the independent directors and the Chairman. The evaluation process focused on different aspects of the Board and Committees functioning such as composition of the Board and Committees, experience and competence, performance of specific duties and obligations, governance issues etc. Separate exercise was carried out to evaluate the performance of individual directors on parameters such as attendance, contribution and independent judgment. The aim was to assess the effectiveness of the Board's/Committees' processes, and to identify any actions required to improve effectiveness. The review thus focused on the following associated areas viz. structure, leadership, strategy, risks, decision making and development.

The evaluation process comprised the following:

- Review of Board, Committees and management information and other relevant documentation
- Meetings with key individuals within the organization.
- Discussions with all directors on the Board, Committee members focusing on aspects of the Board's and Committees' composition; strategy, risk and controls; decision-making, roles and performance of the Chairman, independent directors, executive directors and other non-executive directors.

Given the experience and qualifications of the Board members, it was not considered necessary to engage external persons to facilitate the evaluation process. Further, a meeting of Independent Directors, chaired by Shri Ajit Kumar, Chairman & Independent Director, was held pursuant to Schedule IV of the Act and the Listing Regulations to review the performance of the Chairman, Non-Independent Directors of the



Company and the performance of the Board as a whole. The Directors also discussed the quality, quantity and timeliness of flow of information between the Company management and the Board, which is necessary for the Board to effectively and reasonably perform their duties. Most directors have rich experience of corporate environment and so they are accustomed to having their performance regularly evaluated. The Directors have expressed their satisfaction with the evaluation process.

As per the provisions of section 178(2) of Companies Act, 2013, the Nomination and Remuneration Committee carried out annual evaluation of each Director's performance in its meeting held on 19th July, 2018.

## 10. Independent Directors

Independent Directors of your Company have complied with the relevant provisions of the law relating to their appointment and they continue to comply with the provisions of the Companies Act, 2013 and the listing regulations. All Independent Directors are in their first five year term. During the year ended 31/03/2018, 1 (one) meeting of Independent Directors was held on 24/01/2018.

Details of meeting(s) attended by the Independent Directors in the relevant period are as below:

S. No.	Name of Director	Whether Chairman/ Member	No. of meetings attended during F.Y. 2017-18 & Dates		
1	Shri Ajit Kumar	Chairman	1	24/01/2018.	
2	Dr. S. Ramesh	Member	1	24/01/2018.	
3	Shri R. Bandyopadhyay	Member	1	24/01/2018.	
4	Shri D.K. Mehrotra	Member	1	24/01/2018.	

# 11. Proper systems to ensure that compliances were adequate and effective

The professional conduct sets expectations that all employees shall comply with all laws and regulations governing company's conduct. Information is reported upwards internally within the organization to senior management and, as appropriate, also shared with the Board of Directors and/or the external auditors. Information is reported externally in public filings, if it meets the criteria for requiring public disclosure.

## 12. Corporate Social Responsibility (CSR)

The Company is covered under the threshold prescribed under the Act for CSR. The Company had spent a total of Rs. 25,50,000/- in the financial year 2017-2018 for its chosen CSR initiatives as per the CSR policy. A contribution of Rs. 20 lakhs was made to Lal Bahadur Shastri National Memorial Trust ("LBST"), 1 Motilal Nehru Place, New Delhi-110011 for construction of Laboratory for Mechanical Engineering course at Lal Bahadur Shastri Polytechnic in Village Manda, Near Allahabad (U.P.). Additionally, a contribution of Rs. 5.50 lakhs was made to a Gurgaon based non-profit organisation namely, IIMPACT which promotes primary education of girls in rural areas of Kanpur Dehat, Uttar Pradesh. All the CSR proposals are vetted and recommended by the CSR Committee to the Board of Directors for their approval.

#### Statement of CSR allocation and expenditure

			(in Rs.)
Financial	Allocated	Amount	Amount Unspent
Year	Amount	Spent	(cumulative)
2014-2015	6,47,440/-	0	6,47,440/-
2015-2016	8,46,347/-		14,93,787/-
		6,48,000/-	8,45,787/-
2016-2017	7,98,376/-		16,44,163/-
		1,00,000/-	
		6,56,250/-	
		5,50,000/-	3,37,913/-
2017-2018	44,19,495/-		47,57,408/-
Less : Excess	-7,66,667/-		-7,66,667/-#
allocation		1	39,90,741/-
		20,00,000/-	
		5,50,000/-	14,40,741/-
2018-2019	42,12,952/-		56,53,693/-*



- # In the financial year 2016-17 the figure of profit before tax of Rs. 62,21,07,779/- was inadvertently considered for CSR calculations instead of Rs. 50,71,07,779/-. Accordingly allocation figure of Rs.44,19,495/- was computed involving excess allocation of Rs.7,66,667/-. The anomaly has now been corrected.
- \* Amount available for CSR expenditure in 2018-2019. The report of CSR Committee in terms of Section 135 of the Companies Act, 2013 is enclosed as Annexure–C to this report.

#### 13. Number of Board Meetings

Relevant details have been provided in the report on corporate governance enclosed as **Annexure D** of this annual report.

#### 14. Policies

Your Company has formulated following policies to better perform its functions and deliver results.

## A. Corporate Social Responsibility Policy

The CSR policy can be accessed at company's website viz. <u>www.vlsfinance.com</u> under the head 'Investor Relations'.

#### B. Related Party Transaction

The detailed policy may be accessed at www.vlsfinance.com

The Board of Directors (the "Board") of VLS Finance Limited (the "Company") has adopted this Policy. The said Policy includes the materiality threshold and the manner of dealing with Related Party Transactions ("Policy") in compliance with the requirements of Section 188 of the Companies Act, 2013 and conforms to the requirements of regulation 23 of the Listing Regulations.

This Policy applies to transactions between the Company and one or more of its Related Parties. It provides a framework for governance and reporting of Related Party Transactions including material transactions.

This Policy is intended to ensure due and timely identification, approval, disclosure and reporting of transactions between the Company and any of its Related Parties in compliance with the applicable laws and regulations as may be amended from time to time.

#### C. Board diversity

The detailed policy may be accessed at www.vlsfinance.com

VLS Finance Ltd. recognises and embraces the benefits of having a diverse Board and sees increasing diversity at Board level as an essential element in maintaining a competitive advantage. A truly diverse Board will include and make good use of differences in the skills, regional and industry knowledge and experience, background, race, gender and other distinctions between Directors. These differences will be considered in determining the optimum composition of the Board and when possible would be balanced appropriately. All Board appointments shall be made on merit, in the context of the skills, experience, independence and knowledge which the Board as a whole requires to be effective.

## D. Risk Management

The detailed policy may be accessed at www.vlsfinance.com

The Company has formed Risk Management Policy to ensure appropriate risk management within its systems and culture. The Company operates in a competitive environment and is generally exposed to various risks at different times such as technological risks, business risks, operational risks, financial risks, etc. The Board of Directors and the Audit Committee of the Company shall periodically review the Risk Management Policy of the Company so that the Management controls the risk through properly defined network.

The Company has a system based approach to business risk management backed by strong internal control systems. A strong independent Internal Audit Function at the corporate level carries out risk focused audits across all businesses, enabling identification of areas where risk managements processes may need to be improved. The Board reviews internal audit findings, and provided strategic guidance on internal controls, monitors the internal control environment within the Company and ensures that Internal Audit recommendations are effectively implemented.

The combination of policies and procedures adequately addresses the various risks associated with your Company's businesses.

## E. Anti-sexual harassment mechanism

The detailed mechanism may be accessed at <u>www.vlsfinance.com</u> The Company has in place an Anti-Sexual Harassment Policy in line with the requirements of The Sexual Harassment of Women at the Workplace (Prevention, Prohibition & Redressal) Act, 2013. All women employees interalia permanent, contractual, temporary, trainees are covered under this policy.

The Internal Complaints Committee is headed by the woman Director on the Board. There were no complaints received from any employee or otherwise during the year under review and no complaints were pending as on 31/03/2018.

#### F. Nomination and Remuneration Policy

#### Title:

This Policy shall be called 'VLSF Nomination and Remuneration Policy.'

### Objective:

The provisions in the Companies Act, 2013 and corresponding provisions in the revamped Regulation 19 of the SEBI (Listing Obligations & Disclosure Requirements) Regulations, 2015 have ushered Indian corporate system in to a new era of Corporate Governance placing onerous governance responsibilities on the shoulders of the Board of Directors and Key Managerial Personnel of the Companies.

Section 178 of the Companies Act, 2013 and clause 49 of the Listing Agreement provide the necessary legal impetus for companies to have a policy and criteria for various matters like the remuneration of directors, key managerial persons and other employees, training of Independent Directors and performance evaluation of directors.

Considering this it is necessary to ensure quality of persons on the Board of Directors of the Company as well as in the Key Managerial personnel, as these are the persons who are entrusted with the responsibility of policy formulation for, direction to and execution of the business and operations of the Company.

#### **Definitions:**

Board means the Board of Directors of VLS FINANCE LIMITED. Company means VLS Finance LIMITED.

**Committee** means Nomination and Remuneration Committee of Board of Directors.

**Director** means a person who has been appointed as such on the Board of the Company and includes Executive as well as Non-Executive Directors.

**Executive Director** means a Director who is in the whole time employment of the Company and includes a Managing Director as well as a Whole time Director and Manager, if member of the Board.

**Government** includes Central Government as well as any of the State Governments, any statutory authority, tribunal, board or a governmental or semi-governmental authority or any authority or agency recognized by the Government.

HR Department means the Human Resource Department of the Company.

**HR Policy** means the Policy of the Company defining the criteria and process for the recruitment, training, appraisal etc. and dealing with other matters concerning the employees of the Company.

Key Managerial Person means a person appointed as such by the Board under Section 203 of the Companies Act, 2013.

**Nomination & Remuneration Committee** means the Committee of the Board constituted as such under the provisions of Section 178 of the Companies Act, 2013.

**Non-Executive Director** means a Director who is not in the whole time employment of the Company and includes an Independent Director, Promoter Director and Nominee Director.

Policy means this policy, as amended from time to time.

#### Contents of the Policy:

This Policy contains following:

- Process for the selection and appointment of Directors and Key Managerial Personnel;
- b) Criteria for determining remuneration of the Directors, Key



Managerial Personnel and other employees of the Company;

- c) Training of Independent Directors.
- <u>Selection of Directors and Key Managerial Personnel</u> In case of Executive Directors and Key Managerial Personnel, the selection can be made in either of the ways given below:
  - a) by way of recruitment from outside;
  - b) from within the Company hierarchy; or
  - c) Upon recommendation by the Chairman or other Director.

The appointment may be made either to fill up a vacancy caused by retirement, resignation, death or removal of an existing Executive Director or it may be a fresh appointment. In case of Non-Executive Directors the selection can be made in either of the ways given below:

a) by way of selection from the data bank of Independent Directors maintained by the Government.

b) Upon recommendation by Chairman or other Director.

The appointment may be made either to fill up a vacancy caused by resignation, death or removal of an existing Non-Executive Director or it may be appointment as an additional director or an alternate director.

- (II) Qualifications, Experience and Positive Attributes of Directors
  - a) While appointing a Director, it shall always be ensured that the candidate possesses appropriate skills, experience and knowledge in one or more fields of finance, law, management, sales, marketing, administration, research, corporate governance, technical operations or other disciplines related to the company's business.
  - In case of appointment as an Executive Director, the b) candidate must have the relevant technical or professional qualifications and experience as are considered necessary based on the job description of the position. In case no specific qualification or experience is prescribed or thought necessary for the position then, while recommending the appointment, the HR Department shall provide the job description to the Committee and justify that the qualifications, experience and expertise of the recommended candidate are satisfactory for the relevant appointment. In such circumstances, the Committee may, if considered necessary, call for an expert opinion on the appropriateness of the qualifications and experience of the candidate for the position of the Executive Director.
  - c) In case of appointment as a Non-Executive Director, the candidate must be a graduate or possess diploma or a professional qualification in the field of his practice / profession / service and shall have not less than five years of working experience in such field as a professional in practice, advisor, consultant or as an employee, provided that the Board may waive the requirements of qualification and /or experience under this paragraph for a deserving candidate.
  - d) The Board, while making the appointment of a Director, shall also try to assess from the information available and from the interaction with the candidate that he is a fair achiever in his chosen field and that he is a person with integrity, diligence and open mind.
- (III) Process for Appointment of Directors and Key Managerial Personnel

(A) <u>Process for the appointment of Executive Directors and Key</u> <u>Managerial Personnel:</u>

- a) A proposal for the appointment of an Executive Director / Key Managerial Personnel with such details as may be prescribed shall be submitted for the consideration of the Committee. The proposal with recommendation of committee will be placed before the Board.
- b) The Board shall, based on the information available in the proposal and recommendation of committee deliberate upon the necessity for appointment, expertise,

skill and knowledge of the candidate and reasonableness of the remuneration.

- c) The Board may call and seek the help of any other Company Official including the recommender or a Key Managerial Personnel while finalizing the appointment. The recommender shall not take part in the discussion or voting on the appointment of a Key Managerial Personnel.
- (B) Process for the appointment of Non- Executive Directors:
  - A proposal for the appointment of a Non-Executive Director with such details as may be prescribed shall be submitted for the consideration of the committee. The proposal with recommendation of committee will be placed before the Board.
  - b) The Board, based on the information available in the proposal, shall deliberate upon the necessity for appointment, integrity, qualifications, expertise, skill and knowledge of the candidate.
- (IV) <u>Remuneration of Directors, Key Managerial Personnel and</u> <u>other Employees</u>
  - a) While determining the remuneration of Executive Directors and Key Managerial Personnel, the Board shall consider following factors:
    - Criteria / norms for determining the remuneration of such employees prescribed in applicable statutory provisions and Company's internal criteria for remuneration.
    - ii) Existing remuneration drawn.
    - iii Industry standards, if the data in this regard is available.
    - iv) The job description.
    - v) Qualifications and experience levels of the candidate,
    - Remuneration drawn by the outgoing employee, in case the appointment is to fill a vacancy on the death, resignation, removal etc. of an existing employee.
    - vii) The remuneration drawn by other employees in the grade with matching qualifications and seniority, if applicable.
  - b) The determination of remuneration for other employees shall be governed by the HR Policy.
  - c) The proposal for the appointment of an Executive Director / Key Managerial Personnel shall provide necessary information in this regard including recommendation of Committee to the Board in arriving at the conclusion as to whether or not the remuneration offered to the candidate is appropriate, reasonable and balanced as to the fixed and variable portions (including the commission).
  - d) The remuneration payable to the Executive Directors, including the Commission and value of the perquisites, shall not exceed the permissible limits as are mentioned within the provisions of the Companies Act, 2013.
  - e) The Executive Directors shall not be eligible to receive sitting fees for attending the meetings of the Board or committees thereof.
  - f) The Non-Executive Directors shall not be eligible to receive any remuneration / salary from the Company. However, the Non-Executive Directors shall be paid sitting fees for attending the meeting of the Board or committees thereof and commission, as may be decided by the Board / shareholders from time to time.

The Non-Executive Directors shall also be eligible to receive reimbursement of reasonable out-of-pocket expenses incurred by them for attending the meetings of the Board, committees or shareholders, including travelling and lodging & boarding expenses or such other expense incurred by them regarding the affairs of the

Company on an actual basis.

g) The amount of sitting fee and commission payable to Non-Executive Directors shall not exceed the limits prescribed therefor under the provisions of the Companies Act, 2013.

Explanation: For the purposes of this Policy, Remuneration shall mean the Cost to the Company and shall include the salary, allowances, perquisites, performance incentive and any other facility provided or payment made to the employee.

(V) Training of Independent Directors

The Company shall arrange to provide training to Independent Directors to familiarize them with the Company, their roles, rights and responsibilities in the Company, nature of the industry in which the Company operates, business model of the Company etc.

The training may be provided in any of the ways given below:

- a) By providing reading material to the Independent Director(s) giving all relevant information about the Company, industry and the role of Independent Directors.
- b) An induction program devised for the Independent Director(s) wherein structured training is provided to the Independent Director(s) either exclusively or with other officials of the Company who are due for such induction / training.
- c) Such other manner as may be prescribed by applicable law or decided by the Board.

#### Interpretation:

- a) Any words used in this policy but not defined herein shall have the same meaning ascribed to it in the Companies Act, 2013 or Rules made thereunder, SEBI Act or Rules and Regulations made thereunder, Listing Agreement, Accounting Standards or any other relevant legislation / law applicable to the Company.
- b) The reference to the male gender in the Policy shall be deemed to include a reference to female gender.
- c) In case of any dispute or difference upon the meaning / interpretation of any word or provision in this Policy, the same shall be referred to the Committee and the decision of the Committee in such a case shall be final. In interpreting such term / provision, the Committee may seek the help of any of the officers of the Company or an outside expert as it deems fit.

#### Amendments:

The Board of Directors shall have the power to amend any of the provisions of this Policy, substitute any of the provisions with a new provisions or replace this Policy entirely with a new Policy

#### G. Vigil Mechanism /Whistle Blower

The Company is committed to adhere to the highest standards of ethical, moral and legal conduct of business operations. Vigil (whistleblower) mechanism provides a channel to the employees and directors to report to the management concerns about unethical behaviour, actual or suspected fraud or violation of the code of conduct or policy. The mechanism provides for adequate safeguards against victimization of directors and employees who avail of the mechanism and also provide for direct access to the Chairman of the Audit Committee in exceptional cases.

The detailed policy may be accessed at www.vlsfinance.com.

## 15. Corporate Governance and Compliance Certificate

We have reported in **Annexure D** to this report, the extent of compliance of Corporate Governance practices in accordance with Regulation 34(3) of the SEBI (Listing Obligations & Disclosure Requirements) Regulations, 2015.

#### 16. Auditors

#### Statutory Auditors

In terms of Section 139 read with Companies (Audit and Auditors) Rules, 2014 M/s. M. L. Puri & Co. - Chartered Accountants, (FRN: 002312N)

VLS VLS FINANCE LTD.

had been appointed for a period of 5 years i.e. from the conclusion of 30th Annual General Meeting till the conclusion of 35th Annual General Meeting of the Company subject to ratification of their appointment by members every year and other compliances, if any as per applicable regulations.

However, with the enforcement of Section 40 of the Companies Amendment Act, 2017 w.e.f. 07/05/2018 the provision relating to ratification of appointment of Statutory Auditors in the intervening period as envisaged in Section 139 of the Companies Act, 2013 from Members had been omitted. The Government had also notified the amendment in relevant rules to this effect from the same date. The ratification of appointment of Statutory Auditors by the Members is, therefore, no longer required. The remuneration of Statutory Auditors for each financial year during their tenure would however continue to be fixed by the Members though they may authorise the Board to fix the remuneration every year. Such authorisation can be made for the remaining tenure of Auditors to obviate yearly authorising the Board to fix the remuneration of Statutory Auditors for remaining period of their tenure as set out in relevant item in the Notice for ensuing AGM.

#### Secretarial Auditor

The Board in its meeting held on 17/05/2018 has appointed Ms. Pooja Gandhi –Practicing Company Secretary (CoP:11351) as Secretarial Auditor for the year 2018-2019.

The provisions relating to cost records and audit are not applicable to your company.

## 17. Secretarial Audit Report

The Secretarial Audit Report submitted by Secretarial Auditor in terms of Section 204 of the Companies Act, 2013 read with Rule 9 of the Companies (Appointment and Remuneration of Managerial Personnel) Rules, 2014, is enclosed as **Annexure E**. There are no adverse comments/observations by Secretarial Auditor requiring explanation by the Board.

### 18. Auditors' Report

The observations made by the Statutory Auditors, with reference to notes on accounts for the year under report, have been adequately dealt with in the relevant Notes forming part of Financial Statements and need no further comments from Directors.

#### 19. Statutory Information

- During the year under review, the Company did not absorb any new technology or carry out any R&D related activity for this purpose. However, use of energy efficient devices, wherever possible, in conducting business of Company is part of its administration policies. The detailed disclosure is enclosed as **Annexure F** to this report.
- The shares of the Company are presently listed at BSE Ltd., The National Stock Exchange of India Ltd., Mumbai and The Calcutta Stock Exchange Ltd., Kolkata. The proposal to delist the shares from the Calcutta Stock Exchange Ltd., where no trading of the Company's shares had been done for past many years, is under consideration by the management.
- The Company has paid the annual listing fees for the year 2018-2019 to all the aforesaid Stock Exchanges.
- Your Company's principle business is acquisition of securities; hence Section 186 of the Act is not applicable.
- Your Company has not issued equity shares with differential voting rights, sweat equity or ESOP in terms of Section 43 and Section 62 of the Companies Act, 2013, during the year under review.
- No revision of financial statements or Board's Report has been made in terms of Section 131 of the Companies Act, 2013, during the year under review.
- For continuing the directorship of non-executive directors who have attained the age of seventy five years a special resolution would be required to be passed at the ensuing Annual General Meeting of the Company. This is pursuant to the SEBI Notification No. SEBI/ LAD-NRO/GN/2018/10 dated May 09, 2018 through which it has amended the SEBI (Listing Obligations and Disclosures Requirement) Regulations, 2015. This amendment is going to be effective from April 01, 2019. No independent director was reappointed through special resolution during the year under review.

- Disclosure relating to ratio of the remuneration of each director to the median employee's remuneration in terms of Section 197(12) of the Companies Act, 2013 is enclosed as Annexure G to this report.
- Executive Vice-Chairman, Managing Director and Director- Finance & CFO of your company are not in receipt of any remuneration or commission from any of subsidiary company in terms of Section 197(14) of the Companies Act, 2013.
- There were no orders passed by the regulators against the Company.
- Senior management have made requisite disclosures to the Board relating to all material financial and commercial transactions.

## 20. Fixed Deposits

The Company has not accepted any fixed deposit during the year under review. The Company has no plans to accept any deposits from the public in the current year.

## 21. Human Resources

Employee relations continued to be cordial during the year. The number of employees stood at 30 (Thirty). The Directors place on record their appreciation of the devoted service of the employees at all levels. In terms of the provisions of Section 197 of the Companies Act 2013 read with the Companies (Appointment and Remuneration of Managerial Personnel) Rules, 2014, there was no employee during the year drawing remuneration more than the stipulated amount in the said rules. Your Company has not approved any scheme relating to provision of money to be held in a trust for the benefit of the employees in terms of Section 67(3)(b) of the Companies Act, 2013 during the year under review.

## 22. Green initiative in Corporate Governance

As a continuing endeavor towards the Go Green Initiative, the Company has been sending documents like the notice calling the general meeting, audited financial statements, directors' report, auditors' report etc. in electronic form, to the email addresses provided by the members directly or made available to us by the depositories, besides regular correspondence. The electronic mode is both economical and speedier compared to physical documents. Members who hold shares in physical form are, therefore, requested to register their e-mail addresses and intimate any change in e-mail id, with the Company or with the Registrar & Share Transfer Agents, RCMC Share Registry Pvt. Ltd. In respect of electronic holdings, members are requested to register their e-mail addresses with the depository through their concerned depository participants. You may kindly note that even after registration of e-mail D, you are entitled to be furnished, free of cost, a printed copy of the annual report of the Company, upon receipt of a requisition from you, at

VLS VLS FINANCE LTD.

any time. In case you desire to receive Company's communication and documents in physical form, you are requested to intimate us through email at hconsul@vlsfinance.com.

#### 23. Subsidiary/Associate Companies

Statement pursuant to Section 129(3) of the Companies Act, 2013 for the financial year ended 31/03/2018 in respect of the subsidiary/associate companies, is enclosed with Annual Accounts of the Company.

After coming into effect of the Companies Act, 2013, the definition of "Associate" covers a Company or Companies in which the Company holds not less than 20% of the total share Capital of that company or those companies irrespective of whether they are in the same group or not. Hence, though Sunair Hotels Ltd. and BMS IT Institute Pvt. Ltd are presently not in the same group still Accounting Standard 23 has been followed for the limited purpose of consolidation of annual accounts of these companies. However, as regards the notes on account and significant accounting policies related to these company is in litigation with these companies. In the opinion of the Board, there is no adverse impact of such litigation on investments/advances made by the Company in these associates and the amount realizable from the said investments/ advances would not be less than the amount stated in the Company's own financial statements.

Separate section on performance and financial position of subsidiary and associate companies have been provided as note no. 23 sub-note 16 & 17 of Notes forming part of consolidated financial statement in the Annual Report for the year under review.

## 24. Consolidated Financial Statements

In compliance of Section 129(3) of the Companies Act, 2013, the consolidated financial statements in accordance with the prescribed accounting standards are annexed to the audited annual accounts for the year under review.

## 25. Acknowledgements

Your Directors wish to place on record their sincere appreciation and gratitude to the Company's business associates, customers, Bankers, the Securities & Exchange Board of India and Stock Exchanges for their continued support and assistance and also to the esteemed shareholders of the Company, for their valuable support and patronage.

For and on behalf of the Board of Directors

Place : New Delhi	S.K. Agarwal	K.K. Soni
Date : 19/07/2018	Managing Director	Director-Finance & CFO
	DIN: 00106763	DIN: 00106037

#### Annexure A

L

## FORM NO. MGT 9 EXTRACT OF ANNUAL RETURN as on financial year ended on 31.03.2018

# Pursuant to Section 92 (3) of the Companies Act, 2013 and rule 12(1) of the Company (Management & Administration ) Rules, 2014. REGISTRATION & OTHER DETAILS:

i	CIN	L65910DL1986PLC023129				
ii	Registration Date	20/01/1986				
iii	Name of the Company	VLS FINANCE LIMITED				
iv	Category/Sub-category of the Company	Public Limited Company				
v	Address of the Registered office & contact details	2nd Floor, 13, Sant Nagar, East of Kailash, New Delhi- 110065 Phone Nos. 011-46656666 Fax : 011-46656699				
vi	Whether listed company	Yes				
vii	Name , Address & contact details of the Registrar & Transfer Agent, if any.	M/s. RCMC Share Registry Pvt. Ltd., CIN: U67120DL1950PTC001854 INR:000000429 B-25/1 First Floor, Okhla Industrial Area Phase-II, New Delhi-110020 Phone Nos. 011 – 26387320, 21, 23, Fax 011-26387322 e-mail : investor.services@rcmcdelhi.com				



## II. PRINCIPAL BUSINESS ACTIVITY OF THE COMPANY

All the business activities contributing 10% or more of the total turnover of the company shall be stated

SI. No.	Name and Description of main	NIC Code of the	% to total turnover		
	products / services	Product / service	of the company		
1	Investment	9999999	99.99		

## III. PARTICULARS OF HOLDING, SUBSIDIARY AND ASSOCIATE COMPANIES

S. No.	NAME AND ADDRESS CIN/GLN OF THE COMPANY		HOLDING/ SUBSIDIARY/ ASSOCIATE	% of shares held	Applicable Section	
1	VLS Securities Ltd. 2nd Floor, 13, Sant Nagar, East of Kailash, New Delhi- 110065	U74899DL1994PLC062123	Subsidiary	99.67	2(87)	
2	VLS Asset Management Ltd. 2nd Floor, 13, Sant Nagar, East of Kailash, New Delhi- 110065	U74899DL1995PLC065812 Subsid		99.15	2(87)	
3	VLS Capital Ltd. C-561, Defence Colony, New Delhi- 110024	U67190DL1985PLC022302	Associate	38.09	2(6)	
4	Sunair Hotels Ltd. A-7, 1st Floor, Geetanjali Enclave New Delhi-110017	U74899DL1977PLC008495	Associate	24.14	2(6)	
5	BMS IT Institute Pvt. Ltd. B-14, Chirag Enclave New Delhi-110048	U80301DL2005PTC139764	Associate	28.24	2(6)	

# IV. SHARE HOLDING PATTERN (Equity Share Capital Breakup as % of total Equity)

## (i) Category-wise Share Holding

Category of Shareholders	No. of shares held at the beginning of the year				No. of Shares held at the end of the year				% change during the year
	Demat	Physical	Total	% of Total Shares	Demat	Physical	Total	% of Total Shares	the year
A. Promoters									
(1) Indian									
a) Individual/HUF	3854685	0	3854685	9.97%	3854685	0	3854685	9.97%	0.00%
b) Central Govt.or State Govt.	0	0	0	0.00%	0	0	0	0.00%	0.00%
c) Bodies Corporates	13686138	29300	13715438	35.48%	13686138	29300	13715438	35.48%	0.00%
d) Bank/Fl	0	0	0	0.00%	0	0	0	0.00%	0.00%
e) Any other	0	0	0	0.00%	0	0	0	0.00%	0.00%
SUB TOTAL:(A) (1)	17540823	29300	17570123	45.45%	17540823	29300	17570123	45.45%	0.00%
(2) Foreign									
a) NRI- Individuals	0	0	0	0.00%	0	0	0	0.00%	0.00%
b) Other Individuals	0	0	0	0.00%	0	0	0	0.00%	0.00%
c) Bodies Corp.	0	0	0	0.00%	0	0	0	0.00%	0.00%
d) Banks/Fl	0	0	0	0.00%	0	0	0	0.00%	0.00%
e) Any other	0	0	0	0.00%	0	0	0	0.00%	0.00%
SUB TOTAL (A) (2)	0	0	0	0	0	0	0	0	0
Total Shareholding of Promoter (A)= (A)(1)+(A)(2)	17540823	29300	17570123	45.45%	17540823	29300	17570123	45.45%	0.00%
B PUBLIC SHAREHOLDING									
(1) Institutions									
a) Mutual Funds	0	100	100	0.00%	0	100	100	0.00%	0.00%
b) Banks/Fl	86887	500	87387	0.23%	49596	500	50096	0.13%	-0.10%
c) Central govt	0	0	0	0.00%	0	0	0	0.00%	0.00%
d) State Govt.	0	0	0	0.00%	0	0	0	0.00%	0.00%
<ul> <li>e) Venture Capital Fund</li> </ul>	0	0	0	0.00%	0	0	0	0.00%	0.00%
f) Insurance Companies	0	0	0	0.00%	0	0	0	0.00%	0.00%
g) FIIS	0	300	300	0.00%	0	300	300	0.00%	0.00%
h) Foreign Venture Capital Funds	0	0	0	0.00%	0	0	0	0.00%	0.00%
i) Others (specify)	0	0	0	0.00%	0	0	0	0.00%	0.00%
a) NBFC regd. With RBI	2500	0	2500	0.01%	2200	0	2200	0.01%	0.00%
SUB TOTAL (B)(1):	89387	900	90287	0.23%	51796	900	52696	0.14%	-0.10%



Category of Shareholders	No. of s	hares held of the	at the begin year	ning	No. o	o. of Shares held at the end of the year			% change during the year
	Demat	Physical	Total	% of total Shares	Demat	Physical	Total	% of total Shares	ine yeur
(2) Non Institutions									
a) Bodies corporates									
i) Indian	1449446	118500	1567946	4.06%	1440027	114200	1554227	4.02%	-0.04%
ii) Overseas	0	0	0	0.00%	0	0	0	0.00%	0.00%
b) Individuals									
<ul> <li>i) Individual shareholders holding nominal share capital upto Rs.2 lakhs</li> </ul>	10939765	3490472	14430237	37.32%	10843167	3262672	14105839	36.49%	-0.84%
ii) Individuals shareholders holding nominal share capital in excess of Rs. 2 lakhs	4552306	0	4552306	11.77%	4932395	0	4932395	12.76%	0.98%
c) Others (specify)									
a) NRI / OCB	175931	2800	178731	0.46%	188789	2800	191589	0.50%	0.03%
b) Foreign National	0	0	0	0.00%	0	0	0	0.00%	0.00%
c) Clearing Member	272387	0	272387	0.70%	255148	0	255148	0.66%	-0.04%
d) LLP	0	0	0	0.00%	0	0	0	0.00%	0.00%
e) Trust	0	0	0	0.00%	0	0	0	0.00%	0.00%
SUB TOTAL (B)(2):	17389835	3611772	21001607	54.32%	17659526	3379672	21039198	54.42%	0.10%
Total Public Shareholding (B)= (B)(1)+(B)(2)	17479222	3612672	21091894	54.55%	17711322	3380572	21091894	54.55%	0.00%
C. Shares held by Custodian for GDRs & ADRs	0	0	0	0	0	0	0	0	0
Grand Total (A+B+C)	35020045	3641972	38662017	100.00%	35252145	3409872	38662017	100.00%	0.00%

# (ii) Shareholding of Promoters

S.No	Shareholder's Name	Shareholdi	ng at the begin	ining of the year	Shareholdi	ing at the end	of the year	
		No. of Shares	% of total shares of the company	% of shares pledged/ encumbered to total shares	No. of shares	% of total shares of the company	% of shares pledged/ encumbered to total shares	% Change in share holding during the year
1	Shri M. P. Mehrotra	0	0.00%	0.00	0	0.00%	0.00	0.00%
2	VLS Commodities Pvt. Ltd.	377400	0.98%	0.00	377400	0.98%	0.00	0.00%
3	Vikas Mehrotra	486006	1.26%	0.00	486006	1.26%	0.00	0.00%
4	Ms. Divya Mehrotra	1424726	3.69%	0.00	1424726	3.69%	0.00	0.00%
5	M. P. Mehrotra (HUF)	510025	1.32%	0.00	510025	1.32%	0.00	0.00%
6	M. P. Mehrotra (HUF)	549237	1.42%	0.00	549237	1.42%	0.00	0.00%
7	VLS Capital Ltd.	13336538	34.50%	0.00	13336538	34.50%	0.00	0.00%
8	South Asian Enterprises Ltd.	1500	0.00%	0.00	1500	0.00%	0.00	0.00%
9	Pragati Moulders Ltd.	0	0.00%	0.00	0	0.00%	0.00	0.00%
10	Mrs. Sadhana Mehrotra	884691	2.29%	0.00	884691	2.29%	0.00	0.00%
11	Ms. Daya Mehrotra	0	0.00%	0.00	0	0.00%	0.00	0.00%
12	Shri Ramji Mehrotra	0	0.00%	0.00	0	0.00%	0.00	0.00%
13	Mrs. Sushma Mehrotra	0	0.00%	0.00	0	0.00%	0.00	0.00%
	Total	17570123	45.45%	0.00	17570123	45.45%	0.00	0.00%

VLS VLS FINANCE LTD.

# (iii) CHANGE IN PROMOTERS' SHAREHOLDING ( SPECIFY IF THERE IS NO CHANGE)

S.No	Shareholder's Name/Date		Shareholding at th of the y	• •	Cumulative Share holding during the year	
		Γ	No. of Shares	% of total shares of	No. of Shares	% of total shares of
				the Company		the Company
	There was no change in shareholding of other constituents of promoter group detailed in subclause (ii) hereof during the year under review.					

There was no change in shareholding of other constituents of promoter group detailed in subclause (ii) hereof during the year under review. (iv) Shareholding Pattern of top ten Shareholders (other than Directors, Promoters and Holders of GDRs and ADRs):

S.No	For Each of the Top 10 Shareholders	Shar	eholding at the be of the year	ginning	Cumulative Share holding during the year	
			No. of Shares	% of total shares of the Company	No. of Shares	% of total shares of the Company
1	PRATEEK BANSAL					
	At the beginning of the year 01/04/2017		466107	1.21	466107	1.21
	At the end of the year 31/03/2018				466107	1.21
2	ANURAG JAIN					
	At the beginning of the year 01/04/2017		451494	1.17	451494	1.17
	At the end of the year 31/03/2018				451494	1.17
3	RENU KABRA					
	At the beginning of the year 01/04/2017		306654	0.79	306654	0.79
	19/01/2018	Transfer	2003	0.01	308657	0.8
	26/01/2018	Transfer	2211	0.01	310868	0.8
	At the end of the year 31/03/2018				310868	0.8
4	KABIR MULJI					
	At the beginning of the year 01/04/2017		290000	0.75	290000	0.75
	At the end of the year 31/03/2018				290000	0.75
5	THE DHAMPUR SUGAR MILLS LTD					
	At the beginning of the year 01/04/2017		263142	0.68	263142	0.68
	At the end of the year 31/03/2018				263142	0.68
6	SURENDRA KUMAR GUPTA					
	At the beginning of the year 01/04/2017		256600	0.66	256600	0.66
	07/04/2017	Transfer	3400	0.01	260000	0.67
	04/08/2017	Transfer	51953	0.13	311953	0.81
	11/08/2017	Transfer	-64942	-0.17	247011	0.64
	18/08/2017	Transfer	-16299	-0.04	230712	0.6
	15/09/2017	Transfer	108288	0.28	339000	0.88
	03/11/2017	Transfer	-3252	-0.01	335748	0.87
	02/02/2018	Transfer	-1935	-0.01	333813	0.86
	09/02/2018	Transfer	-2576	-0.01	331237	0.86
	At the end of the year 31/03/2018				331237	0.86
7	PARVEEN KUMAR					
	At the beginning of the year 01/04/2017		183914	0.48	183914	0.48
	At the end of the year 31/03/2018	+ +			183914	0.48
8	UMA PATI KESHARI	+ +				
-	At the beginning of the year 01/04/2017		150599	0.39	150599	0.39
	21/04/2017	Transfer	4675	0.01	155274	0.4
	05/05/2017	Transfer	20900	0.05	176174	0.46
	16/06/2017	Transfer	10154	0.03	186328	0.40
	23/06/2017	Transfer	-4352	-0.01	181976	0.40
	21/07/2017	Transfer	-6726	-0.02	175250	0.45
	28/07/2017	Transfer	5000	0.02	180250	0.40
	01/09/2017	Transfer	24000	0.06	204250	0.53
	15/09/2017	Transfer	-4250	-0.01	204230	0.53
	06/10/2017	Transfer	5500	0.01	205500	0.52
	13/10/2017	Transfer	473	0.01	205973	0.53



S.No	For Each of the Top 10 Shareholders	Shar	eholding at the be of the year	ginning	Cumulative S during t	hare holding he year
			No. of Shares	% of total shares of the Company	No. of Shares	% of total shares of the Company
	20/10/2017	Transfer	-1473	0	204500	0.53
	03/11/2017	Transfer	4200	0.01	208700	0.54
	17/11/2017	Transfer	3500	0.01	212200	0.55
	01/12/2017	Transfer	-2000	-0.01	210200	0.54
	15/12/2017	Transfer	2000	0.01	212200	0.55
	29/12/2017	Transfer	-2400	-0.01	209800	0.54
	12/01/2018	Transfer	8500	0.02	218300	0.56
	19/01/2018	Transfer	142	0	218442	0.57
	16/02/2018	Transfer	3528	0.01	221970	0.57
	09/03/2018	Transfer	6274	0.02	228244	0.59
	16/03/2018	Transfer	4006	0.01	232250	0.6
	At the end of the year 31/03/2018				232250	0.6
9	ASHWINI NIKHIL RANE					
	At the beginning of the year 01/04/2017		128012	0.33	128012	0.33
	10/11/2017	Transfer	-15000	-0.04	113012	0.29
	09/02/2018	Transfer	7500	0.02	120512	0.31
	At the end of the year 31/03/2018				120512	0.31
10	ANUP KUMAR BAJPAI					
	At the beginning of the year 01/04/2017		118700	0.31	118700	0.31
	14/04/2017	Transfer	-2000	-0.01	116700	0.3
	17/11/2017	Transfer	2000	0.01	118700	0.31
	At the end of the year 31/03/2018				118700	0.31
11	ASHA DEVI					
	At the beginning of the year 01/04/2017		101794	0.26	101794	0.26
	21/04/2017	Transfer	806	0	102600	0.27
	28/04/2017	Transfer	1000	0	103600	0.27
	09/06/2017	Transfer	14912	0.04	118512	0.31
	23/06/2017	Transfer	720	0	119232	0.31
	14/07/2017	Transfer	-78	0	119154	0.31
	25/08/2017	Transfer	2190	0.01	121344	0.31
	08/09/2017	Transfer	356	0	121700	0.31
	15/09/2017	Transfer	100	0	121800	0.32
	13/10/2017	Transfer	-300	0	121500	0.31
	10/11/2017	Transfer	1996	0.01	123496	0.32
	24/11/2017	Transfer	1127	0	124623	0.32
	08/12/2017	Transfer	377	0	125000	0.32
	26/01/2018	Transfer	3500	0.01	128500	0.33
	09/02/2018	Transfer	-167	0	128333	0.33
	23/02/2018	Transfer	11160	0.03	139493	0.36
	16/03/2018	Transfer	3646	0.01	143139	0.37
	30/03/2018	Transfer	2254	0.01	145393	0.38
	At the end of the year 31/03/2018				145393	0.38
12	PANKAJKUMAR MAGANLAL BABARIYA					
	At the beginning of the year 01/04/2017		100000	0.26	100000	0.26
	09/06/2017	Transfer	50000	0.13	150000	0.39
	08/12/2017	Transfer	-50000	-0.13	100000	0.26
	15/12/2017	Transfer	-75000	-0.19	25000	0.06
	22/12/2017	Transfer	-25000	-0.06	0	0
	At the end of the year 31/03/2018				0	0
13	SHAREKHAN LIMITED					
	At the beginning of the year 01/04/2017	1	63614	0.16	63614	0.16
	07/04/2017	Transfer	-10584	-0.03	53030	0.14
	14/04/2017	Transfer	-8081	-0.02	44949	0.12
	21/04/2017	Transfer	-787	0	44162	0.11



S.No	For Each of the Top 10 Shareholders	Share	eholding at the be of the year	ginning	Cumulative S during tl	•
			No. of Shares	% of total shares of the Company	No. of Shares	% of total shares of the Company
	28/04/2017	Transfer	24797	0.06	68959	0.18
	05/05/2017	Transfer	-6484	-0.02	62475	0.16
	12/05/2017	Transfer	2264	0.01	64739	0.17
	19/05/2017	Transfer	-1082	0	63657	0.16
	26/05/2017	Transfer	4912	0.01	68569	0.18
	02/06/2017	Transfer	1350	0	69919	0.18
	09/06/2017	Transfer	-15438	-0.04	54481	0.14
	16/06/2017	Transfer	6711	0.02	61192	0.16
	23/06/2017	Transfer	-7011	-0.02	54181	0.14
	30/06/2017	Transfer	-275	0	53906	0.14
	07/07/2017	Transfer	-14517	-0.04	39389	0.1
	14/07/2017	Transfer	1439	0	40828	0.11
	21/07/2017	Transfer	23696	0.06	64524	0.17
	28/07/2017	Transfer	21413	0.06	85937	0.22
	04/08/2017	Transfer	-211	0	85726	0.22
	11/08/2017	Transfer	-6855	-0.02	78871	0.2
	18/08/2017	Transfer	-1251	0.02	77620	0.2
	25/08/2017	Transfer	3100	0.01	80720	0.21
	01/09/2017	Transfer	15265	0.04	95985	0.21
	08/09/2017	Transfer	67974	0.04	163959	0.23
	15/09/2017	Transfer	-70131	-0.18	93828	0.42
			658	-0.18		0.24
	22/09/2017	Transfer		-	94486	-
	29/09/2017	Transfer	-3946	-0.01	90540	0.23
	06/10/2017	Transfer	28219	0.07	118759	0.31
	13/10/2017	Transfer	-5498	-0.01	113261	0.29
	20/10/2017	Transfer	-12416	-0.03	100845	0.26
	27/10/2017	Transfer	2286	0.01	103131	0.27
	03/11/2017	Transfer	-4599	-0.01	98532	0.25
	10/11/2017	Transfer	30497	0.08	129029	0.33
	17/11/2017	Transfer	-90290	-0.23	38739	0.1
	24/11/2017	Transfer	-4553	-0.01	34186	0.09
	01/12/2017	Transfer	12696	0.03	46882	0.12
	08/12/2017	Transfer	21247	0.05	68129	0.18
	15/12/2017	Transfer	-37258	-0.1	30871	0.08
	22/12/2017	Transfer	20016	0.05	50887	0.13
	29/12/2017	Transfer	-8320	-0.02	42567	0.11
	05/01/2018	Transfer	38091	0.1	80658	0.21
	12/01/2018	Transfer	1722	0	82380	0.21
	19/01/2018	Transfer	13181	0.03	95561	0.25
	26/01/2018	Transfer	16510	0.04	112071	0.29
	02/02/2018	Transfer	-17014	-0.04	95057	0.25
	09/02/2018	Transfer	-13053	-0.03	82004	0.21
	16/02/2018	Transfer	-63	0	81941	0.21
	23/02/2018	Transfer	1875	0	83816	0.22
	02/03/2018	Transfer	-4453	-0.01	79363	0.21
	09/03/2018	Transfer	2612	0.01	81975	0.21
	16/03/2018	Transfer	890	0	82865	0.21
	23/03/2018	Transfer	-5055	-0.01	77810	0.2
	30/03/2018	Transfer	729	0	78539	0.2
	At the end of the year 31/03/2018				78539	0.2
14	GLOBE CAPITAL MARKET LTD					
	At the beginning of the year 01/04/2017		63561	0.16	63561	0.16
	07/04/2017	Transfer	-3310	-0.01	60251	0.16
	14/04/2017	Transfer	1200	0	61451	0.16



S.No	For Each of the Top 10 Shareholders	Shar	eholding at the be of the year	ginning	Cumulative S during tl	-
			No. of Shares	% of total shares of the Company	No. of Shares	% of total shares of the Company
	21/04/2017	Transfer	2550	0.01	64001	0.17
	28/04/2017	Transfer	-4319	-0.01	59682	0.15
	05/05/2017	Transfer	-973	0	58709	0.15
	12/05/2017	Transfer	39423	0.1	98132	0.25
	19/05/2017	Transfer	-361	0	97771	0.25
	26/05/2017	Transfer	1008	0	98779	0.26
	02/06/2017	Transfer	41251	0.11	140030	0.36
	09/06/2017	Transfer	-310	0	139720	0.36
	16/06/2017	Transfer	2300	0.01	142020	0.37
	23/06/2017	Transfer	-4539	-0.01	137481	0.36
	30/06/2017	Transfer	-2100	-0.01	135381	0.35
	07/07/2017	Transfer	-908	0	134473	0.35
	14/07/2017	Transfer	1200	0	135673	0.35
	21/07/2017	Transfer	-2346	-0.01	133327	0.34
	28/07/2017	Transfer	234	0	133561	0.35
	04/08/2017	Transfer	-41924	-0.11	91637	0.24
	11/08/2017	Transfer	64729	0.17	156366	0.4
	18/08/2017	Transfer	16299	0.04	172665	0.45
	25/08/2017	Transfer	1700	0	174365	0.45
	01/09/2017	Transfer	250	0	174615	0.45
	08/09/2017	Transfer	-9510	-0.02	165105	0.43
<u> </u>	15/09/2017	Transfer	-105859	-0.27	59246	0.15
	22/09/2017	Transfer	-3349	-0.01	55897	0.14
	29/09/2017	Transfer	3566	0.01	59463	0.15
	06/10/2017	Transfer	6823	0.02	66286	0.17
	13/10/2017	Transfer	-3493	-0.01	62793	0.16
	20/10/2017	Transfer	5395	0.01	68188	0.18
	27/10/2017	Transfer	-1926	0.01	66262	0.17
	03/11/2017	Transfer	4263	0.01	70525	0.18
	10/11/2017	Transfer	3149	0.01	73674	0.19
	17/11/2017	Transfer	2510	0.01	76184	0.13
	24/11/2017	Transfer	-19715	-0.05	56469	0.15
	01/12/2017	Transfer	7888	0.02	64357	0.17
	08/12/2017	Transfer	239	0.02	64596	0.17
	15/12/2017	Transfer	-1945	-0.01	62651	0.16
	22/12/2017	Transfer	-1350	0.01	61301	0.16
	29/12/2017	Transfer	3714	0.01	65015	0.10
	05/01/2018	Transfer	-3096	-0.01	61919	0.16
	12/01/2018	Transfer	436	0.01	62355	0.16
	19/01/2018	Transfer	-9101	-0.02	53254	0.10
	26/01/2018	Transfer	3303	0.02	56557	0.14
	02/02/2018	Transfer	-2679	-0.01	53878	0.13
	09/02/2018	Transfer	2295	0.01	56173	0.14
	16/02/2018	Transfer	1000	0.01	57173	0.15
	23/02/2018	Transfer	485	0	57658	0.15
	02/03/2018	Transfer	200	0	57858	0.15
	09/03/2018	Transfer	-25	0	57833	0.15
	16/03/2018	Transfer	613	0	58446	0.15
	23/03/2018	Transfer	-800	0	57646	0.15
	30/03/2018	Transfer	-800	0.01	60493	0.15
	31/03/2018 At the end of the year 31/03/2018	Transfer	-42	0	60451	0.16
15	At the end of the year 31/03/2018 EDELWEISS CUSTODIAL SERVICES LTD			+	60451	0.16
15			07455	0.07	07455	0.07
1	At the beginning of the year 01/04/2017		27455	0.07	27455	0.07

S.No	For Each of the Top 10 Shareholders	Share	holding at the be of the year	ginning		Share holding the year
			No. of Shares	% of total shares of the Company	No. of Shares	% of tota shares o the Compan
	07/04/2017	Transfer	50	0	27505	0.07
	14/04/2017	Transfer	-50	0	27455	0.07
	21/04/2017	Transfer	1325	0	28780	0.0
	28/04/2017	Transfer	12888	0.03	41668	0.0
	05/05/2017	Transfer	-9770	-0.03	31898	0.0
	12/05/2017	Transfer	-7501	-0.03	24397	0.0
	19/05/2017	Transfer	1222	-0.02	25619	0.0
	26/05/2017	Transfer	1222	0	27499	0.0
	02/06/2017	Transfer	-7563	-0.02	19936	0.0
		Transfer				
	09/06/2017		5075	0.01	25011	0.0
	16/06/2017	Transfer	-560	0	24451	0.0
	23/06/2017	Transfer	275	0	24726	0.0
	30/06/2017	Transfer	350	0	25076	0.0
	07/07/2017	Transfer	-725	0	24351	0.0
	14/07/2017	Transfer	769	0	25120	0.0
	21/07/2017	Transfer	24900	0.06	50020	0.1
	28/07/2017	Transfer	472	0	50492	0.1
	04/08/2017	Transfer	-1000	0	49492	0.1
	11/08/2017	Transfer	1717	0	51209	0.1
	18/08/2017	Transfer	-2868	-0.01	48341	0.1
	25/08/2017	Transfer	-18760	-0.05	29581	0.0
	01/09/2017	Transfer	50	0	29631	0.0
	08/09/2017	Transfer	-6565	-0.02	23066	0.0
	15/09/2017	Transfer	-3217	-0.01	19849	0.0
	22/09/2017	Transfer	8983	0.02	28832	0.0
	29/09/2017	Transfer	884	0	29716	0.0
	06/10/2017	Transfer	-17	0	29699	0.0
	13/10/2017	Transfer	31094	0.08	60793	0.1
	20/10/2017	Transfer	252	0	61045	0.1
	27/10/2017	Transfer	5160	0.01	66205	0.1
	03/11/2017	Transfer	-37856	-0.1	28349	0.0
	10/11/2017	Transfer	5161	0.01	33510	0.0
	17/11/2017	Transfer	1619	0	35129	0.0
	24/11/2017	Transfer	-904	0	34225	0.0
	01/12/2017	Transfer	18941	0.05	53166	0.1
	08/12/2017	Transfer	5361	0.00	58527	0.1
	15/12/2017	Transfer	9483	0.02	68010	0.1
	22/12/2017	Transfer	-14013	-0.04	53997	0.1
	29/12/2017	Transfer	54112	0.14	108109	0.2
	05/01/2018	Transfer	-33259	-0.09	74850	0.2
	12/01/2018	Transfer	-5959	-0.09	68891	0.1
		Transfer	-6940			0.1
	19/01/2018			-0.02	61951	_
	26/01/2018	Transfer	-220	0	61731	0.1
	02/02/2018	Transfer	100711	0.26	162442	0.4
	09/02/2018	Transfer	4808	0.01	167250	0.4
	16/02/2018	Transfer	690	0	167940	0.4
	23/02/2018	Transfer	-34073	-0.09	133867	0.3
	02/03/2018	Transfer	2290	0.01	136157	0.3
	09/03/2018	Transfer	737	0	136894	0.3
	16/03/2018	Transfer	14895	0.04	151789	0.3
	23/03/2018	Transfer	63755	0.16	215544	0.5
	At the end of the year 31/03/2018				215544	0.5
16	IL And FS Securities Services Limited					
	At the beginning of the year 01/04/2017		23662	0.06	23662	0.0

i.No	For Each of the Top 10 Shareholders	Share	holding at the be of the year	eginning		Share holding the year
			No. of Shares	% of total shares of the Company	No. of Shares	% of tota shares o the Compan
	07/04/2017	Transfer	2387	0.01	26049	0.0
	14/04/2017	Transfer	-1750	0	24299	0.0
	21/04/2017	Transfer	134	0	24433	0.0
	28/04/2017	Transfer	1700	0	26133	0.0
	05/05/2017	Transfer	7020	0.02	33153	0.0
	12/05/2017	Transfer	-10002	-0.03	23151	0.0
	19/05/2017	Transfer	4895	0.01	28046	0.0
	26/05/2017	Transfer	-1526	0.01	26520	0.0
	09/06/2017	Transfer	21515	0.06	48035	0.0
	16/06/2017	Transfer	2099	0.00	50134	0.1
	23/06/2017	Transfer	-5000	-0.01	45134	0.1
	30/06/2017	Transfer	-3000	-0.01	43134	0.1
			-			-
	07/07/2017	Transfer	-3400	-0.01	41564	0.1
	14/07/2017	Transfer	4271	0.01	45835	0.1
	21/07/2017	Transfer	10533	0.03	56368	0.1
	28/07/2017	Transfer	1450	0	57818	0.1
	04/08/2017	Transfer	2553	0.01	60371	0.1
	11/08/2017	Transfer	-181	0	60190	0.1
	18/08/2017	Transfer	7200	0.02	67390	0.1
	25/08/2017	Transfer	-11099	-0.03	56291	0.1
	01/09/2017	Transfer	-8397	-0.02	47894	0.1
	08/09/2017	Transfer	-13850	-0.04	34044	0.0
	15/09/2017	Transfer	5324	0.01	39368	0
	22/09/2017	Transfer	-3875	-0.01	35493	0.0
	29/09/2017	Transfer	8331	0.02	43824	0.1
	06/10/2017	Transfer	2682	0.01	46506	0.1
	13/10/2017	Transfer	18867	0.05	65373	0.1
	20/10/2017	Transfer	5986	0.02	71359	0.1
	27/10/2017	Transfer	-202	0	71157	0.1
	03/11/2017	Transfer	32122	0.08	103279	0.2
	10/11/2017	Transfer	8991	0.02	112270	0.2
	17/11/2017	Transfer	3720	0.01	115990	0
	24/11/2017	Transfer	-13526	-0.03	102464	0.2
	01/12/2017	Transfer	-10794	-0.03	91670	0.1
	08/12/2017	Transfer	6745	0.02	98415	0.1
	15/12/2017	Transfer	28550	0.07	126965	0.3
	22/12/2017	Transfer	-5081	-0.01	121884	0.3
	29/12/2017	Transfer	-17891	-0.05	103993	0.2
	05/01/2018	Transfer	20226	0.05	124219	0.3
	12/01/2018	Transfer	2559	0.01	126778	0.3
	19/01/2018	Transfer	-1792	0	124986	0.3
	26/01/2018	Transfer	-4465	-0.01	120521	0.3
	02/02/2018	Transfer	-33208	-0.09	87313	0.2
	09/02/2018	Transfer	-4778	-0.01	82535	0.2
	16/02/2018	Transfer	-5196	-0.01	77339	0
	23/02/2018	Transfer	-6716	-0.02	70623	0.1
	02/03/2018	Transfer	7650	0.02	78273	0
	09/03/2018	Transfer	-448	0.02	77825	0
	16/03/2018	Transfer	-5175	-0.01	72650	0.1
	23/03/2018	Transfer	-11223	-0.01	61427	0.1
	30/03/2018	Transfer	20537	0.05	81964	0.2
		Transier	20037	0.05		
_	At the end of the year 31/03/2018			+	81964	0.2
	HIMMAT SINGH	1		1		1



S.No	For Each of the Top 10 Shareholders	Shar	eholding at the be of the year	ginning		Share holding the year
			No. of Shares	% of total shares of the Company	No. of Shares	% of total shares of the Company
	29/09/2017	Transfer	5000	0.01	5000	0.01
	06/10/2017	Transfer	35000	0.09	40000	0.1
	27/10/2017	Transfer	10000	0.03	50000	0.13
	24/11/2017	Transfer	21383	0.06	71383	0.18
	01/12/2017	Transfer	18513	0.05	89896	0.23
	08/12/2017	Transfer	5104	0.01	95000	0.25
	15/12/2017	Transfer	5000	0.01	100000	0.26
	12/01/2018	Transfer	1932	0.01	101932	0.26
	19/01/2018	Transfer	16068	0.04	118000	0.31
	26/01/2018	Transfer	17000	0.04	135000	0.35
	09/02/2018	Transfer	1000	0	136000	0.35
	16/02/2018	Transfer	4000	0.01	140000	0.36
	23/02/2018	Transfer	13660	0.04	153660	0.4
	02/03/2018	Transfer	12064	0.03	165724	0.43
	09/03/2018	Transfer	176	0	165900	0.43
	16/03/2018	Transfer	26000	0.07	191900	0.5
	23/03/2018	Transfer	2100	0.01	194000	0.5
	At the end of the year 31/03/2018				194000	0.5
18	RAMANJIT SINGH					
	At the beginning of the year 01/04/2017		0	0	0	0
	30/06/2017	Transfer	5000	0.01	5000	0.01
	07/07/2017	Transfer	-5000	-0.01	0	0
	14/07/2017	Transfer	63127	0.16	63127	0.16
	21/07/2017	Transfer	28241	0.07	91368	0.24
	28/07/2017	Transfer	-3382	-0.01	87986	0.23
	04/08/2017	Transfer	4858	0.01	92844	0.24
	11/08/2017	Transfer	2	0	92846	0.24
	18/08/2017	Transfer	1587	0	94433	0.24
	25/08/2017	Transfer	3461	0.01	97894	0.25
	01/09/2017	Transfer	5000	0.01	102894	0.27
	15/09/2017	Transfer	34000	0.09	136894	0.35
	22/09/2017	Transfer	19865	0.05	156759	0.41
	06/10/2017	Transfer	5382	0.01	162141	0.42
	13/10/2017	Transfer	1	0	162142	0.42
	20/10/2017	Transfer	17	0	162159	0.42
	03/11/2017	Transfer	-59	0	162100	0.42
	19/01/2018	Transfer	-100	0	162000	0.42
	26/01/2018	Transfer	-500	0	161500	0.42
	16/03/2018	Transfer	7125	0.02	168625	0.44
	At the end of the year 31/03/2018				168625	0.44

# (v) Shareholding of Directors & KMP:

S. No.			Shareholding at the beginning of the year		Cumulative Shareholding during the year	
	For Each of the Directors & KMP		No. of Shares	% of total shares of the Company	No. of Shares	% of total shares of the Company
1	Shri Vikas Mehrotra					
	At the beginning of the year	01/04/2017	486006	1.26%	486006	1.26%
	At the end of the year	31/03/2018	486006	1.26%	486006	1.26%

No other Director or KMP held any shares of the Company in his/her individual capacity during the year or at the end of year i.e. 31/03/2018.



# V INDEBTEDNESS

	Secured Loans	Unsecured	Deposits	Total
	excluding deposits	Loans		Indebtedness
ndebtness at the beginning of the financial year				
i) Principal Amount	0.00	0.00	0.00	0.00
ii) Interest due but not paid	0.00	0.00	0.00	0.00
iii) Interest accrued but not due	0.00	0.00	0.00	0.00
Total (i+ii+iii)	0.00	0.00	0.00	0.00
Change in Indebtedness during the financial year				
Additions	0.00	0.00	0.00	0.00
Reduction	0.00	0.00	0.00	0.00
Net Change	0.00	0.00	0.00	0.00
Indebtedness at the end of the financial year				
i) Principal Amount	0.00	0.00	0.00	0.00
ii) Interest due but not paid	0.00	0.00	0.00	0.00
iii) Interest accrued but not due	0.00	0.00	0.00	0.00
Total (i+ii+iii)	0.00	0.00	0.00	0.00

# VI REMUNERATION OF DIRECTORS AND KEY MANAGERIAL PERSONNEL

A. Remuneration to Managing Director, Whole time director and/or Manager:

SI.No	Particulars of Remuneration		Name of the MD/V	NTD/ Manager	Total
1	Gross salary	Shri M.P. Mehrotra* Executive Vice-Chairman	Ŭ Ŭ		Amount
	(a) Salary as per provisions contained in section 17(1) of the Income Tax Act, 1961.	4000000.00	3060000.00	2940000.00	1000000.00
	(b) Value of perquisites u/s 17(2) of the Income tax Act, 1961	0.00	14995.00	14995.00	29990.00
	(c) Profits in lieu of salary under section 17(3) of the Income Tax Act, 1961	0.00	0.00	0.00	0.00
2	Stock option	0.00	0.00	0.00	0.00
3	Sweat Equity	0.00	0.00	0.00	0.00
4	Commission	0.00	0.00	0.00	0.00
	as % of profit	0.00	0.00	0.00	0.00
	others (specify)	0.00	0.00	0.00	0.00
5	Others, please specify	0.00	0.00	0.00	0.00
	Total (A)	400000.00	3074995.00	2954995.00	10029990.00
	Ceiling as per the Act per annum	2400000.00	1200000.00	1200000.00	

\* w.e.f. 01/08/2017

# B. Remuneration to other directors:

SI.No	Particulars of Remuneration	Name o	of the Directors			Total Amount
1	Independent Directors	Dr. S Ramesh	Shri Ajit Kumar	Shri R. Bandyopadhyay	Shri D.K. Mehrotra	
	(a) Fee for attending board/ committee meetings	150000.00	280000.00	200000.00	140000.00	770000.00
	(b) Commission	0.00	0.00	0.00	0.00	0.00
	(c) Others, please specify	0.00	0.00	0.00	0.00	0.00
	Total (1)	150000.00	280000.00	200000.00	140000.00	770000.00
2	Other Non Executive Directors	Shri M.P. Mehrotra*	Dr. (Mrs.) Neeraj Arora	Shri Vikas Mehrotra		
	(a) Fee for attending Board/ committee meetings	100000.00	120000.00	100000.00		320000.00
	(b) Commission	0.00	0.00	0.00		0.00
	(c) Others, please specify.	0.00	0.00	0.00		0.00
	Total (2)	100000.00	120000.00	100000.00		320000.00
	Total (B)=(1+2)	250000.00	400000.00	300000.00		1090000.00
	Total Managerial Remuneration	N.A.	N.A.	N.A.		N.A.
	Overall Ceiling as per the Act. per meeting per person	100000.00	100000.00	100000.00		100000.00

\* upto 31/07/2017



## C. REMUNERATION TO KEY MANAGERIAL PERSONNEL (OTHER THAN MD/MANAGER/WTD) :

SI.No	Particulars of Remuneration		Key Managerial Personnel		
1	Gross Salary			Shri K. K Soni	Total
		CEO	Company Secretary	CFO	
	<ul> <li>(a) Salary as per provisions contained in section 17(1) of the Income Tax Act, 1961.</li> </ul>		1908864		1908864
	(b) Value of perquisites u/s 17(2) of the Income Tax Act, 1961		63000		63000
	(c) Profits in lieu of salary under section 17(3) of the Income Tax Act, 1961		0		0
2	Stock Option	N.A	0	N.A.*	0
3	Sweat Equity		0		0
4	Commission		0	Ī	0
	1. as % of profit		0	†	0
	2. others, specify		0	Ť	0
5	Others, please specify	]	0	]	0
	Total	7	1971864	1	1971864

\* Shri K.K. Soni-Director Finance, being Whole Time Director, is holding position of CFO also, hence not applicable.

## VII PENALTIES/PUNISHMENT/COMPOUNDING OF OFFENCES

Туре	Section of the Companies Act	Brief Description	Details of Penalty /Punishment/ Compounding fees imposed	Authority[RD / NCLT/ COURT]	Appeal made, if any (give Details)				
A. COMPANY	A. COMPANY								
Penalty	*	*	*	*	*				
Punishment	*	*	*	*	*				
Compounding	*	*	*	*	*				
B. DIRECTORS									
Penalty	*	*	*	*	*				
Punishment	*	*	*	*	*				
Compounding	*	*	*	*	*				
C. OTHER OFFICERS	IN DEFAULT								
Penalty	*	*	*	*	*				
Punishment	*	*	*	*	*				
Compounding	*	*	*	*	*				

\* No penalty, punishment imposed or compounding undertaken by the company or Directors or other officers in default during the year under review.



## Annexure B

## Form No. AOC-2

(Pursuant to clause (h) of sub-Section (3) of Section 134 of the Act and Rule 8(2) of the Companies (Accounts) Rules, 2014)

Form for disclosure of particulars of contracts/arrangements entered into by the company with related parties referred to in sub-Section (1) of Section 188 of the Companies Act, 2013 including certain arms length transactions under third proviso thereto:

# 1. Details of contracts or arrangements or transactions not at arm's length basis

SI.No.	Particulars	Details
a)	Name(s) of the related party and nature of relationship	VLS Asset Management Ltd Subsidiary
b)	Nature of contracts/arrangements/transactions	Financial assistance
c)	Duration of the contracts / arrangements/transactions	Perpetual unless rescinded
d)	Salient terms of the contracts or arrangements or transactions including the value, if any	Non- interest bearing
e)	Justification for entering into such contracts or arrangements or transactions	Financial health of subsidiary
f)	date(s) of approval by the Board	N.A.#
g)	Amount paid as advances, if any:	N.A.#
h)	Date on which the special resolution was passed in general meeting as required under first proviso to Section 188	N.A.#

# The arrangement was in existence prior to 01/04/2014 and no change in terms have been made.

## 2. Details of material contracts or arrangement or transactions at arm's length basis

SI.No.	Particulars	Details
a)	Name(s) of the related party	
b)	Nature of relationship	
c)	Nature of contracts/ arrangements/ transactions	1
d)	Duration of the contracts / arrangements/transactions	NIL
e)	Salient terms of the contracts or arrangements or transactions	1
f)	Justification for entering into such contracts or arrangements	1
	or transactions	
g)	Date(s) of approval by the Board	]
h)	Amount received	]

#### Annual Report on CSR Inititatives

A brief outline of the Company's CSR Policy including overview of projects or programmes proposed to be undertaken and a reference to the web-link to the (1) CSR Policy and projects or programmes: The CSR policy of the Company provides that the Company may undertake one or more project / CSR activity strictly in line with areas specified in

schedule VII read with Section 135 of the Companies Act, 2013 and the same is placed on the website of the Company- www.vlsfinance.com. The composition of the CSR Committee: (2)

Shri Ajit Kumar, Shri R. Bandyopadhyay, Shri M. P. Mehrotra, Shri S.K. Agarwal

- Average Net Profit of the Company for last three financial years:
- Prescribed CSR Expenditure (two percent of the amount as in item 3 above): (4)
- Details of CSR spent during the financial year: (5)
  - Total amount to be spent for the financial year: a) b)
  - Amount unspent, if any (refer point no. 12 of Director's Report) Manner in which the amount spent during the financial year is detailed below: c)

S. No.	CSR Project/	Sector in which	Projects/ Programs	Amount outlay	Amount spent on	Cumulative	Amount spent
	activity identified	the Project	Local area/others	(budget):Project	project/ program	expenditure upto	direct /through
		is covered	Specify the state and	or program	1. Direct expenditure	the reporting	implementing
			District where projects /	wise	on projects/programs	period	agency
			programs were undertaken		2. overheads		
1.	Laboratory for	Promoting	Lal Bahadur Shastri	Rs.20,00,000/-	1. Rs. 20,00,000/-		
	Mechanical Engineering	Education	Polytechnic in Village Manda,				
	Education Trust		Near Allahabad (U.P.)				
2.	Girl Child Primary	Promoting	IIMPACT (NGO) - Kanpur	Rs. 5,50,000/-	2. Rs. 5,50,000/-	Rs. 25,50,000/-	Rs. 25,50,000/-
	Education	Education	Dehat Centre (U.P.)				

\* Opening Balance as reported in last year : 47.57.408/-Reversal of excess allocation made in 2016-17 Unspent amount c/f

: -7,66,667/-39,90,741/-

The CSR Committee evaluates a proposal both for conformity with CSR Policy and affirmative results from its due diligence carried out by Committee. Thus, all proposals do not qualify for recommendation of CSR Committee, though the allocated amount is expected to be spent in the relevant financial year. CSR committee confirms that the implementation and monitoring of the CSR policy is in compliance with the CSR objectives and policy of the Company

oor commuce commo that the implementation and monitoring of the oor point	by 13, in compliance with the corr objectiv	co and policy of the company
	Ajit Kumar	S.K. Agarwal
Place: New Delhi	(Chairman - CSR Committee)	(Managing Director)
Date: 19/07/2018	DIN: 00106597	DIN: 00106763

## **REPORT ON CORPORATE GOVERNANCE**

## Our Mission:

To be one of the top ranking Corporate to achieve sustained growth of business and profitability in core areas of investments, private placements and securities related operations, fulfilling socio economic obligations, excellence in customer service through up-gradation of skills of staff, their effective participation and making use of state of art technology.

#### Corporate Philosophy:

Your Company is committed to good corporate governance which enjoins the highest standard of ethical and responsible conduct of business to create value for all stake holders. The philosophy of your Company is to enhance the long-term economic value of the Company, its stakeholders and the society at large by adopting better corporate practices which not only ensures that the Company operates within the regulatory framework but also strive to achieve more transparency in management and institutional soundness

## **Board of Directors**

The present strength of the Board is 9 Directors and except the Executive –Vice Chairman, Managing Director and Director -Finance & CFO all are nonexecutive, consisting of 4 (four) independent directors and 2 (two) non-executive & non-independent directors. The Chairman is Non-Executive, Independent Director. About half of the Board being Independent Directors, the present constitution of Board adequately comply with the present requirement of composition of Board under SEBI (Listing Obligations & Disclosure Requirements) Regulations, 2015, as amended ("the Listing Regulations"). The independent directors aforesaid adequately meet the criteria laid down in Section 149 of Companies Act, 2013 and other relevant laws as per declarations received by the Company.

The attendance record of directors for the year ended on 31/03/2018 and other information about them as required under the Listing Regulations is as follows:

S.No.	Name of the Director	Whether Promoter/Executive or Non-Executive/ Independent	No. of Board Meetings attended during F.Y. 2017-2018	Whether attended AGM held on 25/09/2017	No. of Directorships in other Public Limited Companies	No. of Committee positions held in other Public Limited Companies	
		independent	2017-2010	23/03/2011	as on 19/07/2018	Chairman	Member
1)	Shri Ajit Kumar(Chairman)	Independent, Non-Executive	4	No	0	0	0
2)	Shri M. P. Mehrotra (Vice-Chairman)	Promoter, Executive	4	No	6	3	1
3)	Shri S. K. Agarwal (Managing Director)	Executive	4	Yes	3	0	0
4)	Shri K. K. Soni (Director Finance & CFO)	Executive	4	Yes	5	2	3
5)	Dr. (Mrs.) Neeraj Arora	Non-Executive, Promoter	4	No	1	0	0
6)	Dr. S. Ramesh	Independent, Non-Executive	3	Yes	1	0	1
7)	Shri R. Bandyopadhyay	Independent, Non-Executive	4	No	1	0	0
8)	Shri D.K. Mehrotra	Independent, Non-Executive	3	No	8	1	4
9)	Shri Vikas Mehrotra	Promoter, Non-Executive	4	No	2	0	0

None of the directors is a member of more than 10 Board-level committees, namely the audit and the stakeholders relationship committee or a chairman of more than five such committees, as required under Regulation 26 of the Listing Regulations. The directorship in other companies excludes directorships in any foreign company, private company and company under section 8 of the Companies Act, 2013.

Rs. 21,06,47,613/-Rs. 42,12,952/-Rs. 39,90,741/-\* Rs. 14,40,741/-



Annexure C

Annexure-D

#### b) Board meetings and attendance

During the year ended 31/03/2018, 4(Four) board meetings were held with atleast one meeting in every quarter on 08/05/2017, 31/07/2017, 14/11/2017, and 24/01/2018 and the gap between two Board meetings did not exceed 120 days. The information as required under Schedule V (C) of the SEBI (Listing Obligations & Disclosure Requirements) Regulations, 2015 is made available to the Board. The agenda and the papers for consideration at the Board and its committee meetings are circulated at least seven days prior to the meeting except when the meeting was called at a shorter notice. Adequate information is circulated as part of the Board papers and is also made available at the Board meeting to enable the Board to take informed decisions.

The dates on which	Board meetings were	held and directors	present are as follows:

Sr. No.	Date of Board Meeting	Board Strength	No. of Directors present	Leave of absence was granted to:
1	8 <sup>th</sup> May, 2017	9	9	Nil
2	31 <sup>st</sup> July, 2017	9	8	Shri D. K. Mehrotra
3	14 <sup>th</sup> November, 2017	9	8	Dr. S. Ramesh
4	24th January, 2018	9	9	Nil

c) There were no material transactions with the non-executive directors during the year under review. For other related party transactions, necessary disclosures have been made under the head "Notes forming part of financial statement" in the annual accounts for the year under review.

d) Information supplied to the Board:

The Board has unfettered and complete access to any information within the Company and to any employee of the Company. All other relevant information as and when required including those envisaged in Regulation 17 of the listing regulations was regularly provided to the Board and Committees thereof. The requisite CEO and CFO certification was also placed before the Board alongwith the quarterly and annual accounts for the year under review as required under Regulation 33 of the listing regulations.

e)	Details of remuneration	n paid to the Dire	ectors during the Finan	icial vear ended on	31.03.2018:

S.No.	Name of the Director	Salary(In Rs.)	Perquisites (In Rs.)	Sitting fee (In Rs.)	Commission (In Rs.)	Total(In Rs.)
1	Shri Ajit Kumar	N.A.	N.A.	2,80,000	N.A.	2,80,000
2	Shri M. P. Mehrotra*	N.A.	N.A.	1,00,000	N.A.	1,00,000
[	Shri M. P. Mehrotra*	40,00,000	N.A.	N.A.	N.A.	40,00,000
3	Shri S.K. Agarwal	30,60,000	14,995	N.A.	N.A.	30,74,995
4	Shri K. K. Soni	29,40,000	14,995	N.A.	N.A.	29,54,995
5	Shri Vikas Mehrotra	N.A.	N.A.	1,00,000	N.A.	1,00,000
6	Dr. S. Ramesh	N.A.	N.A.	1,50,000	N.A.	1,50,000
7	Dr. (Mrs.) Neeraj Arora	N.A.	N.A.	1,20,000	N.A.	1,20,000
8	Shri R Bandyopadhyay	N.A.	N.A.	2,00,000	N.A.	2,00,000
9	Shri D. K. Mehrotra	N.A.	N.A.	1,40,000	N.A.	1,40,000

Shri M P Mehrotra was paid sitting fee upto 31/07/2017 as he was a Non-Executive Director up till then. From 1/08/2018 his designation was changed to Executive Vice- Chairman and salary of Rs.5,00,000/- per month was paid for eight months and no sitting fee is paid to executive directors as per Company's policy.

#### Notes:

- i) Currently, the Company does not have any stock option scheme.
- ii) No other remuneration, except sitting fee is paid to Non-Executive Directors.
- iii) Shri Vikas Mehrotra held 486006 equity shares of the Company as on 31.03.2018. No other director held any shares of the Company on that date for self or for others on beneficial basis. None of the directors except Shri M.P. Mehrotra, Shri Vikas Mehrotra and Dr. (Mrs.) Neeraj Arora are related to each other.
- iv) The service contract in case of Managing Director is 3 years ending on 20/08/2019 with notice period of 3 months. The tenure of Director -Finance & CFO is upto 31/01/2019 with notice period of three months. Shri M. P. Mehrotra has been appointed as Executive Director designated as Executive Vice Chairman by the Board in its meeting dated 31/07/2017 for a period of 3 years w.e.f. 01/08/2017 to 31/07/2020 with notice period of 3 months. Presently, all the directors other than independent directors are liable to retire by rotation as per provisions of the Companies Act, 2013.
- v) Criteria of making payments to Non-Executive Directors: The non-executive directors of your Company are only paid sitting fees and they are not entitled to any stock options and no payment of commission has been approved by the members. The criteria can also be accessed at www.vlsfinance.com.
- vi) In case of Executive Directors the fixed component of salary and performance linked incentives, if any, are based on the recommendation of Nomination and Remuneration Committee of the Company, which takes into consideration the performance of relevant period and targets achieved. The performance criterion is provided in the section 'Evaluation of Board/ Committees/ Individual Directors' of the Directors' Report.
- f) Code of Conduct

The Code of Conduct is applicable on all directors and senior managerial personnel of the Company with certain provisions applicable to all employees e.g. insider trading etc. The Code of Conduct is available on the Company's website. The declaration from Managing Director that all Board members and other concerned have complied with the code is appended to and forms part of this report

#### Declaration for compliance with the Code of Conduct

Pursuant to regulation 26 read with Schedule V(D) of the Listing Regulations, I hereby declare that the Company has obtained affirmative compliance with Code of Conduct from all the Board members and senior management personnel of the Company for the period under review, which ended on 31/03/2018.

Date: 19/07/2018 Place: New Delhi S. K. Agarwal Managing Director DIN : 00106763

#### g) Disclosures regarding appointment or re-appointment of Directors

The relevant information about directors retiring by rotation has been furnished in notice convening the ensuing Annual General Meeting.

h) Details of familiarization program imparted to independent directors can be accessed at <u>www.vlsfinance.com</u>.

## 2. Audit Committee

### a) Composition

As on 01/04/2017 the audit committee consisted of Dr. S. Ramesh (Chairman) with Shri Ajit Kumar, Shri R. Bandyopadhyay, Shri D. K. Mehrotra, Shri M. P. Mehrotra and Shri S. K. Agarwal as members. The majority of the members are independent directors including chairman of the Committee. All the members of Committee are financially literate in terms of relevant stipulation under Regulation 18 of the listing regulations and three members have extensive experience in areas of finance, taxation and other financial services. There was no change in the constitution of the Committee during the year under review. The present constitution of the Committee complies with the norms stipulated in Listing Regulations.

#### b) Terms of reference

The role, terms of reference, authority and powers of the Committee were in conformity with the SEBI (Listing Obligations & Disclosure Requirements) Regulations, 2015 read with section 177 of the Companies Act, 2013. The Audit committee inter-alia advises the management on areas where systems, processes, measures for controlling and monitoring revenue, internal audit and risk management can be improved. The Company Secretary is the Secretary of the Committee. The Statutory Auditors are regularly invited for meetings of the Committee. The Internal Auditors, the Director-Finance & CFO and other executives are also invited to Committee's meetings, whenever required. The minutes of Audit Committee meetings are regularly placed before the Board. The Board had accepted all the recommendations made by Audit Committee during the year under review.

#### c) Meetings and attendance

During the year ended on 31/03/2018, 4 (Four) meetings of Audit committee were held on 08/05/2017, 31/07/2017, 14/11/2017, and 24/01/2018. The summary of attendance of members is as under:

Name	Shri Ajit Kumar	Shri M. P. Mehrotra	Dr. S. Ramesh	Shri S. K. Agarwal	Shri R. Bandyopadhyay	Shri D. K. Mehrotra
Attendance in	4	4	3	4	4	3
meetings						

The dates on which Audit Committee meetings were held and the Committee Members present are as follows:

Sr. No.	Date of Audit Committee Meeting	Audit Committee Strength	No. of Directors present	Leave of absence was granted to:
1	8 <sup>th</sup> May, 2017	6	6	Nil
2	31 <sup>st</sup> July, 2017	6	5	Shri D. K. Mehrotra
3	14 <sup>th</sup> November, 2017	6	5	Dr. S. Ramesh
4	24th January, 2018	6	6	Nil

#### 3. Nomination and Remuneration Committee

The Nomination and Remuneration Committee ('NRC') as on 01/04/2017 comprised Shri R. Bandyopadhyay - Chairman of the Committee with Shri Ajit Kumar, Shri D. K. Mehrotra, Dr. S. Ramesh -Independent Directors, Shri M. P. Mehrotra and Dr. (Mrs.) Neeraj Arora-Director as members. The Company Secretary acts as Secretary of the Committee. The Board in its meeting held on 14/11/2017 had withdrawn the nomination of Shri M. P. Mehrotra from the Committee in view of his appointment as Executive –Vice Chairman of the Company w.e.f. 01/08/2017 in terms of regulation 19(1)(b) of the Listing Regulations.

The Committee formulates the remuneration package for directors including senior managerial personnel subject to approval of the Board and performs other roles detailed out in the listing regulations or as assigned by the Board from time to time. During the year under review one meeting of NRC was held on 08/05/2017 and 31/07/2017. The summary of attendance of members is as under:

Name	Shri Ajit Kumar	Dr. S. Ramesh	Shri M. P. Mehrotra	Shri R. Bandyopadhyay	Shri D. K. Mehrotra	Dr. (Mrs.) Neeraj Arora
Attendance in	2	2	2	2	1	2
meeting						

The performance evaluation criteria for independent directors is based on participation, contribution, effective utilization of expertise & skill, relationship with stakeholders, maintenance of confidentiality, independent judgment, willingness to contribute time etc. The Committee has complied with composition and requirements of applicable regulations.

The dates on which NRC meetings were held and the Committee Members present are as follows:

Sr. No.	Date of NRC Meeting	NRC Strength	No. of Directors present	Leave of absence was granted to:
1	8 <sup>th</sup> May, 2017	6	6	Nil
2	31 <sup>st</sup> July, 2017	6	5	Shri D. K. Mehrotra

## 4. Stakeholders Relationship Committee

#### a) Composition and terms of reference

The Committee as on 01/04/2017 consisted of Shri Ajit Kumar – Independent Director as Chairman, Shri S. K. Agarwal and Shri K. K. Soni as its members. Apart from approval of share transfer and related aspects the Committee is vested with the requisite powers and authority to specifically look into the redressal of the shareholders and investor's grievances. Shri H. Consul- Company Secretary is the Compliance Officer and Secretary of the Committee.

As a step towards providing better services to its shareholders, individual members regularly approve the requests for dematerialization of shares received during the intervening period between two committee meetings in exercise of authority delegated by committee. Thus, the time gap between the demat approvals on an average is less than 15 days. The summary of demat requests approved by members is regularly placed before Committee. The minutes of the Committee meetings are regularly placed before the Board.

## b) Meetings and attendance

During the year under review, 12 (Twelve) meetings of Stakeholders Relationship Committee ('SRC') were held on 19/04/2017, 25/05/2017, 30/06/2017, 31/07/2017, 21/09/2017, 31/10/2017, 28/12/2017, 31/01/2018, 28/02/2018, 16/03/2018 and 29/03/2018. On one instance resolution were passed by circulation.

The summary of meetings attended by members of Committee is as under:

Name	Shri Ajit Kumar	Shri S. K. Agarwal	Shri K. K. Soni	
Attendance in	12	12	9	
meetings				



The dates on which SRC meetings were held and the committee members present are as follows:

Sr. No.	Date of NRC Meeting	SRC Strength	No. of Directors present	Leave of absence was granted to:
1	19/04/2017	3	3	Nil
2	25/05/2017	3	2	Shri K. K. Soni
3	30/06/2017	3	2	Shri K. K. Soni
4	31/07/2017	3	3	Nil
5	21/09/2017	3	3	Nil
6	31/10/2017	3	3	Nil
7	25/11/2017	3	3	Nil
8	28/12/2017	3	3	Nil
9	31/01/2018	3	2	Shri K. K. Soni
10	28/02/2018	3	3	Nil
11	16/03/2018	3	3	Nil
12	29/03/2018	3	3	Nil

#### c) Shareholders Complaints

The Company had received 4 (four) complaints during the financial year ended 31<sup>st</sup> March, 2018. All the complaints whether received through SEBI, stock exchanges or individual members during the year were redressed to the satisfaction of investors and none remained outstanding at the end of the year under report. The nature wise summary of complaints received and redressed during the year is as under:

Nature of Complaints**	Received	Redressed
Non-receipt of Dividend	0	0
Non-receipt of Shares after transfer	0	0
Non-receipt of Annual Report/Dividend	1	1
Non-receipt of Bonus Shares	1	1
Non-receipt of Name change sticker	0	0
Non- receipt of share certificate after Rejection of Demat request	0	0
Others (SCORES, exchanges etc.)	2	2
Total	4	4

\*\* Complaint received from multiple sources e.g. from SEBI, Stock Exchange etc. has been treated as one complaint but a complaint, if sent again by SEBI/ stock exchanges has been treated as a fresh complaint.

General correspondence e.g. change of address, enquiry on dividend for the year, ISIN of the Company etc. have been excluded from above.

## 5. CSR Committee

#### a) Composition and terms of reference

As on 01/04/2017 the Committee consisted of Shri Ajit Kumar- Independent Director as Chairman, Shri R. Bandyopadhyay, Shri M.P. Mehrotra – Director and Shri S. K. Agarwal-Managing Director as members. The terms of reference of CSR Committee are in compliance with the applicable regulations. During the year 2 (two) meetings of the Committee were held on 31/07/2017 and 24/01/2018. The summary of meetings attended by members of Committee is as under:

	· · · · · · · · · · · · · · · · · · ·		
Name	Shri M. P. Mehrotra	Shri Ajit Kumar	Shri S. K. Agarwal

Name	Shri M. P. Mehrotra	Shri Ajit Kumar	Shri S. K. Agarwal	Shri R. Bandyopadhyay
Attendance in meetings	2	2	2	2

The dates on which CSR Committee meetings were held and the Committee Members present are as follows:

Sr. No.	Date of Audit Committee Meeting	Audit Committee Strength	No. of Directors present	Leave of absence was granted to:
1	31/07/2017	4	4	Nil
2	24/01/2018	4	4	Nil

## 6. GENERAL BODY MEETINGS

#### a) Details of the last three annual general meetings (AGM) and extraordinary general meeting (EGM).

Financial year ended	Date Time		Venue
March 31, 2017 (AGM) September 25, 2017 3.30 p		3.30 p.m.	Sri Sathya Sai International Centre Auditorium, Institutional Area, Lodhi Road, Pragati Vihar, New Delhi-110003.
March 31, 2016 (AGM)	September 15, 2016	3.30 p.m.	Sri Sathya Sai International Centre Auditorium, Institutional Area, Lodhi Road, Pragati Vihar, New Delhi-110003.
EGM	December 19, 2015	1.00 p.m.	Mikky House, K-Block, Kidwai Nagar, Kanpur-208011
March 31, 2015 (AGM)	September 24, 2015	3.30 p.m.	Sri Sathya Sai International Centre Auditorium, Institutional Area, Lodhi Road, Pragati Vihar, New Delhi-110003.

## b) Special resolution passed in the previous 3 AGMs

- In the AGM held on 25.09.2017, appointment of Shri M. P. Mehrotra as Executive Vice-Chairman was required to be approved by special resolution.

- In the AGM held on 15.09.2016, no agenda item was required to be approved by special resolution.
- In the AGM held on 24.9.2015, no agenda item was required to be approved by special resolution.

## c) Postal ballot

During the year under review, no item was approved through postal ballot:

## 7. Disclosures

## a) Related party transactions

There were no transactions with promoters, directors and related persons that were materially significant, having conflict with the interest of Company at large, during the financial year under review. However, necessary disclosure has been made in audited financial accounts for the year under review under the head 'Notes forming part of financial statements'.

VLS FINANCE LTD.

#### b) Statutory compliance, penalties and strictures

The Company has complied with all applicable requirements of stock exchange, SEBI and other statutory authorities on all matters related to capital market during the year under review. The details of penalties/strictures on the Company in last three years are as under:
- None.

#### c) Legal Proceedings

There are certain pending cases relating to disputes between investors over title to equity shares of the Company, in which the Company has been made a party. However, these cases are not material in nature.

## d) Whistle Blower Policy

The Company has adopted the whistle blower policy and no personnel have been denied access to the audit committee.

## e) Compliance of Non-mandatory requirements

i) Operations and Management Committee

The Board delegated some of the powers to this committee including opening of various bank / demat accounts, borrowing money subject to the upper limit approved by the members and such other assignments as may be given by the Board from time to time. No meeting was held during the year under review.

- ii) The Company does not maintain separate office for the non-executive chairman. However, he may claim reimbursement of expenses incurred for performance of duties as chairman. No expenses on this account have been claimed during the year under review.
- iii) Presently, the positions of chairman and CEO/ Managing Director are held by separate persons.
- iv) There was no qualification in the auditor's report on the annual accounts of the Company for the year under review.
- v) The report of internal auditor is placed before the audit committee and the internal auditor is regularly invited to meeting of audit committee.

#### 8. <u>Communication to Shareholders</u>

The Company does not send newsletter to shareholders on quarterly or half yearly basis. The Company publishes un-audited quarterly results and annual audited results in prescribed format, in two newspapers viz. 'The Financial Express' and 'Jansatta' regularly. The said results and other quarterly compliances under various regulations of the listing regulations alongwith reconciliation of share capital are uploaded on NEAPS a platform provided by NSE, <a href="http://listing.bseindia.com">http://listing.bseindia.com</a> a platform provided by BSE Ltd. as well as emailed to <a href="http://www.vlsfinance.com">listing@cse-india.com</a> the official email ID of The Calcutta Stock Exchange Ltd., Kolkata and the said results are also made available on the Company's website <a href="http://www.vlsfinance.com">http://www.vlsfinance.com</a> in terms of regulation 46 of the listing regulations. Further, disclosures pursuant to the listing regulations are promptly communicated to the concerned stock exchanges. The documents filed by the Company with Registrar of Companies can be inspected at MCA's website namely <a href="http://www.mca.gov.in">www.mca.gov.in</a>, the Company Identification Number (CIN) of Company is <a href="http://www.lefsfinance.com">L65910DL1986PLC023129</a>.

- a) The official news releases and presentations made to analysts/ institutional investors shall also be posted on the website as and when made. No presentation was, however, made by company to analysts etc. during the year under review.
- b) The 'Management Discussion and Analysis' forms part of annual report for the year under review. The Company, however, assumes no responsibility in respect of forward looking statements, which may be amended or modified in future on the basis of subsequent developments or events.
- c) The Company also has dedicated an e-mail ID exclusively for redressal of investor complaints in compliance of regulation 46 of the listing regulations namely <u>hconsul@vlsfinance.com</u> which is displayed on the Company's website <u>www.vlsfinance.com</u> under heading <u>'contact us'</u>. The queries may also be addressed at the registered office of the Company i.e. 2<sup>nd</sup> Floor, 13, Sant Nagar, East of Kailash, New Delhi-110065.

## 9. Shareholders Information

#### a) Annual General Meeting

-	Date and time	:	Thursday, 20 <sup>th</sup> September, 2018 at 3.30 p.m.
-	Venue	:	The Auditorium, Sri Sathya Sai International Centre, Institutional Area, Lodhi Road, Pragati Vihar, New Delhi-110003
-	Financial Year	:	April 2017 to March 2018
-	Book Closure	:	From 15-09-2018 to 20-09-2018 (both days inclusive)
-	Buy back of shares	:	No buy back of shares made/proposed during the period under review.
-	Dividend payment date	:	On or after 27/09/2018

#### b) Listing at Stock Exchanges

The equity shares of the Company are listed at following Stock Exchanges:

- 1. BSE Limited (BSE), (Scrip Code:511333)
- 2. The National Stock Exchange of India Ltd. (NSE), (Scrip Code: VLSFINANCE)
- 3. The Calcutta Stock Exchange Ltd. (CSE) (Scrip Code:032019)

The annual listing fee has been paid to BSE, NSE and CSE as mentioned above up to the year 2018-2019.

# **ILS** VLS FINANCE LTD.

## c) Stock Market data

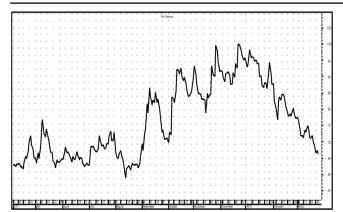
Monthly highs, lows and trading volume for the Financial Year 2017-2018:

(Source: Metastock)

	NSE			BSE		
Months	High	Low	Volume	High	Low	Volum
	Rs.	Rs.	Nos.	Rs.	Rs.	Nos
Apr-17	74.00	61.40	3804047	73.95	61.00	113444
May-17	79.25	60.95	4010093	79.00	61.15	128263
Jun-17	69.60	61.40	1320184	69.60	61.60	43475
Jul-17	75.15	62.70	3158987	75.00	62.70	84172
Aug-17	71.40	57.00	2356098	71.40	57.50	56259
Sep-17	90.00	65.00	11610607	89.80	64.95	318639
Oct-17	99.60	68.75	12260358	99.60	69.10	340875
Nov-17	102.85	78.05	10326918	102.90	78.25	271765
Dec-17	104.80	85.00	7179208	105.00	85.25	137625
Jan-18	99.40	84.95	4155432	99.00	84.55	11257
Feb-18	90.85	74.55	1585536	90.85	75.00	42229
Mar-18	78.90	65.00	1053158	78.60	65.25	2613 <sup>-</sup>
Total			62820626			1675454

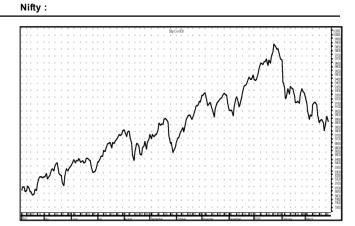
Graphical representation of Shares Price in NSE and BSE vis-à-vis Index Movement:

## NSE Graph of VLS Finance Ltd.

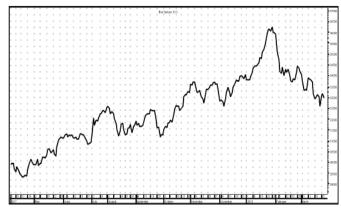


## BSE Graph of VLS Finance Ltd.









## d) Registrar and Transfer Agents and Share Transfer System

The Company has retained M/s RCMC Share Registry Pvt. Ltd., as its Registrar & Transfer Agents for further period of one year w.e.f. 01/04/2018 for entire shareholder services viz. processing request for transfer, other shareholder services, dematerialisation of holding, providing connectivity services with depositories in compliance of SEBI's circular No.D&CC/F/TTC/CIR-15/2002 dated 27/12/2002.

# VLS VLS FINANCE LTD.

## e) Investors Correspondence

For any query relating to transfer/transmission of shares, dematerialisation, change of address etc. please write to :

RCMC Share Registry Pvt. Ltd., B-25/1, First Floor, Okhla Industrial Area, Phase-II, New Delhi-110020 Phone Nos. 011 – 26387320-21-23 Fax 011-26387322 Email- <u>investor.services@rcmcdelhi.com</u>

For any further assistance in said matters, queries may be addressed to the Company Secretary at the registered office of the Company. Information update in respect of shares held electronically can be done by submitting respective depository participant.

## f) Distribution of shareholding as on March 31, 2018

Slab of share holdings (No. of shares)	No. of share holders	%age	(No. of shares)	Nominal value of shares held (Rs.)	%age
1-500	14760	59.76	2880427	28804270	7.45
501-1000	7440	30.13	4901306	49013060	12.68
1001-2000	1395	5.65	2017813	20178130	5.22
2001-3000	381	1.54	977910	9779100	2.53
3001-4000	176	0.71	636215	6362150	1.65
4001-5000	137	0.55	648734	6487340	1.68
5001-10000	214	0.87	1527819	15278190	3.95
10001 and above	194	0.79	25071793	250717930	64.85
Total	24697	100.00	38662017	386620170	100.00

#### According to categories of shareholders as on March 31, 2018

	Grand Total	38662017	386620170	100.00
9	NBFC	2200	22000	0.01
8	NRI/OCBs/FN	191589	1915890	0.50
7	Indian Public	19038234	190382340	49.24
6	Clearing Members	255148	2551480	0.66
5	Corporate Bodies	1554227	15542270	4.02
4	Flls	300	3000	0.00
3	Mutual Fund	100	1000	0.00
2	Financial Institution and Banks	50096	500960	0.13
1	Promoters, Directors and Relatives	17570123	175701230	45.45
No.		shares	in Rs.	shareholding
SI.	Categories	No. of	Amount	Percentage of

#### g) Dematerialisation of Shares and liquidity

91.18% of the total share capital of Company was held in dematerialized form as on 31/03/2018 the shares of Company are actively traded in BSE Ltd. and The National Stock Exchange of India Ltd. The shares of the Company are traded only in demat segment w.e.f. 28<sup>th</sup> August 2000.

h) There were no ADRs/ GDRs/ Warrants or other convertible instruments outstanding as on 31/03/2018.

## i) Reconciliation of Capital

The requisite certificate by a practicing company secretary was duly submitted to the stock exchanges, where the securities of the Company are listed, at the end of each quarter, within prescribed time.

## j) Financial Calendar (tentative)

Quarter ending June 30, 2018	Mid of July, 2018
Quarter ending September 30, 2018	Mid of November, 2018
Quarter ending December 31, 2018	Mid of February, 2018
Year ending March 31, 2019 #	End of May, 2019
Annual General Meeting for the year ended March 31, 2018	20 <sup>th</sup> September, 2018

# For the quarter ending 31/03/2019 un-audited results may not be published and only audited results will be published, unless decided otherwise.

## k) Subsidiary Companies

The Company does not have any material non-listed Indian subsidiary in terms of Regulation 24 of the listing regulations, as amended as per financial results of the period under review.

## I) Plant Location

Not applicable since the Company is not into manufacturing or similar activity.

## Auditors' Certificate on Corporate Governance

As required by Regulation 34(3) of the listing regulations, the certificate by a practicing Company Secretary is annexed hereto.

## CERTIFICATE

To,

### The Members of VLS Finance Ltd.

I have examined the compliance of applicable conditions of Corporate Governance by VLS Finance Ltd ("the Company"), for the year ended on March 31, 2018, and particularly in respect of:

 Regulations 17 to 27 and clauses (b) to (i) of regulation 46(2) and para C, D and E of Schedule V of SEBI (Listing Obligations & Disclosure Requirements) Regulations, 2015 ("the Listing Regulations") for the period from April 01, 2017 to March 31, 2018.

The compliance of conditions of Corporate Governance is the responsibility of the Management. My examination was limited to the procedures and implementation thereof, adopted by the Company for ensuring compliance with the conditions of the Corporate Governance. It is neither an audit nor an expression of opinion on the financial statements of the Company.

In my opinion and to the best of my information and according to my examination of the relevant records and the explanations given to me and the representations made by the Directors and the Management, I certify that the Company has in general complied with the conditions of Corporate Governance including regulation 17 to 27 and clauses (b) to (i) of regulation 46(2) and para C, D and E of Schedule V of the Listing Regulations, during the year ended March 31, 2018.

I further state that such compliance is neither an assurance as to the future viability of the Company nor the efficiency or effectiveness with which the Management has conducted the affairs of the Company.

V. B. Aggarwal Company Secretary ACS 4240 CP No. 1583 PAN:AACPA1845P

Place: Gurugram Date: 18/07/2018

VLS FINANCE LTD.

#### SECRETARIAL AUDIT REPORT

[Pursuant to section 204(1) of

the Companies Act, 2013 and Rule 9 of the Companies

(Appointment and Remuneration of Managerial Personnel) Rules, 2014]

To, The Members.

VLS Finance Limited

2<sup>nd</sup> Floor, 13, Sant Nagar

East of Kailash

New Delhi-110065.

I have conducted the secretarial audit of the compliance of applicable statutory provisions and the adherence to good corporate practices by **VLS Finance Limited** (hereinafter called the company). Secretarial Audit was conducted in a manner that provided me a reasonable basis for evaluating the corporate conduct/statutory compliances and expressing my opinion thereon.

Based on my verification of VLS Finance Limited's books, papers, minute books, forms and returns filed and other records maintained by the company and also the information provided by the Company, its officers, agents and authorized representatives during the conduct of secretarial audit, I hereby report that in my opinion, the company has, during the audit period covering the financial year ended on **31st March**, **2018** complied with the statutory provisions listed hereunder and also that the Company has proper Board processesand compliance-mechanisms in place to the extent, in the manner and subject to the reporting made hereinafter: I have examined the books, papers, minute books, forms and returns filed and other records maintained by the Company for the financial year ended on **31st March**, 2018 according to the provisions of:

(i) The Companies Act, 2013 (the Act) and the rules made there under;

- The Securities Contracts (Regulation) Act, 1956 ('SCRA') and the rules made there under;
- (iii) The Depositories Act, 1996 and the Regulations and Bye-laws framed there under;
- (iv) Foreign Exchange Management Act, 1999 and the rules and regulations made there under to the extent of Foreign Direct Investment, Overseas Direct Investment and External Commercial Borrowings;
- (v) The following Regulations and Guidelines prescribed under the Securities and Exchange Board of India Act, 1992 ('SEBI Act'):-
  - (a) The Securities and Exchange Board of India (Substantial Acquisition of Shares and Takeovers) Regulations, 2011;
  - (b) The Securities and Exchange Board of India (Prohibition of Insider Trading) Regulations, 2015;
  - (c) The Securities and Exchange Board of India (Issue of Capital and Disclosure Requirements) Regulations, 2009;
  - (d) The Securities and Exchange Board of India (Share Based Employees Benefits) Regulations 2014;
  - (e) The Securities and Exchange Board of India (Issue and Listing of Debt Securities) Regulations, 2008;
  - (f) The Securities and Exchange Board of India (Registrars to an Issue and Share Transfer Agents) Regulations, 1993 regarding the Companies Act and dealing with client; (Not applicable as Company has not registered as Registrar to Issue)
  - and Transfer Agent during the year under review.)
     (g) The Securities and Exchange Board of India (Delisting of Equity Shares) Regulations, 2009; (Not applicable as Company has not delisted/
    - proposed to delist its equity shares from any stock exchange during the year under review)
  - (h) The Securities and Exchange Board of India (Buyback of Securities) Regulations, 1998; (Not applicable as Company has not brought back /proposed to buyback its securities during the financial year under review).
  - The Securities and Exchange Board of India (Listing Obligations and Disclosure Requirements) Regulations, 2015;
- (vi) The Company had properly complied the other laws viz. Income tax Act 1961, Prevention of Money Laundering Act, 2002 and rules made thereunder, other applicable tax laws, labour laws, local revenues laws, Insurance Act, The Sexual Harassment of Women at Workplace (Prevention, Prohibition and Redressal) Act, 2013, Air (Prevention and Control of Pollution) Act, 1981 and rules made thereunder, Water (Prevention and control of Pollution) Act, 1974 and rules made thereunder, Environment (Protection) Act, 1986, local revenue laws, etc. as applicable to it.

I have also examined compliance with the applicable clauses of the following:

- Secretarial Standards issued by The Institute of Company Secretaries of India,
- The Listing Agreement entered into by the Company with the BSE Limited, National Stock Exchange of India Limited and The Calcutta Stock Exchange Limited under SEBI (Listing Obligations & Disclosure Requirements) Regulations, 2015,
- SEBI (Listing Obligations and Disclosure Requirements) Regulations, 2015.



#### <u>Annexure-E</u>

During the period under review, the Company has complied with the provisions of the Act, Rules, Regulations, Guidelines, Standards, etc. mentioned above. The Company has been filing requisite forms and returns with Registrar of Companies within time. However, additional filing fee was paid in respect of some forms for exceeding stipulated period of filing.

I further report that the Board of Directors of the Company is duly constituted with proper balance of Executive Directors, Non-Executive Directors and Independent Directors. The changes in the composition of the Board of Directors that took place during the period under review were carried out in compliance with the provisions of the Act.

Adequate notices are given to all directors to schedule the Board Meetings, agenda and detailed notes on agenda were sent at least seven days in advance except when meeting was called at shorter notice and duly recorded so. A system exists for seeking and obtaining further information and clarifications on the agenda items before the meeting and for meaningful participation at the meeting.

All decisions were passed unanimously and were properly recorded as part of the minutes.

The Company has spent Rs. 25,50,000/- under its CSR initiative as per its CSR policy for the year 2017-18. During the year under review, an anomaly in computation of CSR allocation for the year 2016-17 was found whereby Rs.44,18,495/-was allocated for the year 2016-17 instead of Rs. 36,52,828/- resulting in excess allocation of Rs.7,66,667/- for said period. The said amount of Rs. 7,66,667/- has been reduced from CSR corpus available for spending during the year 2018-19. Accordingly, the amount available in CSR corpus is Rs.56,53,693/-after allocation of Rs.42,12,952/-, for the year 2018-19.As per the examination of records and explanations given to me, all proposals which the Company receives do not qualify for recommendation of CSR Committee. Hence entire amount allocated for the financial year was not spent in the financial year. In my opinion, the explanations given by management is reasonable. Further, on the basis of my examination of records and explanations given to me, I am of the opinion that the expenditure made is accordance with the applicable regulations and CSR policy of the Company. I further report that based on review of compliance mechanism established by the Company and on the basis of compliance certificate issued inter-alia by Company Secretary which were taken on record by Board of Directors, I am of the opinion thatthere are adequate systems and processes in the Company commensurate with its size and operations to monitor and ensure compliance with applicable laws, rules, regulations and guidelines.

I further report that during the audit period, the company has not taken any action having major bearing on affairs of the Company pursuant to above referred laws.

CS Pooja Gandhi Company Secretary ACS No.:20092 C P No.:11351 Place:New Delhi Date: 30<sup>th</sup> June, 2018 This report is to be read with my letter of even date which is annexed as' 'Annexure 1' and forms an integral part of this report.

## Annexure 1

To, The Members,

VLS Finance Limited

2<sup>nd</sup> Floor, 13, Sant Nagar,

East of Kailash,

New Delhi-110065.

My report of even date is to be read along with this letter.

- Maintenance of secretarial record is the responsibility of the management of thecompany. My responsibility is to express an opinion on these secretarial records based on my audit.
- I have followed the audit practices and processes as were appropriate to obtain reasonable assurance about the correctness of the contents of the secretarial records. The verification was done on test basis to ensure that correct facts are reflected in secretarialrecords. I believe that the processes and practices, I followed provide a reasonablebasis for my opinion.
- 3. I have not verified the correctness and appropriateness of financial records and Books of Accounts of the company.
- Wherever required, I have obtained the Management representation about the compliance of laws, rules and regulations and happening of events etc.
- The compliance of the provisions of Corporate and other applicable laws, rules, regulations, standards is the responsibility ofmanagement. My examination was limited to the verification of procedures on test basis.
- The Secretarial Audit report is neither an assurance as to future viability of the company nor of the efficacy or effectiveness withwhich the management has conducted the affairs of the company.

CS Pooja Gandhi Company Secretary ACS No.:20092 C P No.:11351 Place:New Delhi Date: 30<sup>th</sup> June, 2018

# VLS VLS FINANCE LTD.

#### Annexure-F

Information as per Section 134(3)(m) of the Companies Act, 2013 read with Rule 8 of Companies (Accounts) Rules, 2014 and forming part of directors' report for the year ended 31st March, 2018.

	ce : New Delhi e : 19/07/2018			S.K. Agarwal Managing Director DIN: 00106763	K. K. Soni Director-Finance & CFO DIN: 00106037
				For and on behalf o	f the Board of Directors
b)	Foreign Exchange Used	:	Nil		
a)	Foreign Exchange Earned	:	Nil		
Fo	reign Exchange Earnings and Outgo				
b)	Technology absorption, adoption and innovation	:	Nil		
a)	Research and development	:	Nil		
Тес	chnology Absorption				
b)	Proposals under implementation for reduction consumption of energy	:	Nil		
a)	Energy conservation measure taken	:	Nil		
Co	nservation Of Energy				

#### Annexure-G

The information required under section 197 of the Act read with rule 5(1) of the Companies (Appointment and Remuneration of Managerial Personnel) Rules, 2014 are given below:

#### 1. The ratio of the remuneration of each Director to the median remuneration of the employees of the Company for the financial year 2017-18:

SI.No	Name of the Directors	Designation	% increase of remuneration in 2018 compared to 2017	Ratio of the Median remuneration for the year 2017-18
1	Shri Ajit Kumar	Non-Executive independent Director ( Chairman)	36.59	0.47:1
2	Dr. S. Ramesh	Non-Executive independent Director	50.00	0.25:1
3	Shri R. Bandyopadhyay#	Non-Executive independent Director	Not comparable	0.33:1
4	Shri D. K. Mehrotra#	Non-Executive independent Director	Not comparable	0.23:1
5	Shri Vikas Mehrotra #	Non-Executive non independent Director	Not comparable	0.17:1
6	Shri M. P. Mehrotra*	Executive Vice-Chairman	Not comparable	6.82:1
7	Dr. (Mrs.) Neeraj Arora	Non-Executive non independent Director	100.00	0.20:1
8	Mr. S. K. Agarwal	Managing Director	0.00	5.11 : 1
9	Mr. K. K. Soni	Director- Finance & CFO	0.00	4.91 : 1

# appointed w.e.f. 28/05/2016 \* Appointed as Executive Director w.e.f. 01/08/2017

The Non-Executive Directors of the Company are entitled for sitting fees and reimbursement of expenses for attending meetings and the same are within the prescribed limits as per statutory provisions. The detail of sitting fees of Non Executive Directors is provided in the Corporate Governance Report which is part of this Director's Report. The sitting fees of the Non-Executive Directors attending Meeting of the Board and Audit Committee was revised upwards on 14/11/2017 effective from the next meeting onwards. Besides, the overall increase/decrease in the sitting fee paid compared to previous year is also due to number of meetings attended by them. Further, remuneration paid to Directors appointed during previous year i.e. 2016-17 being not for full year is not comparable to remuneration paid in year 2017-18 i.e. for the full year. Similarly, due to change in position from Non Executive -Director to Executive Director in case of Shri M. P. Mehrotra, the change in remuneration is not comparable.

# 2. The percentage increase in remuneration of each director, chief executive officer, chief financial officer, company secretary in the financial year 2017-18:

SI.No	Name of the Company Secretary	Designation	% increase of remuneration in 2018 as compared to 2017
1	Mr. H. Consul	Company Secretary	12.74*

\* % increase does not include payment made towards leave encashment, payment of post arrears and perquisites yet to be claimed after the date of balance sheet pertaining to financial year.

Please refer clause -1 above for disclosure in respect of Directors.



3. The percentage increase in the median remuneration of employees in the financial year 2017-2018

There was percentage increase in the median remuneration of employees in the financial year of around 13.18%

- 4. The number of permanent employees on the rolls of company:
  - 30( Thirty)
- 5 Average percentile increase already made in the salaries of employees other than the managerial personnel in the last financial year and its comparison with the percentile increase in the managerial remuneration and justification thereof and point out if there are any exceptional circumstances for increase in the managerial remuneration

The average increase in salaries of employees other than managerial personnel in 2017-18 was about 15.54% and there was no increase in remuneration paid to Executive Directors.

6. Affirmation that the remuneration is as per the remuneration policy of the company:

The remuneration is as per the Remuneration policy of the Company.

7. Top 10 employees in items of remuneration drawn in the financial year 2017-18:

S.	Name/Designation	Remuneration	Nature of employment,	Qualification and	Date of	Age of such	Last employment	Percentage of	Whether any such
No.	of employee	received (Rs.)	whether contractual or otherwise	experience of the employee	commencement of employment	employee (Years)	held by such employee before joining the company	equity shares held by the employee in the company within the meaning of clause (iii) of sub	employee is a relative of any director or manager of the company and if so name of such director or
								rule (2)	manager
1	M. P. Mehrotra@ Executive Vice -Chairman	40,00,000	Contractual	B.Com., FCA, LL.B55 years	01/08/2017	78	Self Employed.	_	-
2	S. K. Agarwal Managing Director	30,74,995	Contractual	B.Com(Hons.), CAIIB-46 years	31/07/1995	67	VLS View Asset Management Ltd.	-	-
3	K.K. Soni Director-Finance & CFO	29,54,995	Contractual	B.Com, FCA, FCS-42 years	28/07/2006	65	VLS Capital Ltd.	_	-
4	H. Consul Company Secretary	19,71,864	Permanent	B.Com. (Hons.), ACS, LL.B32 years	02/02/1998	54	Prakash Ispat Ltd.		
5	S.C. Agarwal* Vice President	17,79,699	Permanent	B.A. 34 years	01/02/2006	56	South Asian Enterprises Ltd.	_	—
6	L. Thirumoorthy Vice President (Accounts)	15,11,164	Permanent	B.Com 38 years	10/07/2002	58	Self Employed	_	_
7	Dinesh Negi Group Head (Accounts)	8,02,672	Permanent	B.Com 30 years	25/09/1995	53	Universal Subscription Agency Pvt. Ltd.	_	-
8	Ramesh C. Pandey Group Head (Secretarial)	7,39,267	Permanent	B. Sc., LL.B. 30 years	01/04/1994	54	Self Employed	_	-
9	Manoj Jain Group Head (Front Office-Broking Division)	7,06,892	Permanent	B. Com. 27 years	05/02/2008	49	VLS Securities Ltd.	_	-
10	Nand Gopal Garg Group Member	7,17,240	Permanent	B. Sc (Bio), C.A. (Inter) 1st Group 28 years	01/04/2016	54	VLS Capital Limited.	_	-

\* for part of the year upto 28/02/2018 @ For part of the year from 01/08/2017 excluding sitting fees of Rs.1,00,000/- paid as Non- Executive Director.

There was no employee during the year drawing remuneration in terms of Rule 2(iii) of Companies (Appointment and Remuneration) Rules 2014.

Place : New Delhi Date : 19/07/2018 For and on behalf of the Board of Directors

S.K. Agarwal	K. K. Soni
Managing Director	Director-Finance & CFO
DIN: 00106763	DIN: 00106037

# VLS VLS FINANCE LTD.

## INDEPENDENT AUDITOR'S REPORT TO THE MEMBERS OF VLS FINANCE LIMITED

## REPORT ON THE FINANCIAL STATEMENTS

We have audited the accompanying standalone financial statements of VLS FINANCE LIMITED ("the Company"), which comprise the Balance Sheet as at March 31, 2018, the Statement of Profit and Loss and the Cash Flow Statement for the year then ended, and a summary of significant accounting policies and other explanatory information.

## Management's Responsibility for the Financial Statements

The Company's Board of Directors is responsible for the matters stated in section 134(5) of the Companies Act, 2013 ("the Act") with respect to the preparation of these standalone financial statements to give a true and fair view of the financial position, financial performance and cash flows of the company in accordance with the accounting principles generally accepted in India, including the Accounting Standards specified under Section 133 of the Act, read with Rule 7 of the Companies (Accounts) Rules, 2014. This responsibility also includes the maintenance of adequate accounting records in accordance with the provision of the Act for safeguarding of the assets of the Company and for preventing and detecting the frauds and other irregularities; selection and application of appropriate accounting policies; making judgments and estimates that are reasonable and prudent; and design, implementation and maintenance of adequate internal financial control, that were operating effectively for ensuring the accuracy and completeness of the accounting records, relevant to the preparation and presentation of the financial statements that give a true and fair view and are free from material misstatement, whether due to fraud or error.

#### Auditor's Responsibility

Our responsibility is to express an opinion on these standalone financial statements based on our audit.

We have taken into account the provisions of the Act and the Rules made there under including the Accounting & Auditing Standards and matters which are required to be included in the audit report under the provisions of the Act and the Rules made thereunder.

We conducted our audit in accordance with the Standards on Auditing specified under section 143(10) of the Act. Those Standards and pronouncement require that we comply with ethical requirements and plan and perform the audit to obtain reasonable assurance about whether the financial statements are free from material misstatement.

An audit involves performing procedures to obtain audit evidence about the amounts and disclosures in the standalone financial statements. The procedures selected depend on the auditor's judgment, including the assessment of the risks of material misstatement of the financial statements, whether due to fraud or error. In making those risk assessments, the auditor considers internal financial control relevant to the Company's preparation of the financial statements that give a true and fair view in order to design audit procedures that are appropriate in the circumstances on the effectiveness of the entity's internal financial control. An audit also includes evaluating the appropriateness of the accounting policies used and the reasonableness of the accounting estimates made by the Company's Directors, as well as evaluating the overall presentation of the standalone financial statements.

We believe that the audit evidence we have obtained is sufficient and appropriate to provide a basis for our audit opinion on the financial statements.

## Opinion

In our opinion and to the best of our information and according to the explanations given to us, the aforesaid standalone financial statements, give the information required by the Act in the manner so required and give a true

and fair view in conformity with the accounting principles generally accepted in India of the state of affairs of the Company as at March 31, 2018 and its profit and its Cash Flow for the year ended on that date.

## **Report on Other Legal and Regulatory Requirements**

- As required by the Companies (Auditor's Report) Order, 2016, issued by the Central Government of India in terms of sub-section (11) of section 143 of the Act (herein after referred to as the "Order"), and on the basis of such checks of the books and records of the Company as we considered appropriate and according to the information and explanations given to us, we give in the Annexure "A", a statement on the matters specified in paragraphs 3 and 4 of the Order.
- 2. As required by section 143(3) of the Act, we report that:
  - a) we have sought and obtained all the information and explanations which to the best of our knowledge and belief were necessary for the purposes of our audit;
  - b) in our opinion proper books of account as required by law have been kept by the Company so far as it appears from our examination of those books;
  - c) the Balance Sheet, the Statement of Profit and Loss, the Statement of Cash Flow dealt with by this Report are in agreement with the books of account;
  - d) in our opinion, the aforesaid standalone financial statements comply with the Accounting Standards specified under Section 133 of the Act, read with Rule 7 of the Companies (Accounts) Rules, 2014;
  - e) on the basis of written representations received from the directors as on 31 March, 2018, taken on record by the Board of Directors, none of the directors is disqualified as on 31 March, 2018, from being appointed as a director in terms of Section 164(2) of the Act;
  - f) in our opinion, proper books of accounts and records as specified in Rule 15 of the Securities Contract (Regulation) Rules, 1957 have been kept in so far as it appears from our examination of such books
  - g) the company as Stock Broker has complied with the requirements of the stock exchange so far as they relate to maintenance of accounts and was regular in submitting the required accounting information to the Stock Exchange;
  - with respect to the adequacy of the Internal Financial Controls over Financial Reporting of the Company and operating effectiveness of such controls, refer to our separate Report in Annexure- B; and
  - with respect to the other matters to be included in the Auditor's Report in accordance with Rule 11 of the Companies (Audit and Auditors) Rules, 2014, in our opinion and to the best of our knowledge and belief and according to the information and explanations given to us:
    - i. After coming into effect of the Companies act 2013, the definition of "Associate" covers a company or companies in which holding company holds not less than 20% of the Total Share Capital of that company or those companies irrespective of whether they are in the same group or not. Hence, Sunair Hotels Ltd. and BMS IT Institute (P) Ltd which are presently not in the same group, have been considered as Associate. Even though the company is in litigation with these companies, in the opinion of company, there is no adverse impact of such litigations on investments/advances made by it in these associates.
    - The Company has informed & explained to us that pending litigations has no adverse effect on its financial position in its financial statements as at 31<sup>st</sup> March, 2018.
    - iii. The Company has made provision as at 31st March, 2018, as



required under the applicable law or accounting standards, for material foreseeable losses, if any, on long term contracts including derivative contracts.

iv There has been no requirement to transfer any amount to the Investor Education and Protection Fund, as the Company has no due outstanding during the year ended 31st March, 2018.

> For M.L. PURI & CO. **Chartered Accountants** Firm's registration number: 002312N

	CA M.L. PURI
New Delhi	Partner
17 <sup>th</sup> May, 2018	Membership No. 009198

## **ANNEXURE "A" TO INDEPENDENT AUDITOR'S REPORT**

The Annexure referred to in Independent Auditor's Report to the members of the Company on the Standalone Financial Statements for the year ended 31st March 2018, we report that:

- i. (a) The Company has maintained proper records showing full particulars including quantitative details and situation of fixed assets.
  - (b) The fixed assets, except assets on lease which are in the possession of the lessees, have been physically verified by the Management according to the program of periodical verification in phased manner which in our opinion is reasonable having regard to the size of the Company and the nature of its fixed assets. The discrepancies noticed on such physical verification were not material.
  - (c) As per the records and information and explanations given to us, title deeds of immovable properties are held in the name of the Company.
- ii. The company generally deals in shares, securities and Units of Mutual funds. Primarily these are held in electronic form so inventory of the Company has been electronically verified by the management at reasonable intervals and the procedures of verification of inventory followed by the Management are reasonable in relation to the size of the Company and nature of its business. There were no discrepancies noticed on such verification of inventory as compared to book records.
- iii. The Company has granted interest free unsecured loan to one subsidiary company covered under section 189 of companies Act, 2013. According to the information and explanations given to us and on the basis of our examination of the books of account, the Company has not granted any loans, secured or unsecured, to companies, firms, Limited Liability Partnerships or other parties covered in the register maintained under section 189 of the Companies Act, 2013.
  - a) As per the information given to us, the aforesaid loan given to the subsidiary company is payable on demand.
  - In respect of the aforesaid loan, there is no overdue amount at the b) vear end.
- According to the information, explanations and representations provided iv. by the management and based upon audit procedures performed, we are of the opinion that in respect of loans, investments, guarantees and security the Company has complied with the provisions of the Section 185 and 186 of the Companies Act, 2013.
- In our opinion and according to the information and explanations given to V. us, the Company has not accepted any deposits from the public within the meaning of Section 73 to 76 or any other relevant provisions under the Act. Accordingly, paragraph v of the Order is not applicable to the Company.

- Clause 3 (vi) of CARO is not applicable as the Company is not engaged vi. in production of such goods and providing such services as prescribed by Central Government under sub section (1) of section 148 of the Companies Act, 2013 for maintenance of cost records.
- vii. a) The Company is regular in depositing undisputed statutory dues, including provident fund, employees' state insurance, income-tax, wealth tax, service tax and any other statutory dues with the appropriate authorities.
  - b) There were no undisputed amounts payable in respect of provident fund, employees' state insurance, income-tax, wealth tax, service tax and any other material statutory dues in arrears as at 31.03.2018 for a period of more than six months from the date they became pavable.
  - According to the records and information and explanations given to C) us, there is no outstanding of any disputed statutory dues as on 31.03.2018.
- viii. In our opinion, on the basis of audit procedures and according to the information and explanations given to us, the Company has not defaulted in the repayment of loans and/or borrowings to financial institutions and banks. No debentures are outstanding as on 31.03.2018.
- During the year, no monies have been raised by public offer of shares. ix. Money raised on term loans has been applied for the purposes for which loans were raised
- Based on the audit procedure performed and on the basis of information Х. and explanations provided by the management, no fraud by the Company and on the Company by its officers or employees has been noticed or reported during the course of the audit.
- On the basis of records and information and explanations made available, xi. managerial remuneration which has been paid or provided is in accordance with the requisite approvals mandated under Section 197 read with Schedule V of the Act.
- xii. In our opinion and according to information & explanation given to us, the Company is not a Nidhi company. Accordingly, paragraph 3(xii) of the order is not applicable.
- xiii. As per the information and explanations and records made available by the management of the Company and audit procedure performed, for the related parties transactions entered during the year, the Company has complied with the provisions of Section 177 and 188 of the Act, where applicable. As explained, details of related parties transactions are disclosed as per the applicable Accounting Standards.
- xiv. According to the information and explanations given to us and on the basis of our examination of the books of account, the Company has not made any preferential allotment or private placement of shares during the financial year ended on 31st March, 2018, hence clause (xiv) is not applicable.
- xv. On the basis of records made available to us and according to information and explanations given to us, the Company has not entered into any noncash transactions with the directors or persons connected with him.
- xvi. The Company is not required to be registered under 45-IA of the Reserve Bank of India Act, 1934.

For M.L. PURI & CO. Chartered Accountants Firm's registration number: 002312N

CA M.L. PURI

Partner

Membership No. 009198

New Delhi

17th May, 2018



## Annexure - B to the Auditors' Report

# Report on the Internal Financial Controls under Clause (i) of Sub-section 3 of Section 143 of the Companies Act, 2013 ("the Act")

We have audited the internal financial controls over financial reporting of VLS Finance Limited ("the Company") as of 31 March 2018 in conjunction with our audit of the standalone financial statements of the Company for the year ended on that date.

#### Management's Responsibility for Internal Financial Controls

The Company's management is responsible for establishing and maintaining internal financial controls based on the internal control over financial reporting criteria established by the Company considering the essential components of internal control stated in the Guidance Note on Audit of Internal Financial Controls over Financial Reporting issued by the Institute of Chartered Accountants of India ('ICAI'). These responsibilities include the design, implementation and maintenance of adequate internal financial controls that were operating effectively for ensuring the orderly and efficient conduct of its business, including adherence to company's policies, the safeguarding of its assets, the prevention and detection of frauds and errors, the accuracy and completeness of the accounting records, and the timely preparation of reliable financial information, as required under the Companies Act, 2013.

#### Auditors' Responsibility

Our responsibility is to express an opinion on the Company's internal financial controls over financial reporting based on our audit. We conducted our audit in accordance with the Guidance Note on Audit of Internal Financial Controls over Financial Reporting (the "Guidance Note") and the Standards on Auditing, issued by ICAI and deemed to be prescribed under section 143(10) of the Companies Act, 2013, to the extent applicable to an audit of internal financial controls, both applicable to an audit of Internal Financial Controls and, both issued by the Institute of Chartered Accountants of India. Those Standards and the Guidance Note require that we comply with ethical requirements and plan and perform the audit to obtain reasonable assurance about whether adequate internal financial controls over financial reporting was established and maintained and if such controls operated effectively in all material respects.

Our audit involves performing procedures to obtain audit evidence about the adequacy of the internal financial controls system over financial reporting and their operating effectiveness. Our audit of internal financial controls over financial reporting included obtaining an understanding of internal financial controls over financial reporting, assessing the risk that a material weakness exists, and testing and evaluating the design and operating effectiveness of internal control based on the assessed risk. The procedures selected depend on the auditor's judgment, including the assessment of the risks of material misstatement of the financial statements, whether due to fraud or error.

We believe that the audit evidence we have obtained is sufficient and appropriate to provide a basis for our audit opinion on the Company's internal financial controls system over financial reporting.

## Meaning of Internal Financial Controls over Financial Reporting

A company's internal financial control over financial reporting is a process designed to provide reasonable assurance regarding the reliability of financial reporting and the preparation of financial statements for external purposes in accordance with generally accepted accounting principles.

A company's internal financial control over financial reporting includes those policies and procedures that:

- Pertain to the maintenance of records that, in reasonable detail, accurately and fairly reflect the transactions and dispositions of the assets of the company;
- (2) Provide reasonable assurance that transactions are recorded as necessary to permit preparation of financial statements in accordance with generally accepted accounting principles, and that receipts and expenditures of the company are being made only in accordance with authorisations of management and directors of the company; and
- (3) Provide reasonable assurance regarding prevention or timely detection of unauthorised acquisition, use, or disposition of the company's assets that could have a material effect on the financial statements.

# Inherent Limitations of Internal Financial Controls Over Financial Reporting

Because of the inherent limitations of internal financial controls over financial reporting, including the possibility of collusion or improper management override of controls, material misstatements due to error or fraud may occur and not be detected. Also, projections of any evaluation of the internal financial controls over financial reporting to future periods are subject to the risk that the internal financial control over financial reporting may become inadequate because of changes in conditions, or that the degree of compliance with the policies or procedures may deteriorate.

## Opinion

In our opinion, the Company has, in all material respects, an adequate internal financial controls system over financial reporting and such internal financial controls over financial reporting were operating effectively as at 31 March 2018, based on the internal control over financial reporting criteria established by the Company considering the essential components of internal control stated in the Guidance Note on Audit of Internal Financial Controls Over Financial Reporting issued by the Institute of Chartered Accountants of India.

For M.L. PURI & CO. Chartered Accountants Firm's registration number: 002312N

New Delhi 17<sup>th</sup> May, 2018 CA M.L. PURI Partner Membership No. 009198



# BALANCE SHEET AS AT 31st March, 2018

(Amount in Rupees)

	Par	ticulars	Note No.	As at 31st March, 2018	As at 31st March, 2017
I. E	QUITY	AND LIABILITIES			
(1	l) Sha	areholders' Funds			
	(a)	Share Capital	2	38,78,42,420	38,78,42,420
	(b)	Reserves & Surplus	3	221,58,85,047	211,40,11,001
(2	2) Nor	n-current liabilities			
	(a)	Long Term Provisions	4	39,60,97,737	33,50,21,125
(3	B) Cur	rrent liabilities			
	(a)	Trade payables	5	1,08,25,233	15,49,181
	(b)	Other Current Liabilities	6	26,75,220	18,48,656
	(c)	Short Term Provisions	7	4,73,73,628	4,72,81,474
			Total	306,06,99,285	288,75,53,857
. A	SSETS	6			
(1	l) Nor	n-current assets			
	(a)	Fixed Assets			
		- Tangible Assets	8	9,52,26,747	10,05,23,674
		- Intangible Assets	8	1,24,656	1,89,365
		- Capital Work-in-Progress		2,14,91,536	1,72,500
	(b)	Non-current Investments	9	264,32,14,838	250,86,19,717
	(c)	Deferred tax assets (Net)	10	1,27,81,618	1,37,87,469
	(d)	Long-term loans and advances	11	13,57,54,863	13,67,79,809
(2	2) Cur	rent assets			
	(a)	Inventories- Share stock-in-trade	12	7,35,00,004	4,96,23,658
	(b)	Trade receivables	13	0	1,23,84,970
	(c)	Cash and cash equivalents	14	1,64,96,856	2,15,46,856
	(d)	Short-term loans and advances	15	3,77,86,047	2,13,62,315
	(e)	Other current assets	16	2,43,22,120	2,25,63,524
			Total	306,06,99,285	288,75,53,857
	Significant Accounting Policies and Notes forming part of accounts			1 to 23	

As per our report of even date.

For M.L.Puri & Co. Chartered Accountants (Firm's Registration Number: 002312N)

M.L. Puri Partner Membership No.009198 May 17th, 2018 New Delhi For and behalf of the Board

S.K.Agarwal Managing Director DIN : 00106763 M.P. Mehrotra Executive Vice Chairman DIN : 00016768

K.K.Soni Director-Finance & CFO DIN : 00106037 H.Consul Company Secretary M. No : A-11183



# STATEMENT OF PROFIT & LOSS FOR THE YEAR ENDED 31st March, 2018

				(Amount in Rupees)
		Note No.	For the Year ended 31st March, 2018	For the Year ended 31st March, 2017
I	Revenue from operations	17	2093,15,26,727	2692,26,30,012
II	Other Income	18	1,45,592	1,44,221
III	Total Revenue (I+II)		2093,16,72,319	2692,27,74,233
IV	Expenses			
	Purchase of Shares/Securities/Commodities		2060,09,70,524	2618,98,59,560
	Change in stock of shares	19	(2,38,76,346)	(606,751)
	Employee benefits expenses	20	3,16,77,140	2,45,76,774
	Finance costs	21	1,06,902	12,51,803
	Depreciation and Amorotisation expense	8	60,56,847	35,52,839
	Administrative & Other Expenses	22	7,28,83,325	8,20,32,229
	Total Expenses		2068,78,18,392	2630,06,66,454
V.	Profit before exceptional and extraordinary items	s and tax (III-IV)	24,38,53,927	62,21,07,779
VI.	Exceptional items			
	Provision for Diminuation in value of assets (net)		6,00,00,000	11,50,00,000
VII.	Profit before extraordinary items and tax (V-VI)		18,38,53,927	50,71,07,779
VIII.	Extraordinary items		0	0
IX.	Profit before tax (VII-VIII)		18,38,53,927	50,71,07,779
Х.	Less: Tax Expenses			
	Current Tax/MAT		3,47,55,256	11,97,10,110
	Tax adjustments for earlier years		(390,334)	1,16,50,000
	Deferred Tax		10,05,851	7,88,702
XI.	Profit for the year (IX-X)		14,84,83,154	37,49,58,967
EAF	NING PER SHARE			
Bas	ic Earning per Share (Rs.)		3.84	9.70
Dilu	ted Earning per Share (Rs.)		3.84	9.70
Fac	e Value per Share (Rs.)		10.00	10.00
	nificant Accounting Policies and Notes ning part of accounts	1 to 23		

As per our report of even date. For M.L.Puri & Co.	For and behalf of the Board	
Chartered Accountants	S.K.Agarwal	M.P. Mehrotra
(Firm's Registration Number: 002312N)	Managing Director DIN : 00106763	Executive Vice Chairman DIN : 00016768
M.L. Puri		
Partner		
Membership No.009198	K.K.Soni	H.Consul
May 17th, 2018	Director-Finance & CFO	Company Secretary
New Delhi	DIN : 00106037	M. No : A-11183



#### NOTES FORMING PART OF FINANCIAL STATEMENTS for the year ended 31st March. 2018

#### COMPANY OVERVIEW

The company is a public limited company registered under the Companies Act, 1956 and is listed on the National Stock Exchange (NSE), Bombay Stock Exchange (BSE), Calcutta Stock Exchange and Madras Stock Exchange. The Company has voluntarily surrendered the Certificate of Registration (CoR) with RBI which has been accepted by the RBI vide its letter dated 13/02/2014 w.e.f. 29/01/2014. The Company had applied for membership of Bombay Stock Exchange (BSE) and the same has been approved by BSE vide letter dated 14/05/2014. The SEBI Registration Certificate in connection thereto has been received vide letter dated 01/10/2014 and the Company has already started broking activity during the year under review.

#### Significant Accounting Policies. 1.

#### <u>A.</u> BASIS OF PREPARATION OF FINANCIAL STATEMENTS

- The financial statements have been prepared under the historical cost convention method in accordance with the generally accepted accounting principles and the provisions of the Companies Act, 2013 and rules made thereunder, as amended as adopted consistently by the Company.
- 2. Use of Estimates:

The preparation of financial statements requires certain estimates and assumptions to be made that effect the reported amount of assets and liabilities as on the date of the financial statements and the reported amount of revenues and expenses during the reporting period. Difference between the actual results and estimates are recognized in the period in which the results are known / materialized.

#### **REVENUE RECOGNITION** в.

- The Company adopts accrual basis of accounting. Income from Hire Purchase transactions is calculated following Sum 2. of Digits method.
- 3. Installments of Leasing and Hire Purchase Loans are received one month in advance. Thus, the Installments collected in the last month of the accounting year include a portion of the income of the next accounting year. However, this portion is not accounted as income received in advance, as the method is consistently followed and the amount involved is not material considering the total receipts of the Company and its "set-off effect" on the accounts.
- 4. Profit arising on commodities sale transaction entered into through commodities stock exchange is recognized in the books in the year when the pay-out takes place. However, the sale is accounted for in the books at cost value on pay-in date as per contract. In the case of loss on such commodities sale transaction, the necessary provision equivalent to loss is made and charged to the Profit & Loss Account in the year of sale.

#### FIXED ASSETS <u>C</u>.

- Assets under Lease and Hire Purchase are accounted in the books at invoice value and the difference between the invoice price and disbursed amount is accounted as Security Deposits and the same is adjusted to the respective asset account on the expiry of the term of lease/hire purchase.
- 2. Assets for own use are accounted for in the books at Cost including incidental charges less accumulated depreciation, if any.
- 3. Depreciation is provided as under:

#### On Own Assets: a) Tangible

For the purpose of computing depreciation, the company has adopted the revised estimates of the useful life of the tangible assets, in accordance with the Part C of Schedule II of the Companies Act, 2013, w.e.f 01/04/2014.

Intangible In the opinion of the management, the estimated life of the computer software is 5 (five) years. The same has been amortized accordingly.

#### b) On Leased Assets:

100% of the cost of asset is depreciated over the primary lease period applying interest rate implicit in the lease on the outstanding investment on lease to calculate the finance earnings for the period and the difference between the lease rental and finance earnings is charged as depreciation. This method is being consistently followed by the Company and effect of this method is similar to the method recommended by the Institute of Chartered Accountants of India.

The Company follows a procedure of writing off all capital expenses which do not exceed Rs.1000/- in each case.

#### <u>D</u>. SHARE - STOCK IN TRADE

- Shares are valued at cost or market value whichever is lower.
- 2. The Company deals/hedges/arbitrages the securities in the capital market and futures and options securities in the derivative segment. Therefore, the purchase and sales figures of both the segments are shown in the financial statements at their gross value.

#### **INVESTMENTS**

4.

Investments are classified into Non-current investments and current investments

- 2. Non-current investments are valued at cost. Provision for diminution in value of investment is made scrip-wise to recognize a decline other than temporary in nature
- 3. Current investments are valued, scrip wise, at cost or market price, whichever is lower.
- The Company follows "FIFO Method" for calculating the cost of each 4 investment sold by the Company for arriving at the profit/loss.

#### DEFERRED REVENUE EXPENDITURE F.

Deferred Revenue Expenditure is written off equally over a period of ten years. <u>G.</u> **PROVISION FOR RETIREMENT BENEFITS** 

#### Defined Contribution Plans

Gratuity liability of the Company is met through the Group Gratuity Scheme of Life Insurance Corporation of India. The contribution made to the said scheme has been charged to the Profit & Loss Account. Defined Benefit Plans

- 2 Leave Encashment - Provision for unavailed leave benefit pavable to employees as per the scheme of the Company is made on the basis of actuarial valuation.
- 3 Short Term Employees Benefits Short Term Employees Benefits are charged off at the undiscounted amount in the year in which the related service is rendered.

#### TAXATION н.

- Provision for Taxation is made on the basis of the taxable profits computed for the current accounting year in accordance with the Income Tax Act, 1961.
- Deferred Tax resulting from timing difference are expected to crystallize in case of deferred tax liabilities with reasonable certainty and in case of deferred tax assets with virtual certainty that there would be adequate future taxable income against which such deferred tax assets can be realized. Deferred Tax Assets in respect of brought forward losses/ unabsorbed depreciation is recognized based on income tax returns filed by the Company.

#### FOREIGN EXCHANGE TRANSLATIONS <u>I.</u>

- Investments in foreign entities are recorded at the exchange rates 1. prevailing on the date of making the investments.
- 2. Transactions in foreign currencies are recorded at the rates prevailing on the date of transaction.
- 3. Monetary items denominated in foreign currency are restated at the rate prevailing on Balance Sheet date.
- 4. Exchange gains/losses on conversion of monetary items denominated in foreign currency at the year end are dealt with in the Statement of profit and loss.

#### NOTES FORMING PART OF FINANCIAL STATEMENTS (Amount in Rupees)

31	As at 1st March, 2018	As at 31st March, 2017
SHARE CAPITAL AUTHORISED CAPITAL 15,00,00,000 Equity Shares of Rs.10/- each (Previous year 15,00,00,000 Equity shares of Rs.10/-each)	150,00,00,000	150,00,00,000
ISSUED CAPITAL 3,91,29,517 Equity Shares of Rs.10/- each (Previous year 3,91,29,517	39,12,95,170	39,12,95,170
Equity shares of Rs.10/-each)	39,12,95,170	39,12,95,170
(4,02,62,500 less 11,32,983 Equity Shares of Rs. 10/- each issued as fully paid up for cash bought back on 11-2-2014)		
SUBSCRIBED & PAID-UP CAPITAL		
3,86,62,017 Equity Shares of Rs.10/- each fully paid up for cash (Previous year 3,86,62,017 Equity Shares of Rs.10/- each)	38,66,20,170	38,66,20,170
	38,66,20,170	38,66,20,170
Add: Amount forfeited on 4,67,500 equity shares (Previous year 4,67,500 equity shares)	<u>12,22,250</u> 38,78,42,420	<u> </u>
(Of the above 3.31.62.500 equity shares, full		55,70,42,420

(Of the above, 3,31,62,500 equity shares, fully paid up have been issued as bonus shares by

way of capitalisation of share premium)

(11,32,983 Equity Shares of Rs.10/-each fully paid up for cash bought back on 11-02-2014)

a) Reconciliation of Number of Shares at the beginning and at the end of the reporting period					
	As at 3	81/03/2018	03/2018 As at 31/03/2017		
	Number	in Rupees	Number	In Rupees	
Equity Shares at the beginning of the year	3,86,62,017	38,66,20,170	3,86,62,017	38,66,20,170	
Equity Shares at the end of the year	3,86,62,017	38,66,20,170	3,86,62,017	38,66,20,170	

2



#### (Amount in Rupees)

Name of the Shareholder	As at 31st Mar	rch, 2017		
	No. of	% of	No. of	% of
	Shares held	Holding	Shares held	Holding
LS Capital Limited	1,33,36,538	<b>1,33,36,538 34.50</b> 1,33,36,538		
The Company has issued only Each holder of Equity Share is Indian Rupees. The dividend, v of the shareholders at the Ann	s entitled to one vote per sh vhenever, proposed by the Bo	are. The Com	pany declares d	ividends in ne approval
		As	at	As at
	31s	t March, 20	018 31st Mai	rch, 2017
RESERVES & SURPLUS				
a) GENERAL RESERVE		20 60 92	<b>020</b> 00	0 00 00 000
As per last Balance Sheet	Total (a)	29,68,83,		0,68,83,930 0,68,83,930
b) SECURITY PREMIUM RES		23,00,03,		,00,00,000
As per last Balance Sheet		96,27,47,		6,27,47,811
Closing Balance	Total (b)	96,27,47,	811 96	6,27,47,811
Of the above amount of Rs. amount of Rs. 4,74,33,750 is premium received on forfeith (Rs. 50,98,424/- adjusted a per share 11,32,983 shares	s relating to share ed shares gainst Premium @ 4.50/-			
c) CAPITAL REDEMPTION R	ESERVE ACCOUNT			
Opening Balance	<b>T</b> ( ) ( )	1,13,29,		,13,29,830
	Total (c) e statement of Profit & Loss hares of Rs. 10/- each fully p 11-02-2014	1,13,29, aid	830 1	,13,29,830
	OF PROFIT AND LOSS			
d) SURPLUS IN STATEMENT		04 00 40	430 51	.46.23.157
d) SURPLUS IN STATEMENT Opening Balance		84,30,49,		
d) SURPLUS IN STATEMENT Opening Balance Add: Transfer from statemen		14,84,83,	154 37	,49,58,967
d) SURPLUS IN STATEMENT Opening Balance Add: Transfer from statemen	Equity (Rs.1/- per Equity sha	14,84,83,	154 37 017 3	,49,58,967 ,86,62,017
d) SURPLUS IN STATEMENT Opening Balance Add: Transfer from statemen Less: Proposed Dividend on	Equity (Rs.1/- per Equity sha	14,84,83, are) 3,86,62,	154 37 017 3 091	7,49,58,967 8,86,62,017 78,70,677 1,30,49,430

NOTES FORMING PART OF FINANCIAL STATEMENTS (Contd..)

#### As at As at 31st March, 2018 31st March, 2017 4 Long-Term provisions (a) Provision for Employee benefits (b) Provision for diminution in value of assets 30,21,125 33,20,00,000 40,97,737 39,20,00,000 39,60,97,737 33,50,21,125 Total (a+b) 5 Trade payables (a) Micro, Small and Medium Enterprises (b) Payables to Share Bookers (c) Other trade payables 0 0 69,01,749 0 39,23,484 15,49,181 Total (a+b+c) 1,08,25,233 15,49,181 6 <u>Other current liabilites</u> (a) Statutory liabilites 18,48,656 26,75,220 26,75,220 18,48,656 Total 7 Short-Term provisions

(a) Provision for Employee benefits	7,64,520	7,48,780
(b) Proposed Dividend-Equity	3,86,62,017	3,86,62,017
(c) Provision for Distribution tax on proposed Dividend-Equity	79,47,091	78,70,677
Total (a+b+c)	4,73,73,628	4,72,81,474

#### 8. FIXED ASSETS

8. <u>F</u>	B. FIXED ASSETS     (Amount in Rupees)										
		GROSS BLOCK				DEF	RECIATION AI	ND AMORTIZ	ATION	NET BLOCK	
SI. No.	Description	Cost As at 01.04.2017	Additions during the year	Sales/ Adjust- ments	Cost As at 31-03-2018	Upto 31.03.2017	For the Period	Sales/ Adjust- ments	Upto 31-03-2018	As at 31-03-2018	As at 31.03.2017
1	TANGIBLE ASSETS Assets for own use:										
A B	Buildings Temporary Structures	11,10,96,285 6,88,735	0 0	0 0	11,10,96,285 6,88,735	1,38,39,797 6,88,734	47,33,409 0	0 0	1,85,73,206 6,88,734	9,25,23,079 1	9,72,56,488 1
C D	Vehicles Office Equipments	71,78,260 19,73,903	0 2,96,809	0 0	71,78,260 22,70,712	53,59,866 14,47,926	5,56,346 2,93,501	0 0	59,16,212 17,41,427	12,62,048 5,29,285	18,18,394 5,25,977
E F	Furniture & Fixtures Air Conditioners	12,80,027 14,81,287	0 34,685	0 0	12,80,027 15,15,972	10,24,916 11,47,614	61,411 1,01,777	0 0	10,86,327 12,49,391	1,93,700 2,66,581	2,55,111 3,33,673
G H	Computers Electrical Installations	19,80,345 2,44,954	3,41,917 0	0 0	23,22,262 2,44,954	17,80,108 2,32,706	2,23,894 0	0 0	20,04,002 2,32,706	3,18,260 12,248	2,00,237 12,248
 2	Generator Assets on Lease	4,30,905 120,66,66,568	0 0	0 0	4,30,905 120,66,66,568	4,09,360 120,65,66,568	0 0	0 0	4,09,360 120,65,66,568	21,545 1,00,000	21,545 1,00,000
		133,30,21,269	6,73,411	0	133,36,94,680	123,24,97,595	59,70,338	0	123,84,67,933	9,52,26,747	10,05,23,674
	INTANGIBLE ASSETS										
	Computer Software	9,54,636	21,800	0	9,76,436	7,65,271	86,509	0	8,51,780	1,24,656	1,89,365
	Grand Total	133,39,75,905	6,95,211	0	133,46,71,116	123,32,62,866	60,56,847	0	123,93,19,713	9,53,51,403	10,07,13,039
	Previous Year	124,02,11,758	9,37,64,147	0	133,39,75,905	122,97,10,027	35,52,839	0	123,32,62,866	10,07,13,039	1,05,01,731

#### 9. NON-CURRENT INVESTMENTS (at cost)

		QUA	NTITY	AMOUNT (	In Rupees)
PARTICULARS	FACE	AS AT	AS AT	AS AT	AS AT
	VALUE	31.03.2018	31.03.2017	31.03.2018	31.03.2017
A. IN EQUITY SHARES					
A1. Un-quoted & Fully Paid					
Indhradhan Agro Ltd.	10	1,50,000	1,50,000	15,00,000	15,00,000
Invest India Economic Foundation Private Ltd.	10	2,000	2,000	20,000	20,000
Sunair Hotels Ltd. (#)	10	95,94,824	95,94,824	23,59,48,240	23,59,48,240
VLS Capital Ltd (#)	10	88,20,833	88,20,833	19,38,53,947	19,38,53,947
Dewdrop Career Solutions Private Ltd	10	10,000	10,000	12,50,000	12,50,000
MPL Enterprises Ltd (*)	10	5,482	5,482	0	0
Runeecha Textiles Ltd	10	3,57,600	3,57,600	17,88,000	17,88,000
BMS IT Institute Private Ltd (#)	10	56,00,000	56,00,000	24,92,00,000	24,92,00,000
		SU	B-TOTAL (A1)	68,35,60,187	68,35,60,187
A2. Quoted & Fully Paid					
ICDS Ltd (*)	10	21,929	21,929	0	0
KASHIPUR SUGAR MILLS LTD	10	89,767	89,767	7,99,032	7,99,032
3I INFOTECH LTD	10	2,00,000	0	11,60,155	0
ARTSON ENGINEERING LTD	1	0	4,104	0	1,00,376
ACCELYA KALE SOLUTIONS LTD	10	2,75,218	2,82,418	11,61,72,330	11,81,68,776
AMBIKA COTTON MILLS LTD	10	1,00,000	1,00,000	4,55,67,080	4,55,67,080
ASHAPURA INTIMATES FASHION LTD.	10	1,03,868	0	4,32,18,416	0
ASHOK LEYLAND LTD	1	25,000	0	30,12,791	0

#### NON-CURRENT INVESTMENTS (at cost)

	QUANTITY		AMOUNT (I	n Rupees)	
PARTICULARS	FACE	AS AT	AS AT	AS AT	AS AT
	VALUE	31.03.2018	31.03.2017	31.03.2018	31.03.2017
ALLCARGO LOGISTICS LTD	2	3,500	0	5,77,502	0
BANK OF BARODA	2	0	5	0	251
BOMBAY BURMAH TRADING CORP LTD	2	7,000	2,000	93,96,962	9,70,869
BHARAT PETROLEUM CORP LTD (+)	10	40,350	26,900	3,24,648	3,24,648
BEML LTD	10	0	3,000	0	27,55,329
BHARAT FORGE LTD.	2	7,900	0	1,24,100	0
CANTABIL RETAIL INDIA LTD	10	1,75,000	0	2,15,83,020	0
CENTRAL BANK OF INDIA LTD	10	0	13,500	0	13,78,802
CHOLAMANDALAM INVEST & FINANCE CO LTD	10	0	2,600	0	23,28,759
COAL INDIA LTD	10	0	22,000	0	66,27,917
CONTAINER CORP OF INDIA LTD	10	0	3,100	0	39,33,915
COX & KINGS LTD.	5	20,000	0	54,38,655	0
DCB BANK LTD	10	19,000	0	33,06,979	0
DHANLAXMI BANK LTD	10	0	37,000	0	8,29,195
EQUITAS HOLDING LTD	10	0	5,000	0	7,15,666
ENGINEERS INDIA LTD (+)	5	0	1,46,000	0	50,97,433
FEDERAL BANK LTD	2	65,000	0	71,79,186	0
FIRST SOURCE LTD	10	25,000	0	11,94,720	0
FORTIS HEALTHCARE LTD	10	59,500	0	74,46,685	0
GUJARAT HOTELS LTD	10	2,500	5,134	1,23,884	2,71,813
GRANULES INDIA LTD	1	4,34,388	5,00,000	4,42,62,618	4,86,76,630
GAIL INDIA LTD (+)	10	0	22,666	0	72,76,605



#### NOTES FORMING PART OF FINANCIAL STATEMENTS (Contd..) NON-CURRENT INVESTMENTS (at cost)

NOTES FORMING PART OF FINANCIAL STATEMENTS (Contd)
NON-CURRENT INVESTMENTS (at cost)

NON-CURRENT INVESTMENTS (at cost)						
PARTICULARS	FACE		AS AT	AMOUNT ( AS AT	In Rupees) AS AT	
PARTICULARS	VALUE	31.03.2018	31.03.2017	31.03.2018	31.03.2017	
HCL TECHNOLOGIES LTD (+)	2	41,946	66,500	4,37,138	4,37,138	
HINDALCO INDUSTRIES LTD	1	15,000	18,000	34,49,182	28,30,666	
HINDUSTAN PETROLEUM CORP LTD (+)	10	2,69,325	2,21,250	3,88,901	3,88,901	
HINDUSTAN UNILEVER LTD	1	15,000	12,500	1,65,72,876	1,11,27,386	
HITECH CORP. LTD.	10	36,000	0	63,53,044	0	
HATSUN AGRO PRODUCTED LTD	1	10,000	0	75,30,303	0	
INFOSYS LTD (+) ITC LTD (+)	5 1	2,45,099 20,000	2,79,000 13,250	10,39,211 54,28,671	10,39,211 32,00,348	
IFGL REFRACTORIES LTD	10	20,000	77,541	1,14,59,516	1,14,59,516	
INFINITE COMPUTER SOLUTIONS (INDIA) LTD	10	0	1,52,895	1,14,55,510	2,89,12,846	
IDBI BANK LTD	10	0	33,866	0	23,11,861	
IDFC LTD	10	20,000	65,000	11,01,794	32,75,892	
IDFC BANK LTD	10	0	57,000	0	38,78,811	
ICICI PRUDENTIAL LIFE INSURANCE LTD	10	20,000	18,000	69,41,985	55,22,069	
INDIA GRID TRUST	100	5,103	0	4,88,687	0	
INDIAN HOTEL CO LTD	1	22,000	0	30,62,813		
IRB INVIT FUND	102	5,000	0	4,69,454	0	
INDIABULLS REAL ESTATE LTD	2	1,000	0	2,18,186	0	
JAIN IRRIGATION SYSTEMS LTD.	2	42,000	0	49,30,271	0	
JAIPRAKASH ASSOCIATES LTD.	2	6,00,000	0	1,31,75,734	0	
L&T FINANCE HOLDING LTD	10	20,000	10,000	27,74,654	8,82,010	
LARSEN & TOUBRO LTD LUPIN LTD.	2	10,000	0	1,16,88,245	0	
KALYANI STEEL LTD	2 5	20,000 5,41,383	0 5,51,383	1,91,67,677 8,43,10,517	0 8,57,11,347	
KARNATAKA BANK LTD	10	5,000	25,000	8,20,137	27,57,535	
MEGHMANI ORGANICS LTD	10	62,30,000	75,00,000	11,84,31,023	13,40,24,345	
M & M FINANCIAL SERVICES LTD	2	02,00,000	4,600	0	12,83,702	
MAX VENTURES INDIA LTD	10	0	32,334	0	20,07,669	
MMTC LTD.	1	1,00,000	0	65,95,892	0	
MERCATOR LTD	1	2,00,000	0	66,89,687		
NEO CORP INTERNATIONAL LTD	10	0	37,12,515	0	5,90,18,390	
NATIONAL ALUMINIUM CO LTD	1	19,000	60,583	12,19,201	30,14,073	
NIRLON LTD	10	3,000	7,000	6,07,776	14,85,793	
NBCC INDIA LTD	2	6,500	0	12,50,003	0	
NCC LTD	2	80,000	0	88,03,786	0	
NEW DELHI TELEVISION LTD	4	60,102	0	36,67,965	0	
NAVKAR CORPORATION LTD	10	5,000	0	9,72,424	0	
NETWORK 18 MEDIA & INVESTMENTS LTD	5	35,000	0	17,06,841	0	
ORRISA SPONGE IRON & STEEL LTD	10 10	2,936 0	2,936 16,000	16,13,828 0	16,13,828	
OIL INDIA LTD (+) PILANI INVESTMENT & IND CO LTD	10	0	605	0	53,40,960 8,12,599	
PRAKASH INDUSTRIES LTD.	10	15,000	000	26,55,444	0, 12, 333	
PNC INFRATECH LTD	10	3,000	0	4,92,583	0	
POWER GRID CORPORATION OF INDIA LTD	10	15,000	0	29,47,236	0	
RELAXO FOOTWEAR LTD (+)	1	62,86,791	62,86,791	2,15,42,482	2,10,27,788	
RELIANCE INDUSTRIES LTD	10	0	3,400	0	33,56,459	
RELIGARE ENTERPRISES LTD	10	0	2,50,000	0	5,39,25,181	
RASHTRIYA CHEM & FERT. LTD.	10	1,00,000	0	1,01,77,171	0	
SHILPI CABLE TECH LTD (+)	10	0	11,67,295	0	4,40,23,621	
SHIPPING CORPORATION OF INDIA LTD	10	0	1,91,000	0	1,13,31,082	
STEL HOLDINGS LTD	10	2,90,259	2,90,259	85,38,293	85,38,293	
SUMMIT SECURITIES LTD	10	1,81,561	1,81,561	4,51,33,451	4,51,33,451	
SURYA ROSHNI LTD	10	8,02,000	9,52,500	8,92,44,620	10,52,51,250	
SREE RAYALASEEMA ALKALIES & ALLIED CHEMICALS LTD SHRIRAM TRANSPORT FINANCE CO LTD	10 10	0	1,04,901	0	18,10,465	
SHRIRAM TRANSPORT FINANCE COLLID SANGHI INDUSTRIES LTD	10 10	0	7,250 4,29,756	0	59,76,789 2,57,90,841	
SANGHI INDUSTRIES LTD STATE BANK OF INDIA	10	42,000	4,29,756	0 1,15,47,949	49,85,184	
STATE BANK OF TRAVANCORE	10	42,000	81,216	1,15,47,949	49,03,184	
STATE BANK OF BIKENER & JAIPUR	10	0	3,216	0	23,70,727	
STATE BANK OF MYSORE	10	0	636	0	3,70,584	
SJVN LTD	10	0	50,000	0	15,74,057	
SURANA INDUSTRIES LTD	10	4,50,000	4,50,000	18,00,000	18,00,000	
STEEL AUTHORITY OF INDIA LTD	10	60,000	0	47,35,063	0	
SHREE PUSHKAR CHEMICALS & FERTILIZER LTD.	10	27,960	0	69,12,487	0	
SINTEX PLASTICS TECHNOLOGY LTD	1	20,000	0	13,15,112	0	
SUN PHARMACEUTICALS IND LTD		10,000	0	54,39,464	0	
SOMI CONVEYOR BELTINGS LTD	10	40,000	0	19,26,772	0	
SOM DISTILLERIES & BREWERIES LTD	10	5,000	0	12,92,580	0	
TATA STEEL LTD	10	5,933	300	39,50,010	2,05,413	
TECHNOCRAFT INDUSTRIES (INDIA) LTD	10	3,80,424	3,87,424	7,13,30,514	7,27,12,518	

NON-CURRENT INVESTMENT	S (at cos				
					(In Rupees)
PARTICULARS	FACE VALUE	AS AT 31.03.2018	AS AT 31.03.2017	AS AT 31.03.2018	AS AT 31.03.2017
TORRENT POWER LTD	10	30,000	01.00.2011	81,28,834	01.00.2011
THOMAS SCOTT (INDIA) LTD	10	5,477	0	1,05,555	0
TRIDENT LTD	10	20,000	0	15,65,862	0
TRIVENI TURBINE LTD	1	20,000	0	26,34,651	0
TCI INDUSTRIES LTD	10	9.544	9,699	5,71,947	5,76,607
UFLEX LTD	10	0,011	1,400	0,1,01	1,68,701
UNIPLY INDUSTRIES LTD.	10	10,000	0	34,36,251	1,00,701
UJAAS ENERGY LTD	1	2,75,000	0	45,36,524	0
VASCON ENGINEERS LTD	10	10.000	0	3,93,605	0
AYM SYNTEX LTD (welspunSyntex Ltd)	10	0	48,260	0,000,000	18.41.464
WELSPUN ENTERPRISES LTD	10	20,000	0,200	33,05,173	0
		,	3-TOTAL (A2)		107,79,84,549
A3. IN PREFERENCE SHARES					
Quoted & Fully Paid					
VEDANTA LIMITED	10	6,86,000	0	68,60,000	0
(7.5 % redeemmable preference shares)		0,00,000	Ů	,,	Ů
Quoted & Partly Paid					
TATA STEEL LIMITED	2.504	500	0	77,000	
	2.004		B-TOTAL (A3)	69.37.000	0
B. IN EQUITY SHARES OF				00,01,000	•
SUBSIDIARIES					
Un-quoted & Fully Paid-up					
VLS Securities Ltd.	10	2,99,00,000	2.99.00.000	29,90,00,000	29.90.00.000
VLS Asset Management Ltd.	10	70,100	70,100	7,01,000	7,01,000
veo robot managoment eta.	10		SUB-TOTAL B	29.97.01.000	29,97,01,000
C. IN UNITS, BONDS AND				20,01,01,000	20,01,01,000
DEBENTURES					
IN DEBENTURES					
Unquoted & Fully Paid-up					
SRGP CORPORATION LIMITED	100	3,50,000	0	3,50,00,000	0
(18% Secured and Non convertible)	100		UB-TOTAL C1	3,50,00,000	0
IN BONDS				3,30,00,000	0
Quoted & Fully Paid-up					
- IRFC (NO)	1.000	16,507	16,507	1,72,16,130	1,72,16,130
- NHAI (NA)	1,000	2,81,528	2,81,528	29,64,21,357	29,82,76,243
- NHAI (NE)	1,000	85.378	85.378	8,97,87,199	8,97,87,199
	1,000	,	JB-TOTAL C2	40,34,24,686	40,52,79,572
D. IN INVESTMENT FUND/			1011/12/02	40,04,24,000	40,02,10,012
MUTUAL/PMS					
UNITS IN ICICI PRUDENTIAL					
REAL ESTATE AIF -II		149,185.176	149,185.176	1,50,00,000	1,50,00,000
UNITS IN IIFL REAL ESTATE		140,100.110	140,100.110	1,00,00,000	1,00,00,000
FUND(DOMESTIC SERIES 3		1,926,893.655	1,926,893.655	1,82,44,385	2.00.00.000
BARODA PIONEER BALANCE		1,320,033.033	1,020,000.000	1,02,74,505	2,00,00,000
FUND-PLAN B (DIV)		966,701.366	0.000	2,00,00,000	0
EDELWEISS CROSSOVER		500,701.500	0.000	2,00,00,000	U
OPPORTUNITIES FUND-CLASS A1		770,508.677	0.000	80,00,000	0
UTI STRUCTURED DEBT		110,000.011	0.000	00,00,000	l
OPPORTUNITIES FUND I -CLASS A4		25,174,522.094	0.000	2,50,00,000	0
ACCURACAP CONSULTANCT SERVICES P LTD	PMS	23,114,322.094	0.000	2,50,00,000	0
MOTILAL OSWAL ASSET MANAGEMENT CO LTD	PMS			2,50,00,000	0
					0
GLOBE CAPITAL MARKETS LTD	PMS	L	SUB-TOTAL D	11,13,37,353	-
	TOTAL			22,75,81,738 263,61,20,429	3,50,00,000
Annanaka sala sala sala sala sala s		. (A 1 + AZ + A3 +	B+C1+C2+D)		250,15,25,308
<ol> <li>Aggregate value of quoted investr</li> </ol>	nents		At Cost	139,02,77,504	148,32,64,121
			Market Value	712,33,43,999	627,47,35,902
II. Aggregate value of un-quoted					
investments - In Subsidiaries			At Cost	29,97,01,000	29,97,01,000
					71,85,60,187
F. INVESTMENT IN IMMOVABLE P		E6-	AL COSL		
T. MALSTMENT IN IMMOVABLE P	NUFERI	_0	TOTAL (F)	70,94,409 70,94,409	70,94,409 70,94,409
		CDAND	• •	70,94,409	70,94,409
		GRAND	TOTAL (E+F)	204,32,14,038	230,00,19,717
(*) Bonus Shares received, hence cos	st of acquis	ition is NIL			
(+) Includes Bonus Shares received					
(#) Associate Companies					
<del></del>					

#### NOTES FORMING PART OF FINANCIAL STATEMENTS (Contd..)

TOTES FORMING FART OF FINAL	IOIAL STA		s (contu	,
			(Amou	nt in Rupees)
		As a		As at
	31st	March, 2018	<b>3</b> 31st	March, 2017
10 Deferred tax				
<ul> <li>a) Deferred tax Assets</li> <li>i) Accumulated Losses</li> </ul>		1,45,72,67	5	1,45,72,675
ii) Employee Benefits		16,82,73		13,04,689
,	Total (a)	1,62,55,40		1,58,77,364
b) Deferred tax Liabilities	=			
<ol> <li>Depreciation on Fixed Assets</li> </ol>	_	34,73,78		20,89,895
	Total (b)	34,73,78		20,89,895
Deferred tax assets (net) (7	Total a-b) =	1,27,81,61	8 =	1,37,87,469
11 Long Term Loans and advances				
A) Unsecured, considered good				
i) Loans & Advances to Related	I Parties			
Loans to subsidiaries		9,36,59	4	9,32,352
	Total (i)	9,36,59	4	9,32,352
ii) Loans & advances		8,05,00,00	0 -	8,30,00,000
,	Total (ii)	8,05,00,00		8,30,00,000
iii) Staff Loans and advances		8,66,66		5,68,012
	Total (iii)	8,66,66		5,68,012
iu) Advenese reseverable in		0,00,00		3,00,012
<li>iv) Advances recoverable in cash or kind or for value</li>		8,52		8,000
to be received-		0,52	4	8,000
	Total (iv)	8,52		8,000
A Convity Deposit with		0,52		0,000
<ul> <li>v) Secuity Deposit with Govt Department</li> </ul>		1,50	^	1,500
vi) Secuity Deposit with others		63,42,57		63,17,824
vii) Advance Income Tax and		00,42,07	-	00,17,024
Tax Deducted at Source		22,08,14,37	1	20,44,18,561
Less: Tax Provisions		17,37,15,36		15,84,66,440
	Total (vii)	4,70,99,00	5 -	4,59,52,121
Total A (i+ii+iii+iv+		13,57,54,86		13,67,79,809
B) Doubtful		,		10,01,10,000
Advances recoverable in ca	sh			
or kind or for value to be re-	ceived-		0	1,21,220
Less: Provision for Bad & Dou	ubtful Debts		0	1,21,220
	Total B		0	0
То	tal (A+B)	13,57,54,86	3	13,67,79,809
12. INVENTORIES-SHARE STOCK IN 1	TRADE -			
(At Cost or market price, whichever	is lower)			
	As o	n 31.03.2018	As or	n 31.03.2017
Name of the Company	Quantity	Value	Quantity	Value
		(Rs.)		(Rs.)
Stock of Quoted Equity shares (Fully Paid)				
ARIHANT COTSYN LTD	2,000	1	2,000	1
CENTRAL ROADLINES CORPORATION LTD	2,82,700	1	2,82,700	1
HINDUSTAN ADHESIVES LTD	0	0	1,000	13,000
INTERCRAFT LTD	29,000	1	29,000	1
KOTHARI PRODUCTS LTD (+)	0	0	45	3,903
SWEDE INDIA LTD	200	1	200	1
RELIANCE LIQUID FUND	0	0	666.36	26,06,751
BARODA PIONEER FUND LIQUID FUND	36,829.25	7,35,00,000	0	0
DOD DI ACK DOCK MUTUAL EUND COLLECTION	• •	• •	20 000 00	4 70 00 000

Total 350729.25 7,35,00,004 335,891.69 4,96,23,658 (+) Includes 20 Bonus Shares received during the year 2014-15 and 15 Bonus Shares received during the year 2015-16

٥ 20,280.33 4,70,00,000

# 13 <u>Trade Receivables</u> Unsecured-Considered good Due from share brokers

DSP BLACK ROCK MUTUAL FUND COLLECTION

Due nom share brokers		
a. Due for more than six months	0	0
b. Others	0	1,23,84,970
Total (a+b)	0	1,23,84,970
14 Cash and Cash Equivalents		
a) Cash on Hand	3,19,331	71,902
b) Balances with banks		
1. In Current Accounts	54,78,561	1,08,79,019
<ol><li>In Fixed Deposits</li></ol>	1,06,98,964	1,05,95,935
Fixed Deposits with banks include depo	sits	
of Rs.Nil (Previous Year: Rs.Nil) with		
maturity of more than 12 months.		
Total (a+b)	1,64,96,856	2,15,46,856

			(	Amount In Rupees)
			As at	As at
45.0	have Taym Lagran and advances		31st March, 2018	31st March, 2017
	hort Term Loans and advances nsecured, considered good			
	Advances to Related Parties			
.,	Receivables from subsidiaries		2,79,987	8,15,942
	Margin Money with subsidiarie	s	3,35,45,965	1,75,90,318
ii)	Staff Loans and advances		12,77,119	9,84,414
iii	) Advances Recoverable in cash or	in kind o	or 122,09,894	15,73,541
	for value to be received			
iv	) Prepaid Expenses		4,73,082	3,98,100
	Total(i+i	ii+iii+iv)	3,77,86,047	2,13,62,315
16 <u>O</u>	ther Current Assets			
In	terest Accrued but not due		2,43,22,120	2,25,63,524
		Tota	2,43,22,120	2,25,63,524
			Year ended 31st March, 2018	Year ended 31st March, 2017
47.0			STSt Warch, 2018	STSE March, 2017
	EVENUE FROM OPERATIONS ale of Shares/Securities/Commoditi	ies	2058,84,47,640	2619,57,80,141
	icome from Other credit operations		3,35,98,445	3,23,98,267
In	come from Investments		30,94,80,642	69,44,51,604
		Total	2093,15,26,727	2692,26,30,012
18. <u>O</u>	THER INCOME			
0	thers		1,45,592	1,44,221
		Total	1,45,592	1,44,221
19. C	HANGE IN STOCK OF SHARES			
	losing Stock of Shares		7,35,00,004	4,96,23,658
Le	ess: Opening Stock of Shares		4,96,23,658	4,90,16,907
C	hange in Stock of Shares -Increase/(E	Decrease	e) 2,38,76,346	6,06,751
20. <u>E</u>	MPLOYEE BENEFITS EXPENSES			
S	alaries		2,75,80,283	2,15,48,007
	taff Amenities/Welfare expenses		6,21,265	6,80,557
	mployer's Contribution to PF, ESI,		24 75 502	22 48 240
G	ratuity Fund etc.	<b>T</b> - 4 - 1	34,75,592	23,48,210
		Total	3,16,77,140	2,45,76,774
21. <u>F</u> I	INANCE COST			
	ank / Finance Charges		96,025	13,256
	iterest Payment on Loans/			.,
0\	verdraft facilites		10,877	12,38,547
		Total	1,06,902	12,51,803
22. A	DMINISTRATIVE & OTHER EXPEN	ISES		
	dvertisement & Business Promotior		28,76,234	30,78,840
	onsultancy, Legal & Service Charge		3,00,79,505	3,39,80,452
	ommunication Expenses		12,43,831	16,04,965
	lectricity & Water Charges		9,32,985 81,614	8,14,695 89,915
	ffice Expenses		47,13,453	52,74,064
	hares Transaction Charges		26,31,174	8,64,714
	ravelling Expenses & Conveyance ates & Taxes		20,58,416 86,86,518	16,20,775 89,25,807
R	ent		61,53,000	61,20,000
	epairs & Maintenance - Others		13,63,709	13,40,399
М	liscellaneous Expenses		72,27,288	71,51,225
	SR Expenditure		25,50,000	16,44,163
	uditors' Remuneration ) Audit Fees		1,70,000	1,70,000
b)	) For Other Services			
	<ul> <li>For Tax audit</li> <li>For certification</li> </ul>		90,000 1,90,600	90,000 1,81,600
	<ul> <li>Out of pocket expenses</li> </ul>		35,750	36,470
In	ternal Auditors' Remuneration			
	- Fees - For certification		80,000 10,000	80,000 10,000
D	irectors' Sitting Fees		10,90,000	7,63,000
	rovision for Non performing Assets ad debts written off (Net)		(121220) 0	0 75,89,871
	rior year adjustments		7,40,468	6,01,274

7,28,83,325

Total

8,20,32,229

#### 23. NOTES FORMING PART OF FINANCIAL STATEMENT

#### 1. a) Contingent Liability:- NIL.

- b) Estimated amount of contracts remaining to be executed on Capital Account: Rs.68.71 lakhs.
- In some cases balances in the accounts of Debtors, Loans and Advances, Other Current Assets and Creditors are subject to confirmation by the respective parties.
   Cash & Bank Balances :
- Bank Deposits include fixed deposits of Rs.1,06,98,964/- (Previous Year Rs.1,05,95,935/-) pledged with the banks as security for availing overdraft facilities.
- Quantitative details of shares/liquid funds/commodities in units/lots as detailed below:

Trading Items	in tra	ing Stock ide as on 04.2017	P	urchases	Sa	lles	in trad	g Stock e as on 3.2018
ItemTraded	Qty.*	Value Rs.	Qty*	Value Rs.	Qty*	Value Rs.	Qty*	Value Rs.
Shares	314945	16907	23011216	3202464386	23012261	3207383098	313900	4
(Previous year)	314945	16907	7444574	2106128966	7444574	2100330649	314945	16907
Commodities	Nil	Nil	Nil	Nil	Nil	Nil	Nil	Nil
(Previous year)	Nil	Nil	1074769	2603430593	1074769	2608479441	Nil	Nil
Liquid Fund	20946	49606751	8165464	17398506138	8149581	17381064542	36829	73500000
(Previous year)	15543	49000000	10397965	21480300000	10392562	21486970050	20946	49606751

\* Quantity of Shares is in numbers, Quantity of Liquid fund is in units and of Commodities is in lots.

#### 5. Income from investments include:

	Current Year (Rs.)	Previous Year (Rs.)
Dividend Income ( Gross )	5,26,65,542	3,74,70,398

- 6. Interest Receipts (Gross) Rs.3,21,19,665/-(inclusive of interest of Rs.9,68,631/-on Fixed Deposits, Rs.17,32,941/-on margin money with share brokers, interest on Tax Free bonds of Rs.2,82,15,006/- and other interest received of Rs.12,03,086/-) (Previous Year Rs. 3,15,08,756/-, inclusive of interest of Rs.10,60,044/- on Fixed Deposits and Rs.41,46,367/-on margin money with share brokers, interest on Tax Free bonds of Rs.2,62,13,595/- and other interest received of Rs.88,750/-) grouped under Income from Operations includes Tax Deducted at Source amounting to Rs.3,56,781/- (Previous Year Rs. 5,20,641/-).
- In the opinion of the Management, Current Assets, Loans and advances have the value on realization in the ordinary course of business at least equal to the amount at which they are stated.
- 8. The term of lease agreements in respect of Leased Assets have expired and the assets continue in the possession of lessees. However, the said assets have been included in the block of fixed assets of the Company pending the transfer of titles.
- Related Party Disclosure :
- Followings are the related parties:-

Subsidiaries: - VLS Securities Ltd. (99.67%) and VLS Asset Management Ltd (99.15%),

Key Managerial Personnel: - 1) Shri M.P. Mehrotra (Executie Vice Chairmain) 2) Shri S.K.Agarwal (Managing Director)

- 3) Shri K.K.Soni (Director Finance & CFO)
- 4) Shri H Consul, Company Secretary

Associates:- (as defined in the Companies Act 2013) 1) VLS Capital Ltd

Sunair Hotels Ltd
 BMS IT Institute Private Ltd.

Others: - South Asian Enterprises Limited.

Summary of transactions with the above related parties is as follows:-

			(Am	ount in Rs.)
Particulars	Subsidiaries	Associates	Key Managerial Personnel	Others
Purchase of Securities	Rs.3,30,15,92,857 (Previous year. Rs. 2,78,82,92,874)			
Sale of Securities	Rs.3,46,98,26,710 (Previous year Rs.3,26,36,09,893)			
Rent and other Charges received	Rs.1,41,600 (Previous year. Rs. 1,38,000)			
Other charges paid	Rs.51,77,555 (Previous year. Rs.49,19,145)			
Loan to Subsidiary	Rs. Nil (Previous year : Rs.13,00,00,000)			
Security Deposit received / paid to VLS Capital Ltd		Rs. Nil (Previous year: Rs.2,00,000)		
Remuneration to Executive Vice Chairman(with effect from 01/08/2017)			Rs.40,00,000/- (Previous year NIL)	
Remuneration to Managing Director			Rs.30,74,995 (Previous year. Rs. 30,75,000)	
Remuneration to Director- Finance & CFO			Rs.29,54,995 (Previous year. Rs. 29,55,000)	



			(Am	ount in Rs.)
Particulars	Subsidiaries	Associates	Key Managerial Personnel	Others
Remuneration to . Company Secretary			Rs.19,71,864 (Previous year. Rs. 17,48,962)	
Due from Subsidiaries (including margin money deposits - outstanding balance as on 31.03.2018)	Rs.3,47,62,546 (Previous year. Rs. 1,93,38,612)			
Advertisement Charges Paid				Rs.5,75,000 (Previous year. Rs. Nil)

#### 10. Managerial Remuneration

Particulars	Remuneration	Perquisites
Paid to Shri M P Mehrotra Executive Vice Chairman (with effective from 01/08/2017)	Rs.40,00,000/- (Previous Year Nil)	Rs. Nil (Previous Year Nil)
Paid to Shri S.K. Agarwal Managing Director	Rs.30,60,000/- (Previous Year: Rs.30,60,000/-)	Rs.14,995/- (Previous Year: : Rs. 15,000/-)
Paid to Shri K.K. Soni Director-Finance & CFO	Rs.29,40,000/- (Previous Year Rs.29.40.000/-)	Rs. 14,995/- (Previous Year Rs. 15.000/-)

The perquisite figure does not include contribution made by the Company for gratuity and group insurance scheme to the LIC and provision made for leave encashment. 11. Earning Per Share

Calculation of EPS (Basic and Diluted)

Particulars	Equivalen	Equivalent No. of Shares		
	Year ended	Year ended		
	31 <sup>st</sup> March 2018	31 <sup>st</sup> March. 2017		
Basic and Diluted				
Total Shares Outstanding	3,86,62,017	3,86,62,017		
Profit after Taxes	Rs. 14,84,83,154	Rs. 37,49,58,967		
EPS -Basic	Rs. 3.84	Rs. 9.70		
EPS-Diluted	Rs. 3.84	Rs. 9.70		

12. Expenditure in Foreign Exchange: - Nil

- A non interest bearing amount of Rs.9,36,594/- (maximum amount outstanding during the year is Rs.9,36,594/-) is due from VLS Asset Management Ltd., the subsidiary of the Company.
- 14. Accounting Standard (AS -17) relating to "Segment Reporting" has been complied with. The gross operating income and profit from the other segment is below the norms prescribed in AS-17, hence separate disclosure has not been made.

15. As per Accounting Standard 15 "Employee benefits", the disclosures as defined in the Accounting Standard are given below:-

#### Defined Contribution Plans

Contribution to Defined Contribution Plans, recognised as expense for the year is as under :-

Particulars	2017-18	2016-17
	(in Rupees)	
Employer's Contribution to Provident Fund	14,38,810	13,26,189
Employer's Contribution to Pension Fund	3,49,692	3,65,851

#### Defined Benefit Plans

#### A) Disclosure required under Accounting Standard 15 - Employee Benefits.-Gratuity

(a) Gratuity (being administered by a Trust) is computed as 15 days salary, for every completed year of service or part thereof in excess of 6 months and is payable on retirement/termination/resignation. The benefit vests on the employee completing 5 years of service. The Gratuity plan for the Company is a defined contribution plan where annual contributions as demanded by the insurer are deposited.

#### Reconciliation of opening and closing balance of the present value of obligation

	As at March 31, 2018 ( in Rupees)	As at March 31, 2017 (in Rupees)
Change in present value of obligation		
Present value of obligation as at the beginning of the year	76,29,725	70,54,773
Current service cost	19,90,067	4,55,037
Interest cost	5,91,304	5,29,108
Actuarial (gain) / loss	5,25,593	(4,09,193)
Benefits paid	(6,57,692)	0
Present value of obligation as at the end of the year	1,00,78,997	76,29,725

As at	As at
March 31, 2018	March 31, 2017
( in Rupees)	(in Rupees)

II) Reconciliation of opening and closing balance of the fair value of Plan Assets

Change in present value of obligation		
Fair Value of Plan Assets as at the beginning of the year	62,98,117	55,61,890
Expected return on plan assets	4,88,104	4,38,426
Contributions	4,17,848	2,83,786
Benefits paid	(657,692)	0
Actuarial gain/(loss) on Plan assets	(13,490)	14,015
Fair Value of Plan Assets as at the end of the year	65,32,887	62,98,117

Reconciliation of present value in "I" above and the fair value of Plan Assets in "II" above

Present value of obligation as at the end of the year	1,00,78,997	76,29,725
Fair Value of Plan Assets as at the end of the year	65,32,887	62,98,117
Excess of Fair value of Plan Assets over present value of obligaitons	(3,546,110)	(1,331,608)

III) Expenses charged to Profit & Loss Account

Expenses charged to Profit & Loss Account	9,82,275	1,22,511
Main actuarial assumptions		
Discount rate	7.75%	7.50%
Salary Escalation	5.00%	5.00%

16 Disclosure required under Accounting Standard 15 - Employee Benefits. The liability of Leave Encashment benefit is provided for on actuarial valuation using Projected Unit Credit method. The disclosure as required under AS 15 regarding the Company's Leave encashment benefit plan is as follows:-

		(in Rupees)
	As at March 31, 2018	As at March 31, 2017
Change in present value of obligation		
Present value of obligation as at the beginning of the year	12,06,070	12,39,917
Current service cost	95,012	91,548
Interest cost	93,470	92,994
Actuarial (gain) / loss	64,095	(2,18,389)
Benefits paid	(1,42,500)	0
Present value of obligation as at the end of the year	13,16,147	12,06,070
Change in plan assets	Not Applicable	Not Applicable
Plan assets at the beginning of the year		
Expected return on plan assets		
Contribution by the Company		
Benefits paid		
Actuarial ( gain ) / loss		
Plan assets at the end of the year		
Liability recognised in the financial statement		

As per our report of even date.

For M.L.Puri & Co. Chartered Accountants (FRN: 002312N)

M.L. Puri Partner Membership No.009198 May 17th, 2018 New Delhi

## VLS VLS FINANCE LTD.

	As at March 31, 2018	As at March 31, 2017
	(in Rupees)	(in Rupees)
Cost for the year		
Current service cost	95,012	91,548
Interest cost	93,470	92,994
Return on plan assets	0	0
Actuarial (gain) / loss	64,095	(2,18,389)
Net cost	2,52,577	(33,847)
Constitution of plan assets	Not Applicable	Not Applicable
Other than equity, debt, property and bank a/c Funded with LIC		
Present value of obligation as at the end of the year		
Current Liability	7,64,520	7,48,780
Non Current Liability	5,51,627	4,57,290
Total	13,16,147	12,06,070
Main actuarial assumptions		
Discount rate	7.75%	7.50%
Rate of increase in compensation levels	5.00%	5.00%

Assumptions relating to future salary increases, attrition, interest rate for discount and overall expected rate of return on assets have been considered based on relevant economic factors such as inflation, market growth and other factors applicable to the period over which the obligation is expected to be settled.

- 17. Provision for non-performing assets/diminution in value of assets of Rs. 6,00,00,000/- has been made during year and provision Rs.121,220/-is being written back on non-performing assets/diminution in value of assets (Previous Year: Provision for non-performing assets/diminution in value of assets of Rs. 11,50,00,000/- has been arrived after netting off of Rs.13,50,00,000/- being excess provision written back of non-performing assets/diminution in value of assets.)
- 18. After coming into effect of the Companies Act, 2013, the definition of "Associate" covers a Company or Companies in which the Company holds not less than 20% of the Total Share Capital of that company or those companies irrespective of whether they are in the same group or not. Hence, Sunair Hotels Ltd. and BMS IT Institute Private Ltd which are presently not in the same group have been considered as Associate. Even though the company is in litigation with these companies, in the opinion of the Company, there is no adverse impact of such litigation on investments/ advances made by it in these associates.
- Bad Debts written off / Bad Debts recovery:-Nil (Previous Year: Bad debts written off of Rs.75,89,871 is net off of bad debts recovery of Rs.24,10,129)
- 20. Notes 1 to 23 form an integral part of financial statements.
- 21. Previous year's figures have been regrouped /reclassified wherever necessary to correspond with the current year's classification/disclosure.

#### For and behalf of the Board

S.K.Agarwal Managing Director DIN : 00106763 M.P. Mehrotra Executive Vice Chairman DIN : 00016768

K.K.Soni Director-Finance & CFO DIN : 00106037 H.Consul Company Secretary M. No : A-11183



Cash Flow Statement for the	Year ended 31st March, 2018
Cash Flow Statement for the	real enueu sistiviarcii, 2010

(In Rupees )

		For t ended 31	the Year (03/2018	For ended 31/	the Year 03/2017
A	CASH FLOW FROM OPERATING ACTIVITIES :				
	Net Profit Before Tax		18,38,53,927		50,71,07,779
	Adjustments for :				
	Interest and Finance Charges	1,06,902		12,51,803	
	Depreciation	60,56,847		35,52,839	
	(Income)/Loss from Investments	(25,68,15,100)		(65,69,81,206)	
	Dividend Income	(5,26,65,542)		(3,74,70,398)	
	NPA Provisions and adjustments	6,00,00,000		12,00,00,000	
	Leave encashment/gratuity Provisions	10,92,352		88,664	
			(24,22,24,541)		(56,95,58,298)
	Operating Profit before Working Capital Changes		(5,83,70,614)		(6,24,50,519)
	Adjustments for :				
	Trade & Other Payables	1,01,02,616		(54,05,238)	
	Inventories	(2,38,76,346)		(6,06,751)	
	Dividend Distribution including tax paid	(4,65,32,694)			
	Trade & Other Receivables	1,06,26,374		2,62,04,352	
	Short Term Loans and Advances	(1,64,23,732)	(6,61,03,782)	5,80,68,263	7,82,60,626
	Cash Generated from Operations		(12,44,74,396)		1,58,10,107
	Less: Taxes Paid (Net of Refunds)		3,55,11,806		13,14,56,703
	Net Cash Flow from Operating Activities (A)		(15,99,86,202)		(11,56,46,596)
3	CASH FLOW FROM INVESTMENT ACTIVITIES				
	Net Proceeds from Fixed Assets		(6,95,211)		(9,37,64,147)
	Capital work-in-Progress		(2,13,19,036)		(1,72,500)
	In Shares and Securities (Net)		12,22,19,979		89,26,49,241
	Long Term Loans and Advances		21,71,830		(15,50,820)
	Investment in Subsidiaries		0		(14,95,00,000)
	Investment in tax free bonds		0		(40,52,79,572)
	Dividend Income		5,26,65,542		3,74,70,398
	Net Cash used/generated from Investing Activities (B)		15,50,43,104		27,98,52,600
;	CASH FLOW FROM FINANCING ACTIVITIES				
	Proceeds from/(Repayment of) Short Term Borrowings		0		(17,00,00,000)
	Interest Paid		(1,06,902)		(12,51,803)
	Net Cash Flow from Financing Activities (C)		(1,06,902)		(17,12,51,803)
	Net Increase/ (Decrease) in Cash & Cash Equivalents(A+B+C)		(50,50,000)		(70,45,799)
	Opening Balance of Cash & Cash Equivalents		2,15,46,856		2,85,92,655
	Closing Balance of Cash & Cash Equivalents		1,64,96,856		2,15,46,856

2. Previous year's figures have been regrouped/reclassified wherever applicable.

#### As per our report of even date.

For M.L.Puri & Co. Chartered Accountants (Firm's Registration Number: 002312N)

M.L. Puri Partner Membership No.009198 May 17th, 2018 New Delhi For and behalf of the Board

S.K.Agarwal Managing Director DIN : 00106763 M.P. Mehrotra Executive Vice Chairman DIN : 00016768

K.K.Soni Director-Finance & CFO DIN : 00106037 H.Consul Company Secretary M. No : A-11183



#### **VLS SECURITIES LIMITED**

Regd. Off : 2nd Floor, 13 Sant Nagar, East of Kailash, New Delhi–110065 Ph: 011-46656666, FAX: 011-46656699 CIN: U74899DL1994PLC062123,

email: vlssec@vlssecurities.com, website: www.vlssecurities.com

#### Director's Report

То

#### The Members of VLS Securities Limited

Your Directors are pleased to present the 24th Annual Report of your Company together with audited annual accounts for the year ended on 31st March, 2018.

#### Financial Summary

During the year under review, your Company generated revenue from operations of Rs. 63.68 Crore as against Rs. 79.46 lacs in the previous year. The other income was Rs. 5.43 Crore for the year under review as against Rs. 54.84 lacs in the previous year. The profit before tax of the Company stood at Rs. 5.34 Crore for the year under review as against the figure of Rs. 2.89 lacs in the preceding year. After providing for taxes the Company has earned a net profit of Rs. 4.49 crores for the year under review compared to loss of Rs. 24.31 lakhs reported in previous year.

#### **Dividend /Reserves**

In order to conserve resources, no dividend has been recommended and no amount has been proposed to be transferred to General Reserve.

#### **Operations**

Your Company earned brokerage of Rs. 23.52 lacs during the year under review, as compared to Rs. 29.40 lacs earned during the previous year. The Company is continuing its efforts to increase its retail broking business.

The Company is a Trading and Clearing Member in cash segment of The National Stock Exchange of India Ltd. ('NSE') besides being registered as Merchant Banker with Securities and Exchange Board of India (SEBI). It is also a Trading Member of NSE in Future & Options segment.

#### Future Outlook

The Company is looking for new possibilities. The Merchant Banking Division of the Company is continuing to explore possibilities of making inroads on consultancy and similar fee based services.

#### **Directors/Key Managerial Personnel**

#### **Directors**

Shri P. K. Sharan (DIN: 00107048) Independent Director of the Company, left for his heavenly abode on 19/10/2017 and ceased to be the Director from same date. The requisite vacancy was required to be filled within 3 months. However it was decided to appoint an Independent Director afresh for 5 years instead of filling the aforesaid casual vacancy.

Accordingly, the Board of Directors on the recommendation of Nomination and Remuneration Committee had appointed Dr. Rajeev Lochan Bishnoi (DIN: 00130335) as an Additional Director. The proposal for his appointment in the category of Independent Director for a period of five years subject to requisite approvals will be considered at the ensuing Annual General Meeting and details thereof have been set out in the Notice of the aforesaid meeting. Your Directors recommend appointment of Dr. Rajeev Lochan Bishnoi as an Independent Director in order to have his continued guidance.

There was no other change in the Board. The Company has complied with the relevant provisions with respect to constitution of the Board during the year under review.

Shri T. B. Gupta – Director (DIN: 00106181) shall be retiring by rotation as a Director at the ensuing Annual General Meeting and being eligible has offered himself for re-appointment. Concurring to recommendation of Nomination and Remuneration Committee of the Company your Directors recommend his re-appointment.

#### Key Managerial Personnel

There was no change in the Key Managerial Personnel of your Company during the year under review.

#### Internal Financial Control Systems

The Company has in place proper and adequate systems of internal control, to monitor proper recording of transactions authorized according to policies and procedures laid down by the Company. The Company ensures that all regulatory guidelines are being complied with at all levels.

#### Meetings of Board of Directors

During the year, 4 Board meetings were held on 03/05/2017, 28/07/2017, 29/12/2017 (post adjournment on 17/11/2017) and 10/03/2018 respectively.

Details of meetings attended by the Directors in the relevant period are as below:

S. No.	Name of Director	Whether Chairman/ Member	No. of meetings attended during F.Y. 2017-18 & Dates	
1	Shri P.K. Sharan*	Elected as Chairman in all the	2	3 May, 2017
		meetings attended.		28 July, 2017
2	Shri R.K Goswami	Member	4	3 May, 2017
		Elected as Chairman in the		28 July, 2017
		meeting dated 29/12/2017.		29 Dec. 2017
				10 March 2017
3	Shri K. K. Soni	Member	4	3 May, 2017
				28 July, 2017
				29 Dec. 2017
				10 March 2017
4	Shri T.B. Gupta	Member	2	28 July, 2017
				10 March 2017
5	Shri S.K. Agarwal	Member	4	3 May, 2017
				28 July, 2017
				29 Dec. 2017
				10 March 2017
6	Shri Vikas Mehrotra	Member	2	28 July, 2017
				10 March 2017
7	Ms. Divya Mehrotra	Member	2	28 July, 2017
				10 March 2017
8	Dr. R. L. Bishnoi	Member	2	29 Dec. 2017
				10 March 2017
		Elected as Chairman in the meeting dated 10/03/2018.		

\* Left for his heavenly abode and consequently ceased to be Director w.e.f. 19/10/2017.

Further, the Board evaluated the performance of Directors in its meeting held on 12th May, 2018.

#### Audit Committee

During the year, 3 meetings of the Audit Committee were held on 03/05/2017, 28/07/2017, 29/12/2017 (post adjournment on 17/11/2017) respectively. The Audit Committee comprised Shri P. K. Sharan and Shri R. K. Goswami-Independent Directors and Shri K. K. Soni – Director. Upon the cessation of Shri P. K. Sharan as Director and thus Member of Committee, the Board in its meeting held on 29/12/2017 had nominated Dr. R. L. Bishnoi to the Audit Committee. Post nomination the Committee comprises Shri K. K. Soni, Shri R. K. Goswami and Dr. R. L. Bishnoi. All the recommendations made by the Committee were accepted by the Board in entirety.

Details of meetings attended by the Committee Members in the relevant period are as below:

S. No.	Name of Director	Whether Chairman/ Member	No. of meetings attended during F.Y. 2017-18 & Date	
1	Shri P.K. Sharan*	Elected as Chairman in all	2	3 May, 2017
		the meetings attended.		28 July, 2017
2	Shri R.K Goswami	Member	3	3 May, 2017
		Elected as Chairman in the		28 July, 2017
		meeting dated 29/12/2017.		29 Dec. 2017
3	Shri K. K. Soni	Member	3	3 May, 2017
				28 July, 2017
				29 Dec. 2017
4	Dr. R. L. Bishnoi #	Member	0	-

 Left for his heavenly abode and consequently ceased to be member of Committee w.e.f. 19/10/2017.

# Nominated w.e.f. 29/12/2017.

#### Nomination and Remuneration Committee

During the year, 2 meetings of the Nomination and Remuneration Committee were held on 03/05/2017 and 29/12/2017, respectively. On 1/04/2017 the Nomination and Remuneration Committee consisted of Shri P. K. Sharan, Shri R. K. Goswami and Shri K. K. Soni. Upon the cessation of Shri P. K. Sharan as Director and thus Member of Committee, the Board in its meeting held on 29/12/2017 had nominated Dr. Rajeev Lochan Bishnoi to the Nomination and Remuneration Committee. Shri K. K. Soni is the Chairman of the Committee. Post nomination, the Committee comprises Shri K. K. Soni, Shri R. K. Goswami and Dr. Rajeev Lochan Bishnoi. All the recommendations made by the Committee were accepted by the Board in entirety.

Details of meetings attended by the Committee Members in the relevant period are as below:

S. No.	Name of Director	Whether Chairman/ Member	No. of meetings attended during F.Y. 2017-18 & Dates	
1	Shri K. K. Soni	Chairman	2	3 May, 2017
				29 Dec. 2017
2	Shri R.K Goswami	Member	2	3 May, 2017
				29 Dec. 2017
3	Shri P.K. Sharan*	Member	1	3 May, 2017
4	Dr. Rajeev Lochan Bishnoi#	Member	0	-

\* Left for his heavenly abode and consequently ceased to be member of Committee w.e.f. 19/10/2017.

# Nominated w.e.f. 29/12/2017.

As per the provisions of section 178(2) of Companies Act, 2013, the Nomination and Remuneration Committee carried out annual evaluation of each Director's performance in its meeting held on 12th May, 2018.

#### Independent Directors

Independent Directors of your company have complied with the relevant provisions of the law relating to their declaration and they continue to comply with the provisions of the applicable laws.

The Independent Directors carried out the evaluation of performance of Non-Independent Directors, the Chairman and the Board as a whole in its meeting held on 10th March, 2018 as per Schedule IV of Companies Act, 2013.

#### Annual Return Extract

The extract of the Annual Return in form MGT-9 is enclosed as **Annexure-A** to this report.

#### Related Party

The details of the related party transactions have been provided in Form AOC-2 as under:

#### Form No. AOC-2

(Pursuant to clause (h) of sub-section (3) of section 134 of the Act and Rule 8(2) of the Companies (Accounts) Rules, 2014)

Form for disclosure of particulars of contracts/arrangements entered into by the company with related parties referred to in sub-section (1) of section 188 of the Companies Act, 2013 including certain arm's length transactions under third proviso thereto:

1. Details of contracts or arrangements or transactions not at arm's length basis

SI.	Particulars	Details
No.		
a)	Name(s) of the related party and nature of relationship	
b)	Nature of contracts/arrangements/transactions	
C)	Duration of the contracts / arrangements/transactions	
d)	Salient terms of the contracts or arrangements or	NONE
	transactions including the value, if any	
e)	Justification for entering into such contracts or	
	arrangements or transactions	
f)	Date(s) of approval by the Board	
g)	Amount paid as advances, if any:	
h)	Date on which the special resolution was passed in	
	general meeting as required under first proviso to	
	section 188	

2. Details of material contracts or arrangement or transactions at arm's length basis

VLS SECURITIES LTD.

SI. No.	Particulars	Details
a)	Name(s) of the related party	VLS Finance Ltd.
b)	Nature of relationship	Holding Company
C)	Nature of contracts/ arrangements/transactions	<ol> <li>Client for stock trading</li> <li>Usage of office Services</li> </ol>
d)	Duration of the contracts/ arrangements/transactions	<ol> <li>Perpetual unless rescinded</li> <li>Perpetual unless rescinded</li> </ol>
e)	Salient terms of the contracts or arrangements or transactions	<ol> <li>As per stock Exchange regulations</li> <li>Reimbursement of expenses for services on actual basis.</li> </ol>
f)	Justification for entering into such contracts or arrangements or transactions	<ol> <li>In ordinary course of business for revenue generation.</li> <li>In ordinary course of business for facilitating operations.</li> </ol>
g)	date(s) of approval by the Board	Not applicable for points 1 & 2 of serial no 'c' above, since entered into prior to enforcement of provisions of section 188 of Companies Act, 2013
h)	Amount paid	Please refer note no. 27 of notes forming part of financial statements for details.

#### **Directors' Responsibility Statement**

Pursuant to the provisions of Section 134(3) of the Companies Act, 2013('Act') with respect to Directors' Responsibility statement, it is hereby confirmed:

- that in preparation of annual accounts for the financial year ended 31st March 2018, the applicable accounting standards have been followed;
- that the directors have selected such accounting policies and applied them consistently and made judgments and estimates that are reasonable and prudent so as to give true and fair view of the state of affairs of the Company at the end of the financial year and of the profit of the Company for that period;
- that the directors have taken proper and sufficient care for the maintenance of proper accounting records in accordance with the provisions of this Act for safeguarding the assets of the Company and for preventing and detecting fraud and other irregularities;
- that the Directors have prepared the annual accounts for the financial year ended 31st March, 2018 on a going concern basis;
- the directors have devised proper systems to ensure compliance with the provisions of all applicable laws and that such systems were adequate and operating.

#### Anti-sexual harassment mechanism

The detailed mechanism may be accessed at www.vlssecurities.com

The Company has in place an anti-sexual harassment policy in line with the requirements of The Sexual Harassment of Women at the Workplace (Prevention, Prohibition & Redressal) Act, 2013. All women employees, if any, inter-alia (permanent, contractual, temporary, trainees) are covered under this policy.

The Internal Complaints Committee is presently headed by a Woman Director on the Board of the holding company. There were no complaints received from any employee or otherwise during the year under review and no complaints were pending as on 31/03/2018.

#### **Risk Management Policy**

The Company has developed and implemented a risk management policy for

identification therein of elements of risk which in the opinion of the Board may threaten the existence of the Company. The policy of the company is available on Company's website.

#### Nomination and Remuneration Policy

#### <u>Title:</u>

This Policy shall be called VLS\_SEC\_Nomination and Remuneration Policy.'

#### Objective:

The provisions in the Companies Act, 2013 have ushered Indian corporate system in to a new era of Corporate Governance placing onerous governance responsibilities on the shoulders of the Board of Directors and Key Managerial Personnel of the Companies.

Section 178 of the Companies Act, 2013 provide the necessary legal impetus for companies to have a policy and criteria for various matters like the remuneration of directors, key managerial persons and other employees, training of Independent Directors and performance evaluation of directors.

Considering this it is necessary to ensure quality of persons on the Board of Directors of the Company as well as in the Key Managerial personnel, as these are the persons who are entrusted with the responsibility of policy formulation for, direction to and execution of the business and operations of the Company.

#### Definitions:

Board means the Board of Directors of VLS Securities Limited

Company means VLS Securities Limited.

**Committee** means Nomination and Remuneration Committee of Board of Directors

**Director** means a person who has been appointed as such on the Board of the Company and includes Executive as well as Non-Executive Directors.

**Executive Director** means a Director who is in the whole time employment of the Company and includes a Managing Director as well as a Whole time Director and Manager, if member of the Board.

**Government** includes Central Government as well as any of the State Governments, any statutory authority, tribunal, board or a governmental or semi-governmental authority or any authority or agency recognized by the Government.

**HR Department** means the Human Resource Department of the Company. **HR Policy** means the Policy of the Company defining the criteria and process for the recruitment, training, appraisal etc. and dealing with other matters concerning the employees of the Company.

**Key Managerial Person** means a person appointed as such by the Board under section 203 of the Companies Act, 2013.

**Nomination & Remuneration Committee** means the Committee of the Board constituted as such under the provisions of section 178 of the Companies Act, 2013.

**Non-Executive Director means** a Director who is not in the whole time employment of the Company and includes an Independent Director, Promoter Director and Nominee Director.

Policy means this policy, as amended from time to time.

#### Contents of the policy:

This Policy contains following:

- Process for the selection and appointment of Directors and Key Managerial Personnel;
- b) Criteria for determining remuneration of the Directors, Key Managerial Personnel and other employees of the Company;
- c) Training of Independent Directors.
- <u>Selection of Directors and Key Managerial Personnel</u>
   In case of Executive Directors and Key Managerial Personnel, the selection can be made in either of the ways given below:
  - a) by way of recruitment from outside;
  - b) from within the Company hierarchy; or
  - c) Upon recommendation by the Chairman or other Director.

ILS VLS SECURITIES LTD.

The appointment may be made either to fill up a vacancy caused by retirement, resignation, death or removal of an existing Executive Director or it may be a fresh appointment.

In case of Non-Executive Directors the selection can be made in either of the ways given below:

- by way of selection from the data bank of Independent Directors maintained by the Government.
- b) Upon recommendation by Chairman or other Director.

The appointment may be made either to fill up a vacancy caused by resignation, death or removal of an existing Non-Executive Director or it may be appointment as an additional director or an alternate director.

#### (II) <u>Qualifications, experience and positive attributes of Directors</u>

- a) While appointing a Director, it shall always be ensured that the candidate possesses appropriate skills, experience and knowledge in one or more fields of finance, law, management, sales, marketing, administration, research, corporate governance, technical operations or other disciplines related to the company's business.
- b) In case of appointment as an Executive Director, the candidate must have the relevant technical or professional qualifications and experience as are considered necessary based on the job description of the position. In case no specific qualification or experience is prescribed or thought necessary for the position then, while recommending the appointment, the HR Department shall provide the job description to the Committee and justify that the qualifications, experience and expertise of the recommended candidate are satisfactory for the relevant appointment. In such circumstances, the Committee may, if considered necessary, call for an expert opinion on the appropriateness of the qualifications and experience of the candidate for the position of the Executive Director.
- c) In case of appointment as a Non-Executive Director, the candidate must be a graduate or possess diploma or a professional qualification in the field of his practice / profession / service and shall have not less than five years of working experience in such field as a professional in practice, advisor, consultant or as an employee, provided that the Board may waive the requirements of qualification and / or experience under this paragraph for a deserving candidate.
- d) The Board, while making the appointment of a Director, shall also try to assess from the information available and from the interaction with the candidate that he is a fair achiever in his chosen field and that he is a person with integrity, diligence and open mind.
- (III) Process for appointment of Directors and Key Managerial Personnel
  - (A) Process for the appointment of Executive Directors and Key Managerial Personnel:
    - A proposal for the appointment of an Executive Director / Key Managerial Personnel with such details as may be prescribed shall be submitted for the consideration of the Committee. The proposal with recommendation of committee will be placed before the Board.
    - b) The Board shall, based on the information available in the proposal and recommendation of committee deliberate upon the necessity for appointment, expertise, skill and knowledge of the candidate and reasonableness of the remuneration.
    - c) The Board may call and seek the help of any other Company Official including the recommender or a Key Managerial Personnel while finalizing the appointment. The recommender shall not take part in the discussion or voting on the appointment of a Key Managerial Personnel.
  - (B) Process for the appointment of Non- Executive Directors:
    - A proposal for the appointment of a Non-Executive Director with such details as may be prescribed shall be submitted for the consideration of the committee. The proposal with

recommendation of committee will be placed before the Board.

- b) The Board, based on the information available in the proposal, shall deliberate upon the necessity for appointment, integrity, qualifications, expertise, skill and knowledge of the candidate.
- (IV) <u>Remuneration of Directors, Key Managerial Personnel and other</u> <u>employees</u>
  - While determining the remuneration of Executive Directors and Key Managerial Personnel, the Board shall consider following factors:
    - Criteria / norms for determining the remuneration of such employees prescribed in applicable statutory provisions and Company's internal criteria for remuneration.
    - ii) Existing remuneration drawn.
    - iii) Industry standards, if the data in this regard is available.
    - iv) The job description.
    - v) Qualifications and experience levels of the candidate,
    - Remuneration drawn by the outgoing employee, in case the appointment is to fill a vacancy on the death, resignation, removal etc. of an existing employee.
    - vii) The remuneration drawn by other employees in the grade with matching qualifications and seniority, if applicable.
  - b) The determination of remuneration for other employees shall be governed by the HR Policy.
  - c) The proposal for the appointment of an Executive Director / Key Managerial Personnel shall provide necessary information in this regard including recommendation of Committee to the Board in arriving at the conclusion as to whether or not the remuneration offered to the candidate is appropriate, reasonable and balanced as to the fixed and variable portions (including the commission).
  - d) The remuneration payable to the Executive Directors, including the Commission and value of the perquisites, shall not exceed the permissible limits as are mentioned within the provisions of the Companies Act, 2013.
  - The Executive Directors shall not be eligible to receive sitting fees for attending the meetings of the Board or committees thereof.
  - f) The Non-Executive Directors shall not be eligible to receive any remuneration / salary from the Company. However, the Non-Executive Directors shall be paid sitting fees for attending the meeting of the Board or committees thereof and commission, as may be decided by the Board / shareholders from time to time.

The Non-Executive Directors shall also be eligible to receive reimbursement of reasonable out-of-pocket expenses incurred by them for attending the meetings of the Board, committees or shareholders, including travelling and lodging & boarding expenses or such other expense incurred by them regarding the afffairs of the Company on an actual basis.

g) The amount of sitting fee and commission payable to Non-Executive Directors shall not exceed the limits prescribed therefor under the provisions of the Companies Act, 2013.

Explanation: For the purposes of this Policy, Remuneration shall mean the Cost to the Company and shall include the salary, allowances, perquisites, performance incentive and any other facility provided or payment made to the employee.

(V) Training of Independent Directors

The Company shall arrange to provide training to Independent Directors to familiarize them with the Company, their roles, rights and responsibilities in the Company, nature of the industry in which the Company operates, business model of the Company etc.

The training may be provided in any of the ways given below:

- By providing reading material to the Independent Director(s) giving all relevant information about the Company, industry and the role of Independent Directors.
- An induction program devised for the Independent Director(s) wherein structured training is provided to the Independent Director(s) either exclusively or with other officials of the Company

who are due for such induction / training.

- c) The Independent Directors being inducted in by the COO, CFO and the Compliance Officer.
- d) Such other manner as may be prescribed by applicable law or decided by the Board.

#### Interpretation:

- a) Any words used in this policy but not defined herein shall have the same meaning ascribed to it in the Companies Act, 2013 or Rules made thereunder, SEBI Act or Rules and Regulations made thereunder, Listing Agreement, Accounting Standards or any other relevant legislation / law applicable to the Company.
- b) The reference to the male gender in the Policy shall be deemed to include a reference to female gender.
- c) In case of any dispute or difference upon the meaning / interpretation of any word or provision in this Policy, the same shall be referred to the Committee and the decision of the Committee in such a case shall be final. In interpreting such term / provision, the Committee may seek the help of any of the officers of the Company or an outside expert as it deems fit.

#### Amendments:

The Board of Directors shall have the power to amend any of the provisions of this Policy, substitute any of the provisions with a new provision or replace this Policy entirely with a new Policy."

#### Auditors

In terms of Section 139 read with Companies (Audit and Auditors) Rules, 2014 M/s. Anil Pariek & Garg- Chartered Accountants, (FRN: 0676C) had been appointed for a period of 5 years i.e. from the conclusion of 23rd Annual General Meeting ('AGM') till the conclusion of 28th Annual General Meeting of the Company subject to ratification of their appointment by members every year and other compliances, if any as per applicable regulations. However, with the enforcement of Section 40 of the Companies Amendment Act, 2017 w.e.f. 07/05/2018 the provision relating to ratification of appointment of Statutory Auditors in the intervening period as envisaged in Section 139 of the Companies Act, 2013 from Members had been omitted. The Government had also notified the amendment in relevant rules to this effect from the same date. The ratification of appointment of Statutory Auditors by the Members is, therefore, no longer required. The remuneration of Statutory Auditors for each financial year during their tenure would however continue to be fixed by the Members though they may authorise the Board to fix the remuneration every year. Such authorisation can be made for the remaining tenure of Auditor to obviate yearly authorisation. The Board recommends your approval for authorising the Board to fix the remuneration of Statutory Auditors for remaining period of their tenure as set out in relevant item in the Notice for ensuing AGM.

#### Auditors Report

The auditors' report to the members on annual accounts for the year under review does not contain any qualification or remark requiring explanation thereto by the Board.

#### **Deposits**

During the year under review, the Company has not held any fixed deposit within the meaning of section 73 of the Companies Act, 2013 and the rules made there under.

#### <u>Subsidiary</u>

The Company does not have any other subsidiary.

#### Green Initiative in Corporate Governance:

As a continuing endeavor towards the 'Go Green' initiative the Company proposes to send future correspondence and documents like the notice calling the general meeting, audited financial statements, directors' report, auditors' report etc. in electronic form, to the email address provided by the members. You may kindly note that as a member of the Company, you will be entitled to be furnished, free of cost, a printed copy of the annual report of the Company, upon receipt of a requisition from you, at any time.

#### Statutory Disclosures

Information as per section 134(3)(m) of the Companies Act, 2013 read with rule 8 of Companies (Accounts) Rules, 2014 and forming part of directors' report for the year ended 31st March, 2018.

#### **Conservation of Energy**

a)	Energy conservation measure taken	: Nil
b)	Proposals under implementation for	
	reduction in consumption of energy	: Nil
Tecl	nnology Absorption	
a)	Research and development	: Nil
b)	Technology absorption, adoption and innovation	: Nil
Fore	eign Exchange Earnings and Outgo	
a)	Foreign Exchange Earned	: Nil
b)	Foreign Exchange Used	: Nil

None of the employees of the Company are in receipt of remuneration in excess of limits specified in section 134(3) of the Companies Act, 2013 read with the Companies (Appointment and Remuneration of Managerial Personnel) Rules, 2014, as amended. There are no disclosures which are required to be made in this report, in terms of the aforesaid regulations.

The Company has complied with SEBI (Stock Brokers and Sub Brokers) Regulations 1992, SEBI (Merchant Bankers) Regulations, 1992 and other applicable laws/ regulations, as amended. There was no proposal during the year under review for buy back of shares by the Company.

Your company's principle business is stock broking, investing in securities and merchant banking; hence section 186 of the Act is not applicable (S.186 (g)).

Your company has not issued equity shares with differential voting rights or under ESOP. (S.43a,62(1)(b))

Your company has not approved any scheme relating to provision of money to be held in a trust for the benefit of the employees. (S.67(3)(b))

No revision of financial statements or Board's report has been made.(S.131(1)) No independent director has been appointed by a special resolution by the Company. (S.149 (10)) during the year under review.

The Managing Director of your company is also the Managing Director of VLS Finance Ltd.-Holding Company and receives remuneration from the holding company. (S.197(14))

There has been no change in the nature of business of Company during the year under review.

There has been no significant and material orders passed by regulatory authorities/ court that would impact the going concern status of the Company and its future operations.

The provisions relating to Corporate Social Responsibility, Secretarial Audit and Cost Audit are not applicable to the Company for the financial year under review.

#### Human Resources

The relationship with the employees continued to be cordial during the year. The Directors place on record their sincere appreciation to the employees at all levels. The number of employees stood at 9 (nine) as on 31/03/2018.

#### **Acknowledgements**

The Board takes this opportunity to place on record their sincere appreciation for all round co-operation and support from The National Stock Exchange of India Ltd., the regulatory authorities, Clients, Bankers and Associates.

#### For and on behalf of the Board of Directors

		S.K. Agarwal	K.K. Soni
0	Place : New Delhi	Managing Director	Director
	Date : 28/07/2018	DIN: 00106763	DIN: 00106037

#### Annexure-A

FORM NO. MGT 9

EXTRACT OF ANNUAL RETURN

as on financial year ended on 31.03.2018

# Pursuant to Section 92 (3) of the Companies Act, 2013 and rule 12(1) of the Company (Management & Administration ) Rules, 2014. REGISTRATION & OTHER DETAILS:

i	CIN	U74899DL1994PLC062123
ii	Registration Date	13/10/1994
iii	Name of the Company	VLS Securities Limited
iv	Category/Sub-category of the Company	Public Limited Company
v	Address of the Registered office & contact details	2nd Floor, 13, Sant Nagar, East of Kailash, New Delhi- 110065 Phone Nos. 011 – 46656666 Fax 011-46656699
vi	Whether listed company	No
vii	Name , Address & contact details of the Registrar & Transfer agent if any	Not Applicable

#### II. PRINCIPAL BUSINESS ACTIVITIES OF THE COMPANY

All the business activities contributing 10% or more of the total turnover of the company shall be stated

SI. No.	Name & Description of main products / services	NIC Code of the Product / service	% to total turnover of the company
1	Stock Broking	99717020	100.00

#### III. PARTICULARS OF HOLDING, SUBSIDIARY AND ASSOCIATE COMPANIES

SI. No.	Name & address of the Company	CIN/GLN	HOLDING/ SUBSIDIARY/ ASSOCIATE	% OF SHARES HELD	APPLICABLE SECTION
1	VLS Finance Ltd. 2nd Floor, 13, Sant Nagar, East of Kailash, New Delhi- 110065	L65910DL1986PLC023129	Holding	99.67	2(46)

#### IV. SHAREHOLDING PATTERN (Equity Share capital Breakup as % to total Equity) Category-wise Share Holding

Category of Shareholders	No. of	f Shares hel of th	d at the beg e year	ginning	No.	of Shares I of the		nd	% change during the year
	Demat	Physical	Total	% of Total Shares	Demat	Physical	Total	% of Total Shares	the year
A. Promoters									
(1) Indian									
a) Individual/HUF	0	600	600	0.002%	0	600	600	0.002%	0.000%
b) Central Govt.or State Govt.	0	0	0	0.000%	0	0	0	0.000%	0.000%
c) Bodies Corporates	0	29899400	29899400	99.665%	0	29899400	29899400	99.665%	0.000%
d) Bank/Fl	0	0	0	0.000%	0	0	0	0.000%	0.000%
e) Any other	0	0	0	0.000%	0	0	0	0.000%	0.000%
SUB TOTAL:(A) (1)	0	29900000	29900000	99.667%	0	29900000	29900000	99.667%	0.000%
(2) Foreign									
a) NRI- Individuals	0	0	0	0.000%	0	0	0	0.000%	0.000%
b) Other Individuals	0	0	0	0.000%	0	0	0	0.000%	0.000%
c) Bodies Corp.	0	0	0	0.000%	0	0	0	0.000%	0.000%
d) Banks/FI	0	0	0	0.000%	0	0	0	0.000%	0.000%
e) Any other	0	0	0	0.000%	0	0	0	0.000%	0.000%
SUB TOTAL (A) (2)	0	0	0	0.000%	0	0	0	0.000%	0.000%
Total Shareholding of Promoter (A)= (A)(1)+(A)(2)	0	29900000	29900000	99.667%	0	29900000	29900000	99.667%	0.000%
B. PUBLIC SHAREHOLDING									
(1) Institutions									
a) Mutual Funds	0	0	0	0.000%	0	0	0	0.00%	0.000%
b) Banks/FI	0	0	0	0.000%	0	0	0	0.00%	0.000%
c) Central govt	0	0	0	0.000%	0	0	0	0.00%	0.000%
d) State Govt.	0	0	0	0.000%	0	0	0	0.00%	0.000%
e) Venture Capital Fund	0	0	0	0.000%	0	0	0	0.00%	0.000%
f) Insurance Companies	0	0	0	0.000%	0	0	0	0.00%	0.000%
g) FIIS	0	0	0	0.000%	0	0	0	0.00%	0.000%
h) Foreign Venture Capital Funds	0	0	0	0.000%	0	0	0	0.00%	0.000%
i) Others (specify)	0	0	0	0.000%	0	0	0	0.00%	0.000%
SUB TOTAL (B)(1):	0	0	0	0.000%	0	0	0	0.00%	0.000%
(2) Non Institutions									
a) Bodies corporates									
i) Indian	0	100000	100000	0.333%	0	100000	100000	0.333%	0.000%
ii) Overseas	0	0	0	0.000%	0	0	0	0.00%	0.000%
b) Individuals	0	0			0	0			
<ul> <li>i) Individual shareholders holding nominal share capital upto Rs.1 lakhs</li> </ul>	0	0	0	0.000%	0	0	0	0.00%	0.000%
ii) Individuals shareholders holding nominal share capital in excess of				0.00070				0.0070	0.00070
Rs. 1 lakhs	0	0	0	0.000%	0	0	0	0.00%	0.000%
c) Others (specify)	0	0			0	0			
a) NRI / OCB	0	0	0	0.000%	0	0	0	0.00%	0.000%
b) Foreign National	0	0	0	0.000%	0	0	0	0.00%	0.000%
c) Clearing Member	0	0	0	0.000%	0	0	0	0.00%	0.000%
d) LLP	0	0	0	0.000%	0	0	0	0.00%	0.000%
e) Trust	0	0	0	0.000%	0	0	0	0.00%	0.000%
SUB TOTAL (B)(2):	0	100000	100000	0.333%	0	100000	100000	0.333%	0.000%
Total Public Shareholding (B)=(B)(1)+(B)(2)	0	100000	100000	0.333%	0	100000	100000	0.333%	0.000%
C. Shares held by Custodian for GDRs & ADRs	0	0	0	0.000%	0	0	0	0	0.000%
Grand Total (A+B+C)	0	30000000	30000000	100.000%	0	30000000	30000000	100.000%	0.000%

## (ii) Shareholding of Promoters

S.No	Shareholders Name	Share	holding at the begin	nning of the year	Shar	eholding at the end o	of the year	
		No. of Shares	% of total shares of the Company	% of Shares pledged/ encumbered to total shares	No. of Shares	% of total shares of the Company	% of shares pledged/ encumbered to total shares	% change in share holding during the year
1	Shri M. P. Mehrotra*	100	0.0003%	0.00	100	0.0003%	0.00	0.0000%
2	Ms. Divya Mehrotra*	100	0.0003%	0.00	100	0.0003%	0.00	0.0000%
3	Shri Harsh Consul*	100	0.0003%	0.00	100	0.0003%	0.00	0.0000%
4	Shri Vikas Mehrotra*	100	0.0003%	0.00	100	0.0003%	0.00	0.0000%
5	Shri Ramji Mehrotra*	100	0.0003%	0.00	100	0.0003%	0.00	0.0000%
6	Shri K. K. Soni*	100	0.0003%	0.00	100	0.0003%	0.00	0.0000%
7	VLS Finance Ltd.	29899400	99.6647%	0.00	29899400	99.6647%	0.00	0.0000%
	Total	29900000	99.6667%	0.00	29900000.00	99.6667%	0.00	0.0000%

VLS

VLS SECURITIES LTD.

\* Shares held as nominee of VLS Finance Ltd., the holding Company.

#### (iii) CHANGE IN PROMOTERS' SHAREHOLDING (SPECIFY IF THERE IS NO CHANGE)

SI.No	Shareholders Name		Shareholding at the beginning of the year		Cumulative Sha during the	• I
		Date	No. of Shares			% of total shares of the company
	VLS Finance Ltd.					
	At the beginning of the year	01/04/2017	29899400	99.665%	29899400	99.665%
	At the end of the year	31/03/2018	29899400	99.665%		

There is no change in shareholding of other contituents of promoter group except as above.

#### (iv) Shareholding Pattern of top ten Shareholders (other than Directors, Promoters and Holders of GDRs and ADRs)

SI.No	For Each of the Top 10 Shareholders		Shareholding at the end of the year		Cumulative Shareholding during the year	
		Date	No. of % of total Shares shares of the company		No. of Shares	% of total shares of the company
1.	VLS Capital Ltd.					
	At the beginning of the year	01/04/2017	100000	0.3333%	100000	0.3333%
	At the end of the year	31/03/2018	100000	0.3333%		

#### (v) Shareholding of Directors & KMP

SI.No			Shareholding at the end of the year		Cumulative Share holding during the year	
	For Each of the Directors & KMP	Date	No. of shares	% of total shares of the company	No. of shares	% of total shares of the company
1	Shri K. K. Soni*					
	At the beginning of the year	01/04/2017	100	0.0003%	100	0.0003%
	At the end of the year	31/03/2018	100	0.0003%		
2	Ms. Divya Mehrotra*					
	At the beginning of the year	01/04/2017	100	0.0003%	100	0.0003%
	At the end of the year	31/03/2018	100	0.0003%		
3	Shri Vikas Mehrotra*					
	At the beginning of the year	01/04/2017	100	0.0003%	100	0.0003%
	At the end of the year	31/03/2018	100	0.0003%		

\* Shares held as nominee of VLS Finance Ltd., the holding Company.

#### V INDEBTEDNESS

	Secured Loans excluding deposits	Unsecured Loans	Deposits	Total Indebtedness
Indebtness at the beginning of the financial year				
i) Principal Amount	0	0	0.00	0.00
ii) Interest due but not paid	0	0	0.00	0.00
iii) Interest accrued but not due	0	0	0.00	0.00
Total (i+ii+iii)	0	0	0.00	0.00
Change in Indebtedness during the financial year				
Additions	0	0	0.00	0.00
Reduction	0	0	0.00	0.00
Net Change	0	0	0.00	0.00
Indebtedness at the end of the financial year				
i) Principal Amount	0	0	0.00	0.00
ii) Interest due but not paid	0	0	0.00	0.00
iii) Interest accrued but not due	0	0	0.00	0.00
Total (i+ii+iii)	0	0	0.00	0.00

### VI REMUNERATION OF DIRECTORS AND KEY MANAGERIAL PERSONNEL

#### A. Remuneration to Managing Director, Whole time director and/or Manager:

SI.No	Particulars of Remuneration	Name of the MD/WTD/ Manager	Total Amount
1	Gross salary	Mr S K Agarwal MD	
	<ul> <li>(a) Salary as per provisions contained in section 17(1) of the Income Tax. 1961.</li> </ul>	0.00	0.00
	(b) Value of perquisites u/s 17(2) of the Income tax Act, 1961	0.00	0.00
	(c) Profits in lieu of salary under section 17(3) of the Income Tax Act, 1961	0.00	0.00
2	Stock option	0.00	0.00
3	Sweat Equity	0.00	0.00
4	Commission	0.00	0.00
	as % of profit	0.00	0.00
	others (specify)	0.00	0.00
5	Others, please specify	0.00	0.00
	Total (A)	0.00	0.00
	Ceiling as per the Act per annum	8400000.00	8400000.00

#### B. Remuneration to other directors:

SI.No	Particulars of Remuneration	Name o	of the Directors		1
1	Independent Directors	Shri R. K. Goswami	Shri P K Sharan	Dr. R. L. Bishnoi	
	(a) Fee for attending board committee meetings	17000.00	9000.00	3000.00	
	(b) Commission	0.00	0.00	0.00	
	(c) Others, please specify	0.00	0.00	0.00	
	Total (1)	17000.00	9000.00	3000.00	İ
2	Other Non Executive Directors				
	Non Independent Directors	Shri K. K. Soni	Shri T. B. Gupta	Shri Vikas Mehrotra	Ms. Divya Mehrotra
	(a) Fee for attending board/ committee meetings	0.00	0.00	4000.00	4000.0
	(b) Commission	0.00	0.00	0.00	
	(c) Others, please specify.	0.00	0.00	0.00	
	Total (2)	0.00	0.00	4000.00	4000.00
	Total (B)=(1+2)	17000.00	9000.00	7000.00	4000.00
	Total Managerial Remuneration		N.A.		N.A.
	Overall Ceiling as per the Act per meeting per Director			100000.00	- -

#### C. REMUNERATION TO KEY MANAGERIAL PESONNEL OTHER THAN MD/MANGER/WTD

SI.No	Particulars of Remuneration			Key Managerial Personnel	
1	Gross Salary	CEO	Shri IJS Aujla Company Secretary	Shri Anurag Bhatnagar CFO	Total
	(a) Salary as per provisions contained in section17(1) of the Income Tax Act, 1961.	N. A.	0.00	1793664.00	1793664.00
	(b) Value of perquisites u/s 17(2) of the Income Tax Act, 1961	N. A.	0.00	53994.00	53994.00
	(c) Profits in lieu of salary under section 17(3) of the Income Tax Act, 1961	N. A.	0.00	0.00	0.00
2	Stock Option	N. A.	0.00	0.00	0.00
3	Sweat Equity	N. A.	0.00	0.00	0.00
4	Commission	N. A.	0.00	0.00	0.00
	as % of profit	N. A.	0.00	0.00	0.00
	others, specify	N. A.	0.00	0.00	0.00
5	Others, please specify	N. A.	0.00	1847658.00	1847658.00
	Total	N. A.	0.00	1847658.00	1847658.00

#### VII PENALTIES/PUNISHMENT/COMPOUNDING OF OFFENCES

Туре	Section of the Companies Act	Brief Description	Details of Penalty /Punishment/ Compounding fees imposed	Authority[RD / NCLT/ COURT]	Appeal made, if any (give Details)	
A. COMPANY			•			
Penalty	*	*	*	*	*	
Punishment	*	*	*	*	*	
Compounding	*	*	*	*	*	
B. DIRECTORS						
Penalty	*	*	*	*	*	
Punishment	*	*	*	*	*	
Compounding	*	*	*	*	*	
C. OTHER OFFICERS	IN DEFAULT					
Penalty	*	*	*	*	*	
Punishment	*	*	*	*	*	
Compounding	*	*	*	*	*	

\* No Penalty, punishment imposed or compounding undertaken by the company or Directors or other officers in default during the year under review.

#### **INDEPENDENT AUDITOR'S REPORT**

#### TO THE MEMBERS OF VLS SECURITIES LIMITED

REPORT ON THE FINANCIAL STATEMENTS

We have audited the accompanying financial statements of VLS SECURITIES LIMITED ("the Company"), which comprise the Balance Sheet as at March 31, 2018, the Statement of Profit and Loss and the Cash Flow Statement for the year then ended, and a summary of significant accounting policies and other explanatory information.

#### Management's Responsibility for the Financial Statements

The Company's Board of Directors is responsible for the matters stated in section 134(5) of the Companies Act, 2013 ("the Act") with respect to the preparation of these financial statements to give a true and fair view of the financial position, financial performance and cash flows of the Company in accordance with the accounting principles generally accepted in India, including the Accounting Standards specified under Section 133 of the Act, read with Rule 7 of the Companies (Accounts) Rules, 2014. This responsibility also includes the maintenance of adequate accounting records in accordance with the provision of the Act for safeguarding of the assets of the Company and for preventing and detecting the frauds and other irregularities; selection and application of appropriate accounting policies; making judgments and estimates that are reasonable and prudent; and design, implementation and maintenance of adequate internal financial control, that were operating effectively for ensuring the accuracy and completeness of the accounting records, relevant to the preparation and presentation of the financial statements that give a true and fair view and are free from material misstatement, whether due to fraud or error.

#### Auditor's Responsibility

Our responsibility is to express an opinion on these financial statements based on our audit.

We have taken into account the provisions of the Act, the accounting and auditing standards and matters which are required to be included in the audit report under the provisions of the Act and the Rules made there under.

We conducted our audit in accordance with the Standards on Auditing specified under section 143(10) of the Act. Those Standards require that we comply with ethical requirements and plan and perform the audit to obtain reasonable assurance about whether the financial statements are free from material misstatement.

An audit involves performing procedures to obtain audit evidence about the amounts and disclosures in the financial statements. The procedures selected depend on the auditor's judgment, including the assessment of the risks of material misstatement of the financial statements, whether due to fraud or error. In making those risk assessments, the auditor considers internal financial control relevant to the Company's preparation of the financial statements that give a true and fair view in order to design audit procedures that are appropriate in the circumstances but not for the purpose of expressing an opinion on whether the Company has in place an adequate internal financial control system over financial reporting and the operating effectiveness of such controls. An audit also includes evaluating the appropriateness of the accounting policies used and the reasonableness of the accounting estimates made by the Company's Directors, as well as evaluating the overall presentation of the financial statements.

We believe that the audit evidence we have obtained is sufficient and appropriate to provide a basis for our audit opinion on the financial statements. **Opinion** 

In our opinion and to the best of our information and according to the explanations given to us, the aforesaid financial statements, give the information required by the Act in the manner so required and give a true and fair view in conformity with the accounting principles generally accepted in India of the state of affairs of the Company as at March 31, 2018 and its Profits and its Cash Flows for the year ended on that date.

#### **Report on Other Legal and Regulatory Requirements**

As required by the companies (Auditor's Report ) Order, 2016, issued by the Central Government of India in terms of Sub section (11) of section 143 of the Act,(hereinafter referred to as the "Order"), we give in the Annexure – 'A' a statement on the matters specified in paragraph 3 and 4 of the Order to the extent applicable.

As required by section 143(3) of the Act, we report that:

- a) We have sought and obtained all the information and explanations which to the best of our knowledge and belief were necessary for the purposes of our audit.
- b) In our opinion, proper books of account as required by law have been kept by the Company in accordance with provisions of Companies Act, 2013 and Securities Contracts (Regulation) Rules, 1957 in so far as it appears from our examination of those books.

- c) The Balance Sheet, the Statement of Profit and Loss, and Cash Flow Statement dealt with by this report are in agreement with the books of account.
- In our opinion, the aforesaid financial statements comply with the Accounting Standards specified under Section 133 of the Act, read with Rule 7 of the Companies (Accounts) Rules, 2014.
- e) On the basis of written representations received from the directors as on 31 March, 2018, taken on record by the Board of Directors, none of the directors is disqualified as on 31st March, 2018, from being appointed as a director in terms of Section 164(2) of the Act.
- f) The Company as Stock broker has complied with the requirements of the stock exchange so far as they relate to maintenance of accounts and was regular in submitting the required accounting information to the stock exchange.
- g) With respect to the adequacy of the Internal Financial Controls over the Financial Reporting of the company and operating effectiveness of such controls, please refer to our report in Annexure-'B'.
- With respect to the other matters included in the Auditor's Report in accordance with Rule 11 of the Companies (Audit and Auditors) Rules, 2014, in our opinion and to the best of our knowledge and belief and according to the information and explanations given to us:
  - The Company has disclosed the impact of pending litigations as at 31<sup>st</sup> March, 2018 on its financial position in its financial statements.
  - The Company has made provision as at 31<sup>st</sup> March, 2018, as required under the applicable law or accounting standards, for material foreseeable losses, if any, on long term contracts including derivative contracts.
  - iii. There has been no requirement to transfer any amount to the Investor Education and Protection Fund, as the Company has no due outstanding during the year ended 31<sup>st</sup> March, 2018.

For Anil Pariek and Garg Chartered Accountants (FRN: 01676C)

	H K Pariek
Place : New Delhi	Partner
Date : 12th May, 2018	Membership No. 070250

#### ANNEXURE 'A' TO INDEPENDENT AUDITOR'S REPORT REFERRED TO IN OUR REPORT OF EVEN DATE

#### RE: VLS SECURITIES LIMITED FOR THE YEAR ENDED 31<sup>st</sup> MARCH, 2018

- (a) The Company has maintained proper records showing full particulars including quantitative details and situation of fixed assets.
  - (b) The fixed assets have been physically verified by the Management according to the program of periodical verification in phased manner which in our opinion is reasonable having regard to the size of the Company and the nature of its fixed assets. The discrepancies noticed on such physical verification were not material.
- (c) As per the records and information and explanations given to us, title deeds of immovable properties are held in the name of the Company.
- ii. The company generally deals in shares and securities and Liquid funds, primarily these are in electronic form so inventory of the Company has been electronically verified by the management at reasonable intervals commensurate with the nature and size of the company and no material discrepancies have been noticed in the same.
- The Company has not granted loans to any company covered in the register maintained under section 189 of the Companies Act, 2013 ("the Act")
- iv. According to the information, explanations and representations provided by the management and based upon audit procedures performed, we are of the opinion that in respect of loans, investments, guarantees and security the Company have complied with the provisions of the Section 185 and 186 of the Companies Act, 2013, as applicable.
- v. In our opinion and according to the information and explanations given to us, the Company has not accepted anydeposits from the public within the meaning of Section 73 to 76 or any other relevant provisions under the Act. We have been informed that no order has been passed by the Company Law Board or National Company Law Tribunal or Reserve Bank of India or any Court or other Tribunal in this regard.
- According to the information & explanations given to us, maintenance of cost records has not been specified by Central Government under sub section (1) of section 148 of the Companies Act, 2013 for the company.

- vii. (a) The Company is regular in depositing undisputed statutory dues, including provident fund, employees' state insurance, income-tax, wealth tax, service tax and any other statutory dues with the appropriate authorities.
  - (b) There were no undisputed amounts payable in respect of provident fund, employees' state insurance, income-tax, wealth tax, service tax and any other material statutory dues in arrears as at 31.03.2018 for a period of more than six months from the date they became payable.
  - (c) According to the records and information and explanations given to us, there is no outstanding of any disputed statutory dues as on 31.03.2018.
- viii. In our opinion, on the basis of audit procedures and according to the information and explanations given to us, the Company does not have any outstanding dues to financial institutions or banks during the year.
- ix. In our opinion, on the basis of audit procedures and according to the information and explanations given to us, during the year no monies have been raised by public offer of shares. No money has been raised on term loans during the year.
- x. Based on the audit procedure performed and on the basis of information and explanations provided by the management, no fraud by the Company and no fraud on the Company by its officers or employees has been noticed or reported during the course of the audit.
- xi. On the basis of records and information and explanations made available, managerial remuneration has been paid or provided is in accordance with the requisite parameters mandated under Section 197 read with Schedule V of the Act.
- xii. In our opinion and according to information & explanation given to us, the Company is not a Nidhicompany. Accordingly, paragraph 3(xii) of the order is not applicable.
- xiii. As per the information and explanations and records made available by the management of the Company and audit procedure performed, for the related parties transactions entered during the year, the Company has complied with the provisions of Section 177 and 188 of the Act, where it applicable. As explained and as per records / details of related parties transactions are disclosed as per the applicable Accounting Standards.
- xiv. According to the information and explanations given to us, the Company has not made any preferential allotment or private placement of shares or fully / partly convertible debentures during the year.
- xv. On the basis of records made available to us and according to information and explanations given to us, the Company has not entered into any non-cash transactions with the directors or persons connected with him.
- xvi. The Company is not required to be registered under 45-IA of the Reserve Bank of India Act 1934.

For Anil Pariek and Garg Chartered Accountants (FRN : 01676C)

	H K Pariek
Place : New Delhi	Partner
Date : 12th May, 2018	Membership No. 070250

Annexure - 'B' to the Auditors' Report

Report on the Internal Financial Controls under Clause (i) of Sub-section 3 of Section 143 of the Companies Act, 2013 ("the Act")

We have audited the internal financial controls over financial reporting of VLS SECURITIES LIMITED ("the Company") as of 31 March 2018 in conjunction with our audit of the standalone financial statements of the Company for the year ended on that date.

#### Management's Responsibility for Internal Financial Controls

The Company's management is responsible for establishing and maintaining internal financial controls based on the internal control over financial reporting criteria established by the Company considering the essential components of internal control stated in the Guidance Note on Audit of Internal Financial Controls over Financial Reporting issued by the Institute of Chartered Accountants of India ('ICAI'). These responsibilities include the design, implementation and maintenance of adequate internal financial controls that were operating effectively for ensuring the orderly and efficient conduct of its

## VLS VLS SECURITIES LTD.

business, including adherence to company's policies, the safe guarding of its assets, the prevention and detection of frauds and errors, the accuracy and completeness of the accounting records, and the timely preparation of reliable financial information, as required under the Companies Act, 2013.

#### Auditors' Responsibility

Our responsibility is to express an opinion on the Company's internal financial controls over financial reporting based on our audit. We conducted our audit in accordance with the Guidance Note on Audit of Internal Financial Controls over Financial Reporting (the "Guidance Note") and the Standards on Auditing, issued by ICAI and deemed to be prescribed under section 143(10) of the Companies Act, 2013, to the extent applicable to an audit of internal financial controls, both applicable to an audit of Internal Financial Controls and, both issued by the Institute of Chartered Accountants of India. Those Standards and the Guidance Note require that we comply with ethical requirements and plan and perform the audit to obtain reasonable assurance about whether adequate internal financial controls over financial reporting was established and maintained and if such controls operated effectively in all material respects.

Our audit involves performing procedures to obtain audit evidence about the adequacy of the internal financial controls system over financial reporting and their operating effectiveness. Our audit of internal financial controls over financial reporting included obtaining an understanding of internal financial controls over financial reporting, assessing the risk that a material weakness exists, and testing and evaluating the design and operating effectiveness of internal control based on the assessed risk. The procedures selected depend on the auditor's judgment, including the assessment of the risks of material misstatement of the financial statements, whether due to fraud or error.

We believe that the audit evidence we have obtained is sufficient and appropriate to provide a basis for our audit opinion on the Company's internal financial controls system over financial reporting.

#### Meaning of Internal Financial Controls over Financial Reporting

A company's internal financial control over financial reporting is a process designed to provide reasonable assurance regarding the reliability of financial reporting and the preparation of financial statements for external purposes in accordance with generally accepted accounting principles. A company's internal financial control over financial reporting includes those policies and procedures that (1) pertain to the maintenance of records that, in reasonable detail, accurately and fairly reflect the transactions and dispositions of the assets of the company; (2) provide reasonable assurance that transactions are recorded as necessary to permit preparation of financial statements in accordance with generally accepted accounting principles, and that receipts and expenditures of the company are being made only in accordance with authorisations of management and directors of the company; and (3) provide reasonable assurance regarding prevention or timely detection of unauthorised acquisition, use, or disposition of the company's assets that could have a material effect on the financial statements.

## Inherent Limitations of Internal Financial Controls over Financial Reporting

Because of the inherent limitations of internal financial controls over financial reporting, including the possibility of collusion or improper management override of controls, material misstatements due to error or fraud may occur and not be detected. Also, projections of any evaluation of the internal financial controls over financial reporting to future periods are subject to the risk that the internal financial control over financial reporting may become inadequate because of changes in conditions, or that the degree of compliance with the policies or procedures may deteriorate.

#### Opinion

In our opinion, the Company has, in all material respects, an adequate internal financial controls system over financial reporting and such internal financial controls over financial reporting were operating effectively as at 31 March 2018, based on the internal control over financial reporting criteria established by the Company considering the essential components of internal control stated in the Guidance Note on Audit of Internal Financial Controls Over Financial Reporting issued by the Institute of Chartered Accountants of India.

For Anil Pariek and Garg Chartered Accountants (FRN: 01676C)

Place : New Delhi Date : 12th May, 2018 H K Pariek Partner Membership No. 070250

	BALA	ANCE SHEE	T AS AT 31ST	, MARCH, 2018	Amount (in Rs.)
Pa	irticulars		Note No	As at 31.03.2018	As at 31.3. 2017
Ι.	EQUITY AND LIABIL	ITIES			
(1)	Shareholder's Funds	5			
(a)	Share Capital		3	30,00,00,000	30,00,00,000
(b)	Reserves and Surplus	6	4	5,52,06,366	1,02,65,323
		Тс	tal 1	35,52,06,366	31,02,65,323
(2)	Non-Current Liabiliti	es			
(a)	Long Term Provisions		5	16,09,696	4,56,269
		Тс	tal 2	16,09,696	4,56,269
(3)	Current Liabilities				,,
(a)	Trade Payables		6	3,29,39,546	2,18,00,221
` '	Other Current Liabiliti	es	7	15,26,154	11,37,764
• •	Short-Term Provision		8	14,606	14,012
(-)		Та	tal 3		
				3,44,80,306	2,29,51,997
	• •	Тс	otal (1+2+3)	39,12,96,368	33,36,73,589
II.					
• •	Non-Current Assets				
(a)	Fixed Assets		<b>e</b> (1)		0 40 000
	Tangible Assets		9 (i)	1,39,480	2,13,093
	Intangible Assets		9 (ii)	1	1
• •	Non-Current Investme		10	24,91,46,793	21,32,17,231
	Deferred Tax Assets (		11	5,59,944	2,03,190
(a)	Long-Term Loans and		12	94,84,874	89,35,615
		Тс	otal 4	25,93,31,092	22,25,69,130
• •	Current Assets				
	Inventories-Shares st		13	1,35,00,000	-
• •	Cash and Cash Equiv		14	3,61,16,612	6,81,09,373
• •	Short-Term Loans and	d Advances	15	8,17,96,109	4,20,59,005
(d)	Other Current Assets		16	5,52,555	9,36,081
		Тс	otal 5	13,19,65,276	11,11,04,459
		Тс	otal (4+5)	39,12,96,368	33,36,73,589
Sig	nificnat Accounting Po	licies and			
Not	tes forming part of acc	ouns	1 to 30	)	
Asp	per our report of even date	e			
For	Anil Pariek and Garg		For and	on behalf of the Board	d
	R.N. 01676C)				
Cha	artered Accountants				
	C. Pariek	S.K. Agarw			gar IJS Aujla
	tner	Managing	Director		Company
	nbership No. 070250 ce : New Delhi	Director	763 DIN : 00106	Financial Office 037 PAN : AAJPB660	
	e : 12/05/2018	DIN . 001001	03 DIN . 00100	USI FAN AAJEBUUU	/ N. IVI.INU A34 144
	TATEMENT OF PROF	IT AND LOS	SS FOR THE Y	EAR ENDED 31ST	MARCH, 2018
			Note	For the	For the
Pa	articulars		Note	Year Ended	Year Ended
				31 03 2018	31 03 2017

Particulars		No	Year Ended 31.03.2018	Year Ended 31.03.2017
I. Revenue from Opera	tions	17	63,68,71,036	79,46,338
II. Other Income		18	5,43,32,110	54,84,013
III. Total Revenue (I+II)			69,12,03,146	1,34,30,351
IV. Expenses:		•		
Purchase of Shares/Secu	rities		643,201,671	5,000,000
Changes in Inventries of S	Stock-in-Trade	19	(13,500,000)	-
Operating Expenses		20	8,15,281	6,91,431
Employee Benefit Expens		21	60,83,547	43,61,822
Depreciation and Amortiza	ation Expense		87,934	1,60,408
Finance Cost				1,514,521
Other Expenses		22	10,79,424	14,13,189
Total Expenses (	IV)	_	63,77,67,856	1,31,41,371
V. Profit/(Loss) before	tax (III-IV)		5,34,35,289	2,88,980
VI. Less: Tax Expenses		-		
(1) MAT/Current Tax			88,51,000	27,56,000
(2) Deferred Tax			(3,56,754)	(36,416)
(3) Earlier Year Adjus	tments	-	-	-
VII. Profit After Tax			4,49,41,043	(24,30,604)
Less: Adjustment of T	ax Provision of	Earlier Year	-	-
VII. Profit(Loss) For The	Year (V-VI)		4,49,41,043	(24,30,604)
VIII.Earning Per Equity S	Share (of Rs.10	)/- each)		
Basic and Diluted			1.50	(0.08)
Significnat Accounting Notes forming part of		1 to 30		
As per our report of even date For Anil Pariek and Garg (F.R.N. 01676C) Chartered Accountants	e	For and on	behalf of the Board	
H. K. Pariek	S.K. Agarwal	K.K.Soni	Anurag Bhatnagar	
Partner Membership No. 070250	Managing Director	Director	Chief Financial Officer	Company Secretary
Place : New Delhi	Director DIN : 00106763	DIN: 0010603		M.No. : A34144

Date : 12/05/2018

## VLS VLS SECURITIES LTD.

#### NOTES FORMING PART OF FINANCIAL STATEMENTS

### Note 1

#### Corporate Overview

VLS Securities Ltd., is a subsidiary of VLS Finance Ltd. incorporated in 1994. It is Category-I Merchant Banker registered with Securities and Exchange Board of India. It is registered Stock Broker with National Stock Exchange of India Ltd., in Capital Market and Future & Options Segment. Besides above providing consulting and advisory services are areas of activity of Company.

#### Note 2

#### Significant Accounting Policies:

The accounting policies set out below have been applied consistently to the periods presented in these financial statements.

#### 2.1 Basis of preparation of financial statements

The financial statements are prepared and presented under the historical cost convention except otherwise stated, on the accrual basis of accounting and in accordance with the provisions of the Companies Act, 2013 ('the Act'), and the accounting principles generally accepted in India and comply with the Accounting Standards prescribed in the Companies (Accounts) Rules, 2014 issued by the Central Government, in consultation with the National Advisory Committee on Accounting Standards, to the extent applicable.

All assets and liabilities have been classified as current or non-current as per the Company's normal operating cycle and other criteria set out in Schedule III to the Companies Act, 2013. Based on the nature of the services and their realization in cash and cash equivalents, the Company has ascertained its operating cycle as twelve months for the purpose of current or non-current classification of assets and liabilities.

#### 2.2 Use of estimates

The preparation of financial statements in conformity with Generally Accepted Accounting Principles in India requires the management to make estimates and assumptions that affect the reported amounts of assets and liabilities and the disclosure of contingent liabilities on the date of the financial statements. Management believes that the estimates made in the preparation of the financial statements are prudent and reasonable. Actual results could differ from those estimates. Any revision to accounting estimates is recognized prospectively in current and future periods.

#### 2.3 Fixed assets and depreciation/amortization

The Company follows the WDV method in computing depreciation.

All the fixed assets are stated at cost less accumulated depreciation.

For the purpose of computing depreciation, the company has adopted the revised estimates of the useful life of the tangible assets, in accordance with the Part C of Schedule II of the Companies Act 2013 w.e.f. 01.04.2014. There are no intangibles with the company as at 31.03.2018.

Depreciation on assets not exceeding Rs.5,000/- is provided for at 100%.

#### 2.4 Investments

The investments of the Company in trade account or others, quoted or unquoted are long-term investments and valued at cost/book value. The Company has adopted the policy to recognize the permanent decline in the value of investments and provide accordingly. The Company follows "FIFO Method" for calculating the cost of each investment sold by the Company for arriving at the profit/loss.

#### 2.5 Inventories

Inventories of shares are valued at cost or net realisable value whichever is lower. Cost includes all charges incurred for bringing the inventories to their present condition and location.

#### 2.6 Borrowing costs

Borrowing costs that are attributable to the acquisition, construction or production of qualifying assets are treated as direct cost and are considered as part of cost of such assets.

A qualifying asset is an asset that necessarily requires a substantial period of time to get ready for its intended use or sale. Capitalisation of borrowing costs is suspended in the period during which the active development is delayed beyond reasonable time due to other than temporary interruption. All other borrowing costs are charged to the statement of profit and loss as incurred.

#### 2.7 Foreign currency transactions

Transactions in foreign currency are recorded at the exchange rates prevailing on the date of the transaction. Monetary assets and liabilities denominated in foreign currency are translated at the year end exchange rates. Exchange gains/losses are recognized in the profit and loss account. Exchange difference arising on settlement of Capital Liabilities is adjusted with Capital Assets.

Forward exchange contracts outstanding as at the period end on account of firm commitment/highly probable forecast transaction are marked to market and the resultant gain/loss is dealt in the statement of profit and loss.

#### 2.8 Employee benefits:

#### (a) Short term employee benefits

Employee benefits payable wholly within twelve months of receiving employee services are classified as short-term employee benefits. These benefits include salaries and wages. The undiscounted amount of short term employee benefits to be paid in exchange for employee services are recognized as an expense as the related service is rendered by employees.

#### (b) Post-employment benefits

#### Defined contribution plans:

A defined contribution plan is a post-employment benefit plan under which an entity pays specified contributions to a separate entity and has no obligation to pay any further amounts. The company makes specified monthly contributions towards provident fund. The Company's contribution is recognized as an expense in the statement of profit and loss during the period in which employee renders the related service.

#### Defined benefit plan:

The Company's gratuity benefit scheme is a defined benefit plan. This is funded with LIC. The Company's net obligation in respect of a defined benefit plan is calculated by estimating the amount of future benefit that employees have earned in return for their service in the current and prior periods; that benefit is discounted to determine its present value, and the fair value of any plan assets is deducted.

The present value of the obligation under such defined benefit plan is determined based on actuarial valuation using the Projected Unit Credit Method, which recognizes each period of service as giving rise to additional unit of employee benefit entitlement and measures each unit separately to build up the final obligation.

The obligation is measured at the present value of the estimated future cash flows. The discount rates used for determining the present value of the obligation under defined benefit plan, are based on the market yields on Government securities as at the balance sheet date.

When the calculation results in a benefit to the Company, the recognized asset is limited to the net total of any unrecognized actuarial losses and past service costs and the present value of any future refunds from the plan or reductions in future contributions to the plan.

Actuarial gains and losses are recognized immediately in the statement of profit and loss.

#### (c) Long term employment benefits

The Company's net obligation in respect of long-term employment benefits is the amount of future benefit that employees have earned

# VLS SECURITIES LTD.

in return for their service in the current and prior periods. The obligation is calculated using the projected unit credit method and is discounted to its present value and the fair value of any related assets is deducted. The discount rates used for determining the present value of the obligation under defined benefit plan, are based on the market yields on Government securities as at the balance sheet date.

#### (d) Compensated absences

The employees can carry-forward a portion of the unutilized accrued compensated absences and utilize it in future service periods or receive cash compensation on termination of employment. Since the compensated absences do not fall due wholly within twelve months after the end of the period in which the employees render the related service and are also not expected to be utilized wholly within twelve months after the end of such period, the benefit is classified as a long-term employee benefit. The Company records an obligation for such compensated absences in the period in which the employee renders the services that increase this entitlement. The obligation is measured on the basis of the assumption that such benefits are payable to the employees at the end of the accounting year.

#### 2.9 Revenue recognition

Revenue is recognized to the extent that it is probable that the economic benefits will flow to the company and the revenue can be reliably measured.

#### 2.10 Taxation

Income tax expense comprises current income tax and deferred tax charge or credit. Current tax provision is made annually based on the tax liability computed in accordance with the provisions of the Income Tax Act, 1961.

The deferred tax charge or credit (reflecting the tax effects of timing differences between accounting income and taxable income for the period) and the corresponding deferred tax liabilities or assets are recognized using the tax rates that have been enacted or substantively enacted by the balance sheet date. Deferred tax assets are recognized only to the extent there is reasonable certainty that the assets can be realized in future; however; where there is unabsorbed depreciation or carried forward loss under taxation laws, deferred tax assets are recognized only if there is a virtual certainty of realization of such assets. Deferred tax assets are reviewed at each balance sheet date and written down or written up to reflect the amount that is reasonably/virtually certain (as the case may be) to be realized.

#### 2.11 Earnings per share (EPS)

The Basic EPS is computed by dividing the net profit attributable to the equity shareholders for the year by the weighted average number of equity shares outstanding during the reporting year. Diluted EPS is computed by dividing the net profit attributable to the equity shareholders for the year by the weighted average number of equity and dilutive equity equivalent shares outstanding during the year, except where the results would be anti-dilutive.

#### 2.12 Provisions and contingent liabilities

Provisions are recognized when the company has a legal and constructive obligation as a result of a past event, for which it is probable that a cash outflow will be required and a reliable estimate can be made of amount of obligation.

Contingent liabilities are disclosed when the company has a possible obligation or a present obligation and it is probable that a cash outflow will not be required to settle the obligation.

A contingent liability is possible obligation that arises from past events whose existence will be confirmed by the occurrence or non-occurrence of one or more uncertain future events beyond the control of the company.

Accounting policies not specifically referred to are consistent with the accepted accounting practices.

#### NOTES FORMING PART OF FINANCIAL STATEMENTS (Contd..)

	As at 31.03.2018	As at 31.03.2017
Note 3		Amount (in Rs.)
Share Capital		
Authorised	30,00,00,000	30,00,00,000
3,00,00,000 Equity Shares		
(Previous Year 3,00,00,000 Equity		
Shares) of Rs.10/- each	30,00,00,000	30,00,00,000
Issued, Subscribed & Paid up	30,00,00,000	30,00,00,000
3,00,00,000 Equity shares (Previous		
Year 3,00,00,000 Equity Shares)		
of Rs.10/- each, fully paid up in cash	30,00,00,000	30,00,00,000

#### a. <u>Reconciliation of shares outstanding at the beginning and at the end</u> of the reporting year

	As at 31	.03.2018	As at 31.03.2017		
Equity Shares	No. of shares	Rupees	No. of shares	Rupees	
At the beginning of the year	3,00,00,000	30,00,00,000	3,00,00,000	30,00,00,000	
Issued during the year	-	•	-	-	
Outstanding at the end of the year	3,00,00,000	30,00,00,000	3,00,00,000	30,00,00,000	

#### b. Terms/rights attached to equity shares

The company has only one class of equity shares having a par value of Rs. 10 per share. Each holder of equity shares is entitled to one vote per share.

#### c. Shares held by holding company

Out of equity shares issued by the company, shares held by its holding company are as follows.

	As at 31.03.2018	As at 31.03.2017
VLS Finance Ltd. (including 600		
shares held though its nominees)	2,99,00,000	2,99,00,000

d. Details of shareholders holding more than 5% shares in the company

	As at 31.03.2018		As at 31.03.2017			
No. of sha		% of holding	No. of shares	% of holding		
VLS Finance Ltd.	2,99,00,000`	99.67	2,99,00,000`	99.67		
(including 600 shares						
held though its						
nominees)						

#### Fixed assets - Tangible Assets

Note	-9 (	(i)
------	------	-----

Note 4			Amount (in Rs.)
Reserves & Surplus			
SURPLUS IN STATEMENT OF	PROFIT A	ND LOSS	
As per Last Balance Sheet			
Opening Balance		1,02,65,323	12,695,927
Add: Profit for the year		44,941,043	(2,430,604)
	Total	5,52,06,366	1,02,65,323
Note 5			
Long Term Provisions			
Provision for Employee Benefits	;	16,09,696	4,56,269
	Total	16,09,696	4,56,269
Note 6			
Trade Payables			
Related Party			
Holding Company (VLS Finance	e Ltd.)	2,79,987	8,15,942
Others Payables		3,26,59,559	2,09,84,279
	Total	3,29,39,546	2,18,00,221
Note 7			
Other Current Liabilities			
Statutory Liabilities		4,01,358	1,79,945
Others Payables		11,24,796	9,57,819
	Total	15,26,154	11,37,764
Note 8			
Short- Term Provisions			
Provision for Employee Benefit	s	14,606	14,012
	Total	14,606	14,012

Description	Computers	Office equipment	Furniture & fixtures	Vehicle	Total
Balance as at 01 April 2016 Additions Deduction	38,81,079 39,900 -	2,88,205	71,112	579,099 - -	48,19,495 39,900 -
Balance as at 31 March 2017	39,20,979	2,88,205	71,112	5,79,099	48,59,395
Balance as at 01 April 2017 Additions Deduction	39,20,979 14,321 -	2,88,205 - -	71,112	5,79,099 - -	48,59,395 <b>14,321</b> -
Balance as at 31 March 2018	39,35,300	2,88,205	71,112	5,79,099	48,73,716
Depreciation Balance as at 01 April 2016 Depreciation for the year adjustment on account of transition effect	38,77,206 10,642 -	2,88,204	71,111	249,373 149,766 -	<b>44,85,894</b> 160,408 -
Balance as at 31 March 2017	38,87,848	2,88,204	71,111	3,99,139	46,46,302
Balance as at 01 April 2017 Depreciation for the year adjustment on account of transition effect	38,87,848 19,166 -	2,88,204 - -	71,111 - -	399,139 68,768 -	<b>46,46,302</b> 87,934
Balance as at 31 March 2018	39,07,014	2,88,204	71,111	4,67,907	47,34,236
Fixed assets (Continued)					
Description	Computers	Office equipment	Furniture & fixtures	Vehicle	Total
Net block As at 31 March 2017 As at 31st March 2018	33,131 <b>28,286</b>	1	1	1,79,960 <b>1,11,192</b>	2,13,093 <b>1,39,480</b>

## Amount (in Rs.)

## LS VLS SECURITIES LTD.

### NOTES FORMING PART OF FINANCIAL STATEMENTS (Contd..)

Fixed assets - Intangible Assets

Note -9 (ii)	An	nount (in Rs.)
Description	Software	Total
Balance as at 01 April 2016	1,04,000	1,04,000
Balance as at 31 March 2017	1,04,000	1,04,000
Balance as at 01 April 2017	1,04,000	1,04,000
Balance as at 31 March 2018	1,04,000	1,04,000
Depreciation Balance as at 01 April 2016	1,03,999	1,03,999
Balance as at 31 March 2017	1,03,999	1,03,999
Balance as at 01 April 2017	1,03,999	1,03,999
Balance as at 31 March 2018	1,03,999	1,03,999
Fixed assets (Continued)		
Description	Computer	Total
Net block		
As at 31 March 2017	1	1
As at 31st March 2018	1	1

#### <u>Note - 10</u>

PARTICULARS	As at 31.03.2018	As at 31.03.2017
Non-Current Investments	Rs	Rs
Non trade -At cost-Fully paid up		
(QUOTED)		
Investment in Equity Instruments of Other entities		
81,50,000 (P.Y.81,50,000) Equity Shares of Rs.1/- of Relaxo Footwears Limited	9,72,35,355	9,72,35,355
200 Equity Shares of Rs.10/- each of D Pharma Limited	1	1
500 Equity Shares of Rs.10/- each of Punjab Wireless Systems Limited	1	1
5 (P.Y. 5) Equity Shares of Rs.2/- each of Bank of Baroda	251	251
5,000 Equity Shares of Rs.1/- each of Lanco Infratech Limited	1,66,198	1,66,198
200 Equity Shares of Rs.10/- each of UTI Master Plus 91	3,252	3,252
7,00,000 Equity Shares of Rs.2/- JK Tyre & Industries Limited	6,00,60,000	7,63,62,000
16,069 Equity Shares of Rs.10/- Visaka Industries Limited	54,70,941	53,46,518
Nil (P.Y. 3,00,000) Equity Shares of Rs.5/- Balasore Alloys Limited	-	55,65,000
18,000 Equity Shares of Rs.2/- Bombay Burmah Trading Corporation Limited	68,94,000 63.63.007	88,09,000 1.97.29.655
3,50,000 (P.Y.4,05,000) Equity Shares of Rs.10/- MBL Infrastructures Limited 37,12,515 Equity Shares of Rs.10/- Neo Corp International Limited	1,20,65,674	1,97,29,000
5,000 Equity Shares of Rs.10/- Capital First Limited	31.86.001	-
1,20,000 Equity Shares of Rs.10/- Jaypee Infratech Limited	11,91,504	
6,06,103 Equity Shares of Rs.5/- Parsvnath Developers Limited	94.32.509	
12.000 Equity Shares of Rs.2/- PNC Infratech Limited	18.82.450	
5,00,000 Equity Shares of Rs.10/- Jaiprakash Power Ventures Limited	25,77,833	
65,000 Equity Shares of Rs.2/- NBCC (India) Limited	1,27,55,980	-
2.00.000 Equity Shares of Rs.1/- The South Indian Bank Limited	48.15.291	-
12,000 Equity Shares of Rs.2/- Allcargo Logistics Limited	18,08,592	-
50,000 Equity Shares of Rs.10/- GIC Housing Finance Limited	1,80,76,782	-
1,25,000 Equity Shares of Rs.1/- GMR Infrastructure Limited	22,14,934	-
20,000 Equity Shares of Rs.1/- Himadri Speciality Chemical Limited	29,46,237	-
Total Non-Current Investment	24,91,46,793	4,32,17,231
Aggregate amount of quoted investments	24,91,46,793	21,32,17,231
Aggregate market value of quoted investments	5,45,46,60,861	4,25,14,12,657

	As at 31.03.2018	As at 31.03.2017
	31.03.2010	31.03.2017
<u>Note 11</u>		
Deferred Tax		
<ul> <li>a. Deferred Tax Liabilities</li> <li>b. Deferred Tax Assets</li> </ul>	-	-
Depreciation on Fixed Assets	58,035	57,873
Employee Benefits	5,01,909	1,45,317
Net Deferred Tax Assets	5,59,944	2,03,190
Note 12 Long-Term Loans and Advances (Unsecured, considered good) Deposits with Others Advance Income Tax and Tax Deducted as source Staff Loan and Advances Advances recoverable in cash or kind or for value to be received	77,00,000 11,68,611 6,05,228 11,035	77,00,000 7,09,353 5,14,963 11,299
Total	94,84,874	89,35,615
Note 13 Inventories - Share stock-in-trade DSP Black Rock Mutual Fund Collection	1,35,00,000	
Total	1,35,00,000	

		As at	As at
		31.03.2018	31.03.2017
Note 14			Amount (in Rs.)
Cash & Cash Evgivalents			Amount (mrto.)
Cash on Hand		37,494	31,095
Balance with Banks		57,454	51,035
		2 60 70 449	2 50 70 270
- Current Account		3,60,79,118	2,50,78,278
<ul> <li>Fixed Deposit with Banks*</li> </ul>			4,30,00,000
	Total	3,61,16,612	6,81,09,373
* Fixed deposit with bank include of	leposits		
of Rs. NIL (Previous Year Rs. 3,10	,00,0000 /-)		
with maturity of less than 12 mont	hs		
•			
Note 15			
<u>Short Term Loans &amp; Advances</u>			
(Unsecured, considered good)			
Margin Deposit with F&O Clearing	Members	8,08,00,000	4,08,00,000
Prepaid Expenses		3,37,402	6,31,040
Staff Loan and Advances		6,58,707	6,02,221
Advances recoverable in cash or k	ind or	0,00,101	0,02,221
			25 744
for value to be received		-	25,744
	Total	8,17,96,109	4,20,59,005
Note 16		-,,-,	.,,_,_,
Other Current Assets			
Interest Accured but not due		5 47 402	0 11 562
		5,47,403	9,11,563
Others		5,152	24,518
	Total	5,52,555	9,36,081
			,
	For	r the year ended F	or the year ended
	10	31.03.2018	31.3. 2017
		51.05.2010	51.5. 2017
Note 17			
<b>Revenue From Operations</b>			
Sale of Shares/Securities		63,45,19,343	50,06,205
Income from Brokerage		23,51,693	29,40,133
	Total	63,68,71,036	79,46,338
Note 18		,,,	,
Other Income			
		44 57 040	40.00 500
Interest on Fixed Deposit with Ban		41,57,242	46,99,580
Dividend on non current Investmer	nts	1,05,06,374	80,66,862
Profit/(Loss) on Sale of non current Inv	estment (Net)	3,96,11,130	(77,37,682)
Interest Income		46,453	54,835
			01,000
Unspent Liabilites Written Back		3,510	
Miscellaneous Income		7,401	4,00,418
	Total	5,43,32,110	54,84,013
	Total	3,43,32,110	54,04,015
Note 19			
Changes in Inventries of Stock-	<u>in-Trade</u>		
Stock-in-Trade			
At the beginning of financial year		4 05 00 000	-
At the end of financial year		1,35,00,000	-
Net [(Increase)/decrease]	Total	(1,35,00,000)	-
		( ))	
Note 20			
Operating Expenditure			
SEBI Fees		3,00,030	3,22,814
V-Sat Charges		23,950	23,950
Transaction and Other NSE Chard	ies	4,91,301	3,44,667
	Total	8,15,281	6,91,431
Note 21			
Employee Benefit Expenses			
Salaries and Wages			
-		40.42.872	36 78 700
		40,42,872	36,78,700
Staff Welfare Expenses	_ ·	14,168	440
Staff Welfare Expenses Contribution to Provident and othe	r Funds		
		14,168 20,26,507	440 6,82,682
Contribution to Provident and othe	r Funds <b>Total</b>	14,168	440
Contribution to Provident and othe		14,168 20,26,507	440 6,82,682
Contribution to Provident and othe		14,168 20,26,507	440 6,82,682
Contribution to Provident and othe		14,168 20,26,507 60,83,547	440 6,82,682 43,61,822
Contribution to Provident and othe <u>Note 22</u> <u>Other Expenses</u> Rent		14,168 20,26,507 60,83,547 60,000	440 6,82,682 43,61,822 60,000
Contribution to Provident and othe <u>Note 22</u> <u>Other Expenses</u> Rent Rates & Taxes		14,168 20,26,507 60,83,547 60,000 64,733	440 6,82,682 43,61,822 60,000 2,65,639
Contribution to Provident and othe Note 22 Other Expenses Rent Rates & Taxes Electricity Charges		14,168 20,26,507 60,83,547 60,000 64,733 36,000	440 6,82,682 43,61,822 60,000 2,65,639 36,000
Contribution to Provident and othe <u>Note 22</u> <u>Other Expenses</u> Rent Rates & Taxes Electricity Charges Office Maintenance		14,168 20,26,507 60,83,547 60,000 64,733 36,000 24,000	440 6,82,682 43,61,822 60,000 2,65,639 36,000 24,000
Contribution to Provident and othe Note 22 Other Expenses Rent Rates & Taxes Electricity Charges Office Maintenance Legal and professional Charges		14,168 20,26,507 60,83,547 60,000 64,733 36,000 24,000 1,83,200	440 6,82,682 43,61,822 60,000 2,65,639 36,000 24,000 2,24,333
Contribution to Provident and othe Note 22 Other Expenses Rent Rates & Taxes Electricity Charges Office Maintenance Legal and professional Charges Repair & Maintenance		14,168 20,26,507 60,83,547 60,000 64,733 36,000 24,000 1,83,200 15,910	440 6,82,682 43,61,822 60,000 2,65,639 36,000 24,000 2,24,333 6,000
Contribution to Provident and othe Note 22 Other Expenses Rent Rates & Taxes Electricity Charges Office Maintenance Legal and professional Charges Repair & Maintenance Travelling and Conveyance		14,168 20,26,507 60,83,547 60,83,547 60,000 64,733 36,000 24,000 1,83,200 1,5,910 2,19,049	440 6,82,682 43,61,822 60,000 2,65,639 36,000 24,000 2,24,333 6,000 2,82,996
Contribution to Provident and othe Note 22 Other Expenses Rent Rates & Taxes Electricity Charges Office Maintenance Legal and professional Charges Repair & Maintenance Travelling and Conveyance Insurance		14,168 20,26,507 60,83,547 60,83,547 60,000 64,733 36,000 24,000 1,83,200 15,910 2,19,049 16,290	440 6,82,682 43,61,822 60,000 2,65,639 36,000 24,000 2,24,333 6,000 2,24,333 6,000 2,82,996 19,081
Contribution to Provident and othe Note 22 Other Expenses Rent Rates & Taxes Electricity Charges Office Maintenance Legal and professional Charges Repair & Maintenance Travelling and Conveyance		14,168 20,26,507 60,83,547 60,83,547 60,000 64,733 36,000 24,000 1,83,200 1,5,910 2,19,049	440 6,82,682 43,61,822 60,000 2,65,639 36,000 24,000 2,24,333 6,000 2,82,996
Contribution to Provident and othe Note 22 Other Expenses Rent Rates & Taxes Electricity Charges Office Maintenance Legal and professional Charges Repair & Maintenance Travelling and Conveyance Insurance Miscellaneous Expenses		14,168 20,26,507 60,83,547 60,83,547 60,83,547 60,000 64,733 36,000 24,000 1,83,200 15,910 2,19,049 16,290 91,731	440 6,82,682 43,61,822 60,000 2,65,639 36,000 24,000 2,224,333 6,000 2,82,996 19,081 32,566
Contribution to Provident and othe Note 22 Other Expenses Rent Rates & Taxes Electricity Charges Office Maintenance Legal and professional Charges Repair & Maintenance Travelling and Conveyance Insurance Miscellaneous Expenses Business Promotion	Total	14,168 20,26,507 60,83,547 60,83,547 60,83,547 60,000 64,733 36,000 24,000 1,83,200 15,910 2,19,049 16,290 91,731 1,22,913	440 6,82,682 43,61,822 60,000 2,65,639 36,000 2,24,333 6,000 2,82,996 19,081 32,566 1,35,161
Contribution to Provident and othe Note 22 Other Expenses Rent Rates & Taxes Electricity Charges Office Maintenance Legal and professional Charges Repair & Maintenance Travelling and Conveyance Insurance Miscellaneous Expenses Business Promotion News Papers, Books & Periodicals	Total	14,168 20,26,507 60,83,547 60,83,547 60,83,547 60,000 64,733 36,000 24,000 1,5310 2,19,049 16,290 91,731 1,22,913 1,00,678	440 6,82,682 43,61,822 60,000 2,65,639 36,000 24,000 2,4,333 6,000 2,82,996 19,081 32,566 1,35,161 1,11,007
Contribution to Provident and othe Note 22 Other Expenses Rent Rates & Taxes Electricity Charges Office Maintenance Legal and professional Charges Repair & Maintenance Travelling and Conveyance Insurance Miscellaneous Expenses Business Promotion News Papers, Books & Periodicals Communication Expenses	Total	14,168 20,26,507 60,83,547 60,83,547 60,83,547 60,83,547 24,000 1,83,200 15,910 24,900 15,910 2,19,049 16,290 91,731 1,22,913 1,00,678 55,385	440 6,82,682 43,61,822 60,000 2,65,639 36,000 24,000 2,24,333 6,000 2,82,996 19,081 32,566 1,35,161 1,11,007 1,33,942
Contribution to Provident and othe Note 22 Other Expenses Rent Rates & Taxes Electricity Charges Office Maintenance Legal and professional Charges Repair & Maintenance Travelling and Conveyance Insurance Miscellaneous Expenses Business Promotion News Papers, Books & Periodicals Communication Expenses Printing & Stationery	Total	14,168 20,26,507 60,83,547 60,83,547 60,83,547 60,000 64,733 36,000 24,000 1,83,200 15,910 2,19,049 16,290 91,731 1,22,913 1,00,678 55,385 1,035	440 6,82,682 43,61,822 60,000 2,65,639 36,000 2,4,000 2,24,333 6,000 2,82,996 19,081 32,566 1,35,161 1,11,007 1,33,942 1,714
Contribution to Provident and othe Note 22 Other Expenses Rent Rates & Taxes Electricity Charges Office Maintenance Legal and professional Charges Repair & Maintenance Travelling and Conveyance Insurance Miscellaneous Expenses Business Promotion News Papers, Books & Periodicals Communication Expenses Printing & Stationery Directors Sitting Fee	Total	14,168 20,26,507 60,83,547 60,83,547 60,83,547 60,83,547 24,000 1,83,200 15,910 24,900 15,910 2,19,049 16,290 91,731 1,22,913 1,00,678 55,385	440 6,82,682 43,61,822 60,000 2,65,639 36,000 24,000 2,24,333 6,000 2,82,996 19,081 32,566 1,35,161 1,11,007 1,33,942
Contribution to Provident and othe Note 22 Other Expenses Rent Rates & Taxes Electricity Charges Office Maintenance Legal and professional Charges Repair & Maintenance Travelling and Conveyance Insurance Miscellaneous Expenses Business Promotion News Papers, Books & Periodicals Communication Expenses Printing & Stationery Directors Sitting Fee Auditors Remuneration	Total	14,168 20,26,507 60,83,547 60,83,547 60,83,547 60,83,547 60,000 64,733 36,000 24,000 1,83,200 15,910 2,19,049 16,290 91,731 1,02,913 1,00,678 55,385 1,035 39,000	440 6,82,682 43,61,822 60,000 2,65,639 36,000 2,24,333 6,000 2,24,333 6,000 2,82,996 19,081 32,566 1,35,161 1,11,007 1,33,942 1,714 32,000
Contribution to Provident and othe Note 22 Other Expenses Rent Rates & Taxes Electricity Charges Office Maintenance Legal and professional Charges Repair & Maintenance Travelling and Conveyance Insurance Miscellaneous Expenses Business Promotion News Papers, Books & Periodicals Communication Expenses Printing & Stationery Directors Sitting Fee Auditors Remuneration - Statutory Audit fees	Total	14,168 20,26,507 60,83,547 60,83,547 60,83,547 60,000 64,733 36,000 24,000 1,83,200 15,910 2,19,049 16,290 91,731 1,22,913 1,00,678 55,385 1,035	440 6,82,682 43,61,822 60,000 2,65,639 36,000 2,24,333 6,000 2,82,996 19,081 32,566 1,35,161 1,11,007 1,33,942 1,714
Contribution to Provident and othe Note 22 Other Expenses Rent Rates & Taxes Electricity Charges Office Maintenance Legal and professional Charges Repair & Maintenance Travelling and Conveyance Insurance Miscellaneous Expenses Business Promotion News Papers, Books & Periodicals Communication Expenses Printing & Stationery Directors Sitting Fee Auditors Remuneration	Total	14,168 20,26,507 60,83,547 60,83,547 60,83,547 60,83,547 60,000 64,733 36,000 24,000 1,83,200 15,910 2,19,049 16,290 91,731 1,02,913 1,00,678 55,385 1,035 39,000	440 6,82,682 43,61,822 60,000 2,65,639 36,000 24,000 2,24,333 6,000 2,82,996 19,081 32,566 1,35,161 1,11,007 1,33,942 1,714 32,000
Contribution to Provident and othe Note 22 Other Expenses Rent Rates & Taxes Electricity Charges Office Maintenance Legal and professional Charges Repair & Maintenance Travelling and Conveyance Insurance Miscellaneous Expenses Business Promotion News Papers, Books & Periodicals Communication Expenses Printing & Stationery Directors Sitting Fee Auditors Remuneration - Statutory Audit fees	Total	14,168 20,26,507 60,83,547 60,83,547 60,83,547 60,83,547 60,000 64,733 36,000 24,000 1,83,200 15,910 2,19,049 16,290 91,731 1,22,913 1,02,678 55,385 1,035 39,000 23,600	440 6,82,682 43,61,822 60,000 2,65,639 36,000 24,000 2,224,333 6,000 2,82,996 19,081 32,566 1,35,161 1,11,007 1,33,942 1,714 32,000 23,000
Contribution to Provident and othe Note 22 Other Expenses Rent Rates & Taxes Electricity Charges Office Maintenance Legal and professional Charges Repair & Maintenance Travelling and Conveyance Insurance Miscellaneous Expenses Business Promotion News Papers, Books & Periodicals Communication Expenses Printing & Stationery Directors Sitting Fee Auditors Remuneration - Statutory Audit fees - Tax audit fees	Total	14,168 20,26,507 60,83,547 60,83,547 60,83,547 60,83,547 60,000 24,000 1,83,200 15,910 2,19,049 91,731 1,22,913 1,00,678 55,385 1,035 39,000 23,600 5,900 20,000	440 6,82,682 43,61,822 60,000 2,65,639 36,000 2,24,333 6,000 2,82,996 19,081 32,566 1,35,161 1,11,007 1,33,942 1,714 32,000 5,750 20,000
Contribution to Provident and othe Note 22 Other Expenses Rent Rates & Taxes Electricity Charges Office Maintenance Legal and professional Charges Repair & Maintenance Travelling and Conveyance Insurance Miscellaneous Expenses Business Promotion News Papers, Books & Periodicals Communication Expenses Printing & Stationery Directors Sitting Fee Auditors Remuneration - Statutory Audit fees - Tax audit fees	Total	14,168 20,26,507 60,83,547 60,83,547 60,83,547 60,83,547 60,000 24,000 1,83,200 15,910 2,19,049 16,290 91,731 1,22,913 1,00,678 55,385 1,035 39,000 23,600 5,900	440 6,82,682 43,61,822 60,000 2,65,639 36,000 2,24,333 6,000 2,82,996 19,081 32,566 1,35,161 1,11,007 1,33,942 1,714 32,000 23,000 5,750

#### NOTES FORMING PART OF FINANCIAL STATEMENTS (Contd..)

#### 23. Commitments:-

Estimated amount of contracts remaining to be executed on capital account and not provided for Rs. Nil (Previous Year Rs. Nil).

#### 24. Contingent Liabilities: - Nil

- 25. There is no amount due and payable to any enterprises covered under the Micro, Small and Medium Enterprises Development Act, 2006, at the end of the financial Year.
- Employee Benefits: In accordance with AS-15 'Accounting for Retirement Benefits', actuarial valuation was done in respect of defined benefit plan of gratuity and leave encashment.

#### i) Defined Contribution Plans:-

Amount of Rs.6,35,830/-(Previous Year Rs. 6,02,656/-) contributed to provident funds is recognised as an expense and included in Contribution to Provident & Other Funds under Employee Cost in the Statement of Profit and Loss.

#### ii) Defined Benefit Plans:-

The Company has a defined benefit gratuity plan. Every employee who has completed five years or more of service gets a gratuity on death or resignation or retirement at 15 days salary (last drawn salary) for each completed year of service subject to a maximum payment of Rs. 20 lakhs. The gratuity plan is funded.

Long Term Compensated	Absences	as per	actuarial	valuation as on
31.03.2018				(Amount in Rs.)

Actuarial Assumptions	Gratuity As at 31st March, 2018	Gratuity As at 31st March, 2017	Leave Encashment As at 31st March, 2018	Leave Encashment As at 31st March, 2017
Discount rate (per annum)	7.75%	7.5%	7.75%	7.5%
Salary Growth Rate	5%	5%	5%	5%
Expected rate of return	7.75%	7.5%	NA	NA
Mortality	IALM 2006-08	IALM 2006-08	IALM 2006-08	IALM 2006-08
	Ultimate	Ultimate	Ultimate	Ultimate
I. Expenses recognized in				
statement of profit and loss	2 02 450	4 70 400	36,447	22,400
Interest cost	2,03,458 1,93,811	1,76,199 72,194	36,447 21,147	32,490 22,696
Current service cost	13,81,716	72,194	21,147	22,090
Past service cost			_	_
Expected return on plan assets	(2,25,685)	(2,01,760)		-
Net actuarial loss/ (gain) recognized in the year	99,179	7,373	(61,104)	(18,107)
Net expenses recognized	16,52,479*	54,006	(3,510)	37,079
- · ·	10,52,479	54,008	(3,310)	37,079
II. Net liability/(assets) recognized in the balance sheet at the year end				
Present value of obligation at the	45 00 040	00.05.004	4 66 774	4 70 004
end of period	45,03,018	26,25,264	4,66,771	4,70,281
Fair value of the plan asset at the				
end of period	33,45,487	29,12,066	-	-
Funded status [(surplus/(deficit)]	11,57,531	(2,86,802)	(4,66,771)	(4,70,281)
Net asset/(liability) as at 31.03.2018	(11,57,531)	2.86.802	(4,66,771)	(4,70,281)
III. Change in present value of	(11,57,551)	2,00,002	(1,00,111)	(1,10,201)
obligation during the year				
Present value of obligation at the	26,25,264	23,49,322	4,70,281	4,33,202
beginning of period	20,20,201	20,10,022	.,,	,, .
Interest cost	2,03,458	1,76,199	36,447	32,490
Current service cost	1,93,811	72,194	21,147	22,696
Past service cost	13,81,716		· _	
Benefits paid		_	_	_
Actuarial loss/ (gain) on obligations	98,769	27,549	(61,104)	(18,107)
Present value of obligation at the	45,03,018	26,25,264	4,66,771	4,70,281
year end				
IV. Change in present value of fair		1		
value of plan assets				
Fair value of plan assets as at the	2912066	26,90,130	_	
beginning of period				
Expected return on plan assets	225685	2,01,760	_	_
Contributions	208146	I – I	_	-
Benefits paid	-	-	-	-
Actuarial loss/ (gain)	(410)	20,176	_	-
Fair value of plan assets at the year	33,45,487	29,12,066	=	-
end				

Taken in Profit and Loss account after adjusting the previous year surplus of Asset amounting to Rs.2,86,802/-

#### 27. Related Party Disclosure :-

Followings are the related	d parties: -
Holding Company	: VLS Finance Ltd.
Fellow Subsidiaries	: VLS Asset Management Ltd.
Key Managerial Personnel	: Shri S.K. Agarwal, Managing Director.
	: Shri Anurag Bhatnagar, Chief Financial Officer.
	: Mr. IJS Aujla, Company Secretary
Transactions during the y	ear with the related parties: -

VLS SECURITIES LTD.

(Amount in Rs.)

Nature of Transactions	Holding	g Company	Other Related Parties		
	As at 31st As at 31st March 2018 March, 2017		As at 31st March 2018	As at 31st March, 2017	
Remuneration to KMP	-	-	18,47,658/-	16,88,200/-	
Brokerage earned	22,15,760/-	23,63,763/-	Nil	Nil	
Reimbursement amount claimed	51,77,555/-	49,19,145/-	Nil	Nil	
Rent and other charges paid	1,41,600/-	1,38,000/-	Nil	Nil	
Loan	-	13,00,00,000/-	Nil	Nil	
Payable to Holding Company at the year end	2,79,987	8,15,942/-	Nil	Nill	

#### 28. Calculation of Earning per share :-

Particulars	Equivalent No. of Shares			
	Year ended 31st March, 2018	Year ended 31st March, 2017		
Basic and diluted				
Total Shares outstanding	3,00,00,000	3,00,00,000		
Weighted Average of Shares	-	-		
Profits after taxes	4,49,41,043	(24,30,604/-)		
EPS (In Rs.)	1.50	(0.08)		

#### 29. Expenditure in Foreign Exchange:-

	=xperialitatie interengit =xerialiget		() anotane in rior)
S No.	Particulars	Year ended 31st March, 2018	Year ended 31st March, 2017
1	Payment of Fees to Consultant	-	48,833/-
2	Payment of Registration Fees	-	-
3	Payment of Flexi Desk Fees (for office space)	-	-
	Total	_	48,833/-

30. Previous year's figures have been regrouped/ reclassified wherever necessary to correspond with the current year's classification/ disclosure.

#### As per our report of even date

For Anil Pariek and Garg (F.R.N. 01676C) Chartered Accountants	For and on behalf of the Board			
<b>H. K. Pariek</b> Partner Membership No. 070250 Place : New Delhi Date : 12/05/2018	S.K. Agarwal Managing Director DIN : 00106763	K.K.Soni Director DIN : 00106037	Anurag Bhatnagar Chief Financial Officer PAN : AAJPB6607R	IJS Aujla Company Secretary M.No. : A34144



Amount (In Rupees )

		For t ended 31/	he Year 03/2018	For the Year ended 31/03/2017	
Α	CASH FLOW FROM OPERATING ACTIVITIES:				
	Net Profit before Tax		5,34,35,289		2,88,980
	Adjustments for:-				
	Dividend Income	(1,05,06,374)		(80,66,862)	
	Depreciation	87,934		1,60,408	
	Loss (Gain) on Sale of Investments	(3,96,11,130)		77,37,682	
	Provision for Leave Encashment	11,54,021		37,079	
	Finanace Cost	-		15,14,521	
	Interest on FD & Others	(42,03,695)		(47,54,415)	
			(5,30,79,244)		(33,71,587)
	Operating Profit before Working Capital Changes		3,56,045		(30,82,607)
	Adjusted for:				
	Trade Payables	1,15,27,716		(4,88,59,679)	
	Inventories	(1,35,00,000)			
	Other Receivable	3,83,526		7,03,272	
	Short Term Loans and Advances	(3,97,37,104)		4,54,25,962	
			(4,13,25,862)		(27,30,445)
	Cash Generated from Operations		(4,09,69,817)		(58,13,052)
	Less: Tax Payment		(88,51,000)		(27,56,000)
	Cash Flow from Operating Activities		(4,98,20,817)		(85,69,052)
	Prior Period Items		-		-
	Net Cash used in Operating Activities		(4,98,20,817)		(85,69,052)
в.	Cash Flow from Investing Activities				
	Purchase of Investments		(7,94,41,217)		(14,89,23,849)
	Sale of Investments		8,31,22,785		5,10,23,995
	Additions in Fixed Assets		(14,321)		(39,900)
	Long Term Loans and Advances		(5,49,259)		1,11,12,692
	Proceeds from Sale of Fixed Assets		<u>-</u>		-
	Dividend Income		1,05,06,374		80,66,862
	Interest on FD		42,03,695		47,54,414
	Net Cash (used in)/ Generated from Investing Activities		1,78,28,057		(7,40,05,786)
c	Cash Flow from Financing Activities				(1,40,00,100)
	Proceeds from Issue of Share		<u> </u>		15,00,00,000
	Interest paid		<u> </u>		(15,14,521)
	Net Cash (used in)/ Generated from Financing Activities		· ·		14,84,85,479
	Net Increase/ (Decrease) in Cash & Cash Equivalents (A+B+C)		(3,19,92,760)		6,59,10,641
	Opening Balance of Cash & Cash Equivalents		6,81,09,373		21,98,732
	Closing Balance of Cash & Cash Equivalents		3,61,16,612		6,81,09,373
lot			3,01,10,012		0,01,08,073

The above Cash Flow Statement has been prepared under the 'Indirect Method' set out in the Accounting Standard 3 "Cash Flow Statement" issued by the Institute of Chartered Accountants of India.
 Cash & Cash equivalents as above
 3.61.16.612
 2.51.09.373

2 Cash & Cash equivalents as above Other bank balances	3,61,16,612	2,51,09,373 4,30,00,000
Cash and Bank balances as per Note 14	3,61,16,612	6,81,09,373
As per our report of even date. For Anil Pariek and Garg	For and behalf o	the Board
Chartered Accountants	S.K.Agarwal	K.K.Soni
(F.R.N. 01676C)	Managing Director	Director
	DIN : 00106763	DIN : 00106037
H. K. Pariek		
Partner	Anurag Bhatnagar	IJS Aujla
Membership No. 070250	Chief Financial Officer	Company Secretary
Place : New Delhi	PAN : AAJPB6607R	M.No. : A34144
Date :12/05/2018		

#### VLS ASSET MANAGEMENT LTD.

Regd. Off : 2nd Floor, 13, Sant Nagar, East of Kailash, New Delhi-110065 Ph: 46656666, FAX: 011-46656699 CIN: U74899DL1995PLC065812, email: vaml@vlsfinance.com

#### DIRECTORS' REPORT TO THE MEMBERS

Your Directors present the 23<sup>rd</sup> Annual Report of your Company together with the Balance Sheet as at 31<sup>st</sup> March, 2018 and the Statement of Profit & Loss for the year ended on that date.

#### Financial Results

The Company has incurred a loss of Rs. 311/- on account of administrative expenses incurred. No income was generated during the year under review. The amount of Rs.5431/- stated under the head 'Other Income' is due to writing back of a liability which has become time barred. The accumulated losses of the Company, during the year under review, have exceeded 50% of its net worth. The Board has been advised that the Company, not being an Industrial Company, no reference to BIFR or other authorities is required to be made. The Company did not undertake any activity during the year under review. However, the Board is continuing efforts to identify suitable activity for operation keeping in view the means available. Accordingly the Company is being viewed as a going concern and the accounts have been prepared on the basis of the going concern assumption.

#### **Board Meetings**

During the year ended 31/03/2018, 4 (four) Board Meetings were held with one meeting in every quarter on 08/05/2017, 01/08/2017, 11/12/2017, and 20/03/2018.

Details of meetings attended by the Directors in the relevant period are as below:

S. No.	Name of the Director	No. of meetings attended during F. Y. 2017-18
1	Shri S.K. Agarwal	4
2	Shri K. K. Soni	4
3	Shri Rajesh Jhalani	3
4	Shri S.C. Agarwal	2
5	Shri Anurag Bhatnagar	4

#### Internal Financial Control Systems

The Company has in place a proper and adequate system of internal control to monitor proper recording of transactions authorized according to policies and procedures laid down by the Board. The Board ensures that all regulatory guidelines are being complied with at all levels.

#### Risk Management

Although the Company has not carried out any business during the year under review, the risk management mechanism of the Company was in place as consented to by the Board.

#### **Dividend/Reserves**

No dividend has been recommended by the Board and no amount has been transferred to general reserve in view of losses.

#### **Directors**

During the year under review Shri S.C. Agarwal-Director resigned as Director from the Company w.e.f. 02/08/2017. Shri S.K. Agarwal and Shri Rajesh Jhalani-Directors shall be retiring by rotation at the ensuing Annual General Meeting and being eligible have offered themselves for reappointment. Your Directors recommend their reappointment in order to have their continued valuable direction, guidance and assistance in the conduct of the affairs of your Company.

#### Annual Return Extract (MGT-9)

We have reported in **Annexure-1** to this report, the extract of the Annual Return to be filed with the Registrar of the Companies in prescribed format.



#### Contracts With Related Party

Relevant disclosures has been made under clause 10 of note forming part of financial statements. The details of the related party transactions have been provided in form AOC-2 as under:

#### Form No. AOC-2

#### (Pursuant to clause (h) of sub-section (3) of section 134 of the Act and Rule 8(2) of the Companies (Accounts) Rules, 2014)

Disclosure of particulars of contracts/arrangements entered into by the company with related parties referred to in sub-section (1) of section 188 of the Companies Act, 2013 including certain arm's length transactions under third proviso thereto:

1. Details of contracts or arrangements or transactions not at arm's length basis :

SI.	Particulars	Details
No.		
a)	Name(s) of the related party	VLS Finance Ltd
	and nature of relationship	Holding Company
b)	Nature of contracts/ arrangements/	Unsecured Long term
	transactions	borrowings
c)	Duration of the contracts/	Until rescinded
	arrangments/transactions	
d)	Salient terms of the contracts or	Non- interest bearing
	arrangements or transactions	borrowings
	including the value, if any	
e)	Justification for entering into such	The financial condition of
	contracts or arrangements or	subsidiary i.e., VLS Asset
	transactions	Management Ltd.
f)	Date(s) of approval by the Board	NA#
g)	Amount paid as advances, if any:	NA#
h)	Date on which the special resolution	
	was passed in general meeting as	
	required under first proviso to	
	section 188	NA#

- # The arrangement was in existence prior to 01/04/2014 and no change in terms have been made.
- Details of material contracts or arrangement or transactions at arm's length basis :

	5	
SI.	Particulars	Details
No.		
a)	Name(s) of the related party	
b)	Nature of relationship	
c)	Nature of contracts/ arrangements/ transactions	
d)	Duration of the contracts / arrangements/transactions	
e)	Salient terms of the contracts or arrangements or transactions	None
f)	Justification for entering into such contracts or arrangements or transactions	
g)	Date(s) of approval by the Board	
h)	Amount paid during the year	

#### **Directors Responsibility Statement**

Pursuant to the provisions of Section 134(3) of the Companies Act, 2013, the Directors hereby confirm:

- a. that in the preparation of the Annual Accounts for the financial year ended 31st March, 2018, the applicable accounting standards have been followed, along with proper explanation relating to material departures;
- b. that they have selected such accounting policies and applied them consistently and made judgments and estimates that are reasonable and prudent, so as to give a true and fair view of the state of affairs of the Company at the end of the financial year and of the loss of the Company for that period;
- that they have taken proper and sufficient care for the maintenance of adequate accounting records in accordance with the provisions of the Companies Act, 2013 for safeguarding the assets of the Company and for preventing and detecting fraud and other irregularities;
- that they have prepared the Annual Accounts for the financial year ended 31<sup>st</sup> March, 2018 on a 'going concern' basis;
- that the Directors have devised proper systems to ensure compliance with the provisions of all applicable laws and that such systems were adequate and operating.

#### Auditors

The Members of the Company had appointed M/s. Agiwal & Associates-Chartered Accountants, (FRN: 000181N) as Statutory Auditors, in the 20th Annual General Meeting held on 23/09/2015 for a period of 5 years i.e. upto conclusion of 25th Annual General Meeting of the Company to be held in 2020 subject to ratification by members at every annual general meeting in intervening period or such other confirmation as may be required under applicable regulations. With the enforcement of Section 40 of the Companies Amendment Act, 2017 w.e.f. 07/05/2018 the provision relating to ratification of appointment of Statutory Auditors in the intervening period as envisaged in Section 139 of the Companies Act, 2013 from Members has been omitted. The Government has also notified the amendment in relevant rules to this effect from the same date. The ratification of appointment of Statutory Auditors by the Members is, therefore, no longer required. However, the remuneration of Statutory Auditors for each financial year during their tenure would continue to be fixed by the Members though they may authorise the Board to fix the remuneration every year. Such authorisation can be made for the remaining tenure of Auditor to obviate yearly authorisation. The Board recommends your approval for authorising the Board to fix the remuneration of Statutory Auditors for remaining period of their tenure as set out in relevant item in the Notice for ensuing AGM.

#### Auditors Report

The observations made by Auditors, M/s. Agiwal & Associates, Chartered Accountants in their report have been adequately dealt with in relevant Notes on Accounts and in this report under the head – Financial Results. No further

comments or explanations are required from Directors as there is no qualification in the Auditor's report for the year under review.

VLS ASSET MANAGEMENT LTD.

#### Fixed Deposits

During the year under review, the Company has not held any fixed deposit within the meaning of Section 73 of the Companies Act, 2013 and the rules made there under.

#### Statutory Disclosures

During the year under review, the Company did not absorb any new technology nor has carried out any R&D activity including conservation of Energy. The relevant disclosures are contained in **Annexure-2** to this report.

The Company did not have any employee during the relevant financial year hence the limits specified in Section 197 of the Companies Act, 2013 read with the Companies (Appointment & Remuneration of Managerial Personnel) Rules, 2014, as amended, there are no disclosures which are required to be made in this report, in terms of the aforesaid regulations. Further disclosure relating to ratio of the remuneration of each director to the median employee's remuneration is also not applicable.

The company has not given any loan, guarantees or made investments reportable in terms of section 186 of the Companies Act, 2013.

Your company has not issued equity shares with differential voting rights or under ESOP in terms of sections 43a and 62(1) (b) of Companies Act, 2013 during the year under review.

Your company has not approved any scheme relating to provision of money to be held in a trust for the benefit of the employees in terms of Sec 67(3) (b) of Companies Act, 2013 during the year under review.

No revision of financial statements or boards' report has been made in terms of section 131(1) of the Companies Act, 2013.

The Company has not undertaken any Corporate Social Responsibility initiative as the relevant provisions are not applicable on the Company.

Provisions for appointment of Independent directors are not applicable on your Company nor is it covered under sections 134(3)(p), 177,178, 203 and 204 of the Companies Act, 2013.

The Company has no subsidiaries and associates as defined under the Companies Act, 2013

#### **Acknowledgement**

The Board takes this opportunity to place on record its sincere thanks to its members, bankers and other associates for their continued support.

#### For and on behalf of the Board of Directors

Place : New Delhi	S.K. Agarwal	K. K. Soni
Date : 16/05/2018	Director	Director
	DIN : 00106763	DIN: 00106037



#### ANNEXURE-1

## FORM NO. MGT 9

## EXTRACT OF ANNUAL RETURN

#### as on financial year ended on 31.03.2018

#### Pursuant to Section 92 (3) of the Companies Act, 2013 and rule 12(1) of the Company (Management & Administration ) Rules, 2014. I REGISTRATION & OTHER DETAILS:

i	CIN	U74899DL1995PLC065812
ii	Registration Date	24/02/1995 .
iii	Name of the Company	VLS ASSET MANAGEMENT LIMITED
iv	Category/Sub-category of the Company	Public Limited Company
V	Address of the Registered office & contact details	2nd Floor, 13, Sant Nagar, East of Kailash, New Delhi- 110065 Phone Nos. 011 – 46656666 Fax 011-46656699
vi	Whether listed company	No
vii	Name , Address & contact details of the Registrar & Transfer Agent, if any	Not Applicable

#### II. PRINCIPAL BUSINESS ACTIVITIES OF THE COMPANY

All the business activities contributing 10% or more of the total turnover of the company shall be stated

SL. NO.	Name and Description of main products / services	NIC Code of the Product / service	% to total turnover of the company
1	Asset Management	99999999999999999	0.00

#### III. PARTICULARS OF HOLDING, SUBSIDIARY AND ASSOCIATE COMPANIES

S. NO.	Name and address of the Company	CIN/GLN	HOLDING/ SUBSIDIARY /ASSOCIATE	% OF SHARES HELD	APPLICABLE SECTION
1	VLS Finance Ltd. 2nd Floor, 13, Sant Nagar, East of Kailash, New Delhi- 110065	L65910DL1986PLC023129	Holding	99.15%	2(46)

# VLS VLS ASSET MANAGEMENT LTD.

### IV. SHAREHOLDING PATTERN (Equity Share capital Break up as % to total equity)

#### (i) Category-wise Shareholding

Category of Shareholders		Shares held of the year i.			No. of Shares held at the end of the year i.e. 31/03/2018				% change during
	Demat	Physical	Total	% of Total Shares	Demat	Physical	Total	% of Total Shares	the year
A. Promoters									
(1) Indian									
a) Individual/HUF	0	0	0	0.00%	0	0	0	0.00%	0.00%
b) Central Govt.or State Govt.	0	0	0	0.00%	0	0	0	0.00%	0.00%
c) Bodies Corporates	0	70100	70100	99.15%	0	70100	70100	99.15%	0.00%
d) Bank/Fl	0	0	0	0.00%	0	0	0	0.00%	0.00%
e) Any other	0	0	0	0.00%	0	0	0	0.00%	0.00%
SUB TOTAL:(A) (1)	0	70100	70100	99.15%	0	70100	70100	99.15%	0.00%
(2) Foreign									
a) NRI- Individuals	0	0	0	0.00%	0	0	0	0.00%	0.00%
b) Other Individuals	0	0	0	0.00%	0	0	0	0.00%	0.00%
c) Bodies Corp.	0	0	0	0.00%	0	0	0	0.00%	0.00%
d) Banks/FI	0	0	0	0.00%	0	0	0	0.00%	0.00%
e) Any other	0	0	0	0.00%	0	0	0	0.00%	0.00%
SUB TOTAL (A) (2)	0	0	0	0.00%	0	0	0	0.00%	0.00%
Total Shareholding of Promoter (A)= (A)(1)+(A)(2)	0	70100	70100	99.15%	0	70100	70100	99.15%	0.00%
B. PUBLIC SHAREHOLDING									
(1) Institutions									
a) Mutual Funds	0	0	0	0.00%	0	0	0	0.00%	0.00%
b) Banks/FI	0	0	0	0.00%	0	0	0	0.00%	0.00%
c) Central govt	0	0	0	0.00%	0	0	0	0.00%	0.00%
d) State Govt.	0	0	0	0.00%	0	0	0	0.00%	0.00%
e) Venture Capital Fund	0	0	0	0.00%	0	0	0	0.00%	0.00%
f) Insurance Companies	0	0	0	0.00%	0	0	0	0.00%	0.00%
g) FIIS	0	0	0	0.00%	0	0	0	0.00%	0.00%
h) Foreign Venture Capital Funds	0	0	0	0.00%	0	0	0	0.00%	0.00%
i) Others (specify)	0	0	0	0.00%	0	0	0	0.00%	0.00%
SUB TOTAL (B)(1):	0	0	0	0.00%	0	0	0	0.00%	0.00%
(2) Non Institutions									
a) Bodies corporates i) Indian	0	100	100	0.14%	0	100	100	0.14%	0.00%
ii) Overseas	0	0	0	0.14%	0	0	0	0.14%	0.00%
b) Individuals	0	0	0	0.0076	0	0	0	0.00 /6	0.0076
i) Individual shareholders holding nominal share capital upto Rs.1 lakhs	0	500	500	0.71%	0	500	500	0.71%	0.00%
ii) Individuals shareholders holding nominal share capital in excess of		<u>_</u>		0.00%				0.000/	0.000
Rs. 1 lakhs	0	0	0	0.00%	0	0	0	0.00%	0.00%
c) Others (specify) a) NRI / OCB	0	0	0	0.00%	0	0	0	0.00%	0.00%
b) Foreign National	0	0	0	0.00%	0	0	0	0.00%	0.00%
c) Clearing Member	0	0	0	0.00%	0	0	0	0.00%	0.00%
d) LLP	0	0	0	0.00%	0	0	0	0.00%	0.00%
e) Trust	0	0	0	0.00%	0	0	0	0.00%	0.00%
SUB TOTAL (B)(2):	0	600	600	0.85%	0	600	600	0.85%	0.00%
Total Public Shareholding (B)= (B)(1)+(B)(2)	0	600	600	0.85%	0	600	600	0.85%	0.00%
C. Shares held by Custodian for GDRs & ADRs	0	0	0	0.00%	0	0	000	0	0.00%
Grand Total (A+B+C)	0	70700	70700	100.00%	0	70700	70700	100.00%	0.00%



## VLS ASSET MANAGEMENT LTD.

#### (ii) SHAREHOLDING OF PROMOTERS

SI.No	Shareholders Name	Shareholding at	Shareholding at the beginning of the year i.e. 01/04/2017			Shareholding at the end of the year i.e. 31/03/2018			
		No. of shares	% of total shares of the Company	% of Shares pledged/ encumbered to total shares	No. of shares	% of total shares of the Company	% of shares pledged/ encumbered to total shares	% Change in share holding during the year	
1	VLS Finance Ltd.	70100	99.15%	0.00	70100	99.15%	0.00	0.00%	
	Total	70100	99.15%	0.00	70100	99.15%	0.00	0.00%	

#### (iii) CHANGE IN PROMOTERS' SHAREHOLDING ( SPECIFY IF THERE IS NO CHANGE)

S.No	Shareholder's Name		Share holding at the beginning of the year i.e. 01/04/2017         No. of       % of total         Shares       shares of the Company		Cumulative Share holding during the year		
		Date			No. of shares	% of total shares of the company	
1	VLS Finance Ltd.		Th	ere is no change in p	romotor holding		
	At the beginning of the year	01/04/2017	70100	99.15%	70100	99.15%	
	At the end of the year	31/03/2018	70100	99.15%			

#### (iv) Shareholding Pattern of top ten Shareholders (other than Directors, Promoters and Holders of GDRs and ADRs)

SI.No		Date	Shareholding at the beginning of the year i.e. 01/04/2017		Cumulative Share holding during the year	
	For Each of the Top 10 Shareholders		No. of shares	% of total shares of the company	No. of Shares	% of total shares of the Company
1.	Shri M. P. Mehrotra					
	At the beginning of the year	01/04/2017	100	0.14%	100	0.14%
	At the end of the year	31/03/2018	100	0.14%		
2	Dr. (Mrs) Sushma Mehrotra					
	At the beginning of the year	01/04/2017	100	0.14%	100	0.14%
	At the end of the year	31/03/2018	100	0.14%		
3	Shri Somesh Mehrotra					
	At the beginning of the year	01/04/2017	100	0.14%	100	0.14%
	At the end of the year	31/03/2018	100	0.14%		
4	Shri Vikas Mehrotra					
	At the beginning of the year	01/04/2017	100	0.14%	100	0.14%
	At the end of the year	31/03/2018	100	0.14%		
5	Shri Ramji Mehrotra					
	At the beginning of the year	01/04/2017	100	0.14%	100	0.14%
	At the end of the year	31/03/2018	100	0.14%		
6	VLS Capital Ltd.					
	At the beginning of the year	01/04/2017	100	0.14%	100	0.14%
	At the end of the year	31/03/2018	100	0.14%		

#### (v) Shareholding of Directors & KMP : None of the Directors or KMP hold any shares in the Company.

SI.No		Shareholding at the beginning of the year				areholding e year
	For Each of the Directors & KMP	Date	No. of shares	% of total shares of the company	No. of shares	% of total shares of the company
	At the beginning of the year	01/04/2017	0	0.00%	0	0.00%
	Date wise increase/decrease in Promoters Share holding during the year specifying the reasons for increase/decrease (e.g. allotment/transfer/bonus/sweat equity etc)		0	0	0	0
	At the end of the year	31/03/2018	0	0.00%	0	0.00%

## VLS VLS ASSET MANAGEMENT LTD.

#### V INDEBTEDNESS

ndebtness at the beginning of the financial year	Secured Loans	Unsecured	Deposits	Total
	excluding deposits	Loans		Indebtedness
i) Principal Amount	0	932352	0	932352
ii) Interest due but not paid	0	0	0	0
iii) Interest accrued but not due	0	0	0	0
Total (i+ii+iii)	0	932352	0	932352
Change in Indebtedness during the financial year				
Additions	0	4242	0	4242
Reduction	0	0	0	0
Net Change	0	4242	0	4242
Indebtedness at the end of the financial year				
i) Principal Amount	0	936594	0	936594
ii) Interest due but not paid	0	0	0	0
iii) Interest accrued but not due	0	0	0	0
Total (i+ii+iii)	0	936594	0	936594

#### VI REMUNERATION OF DIRECTORS AND KEY MANAGERIAL PERSONNEL

#### A. Remuneration to Managing Director, Whole time director and/or Manager:

Since appointment of Key Managerial personnel is not mandatory for the Company.

SI.No	Particulars of Remuneration	Name of the MD/WTD/ Manager	Total Amount
1	Gross salary		
	(a) Salary as per provisions contained in section 17(1) of the Income Tax Act, 1961.	0	0
	(b) Value of perquisites u/s 17(2) of the Income tax Act, 1961	0	0
	(c) Profits in lieu of salary under section 17(3) of the Income Tax Act, 1961	0	0
2	Stock options	0	0
3	Sweat Equity	0	0
4	Commission as % of profit others (specify)	0	0
5	Others, please specify	0	0
	Total (A)	0	0
	Ceiling as per the Act per annum	0	0

NIL

#### B. Remuneration to other directors:

No remunation was paid to Directors.

SI.No	Particulars of Remuneration		1	ame of the Directo	ors		Total Amount	
1	Independent Directors						-	
	(a) Fee for attending board/ committee meetings			No Independent Di	irectors			
	(b) Commission							
	(c) Others, please specify							
	Total (1)							
2	Other Non Executive Directors	Shr S. K. Agarwal	Shri K. K. Soni	Shri Rajesh Jhalani	Shri S.C. Agarwal	Shri Anurag Bhatnagar		
	(a) Fee for attending board/ committee meetings	0	0	0	0	0	0	
	(b) Commission	0	0	0	0	0	0	
	(c) Others, please specify.	0	0	0	0	0	0	
	Total (2)	0	0	0	0	0	0	
	Total (B)=(1+2)	0	0	0	0	0	0	
	Total Managerial Remuneration	0	0	0	0	0	0	
	Overall Ceiling as per the Act, per meeting	100000	100000	100000	100000	100000		



Nil

#### C. REMUNERATION TO KEY MANAGERIAL PERSONNEL OTHER THAN MD/MANAGER/WTD :

Since appointment of Key Managerial personnel is not mandatory for the Company.

SI.No	Particulars of Remuneration		Key Managerial Perso	onnel	
1	Gross Salary	CEO	Company Secretary	CFO	Total
	<ul> <li>(a) Salary as per provisions contained in section 17(1) of the Income Tax Act, 1961.</li> </ul>	N. A.	N. A.	N. A.	N. A.
	(b) Value of perquisites u/s 17(2) of the Income Tax Act, 1961	N. A.	N. A.	N. A.	N. A.
	(c) Profits in lieu of salary under section 17(3) of the Income Tax Act, 1961	N. A.	N. A.	N. A.	N. A.
2	Stock Option	N. A.	N. A.	N. A.	N. A.
3	Sweat Equity	N. A.	N. A.	N. A.	N. A.
4	Commission as % of profit others, specify	N. A.	N. A.	N. A.	N. A.
5	Others, please specify	N. A.	N. A.	N. A.	N. A.
	Total	N. A.	N. A.	N. A.	N. A.

#### VII PENALTIES/PUNISHMENT/COMPOUNDING OF OFFENCES

Туре	Section of the Companies Act	Brief Description	Details of Penalty /Punishment/ Compounding fees imposed	Authority[RD / NCLT/ COURT]	Appeal made, if any (give Details)
A. COMPANY			•		
Penalty	*	*	*	*	*
Punishment	*	*	*	*	*
Compounding	*	*	*	*	*
<b>B. DIRECTORS</b>					
Penalty	*	*	*	*	*
Punishment	*	*	*	*	*
Compounding	*	*	*	*	*
C. OTHER OFFICERS	IN DEFAULT				
Penalty	*	*	*	*	*
Punishment	*	*	*	*	*
Compounding	*	*	*	*	*

\* No Penalty, punishment imposed or compounding undertaken by the company or Directors or other officers in default during the year under review.

#### ANNEXURE-2

#### Annexure to Directors' Report

Information as per Section 134(3)(m) of the Companies Act, 2013 read with the Companies (Accounts) Rules, 2014 and forming part of Directors' Report for the year ended 31<sup>st</sup> March, 2018.

#### CONSERVATION OF ENERGY

a)	Energy conservation measure taken	:	Nil
b)	Proposals under implementation for reduction		
	in consumption of energy	:	Nil
ΤE	CHNOLOGY ABSORPTION		
a)	Research and development	:	Nil
b)	Technology absorption, adoption and innovation	:	Nil
FO	REIGN EXCHANGE EARNINGS AND OUTGO		
a)	Foreign Exchange Earned	:	Nil
b)	Foreign Exchange Used	:	Nil

#### For and on behalf of the Board of Directors

S.K. Agarwal	K. K. Soni
Director	Director
DIN : 00106763	DIN: 00106037

#### **INDEPENDENT AUDITOR'S REPORT**

#### TO THE MEMBERS OF VLS ASSET MANAGEMENT LIMITED

#### REPORT ON THE FINANCIAL STATEMENTS

We have audited the accompanying financial statements of **VLS ASSET MANAGEMENT LIMITED** ("the Company"), which comprise the Balance Sheet as at March 31, 2018, the Statement of Profit and Loss and the Cash Flow Statement for the year then ended, and a summary of significant accounting policies and other explanatory information.

#### Management's Responsibility for the Financial Statements

The Company's Board of Directors is responsible for the matters stated in section 134(5) of the Companies Act, 2013 ("the Act") with respect to the preparation of these financial statements to give a true and fair view of the financial position, financial performance and cash flows of the Company in accordance with the accounting principles generally accepted in India, including the Accounting Standards specified under Section 133 of the Act, read with Rule 7 of the Companies (Accounts) Rules, 2014. This responsibility also includes the maintenance of adequate accounting records in accordance with the provision of the Act for safeguarding of the assets of the Company and for preventing and detecting the frauds and other irregularities; selection and application of appropriate accounting policies; making judgments and estimates that are reasonable and prudent; and design, implementation and maintenance of adequate internal financial control, that were operating effectively for ensuring the accuracy and completeness of the accounting records, relevant to the preparation and presentation of the financial statements that give a true and fair view and are free from material misstatement, whether due to fraud or error.

#### Auditor's Responsibility

Our responsibility is to express an opinion on these financial statements based on our audit.

We have taken into account the provisions of the Act, the accounting and auditing standards and matters which are required to be included in the audit report under the provisions of the Act and the Rules made there under.

We conducted our audit in accordance with the Standards on Auditing specified under section 143(10) of the Act. Those Standards require that we comply with ethical requirements and plan and perform the audit to obtain reasonable assurance about whether the financial statements are free from material misstatement.

An audit involves performing procedures to obtain audit evidence about the amounts and disclosures in the financial statements. The procedures selected depend on the auditor's judgment, including the assessment of the risks of material misstatement of the financial statements, whether due to fraud or error. In making those risk assessments, the auditor considers internal financial control relevant to the Company's preparation of the financial statements that give a true and fair view in order to design audit procedures that are appropriate in the circumstances but not for the purpose of expressing an opinion on whether the Company has in place an adequate internal financial control system over financial reporting and the operating effectiveness of such controls.

An audit also includes evaluating the appropriateness of the accounting policies used and the reasonableness of the accounting estimates made by the Company's Directors, as well as evaluating the overall presentation of the financial statements.

We believe that the audit evidence we have obtained is sufficient and appropriate to provide a basis for our audit opinion on the financial statements.

#### Opinion

In our opinion and to the best of our information and according to the explanations given to us, the aforesaid financial statements, give the information required by the Act in the manner so required and give a true and fair view in conformity with the accounting principles generally accepted in



India of the state of affairs of the Company as at March 31, 2018 and its loss and its Cash Flows for the year ended on that date.

The Company has accumulated losses as at the end of the year and has incurred cash losses during the current financial year and in the immediately preceding Financial Year.

#### **Report on Other Legal and Regulatory Requirements**

As required by the companies (Auditor's Report ) Order, 2016, issued by the Central Government of India in terms of Sub section (11) of section 143 of the Act,(hereinafter referred to as the "Order"), we give in the Annexure -'A' a statement on the matters specified in paragraph 3 and 4 of the Order to the extent applicable.

As required by section 143(3) of the Act, we report that:

- We have sought and obtained all the information and explanations which to the best of our knowledge and belief were necessary for the purposes of our audit.
- b) In our opinion, proper books of account as required by law have been kept by the Company so far as it appears from our examination of those books.
- c) The Balance Sheet, the Statement of Profit and Loss, and Cash Flow Statement dealt with by this report are in agreement with the books of account.
- In our opinion, the aforesaid financial statements comply with the Accounting Standards specified under Section 133 of the Act, read with Rule 7 of the Companies (Accounts) Rules, 2014.
- e) On the basis of written representations received from the directors as on 31 March, 2018, taken on record by the Board of Directors, none of the directors is disqualified as on 31st March, 2018, from being appointed as a director in terms of Section 164(2) of the Act.
- f) With respect to the adequacy of the Internal Financial Controls over the Financial Reporting of the company and operating effectiveness of such controls, please refer to our report in Annexure-'B'.
- g) With respect to the other matters included in the Auditor's Report in accordance with Rule 11 of the Companies (Audit and Auditors) Rules, 2014, in our opinion and to the best of our knowledge and belief and according to the information and explanations given to us :
  - The Company has disclosed the impact of pending litigations as at 31<sup>st</sup> March, 2018 on its financial position in its financial statements.
  - ii. The Company is not required to provision as at 31<sup>st</sup> March, 2018, as required under the applicable law or accounting standards, for material foreseeable losses, if any, on long term contracts including derivative contracts as it has not taken any business activity during the year under review.
  - iii. The Company is not required to make provision as at 31<sup>st</sup>March, 2018, as required under the applicable law or accounting standards, for material foreseeable losses, if any, on long term contracts including derivative contracts as it has not taken any business activity during the year under review.

There has been no requirement to transfer any amount to the Investor Education and Protection Fund, as the Company has no due outstanding during the year ended 31<sup>st</sup> March, 2018

For Agiwal & Associates Chartered Accountants (FRN : 000181N)

Place: New Delhi Date: 16/05/2018 P.C. Agiwal Partner Membership No. 080475

#### ANNEXURE 'A' TO INDEPENDENT AUDITOR'S REPORT REFERRED TO OUR REPORT OF EVEN DATE

# Re: VLS ASSET MANAGEMENT LIMITED for the year ended 31st March, 2018

- The Company did not have any Fixed Assets during the relevant financial year. Hence, comments of physical verification of assets and ownership thereof are not required.
- ii. Since there were no operations during the year hence comments on physical verification of stock is not required.
- iii. The Company has not granted loans to any company covered in the register maintained under section 189 of the Companies Act, 2013 ("the Act")
- iv. According to the information, explanations and representations provided by the management and based upon audit procedures performed, we are of the opinion that in respect of loans, investments, guarantees and security the Company have not made any loans, investments, guarantees and security thus no comments are required on compliance of Section 185 and 186 of the Companies Act, 2013.
- v. In our opinion and according to the information and explanations given to us, the Company has not accepted any deposits from the public within the meaning of Section 73 to 76 or any other relevant provisions under the Act. We have been informed that no order has been passed by the Company Law Board or National Company Law Tribunal or Reserve Bank of India or any Court or other Tribunal in this regard.
- According to the information & explanations given to us, maintenance of cost records has not been specified by Central Government under sub section (1) of section 148 of the Companies Act, 2013 for the company.
- vii. (a) The Company is regular in depositing undisputed statutory dues, including provident fund, employees' state insurance, income-tax, wealth tax, service tax and any other statutory dues with the appropriate authorities.
  - (b) There were no undisputed amounts payable in respect of provident fund, employees' state insurance, income-tax, wealth tax, service tax and any other material statutory dues in arrears as at 31.03.2018 for a period of more than six months from the date they became payable.
- viii. In our opinion, on the basis of audit procedures and according to the information and explanations given to us, the Company does not have any outstanding dues to financial institutions or banks during the year.
- ix. In our opinion, on the basis of audit procedures and according to the information and explanations given to us, during the year no moneys have been raised by public offer of shares. No money has been raised on term loans during the year.
- x. Based on the audit procedure performed and on the basis of information and explanations provided by the management, no fraud by the Company and no fraud on the Company by its officers or employees has been noticed or reported during the course of the audit.
- xi. On the basis of records and information and explanations made available, no managerial remuneration has been paid or provided hence no comment is required on compliance of Section 197 Read with Schedule V of the Act.
- xii. In our opinion and according to information & explanation given to us, the Company is not a Nidhi company. Accordingly, paragraph 3(xii) of the order is not applicable.
- xiii. As per the information and explanations and records made available by the management of the Company and audit procedure performed,for the related parties transactions entered during the year, the Company



has complied with the provisions of Section 177 and 188 of the Act, where it applicable. As explained and as per records / details of related parties transactions are disclosed as per the applicable Accounting Standards.

- xiv. According to the information and explanations given to us, the Company has not made any preferential allotment or private placement of shares or fully / partly convertible debentures during the year.
- xv. On the basis of records made available to us and according to information and explanations given to us, the Company has not entered into any non-cash transactions with the directors or persons connected with him.
- xvi. The Company is not required to be registered under 45-IA of the Reserve Bank of India Act 1934.

For Agiwal & Associates Chartered Accountants (FRN : 000181N)

	P.C. Agiwal
Place: New Delhi	Partner
Date: 16/05/2018	Membership No. 080475

#### Annexure - 'B' to the Auditors' Report

Report on the Internal Financial Controls under Clause (i) of Subsection 3 of Section 143 of the Companies Act, 2013 ("the Act")

We have audited the internal financial controls over financial reporting of **VLS ASSET MANAGEMENT LIMITED** ("the Company") as of 31 March 2018 in conjunction with our audit of the standalone financial statements of the Company for the year ended on that date.

#### Management's Responsibility for Internal Financial Controls

The Company's management is responsible for establishing and maintaining internal financial controls based on the internal control over financial reporting criteria established by the Company considering the essential components of internal control stated in the Guidance Note on Audit of Internal Financial Controls over Financial Reporting issued by the Institute of Chartered Accountants of India ('ICAI'). These responsibilities include the design, implementation and maintenance of adequate internal financial controls that were operating effectively for ensuring the orderly and efficient conduct of its business, including adherence to company's policies, the safe guarding of its assets, the prevention and detection of frauds and errors, the accuracy and completeness of the accounting records, and the timely preparation of reliable financial information, as required under the Companies Act, 2013.

#### Auditors' Responsibility

Our responsibility is to express an opinion on the Company's internal financial controls over financial reporting based on our audit. We conducted our audit in accordance with the Guidance Note on Audit of Internal Financial Controls over Financial Reporting (the "Guidance Note") and the Standards on Auditing, issued by ICAI and deemed to be prescribed under section 143(10) of the Companies Act, 2013, to the extent applicable to an audit of internal financial controls, both applicable to an audit of Internal Financial Controls and, both issued by the Institute of Chartered Accountants of India. Those Standards and the Guidance Note require that we comply with ethical requirements and plan and perform the audit to obtain reasonable assurance about whether adequate internal financial controls over financial reporting was established and maintained and if such controls operated effectively in all material respects.

Our audit involves performing procedures to obtain audit evidence about the adequacy of the internal financial controls system over financial reporting and

their operating effectiveness. Our audit of internal financial controls over financial reporting included obtaining an understanding of internal financial controls over financial reporting, assessing the risk that a material weakness exists, and testing and evaluating the design and operating effectiveness of internal control based on the assessed risk. The procedures selected depend on the auditor's judgment, including the assessment of the risks of material misstatement of the financial statements, whether due to fraud or error.

We believe that the audit evidence we have obtained is sufficient and appropriate to provide a basis for our audit opinion on the Company's internal financial controls system over financial reporting.

#### Meaning of Internal Financial Controls over Financial Reporting

A company's internal financial control over financial reporting is a process designed to provide reasonable assurance regarding the reliability of financial reporting and the preparation of financial statements for external purposes in accordance with generally accepted accounting principles. A company's internal financial control over financial reporting includes those policies and procedures that (1) pertain to the maintenance of records that, in reasonable detail, accurately and fairly reflect the transactions and dispositions of the assets of the company; (2) provide reasonable assurance that transactions are recorded as necessary to permit preparation of financial statements in accordance with generally accepted accounting principles, and that receipts and expenditures of the company are being made only in accordance with authorisations of management and directors of the company; and (3) provide reasonable assurance regarding prevention or timely detection of unauthorised acquisition, use, or disposition of the company's assets that could have a material effect on the financial statements.

# Inherent Limitations of Internal Financial Controls over Financial Reporting

Because of the inherent limitations of internal financial controls over financial reporting, including the possibility of collusion or improper management override of controls, material misstatements due to error or fraud may occur and not be detected. Also, projections of any evaluation of the internal financial controls over financial reporting to future periods are subject to the risk that the internal financial control over financial reporting may become inadequate because of changes in conditions, or that the degree of compliance with the policies or procedures may deteriorate.

#### Opinion

In our opinion, the Company has, in all material respects, an adequate internal financial controls system over financial reporting and such internal financial controls over financial reporting were operating effectively as at 31 March 2018, based on the internal control over financial reporting criteria established by the Company considering the essential components of internal control stated in the Guidance Note on Audit of Internal Financial Controls Over Financial Reporting issued by the Institute of Chartered Accountants of India.

For Agiwal & Associates Chartered Accountants (FRN : 000181N)

Place: New Delhi Date: 16/05/2018 P.C. Agiwal Partner Membership No. 080475



BALANCE SHEET AS AT 31st MARCH, 2018 Amount (in Rs.)					
Particulars	Note	As at	As at		
	No.	31.3. 2018	31.3. 2017		
I. EQUITY AND LIABILITIES					
(1) Shareholder's Funds					
(a) Share Capital	3	7,07,000	7,07,000		
(b) Reserves and Surplus	4	(16,28,871)	(16,28,560)		
		(9,21,871)	(9,21,560)		
(2) Non-Current Liabilities					
Long- Term Borrowings	5	9,36,594	9,32,352		
		9,36,594	9,32,352		
(3) Current Liabilities					
Other Current Liabilities	6	1,500	5,431		
		1,500	5,431		
Tota		16,223	16,223		
II. Assets		10,223	10,225		
(1) Non-current assets		_	_		
(1) Non-current assets					
(2) Current assets					
Cash and Cash Equivalents	7	16,223	16,223		
Cash and Cash Equivalents	'	10,223			
		16,223	16,223		
Tota	I	16,223	16,223		
Significant Accounting Policies					
and Notes forming part of the accounts As our report of even date	1 to 12				
For Agiwal & Associates (F.R.N. 000181N) Chartered Accountants	For and o	n behalf of the	Board		
P.C. Agiwal	S. K. Agarw	al P	K. K. Soni		
Partner Membership No. 080475	Director DIN : 001067	763 DIN	Director 1:00106037		
Place : New Delhi Date : 16/05/2018	2.11.001007				

		Amount (in Rs.)
STATEMENT PROFIT AND	LOSS FOR THE YEAR ENDED	31st MARCH, 2018

Particulars	Note No.	Year Ended 31.3.2018	Year Ended 31.3.2017
I. Revenue from Operations		-	-
II. Other Income		5,431	-
III. Total Revenue (I +II)		5,431	
IV. Expenses:			
Employee Benefit Expense		-	-
Financial Costs		-	-
Depreciation and Amortization Expense	e	-	-
Other Expenses	8	5,742	3,342
Total Expenses (IV)		5,742	3,342
V. Profit /(Loss) before tax (III-IV)		(311)	(3,342)
		(311)	(3,342)
VI. Profit/(Loss) for the year VII.Earning per equity share (OF Rs.10/-	each)	(311)	(3,342)
Basic and Diluted Significant Accounting Policies	11	(0.004)	(0.047)
and Notes forming part of the accounts	1 to 12		

As our report of even date For Agiwal & Associates For and on behalf of the Board (F.R.N. 000181N) Chartered Accountants P.C. Agiwal S. K. Agarwal K. K. Soni Director Director Partner Membership No. 080475 DIN: 00106763 DIN: 00106037 Place : New Delhi Date : 16/05/2018

#### NOTES FORMING PART OF FINANCIAL STATEMENTS Note 1

#### **Corporate Overview**

The Company was incorporated to function as Asset Management Company of the Mutual Fund proposed to be floated by VLS Finance Ltd., the Holding Company. However, it could not take up business because the said proposal was shelved due to adverse market conditions. The Company is exploring avenues available to it; however, no business activity could be taken up in past.

#### Note 2

### Significant accounting policies:

#### <u>a)</u> <u>General</u>

The accompanying financial statements have been prepared on the historical cost convention and conform to the statutory provisions and practices prevailing in the country.

#### b) Method of Accounting

The company is following accrual basis of accounting.

Note 3		Amount (in Rs.)
Share Capital	<u>As at 31.03.2018</u>	<u>As at 31.3.2017</u>
Authorised		
1,00,00,000 Equity Shares of Rs.10/- eac	h <b>10,00,00,000</b>	10,00,00,000
	10,00,00,000	10,00,00,000
Issued, Subscribed & Paid up		

# 70700 Equity Shares of Rs.10/- each 7,07,000 7,07,000 7,07,000 7,07,000

#### a. Reconciliation of shares outstanding at the beginning and at the end of the reporting year

Equity Shares	As at 31.	<u>.03.2018</u>	<u>As at 31</u>	.3.2017
	No. of shares	Rupees	No. of shares	Rupees
At the beginning of the year Issued during the year	70,700	7,07,000	70,700	7,07,000
Outstanding at the end of the year	70,700	7,07,000	70,700	7,07,000

#### b. Terms/rights attached to equity shares

The company has only one class of equity shares having a par value of Rs. 10 per share. Each holder of equity shares is entitled to one vote per share.

#### c. Shares held by holding company

Out of equity shares issued by the company, shares held by its holding company are as follows.

	<u>As at 31.03.2018</u>	<u>As at 31.3.2017</u>
VLS Finance Ltd.	70,100	70,100
d Details of shareholders h	olding more than 5% sha	res in the company

	As at 31.03.2017		<u>As at 31.3.2016</u>		
No	o. of shares	<u>% of holding</u>	No. of shares	% of holding	
VLS Finance Ltd.	70,100	99.15	70,100	99.15	
Note 4				Amount (in Rs.)	
Reserves & Surplu	us	<u>As a</u>	<u>t 31.03.2018</u>	<u>As at 31.3.2017</u>	
<u>Surplus</u>					
At the Beginning of	the Accour	nting year	(16,28,560)	(16,25,218)	
Additions during the	e year		(311)	(3,342)	
		Total	(16,28,871)	(16,28,560)	
Note 5					
Unsecured Long 1	<u> Term Borro</u>	wings			
From Holding Com	pany i. e. V	LS Finance L	td.		
(Non- interest bear	ing)		9,36,594	9,32,352	
		Total	9,36,594	9,32,352	
Note 6					
Other Current Lial	<u>bilities</u>				
Audit Fee Payable			-	5,431	
Expenses Payable		_	1,500	-	
		Total	1,500	5,431	
Note 7					
Cook & Cook Eau					

#### Cash & Cash Equivalents

(

(

(a) Balance with Banks			
- Current Account		16,223	16,223
(b) Cash-in-Hand		-	-
	Total	16,223	16,223



## VLS ASSET MANAGEMENT LTD.

Note 8			Amount (in Rs.)
Other Expenses	As	at 31.03.2018	<u>As at 31.3.2017</u>
Filling Charges		4,242	1,842
Certification Charges		1,500	1,500
	Total	5,742	3,342

#### 9 Deferred Tax Liability/ Deferred Tax Asset

There is no deferred tax asset/liability for the company during the year.

#### 10 Related Party Disclosure (Accounting Standard - 18)

Following are the Rel	ated	Parties:-
Holding company	:	VLS Finance Ltd.
Fellow Subsidiaries	:	VLS Securities Ltd.

Iransaction	during	the	year	with	the	rela	ted	part	y
									_

Related Party	Nature of Transaction	As at 31st March, 2018	As at 31st March, 2017
Holding Company	Opening Balance	9,32,352	9,29,010
	Transactions during the year	4,242	3,342
	Closing Balance	9,36,594	9,32,352

#### 11. Basic and Diluted Earning Per Share (Under Accounting Standard - 20)

S. No.	Particulars	Year Ended 31⁵t March 2018	Year Ended 31 <sup>st</sup> March 2017
1.	Net Profit/Loss after Tax	(4,242)	(3,342)
2.	Weighted Average number of Equity Shares	70,700	70,700
3.	Face value per Share	10	10
4.	Basic & Diluted Earning Per Share	(0.060)	(0.047)

 Previous year's figures have been regrouped/ reclassified wherever necessary to correspond with the current year's classification.

As our report of even date <b>For Agiwal &amp; Associates</b> (F.R.N. 000181N) Chartered Accountants	For and on behalf of the Board		
<b>P.C. Agiwal</b> Partner Membership No. 080475	S. K. Agarwal Director DIN : 00106763	<b>K. K. Soni</b> Director DIN : 00106037	
Place : New Delhi Date : 16/05/2018			

#### Cash Flow Statement for the Year ended 31st March 2018 Amount (in Rs.)

		As at 31.03.2018	As at 31.03.2017
Α	Cash Flow from operating activities		
	Net Profit (Loss) before Tax	(311)	(3342)
	Adjustment for :-		
	Operating Profit before working capital changes	(311)	(3342)
	Increase / (Decrease) in trade payables & Others	-	-
	Cash Generated from Operations	(311)	(3342)
	Net Cash From Operating Activities	(311)	(3342)
В.	Cash Flow From Financing activities		
	Proceeds from borrowings	5742	3342
	Net Cash From Financing Activities	5742	3342
	Net increase in Cash & Cash Equivalents (A+B)	-	-
C.	Cash & Cash Equivalents at the beginning of the Year	16223	16223
D.	Cash & Cash Equivalents at the end of the year	16223	16223
	Increase/(Decrease) in Cash & Cash Equivalents (D-C)	-	-

As our report of even date <b>For Agiwal &amp; Associates</b> (F.R.N. 000181N) Chartered Accountants	For and on behalf of the Board		
<b>P.C. Agiwal</b> Partner Membership No. 080475	S. K. Agarwal Director DIN : 00106763	<b>K. K. Soni</b> Director DIN : 00106037	
Place : New Delhi Date : 16/05/2018			

#### CONSOLIDATED FINANCIAL STATEMENTS

#### **INDEPENDENT AUDITOR'S REPORT**

#### TO THE MEMBERS OF VLS FINANCE LIMITED

#### REPORT ON THE CONSOLIDATED FINANCIAL STATEMENTS

 We have audited the accompanying consolidated financial statements of VLS FINANCE LIMITED ('the Holding Company') and its subsidiaries and associate Companies; (collectively referred to as 'the Company' or 'the Group'), comprising of the Consolidated Balance Sheet as at March 31, 2018, the Consolidated Statement of Profit and Loss and the Consolidated Cash Flow Statement for the year then ended and a summary of the significant accounting policies and other explanatory information (hereinafter referred to as the 'Consolidated Financial Statements').

We wish to state that, we have not audited any of the three associate companies namely VLS Capital Ltd., Sunair Hotels Ltd. and BMS IT Institute Pvt. Ltd., the financial statements of which have been considered for the limited purpose of consolidation. Further for the two associates Companies namely Sunair Hotels Ltd. and BMS IT Institute Private Ltd. of the group, which have been audited by the other auditors, we have taken the figures from their financial statements for the year ended 31.03.2017 and 31.03.2015 respectively as provided by the management. However, we are not offering any comment on the same in view of statement of the Management of Holding company contained in Para 2 of this report. For the remaining associate VLS Capital Ltd, we have taken the figures from its financial statements for the year ended 31.03.2018.

We have also not audited any of the two subsidiaries namely VLS Securities Ltd and VLS Asset Management Ltd, the financial statement of which have been included in the consolidated financial results for the year ended 31 March, 2018. As these financial statements have been audited by other auditors so in both these cases, we have taken the figures from their financial statements for the year ended 31.03.2018 for the consolidation purpose and our opinion on the Statement, in so far as it relates to the amounts and disclosures included in respect of these subsidiaries, is based on the reports of the audit conducted by other auditors.

#### Management's Responsibility for the consolidated Financial Statements

The Holding Company's Board of Directors is responsible for the preparation of the consolidated financial statements in terms of requirements of the Companies Act, 2013 hereinafter referred to as ("the Act") that give a true and fair view of the consolidated financial position, consolidated financial performance and consolidated cash flows of the Group in accordance with the accounting principles generally accepted in India including the Accounting Standards specified under Section 133 of the Act, read with Rule 7 of the Companies (Accounts) Rules, 2014. However, the Management of the Holding Company stated that they are unable to comment on the financial statements, accounting policies and notes on accounts of the two associates namely Sunair Hotels Ltd. and BMS IT institute (P) Ltd. which are in litigation with the Holding Company. The respective Board of Directors of the Group are responsible for maintenance of adequate accounting records in accordance with the provisions of the Act, for safeguarding the assets of the Group and for preventing and detecting frauds and other irregularities: the selection and application of appropriate accounting policies, making judgements and estimates that are reasonable and prudent, and the design, implementation and maintenance of adequate internal financials control, that were operating effectively for ensuring the accuracy and completeness of the accounting records, relevant to the preparation and presentation of the consolidated financial statements that give a true and fair view and are free from material misstatement, whether due to fraud or error, which have been used for the purpose of preparation of the consolidated financial statements by the Directors of the Holding Company, as aforesaid.

#### Auditor's Responsibility

- Our responsibility is to express an opinion on these consolidated financial statements based on our audit.
- 4. While conducting the audit, we have taken into account the provisions of the Act, the accounting and auditing standards and matters which are required to be included in the audit report under the provisions of the Act and Rules made there under.
- 5. We conducted our audit in accordance with the Standards on Auditing specified under Section 143(10) of the Act except in the case of the associates Companies referred above in Para 1. Those Standards require that we comply with ethical requirements and plan and perform the audit to obtain reasonable assurance about whether the consolidated financial statements are free from material misstatement.



- 6. An audit involves performing procedures to obtain audit evidence about the amounts and the disclosures in the consolidated financial statements. The procedures selected depend on the auditor's judgment, including the assessment of the risks of material misstatement of the consolidated financial statements, whether due to fraud or error. In making those risk assessments, the auditor considers internal financial controls relevant to the Holding Company's preparation and presentation of the consolidated financial statements that gives a true and fair view, in order to design audit procedures that are appropriate in the circumstances, on the effectiveness of the entity's internal financial control. An audit also includes evaluating the appropriateness of the accounting policies used and the reasonableness of the accounting estimates made by Holding Company's Board of Directors, as well as evaluating the overall presentation of the consolidated financial statements, except in case of two Associate companies which are in litigation with the Holding Company.
- 7. We wish to clarify that for the purpose of consolidation of the financial statements, we are unable to comment on the financial statements, accounting policies and notes on accounts of the two associate entities namely Sunair Hotels Limited and BMS IT Institute Private Limited on account of statement of management of holding company in the Para of Mangement's Responsibility for the Consolidated Financial Statements referred above.
- 8. We believe that the audit evidence we have obtained is sufficient and appropriate to provide a basis for our audit opinion on the consolidated financial statements but we are unable to comment regarding the audit evidences obtained by the other auditors of two associate companies as referred above.

#### Opinion

9. In our opinion, based on our audit and to the best information and according to the explanations given to us and based on the consideration of the reports of the other auditors, on the financial statements/ consolidated financial statements of the subsidiaries and associate except in the case of two associates namely Sunair Hotels Ltd. and BMS IT institute (P) Ltd., in respect of which we have already expressed our inability to comment, the aforesaid consolidated financial statements give the information required by the Act in the manner so required and give a true and fair view in conformity with the accounting principles generally accepted in India, of the consolidated state of the affairs of the Group as at 31<sup>st</sup> March,2018 and its consolidated Profit and its consolidated cash flows for the year ended on that date.

#### Other Matter

We did not audit the financial statements of all the three associate companies (namely VLS Capital Ltd., Sunair Hotels Ltd., and BMS IT Institute Pvt 1 td ) the financial statements of which have been considered for the limited purpose of consolidation the financial statements of which reflect total assets of Rs. 2,92,07,61,207 as at 31st March 2018, total revenues of Rs.66,23,48,617 and net cash flows amounting to Rs. 10,45,70,294 for the year ended on that date, as considered in the consolidated financial statements. Further we did not audit the financial statements of both the subsidiary companies (namely VLS Securities Ltd., and VLS Asset Management Ltd.) the financial statements of which have been considered for the purpose of consolidation the financial statements of which reflect total assets of Rs. 39,13,12,591 as at 31st March 2018, total revenues of Rs.69,12,08,577 and net cash flows amounting to Rs.(3,19,92,760) for the year ended on that date, as considered in the consolidated financial statements. These financial statements and other financial information have been audited by other auditors whose reports have been furnished to us by the Management and our opinion on consolidated financial statements, in so far as it relates to the amounts and disclosures included in respect of these associates and subsidiaries and our report in terms of sub section 3 and 11 of section 143 of the Act, in so far as it relates to the aforesaid associates and subsidiaries, is based solely on the reports of the other auditors. Our opinion on the consolidated financial statements and on our report

on the Other Legal and Regularity Requirements below, is not modified in respect of the above matters with respect to our reliance on the work done and the reports of the other auditors and the financial statements certified by the Management except in respect of associate companies viz. Sunair Hotels Ltd. and BMS IT Institute (P) Ltd.

#### **REPORT ON OTHER LEGAL AND REGULATORY REQUIREMENTS**

As required by Section 143(3) of the Act, we report that, to the extent applicable, except in the case of two associate companies namely Sunair Hotels Ltd. and BMS IT Institute (P) Ltd.:

- a) We have sought and obtained all the information and explanations which to the best of our knowledge and belief were necessary for the purposes of our audit of the aforesaid consolidated financial statements.
- b) In our opinion, proper books of account as required by law relating to preparation of the aforesaid consolidated financial statements have been

kept by the Company so far as it appears from our examination of those books and reports of the other auditors.

- The Consolidated Balance Sheet, the Consolidated Statement of Profit c) and Loss, and Consolidated Cash Flow Statement dealt with by this Report are in agreement with the relevant books of account maintained for the purpose of preparation of consolidated financial statements.
- In our opinion, the aforesaid consolidated financial statements comply d) with the Accounting Standards specified under Section 133 of the Act, read with Rule 7 of the Companies (Accounts) Rules, 2014
- On the basis of written representations received from the directors of e) the Holding Company as on 31 March, 2018, taken on record by the Board of Directors of the Holding Company and the reports of the statutory Auditors of its subsidiary companies and one of its associate company namely VLS Capital Ltd. incorporated in India, none of the directors of the Holding Company, its subsidiary companies and the associate company incorporated in India is disqualified as on 31 March, 2018, from being appointed as a director in terms of Section 164(2) of the Act.
- With respect to the adequacy of the Internal Financial Controls over the f) Financial Reporting of the company and operating effectiveness of such controls, refer to our Report in Annexure A, which is based on the auditor's report of the Holding Company, the two subsidiary companies and one associate company incorporated in India. Our report express an unmodified opinion on the adequacy and operating effectiveness of the internal financial controls over financial reporting of Holding company, both subsidiary companies and VLS Capital Ltd., as associate company incorporated in India. We are unable to comment on the Internal Financial Control over Financial Reporting of two Associate Companies as defined under the Companies Act, 2013 as the Holding Company is in litigation with these two associate companies namely Sunair Hotels Ltd. and BMS IT Institute (P) Ltd.
- With respect to the other matters to be included in the Auditor's Report g) in accordance with Rule 11 of the Companies (Audit and Auditors) Rules, 2014, in our opinion and to the best of our knowledge and belief and according to the information and explanations given to us:
  - After coming into effect of the Companies Act 2013, the definition of "Associate" covers a Company or Companies in which Holding Company holds not less than 20% of the Total Share Capital of that company or those companies irrespective of whether they are in the same group or not. Hence, Sunair Hotels Ltd. and BMS IT Institute (P) Ltd which are presently not in the same group, have been considered as Associate for the limited purpose of consolidating financial statements of the Holding Company. Even though the Holding company is in litigation with these two associate companies, in the opinion of Holding Company, there is no adverse impact of such litigation on investments/advances made by it in these two associates as the amount realizable from the said investments/advances would not be less than the amount stated in the Holding Company's own financial statements.
  - The Group has made provisions as at  $31^{st}$  March, 2018, as required ii. under the applicable law or accounting standards, for foreseeable losses, if any, on long term contracts including derivative contracts. We are unable to comment on the provisions for foreseeable losses on long term contracts including derivative contracts in case of Associate Companies as defined under the Companies Act, 2013 as the Company is in litigation with two of these associate companies namely Sunair Hotels Ltd. and BMS IT Institute (P) Ltd.
  - There were no amounts, which were required to be transferred, to iii the Investors Education and Protection Fund by the Holding Company, its subsidiary companies and associate company namely VLS Capital Ltd., incorporated in India. We are unable to comment on the same in case of two Associate Companies as defined under the Companies Act, 2013 namely Sunair Hotels Ltd. and BMS IT Institute (P) Ltd. as the Company is in litigation with these two associate companies.

It is stated that Group consists only of Holding Company, its Subsidiary Companies and one of its associate company namely VLS Capital Ltd. because two associate companies Sunair Hotels Ltd. and BMS IT Institute (P) Ltd. are in litigation with the Holding Company. Hence these two associate companies are not considered as "Group" except for the limited purpose of consolidation of financial statements

> For M.L. PURI & CO. **Chartered Accountants** Firm's registration number: 002312N

Place: New Delhi Date: 17th May, 2018

CA M.L. PURI Partner Membership No. 009198



#### Annexure - A to the Auditors' Report

#### Report on the Internal Financial Controls under Clause (i) of Sub-section 3 of Section 143 of the Companies Act, 2013 ("the Act")

In conjunction with our audit of the consolidated financial statements of the Company as of and for the year ended 31st March 2018, we have audited the internal financial controls over financial reporting of VLS Finance Limited ("the Holding Company") as on that date. We wish to state that, we have not audited any of the three associate companies namely VLS Capital Ltd., Sunair Hotels Ltd. and BMS IT Institute Pvt. Ltd. and the two subsidiary companies namely VLS Securities Ltd and VLS Asset Management Ltd., the financial statements of which have been considered for the purpose of consolidation. Further for the two associate Companies namely Sunair Hotels Ltd. and BMS IT Institute Private Ltd. of the group, which have been audited by the other auditors, we have taken the figures from their financial statements for the period ended 31.03.2017 and 31.03.2015 respectively and for the VLS Capital Ltd., we have taken the figures from its financial statements for the period ended 31.03.2018. However, the Management of the Holding Company stated that they are unable to comment on the financial statements, accounting policies and notes on accounts of the two associates namely Sunair Hotels Ltd. and BMS IT institute (P) Ltd. which are in litigation with the Holding Company. Due to this we are unable to comment or report on the Internal Financial Control under Clause (i) of Sub-section 3 of Section 143 of the Companies Act, 2013 ("the Act") of these two associates.

#### Management's Responsibility for Internal Financial Controls

The respective Board of Directors of the Holding Company and its subsidiary companies, which are companies incorporated in India, are responsible for establishing and maintaining internal financial controls based on the internal control over financial reporting criteria established by the Company considering the essential components of internal control stated in the Guidance Note on Audit of Internal Financial Controls over Financial Reporting issued by the Institute of Chartered Accountants of India ("ICAI'). These responsibilities include the design, implementation and maintenance of adequate internal financial controls that were operating effectively for ensuring the orderly and efficient conduct of its business, including adherence to company's policies, the safeguarding of its assets, the prevention and detection of frauds and errors, the accuracy and completeness of the accounting records, and the timely preparation of reliable financial information, as required under the Companies Act, 2013. However, the Management is not taking any responsibility of Internal Financial Control of two Associate Companies as mentioned above due to litigation with these two Associate Companies.

#### Auditors' Responsibility

Our responsibility is to express an opinion on the Company's internal financial controls over financial reporting based on our audit. We conducted our audit in accordance with the Guidance Note on Audit of Internal Financial Controls over Financial Reporting (the "Guidance Note") issued by ICAI and the Standards on Auditing, issued by ICAI and deemed to be prescribed under section 143(10) of the Companies Act, 2013, to the extent applicable to an audit of internal financial controls, both issued by the Institute of Chartered Accountants of India. Those Standards and the Guidance Note require that we comply with ethical requirements and plan and perform the audit to obtain reasonable assurance about whether adequate internal financial controls over financial reporting was established and maintained and if such controls operated effectively in all material respects.

Our audit involves performing procedures to obtain audit evidence about the adequacy of the internal financial controls system over financial reporting and their operating effectiveness. Our audit of internal financial controls over financial reporting included obtaining an understanding of internal financial controls over financial reporting, assessing the risk that a material weakness exists, and testing and evaluating the design and operating effectiveness of internal control based on the assessed risk. The procedures selected depend on the auditor's judgment, including the assessment of the risks of material misstatement of the financial statements, whether due to fraud or error.

We believe that the audit evidence we have obtained and the audit evidence obtained by the other auditors in terms of their reports referred to in the 'other matters' paragraph below, is sufficient and appropriate to provide a basis for our audit opinion on the Company's internal financial controls system over financial reporting in case of Holding Company, two subsidiary companies and one associate company namely VLS Capital Ltd. However, management is not taking any responsibility regarding internal financial control under Clause (i) of Sub-section 3 of Section 143 of the Companies Act, 2013 ("the Act") in case of two associate companies as mentioned above because litigation is going on between the Company and two of these Associate companies as defined under the Companies Act, 2013.

### Meaning of Internal Financial Controls over Financial Reporting

A company's internal financial control over financial reporting is a process designed to provide reasonable assurance regarding the reliability of financial reporting and the preparation of financial statements for external purposes in accordance with generally accepted accounting principles. A company's

internal financial control over financial reporting includes those policies and procedures that:

- pertain to the maintenance of records that, in reasonable detail, accurately and fairly reflect the transactions and dispositions of the assets of the company;
- (2) provide reasonable assurance that transactions are recorded as necessary to permit preparation of financial statements in accordance with generally accepted accounting principles, and that receipts and expenditures of the company are being made only in accordance with authorizations of management and directors of the Company; and
- (3) provide reasonable assurance regarding prevention or timely detection of unauthorized acquisition, use, or disposition of the company's assets that could have a material effect on the financial statements.

# Inherent Limitations of Internal Financial Controls Over Financial Reporting

Because of the inherent limitations of internal financial controls over financial reporting, including the possibility of collusion or improper management override of controls, material misstatements due to error or fraud may occur and not be detected. Also, projections of any evaluation of the internal financial controls over financial reporting to future periods are subject to the risk that the internal financial control over financial reporting may become inadequate because of changes in conditions, or that the degree of compliance with the policies or procedures may deteriorate.

# Opinion

In our opinion, the Holding Company, two subsidiary companies and one associate company namely VLS Capital Ltd which are companies incorporated



in India, have, in all material respects, an adequate internal financial controls system over financial reporting and such internal financial controls over financial reporting were operating effectively as at 31 March 2018, based on the internal control over financial reporting criteria established by the Company considering the essential components of internal control stated in the Guidance Note on Audit of Internal Financial Controls over Financial Reporting issued by the ICAI. Regarding other two associate companies namely Sunair Hotels Ltd. and BMS IT Institute Private Ltd, we are unable to comment or report on internal financial cover financial reporting for the reason as stated above. **Other Matters** 

Our aforesaid reports under Section 143(3)(i) of the Act are on the adequacy and operating effectiveness of the internal financial controls over financial reporting in so far as it relates to Holding company, two subsidiary companies and one associate company namely VLS Capital Ltd, which are companies incorporated in India. We are unable to comment on the adequacy and operative effectiveness controls over financial reporting of the two associate Companies namely Sunair Hotels Ltd. and BMS IT Institute Private Ltd for the reasons already stated above.

For M.L. PURI & CO. Chartered Accountants Firm's registration number: 002312N

CA M.L. PURI

Place: New Delhi Date: 17<sup>th</sup> May, 2018 Partner Membership No. 009198

(Amount in Punees)

### CONSOLIDATED BALANCE SHEET AS AT 31st March, 2018

	Particulars		Note No.	As at 31st March, 2018	As at 31st March, 2017
I.	EQUITY AND LIABILITES				
(1)	Shareholders' Funds				
	(a) Share Capital		2	38,78,42,420	38,78,42,420
	(b) Reserves & Surplus		3	263,84,18,211	243,34,38,092
(2)	Minority Interests				
	(a) Share Capital			10,06,000	10,06,000
	(b) Reserves & Surplus				
	- Opening			24,966	33,096
	- Add: For the year			1,49,814	(8,130)
				1,74,780	24,966
(3)	Non-current liabilites				
	Long Term Provisions		4	39,77,07,433	33,54,77,394
(4)	Current liabilites				
	(a) Trade payables		5	4,46,09,588	2,34,96,709
	(b) Other Current Liabilities		6	30,76,578	20,28,601
	(c) Short Term Provisions		7	4,73,88,234	4,72,95,486
		Total		352,02,23,244	323,06,09,668
II.	ASSETS				
(1)	Non-current assets				
	(a) Fixed Assets				
	- Tangible Assets		8	9,53,66,228	10,07,36,767
	- Intangible Assets		8	1,24,657	1,89,366
	- Work-in-Progress			2,14,91,536	1,72,500
	(b) Non-current Investments		9	296,17,89,579	273,29,51,240
	(c) Deferred tax assets (Net)		10	1,33,41,562	1,39,90,659
	(d) Long-term loans and advances		11	14,43,03,143	14,47,83,072
(2)					
	(a) Inventories- Share stock-in-trade		12	8,70,00,004	4,96,23,658
	(b) Trade receivables		13	0	1,23,84,970
	(c) Cash and cash equivalents		14	5,26,29,691	8,96,72,452
	(d) Short-term loans and advances		15	11,93,02,169	6,26,05,379
	(e) Other current assets		16	2,48,74,675	2,34,99,605
		Total		352,02,23,244	323,06,09,668
Sia	nificant Accounting Policies and Notes forming part of accounts		1 to 23		

As per our report of even date.

For M.L. PURI & CO. Chartered Accountants Firm's Registration Number: 002312N M.L. PURI Partner Membership No. 009198 May 17<sup>th</sup>, 2018 New Delhi For and behalf of the Board

S.K.Agarwal Managing Director DIN : 00106763 M.P. Mehrotra Executive Vice-Chairman DIN : 00016768

K.K.Soni Director-Finance & CFO DIN : 00106037 H.Consul Company Secretary M. No : A-11183



CONSOLIDATED STATEMENT OF PROFIT & LOSS FOR THE YEAR ENDED 31st March, 2018 (Amount in				
	Note No	For the year ended 31st March, 2018	For the year ended 31st March, 2017	
I Revenue from operations	17	2162,27,18,962	2693,56,59,945	
II Other Income	18	5,84,15,590	6,98,15,084	
III Total Revenue ( I+II) IV Expenses		2168,11,34,552	2700,54,75,029	
Purchase of Shares/Securities/Commodities		2124,41,72,195	2619,48,59,560	
Change in stock of shares	19	(3,73,76,346)	(6,06,751)	
Employee benefits expenses	20	3,77,60,687	2,89,38,596	
Finance cost	21	1,11,468	27,69,538	
Depreciation and Amortisation expenses	8	61,44,781	37,13,247	
Administrative & Other Expenses	22	7,47,17,707	8,40,76,977	
Total Expenses		2132,55,30,492	2631,37,51,167	
V. Profit before exceptional and extraordinary items and tax (III-IV)		35,56,04,060	69,17,23,862	
VI. Exceptional items Provision for Diminuation in value of assets (net)		6,00,00,000	11,50,00,000	
VII. Profit before extraordinary items and tax (V-VI)		29,56,04,060	57,67,23,862	
VIII Extraordinary items		0	0	
IX. Profit before tax (VII-VIII) X. Less: Tax Expenses		29,56,04,060	57,67,23,862	
Current Tax /MAT		4,36,06,256	12,24,66,110	
Tax adjustments for earlier years		(3,90,334)	1,16,50,000	
Deferred Tax		6,49,097	7,52,286	
XI. Profit before Minority interest share of P/L (IX-X) Less: Minority Interest share on Profit		25,17,39,041 1,49,814	44,18,55,466 (8,130)	
		1 - 1 -	44,18,63,596	
X Profit for the year EARNING PER SHARE		25,15,89,227	44,18,03,590	
Basic Earning per Share (Rs.)		6.51	11.43	
Diluted Earning per Share (Rs.)		6.51	11.43	
Face Value per Share (Rs.)		10.00	10.00	
Significant Accounting Policies and Notes forming part of accounts	1 to 23			

As per our report of even date.

For and behalf of the Board For MI PURI & CO S.K.Agarwal M.P. Mehrotra Chartered Accountants Firm's Registration Number: 002312N Managing Director Executive Vice-Chairman M.L. PURI DIN: 00106763 DIN: 00016768 Partner Membership No. 009198 K.K.Soni H.Consul May 17th, 2018 Director-Finance & CFO Company Secretary New Delhi DIN: 00106037 M. No : A-11183

### NOTES FORMING PART OF CONSOLIDATED FINANCIAL STATEMENT for the year ended 31st March, 2018.

### HOLDING COMPANY OVERVIEW (VLS FINANCE LIMITED)

The Holding company is a public limited company registered under the Companies Act, 1956 and is listed on the National Stock Exchange (NSE), Bombay Stock Exchange (BSE), Calcutta Stock Exchange and Madras Stock Exchange. The Holding Company had applied for membership of Bombay Stock Exchange (BSE) during the year under review and the same has been approved by BSE vide letter dated 14/05/2014 and SEBI Registration Certificate bearing Regn No. INZ010013530 in connection thereto is received by the company vide letter dated 8th October, 2014.

#### SIGNIFICANT ACCOUNTING POLICIES OF CONSOLIDATED I. FINANCIAL STATEMNTS

#### PRINCIPLES OF CONSOLIDATION Α.

The financial statements relate to VLS Finance Ltd. (the Company), its subsidiary and associate companies. The consolidated financial statements have been prepared on the following basis:

- The financial statement of the Company and its subsidiary a) companies have been combined on a line by line basis by adding together the book value of like items of assets, liabilities, income and expenditures after fully eliminating intra-group balances and intra-group transactions resulting in unrealized profits or losses. The results of Associate Companies as defined in Companies Act. 2013 have been consolidated as per AS 23.
- The consolidated financial statements have been prepared using b) uniform accounting policies for like transactions and other events in similar circumstances and are presented to the extent possible, in the same manner as the company's separate financial statements.

- Minority interest's share of net profit/loss of consolidated c) subsidiaries for the year identified and adjusted against the income of the group in order to arrive at net income attributable to the shareholders of the Company.
- Minority interest's share of net assets of consolidated subsidiaries d) is identified and presented in the consolidated Balance Sheet separate from liabilities and the equity of the company's shareholders.

## B. OTHER SIGNIFICANT ACCOUNTING POLICIES

- 1 These are set out under significant accounting policies of the financial statements of the Company, its subsidiaries namely VLS Securities Ltd., VLS Asset Management Ltd., and associates namely VLS Capital Ltd., Sunair Hotels Ltd. and BMS IT Institute Pvt. Ltd.
- After coming into effect of the Companies Act, 2013, the definition 2 of "Associate" covers a Company or Companies in which the Company holds not less than 20% of the Total Share Capital of that company or those companies irrespective of whether they are in the same group or not. Hence, though Sunair Hotels Ltd. and BMS IT Institute Pvt. Ltd are presently not in the same group still AS 23 has been followed for the limited purpose of Consolidation of annual accounts of these Companies. However, as regards the notes on account and significant accounting policies related to these companies are concerned, the Company has not considered the same because the company is in litigation with these companies. In the opinion of the Company, there is no adverse impact of such litigation on investments/advances made by the company in these associates and the amount realizable from the said investments/ advances would not be less than the amount stated in the Company's own financial statements

# CONSOLIDATED NOTES FORMING PART OF FINANCIAL STATEMENTS (Contd..)

	(	Amount in Rupees)
	As at 31st March, 2018	As at 31st March, 2017
2. SHARE CAPITAL		
AUTHORISED CAPITAL		
15,00,00,000 Equity Shares of Rs.10/- each	150,00,00,000	150,00,00,000
(Previous year 15,00,00,000 Equity shares of Rs.10/-each)		
ISSUED CAPITAL		
3,91,29,517 Equity Shares of Rs.10/- each	39,12,95,170	39,12,95,170
(Previous year 3,91,29,517 Equity shares		
of Rs.10/-each) Less : 11,32,983 Equity Shares of Rs. 10/- each issued	0	0
as fully paid-up for cash bought back on 11/02/2014	Ŭ	Ŭ
	39,12,95,170	39,12,95,170
(4,02,62,500 less 11,32,983 Equity Shares of		
Rs.10/-each issued as fully paid up for cash bought back on 11/02/2014)		
SUBSCRIBED & PAID-UP CAPITAL		
3,86,62,017 Equity Shares of Rs.10/- each	38,66,20,170	38,66,20,170
fully paid up for cash	,,,	,,,,
(Previous year 3,86,62,017 Equity Shares of Rs.10/- each)		
Less : 11,32,983 Equity Shares of Rs. 10/- each	0	0
fully paid-up for cash bought back on 11/02/2014		
	38,66,20,170	38,66,20,170
Add : Amount forfeited on 4,67,500 equity shares (Previous year 4,67,500 equity shares)	5 12,22,250	12,22,250
	38,78,42,420	38,78,42,420
(Of the above, 3,31,62,500 equity shares, fully pa up have been issued as bonus shares by way of	aid	

capitalisation of share premium)

(11,32,983 Equity Shares of Rs.10/-each

fully paid up for cash bought back on 11/02/2014)

(a) Reconciliation of Number of Shares at the beginning and at the end of the reporting period

	As at	31/03/2018	As at 31/03/2017		
	Number	In Rupees	Number	In Rupees	
Equity Shares at the beginning of the year	3,86,62,017	38,66,20,170	3,86,62,017	38,66,20,170	
Equity Shares at the end of the year	3,86,62,017	38,66,20,170	3,86,62,017	38,66,20,170	

(b) List of shareholders holding more than 5% of the total number of shares issued by the Company

Name of Shareholder	As at 31st Mar	ch, 2018	As at 31st March, 201		
	No. of	% of	No. of	% of	
	Shares held	Holding	shares held	Holding	
VLS Capital Limited	1.33.36.538	34.50	1.33.36.538	34.50	

The Company has issued only one class of equity shares having a par value of Rs.10/per share. Each holder of Equity Share is entitled to one vote per share. The Company declares dividends in Indian Rupees. The dividend, whenever, proposed by the Board of Directors is subject to the approval of the shareholders at the Annual General Meeting.

# 8 FIXED ASSETS

<u>8</u> F	IXED ASSETS									(Amo	unt in Rupees)
			GRO	SS BLOCK	OCK DEPRECIATION AND AMORTIZATION NET BLOCK			LOCK			
SI. No	Description	Cost As at 01.04.2017	Additions during the year	Sales/ Adjust- ments	Cost As at 31-03-2018	Upto 31.03.2017	For the year	Sales/ Adjust ments	Upto 31-03-2018	As at 31-03-2018	As at 31.03.2017
	TANGIBLE ASSETS										
1	Assets for own use:										
А	Buildings	11,10,96,285		0	11,10,96,285	1,38,39,797	47,33,409	0	1,85,73,206	9,25,23,079	9,72,56,488
В	Temporary Structures	6,88,735		0	6,88,735	6,88,734		0	6,88,734	1	1
С	Vehicles	77,57,359		0	77,57,359	57,59,006	6,25,114	0	63,84,120	13,73,239	19,98,353
D	Office Equipments	22,62,113	2,96,809	0	25,58,922	17,36,131	2,93,501	0	20,29,632	5,29,290	5,25,982
Е	Furniture & Fixtures	13,51,141		0	13,51,141	10,96,025	61,411	0	11,57,436	1,93,705	2,55,116
F	Air Conditioners	14,81,287	34,685	0	15,15,972	11,47,614	1,01,777	0	12,49,391	2,66,581	3,33,673
G	Computers	59,01,325	3,56,239	0	62,57,564	56,67,964	2,43,060	0	59,11,024	3,46,540	2,33,361
н	Electrical Installations	2,44,954		0	2,44,954	2,32,706	0	0	2,32,706	12,248	12,248
Т	Generator	4,30,905		0	4,30,905	4,09,360	0	0	4,09,360	21,545	21,545
2	Assets on Lease	120,66,66,568	0	0	120,66,66,568	120,65,66,568	0	0	120,65,66,568	1,00,000	1,00,000
		133,78,80,672	6,87,733	0	133,85,68,405	123,71,43,905	60,58,272	0	124,32,02,177	9,53,66,228	10,07,36,767
	INTANGIBLE ASSETS										
	Computer Software	10,58,636	21,800	0	10,80,436	8,69,270	86,509	0	9,55,779	1,24,657	1,89,366
	Grand Total	133,89,39,308	7,09,533	0	133,96,48,841	123,80,13,175	61,44,781	0	124,41,57,956	9,54,90,885	10,09,26,133
	Previous Year	124,51,35,261	9,38,04,047	0	133,89,39,308	123,42,99,928	37,13,247	0	123,80,13,175	10,09,26,133	1,08,35,333

# VLS FINANCE LTD.

(Amount In Rupees)

		31s	As at t March, 2018	As at 31st March,2017
;	RESERVES & SURPLUS			
	a) GENERAL RESERVE As per last Balance Sheet		28,78,44,594	28,78,44,594
	Total b) SECURITY PREMIUM RESERVE ACCOUNT	i (a)	28,78,44,594	28,78,44,594
	As per last Balance Sheet		100,52,27,243	100,52,27,243
	Total	l (b)	100,52,27,243	100,52,27,243
	Of the above amount of Rs.100,52,27,243/-, an amount of			
	Rs.4,74,33,750 is relating to share premium received on forfeited		es.	
	(Rs. 50,98,424/- adjusted against Premium @ Rs.4.50/-per share on 11,32,983 Equity Shares bought back on 11/02/2014)	re		
	c) CAPITAL REDEMPTION RESERVE ACCOUNT			
	As per Last Balance Sheet		1,20,12,718	1,20,12,718
	Total	l (c)	1,20,12,718	1,20,12,718
	(De 1 10 00 000) transformed from Overlag in the Obstan		Deeft & Lease terms	
	(Rs. 1,13,29,830/- transferred from Surplus in the Statem 11,32,983 Equity Shares of Rs.10/- each fully paid-up for			
		ouon	bought buok off fi	,02.2011)
	d) SURPLUS IN STATEMENT OF PROFIT AND LOSS Opening Balance		112,83,53,537	73,30,22,635
	Add : Transfer from statement of Profit and Loss		25,15,89,227	44,18,63,596
	Less : Proposed Dividend on Equity (Rs.1/- per Equity	/ Shar		3,86,62,017
	Less : Distribution tax on Equity Dividend	onai	79,47,091	78,70,677
	Closing Balance Total	l (d)	133,33,33,656	112,83,53,537
	Grand Total (a) to		263,84,18,211	243,34,38,092
		()	200,01,10,211	210,01,00,002
ŀ	Long-Term provisions			
	(a) Provision for Employee benefits		57,07,433	34,77,394
	(b) Provision for diminution in value of assets		39,20,00,000	33,20,00,000
	Total (a+	+b)	39,77,07,433	33,54,77,394
5	Trade payables			
	(a) Micro, Small and Medium Enterprises		0	0
	(b) Payable to Share Borkers		69,01,749	0
	(c) Other trade payables		3,77,07,839	2,34,96,709
	Total (a+b-	+c)	4,46,09,588	2,34,96,709
;	Other current liabilites			
	(a) Statutory liabilites		30,76,578	20,28,601
		otal	30,76,578	20,28,601
		Juli		20,20,001
	Short-Term provisions			
,	(a) Provision for Employee benefits		7,79,126	7,62,792
,	(a) Frovision for Employee benefits		0 00 00 047	3,86,62,017
,	(b) Proposed Dividend-Equity		3,86,62,017	3,00,02,017
,	<ul><li>(b) Proposed Dividend-Equity</li><li>(c) Provision for Distribution tax on</li></ul>			
,	(b) Proposed Dividend-Equity		79,47,091 4,73,88,234	78,70,677



# CONSOLIDATED NOTES FORMING PART OF FINANCIAL STATEMENTS (Contd.)

9. NON-CURRENT INVESTMENTS (at cost)

9. NON-CURRENT INVESTMEN	RENT INVESTMENTS (at cost) QUANTITY			AMOU	NT (In Rs.)						
		QUAN	ΓΙΤΥ	AMOUN	T (In Rs.)	PARTICULARS	FACE VALUE	AS AT 1.03.2018	AS AT	AS AT 31.03.2018	AS AT
PARTICULARS	FACE	AS AT 31.03.2018	AS AT 31.03.2017	AS AT 31.03.2018	AS AT 31.03.2017	NETWORK 18 MEDIA & INVESTMENTS LTD.	VALUE 5	35,000	31.03.2017	17,06,841	31.03.2017
A. IN EQUITY SHARES	VALUE	31.03.2010	31.03.2017	31.03.2010	31.03.2017	ORRISA SPONGE LTD	5 10	2,936	2,936	16,13,828	16,13,828
1. Un-quoted & Fully Paid						OIL INDIA LTD (+)	10 5	6 06 102	16,000 0	04 22 500	53,40,960
Indhradhan Agro Ltd.	10	1,50,000	1,50,000	15,00,000	15,00,000	PARSVNATH DEVELOPERS LTD PILANI INVESTMENT & IND CO LTD	5 10	6,06,103 0	605	94,32,509 0	8,12,599
Invest India Economic Foundation Private Ltd. Sunair Hotels Ltd. (#)	10 10	2,000 95,94,824	2,000 95,94,824	20,000 43,61,09,002	20,000 42,74,89,565	PUNJAB WIRELIESS SYSTEMS LTD	10	500	500	1	1
VLS Capital Ltd (#)	10	88,20,833	88,20,833	36,28,22,134	31,31,27,915	PRAKASH INDUSTRIES LTD. PNC INFRATECH LTD.	10 10	15,000 15,000	0	26,55,444 23,75,033	0
Dewdrop Career Solutions Private Ltd	10	10,000	10,000	12,50,000	12,50,000	POWER GRID CORPORATION OF INDIA LTD.	10	15,000	0	29,47,236	Ő
MPL Enterprises Ltd (*) Runeecha Textiles Ltd	10 10	5,482 3,57,600	5,482 3,57,600	17,88,000	0 17,88,000	RELAXO FOOTWEAR LTD (+)	1	1,44,36,791	1,44,36,791	11,87,77,837	11,82,63,143
BMS IT Institute Private Ltd (#)	10	56,00,000	56,00,000	24,92,00,000	24,92,00,000	RELIANCE INDUSTRIES LTD RELIGARE ENTERPRISES LTD	10 10	0	3,400 2,50,000	0	33,56,459 5,39,25,181
		SUB-	TOTAL (A-1)	105,26,89,136	99,43,75,480	RASHTRIYA CHEMICAL & FERTILIZERS LTD.	10	1,00,000	0	1,01,77,171	0
2. Quoted & Fully Paid						SHILPI CABLE TECH LTD (+) SHIPPING CORPORATION OF INDIA LTD	10 10	0	11,67,295 1,91,000	0	4,40,23,621 1,13,31,082
ICDS Ltd (*) KASHIPUR SUGAR MILLS LTD	10 10	21,929 89,767	21,929 89,767	0 7,99,032	0 7,99,032	STEL HOLDINGS LTD	10	2,90,259	2,90,259	85,38,293	85,38,293
31 INFOTECH LTD.	10	2,00,000	03,707	11,60,155	1,55,052	SUMIT SECURITIES LTD SURYA ROSHNI LTD	10 10	1,81,561 8,02,000	1,81,561 9,52,500	4,51,33,451 8,92,44,620	4,51,33,451 10,52,51,250
ARTSON ENGINEERING LTD	1	0	4,104	0	1,00,376	SREE RAYALASEEMA ALKALIES & ALLIED CHEMICALS LTD	10	0,02,000	1,04,901	0,52,44,020	18,10,465
ACCELYA KALE SOLUTIONS LTD AMBIKA COTTON MILLS LTD	10 10	2,75,218 1,00,000	2,82,418 1,00,000	11,61,72,330 4,55,67,080	11,81,68,776 4,55,67,080	SHRIRAM TRANSPORT FINANCE CO LTD	10	0	7,250	0	59,76,789
ASHAPURAINTIMATES FASHION LTD	. 10	1,03,868	1,00,000	4,33,07,000	4,55,67,000	SANGHI INDUSTRIES LTD STATE BANK OF INDIA	10 1	0 42,000	4,29,756 20,000	0 1,15,47,949	2,57,90,841 49,85,184
ASHOKLEYLAND LTD.	1	25,000	0	30,12,791	0	STATE BANK OF TRAVANCORE	10	42,000	81,216	0	4,70,54,082
ALLCARGO LOGISTICS LTD. BANK OF BARODA	2 2	15,500 5	0 10	23,86,094 251	0 502	STATE BANK OF BIKENER & JAIPUR	10 10	0	3,216	0	23,70,727
BALASORE ALLOYS LTD	5	0	3,00,000	201	55,65,000	STATE BANK OF MYSORE SJVN LTD	10	0	636 50,000	0	3,70,584 15,74,057
BOMBAY BURMAH TRADING CORPORATION LTD	2	25,000	25,000	1,62,90,962	97,79,869	SURANA INDUSTRIES LTD	10	4,50,000	4,50,000	18,00,000	18,00,000
BHARAT PETROLEUM CORP LTD (+) BEML LTD	10 10	40,350	26,900 3,000	3,24,648	3,24,648 27,55,329	STEEL AUTHORITY OF INDIA LTD. SHREE PUSHKAR CHEMICALS & FERTILIZER LTD.	10 10	60,000 27,960	0	47,35,063 69,12,487	0
BHARAT FORGE LTD.	2	7,900	3,000	1,24,100	27,55,529	SINTEX PLASTICS TECHNOLOGY LTD.	1	20,000	0	13,15,112	0
CANTABIL RETAIL INDIA LTD.	10	1,75,000	0	2,15,83,020	0	SUN PHARMACEUTICALS INDUSTRIES LTD. SOMI CONVEYOR BELTINGS LTD.	1 10	10,000 40,000	0	54,39,464 19,26,772	0
CENTRAL BANK OF INDIA LTD CHOLAMANDALAM INVEST & FINANCE CO LTD	10 10	0	13,500 2,600	0	13,78,802 23,28,759	SOM DISTILLERIES & BREWERIES LTD.	10	5,000	0	12,92,580	0
COAL INDIA LTD	10	0	2,000	0	66,27,917	TATA STEEL LTD	10	5,933	300	39,50,010	2,05,413
CONTAINER CORP OF INDIA LTD	10	0	3,100	0	39,33,915	TORRENT POWER LTD. TECHNOCRAFT INDUSTRIES (INDIA) LTD	10 10	30,000 3,80,424	3,87,424	81,28,834 7,13,30,514	0 7,27,12,518
COX & KINGS LTD. CAPITAL FIRST LTD	5 10	20,000 5,000	0	54,38,655 31,86,001	0	THOMAS SCOTT (INDIA) LTD.	10	5,477	0,01,424	1,05,555	0
DCB BANK LTD.	10	19,000	0	33,06,979	0	TRIDENT LTD.	10 1	20,000	0	15,65,862	0
DHANLAXMI BANK LTD	10	0	37,000	0	8,29,195	TRIVENI TURBINE LTD. THE SOUTH INDIAN BANK LTD	1	20,000 2,00,000	0	26,34,651 48,15,291	0
D PHARMA LTD EQUITAS HOLDING LTD	10 10	200	200 5,000	1	1 7,15,666	UFLEX LTD	10	0	1,400	0	1,68,701
ENGINEERS INDIA LTD (+)	5	0	1,46,000	0	50,97,433	TCI INDUSTRIES LTD UNIPLY INDUSTRIES LTD.	10 10	9,544 10.000	9,699 0	5,71,947 34,36,251	5,76,607
FEDERAL BANK LTD.	2	65,000	0	71,79,186	0	UJAAS ENERGY LTD.	1	2,75,000	0	45,36,524	Ő
FIRST SOURCE LTD. FORTIS HEALTHCARE LTD.	10 10	25,000 59,500	0	11,94,720 74,46,685	0	VASCON ENGINEERS LTD. VISAKA INDUSTRIES LTD	10 10	10,000 16,069	0 38,478	3,93,605	0 53,46,518
GUJARAT HOTELS LTD	10	2,500	5,134	1,23,884	2,71,813	AYM SYNTEX LTD	10	10,009	48,260	54,70,941 0	18,41,464
GRANULES INDIA LTD	1	4,34,388	5,00,000	4,42,62,618	4,86,76,630	WELSPUN ENTERPRISES LTD.	10	20,000	0	33,05,173	0
GAIL INDIA LTD (+) GIC HOUSING FINANCE LTD	10 10	0 50,000	22,666	0 1,80,76,783	72,76,605	UTI MASTER PLUS 91	0	200	200	3,252	3,252
GMR INFRASTRUCTURE LTD	1	1,25,000	0	22,14,934	Ő	A3. IN PREFERENCE SHARES		SUB	-TOTAL (A-2)	122,90,62,610	129,12,01,779
HCL TECHNOLOGIES LTD (+)	2	41,946	66,500	4,37,138	4,37,138	Quoted & Fully Paid					
HINDALCO INDUSTRIES LTD HINDUSTAN PETROLEUM CORP LTD (+)	1 10	15,000 2,69,325	18,000 2,21,250	34,49,182 3,88,901	28,30,666 3,88,901	VEDANTA LIMITED	10	6,86,000	0	68,60,000	0
HINDUSTAN UNILEVER LTD	10	15,000	12,500	1,65,72,876	1,11,27,386	(7.5 % redeemmable preference share Quoted & Partly Paid	s)				
HITECH CORPORATION LTD.	10	36,000	0	63,53,044	0	TATA STEEL LIMITED	2.504	500	0	77,000	0
HATSUN AGRO PRODUCTED LTD. HIMADRI SPECIALITY CHEMICAL LTD	1	10,000 20,000	0	75,30,303 29,46,237	0			SUB	-TOTAL (A-3)	69,37,000	0
INFOSYS LTD (+)	5	2,45,099	2,79,000	10,39,211	10,39,211	B. UNITS & BONDS					
ITC LTD (+)	1	20,000	13,250	54,28,671	32,00,348	Quoted & Fully Paid					
IFGL REFRACTORIES LTD INFINITE COMPUTER SOLUTIONS (INDIA) LTD	10 10	77,541 0	77,541 1,52,895	1,14,59,516 0	1,14,59,516 2,89,12,846	Unquoted & Fully Paid-up SRGP CORPORATION LIMITED	100	3,50,000	0	3,50,00,000	0
IDBI BANK LTD	10	0 0	33,866	0	23,11,861	(18% Secured and Non convertible)		0,000,000	Ů	0,00,000,000	, i i i i i i i i i i i i i i i i i i i
IDFC LTD	10	20,000	65,000	11,01,794	32,75,892			SUB	-TOTAL (B)	3,50,00,000	0
IDFC BANK LTD ICICI PRUDENTIAL LIFE INSURANCE LTD	10 10	0 20,000	57,000 18,000	0 69,41,985	38,78,811 55,22,069	C. IN UNITS & BONDS					
INDIA GRID TRUST	100	5,103	0	4,88,687	00,22,000	Quoted & Fully Paid-up	1 000	16,507	16 507	1 70 16 120	1 70 16 120
INDIAN HOTELS LTD.	1	22,000	0		0	- IRFC (NO) - NHAI (NA)	1,000 1,000	2,81,528	16,507 2,81,528	1,72,16,130 29,64,21,357	1,72,16,130 29,82,76,243
IRB INVIT FUND INDIABULLS REAL ESTATE LTD.	102 2	5,000 1,000	0	4,69,454 2,18,186	0 0	- NHAI (NE)	1,000	85,378	85,378	8,97,87,199	8,97,87,199
JAIN IRRIGATION SYSTEMS LTD.	2	42,000	0	49,30,271	0			SUB-T	TOTAL (C)	40,34,24,686	40,52,79,572
JAIPRAKASH ASSOCIATES LTD.	2	6,00,000	0	1,31,75,734	0	D. IN INVESTMENT FUND/MUTUAL FUNDS/PMS Unquoted & Fully Paid-up					
JAYPEE INFRATECH LTD JAIPRAKASH POWER VENTURES LTD	10 10	1,20,000 5,00,000	0	11,91,504 25,77,833	0	UNITS IN ICICI PRUDENTIAL REAL ESTATE AIF -II		149182.176	149185.176	1,50,00,000	1,50,00,000
JK TYRE & INDUSTRIES LTD	2	7,00,000	8,90,000	6,00,60,000	7,63,62,000	UNITS IN IIFL REAL ESTATE FUND(DOMESTIC SERIES 3		1926893.655	1926893.655	1,82,44,385	2,00,00,000
L&T FINANCE HOLDING LTD	10	20,000	10,000	27,74,654	8,82,010	BARODA PIONEER BALANCE FUND-PLAN B (DIV) EDELWEISS CROSSOVER OPPORTUNITIES FUND-CLASS A1		966701.366 770508.677	0.000 0.000	2,00,00,000 80,00,000	0
LARSEN & TOUBRO Ltd. LUPIN	2 2	10,000 20,000	0	1,16,88,245	0	UTI STRUCTURED DEBT OPPORTUNITIES FUND-CLASS AI		25174522.094	0.000	2.50.00.000	0
LANCO INFRATECH LTD	1	5,000	5,000	1,91,67,677 1,66,198	1,66,198	ACCURACAP CONSULTANCT SERVICES P LTD	PMS			50,00,000	0
KALYANI STEEL LTD	5	5,41,383	5,51,383	8,43,10,517	8,57,11,347	MOTILAL OSWAL ASSET MANAGEMENT CO LTD GLOBE CAPITAL MARKET LTD	PMS PMS			2,50,00,000 11,13,37,353	0
KARNATAKA BANK LTD MEGHMANI ORGANICS LTD	10 1	5,000 62,30,000	25,000 75,00,000	8,20,137 11,84,31,023	27,57,535 13,40,24,345		1 1013	SUB-T	OTAL (D)	22,75,81,738	3,50,00,000
M & M FINANCIAL SERVICES LTD	2	02,30,000	4,600	11,04,31,023	12,83,702		TOTA	L E (A1+A2+A		295,46,95,170	
MBL INFRASTURCTURE LTD	10	3,50,000	4,05,000	63,63,007	1,97,29,654	I. Aggregate value of quoted investmer		- (· · · · · · · · · · · · · · · · · · ·	At Cost	163,94,24,296	169,64,81,351
MAX VENTURES INDIA LTD MMTCLTD.	10 1	0 1,00,000	32,334 0	0 65,95,892	20,07,669 0				Market Value	1257,80,04,860	1052,61,48,559
MERCATOR LTD.	1	2,00,000	0	66,89,687	0	II. Aggregate value of un-quoted investr	nents - (	Others	At Cost	131,52,70,874	99,43,75,480
NEOCORP INTERNATIONAL LTD	10	37,12,515	37,12,515	1,20,65,674	5,90,18,390	E. INVESTMENT IN IMMOVABLE P	ROPERT	IES:-		70,94,409	70,94,409
NATIONAL ALUMINIUM CO LTD NIRLON LTD	1 10	19,000 3,000	60,583 7,000	12,19,201 6,07,776	30,14,073 14,85,793			Т	OTAL (F)	70,94,409	70,94,409
NBCC INDIA LTD.	2	71,500	7,000	1,40,05,983	14,05,795			GRAND TO	TAL (E+F)	296,17,89,579	273,29,51,240
NCC LTD.	2	80,000	0	88,03,786	0	(*) Bonus Shares received, hence cost	of acquis	ition is NIL			
NEW DELHI TELEVISION LTD.	4 10	60,102 5,000	0	36,67,965 9,72,424	0 0	<ul> <li>(+) Includes Bonus Shares received.</li> <li>(#) Associate Comapnies and Includes</li> </ul>	Rs 26 01	28 9/19/- 00 00	count of conco	lidation of accord	iatos
NAVKAR CORPORATION LTD.						I III ASSOCIATE CONTINUITES AND INCLUDES	133.30.31	.20.343/- UII dC			

#### CONSOLIDATED NOTES FORMING PART OF FINANCIAL STATEMENTS (Contd..)

	(Ar	nount In Rupees)
	As at	As at
	31st March, 2018	31st March,2017
10 Deferred tax		
a) Deferred tax Assets		
i) Accumulated Losses	1,45,72,675	1,45,72,675
ii) Employee Benefits	21,84,639	14,50,006
Total (a)	1,67,57,314	1,60,22,681
b) Deferred tax Liabilities		
i) Depreciation on Fixed Assets	34,15,752	20,32,022
Total (b)	34,15,752	20,32,022
Deferred tax assets (net) (Total a-b)	1,33,41,562	1,39,90,659
11 Long Term Loans and advances		
A) Unsecured, considered good		
i) Loans & advances	8,05,00,000	8,30,00,000
	8,05,00,000	8,30,00,000
ii) Staff Loans and advances	14,71,894	10,82,975
,	14,71,894	10,82,975
iii) Advances recoverable in cash or	, ,	
kind or for value to be received-	19,559	19,299
	19,559	19,299
iv) Secuity Deposit with Govt Department	1,500	1,500
v) Secuity Deposit with others	1,40,42,574	1,40,17,824
vi) Advance Income Tax and Tax Deducted		
at Source	23,35,89,982	20,78,83,914
Less: Tax Provisions	18,53,22,366	16,12,22,440
	4,82,67,616	4,66,61,474
Total A (i+ii+iii+iv+v+vi)	14,43,03,143	14,47,83,072
B) Doubtful		
Advances recoverable in cash or kind	or 0	1,21,220
for value to be received-		
Less: Provision for Bad & doubtful Debts	0	1,21,220
Total B	0	0
Total (A+B)	14,43,03,143	14,47,83,072

## 12 INVERTORIES -SHARE STOCK IN TRADE

(At Cost or market price, whichever is lower)

	As on 31	.03.2018	As on 31.03.2017	
Name of the Company	Quantity	Value	Quantity	Value
		(Rs.)		(Rs.)
Stock of Quoted Equity shares (Fully Paid)				
ARIHANT COTSYN LTD	2,000	1	2,000	1
CENTRAL ROADLINES CORPORATION LTD	2,82,700	1	2,82,700	1
HINDUSTAN ADHESIVES LTD	0	0	1,000	13,000
INTERCRAFT LTD	29,000	1	29,000	1
KOTHARI PRODUCTS LTD (+)	0	0	45	3,903
SWEDE INDIA LTD	200	1	200	1
RELIANCE LIQUID FUND	0.00	0	666.36	26,06,751
DSP BLACK ROCK MUTUAL FUND COLLEGE	5,465.44	1,35,00,000	20,280.33	4,70,00,000
BARODA PIONEER LIQUID FUND	36,829.25	7,35,00,000	0	0
Total	356,194.69	8,70,00,004	335,891.69	4,96,23,658

(+) Includes 20 Bonus shares received during the year 2014-15 and 15 Bonus shares received during the year 2015-16.

#### 13 Trade Receivables

Unsecured-Considered good

#### Due from share brokers

a) Due for more than six months	0	0
b) Others	0	1,23,84,970
Total (a+b)	0	1,23,84,970
14 Cash and Cash Equivalents		
a) Cash on Hand	3,56,825	1,02,997
b) Balances with banks		
1. In Current Accounts	4,15,73,902	3,59,73,520
2. In Deposit Accounts-less than 12 months	1,06,98,964	4,15,95,935
maturity (Previous year Rs. 415.95 Lakh)		
3. In Deposit Accounts - more than		
12 months maturity	0	1,20,00,000
(Previous year Rs. 120.00 Lakh)		
Total (a+b)	5,26,29,691	8,96,72,452

#### (Amount In Rupees) As at As at 31st March, 2018 31st March,2017 15 Short Term Loans and advances Unsecured and considered good i) Staff Loans and advances 19.35.826 15,86,635 ii) Advances Recoverable in cash or in kind or 22,09,894 15,99,285 for value to be received iii) Margin Money deposit with share brokers 11,43,45,965 5,83,90,318 iv) Prepaid Expenses 8,10,484 10,29,141 Total (i+ii+iii+iv) 11,93,02,169 6,26,05,379 16 Other Current Assets a) InterestAccrued but not due 2,48,69,523 2,34,75,087 b) Others 5,152 24,518 Total (a+b) 2,48,74,675 2,34,99,605 Year ended Year ended 31st March, 2018 31st March, 2017 17 REVENUE FROM OPERATIONS 2122,29,66,983 2620,07,86,346 Sale of Shares/Securities/Commodities Income from Other credit operations 4.00.92.815 4.01.53.833 Income from Investments 35,95,98,146 69,47,80,784 Total 2162,27,18,962 2693,56,59,945 18 OTHER INCOME 5,83,13,656 6,93,30,445 Share in Income of Associates Others 1.01.934 4 84 639 5,84,15,590 6,98,15,084 Total 19 CHANGE IN STOCK OF SHARES Closing Stock of Shares 8,70,00,004 4.96.23.658 Less: Opening Stock of Shares 4,96,23,658 4,90,16,907 Change in Stock of Shares - Increase / (Decrease) 3 73 76 346 6 06 751 20 EMPLOYEE BENEFITS EXPENSES Salaries 3.16.23.155 2,52,26,707 Staff Amenities/welfare expenses 6,35,433 6,80,997 Employer's Contribution to PF, ESI, Gratuity Fund etc. 30,30,892 55,02,099 3,77,60,687 2,89,38,596 Total 21 FINANCE COST Bank / Finance Charges 1.00.591 16.470 Interest Payment on Loans/overdraft faciliies 10,877 27.53.068 1,11,468 27,69,538 Total 22 ADMINISTRATIVE & OTHER EXPENSES Advertisement & Business Promotion 29,99,147 32,14,001 Consultancy, Legal & Service Charges 3,02,15,505 3,41,76,285 Communication Expenses 12,99,216 17,38,907 Electricity & Water Charges 9,68,985 8,50,695 Insurance 97,904 1,08,996 Office Expenses 48,83,916 54,73,698 Securities Transaction Tax Shares Transaction Charges 31,46,426 12,33,331 SEBI Membership Fees 3.00.030 3,22,814 20,83,885 17,22,082 Travelling Expenses & Conveyance 87.57.593 91.24.838 Rates & Taxes 61.53.000 61.20.000 Rent Repairs & Maintenance 15,84,922 15.46.188 -Others Miscellaneous Expenses 72.48.104 71.65.864 16,44,163 CSR Expenditure 25,50,000 Auditors' Remuneration 1.90.000 1.90.000 a) Audit Fees b) For Other Services For Tax audit 95,000 95,000 - For certification 1,97,800 1.81.600 - Out of pocket expenses 68,027 62,370 Internal Auditors' Remuneration – Fees 1,10,000 1,10,000 - For certification 20,000 10,000 Directors' Sitting Fees 11,29,000 7,95,000 Provision for Non-performing assets (Net) (121,220) 0 Bad debts written off (net) 75,89,871 7,40,467 Prior year adjustments 6,01,274 8 40 76 977 Total 7.47.17.707

VLS FINANCE LTD.

# CONSOLIDATED NOTES FORMING PART OF FINANCIAL STATEMENTS (Contd..)

23. NOTES FORMING PART OF CONSOLIDATED FINANCIAL STATEMENT

- 1. a) Contingent Liability:- Nil
  - b) Estimated amount of contracts remaining to be executed on Capital Account: Rs.68.71 lakh in respect of VLS Finance Limited.
- In some cases balances in the accounts of Debtors, Loans and Advances, Other Current Assets and Creditors are subject to confirmation by the respective parties.
- 3. Cash & Bank Balances :-

Bank Deposits include fixed deposits of Rs.1,06,98,964/-(Previous Year – Rs.1,05,95,935/-) pledged by VLS Finance Ltd with the banks as security for availing overdraft facilities.

- 4. In the opinion of the Management, Current Assets, Loans and advances have the value on realization in the ordinary course of business at least equal to the amount at which they are stated.
- 5. The term of lease agreements in all Leased Assets of VLS Finance Ltd have expired and the assets continue in the possession of lessees. However, the said assets have been included in the block of fixed assets of VLS Finance Ltd pending the transfer of titles.
- 6. Related Party Disclosure: Followings are the related parties:-
  - (i) Key Managerial Personnel: -
    - 1) Shri M.P. Mehrotra (Executive Vice Chairman in VLS Finance Ltd)
    - 2) Shri S.K. Agarwal (Managing Director in VLS Finance Ltd. and VLS Securities Ltd.)
    - 3) Shri K.K. Soni (Director-Finance & CFO in VLS Finance Ltd)
    - Shri H Consul (Company Secretary in VLS Finance Ltd)
       Shri Anurag Bhatnagar (Chief Financial Officer in VLS Securities Ltd)
    - 6) Shri IJS Aujla (Company Secretary in VLS Securities Ltd.)
  - (ii) Associates: (as defined in the Companies Act, 2013)
     1. VLS Capital Ltd
    - 2. Sunair Hotels Ltd
    - BMS IT Institute Private Ltd
  - (iii) Others: South Asian Enterprises Limited.
- Summary of transactions with the above related parties is as follows:-

		( A	mount in Rs.)
Particulars	Associates	Key Managerial Personnel	Others
Remuneration to Executive Vice Chairman (VLS Finance Ltd) (With effect from 01/08/2017)		40,00,000 (Previous year: Nil)	
Remuneration to Managing Director (VLS Finance Ltd)		30,74,995 (Previous year: 30,75,000)	
Remuneration to Director- Finance & CFO (VLS Finance Ltd)		29,54,995 (Previous year: 29,55,000)	
Remuneration to Company Secretary (VLS Finance Ltd)		19,71,864 (Previous year: 17,48,962)	
Remuneration to Chief Financial officer (VLS Securities Ltd)		18,47,658 (Previous year: 16,88,200)	
Security Deposit received /paid to VLS Capital Limited	Rs. Nil (Previous year: Rs.2,00,000)		
Advertisement Charges Paid			Rs.5,75,000 (Previous year. Rs. Nil)

3. Managerial Remuneration

Particulars	Remuneration	Perquisites
Paid to Shri M P Mehrotra Executive Vice Chairman (VLS Finance Ltd) (with effective from 01/08/2017)	Rs.40,00,000/- (Previous Year Nil)	Rs. Nil (Previous Year Nil)
Paid to Shri S.K. Agarwal	Rs.30,60,000/-	Rs.14,995/-
Managing Director	(Previous Year:	(Previous Year:
(VLS Finance Ltd)	Rs.30,60,000/-)	Rs. 15,000/-)
Paid to Shri K.K. Soni	Rs.29,40,000/-	Rs. 14,995/-
Director-Finance & CFO	(Previous Year	(Previous Year –
(VLS Finance Ltd)	Rs.29,40,000/-)	Rs. 15,000/-)

VLS VLS FINANCE LTD.

The perquisite figure does not include contribution made by VLS Finance Ltd for gratuity and group insurance scheme to the LIC and provision made for leave encashment.

9. Earning Per Share

Calculation of EPS (Basic and Diluted)

Particulars	Equivalent No. of Shares		
	Year ended Year ended 31 <sup>st</sup> March, 2018 31 <sup>st</sup> March, 20		
Basic and Diluted			
Total Shares Outstanding	3,86,62,017	3,86,62,017	
Profit after Taxes	Rs. 25,17,39,041	Rs. 44,18,55,466	
EPS - Basic	Rs. 6.51	Rs. 11.43	
EPS - Diluted	Rs. 6.51	Rs. 11.43	

- The Company has made the provision for Taxation / MAT payable under the Income Tax Act, 1961 of Rs.3,47,55,256/- (Previous year Rs. 11,97,10,110/-) relates to VLS Finance Ltd and Rs. 88,51,000/-(Previous year: 27,56,000/-) relates to VLS Securities Ltd.
- 11. The Holding Company: Accounting Standard AS 17 relates to "Segment Reporting" has been complied with. The gross operating income and profit from the other segment is below the norms prescribed in AS 17, hence separate disclosure has not been made.
- 12. Income from investments includes:

	Current Year	Previous Year
	(Rs.)	(Rs.)
Dividend Income (Gross)	6,31,71,916	4,55,37,260

- 13. Income from Other credit operations grouped under Revenue from Operations includes Interest Receipts (Gross) of Rs. 80,61,901/- and interest on tax free bonds of Rs.2,82,15,006/- (Previous Year Rs.99,94,741/- and interest on tax free bonds of Rs. 2,62,13,595/- ) and Tax Deducted at Source thereon of Rs.7,72,505/- (Previous Year Rs.9,90,599/-).
- 14. Expenditure in Foreign Exchange: Nil
- 15. Provision for non-performing assets/diminution in value of assets of Rs.6,00,00,000/-has been made during year and provision of Rs.121,220/-is being written back on non-performing assets/diminution in value of assets (Previous Year: Provision for non-performing assets/ diminution in value of assets of Rs. 11,50,00,000/- has been arrived after netting off of Rs.13,50,00,000/- being excess provision written back of non-performing assets/diminution in value of assets.) in respect of VLS Finance Ltd.
- Additional information as required by paragraph 2 of the General instructions for preparation of Consolidated Financial Statements to Schedule III to the Companies Act, 2013

Name of the entity	Net Assets i.e total assets minus total liabilities		Share in profit or los	
	As % of consolidated net assets	Amount in Rupees	As % of consolidated profit or loss	Amount in Rupees
Parent VLS Finance Limited	86.04	260,37,27,467	59.02	14,84,83,154
Subsidiaries Indian				
1 VLS Securities Limited	1.86	5,62,06,366	17.86	4,49,41,043
2 VLS Asset Management Limited	(0.05)	(16,21,371)	0.00	1,189
Foreign	0.00	0	0.00	0
Minority Interests in all subsidiaries	(0.04)	(11,80,780)	(0.06)	(149,814)
Associates (Investment as per the equity method) Indian				
1. VLS Capital Limited	5.58	16,89,68,187	19.75	4,96,94,219
2. Sunair Hotels Limited	6.61	20,01,60,762	3.43	86,19,437
3. BMS IT Institute Private Ltd	0.00	0	0.00	0



CONSOLIDATED NOTES FORMING PART OF FINANCIAL STATEMENTS (Contd...)

17 (a) Statement of Salient features of financial statement of subsidiaries/associates/joint ventures as per Section 129(3) of the Companies Act, 2013

## Part-A: Subsidiaries

		( in Rupee
Sr No	1	2
Name of the Subsidiary	VLS Securities Limited	VLS Asset Management Limited
Reporting Period	31/03/2018	31/03/2018
Reporting Currency	INR	INR
Share Capital	30,00,00,000	7,07,000
Reserves & Surplus	5,52,06,366	(16,27,371)
Total Assets	39,12,96,368	16,223
Total Liabilities	3,60,90,002	9,36,594
Investments	24,91,46,793	0
Turnover/Total Income	69,12,03,146	0
Profit before taxation	5,34,35,289	1,189
Provision for taxation	84,94,246	0
Profit after taxation	4,49,41,043	1,189
Proposed Dividend	0	0
% of shareholding	99.67	99.15

17 (b) Statement of Salient features of financial statement of subsidiaries/associates/joint ventures as per Section 129(3) of the Companies Act, 2013 Part- B : Associates and Joint Ventures

				( in Rupees)
	Name of Associates/Joint Ventures	VLS Captial Limited	Sunair Hotels Limited	BMS IT Institute Private Ltd
			Associates	
1	Latest Audited Balance Sheet Date	31/03/2018	31/03/2017	31/03/2015
2	Shares of Associate/Joint Ventures held by the Company on the year end			
	No	88,20,833	95,94,824	56,00,000
	Amount Investment in Associates/Joint Venture	19,38,53,947	23,59,48,240	24,92,00,000
	Extend of Holding %	38.09	24.14	28.34
3	Description of how there is significant influence	Due to percentage (%) of Share Capital		
4	Reason why the associate/joint venture is not consolidated	-	-	-
5	Networth attributable to Shareholding as per latest audited Balance Sheet	4,96,94,219	86,19,437	-
6	Profit/Loss for the year	4,96,94,219	86,19,437	-
	i) Considered in Consolidation	4,96,94,219	86,19,437	-
	ii) Not considered in Consolidation	-	-	-

18 Bad Debts written off / Bad Debts recovery: Nil ( Previous year : Bad Debts written off of Rs.75,89,871 is net off of bad debts recovery of Rs.24,10,129/-) in respect of VLS Finance Ltd

19 Notes 1 to 23 form an integral part of financial statements

20 Previous year's figures have been regrouped/reclassified wherever necessary to correspond with the current year's classification/disclosure.

As per our report of even date. For M.L. Puri & Co Chartered Accountants (Firm's Registration No.002312N)

M.L. Puri Partner Membership No.009198 May 17th, 2018 New Delhi For and behalf of the Board

S.K.Agarwal Managing Director DIN : 00106763 M.P. Mehrotra Executive Vice-Chairman DIN : 00016768

K.K.Soni Director-Finance & CFO DIN : 00106037 H.Consul Company Secretary M. No : A-11183



# Consolidated Cash Flow Statement for the year 31st March, 2018

					(in Rupees)
			year ended /03/2018	For the yea 31/03/2	
A	CASH FLOW FROM OPERATING ACTIVITIES :				
	Net Profit Before Tax		29,56,04,060		57,67,23,862
	<u>Adjustments for :</u>				
	Interest and Finance Charges	1,06,902		27,69,538	
	Depreciation	61,44,781		37,13,247	
	(Income)/Loss from Investments	(29,64,26,230)		(64,92,43,524)	
	Dividend Income	(6,31,71,916)		(4,55,37,260)	
	Share in (Income)/Loss of Associates	(5,83,13,656)		(6,93,30,445)	
	Leave encashment/gratuity Provisions	22,46,373		1,25,743	
	NPA Provisions and adjustments	6,00,00,000	(34,94,13,746)	12,00,00,000	(63,75,02,701)
	Operating Profit before Working Capital Changes		(5,38,09,686)		(6,07,78,839)
	Adjustments for :				
	Trade & Other Payables	2,16,24,901		(5,42,64,917)	
	Inventories	(3,73,76,346)		(6,06,751)	
	Dividend Distribution including tax paid	(4,65,32,694)		0	
	Trade & Other Receivables	1,10,14,142		2,69,10,965	
	Short Term Loans and Advances	(5,61,60,836)	(10,74,30,833)	10,34,94,225	7,55,33,522
	Cash Generated from Operations		(16,12,40,519)		1,47,54,683
	Less: Taxes Paid (Net of Refunds)		4,43,62,806		13,42,12,703
	Net Cash Flow from Operating Activities (A)		(20,56,03,325)		(11,94,58,020)
в	CASH FLOW FROM INVESTMENT ACTIVITIES				
	Net Proceeds from Fixed Assets		(7,09,532)		(9,38,04,047)
	Capital work-in-progress		(2,13,19,036)		(1,72,500)
	In Shares and Securities (Net)		12,59,01,547		79,47,49,387
	Long Term Loans and Advances		16,22,571		95,61,872
	Investment in tax free bonds		0		(40,52,79,572)
	Dividend Income		6,31,71,916		4,55,37,260
	Net Cash used/generated from Investing Activities (B)		16,86,67,466		35,05,92,400
С	CASH FLOW FROM FINANCING ACTIVITIES				
	Proceeds from issue of shares		0		5,00,000
	Proceeds from/(Repayment of) Short Term Borrowings		0		(17,00,00,000)
	Interest Paid		(1,06,902)		(27,69,538)
	Net Cash Flow from Financing Activities (C)		(1,06,902)		(17,22,69,538)
	Net Increase/ (Decrease) in Cash & Cash Equivalents(A+B+C)		(3,70,42,761)		5,88,64,842
	Opening Balance of Cash & Cash Equivalents		8,96,72,452		3,08,07,610
	Closing Balance of Cash & Cash Equivalents		5,26,29,691		8,96,72,452

Notes:-

1. Cash & Cash Equivalents (Closing) includes deposits with banks amounting to Rs. 1,06,98,964/- (Previous Year Rs.1,05,95,935) which are pledged with them as security for overdraft facility.

2. Previous year's figures have been regrouped/reclassified wherever applicable.

As per our report of even date. For M.L. Puri & Co *Chartered Accountants* (Firm's Registration No.002312N)

M.L. Puri Partner Membership No.009198 May 17th, 2018 New Delhi For and behalf of the Board

S.K.Agarwal Managing Director DIN : 00106763 M.P. Mehrotra Executive Vice-Chairman DIN : 00016768

K.K.Soni Director-Finance & CFO DIN : 00106037 H.Consul Company Secretary M. No : A-11183



# **VLS FINANCE LIMITED**

CIN: L65910DL1986PLC023129

Registered Office: 2<sup>nd</sup>Floor, 13, Sant Nagar, East of Kailash, New Delhi-110065 email: vls@vsnl.com, Website: <u>www.vlsfinance.com</u>, Phone: 011-4665 6666, FAX: 011-4665 6699

# **Proxy Form**

Name of t			stration) F	
	he Member(s):		1	enite
Registere	d Address:	-		
E-Mail id:	Limited to Final			19. P
Folio No./	DP ID/Client ID:			imite
No. of Sha	ires Held	- 01		IIIIc
I/We, being	the member(s), holder of shares of the above named company, hereby appo	pint		
1. Nam				Imi
Add		re of prox	xy	
E-M		1	-	imi
Or failing hi	milding itod VL9			
2. Nam				
Add		re of prox	(y	1 im
E-M	ail id:	an		
Or failing hi		arr		1.1.00
3. Nam			-	
Add	ress:			
	Signatu	re of prox	(y	1 3 100
	Einglico - thad VLS I'			
	ailid:	- AY		
of Septembe	oxy to attend and vote(on a poll) for me/us and on my/our behalf at the 31st Annual General Meeting of t			
	, 2018 at 3:30 p.m. at The Auditorium, Sri Sathya Sai International Centre, Institutional Area, Lodhi Road nment thereof in respect of such resolutions as are indicated below:		Vihar, Nev	w Delhi-110003 an
Resolution			Vihar, Nev (Op	w Delhi-110003 an <b>tional)</b>
Resolution number	nment thereof in respect of such resolutions as are indicated below: Description		Vihar, Nev	w Delhi-110003 an
Resolution	nment thereof in respect of such resolutions as are indicated below:	d, Pragati	Vihar, Nev (Op	w Delhi-110003 an <b>tional)</b>
Resolution number	nment thereof in respect of such resolutions as are indicated below: Description	d, Pragati	Vihar, Nev (Op	w Delhi-110003 an <b>tional)</b>
Resolution number	Interest in respect of such resolutions as are indicated below:	d, Pragati	Vihar, Nev (Op	w Delhi-110003 an <b>tional)</b>
Resolution number Ordinary Bu	Interest in respect of such resolutions as are indicated below:	d, Pragati	Vihar, Nev (Op	w Delhi-110003 an <b>tional)</b>
Resolution number Ordinary Bu 1 2	Description     Description     Siness     To receive, consider and adopt the Audited Balance Sheet of the Company as at 31 <sup>st</sup> March, 2018, tt     statement of Profit & Loss for the year ended on that date together with the report of Auditors ar     Directors thereon and the consolidated Financial Statements for the said period.     To approve dividend of Rupee 1/- per equity share.     To appoint a Director in place of Shri K. K. Soni (DIN: 00106037) who retires by rotation and beir     eligible, offers himself for re-appointment.     To appoint a Director in place of Shri Vikas Mehrotra (DIN: 06476150) who retires by rotation and beir	ne ne ng	Vihar, Nev (Op	w Delhi-110003 an <b>tional)</b>
Resolution number Ordinary Bu 1 2 3	Imment thereof in respect of such resolutions as are indicated below:           Description           siness           To receive, consider and adopt the Audited Balance Sheet of the Company as at 31 <sup>st</sup> March, 2018, th statement of Profit & Loss for the year ended on that date together with the report of Auditors ar Directors thereon and the consolidated Financial Statements for the said period.           To approve dividend of Rupee 1/- per equity share.           To appoint a Director in place of Shri K. K. Soni (DIN: 00106037) who retires by rotation and beir eligible, offers himself for re-appointment.	ne ne ng	Vihar, Nev (Op	w Delhi-110003 an <b>tional)</b>
Resolution number Ordinary Bu 1 2 3 4	Interest in respect of such resolutions as are indicated below:  Description  siness  To receive, consider and adopt the Audited Balance Sheet of the Company as at 31 <sup>st</sup> March, 2018, th statement of Profit & Loss for the year ended on that date together with the report of Auditors ar Directors thereon and the consolidated Financial Statements for the said period.  To approve dividend of Rupee 1/- per equity share.  To appoint a Director in place of Shri K. K. Soni (DIN: 00106037) who retires by rotation and beir eligible, offers himself for re-appointment.  To appoint a Director in place of Shri Vikas Mehrotra (DIN: 06476150) who retires by rotation and beir eligible, offers himself for re-appointment.  To fix the remuneration of Statutory Auditors.	ne ne ng	Vihar, Nev (Op	w Delhi-110003 an <b>tional)</b>
Resolution number Ordinary Bu 1 2 3 4 5	Interest in respect of such resolutions as are indicated below:  Description  siness  To receive, consider and adopt the Audited Balance Sheet of the Company as at 31 <sup>st</sup> March, 2018, th statement of Profit & Loss for the year ended on that date together with the report of Auditors ar Directors thereon and the consolidated Financial Statements for the said period.  To approve dividend of Rupee 1/- per equity share.  To appoint a Director in place of Shri K. K. Soni (DIN: 00106037) who retires by rotation and beir eligible, offers himself for re-appointment.  To appoint a Director in place of Shri Vikas Mehrotra (DIN: 06476150) who retires by rotation and beir eligible, offers himself for re-appointment.  To fix the remuneration of Statutory Auditors.	ne nd ng	Vihar, Nev (Op	w Delhi-110003 an <b>tional)</b>
Resolution number       Ordinary Bu       1       2       3       4       5       Special Busi	Interest in respect of such resolutions as are indicated below:  Description  siness  To receive, consider and adopt the Audited Balance Sheet of the Company as at 31 <sup>st</sup> March, 2018, th statement of Profit & Loss for the year ended on that date together with the report of Auditors ar Directors thereon and the consolidated Financial Statements for the said period. To approve dividend of Rupee 1/- per equity share. To appoint a Director in place of Shri K. K. Soni (DIN: 00106037) who retires by rotation and beir eligible, offers himself for re-appointment. To appoint a Director in place of Shri Vikas Mehrotra (DIN: 06476150) who retires by rotation and beir eligible, offers himself for re-appointment. To fix the remuneration of Statutory Auditors. ness	ne de	Vihar, Nev (Op	w Delhi-110003 an <b>tional)</b>
Resolution number Ordinary Bu 1 2 3 4 5 5 5 5 5 5 5 5 9 9 6	Interest in respect of such resolutions as are indicated below:  Description  siness  To receive, consider and adopt the Audited Balance Sheet of the Company as at 31st March, 2018, th statement of Profit & Loss for the year ended on that date together with the report of Auditors ar Directors thereon and the consolidated Financial Statements for the said period.  To approve dividend of Rupee 1/- per equity share.  To appoint a Director in place of Shri K. K. Soni (DIN: 00106037) who retires by rotation and beir eligible, offers himself for re-appointment.  To appoint a Director in place of Shri Vikas Mehrotra (DIN: 06476150) who retires by rotation and beir eligible, offers himself for re-appointment.  To fix the remuneration of Statutory Auditors.  ness  To approve revision of remuneration of Shri S. K. Agarwal (DIN: 00106763) - Managing Director of the Compar To approve revision of remuneration of Shri K. K. Soni (DIN: 00106037) – Director-Finance & CFO of the Compar	y ly	Vihar, Nev (Op	w Delhi-110003 an <b>tional)</b>
Resolution number Ordinary Bu 1 2 3 4 5 5 5 5 5 5 5 5 5 5 5 5 5 5 5 5 5 5	Description           siness           To receive, consider and adopt the Audited Balance Sheet of the Company as at 31 <sup>st</sup> March, 2018, th statement of Profit & Loss for the year ended on that date together with the report of Auditors ar Directors thereon and the consolidated Financial Statements for the said period.           To approve dividend of Rupee 1/- per equity share.           To appoint a Director in place of Shri K. K. Soni (DIN: 00106037) who retires by rotation and beir eligible, offers himself for re-appointment.           To appoint a Director in place of Shri Vikas Mehrotra (DIN: 06476150) who retires by rotation and beir eligible, offers himself for re-appointment.           To fix the remuneration of Statutory Auditors.           ness           To approve revision of remuneration of Shri S. K. Agarwal (DIN: 00106763) - Managing Director of the Compare	y ly	Vihar, Nev (Op	w Delhi-110003 an <b>tional)</b>
Resolution number Ordinary Bu 1 2 3 4 5 5 5 5 5 5 5 5 5 5 5 5 5 5 5 5 5 5	Interest in respect of such resolutions as are indicated below:  Description  siness  To receive, consider and adopt the Audited Balance Sheet of the Company as at 31st March, 2018, th statement of Profit & Loss for the year ended on that date together with the report of Auditors ar Directors thereon and the consolidated Financial Statements for the said period. To approve dividend of Rupee 1/- per equity share. To appoint a Director in place of Shri K. K. Soni (DIN: 00106037) who retires by rotation and beir eligible, offers himself for re-appointment. To appoint a Director in place of Shri Vikas Mehrotra (DIN: 06476150) who retires by rotation and beir eligible, offers himself for re-appointment. To fix the remuneration of Statutory Auditors. ness To approve revision of remuneration of Shri S. K. Agarwal (DIN: 00106763) - Managing Director of the Compar To approve revision of remuneration of Shri K. K. Soni (DIN: 00106037) – Director-Finance & CFO of the Compar Special Resolution for continuation of appointment of Shri Ajit Kumar (DIN: 00106597) as a Non	y.	Vihar, Nev (Op	w Delhi-110003 an <b>tional)</b>

Signed this day of

Signature of Shareholder

2018

Affix Revenue Stamp

NOTE :

1. The Proxy Form must be deposited at the Registered Office of the Company not less than 48 hours before the time fixed for holding the meeting. A Proxy need not be a Member.

2. The form should be signed across the stamp by the member as per specimen signature registered with the Company.

Signature of Proxy Holder(s)

3. In case of jointholding, all the jointholders must sign the proxy form.

4. It is optional to put a "X" in the appropriate column against the resolution indicated in the box. If you leave the 'For' or 'Against' column blank against any or all resolutions, your proxy will be entitled to vote in the manner as he/she thinks appropriate.



Registered Office: 2<sup>nd</sup>Floor, 13, Sant Nagar, East of Kailash, New Delhi-110065 email: vls@vsnl.com, Website: <u>www.vlsfinance.com</u>, Phone: 011-4665 6666, FAX: 011-4665 6699

> ATTENDANCE CARD 31<sup>st</sup> ANNUAL GENERAL MEETING

Thursday, the 20th day of September, 2018

NAME OF THE ATTENDING MEMBER(S) (IN BLOCK LETTERS)	tod VLS Finance Limite
* Folio No.	leu i o Einance
DP ID No.	ind VISFILLS.
Client ID No.	liteu - cinance -
No. of Shares Held	I d VI S Filler Limit
NAME OF PROXY (IN BLOCK LETTERS, TO BE FILLED IN IF THE PROXY ATTENDS INSTEAD OF MEMBER)	hited VLS Finance Limi

I/We hereby record my/our presence at the 31<sup>st</sup> Annual General Meeting of the Company on 20<sup>th</sup> day of September, 2018 at 3:30 p.m. at The Auditorium, Sri Sathya Sai International Centre, Institutional Area, Lodhi Road, Pragati Vihar, New Delhi-110 003.

Member/ Proxy Signature

\* Applicable in case of shares held in physical form.

NOTES:

- 1. Member/Proxy wishing to attend the meeting must present this card duly filled in at the Entrance of the Venue.
- 2. No Gift/Coupon or equivalent will be given to members who are present in the meeting.
- 3. For convenience of members, persons other than member/proxy will not be allowed inside the Auditorium.



If not delivered, please return to : VLS FINANCE LIMITED 2nd Floor, 13, Sant Nagar, East of Kailash, New Delhi-110 065 Phone : 011-4665 6666 Fax : 011-4665 6699

**Book Post**