





# Safe Harbour



This presentation and the accompanying slides (the "Presentation"), which have been prepared by HOEC (the "Company"), have been prepared solely for information purposes and do not constitute any offer, recommendation or invitation to purchase or subscribe for any securities, and shall not form the basis or be relied on in connection with any contract or binding commitment whatsoever. No offering of securities of the Company will be made except by means of a statutory offering document containing detailed information about the Company.

This Presentation has been prepared by the Company based on information and data which the Company considers reliable, but the Company makes no representation or warranty, express or implied, whatsoever, and no reliance shall be placed on, the truth, accuracy, completeness, fairness and reasonableness of the contents of this Presentation. This Presentation may not be all inclusive and may not contain all of the information that you may consider material. Any liability in respect of the contents of, or any omission from, this Presentation is expressly excluded.

Certain matters discussed in this Presentation may contain statements regarding the Company's market opportunity and business prospects that are individually and collectively forward-looking statements. Such forward-looking statements are not guarantees of future performance and are subject to known and unknown risks, uncertainties and assumptions that are difficult to predict. These risks and uncertainties include, but are not limited to, the performance of the Indian economy and of the economies of various international markets, the performance of the industry in India and world-wide, competition, the company's ability to successfully implement its strategy, the Company's future levels of growth and expansion, technological implementation, changes and advancements, changes in revenue, income or cash flows, the Company's market preferences and its exposure to market risks, as well as other risks. The Company's actual results, levels of activity, performance or achievements could differ materially and adversely from results expressed in or implied by this Presentation. The Company assumes no obligation to update any forward-looking information contained in this Presentation. Any forward-looking statements and projections made by third parties included in this Presentation are not adopted by the Company and the Company is not responsible for such third party statements and projections.

# **Contents**



- Q2FY16 Highlights
- 2 Company Overview
- 3 Asset Portfolio
- Growth Strategy
- 5
  HOEC Bardahl India Limited



# **Q2FY16 HIGHLIGHTS**



# Statement of Profit & Loss



Particulars	Q2 FY 16	Q1 FY 16	FY 2015	FY 2014
Revenue from Operations	52	93	404	569
Other Income	17	13	75	58
Total Revenue	69	106	479	627
Operating, G &A and Other expenses	60	51	304	347
Depreciation, Depletion & Amortization	29	34	388	1,031
Net Loss/(Gain) of Forex	9	9	8	44
Finance Costs	-	-	147	136
Exploration Costs	1	1	70	446
Provision for obsolete Inventories	-	-	138	-
Total Expenses	99	95	1,055	2,004
Profit/(Loss) Before Tax and Exceptional items	(30)	11	(576)	(1,377)
Exceptional Items - (Interest on Income tax refund)/Impairment	(34)	6	11,634	-
Profit/(Loss) Before Tax	4	5	(12,210)	(1,377)

All Figures are in INR MM

- Revenue declined in Quarter due to reduction in condensate sales and decline in price.
- RJ-ONN-2005/2 exploration phase expired on 24.6.15. However, Operator sought 17 month extension for excusable delays, which is pending. Under the extension policy, operator drilled 2 exploratory dry holes. Any contingent liability for the block not considered.

# **Balance Sheet**



### All Figures are in INR MM

Assets			Equity & Liabilities		
Description	Sept'15	Mar'15	Description	Sept'15	Mar'15
Fixed assets:					
- Land and Buildings	79	80	Share capital	1,305	1,305
- Work-In-Progress - Assam	1,191	1,176	Reserves and surplus	1,423	1,414
<ul><li>- Producing properties &amp;</li><li>Other fixed assets</li></ul>	664	717	Long-term provisions	1,115	1,103
Non-current investments	5	5	Current liabilities (ENI)	280	263
Long term loans and advances	338	341	Other Current liabilities	148	142
Other bank balances(Inc. SRF)	510	491			
Current assets	1,484	1,417			
TOTAL	4,271	4,227	TOTAL	4,271	4,227

# Financial Summary (as on 30th Sept, 2015)



- Debt Free Balance Sheet
- Operating Revenue to meet OPEX and G & A
- ICRA BBB+ (Stable) Rating for INR 100 Crore long term proposed debt
  - Company has received an in-principle approval for a term loan of USD 18.73 million from a Bank
- Strong working capital position: INR 134 Crore\*
- Cash-on-hand in the Working Capital is 56 crore on 30.09.15 as against 30 crore on 31.03.15

# Key Updates: Q2 2015-16



# Update on Assam Block

- All state level EC process completed and Final EIA report submitted to MoEF for Environmental Clearance (EC).
- Process for Land acquisition/RoW for pipelines initiated
- Basic Design & Engineering for Gas Gathering Station completed
- Contract for Long lead Drilling & Completion tangibles awarded
- Technical evaluation of critical services completed
- In-principle agreement reached for Gas sales/transportation with BCPL/OIL. Negotiation commenced on GSA.

# Additional PSC on CB-ON-7 Block for 97.15 sq.km


- Government has decided to grant 97.15 Sq. km of area to HOEC and GSPC by a New Production Sharing Contract (PSC) and it is to be executed soon
- In June 2015, discovery was made by a private operator near CB-ON-7 area which was surrendered earlier by HOEC
- Low-risk exploration opportunity is created

# Update on Marginal Field Policy

- HOEC is evaluating the opportunity to participate in upcoming bidding round for Marginal fields in consortium
- Government to auction 69 fields previously owned by ONGC and OIL
- Moved away from profit sharing model to revenue sharing model
- Sale of discovered gas is allowed at market price



# COMPANY OVERVIEW



# **Company Overview**



1st Private Oil & Gas company in India

3 Decades of presence in Oil & Gas Business

Blocks (Production/Development stage) across India

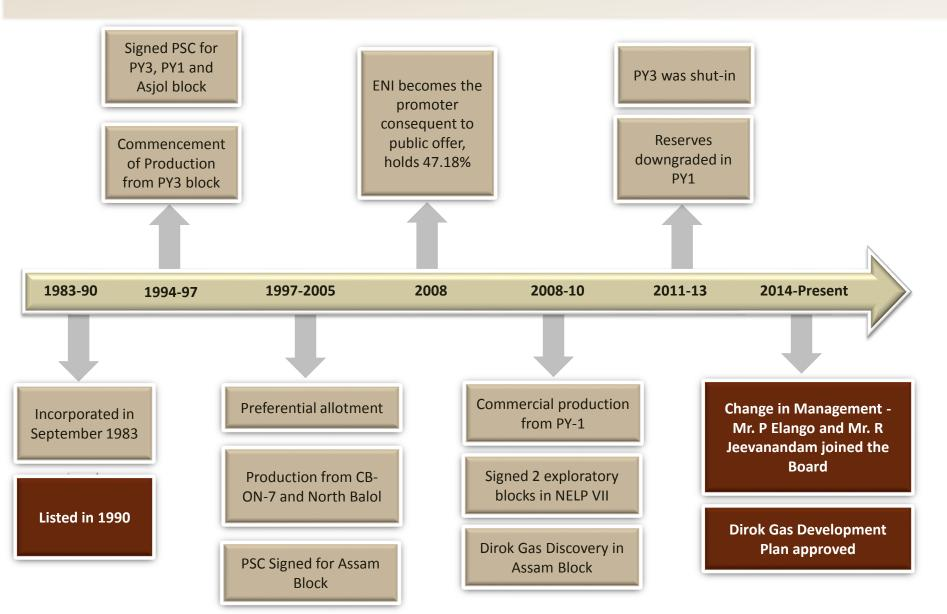
\$500+ Million of Investments

85,000+ Shareholders

Promoted by Late Shri H.T. Parekh

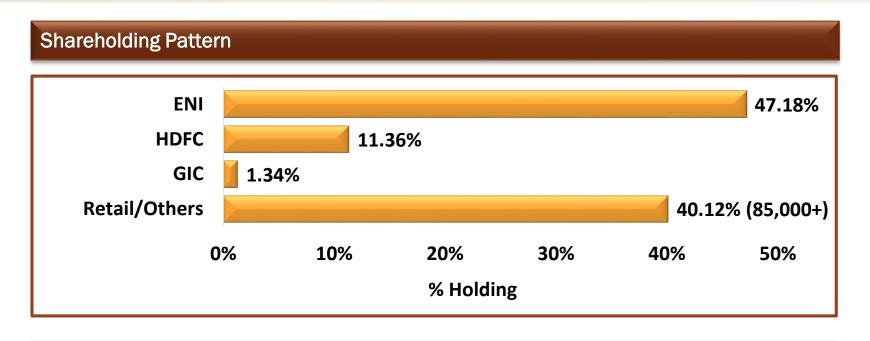
# 25 Years in BSE Listing





# **HOEC Shareholding Pattern & Board Members** (Non-Executive Directors)





### Board of Directors (Non-Executive)



Sunil Behari Mathur Chairman



**Guido Papetti Director** 



Paolo Ceddia **Director** 



**Sharmila Amin** Director

# **Board Members** (Executive Directors)





P ELANGO Managing Director

- Over 28 years of experience in Upstream Oil & Gas Sector
- Held several leadership roles in different areas of the business and is a recognized leader in the Indian industry
- Earlier CEO of Cairn India, played a key role in building Cairn into a leading Oil & Gas company operating over 30% of the crude oil production in India
- Started career with ONGC
- One of the five finalist for Platts' first-ever Asia CEO of the Year award 2013
- · Holds Masters degree in Business Administration



Ramasamy Jeevanandam CFO & Director

- Over 30 years of experience in Upstream Oil & Gas Sector
- Earlier Vice President at Aban Offshore and CFO at Hardy Exploration & Production (India) Inc
- · Started career with ONGC
- Certified Public Accountant, USA, Charted Global Management Accountant, USA, Qualified Cost Accountant, Chartered Financial Analyst, and Company Secretary with a Bachelor's Degree in Law

# **Technical Experts**





Bhuwan Chandra Gariya EXPLORATION MANAGER

- Over 31 years of experience as a Petroleum Geoscientist in exploration, appraisal, reservoir, development, including seismic data acquisition processing and interpretation
- Earlier Chief geophysicist at ONGC worked for 24 years
- Expertise in special studies like inversion, AVO, velocity modelling and litho-facies analysis to mitigate the exploration and development risk
- Post graduate in Physics from HN Bahuguna Central University Srinagar, Garhwal



**Debabrata Panda**HEAD – DRILLING & COMPLETION

- Over 22 years of experience in upstream exploration, development and production with various oil and gas companies
- Worked with E&P companies in India such as GSPC & Cairn India; experience includes companies such as Petronas Carigali and Chevron
- Expertise in Drilling & Completion operations, project management and technology integration
- Graduate in Petroleum Engineering from ISM (Dhanbad) with MBA (Energy) from PDPU (Gandhinagar)



Sagar N. Mehta HEAD-CAMBAY BUSINESS UNIT

- Over 27 years of experience in upstream E&P spanning entire life cycle from hydrocarbon prospect generation to profit center management.
- Joined Company since inception as a core team member and carried out numerous tasks in various disciplines in techno-commercial functions of setting up projects for the Company from prospect mapping, bidding for rounds, converting acreage cycle from exploration-appraisal-developmentproduction to profit center.
- Acts as catalyst between technical-contractualpeople and JV-PSC-JOA congruence to achieve harmony and maintain JV spirit as a single team to accrete reserves and increase hydrocarbon production from assets.
- Masters in Geology from Mumbai University & MBA from South Gujarat University



# Siva Sankar Josyula SENIOR TECHNICAL ADVISOR

- Over 35 years of experience in Upstream E&P industry covering seismic data acquisition, processing and Interpretation
- Earlier worked with Cairn India for over 9 years and ONGC for over 23 years
- Expertise in planning and execution/supervision of development drilling campaigns, well intervention jobs

# **Project Management Team**





P R Krishna Asset Manager (Assam) & Head – Contracts & Procurement

- 25 years of Procurement and Supply Chain Management experience in on shore and offshore oil and gas fields encompassing exploration, development and production phases. Demonstrable experience in fast track execution of projects from discovery to development.
- Prior to joining HOEC, worked with ONGC in Mumbai and Tripura, Shell Petroleum in Brunei, Qatar Petroleum in Doha and with Cairn India.
- Postgraduate in Chemical Engineering from IIT, Delhi with Professional certification in Supply Chain Management from IIMM, India and from CIPS, UK.




Indreshwar Bharali Advisor (Infrastructure)

- Over 37 years of diverse experience in Upstream E & P industry covering Construction, operation and maintenance of production facilities, Gas compression facilities, Oil & Gas sales management and Construction, operation and maintenance of cross country crude oil, multi-product and gas pipelines.
- Rich experience in Corporate planning including liaisoning with Ministries, statutory authorities, engineering consultants etc.
- Served as Director in the Board of Assam Power Generation Corporation Ltd (APGCL) for three years and retired as Group General Manager (Production) from Oil India Limited after serving for 37 years
- Graduate in Mechanical Engineering from Institute of Technology, BHU

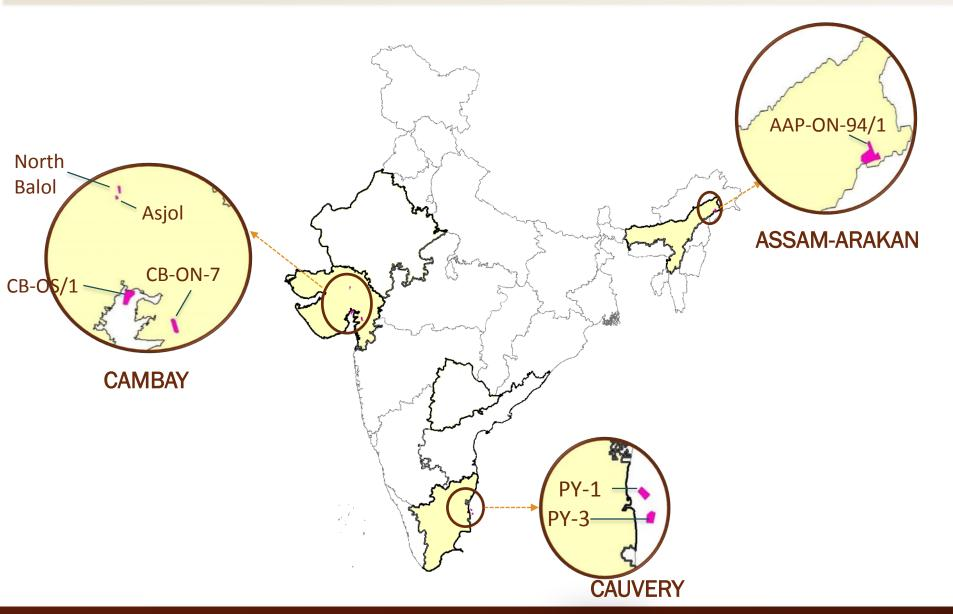


# ASSET PORTFOLIO



# Asset Map (Production/Development)





# Asset Portfolio (Production/Development)



Block Name	Operator	Location	Oil/Gas	PI	Partner(s)
PY-1	HOEC	Offshore	Gas	100%	Nil
CB-ON-7	HOEC	Onshore	Oil	35%	GSPC Acongc
North Balol	HOEC	Onshore	Gas	25%	<b>GSPC</b> Heramec Ltd
Asjol	HOEC	Onshore	Oil	50%	<b> □ □ □ □ □ □ □ □ □ </b>
AAP-ON-94/1	HOEC	Onshore	Gas	27%	अॉयल इंडिया लिमिटेड Oil India Limited
CB-OS/1	ONGC	Offshore	Oil	38%	ओएनजीसी  TATA PETRODYNE LIMITED  ONGC
PY-3	HEPI	Offshore	Oil	21%	TATA PETRODYNE LIMITED  alterafiel  Ongc  Hardy Oil and Gas plc  Ongc

Producing

Development

Development Deferred

PI = Participating Interest

# Assam - AAP-ON-94/1 (Operator: HOEC, 27% PI)



# ~\$100 million of Exploration & Appraisal investment by JV 3 Exploration, 2 Appraisal wells Multiple Girujan Sands (18+) 6 Sands tested with gas flow Opening 2 new gas sands Plan of Development was approved in May 2015

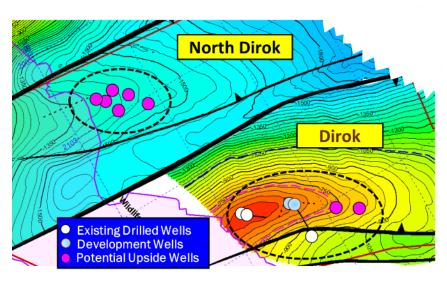
# Reserves & Production

- Gas-Initially-in-Place (GIIP) of 244 BCF (100%)
- Recoverable reserves (EUR) of 134 BCF (100%) as per POD
- 20 mmscfd plateau of 15 years, economic life of 20 years

# **Upside Potential**

 Prolific Tipam & Barail Formation and North Dirok Structures yet to be explored

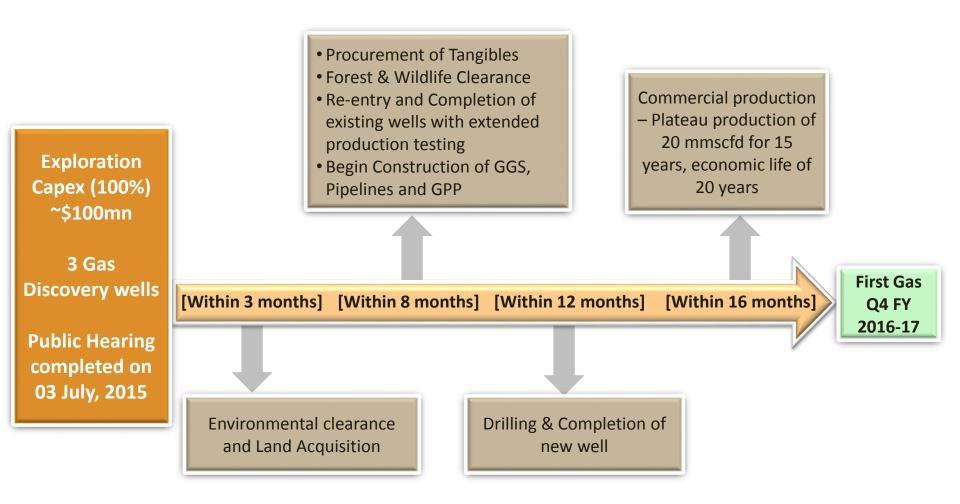
### PROSPECT MAP



Fiscal Terms			
Royalty & Cess	Nil		
Cost Recovery limit	80%		
Investment Multiple	>1<1.5 (10%), 1.5<2(25%), 2<2.5 (35%), 2.5<3 (45%), >3 (50%)		

# Assam to come on stream by Q4 FY2016-17





# Assam: Easy Access to Market

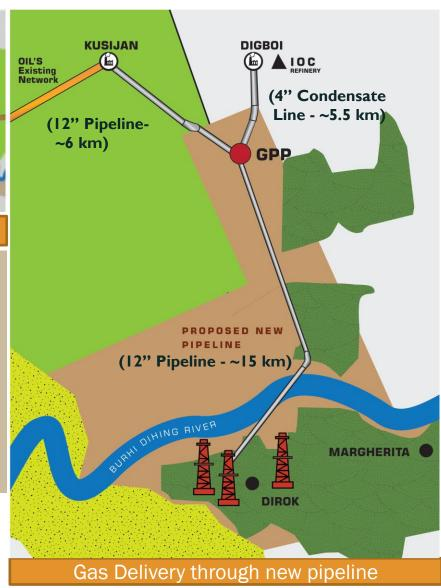




### Gas to BCPL through existing pipeline

- Existing infrastructure provides ready access to gas market.
- Discussion on Gas Sales Agreement is in progress.
- New pricing policy allows subsidy to private sector too.
- Government determined price is applicable in the region.





# Assam: Project Status Update



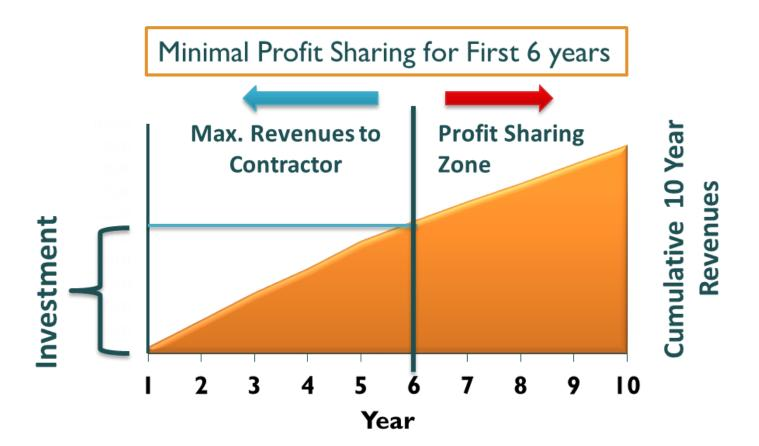
Project : Activities Executed	
FDP Approval	<b>⊘</b>
Public Hearing	
Approval of Public Hearing Minutes	
Pipeline Route Approval Process Initiation	
Final EIA Report submission to MoEF for Environmental Clearance	
Basic Design & Engineering for Gas Gathering Station	
Contract Award for Line Pipes	
Contract Award for Tubings, Xmas Tree (completion)	
Plan	
Recommendation by Wildlife & Forest Authorities	
Consent to Establish & Operate	
Laying of Line Pipes	
Drilling Rig Contract Award	
Construction Contract for Gas Gathering Station	





# Assam: Minimal Profit Sharing to Government





# Assam - Summary



# Higher Revenues to HOEC

• Entitled to Higher share of revenue, PI in exploration being 40%

# Cost carry of ~\$100 million

Only \$85 mn would be required for development as against \$100 mn
 already incurred for exploration, Estimated budget for FY16 -\$32 mn

### **Attractive Payout**

- No Cess and Royalty payable by Companies
- Profit share with the Government for the first 6 years is minimal due to cost carry

### **Early Monetization**

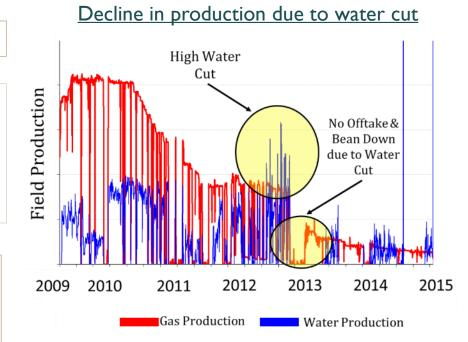
- Easy access to market
- Gas sales agreement is in progress
- First Gas in Q4 FY 2016-17 subject to timely clearances

### Upside potential exists

# PY-1 (Operator: HOEC, 100% HOEC PI)



First Gas	November 2009	
Cumulative Investment	<ul> <li>Over \$400mn of Investment</li> <li>4 Development wells and a Offshore Platform &amp; Pipeline</li> <li>55 mmscfd processing plant of 209 acres land</li> </ul>	
Production & Revenue	<ul><li>Current Production: 2 mmscfd</li><li>Q2 Revenue: INR 44 mn</li><li>Q2 Opex: INR 33 mn</li></ul>	



<ul> <li>Compartmentalized fractured</li> </ul>
granitic basement
<ul> <li>Water cut caused steep decline</li> </ul>
in production
• G&G, Reservoir studies are on
to understand the full potential

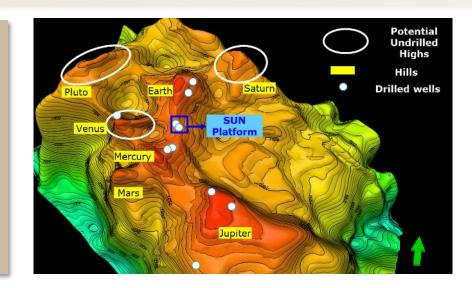
Fiscal Terms		
Royalty	10% of well head value	
Cost Recovery	100%	
Investment Multiple	<1 (0%), 1<2 (5%), >2 (50%)	

# PY-1 – Undeveloped Resources to be accessed



### **Planned Activities:**

- Study on Exploring synergies with adjoining fields/block to optimize the operating cost for all stakeholders being carried out
- Results of coil tubing encourages to revisit the reserve estimation and subsequent workover and completion



### **Opportunities:**

- Significant yet to be recovered resource base as assessed by Independent 3<sup>rd</sup> Party:
  - 2P 31.5 BCF, 3P 93.5 BCF
  - Techno-commercial risks to be evaluated
- Substantial cost carry to support incremental investments
- Option for partial farm-out to share risks, PI being 100%
- New wells to target undrilled prospects at the right time

# PY-3 (Operator: Hardy, 21% HOEC PI)



### First Oil

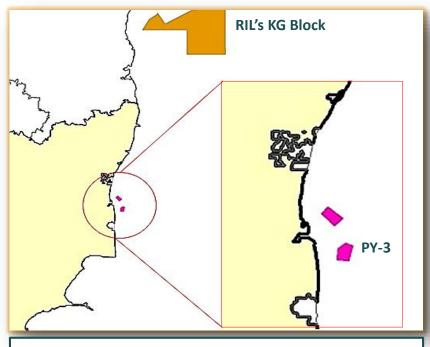
 July 1997, with FPS & subsea completion

### Current Status

- Field shut-down since July 2011
- Last Production : 3,300 bbls/day
- Opportunity to develop field with optimized cost and appropriate Price Regime

# Synergy

 Facilities synergy with adjoining fields/blocks



### **EAST COAST - CAUVERY BASIN**

Fiscal Terms		
Royalty/Cess	Under review	
Cost Recovery	100%	
Investment Multiple	<1.5 (10%), 1.5<2 (25%), 2<2.5 (40%), 2.5<3 (50%), 3<3.5 (60%), >3.5 (70%)	

# CB-OS/1 (Operator: ONGC, 38% HOEC PI)



### Reserves

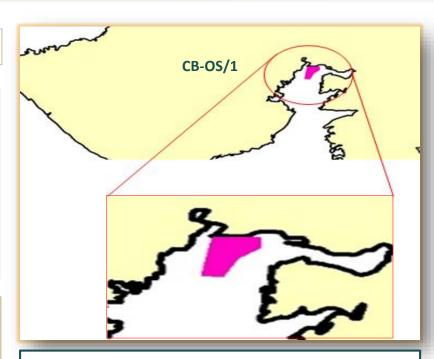
• 2P (100%) - 11.35 MMBbls

### **Salient Features**

- Field is in the west of prolific Gandhar field of ONGC.
- Block is located in inter tidal transition zone
- Expected Field life is 10 years with Peak Production of 8,000 Barrels per day.

### **Current Status**

- Development plan was approved by MC in June 2014.
   ONGC (operator) is optimizing the offshore development concept.
- •Feasibility study under progress for revising the concept to be economical at current oil prices



### **WEST COAST – CAMBAY BASIN**

Fiscal Terms			
Royalty & Cess	Nil for Companies		
Cost Recovery	80%		
Investment Multiple	<1.5 (20%), 1.5<2 (30%), 2<2.5 (35%), 2.5<3 (50%), 3<3.5 (65%), >3.5 (70%)		

# Cambay Marginal Fields (Operator: HOEC)



North Balol (HOEC PI : 25%)

Cost Recovery 80%

•Wells: 9 wells (2 Producing)

•Reservoir: Balol, Babaguru & Kand Sands

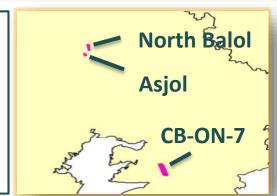
•Q2 Avg Production (100%): 0.4 mmscfd

•Q2 Net Revenue: INR 2.8 mn

•Q2 Opex: INR 0.9 mn

•Reserves : 2P (100%) - 7.11 BCF

CAMBAY BASIN



Asjol (HOEC PI : 50%)

Cost Recovery 100%

•Wells: 6 wells (2 Producing)

•Reservoir: Upper Suraj Pay Sandstone

•Q2 Avg Production (100%): 17 bopd

•Q2 Net Revenue: INR 2 mn

•Q2 Opex : INR 1.5 mn

•Reserves : 2P (100%) – 0.78 mmbbls

CB-ON-7 (HOEC PI : 35%)

Cost Recovery 60%

Wells: 6 wells (3 Producing)

•Reservoir : Hazad Sands of Ankleshwar

•Q2 Avg. Production (100%): 127 boepd

•Q2 Net Revenue: INR 9 mn

•Q2 Opex: INR 2.3 Mn

•Reserves : 2P (100%) - 0.36 mmbbls

### **Fiscal Terms**

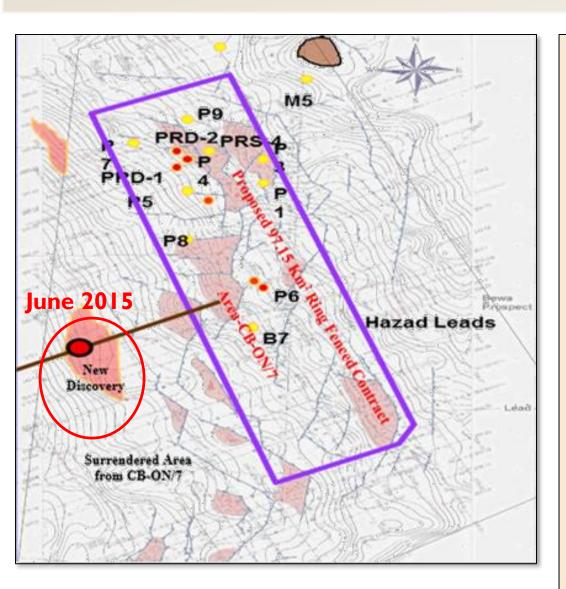
Royalty/ Cess

10% (NB), INR 481 per MT (Asjol), Nil (CB-ON-7) / INR 900 per MT (NB, Asjol), Nil (CB-ON-7)

Inv. Multiple	N. Balol	Asjol	CB-ON-7
<1	20%	0%	0%
1<1.5	20%	10%	25%
1.5<2	<u>30%</u>	20%	30%
2<2.5	50%	<u>30%</u>	<u>35%</u>
2.5<3	50%	40%	40%
3<3.5	50%	50%	45%
>3.5	50%	50%	50%

# CB-ON-7 R2 Area





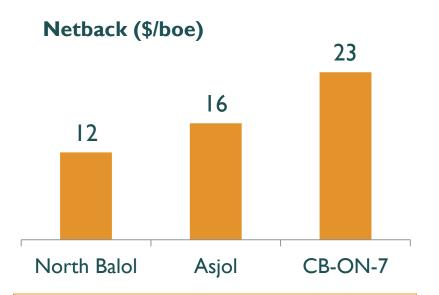
### **Snapshot:**

- Government has decided to grant 97.15 Sq. km of ring-fenced R2 area to JV of HOEC and GSPC through New PSC
- Recent discovery by private operator in June 2015 on the surrendered area of the Block enhances prospectivity of the Block
- Proposed PSC envisages minimum commitment of 3D seismic acquisition and drilling of 2 wells.
- PSC to be executed soon

# Leverage Expertise in Marginal Fields



### **Marginal Fields' Contribution**



- Considerable netback/barrel despite falling oil prices
- Low cost operations
- Opportunity to enhance production through minimal investment

### **Future Opportunity**

Block	Particulars
Asjol	<ul><li>Acquire 3D Seismic</li><li>Drill 2 Wells</li></ul>
CB-ON-7	<ul> <li>Work-over 1 well</li> <li>Acquire 3D Seismic</li> <li>Drill 2 Wells</li> <li>Gas Monetization</li> <li>Material balance &amp; Multi-bean study</li> </ul>
North Balol	<ul><li>Work-over 3 wells</li><li>2 replacement wells</li><li>Acquire 3D Seismic</li></ul>

Competitive Edge in the upcoming bidding round for Marginal fields



# **GROWTH STRATEGY**



# **Growth Strategy...**





Deliver from low risk onshore assets in Assam and Gujarat to double the current revenue by Q4 FY 2016-17

Build a strong geo-technical team

- Revive offshore assets (when the price cycle turns) and access undeveloped resources
- Emerge as leading player in Cauvery Offshore
- Participate in Marginal field bidding round
- Acquire Onshore Assets
- Leverage Natural value chain extension opportunities
- Explore low-risk investment opportunities in South East-Asia region

# ...execution plan linked to our strategy



Onshore Assets Fast-tracked Assam Project to deliver first-gas by Q4 FY 16-17

Initiated planning to leverage opportunities in our Marginal Fields

Team

15+ new professionals joined on full-time/part-time basis since
 February 2015 strengthening technical backbone

Offshore Assets

 Study on Exploring options to Leverage synergies between adjoining field and PY-1 is being carried out

Build Portfolio

 Leverage Expertise and Prepare to participate in Marginal Field bid round.



HOEC Bardahl (HBIL): Renewed Focus on wholly-owned Subsidiary

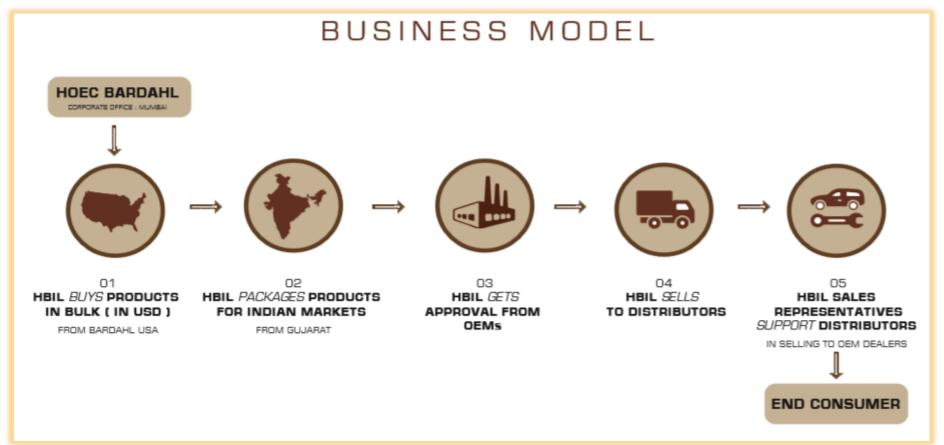


# Exclusive reseller of automotive additive products of Bardahl



- HBIL is an exclusive reseller of automobile additive products of Bardahl, USA
- Bardahl USA is a 79-year old lubricants and additives company with sales in 90 countries





# Significant Potential to Grow this Business



### **GROWTH STRATEGY**

Current Business Initiatives	New Segments in Automotive additives	New Segments in Industrial lubricants  • Assess the best industrial segment for entry through market research	
Launch new labels     in direct retail sales     Infuse marketing power     Explore Srilankan market	Open up commercial vehicles     & fleet owner segment     Explore OEM opportunities with     truck and bus manufacturers		

FINANCIAL SUMMARY	All Figures are in INR MM			
Particulars	Q2 FY 2016	Q1 FY 2016	FY 2015	FY 2014
Volumes ('000 Litre)	83	60	317	349
Total Revenue (INR million)	57	39	197	202
Total Cost	50	37	176	187
PBT	7	2	21	15
Profit After Tax	4	2	14	11

# Glossary



BCF - Billion Cubic Feet of Gas

GGS - Gas Gathering Station

GPP - Gas Processing Plant

Kbbls - Thousand Barrels of Oil

MMbbls - Million Barrels of Oil

PI - Participating Interest

PSC - Production Sharing Contract

WIP - Work-in-Progress

# **Contact Information**



### For further information, please contact:

Company:	Investor Relations Advisors :
HOEC Ltd. CIN: L67190MH1990PLC056009	Stellar IR Advisors Pvt. Ltd. CIN: U74900MH2014PTC259212
Parvinder Nogi parvinder.nogi@hoec.com	Gaurang Vasani/ Pooja Dokania vgaurang@stellar-ir.com/ dpooja@stellar- ir.com
www.hoec.com	www.stellar-ir.com