



We are Experienced - biggest attribute to get Trusted

Table of Contents



1 Quarterly Updates 2 Company Overview Key Enablers in Place

4 Assets and Liabilities

5 Operating & Financial Metrics







LOAN











Key Highlights for H1FY24



Financials

AUM

Rs 325 Cr (Rs 305 Cr as on FY23) **Fresh Disbursement**

Rs 83 Cr

(Rs 113 Cr in FY23)

Total Income

Rs 33.57 Cr 24% YoY PAT

Rs 8.17 Cr

67% YoY Û

Asset Quality

Collection Efficiency

94.3%

GNPA

2.65%

NNPA

0.56%

NIM

10.30%

Key Ratios

CAR

48.20%

ICR

2.01 Times

AUM/Secured Borrowings

1.76 Times

Cost of Borrowings

11.90%

Key Business Updates



■ AUM grew ~7% from Rs 305 as on 31-Mar-23 to Rs 325 Cr as on 30-Sept-23; On track to achieve AUM of Rs 500 Cr by FY25.

Added 3 new branches in Madhya Pradesh in H1FY24.

- Successfully carrying out the business in Madhya Pradesh, operations and business are growing rapidly. Disbursement growing at a rate of 15% month on month.
- Investing in Human Capital, hiring is in process in the states of Gujarat and Maharashtra, and will start operations by the end of Q3FY24.

Quarterly Profit & Loss



Income Statement (₹ Cr)	Q2FY24	Q2FY23	YoY	Q1FY24	QoQ	H1FY24	H1FY23	YoY
Interest Income	12.10	13.20	-8%	15.36	-21%	27.46	25.79	6%
Other Income	3.17	0.19	1566%	2.94	8%	6.11	1.36	351%
Total Income	15.27	13.39	14%	18.30	-17%	33.57	27.16	24%
Interest Expenses	5.51	4.83	14%	5.29	4%	10.80	9.10	19%
Net Total Income	9.76	8.56	14%	13.02	-25%	22.77	18.06	26%
Employee Cost	1.72	1.37	26%	1.38	25%	3.11	2.87	8%
Other Expenses	4.57	2.59	77%	3.42	34%	7.99	5.95	34%
Operating Profit	3.46	4.61	-25%	8.22	-58%	11.68	9.24	27%
Credit Cost	0.04	1.29	-97%	0.72	-95%	0.75	2.85	-73%
РВТ	3.43	3.32	3%	7.50	-54%	10.92	6.39	71%
Tax	0.86	0.83	3%	1.89	-54%	2.75	1.48	86%
PAT	2.56	2.48	3%	5.61	-54%	8.17	4.91	67%

Balance Sheet



Assets (Rs Cr)	Mar-23	Sep-23
Financial Assets		
Cash and Bank Balance	17.83	16.72
Loans	299.45	321.73
Investments	6.28	8.38
Other Financial Assets	7.36	10.14
Total Financial Assets (A)	330.92	356.97
Non-Financial Assets		
Property, plant and equipment, etc	1.26	3.13
Deferred tax assets and Current tax assets (net)	0.04	0.04
Other Non-Financial Assets	8.90	13.01
Total Non-Financial Assets (B)	10.20	16.18
Total Assets (A)+(B)	341.12	373.15

Liabilities (Rs Cr)	Mar-23	Sep-23
Financial liabilities		
Trade payables	0.66	2.24
Borrowings	170.72	192.57
Other financial liabilities	10.66	9.42
Total Financial Liabilities (A)	182.04	204.23
Total Non-Financial Liabilities (B)	4.07	6.92
Equity		
Equity share capital	24.01	24.01
Other equity	131.00	137.99
Equity (C)	155.01	162.00
Total Liabilities & Equity (A)+(B)+(C)	341.12	373.15





Baid Finsery – Financing the Underserved



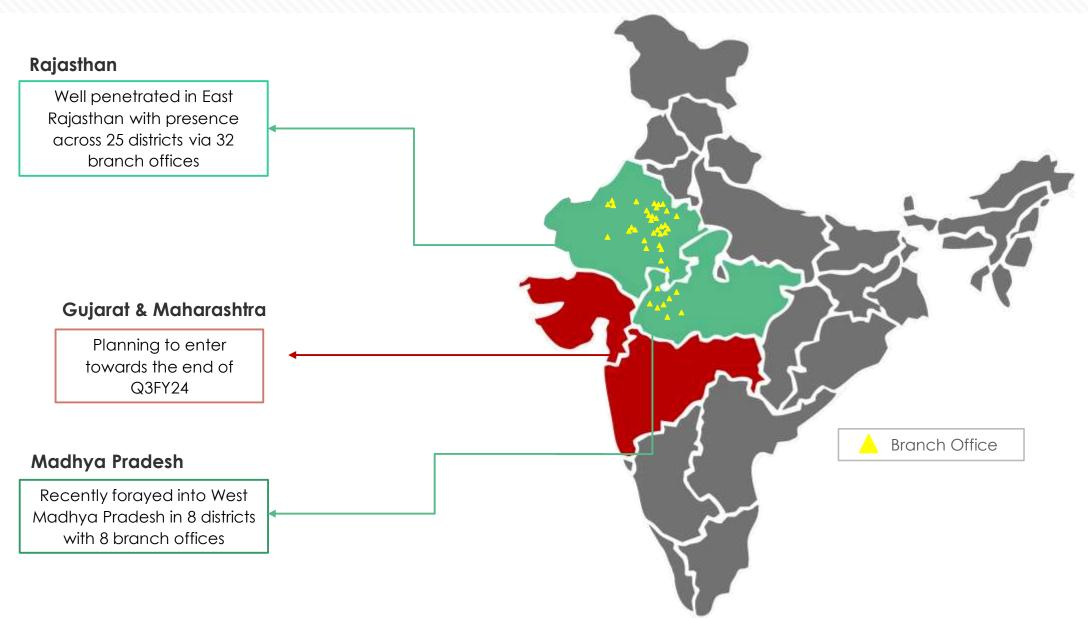
Valuing Aspirations and Dreams more than Documentation

- Incorporated in 1991, Baid Finserv is a non-deposit taking NBFC that offers Asset backed financing
- The Company is deeply penetrated in the semi urban and rural areas in Rajasthan and recently forayed into Madhya Pradesh
- Transformed from a Vehicle Finance Company to an important credit center that offers loans for Agri and Rural utility
- Currently Offers MSME Loans (LAP) and Vehicle Loans and Insurance products
- The Company is operating through its 40 branch offices located at semi-urban and rural areas spread all over Rajasthan and Madhya Pradesh

AUM (Rs Cr)	Borrowings (Rs Cr)	CAR (%)	Revenue (Rs Cr)	Net NPA (%)	TOL/TNW (x)
325	193	48.2	33.6	0.56	1.21

Strategically Present in Underbanked Areas of Semi Urban and Rural





Over 3 Decades of Delivering Dreams



AUM in 2003

Rs 15 Core

1991: Incorporation

1995: Listed on BSE

1998: Received NBFC

License

2003: AUM of Rs 15 crore

AUM in 2016 **Rs 100 Core**

2015: Started LAP/MSME

2016: AUM of Rs 100 crore

2019: AUM of Rs 282 crore

AUM in 2023

Rs 325 Core

2022: Name Changed to reflect new corporate vision

2023: Listed on NSE. Also entered new market - Madhya Pradesh

2020 - 2023

Target 2025 **Rs 500 Core**

Company's Vision is to Achieve AUM of **Rs 500 crore** through key enablers already in place

Target 2025

2014 - 2020

1991 - 2014

Key Growth Drivers



Product	To introduce new products and services catering to existing and new customer segments such as Affordable Housing Loans (Co-lending) and Electric Vehicle Financing
Market	Recently expanded into Madhya Pradesh with 8 districts and planning to enter Gujarat & Maharashtra towards the end of Q3FY24
Sector	Tapping into the burgeoning financing opportunities in the unbanked Semi Urban and Rural Areas
Margin	Improving Margins through Technology Adoption and Product Offerings

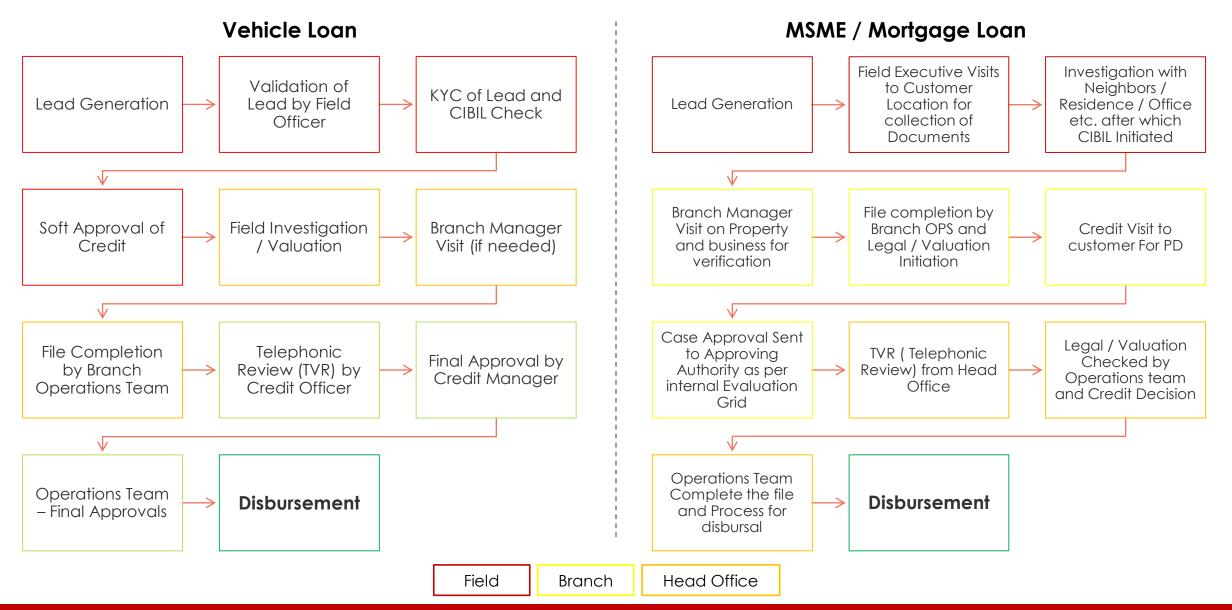




Key Enablers in Place

Robust Credit Origination and Validation Process ...





... with Strong Escalation Matrix for Collection Process



	SMS	Collection Calls	Relationship Executive	Branch Manager	Credit Manager	Collection Executive	Collection Manager	Collection Head
0 - 30 Days	√	✓	✓	\triangle	\triangle	\triangle	\triangle	\triangle
31 – 60 Days	✓	√	✓	✓	\triangle	√	✓	✓
61 – 90 Days	✓	√	✓	√	✓	√	✓	✓
91 – 150 Days	✓	√	✓	√	✓	√	✓	✓
> 150 Days	✓	√	✓	√	✓	✓	✓	✓

Constant multi-layered vigilance to ensure collection is on track, followed by Strict Legal Action

- Defaulter Notice 30-60 Days
- Asset Verification Notice 60-90 Days
- Pre-Repo Auto Mode > 90 Days

Legal Action

- Starts after cheque bounces
- Legal Notice for 15 Days
- Complaint in Court (Sec 138 of N.I. Act) after 30 Days from serving of Notice

- Notice U/s 21 of Arbitration Act
- Receiver order takes in sec 17 through arbitrator in arbitration act or Sec 9 through ADJ court (Addition District Judge)
- Award taking a period of 75 to 90 Days
- Award Maturity Period is 90 to 120 Days From the Order Date

Arbitration

SARFAESI

- Proceedings on Above 20 Lacs
- Issue a notice U/s 13(2) of SARFAESI Act 2002 "for 60 Days"
- Issue a notice U/s 13(4) of SARFAESI Act 2002 "for Symbolic Possession

Notice

Digital Prowess to Oversee Every Aspect of the Business



Risk Management



Vehicle Valuation: Real time triggering Valuation through Auto Swift App to external vendor and reports within 2 Hrs. of TAT.



Planning to introduce IT portal to address all IT related issues as well as keeping record of asset allocations and usage.



Networking: All offices / branches are on real time attendance Biometric system and are over networking. LMS and Accounting access of Jaguar Software is available across branches.

Digital Payment Mode





- NACH: Activation of NACH in less than 48 hrs. with high level of accuracy and least manual interference. 80% NACH presentation making EMI collection more efficient.
- BBPS/UPI availability for every customer to make payments digitally from anywhere at ease.









Collections

Collect-ON: This application helps getting real time collection receipt by printer to customer. All Collection executives are issued machines to fetch the data of their customers and generates print of collection receipt.





Data Security: All data is backed up centrally at HO server and e-mails/ folders are password protected. Access rights to internet are also monitored and controlled centrally ensuring data security.

Human Capital – Well Trained and Motivated Work Force



Training and Development



Induction Program for New Joinees



Software Training including Jaguar and ESS



Videos for E-Learning of Processes, Policies and Procedures

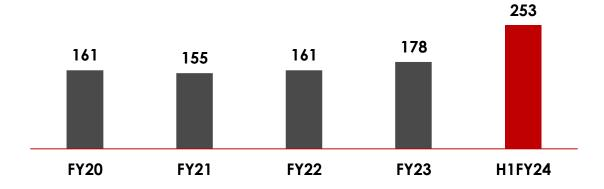


Weekly internal mail on various policies and updates.

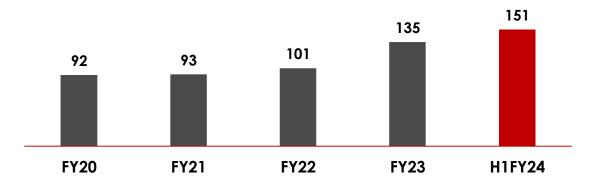


Regular Training session for employees at HO

Total Workforce (Nos.)



Total Fieldforce (Nos.)



Dynamic Young Management led by an Experienced Pioneer





Panna Lal Baid Chairman and **Managing Director**

He is the founder of Baid Leasing and Finance Co. Ltd. and a first-generation entrepreneur bearing more than 50 years expertise in diversified sectors and more particularly into core finance sector. He created the strategic presence of the company in high yield – pre-owned vehicle financing segment with expertise in loan origination, valuation and collection. He is also engaged in various philanthropic and social service activities.



Aman Baid

Third generation professionally, post-graduate in FMB from SP Jain Institute of Management, he is actively handling vehicle portfolio of the company for the last 9 years.

In addition, he looks after branch and business expansion and fund-raising functions of the Company. He is heading the operations, credit and collection for the vehicle portfolio. He has a team for every different ambit viz. Whole Time Director operations, credit and collection reporting to him.



Aditva Baid

Chief Financial Officer reporting to him.

Third generation professional, postgraduate in FMB from SP Jain Institute of Management, he is the CFO of the Company and actively handling the LAP/MSME portfolio of the company for the last 9 years.

He is heading the operations, credit and collection for the LAP/MSME portfolio. He has a team for every different ambit viz. operations, credit and collection



Abhishek Rathore Business Head

Post-graduate in Banking and Finance from ICFAL, Hyderabad, he is a successful Business Development Professional with comprehensive knowledge about start-ups in the financial sector catering Affordable/MSME segment.

Been with Baid Finserv since May 2022 as Business Head, has over 16 years of experience with leadership Roles in Sales, Business Development and Channel Partnerships with leading NBFCs and HFCs.



Surbhi Rawat CS & CO

Qualified Company Secretary, is responsible for Regulatory Compliance and Corporate Secretarial function of the company.

With 6 years of work experience, she has acquired expertise in Corporate & Securities Laws, SEBI Listing Compliances, RBI Compliance, Secretarial Compliances, Audits, Due Diligence, corporate governance and loan documentation.





Assets and Liabilities

INSURANCE

Robust Growth in AUM to Rs 325 Crore



MSME / Mortgage Loans: ~88% of AUM

Categories: Self Employed, Vendors, Small Shop Owners, Dairy Operators

Purpose: Working Capital & Business Expansion, Inventory

Security: Residential / Commercial Property

Avg. Ticket Size	Avg. Tenure	Avg. LTV
4-8 Lakhs	60-120 months	30-45%

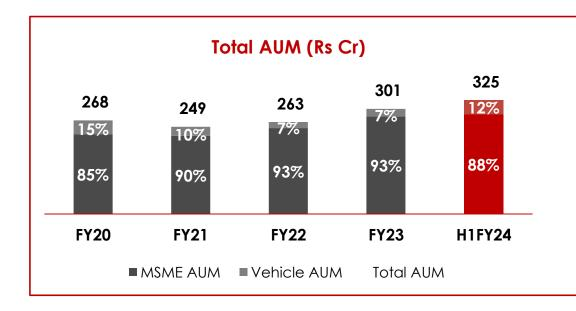
Vehicle Loans: ~12% Of AUM

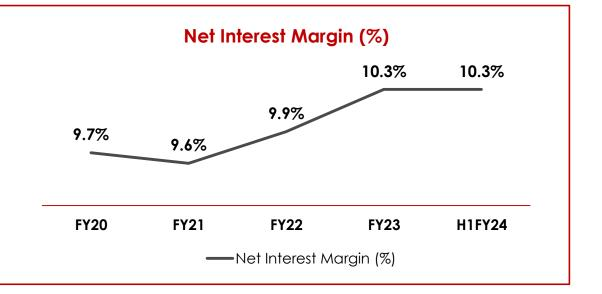
Categories: Tractor, Commercial Vehicle, Personal Vehicle

Purpose: Transportation, Commercial & Personal Use.

Security: Hypothecation

Avg. Ticket Size	Avg. Tenure	Avg. LTV
2-5 Lakhs	12-48 months	70-80%



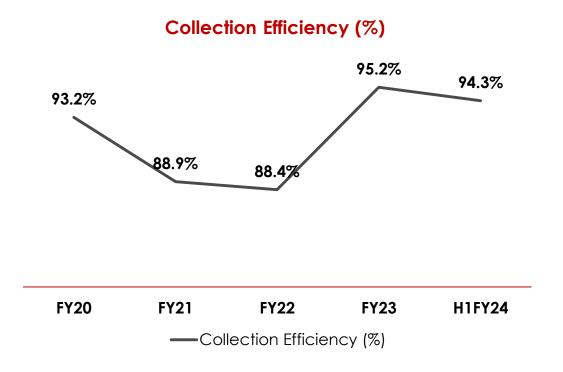


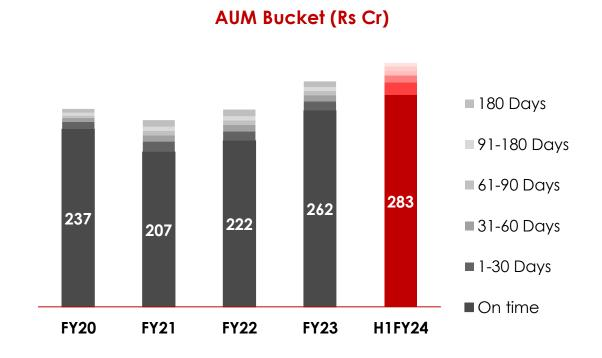
Demonstrated Strong Collection Efficiency



~88% of the Book is On-Time, underscoring our collection efficiency.

GNPA at 2.65% and **NNPA at 0.56%** as of 30-Sept-23





Well Diversified Lender Profile with 15 Active Lenders



NBFCs





















PSU

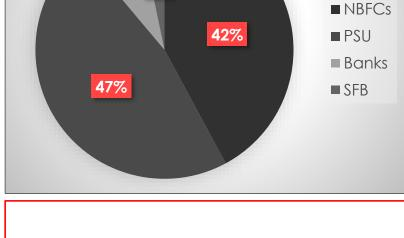
Banks

SFB









Lender Mix

Strong Relationship Across Multiple Lenders for over 3 Decades



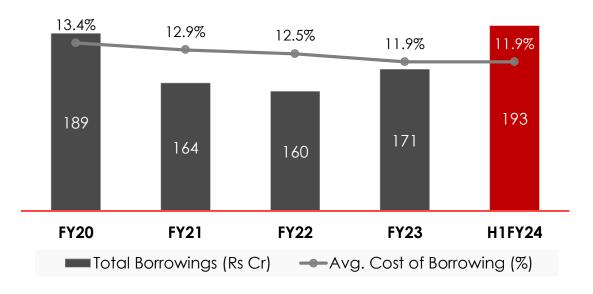
Strong Financial Position with Disciplined Borrowing Profile




Disciplined Borrowing Profile with Average Cost of Borrowing reducing year-on-year



Total Borrowings and Cost of Borrowing



Borrowing Mix (%)







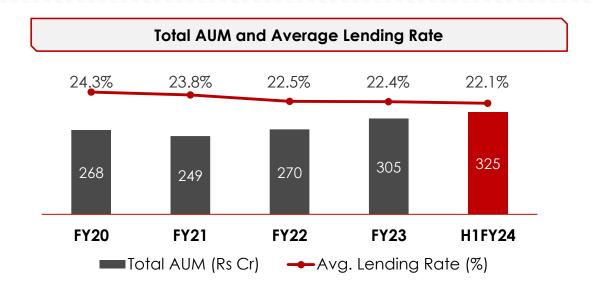
Robust Financial Position – Launchpad for Growth

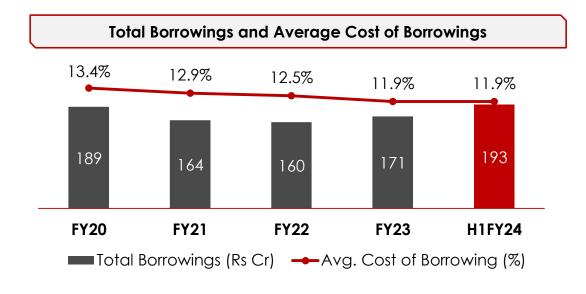


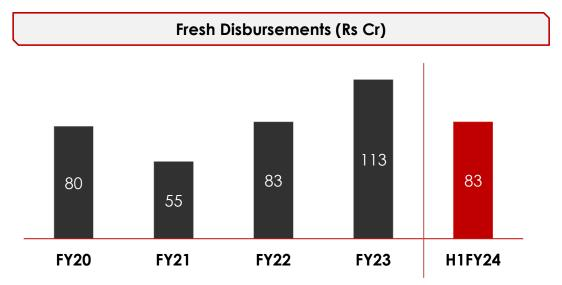
Financial Information (Rs Cr)	FY20	FY21	FY22	FY23	H1FY24
Net-worth	130.02	137.57	145.83	155.01	162.00
Total Borrowings	188.60	163.90	159.77	170.72	192.57
Total Assets	340.55	316.49	317.84	341.11	373.15
Total AUM	267.95	249.05	270.03	304.98	325.45
Total Income	62.79	54.11	50.05	55.73	33.57
Profit Before Tax	10.36	10.29	12.15	13.99	10.92
Profit After Tax	7.61	7.48	8.79	10.38	8.17
Capital Adequacy Ratio	41.39%	47.35%	51.01%	50.71%	48.20%
Collection Efficiency	93.20%	88.96%	88.44%	95.20%	94.30%
Gross NPA	3.44%	3.51%	3.34%	2.91%	2.65%
Net NPA	1.94%	1.64%	1.02%	0.64%	0.56%
TOL/TNW (x)	1.62	1.30	1.18	1.20	1.21
AUM/Net-worth (x)	2.06	1.81	1.86	1.97	2.02
AUM/Secured Borrowings (x)	1.49	1.61	1.80	1.84	1.76
ICR (x)	1.34	1.44	1.63	1.81	2.01

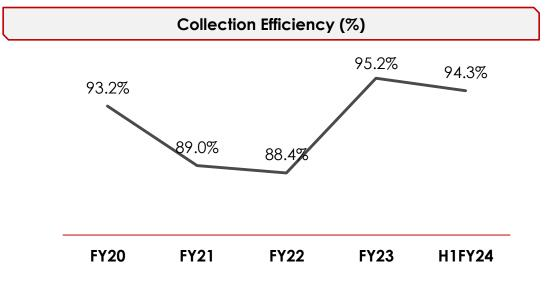
Financial and Operating Metrics (1/3)





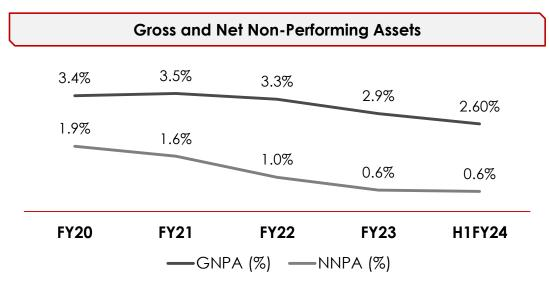


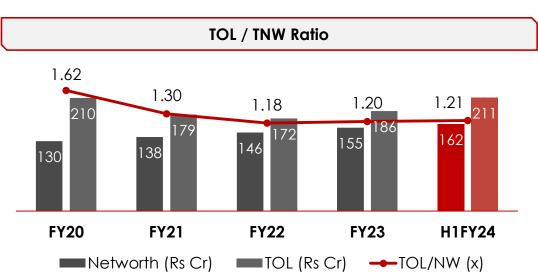


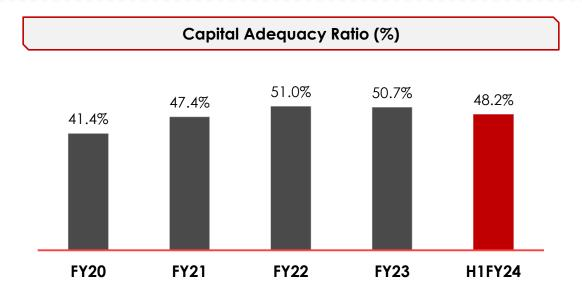


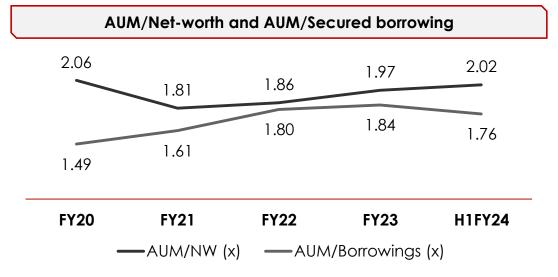
Financial and Operating Metrics (2/3)





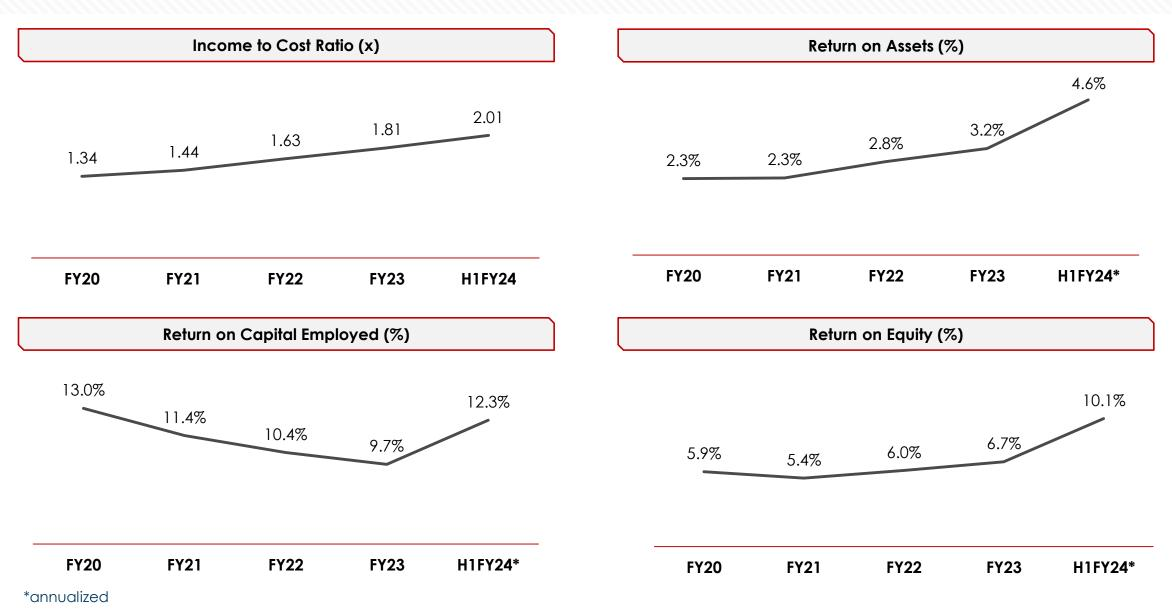






Financial and Operating Metrics (3/3)





Annual - Profit & Loss



Income Statement (₹ Cr)	FY20	FY21	FY22	FY23
Interest Income	62.04	53.30	49.59	51.27
Other Income	0.74	0.81	0.43	4.48
Total Income	62.78	54.11	50.03	55.74
Interest Expenses	31.04	24.06	19.60	17.67
Net Total Income	31.74	30.05	30.43	38.07
Employee Cost	5.92	5.45	4.84	5.47
Other Expenses	11.52	11.01	9.08	13.16
Operating Profit	14.30	13.59	16.50	19.44
Credit Cost	3.94	3.30	4.37	5.44
Profit Before Tax	10.36	10.29	12.13	13.99
Tax	2.75	2.81	3.37	3.61
Profit After Tax	7.61	7.48	8.77	10.38
Return on Avg. Total Assets %	2.26%	2.28%	2.76%	3.15%

Annual – Balance Sheet

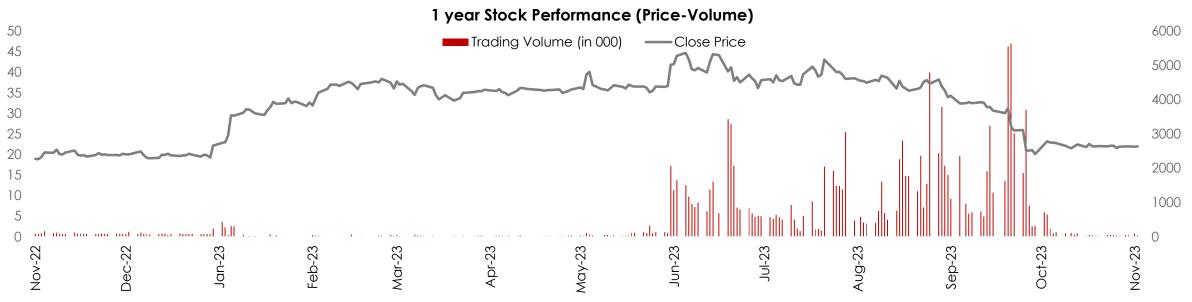


Assets (Rs Cr)	Mar-22	Mar-23
Financial Assets		
Cash and Bank Balance	15.79	17.83
Loans	271.11	299.45
Investments	8.58	6.28
Other Financial Assets	13.41	7.36
Total Financial Assets (A)	308.89	330.92
Non-Financial Assets		
Property, plant and equipment, etc	1.27	1.26
Deferred tax assets and Current tax assets (net)	0.06	0.04
Other Non-Financial Assets	7.61	8.90
Total Non-Financial Assets (B)	8.94	10.20
Total Assets (A)+(B)	317.83	341.12

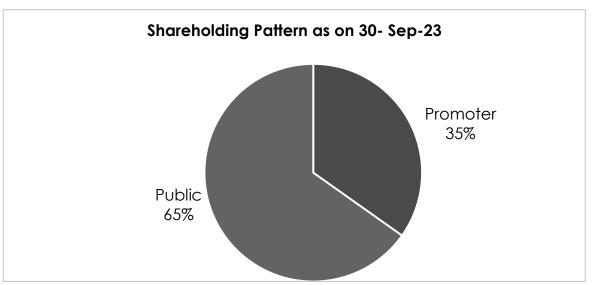
Liabilities (Rs Cr)	Mar-22	Mar-23
Financial liabilities		
Trade payables	1.90	0.66
Borrowings	159.77	170.72
Other financial liabilities	6.60	10.66
Total Financial Liabilities (A)	168.27	182.04
Total Non-Financial Liabilities (B)	3.73	4.07
Equity		
Equity share capital	12.01	24.01
Other equity	133.82	131.00
Equity (C)	145.83	155.01
Total Liabilities & Equity (A)+(B)+(C)	317.83	341.12

Capital Market Information





NSE / BSE code	BAIDFIN 511724
CMP (Rs/share)	22.38
Market Cap (Rs Mn)	2,687
# Shares (Mn)	120
Face Value (Rs/share)	2.00
Sector	NBFC



Disclaimer



This presentation and the accompanying slides (the "Presentation"), which have been prepared by Baid Finserv Limited (the "Company"), solely for information purposes and do not constitute any offer, recommendation or invitation to purchase or subscribe for any securities and shall not form the basis or be relied on in connection with any contract or binding commitment whatsoever. Unless otherwise stated in this document, the information contained herein is based on management information and estimates. The information contained is subject to change without notice and past performance is not indicative of future results. No offering of securities of the Company will be made except by means of a statutory offering document containing detailed information about the Company. This Presentation has been prepared by the Company based on information and data which the Company considers reliable, but the Company makes no representation or warranty, express or implied, whatsoever, and no reliance shall be placed on, the truth, accuracy, completeness, fairness and reasonableness of the contents of this Presentation. This Presentation may not be all inclusive and may not contain all of the information that you may consider material. Any liability in respect of the contents of, or any omission from, this Presentation is expressly excluded. Certain matters discussed in this Presentation may contain statements regarding the Company's market opportunity and business prospects that are individually and collectively forward-looking statements. Such forward-looking statements are not guaranteeing of future performance and are subject to known and unknown risks, uncertainties and assumptions that are difficult to predict. These risks and uncertainties include, but are not limited to, the performance of the Indian economy and of the economies of various international markets, the performance of the industry in India and worldwide, competition, the company's ability to successfully implement its strategy, the Company's future levels of growth and expansion, technological implementation, changes and advancements, changes in revenue, income or cash flows, the Company's market preferences and its exposure to market risks, as well as other risks.

You acknowledge that you will be solely responsible for your own assessment of the market and the market position of the Company and that you will conduct your own analysis and be solely and completely responsible for forming your own view of the potential future growth and performance of the Company. The Company will not be in any way responsible for any action taken based on such statements and undertakes no obligation to publicly update, amend, modify or revise these forward-looking statements to reflect subsequent events or developments. The Company's actual results, levels of activity, performance or achievements could differ materially and adversely from results expressed in or implied by this Presentation. The Company assumes no obligation to update any forward-looking information contained in this Presentation. Any forward-looking statement/s and projection/s made by third parties included in this Presentation are not adopted by the Company and the Company is not responsible for such third-party statement/s and projection/s. The contents of this presentation have not been reviewed by any regulatory authority in any jurisdiction where such presentation has been made or distributed.

Let's Connect





Mr. Aman Baid, Whole-Time Director **Baid Finsery Ltd.**

Phone: +91 9214018855

Email: cs@baidgroup.in



Ms Pooja Sharma / Mr Suyash Samant
Stellar IR Advisors Pvt. Ltd.

Phone: +91 22 62398024

pooja.sharma@stellar-ir.com suyash@stellar-ir.com