



SeQuent Announces Q3 and 9M FY21 results: Execution focus ensures Revenue and Margin momentum Q3 FY21 - Revenues at Rs. 3,582 Million up by 13.2%, EBITDA at Rs. 651 Million up 34.5%

Mumbai, February 3, 2021

Pc in millions

SeQuent Scientific Limited (SeQuent), which has businesses across Animal Health (Alivira) & Analytical Services today announced its financial results for the period ended December 31, 2020.

Consolidated Financial Highlights

						KS. III IIIIIIOIIS
	Q3 FY21	Q3 FY20	Growth (%)	9M FY21	9M FY20	Growth (%)
Revenues	3,582	3,164	13.2%	10,148	8,787	15.5%
EBITDA	651	484	34.5%	1,770	1,247	41.9%
EBITDA Margin %	18.2%	15.3%	290bps	17.4%	14.2%	325bps
РАТ	372	203	83.3%	878*	531	65.6%
PAT margin %	10.4%	7.6%	280bps	8.7%	6.0%	265bps

*PAT accounting for one-off cost in Q2 FY21

Detailed presentation on the performance forms part of this press release.

Commenting on the Company's performance, **Manish Gupta, Managing Director** stated "We are pleased to report another strong quarter of performance across all key parameters; while revenues have grown 15.5%, the EBITDA has grown by 42% with a 325 bps margin improvement in the first nine months. With a growth of 66% in net profits, the business generated \gtrless 1.6 bn in cash from operations enabling us to pare down debt significantly. ROCE of the business now exceeds 21% reflecting our capital efficiency.

For the second successive year, IHS Markit Animal Health chose Alivira as the best company in animal health from India, Middle East and Africa region.

We stay confident of sustaining this momentum for the foreseeable future as we expand our horizons and leverage the expertise and reach of our global Board."

Earnings Call with Investors

The Company will conduct an Earnings call at **8:45 AM IST** on **February 4, 2021** where the Management will discuss the Company's performance and answer questions from participants. To participate in this conference call, please dial the numbers provided below ten minutes ahead of the scheduled start time. The dial-in numbers for this call are **+91 22 6280 1263 or +91 22 7115 8213**.

About SeQuent Scientific Limited

SeQuent Scientific Limited (BSE-512529, NSE-SEQUENT) is India's largest and amongst the 'Top 20' global animal health companies with annual revenues of ~\$ 200Mn. With 8 manufacturing facilities across Europe, Turkey, Brazil & India; over 2/3rd revenues of the company come from regulated markets. Backed by global investment firm 'The Carlyle Group' as promoter, it's plant at Vizag is the only USFDA approved veterinary APIs facility in India.

For details, feel free to contact:

Tushar Mistry

Chief Financial Officer Tel: +91 22 4111 4717 tushar.m@sequent.in

Diwakar Pingle

Christensen Investor Relations Tel : +91 22 4215 0210 dpingle@christensenir.com

Abhishek Singhal

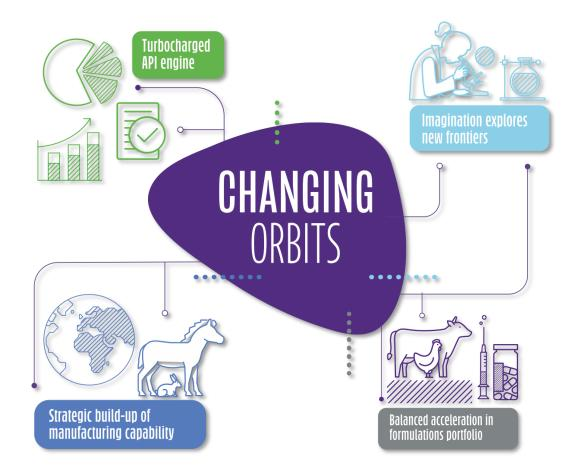
Investor Relations Consultants abhishek.s@sequent.in

Registered Office

301/A, 'Dosti Pinnacle', Plot No. E7, Road No. 22, Wagle Industrial Area, Thane (W), Maharashtra, India CIN: L99999MH1985PLC036685 BSE Code:512529 I NSE: SEQUENT ISIN: INE807F01027 I REUTERS: EQU.BO Websites: www.sequent.in

Certain statements in this document that are not historical facts are forward looking statements. Such forward-looking statements are subject to certain risks and uncertainties like government actions, local, political or economic developments, technological risks, and many other factors that could cause actual results to differ materially from those contemplated by the relevant forward-looking statements. SeQuent Scientific Ltd. will not be in any way responsible for any action taken based on such statements and undertakes no obligation to publicly update these forward-looking statements to reflect subsequent events or circumstances.





Earnings Presentation

Q3 & 9MFY21

February 3, 2021



Except for the historical information contained herein, statements in this presentation and the subsequent discussions, which include words or phrases such as "will", "aim", "will likely result", "would", "believe", "may", "expect", "will continue", "anticipate", "estimate", "intend", "plan", "contemplate", seek to", "future", "objective", "goal", "likely", "project", "should", "potential", "will pursue", and similar expressions of such expressions may constitute "forward-looking statements". These forward looking statements involve a number of risks, uncertainties and other factors that could cause actual results to differ materially from those suggested by the forward-looking statements. These risks and uncertainties include, but are not limited to our ability to successfully implement our strategy, our growth and expansion plans, obtain regulatory approvals, our provisioning policies, technological changes, investment and business income, cash flow projections, our exposure to market risks as well as other risks. The Company does not undertake any obligation to update forward-looking statements to reflect events or circumstances after the date thereof.









Managing Director, Manish Gupta "We are pleased to report another strong quarter of performance across all key parameters; while revenues have grown 15.5%, the EBITDA has grown by 42% with a 325 bps margin improvement in the first nine months. With a growth of 66% in net profits, the business generated ₹ 1.6 bn in cash from operations enabling us to pare down debt significantly. ROCE of the business now exceeds 21% reflecting our capital efficiency.

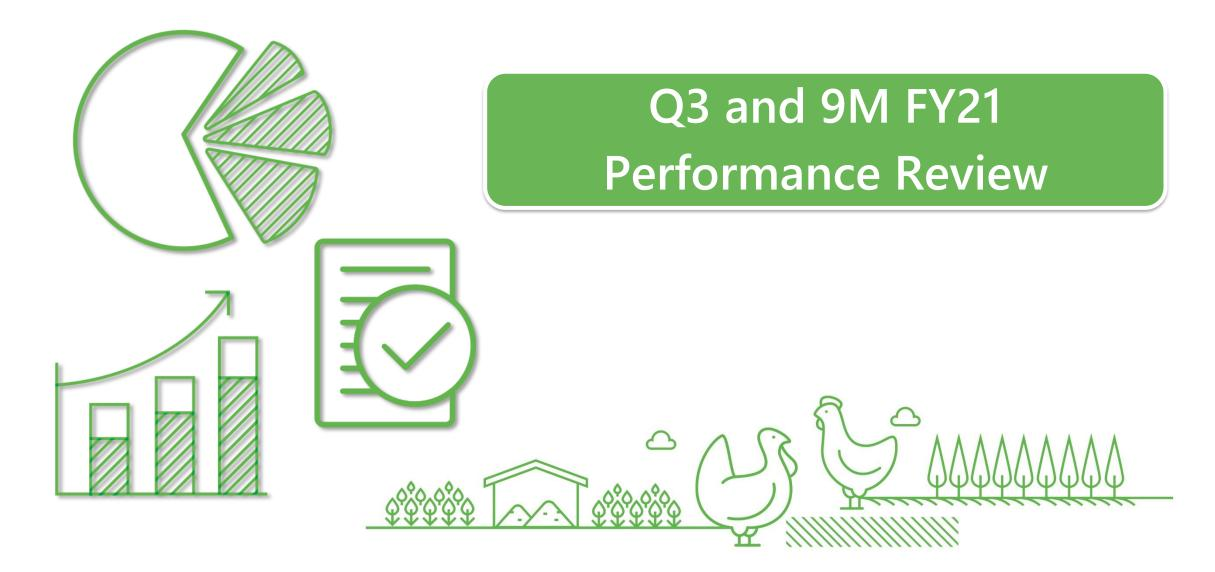
For the second successive year, IHS Markit Animal Health chose Alivira as the best company in animal health from India, Middle East and Africa region.

We stay confident of sustaining this momentum for the foreseeable future as we expand our horizons and leverage the expertise and reach of our global Board. "





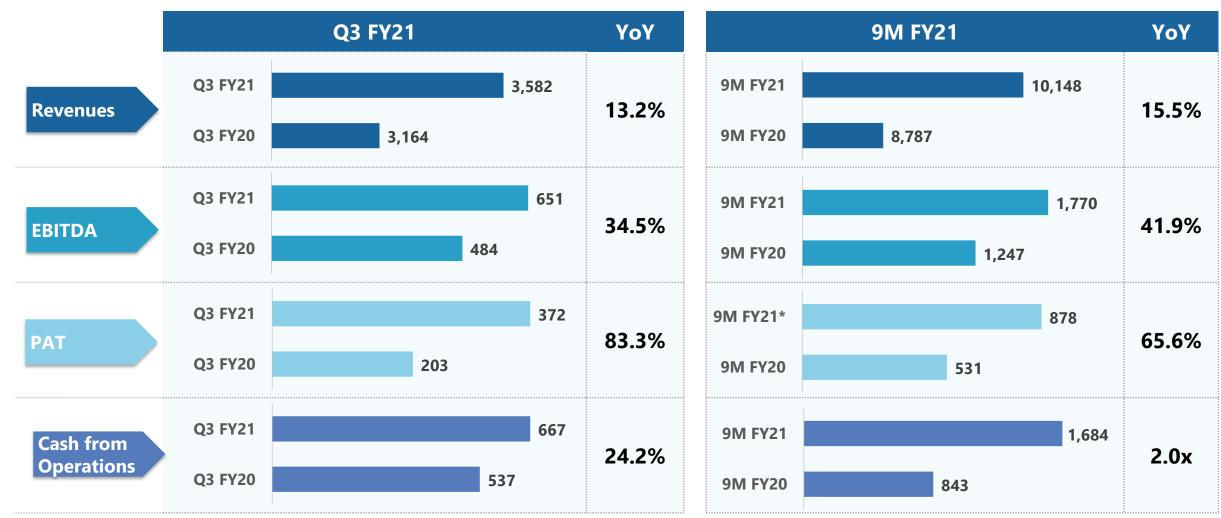




Steady Performance



() ()



*PAT accounting for one-off cost in Q2 FY21







All values in ₹ Mn

Revenue Distribution	Q3 FY21	Q3 FY20	ΥοΥ%	YoY% (Constant Currency)	9M FY21	9M FY20	YoY%	YoY% (Constant Currency)
Formulations	2,285	2,113	8.2%	12.7%	6,549	5,855	11.9%	15.0%
Europe	1,025	974	5.3%	(5.6%)	3,050	2,700	13.0%	2.7%
LATAM	424	287	47.9%	87.0%	1,111	799	<i>39.1%</i>	76.4%
Turkey	343	379	(9.5%)	18.4%	1,098	1,047	4.9 %	24.8%
Emerging Markets	257	367	(30.0%)	(34.8%)	693	998	(30.7%)	(35.3%)
India	236	107	121.6%	121.6%	597	312	<i>91.3%</i>	91.3%
APIs	1,297	1,052	23.3%	20.0%	3,598	2,931	22.7%	17.2%
Global Sales	3,582	3,164	13.2%	15.1%	10,148	8,787	15.5%	15.7%

⁽⁶⁾ Overall Business Grew 15.1% CC during the quarter; strong growth across both APIs and Formulations

- Observation Demonstrable strength in business model with consistency of growth across quarters, YTD growth at 15.7% in challenging environment
 - API Business grew 17.2%
 - Formulations Business grew 15.0%



Alivira wins again at the IHS Animal Pharm 2020 Awards







Animal Pharm's annual industry awards honour achievements within the animal health sector over the calendar year. A panel of judges comprised of industry experts evaluate the nominations and select the winners



Q3 & 9M FY21 Business Review





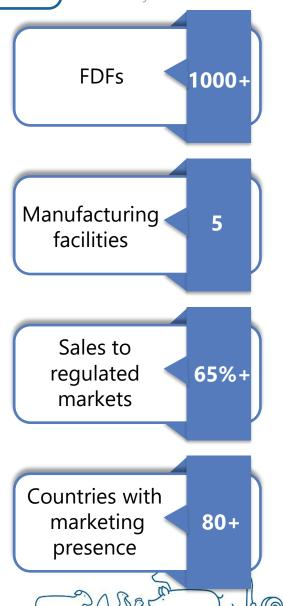
Formulations building on the globally diversified presence...



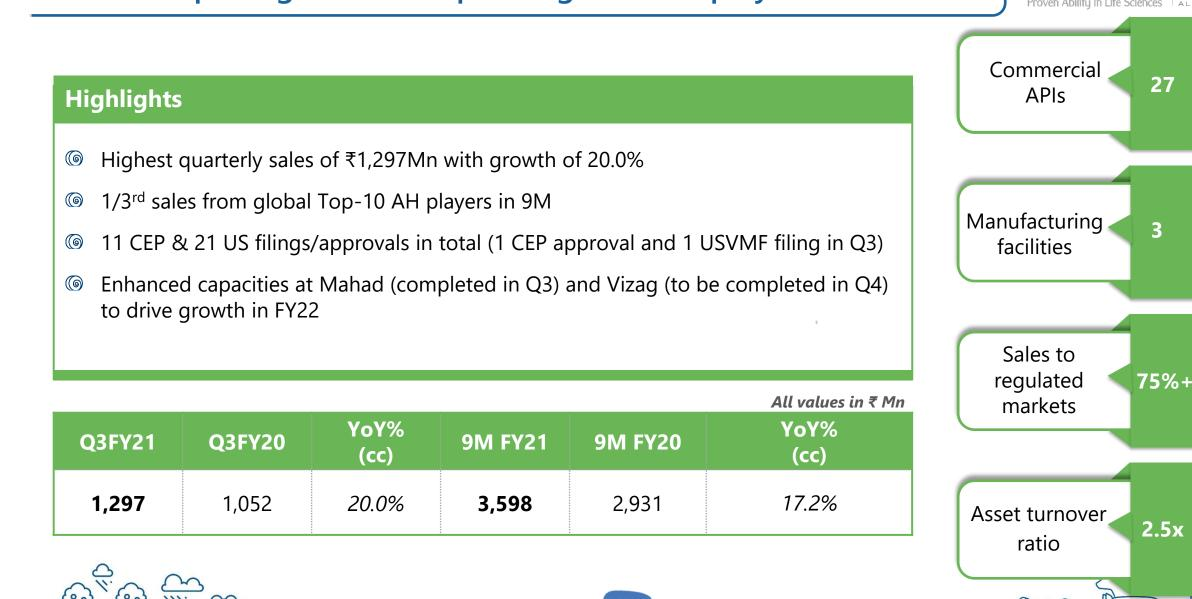


- © Europe subdued due to the operational challenges of the second wave of Covid
 - Spain & Germany impacted while Benelux & Sweden reported strong growth
 - European growth to accelerate as we gain traction in our recent launches of Citramox LA & Halofusol. Tulathromycin launch to reflect from the current quarter
- Brazil & Turkey continue to grow strongly driven by market share gain in existing portfolio and new launches
- India has now emerged as an important market with business more than doubled in last nine months. Integration of Zoetis portfolio in our product offering completed
- © Cautious approach in the Emerging markets with focus only on the secured payment business

					All values in ₹ Mn
Q3FY21	Q3FY20	YoY% (cc)	9M FY21	9M FY20	YoY% (cc)
2,285	2,113	12.7%	6,549	5,855	15.0%





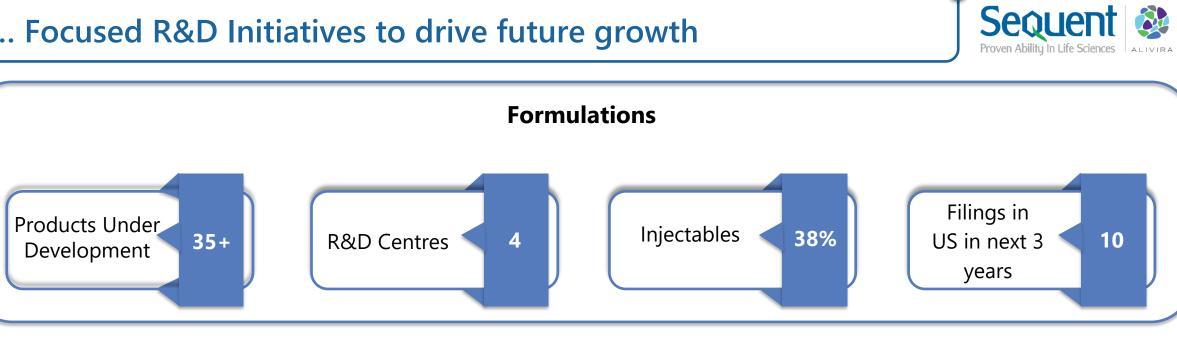


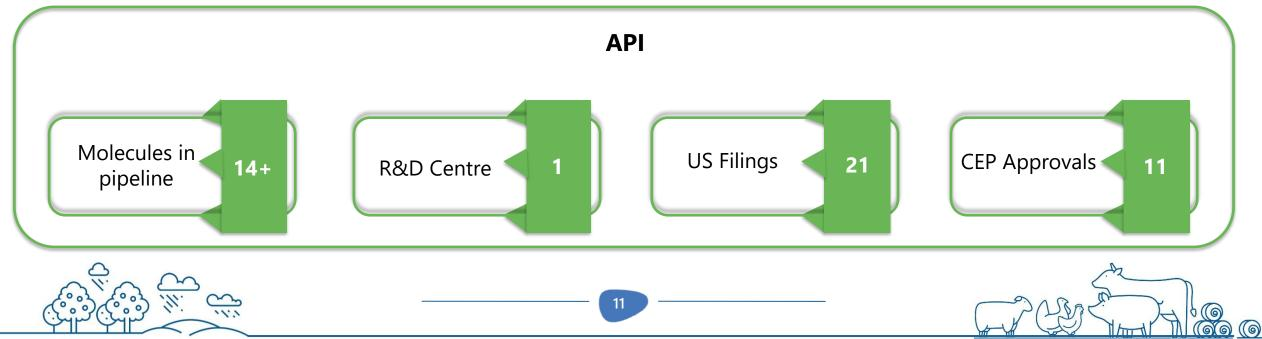
... APIs deepening relationship with global AH players...



iiii (iiiiiiii)

... Focused R&D Initiatives to drive future growth









Consolidated Financials: Q3 and 9M FY21



6

					All v	alues in ₹Mn
PARTICULARS	Q3 FY21 Unaudited	Q2 FY21 Unaudited	Q3 FY20 Unaudited	9M FY21 Unaudited	9M FY20 Unaudited	FY20 Audited
Revenue from Operations	3,582	3,463	3,164	10,148	8,787	11,792
Material Consumption	(1,784)	(1,807)	(1,618)	(5,186)	(4,556)	(6,051)
Gross Margin	1,798	1,656	1,546	4,962	4,230	5,742
%	50.2%	47.8%	48.9%	48.9%	48.1%	48.7%
Operating Expenses	(1,147)	(1,058)	(1,063)	(3,191)	(2,983)	(3,984)
EBITDA	651	598	484	1,770	1,247	1,758
%	18.2%	17.3%	15.3%	17.4%	14.2%	14.9%
Exchange Gain / (Loss)	12	(34)	16	(33)	9	(55)
Other Income	28	26	10	70	83	101
Finance Cost	(62)	(74)	(96)	(212)	(264)	(357)
Depreciation	(116)	(133)	(131)	(379)	(375)	(506)
Exceptional Items	-	(90)	-	(90)	-	-
Earnings Before Tax	513	293	283	1,125	699	941
Taxes	(116)	(80)	(42)	(270)	(61)	(120)
Earnings After Tax	397	214	241	855	638	820
Minority Interest	25	1	38	61	108	121
Earnings after Minority Interest	372	213	203	794	531	699
Earnings per share ₹	1.52	0.86	0.83	3.22	2.17	2.85
			- 13			



	All values in ₹Mn		
Particulars	Dec-20	Sep-20	Mar-20
Shareholders Funds	7,953	7,483	7,428
Minority Interest	511	478	447
Net Debt	1,307	1,496	2,282
Investments	658*	594*	1,313
Tangible Assets	3,561	3,448	3,560
Intangible Assets	2,699	2,737	2,897
Working Capital	3,048	3,042	3,127

*Represents market value of Solara shares

Balance Sheet Highlights

- Cash flow generation of ₹1.5Bn+ from operations drives net debt reduction of ₹975Mn in 9M
- Image of all INR denominated term loans of ₹1,250Mn will lead to substantial interest savings going forward
- Consolidation of minority interest in Turkey and Netherlands completed
- Oriving growth in consonance with continued focus on Working capital







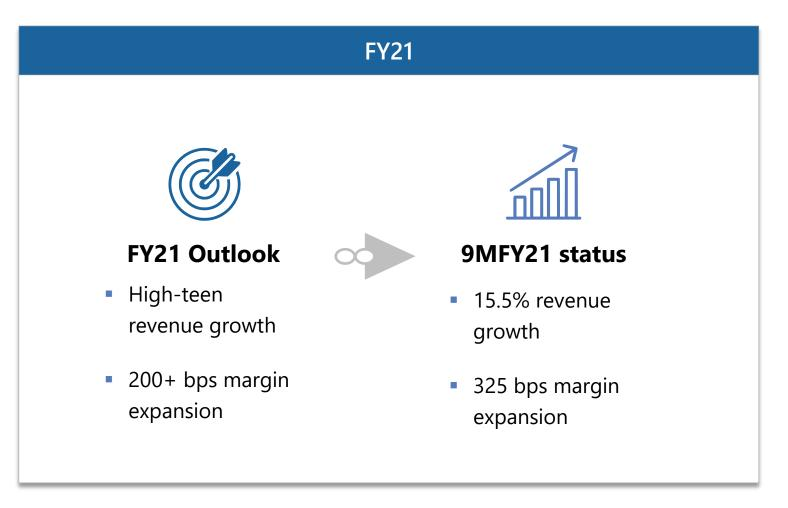
6



Judicious capital utilization and operating leverage leads to 2.5x growth in ROCE













Thank You



For details, feel free to contact:



Registered Office: 301/A, 'Dosti Pinnacle', Plot No. E7, Road No. 22, Wagle Industrial Area, Thane (W), Maharashtra, India Websites: <u>www.sequent.in</u>, <u>www.alivira.co</u> | CIN: L99999MH1985PLC036685 | BSE Code:512529 | NSE: SEQUENT | ISIN: INE807F01027

Certain statements in this document that are not historical facts are forward looking statements. Such forward-looking statements are subject to certain risks and uncertainties like government actions, local, political or economic developments, technological risks, and many other factors that could cause actual results to differ materially from those contemplated by the relevant forward-looking statements. SeQuent Scientific Ltd. will not be in any way responsible for any action taken based on such statements and undertakes no obligation to publicly update these forward-looking statements to reflect subsequent events or circumstances.

