



Investor Presentation – February 2017

Safe Harbor

This presentation and the accompanying slides (the "Presentation"), which has been prepared by Oricon Enterprises Limited (the "Company"), solely for information purposes and do not constitute any offer, recommendation or invitation to purchase or subscribe for any securities, and shall not form the basis or be relied on in connection with any contract or binding commitment whatsoever. No offering of securities of the Company will be made except by means of a statutory offering document containing detailed information about the Company.

This Presentation has been prepared by the Company based on information and data which the Company considers reliable, but the Company makes no representation or warranty, express or implied, whatsoever, and no reliance shall be placed on, the truth, accuracy, completeness, fairness and reasonableness of the contents of this Presentation. This Presentation may not be all inclusive and may not contain all of the information that you may consider material. Any liability in respect of the contents of, or any omission from, this Presentation is expressly excluded.

Certain matters discussed in this Presentation may contain statements regarding the Company's market opportunity and business prospects that are individually and collectively forward-looking statements. Such forward-looking statements are not guarantees of future performance and are subject to known and unknown risks, uncertainties and assumptions that are difficult to predict. These risks and uncertainties include, but are not limited to, the performance of the Indian economy and of the economies of various international markets, competition, the company's ability to successfully implement its strategy, the Company's future levels of growth and expansion, technological implementation, changes and advancements, changes in revenue, income or cash flows, the Company's market preferences and its exposure to market risks, as well as other risks. The Company's actual results, levels of activity, performance or achievements could differ materially and adversely from results expressed in or implied by this Presentation. The Company assumes no obligation to update any forward-looking information contained in this Presentation. Any forward-looking statements and projections made by third parties included in this Presentation are not adopted by the Company and the Company is not responsible for such third party statements and projections.



At a GLANCE

Oricon	Engaged in manufacturing of Pentanes, Liquid Colorants and Pet Bottles
Enterprises Ltd	Owns about 1 acre land at prime location in Worli, Mumbai
OEL)	 Acquired 70% equity stake in Oriental Containers Ltd w.e.f 27th March 2015 – currently, a wholly owned 100% subsidiary
Oricon Properties P. Ltd	Signed JDA with Indiabulls group for about 2 acre land at Worli, Mumbai
100% subsidiary	Land parcel near Near Four Seasons Hotel, Worli, Mumbai
Oriental	Market leader with experience of over 5 decades in Indian caps and closures Industry
Containers Ltd	Well established brands across user industry
100% subsidiary	 Strong presence across Globe through exports to ~40 countries
United Shippers	India's Largest Marine logistics company handling Dry Cargo
Ltd	Operates at 8 minor ports across 3 states with Fleet size of more than 300 equipments
59.05% subsidiary	 Bought back shares of existing shareholders, increasing OEL holding to 59.05% from 50.19%
Shinrai Auto Services Ltd	Exclusive dealer of Toyota cars in South Mumbai
100% subsidiary	Operates 2 showrooms in Nariman Point and Lower Parel



Recent Updates

New Initiatives

- To manufacture new range of packaging products
- Plant to be set u in state of Odisha
- Plant to be set up in 2 phases
- Investment expected to the tune of Rs. 1,000mn
- Entire Investment to be made from internal accruals

Expansion

- Completed Expansion in Oriental Containers Ltd, a wholly owned subsidiary of the company
- Expansion completed in Plastic Closures division
- Expansion to a come at a cost of Rs. 350mn
- Capacity gets enhanced by 1.2bn closures per annum to 8bn closures per annum

New Projects to strengthen Oricon's premier position in India





Oricon Enterprises Ltd (OEL)





Diversified Business

- > Engaged in trading and manufacture of Pentane & others
- > Product Portfolio:
 - NORMAL PENTANE, used as a specialty solvent for extraction of paraffin from kerosene
 - COMMERCIAL PENTANE, used in manufacture of Expandable Polystyrene (EPS)
 - CYCLO PENTANE ISO PENTANE BLEND, used as a blowing agent to produce Poly Urethane Foam (Refrigerators & coolers body & doors)
 - > **PET BOTTLES,** used in Alcohol Industry
 - Manufacturing facilities at Khopoli, Maharashtra for Pentanes & Murbad, Maharashtra for PET Bottles
- Acquired 70% equity stake in Oriental Container Ltd, from OC Holdings Ltd, Mauritius, w.e.f 27th March 2015
- Houses 1 acre land in Worli, Mumbai





















Oricon Properties Pvt Ltd

100% subsidiary of OEL

Monetizing Real Estate in due course

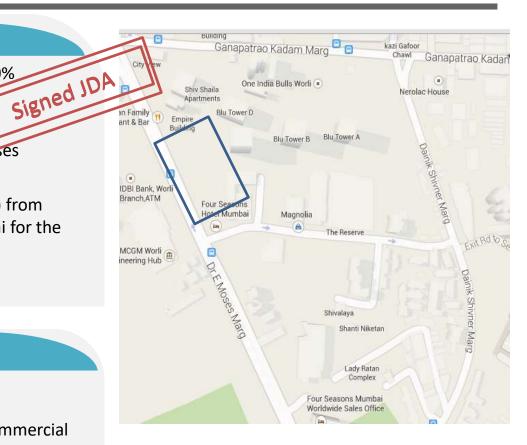
2 acres at Worli, Mumbai

 Housed in Oricon Properties Pvt Ltd – 100% subsidiary of OEL

- Plans to re-develop for Residential Purposes
- Received Commencement Certificate (CC) from Municipal Corporation of Greater Mumbai for the redevelopment to launch project

1 acre at Worli, Mumbai

- Housed in Oricon Enterprises Ltd
- Plans to re-develop for Residential & Commercial Purposes



Adjoining Indiabulls Blu & Near Four Seasons Hotel, Worli, Mumbai



Enters into JDA with Subsidiary of Indiabulls Real Estate

- Entered into Joint Development Agreement (JDA) with Indiabulls Infraestate Limited
- Indiabulls Infraestate Limited, a majority owned subsidiary of the Indiabulls Real Estate Limited, is developing marque project "BLU" at Worli, Mumbai
- JDA to develop 7,810 sq.mtrs plot situated at Dr.E.Moses Road, Worli, Mumbai-400018
- JV partner will develop the land to launch premium residential project
- Company entitled to 30% sharing of the topline revenue of the JV project, subject to certain terms
- In addition, company shall receive ~67,000 sq.ft saleable area duly constructed
- Entire cost of the project shall be borne by JV partner
- Our total share of the project (including Oricon Enterprises) expected to be in region of Rs.650-700 Crs
- Project completion expected in 5 years
- Current cashflow of Rs.310.50 Crs will be utilised for liabilities/debt reduction and expansions in existing businesses





Oriental Containers Ltd

100% subsidiary of OEL





Led by Professional Management

Mr. Rajendra Somani – Managing Director

- Promoter of the company, with over 46 years of experience has
- Associated with OCL since inception
- Successful track record of setting-up and operating several new businesses under Parijat Group
- Also, Managing Director of Oricon Enterprises Ltd

Mr. B.K. Toshniwal – Executive Director & Company Secretary

- Experience of more than 44 years
- Under his leadership, the Company has successfully forayed into several other product lines and scaled up its operations
- Instrumental in managing key customer and supplier relationships
- Oversees day-to-day operations

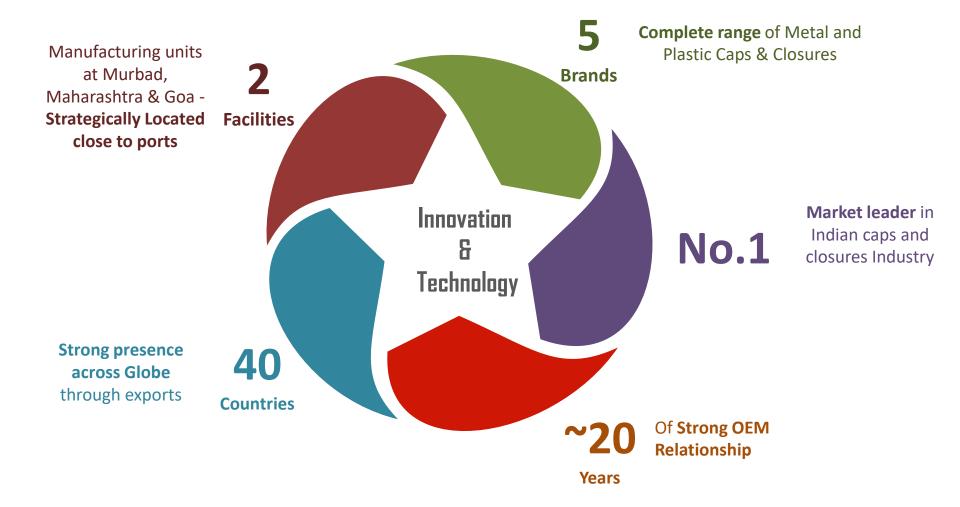
The C	Core Team	Executir	ισ tl	he \	/ision
	Lore realing	LACCULII	IB LI		

Mr. Sudeep Singh	Mr. Srikant Malpani	Mr. S.P. Soparkar
Director – Works (Goa)	Director – Works (Murbad)	Director – Technical
Mr. B.M. Gaggar	Mr. P.K. Talpatra	Mr. V.N. Kamath
CFO	Director – Marketing (Domestic)	Director – Marketing (Exports)





Competitive Edge





Complete Range of Caps & Closures

Plastic Closures - "High Growth Business"



- > Type: Plastic Closure CSD
- > Brand: Bevseal CSD
- End User Industry : Carbonated Soft Drink (CSD)



- Type: Plastic Closure for Water Application
- > Brand: Bevseal Alaska
- End User Industry: Bottled Water



- > Type: Plastic Closure wf/hf
- Brand: Bevseal wf/hf
- > End User Industry: Fruit Juice

Metal Closures – "Stable Business"



- > Type: Crown Caps
- > Brand : **Hycrown**
- End User Industry: CSD, Fruit Juices, Beer, Ketchup



- > Type: Twist-off Caps
- > Brand : **Swageseal**
- End User Industry: Jam, Pickle, Condiment



- > Type: Roll on Pilfer Proof (ROPP) Caps
- > Brand : Topseal, Gloseal, Neeonseal
- End User Industry: Spirits, FMCG, Pharmaceuticals, Cosmetics



- > Type: Aluminum Collapsible Tubes
- > Brand : **Hytubes**
- End User Industry: Pharmaceutical, Cosmetics





Forefront of Technology & Innovation

- > OCL pioneered the implementation of new global technology in caps and closures in India
- > Developed and introduced four new plastic closures in the past three years
- > Developed and introduced new crowns to economize cost

1st To Technology Awards & Introduce **Accolades** > SACMI, Italy for Crowns > Won 8 times the national award > Double ring dry blend crowns and ROPP caps in India "India Star Award" > Haun Chaun, Taiwan > Plastic closures for CSD in > World Star Award in 1994 from for Plastic closures India through compression The World Packaging moulded technology Organisation Siligan White Cap – **USA** for Twistoff caps > Top Chamfered ROPP caps > Asia Star Award in 1997 from The Asia Packaging Federation > D.S. Chemie, Germany > PVC free liner in both regular, for coatings and lining promotional crowns and also > Recently recognized with best materials in closures supplier award by Coca-Cola in crowns category





Strong Customer Profile

Diversified

- Comprises of blue chip global companies in food & beverage (F&B), alcoholic beverages, fast moving consumer goods (FMCG) and pharmaceutical industries
- Key customers command leadership position in their respective industries
 - Coca -Cola Leader in CSD industry
 - UB Leader in Alcoholic Beverage Industry
 - Unilever Leader in FMCG Industry

Deep-Rooted Customer Relationship

- Established Strategic long-term partnerships with customers
- Average customer relationship with the top five customers is ~20 years

Diverse & Fast growing User Industries

Diversified customer base comprising of over 100 domestic and 40 export customers



Accredited as "Approved Vendors" for Leading Global F&B Players



Metal Closure Facility



Strategic Location of Manufacturing

Plastic Closure Facility

- Established in 1998, at Goa
- Situated in close proximity to Murmugao Port, ~20km away
- Dedicated to manufacturing of plastic closures
- Equipped with in-house printing facilities

Plastic Closures	Annual Capacity
Plastic – CSD Caps	3,500 mn caps
Plastic– wf/hf Caps	700 mn caps
Plastic – Water	2,250 mn caps

- Established in 1982, at Murbad -Maharashtra
- Situated in close proximity to Mumbai Port, ~40km away
- Dedicated to manufacturing of metal closures
- Equipped with In-house tool room & inhouse printing facilities

Metal Closures	Annual Capacity
Crown Caps	9,216 mn caps
RoPP Caps	1,800 mn caps
Twist off Caps	140 mn caps
Aluminium Tubes	120 mn tubes

Strategically located in South & West of India – Two Largest Beverage consuming regions





Growth Opportunities



Export Opportunities

- Most of key export markets significantly under-served
- Increasing penetration of MNC in these markets provide strong potential for future growth



Growing Plastic Closures Demand

Industry trend shifting towards plastics with increasing manufacturing of carbonated soft drinks, fruit juices, bottled water in PET bottles



Low per capita expenditure on Packaging in India

- Low penetration levels in all the end user markets
- Rapidly changing socio-economic factors



Fast Growing User Market

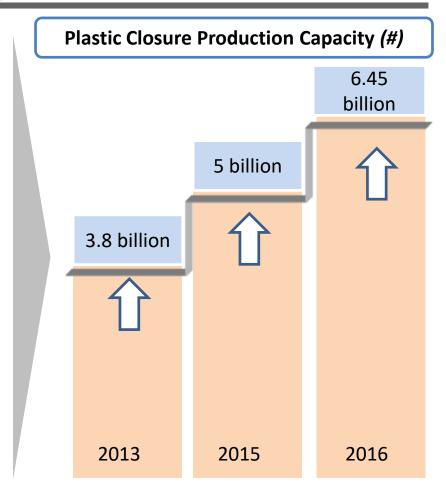
- Urbanization & rising consumer income levels will lead to rise in demand for packaged food & beverage products
- F&B companies aggressively expanding capacity to tap growing demand





Capitalizing on Growth Opportunities

- Global containers & Packaging market valued at USD 583 bn, estimated to grow at 6.8% CAGR over 2013-2018
- Indian CSD Industry valued at USD 2.4 bn, estimated to grow at 8% CAGR over 2013 - 2018
- Indian Alcoholic Beverages market valued at USD 35 bn, estimated to grow at 12% CAGR over 2013-2018
- Indian Package Bottled Water Market, valued at USD 1.8 bn, estimated to grow at 19% CAGR over 2013-2018
- Key Customers investing in India to capture bigger share of growing market
 - Expanding capacity
 - Increasing marketing expenses for deeper penetration

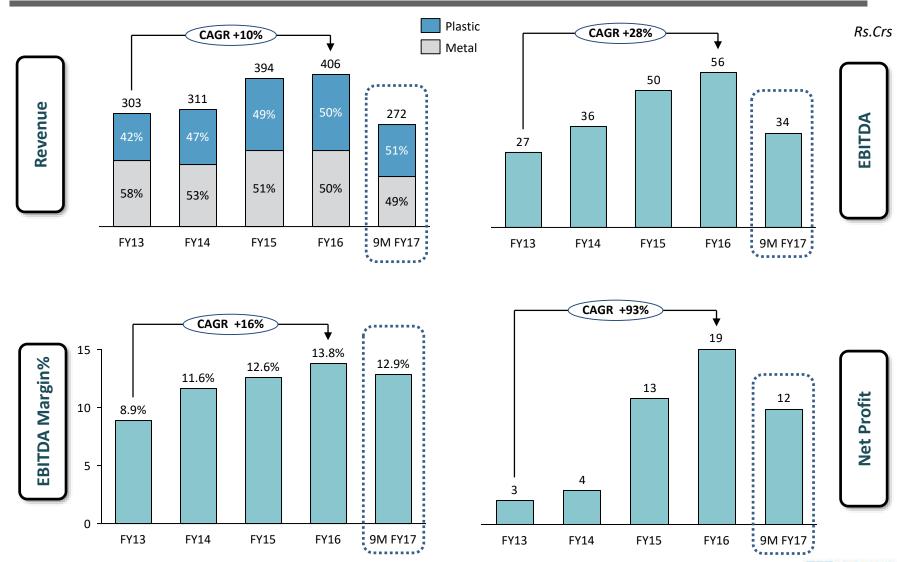


Investing in Capacity Expansion to Capitalize on Growth Opportunities





Financial Indicators







United Shippers Ltd

59.05% subsidiary of OEL







Led by Professional Management

Mr. Sevantilal Jivanlal Parekh – Chairman & Managing Director

- Promoter of the company
- With over 50 years of experience across industries including shipping, construction, manufacturing, investment and finance

Mrs. Sujata Parekh Kumar – Joint Managing Director

- Promoter of the company
- With over 34 years of experience across industries including shipping, investment, insurance and finance

Mr. Paras Dakalia

Director - Finance

Capt. Sanjay Goel

Director - Operations

Capt. Dinyar Karai

CEO - Gujarat

Mr. Ravi Kothari

Senior GM – Operations (Gujarat)

Capt. Sandeep Agarwal

GM - Operations





Supported by Strategic Investors



Logiscor Ltd (Scorpio Group) - Marshal Island

- Holds 10.88% in USL
- A leading independent provider of crude oil and petroleum products transportation services



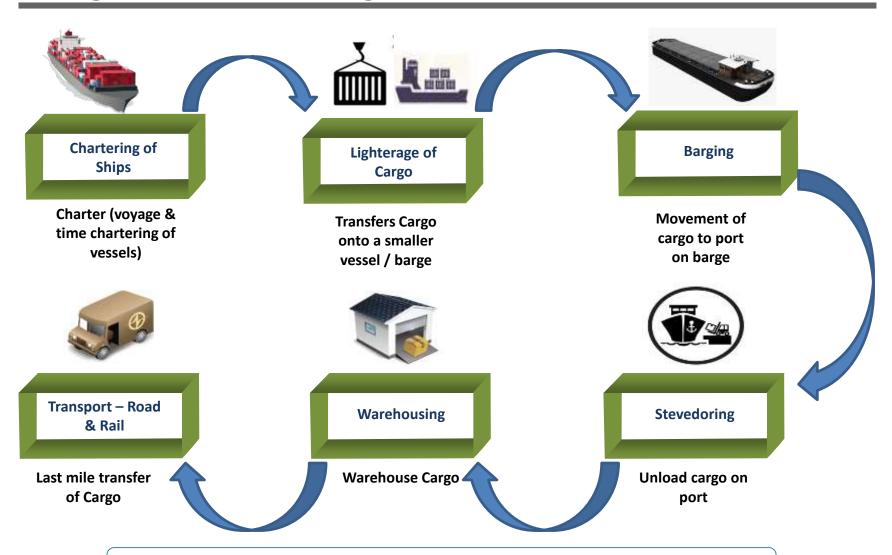
Mr. Vallabh Bhansali

- Holds 8.18% in USL through family investments
- Co-founder and Chairman of Enam Financial Consultants Pvt. Ltd





Integrated Marine Logistics Services







Corporate Structure

United
Shippers Ltd

USL Shipping DMCEST

UAE

Subsidiary – 100%

Primary
Activity:
Chartering of
Vessels

Bulk Shipping Pte. Ltd

Singapore

Subsidiary – 100%

Primary
Activity:
Chartering of
Vessels &
Investments

USL NMM Logistics Ltd

Mumbai

Subsidiary – 100%

Primary
Activity:
Own and
operate grabs

USL Coeclerici Logistics Pvt. Ltd

Mumbai

Subsidiary – 100%

Primary
Activity:
Mid-stream
unloading of
bulk cargo
using Floating
Crane Vessel

Shakti Clearing Agency Pvt. Ltd

Bedi

Subsidiary – 100%

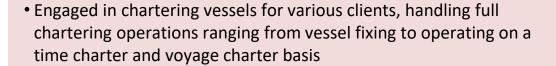
Primary
Activity:
Operates Jetty
at Bedi Port,
near Jamnagar
in Gujarat





Subsidiary: *USL Shipping DMCEST*

- Set-up in 2004, as 100% Subsidiary of United Shippers Ltd
- Based and registered in Dubai Maritime City, Dubai
- Bulk Shipping Pte. Ltd 100% subsidiary of USL DMCEST, registered in Singapore



- Specializes in commodities like iron ore, Cement clinker, Aggregates, Jumbo bags, Bauxite, Laterite, Coal, Gypsum, Petcoke, Met coke and any other dry bulk cargo.
- Volumes handled 13.93 Lakh Metric Ton in FY16
- Revenue of Rs. 107 Crs in FY16, contributing 27% of Consolidated Sales







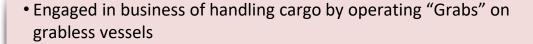




Subsidiary: *USL NMM Logistics Ltd*



• Set-up in 2006, as 100% Subsidiary of United Shippers Ltd





 Owns 13 SMAG Radio Remote controlled Grabs of different variants

- Volumes handled 1.64 Lakh Metric Ton in FY16
- Revenue of Rs. 0.50 Cr in FY16, contributing 0.13% of Consolidated Sales





Subsidiary: USL Coeclerici Logistics Pvt Ltd

- Set-up in 2011
- Incorporated with purpose of construction and operating of Floating Crane Vessel
- Facilitates handling cargo in mid-sea for discharging of cargo from grabless vessel
- 1st Floating Crane Vessel construction completed and operational since 2012
- Invested in 3 more floating cranes in FY16

- Volumes handled 31.71 Lakh Metric Ton in FY16
- Revenue of Rs. 23.94 Crs in FY16, contributing 6.09% of Consolidated Sales











Subsidiary: Shakti Clearing Agency Pvt Ltd





- Acquired 100% equity stake in Shakti Clearing Agency Pvt Ltd
- Subsidiary of USL wef 28th March 2014
- Shakti Clearing Agency has exclusive license to operate 90 meters jetty and back-up area at Bedi Port, Gujarat
- Handles dry bulk cargo

- USL has been present at this port & paid jetty usage charges
- Revenue of Rs. 5.62 Crs in FY16, contributing 1.43% of Consolidated Sales





Servicing clients from Presence in 3 states

Presence across Ports in Gujarat

- Navlakhi
- Bedi
- Sikka
- Sanghipuram
- Singach
- Magdalla

Presence across Ports in Maharashtra

- Dharamtar
- Dahanu

Presence across Ports in Tamil Nadu

Tuticorin







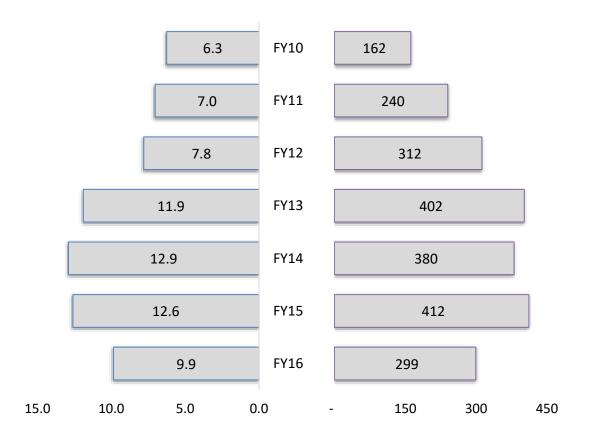
Volume growth supported by strong fleet

Equipment Fleet Size (#)

Volume Handled (Million MT)

Revenue (Rs.Crs)#

Equipment	As on March 31, 2016
Self Propelled Barges	27
Excavators	55
Payloaders	50
Dumpers	120







Investments in Private Jetty

Owns Private Jetty at Navlakhi Port, Gujarat

- ➤ Became operational in April 2000 with an investment of ~Rs. 5.1 Crs
- Initially, USL had sole right to use jetty for 10 years, which then got extended for 5 years by Gujarat Maritime Board
- ➤ USL capable of handling cargo at Navlakhi jetty, at discharge rate of 10,000 16,000 Tons per weather working day throughout the year
- Due to polluting nature of coal, coal handling is restricted at many ports. This makes Navlakhi, an ideal port for import of coal for power and cement plants located in Gujarat & North India

License to Operate Jetty at Bedi Port, Gujarat

- Shakti Clearing Agencies Pvt Ltd is licensed to operate jetty at Bedi Port, in Gujarat
- USL acquired Shakti Clearing Agencies Pvt Ltd in March 2014





Growth Opportunities



Minor Ports growing faster than major ports

- Gaining volume share and a major chunk of traffic shifting from major ports to non-major ports
- ➤ Minor ports contributing ~44% of total traffic in FY15



<u>Infrastructure development driving demand for core commodities</u>

- Special Economic Zones are being developed in close proximity to several ports
- > Increase in demand for iron and steel and coal and other core commodities



Increasing trade activities

- India's 200 non-major ports are strategically located on the world's shipping routes
- By FY17, cargo capacity in India is expected to increase to 2,493.1 MMT from 1,245.3 MMT in FY12



Government Focus on Port Development

- Government initiated National Maritime Development Programme and National Maritime Agend to develop the maritime sector
- Expanding port development and distribution facilities in India





Capitalizing on Growth Opportunities

2016

Gross Fixed Assets# (Rs. Crs) Rs. 229 Crs Rs. 259 Crs Rs. 231 Crs Rs. 221 Crs

- Investing in Equipment fleet
- > Strengthen Execution Capabilities to offer:
 - End-to-end logistics Solutions
 - Discharge Guarantees
 - Improved Product handling
 - Guaranteed Delivery with "No pilferages"

Capitalize on Growth Opportunities with Strong Execution Capabilities & more than 6 decades of Experience



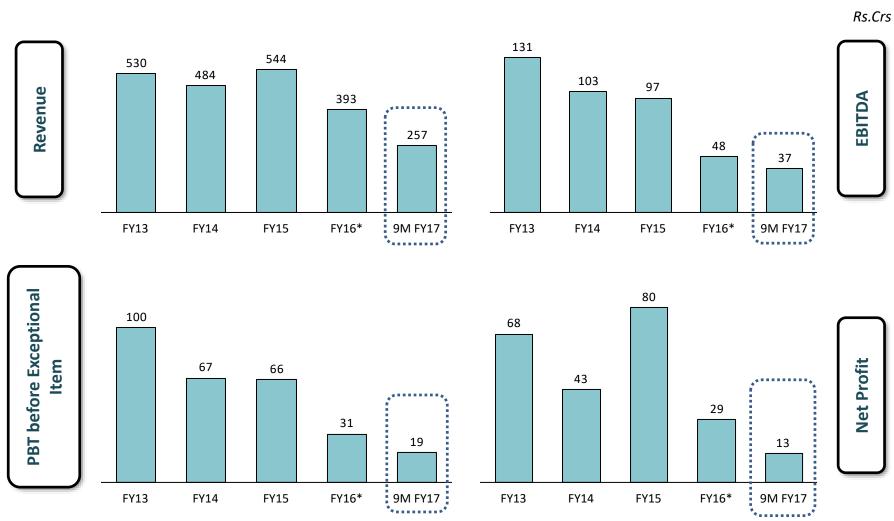
2015

2014

2013



Financial Indicators



Note: Consolidated Results



^{*} USL sold its stake in JV company, Dharamtar Infrastructure Ltd in May'16. Profit from sale of its stake has been accounted as exceptional item





Consolidated Financial Highlights Oricon Enterprises Ltd





9M FY17 - Consolidated Profit & Loss

Rs. Crs	Q3 FY 17	Q3 FY 16	Growth	9M FY17	9M FY16	Growth
Revenue	285	239	19%	843	897	-6%
Consumption of RM	46	39		148	171	
Purchase of Traded Goods	82	76		250	217	
Increase/Decrease in stock trade	-4	5		-2	5	
Employee Benefit Expenses	18	18		53	55	
Charter Freight Charges	12	4		21	68	
Stores & Spares	7	7		24	28	
Other Expenses	99	83		280	273	
EBITDA	25	7	243%	68	78	-13%
Margin	8.9%	3.1%		8.1%	8.7%	
Other Income	9	18		33	23	
Interest	5	5		15	19	
Depreciation	16	16		49	41	
PBT before Exceptional Item	13	4	207%	38	41	-7%
Exceptional Item	0	1		5	11	
PBT	13	6	142%	43	52	-17%
Tax	4	1		14	16	
PAT	9	4	117%	29	35	-19%
Minority Interest	3	-1		5	14	
PAT (after MI)	7	5	27%	23	21	10%
Margin	2.3%	2.2%		2.7%	2.3%	



Consolidated Balance Sheet

Rs. Crs.	Sep-16	Mar-16
Shareholder's Fund	661	644
Share capital	31	31
Reserves & Surplus	629	612
Minority Interest	183	180
Non-current liabilities	478	236
Long term borrowings	413	183
Other non-current liabilities	65	53
Current liabilities	357	474
Short term borrowings	197	193
Trade Payables	73	86
Other current liabilities	87	195
Total Liabilities	1,678	1,533

Rs. Crs.	Sep-16	Mar-16
Non-current assets	913	1,115
Fixed assets	577	864
Long-term loans and advances	80	71
Other non-current assets	256	180
Current assets	765	417
Current Investments	121	63
Inventories	375	108
Trade receivables	175	183
Cash & Cash equivalents	25	19
Other current assets	69	44
Total Assets	1,678	1,533



Segment Highlights – 9M FY17

Rs. Crs	9M FY17	9M FY16	9M FY17	9M FY16	9M FY17	9M FY16
	Reve	enue	EB	ВІТ	EBI	Т %
Packaging	265.3	300.1	17.7	22.0	6.69%	7.33%
Logistics	256.7	306.5	10.3	19.7	4.03%	6.43%
Automobiles	292.8	240.1	4.1	-1.8	1.39%	NA
Others	30.8	51.6	-2.6	2.4	NA	4.61%



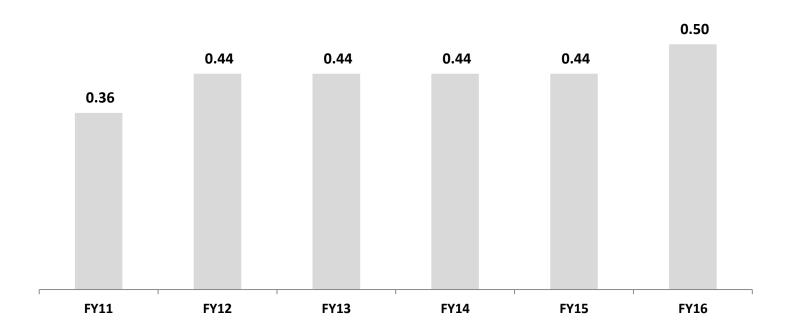
Annual - Consolidated Profit & Loss

Rs. Crs	FY16	FY15
Revenue	1,169	1,048
Consumption of RM	228	100
Purchase of Traded Goods	271	302
Inc/Dec in stock trade	15	(9)
Employee Expenses	73	52
Charter Freight Charges	83	103
Stores & Spares	41	13
Other Expenses	361	396
EBITDA	97	91
Margin	8.3%	8.7%
Other Income	29	33
Interest	28	16
Depreciation	57	38
PBT before Exceptional Item	42	71
Exceptional Item	7	57
РВТ	49	129
Tax	16	44
PAT	32	85
Minority Interest	14	42
PAT after MI	19	43
Margin	1.6%	4.1%



Dividend Track Record

Dividend per Equity Share (Rs.)



Total dividend of Rs.0.50 per share of Rs. 2 each



For further information, please contact:

Company:	Investor Relations Advisors :
Oricon Enterprises Ltd. L28100MH1968PLC014156 Mr. B M Gaggar bmg@ocl-india.com	Strategic Growth Advisors Pvt. Ltd. U74140MH2010PTC204285 Mr. Shogun Jain / Mr. Jigar Kavaiya shogun.jain@sgapl.net / jigar.Kavaiya@sgapl.net 07738377756 / 09920602034
www.oriconenterprises.com	www.sgapl.net

