It's the way you make me feel

Investor Presentation Q3FY23 & 9M FY23

Monte Carlo Fashions Limited









>>>>>>









01 Financial Highlights03	
02 Company Overview14	
03 Investment Rationale	
04 Annexure	

Ě

Financial Highlights

Investor Presentation Q3FY23 & 9MFY23









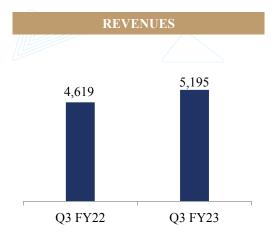
>>>>>

9M FY23: Performance at a Glance

- Revenue for 9MFY23 stood at ₹ 8,810 Mn up by 19% YoY. The Company reported its good sales for 9M on the back of strong brand positioning, quality products aided by normalised macro environment.
- Reported an Operating EBITDA of ₹ 1,854 Mn for 9MFY23 up by 18% YoY and EBITDA
 Margin of 21%
- Cash PAT for 9MFY23 stood at ₹ 1,415 Mn
- Business Update:
 - Cotton segment contributed 51.4% to the total revenue
 - Online sales contributed ₹ 287.4 Mn in Q3 FY23, bringing it to ₹ 409.18 Mn for 9MFY23
 - Online Sales through our own portal stood at ₹27.5 Mn for 9MFY23

Q3 & 9M FY23: Financial Highlights

Investor Presentation Q3FY23 & 9MFY23



REVENUES

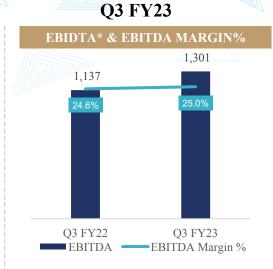
7,419

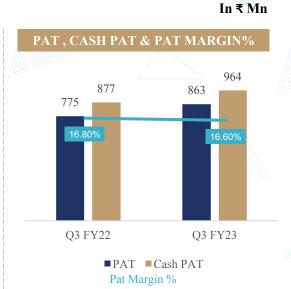
9M FY22

*EBITDA excludes other income

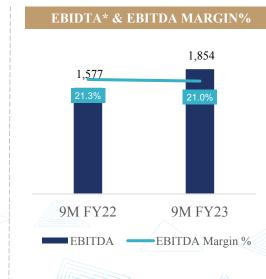
8,810

9M FY23

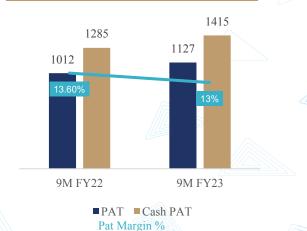




9M FY23



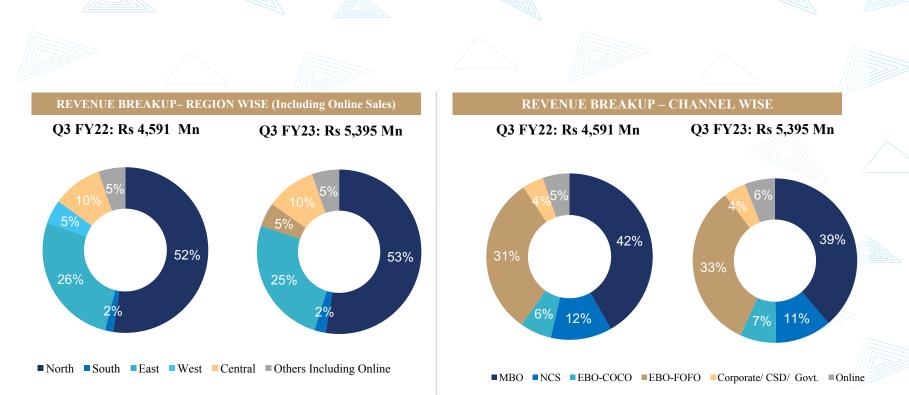
PAT, CASH PAT & PAT MARGIN%

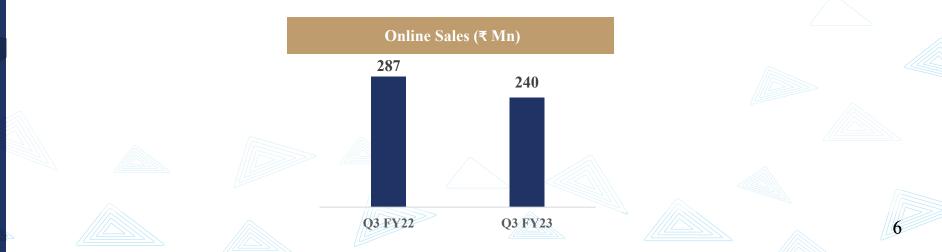


MONTE CARLO Internet feel

Q3 FY23: Revenue Details

 •
 •
 •
 •
 •
 •
 •
 •
 •
 •
 •
 •
 •
 •
 •
 •
 •
 •
 •
 •
 •
 •
 •
 •
 •
 •
 •
 •
 •
 •
 •
 •
 •
 •
 •
 •
 •
 •
 •
 •
 •
 •
 •
 •
 •
 •
 •
 •
 •
 •
 •
 •
 •
 •
 •
 •
 •
 •
 •
 •
 •
 •
 •
 •
 •
 •
 •
 •
 •
 •
 •
 •
 •
 •
 •
 •
 •
 •
 •
 •
 •
 •
 •
 •
 •
 •
 •
 •
 •
 •
 •
 •
 •
 •
 •
 •
 •
 •
 •
 •
 •
 •
 •
 •
 •
 •
 •
 •
 •
 •
 •
 •
 •
 •
 •
 •
 •
 •
 •



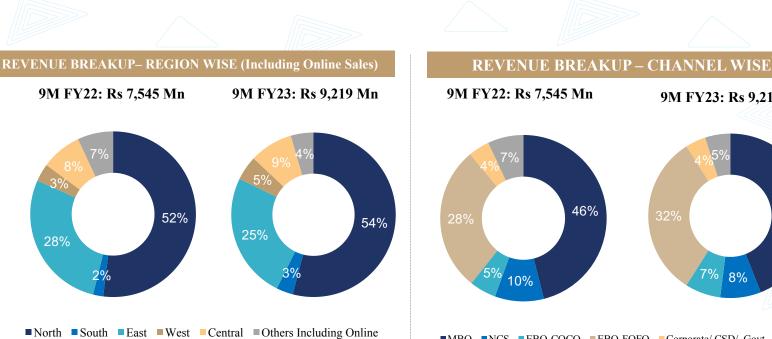


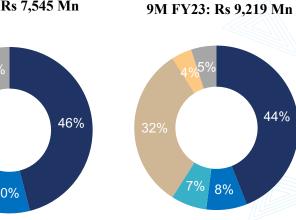
MONTE CARLO It's the way you make me feel

9M **FY23:** Revenue Details

. .

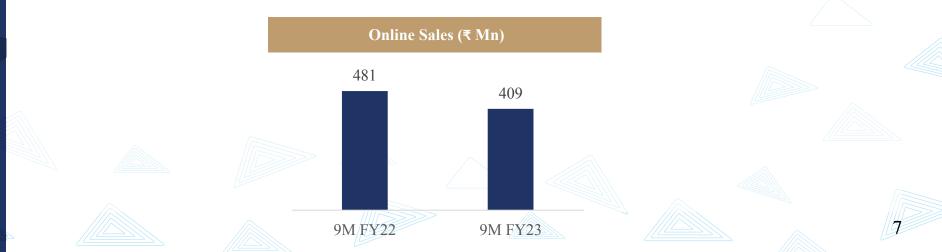
Investor Presentation O3FY23 & 9MFY23





44%

■MBO ■NCS ■EBO-COCO ■EBO-FOFO ■Corporate/CSD/ Govt. ■Online



MONTE CARLO INC. It's the way you make me feel

Q3FY23 & 9MFY23: Revenue Analysis

Investor Presentation Q3FY23 & 9MFY23

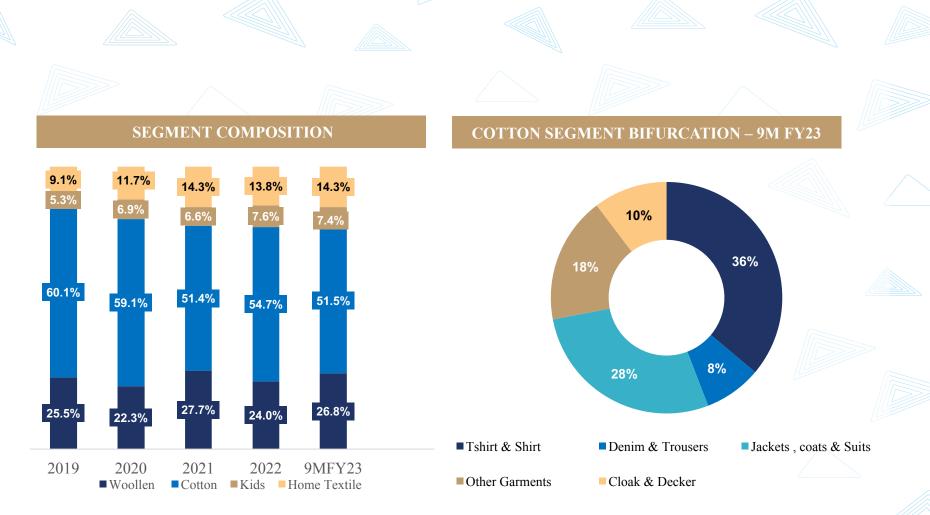
REVENUE BREAKUP - SEGMENT WISE					
In ₹ Mn	Q3 FY22	Q3 FY23	9M FY22	9M FY23	FY22
Total Revenues*	4,591	5,395	7,545	9,219	9,239
Cotton Segment	47.8%	47.9%	50.3%	51.5%	54.7%
Woollen Segment	33.1%	34.3%	26.6%	26.8%	24.0%
Home Textiles	10.5%	9.9%	15.5%	14.3%	13.7%
Kids	8.6%	7.9%	7.6%	7.4%	7.6%

• Revenue from core products (Excluding Yarn, Fabrics & Miscellaneous sales)

Q3 FY22 Sales of scrap and accessories was Rs. 6.19 Mn, Other Operating revenue was Rs. 5.52 Mn & INDAS adj. was Rs. 16.02 Mn Q3 FY23 Sales of scrap and accessories was Rs. 25.62 Mn, Other Operating revenue was Rs. 6.86 Mn & INDAS adj. was Rs. -239.24 Mn 9M FY22 Sales of scrap and accessories was Rs. 20.41 Mn, Other Operating revenue was Rs. 9.67 Mn & INDAS adj. was Rs. -156.66 Mn 9M FY23 Sales of scrap and accessories was Rs. 36.57 Mn, Other Operating revenue was Rs. 13.53 Mn & INDAS adj. was Rs. - 459.5 Mn FY22 Sales of scrap and accessories was Rs. 26.76 Mn, Other Operating revenue was Rs. 13.87 Mn & INDAS adj. was Rs. -236.61 Mn MONTE CARLO Internet feel

Diversified Portfolio

Investor Presentation Q3FY23 & 9MFY23



• The company is focusing on the diversification strategy, emphasising more on cotton segment

• Cotton share maintained above 50% of total 9MFY23 revenue reflecting shift towards Cotton from Woollen segment

MONTE CARLO IL's the way you make me feel

Q3FY23 & 9MFY23: Profit and Loss Statement

(Standalone)

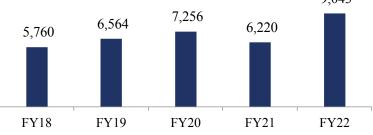
Particulars (In ₹ Mn)	Q3 FY23	Q3 FY22	ΥοΥ%	9M FY23	9M FY22	ΥοΥ%	FY22
Revenue From Operations	5195	4619	12%	8810	7,419	19%	9043
Material Cost	2903	2678	8%	4494	3,914	15%	4677
Gross Margin	2292	1941	18%	4316	3505	23%	4366
Gross Margin %	44.1%	42.00%	212bps	49%	47.20%	179bps	48.3%
Personnel Expenses	276	251	10%	710	614	16%	812
Advertisement Expenses	149	83	80%	325	145	124%	241
Other Expenses	566	470	25%	1427	1169	24%	1512
Operating EBITDA	1301	1137	14%	1854	1577	18%	1801
EBITDA Margin %	25.0%	24.60%	44bps	21%	21.30%	-26bps	19.9%
Other Income	59	49	20%	131	172	-24%	255
Depreciation	101	102	-1%	287	273	5%	373
Finance cost	98	43	128%	191	115	65%	157
РВТ	1161	1041	12%	1507	1361	11%	1526
Tax Expense	298	266	12%	380	349	9%	386
РАТ	863	775	11%	1127	1012	12%	1140
PAT Margin %	16.6%	16.80%	-21bps	13%	13.60%	-79bps	12.6%
EPS (Rs.)	41.63	37	13%	54	49	11%	55

MONTE CARLO INC. It's the way you make me feel

Financial Performance

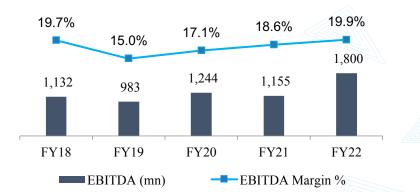
Investor Presentation Q3FY23 & 9MFY23



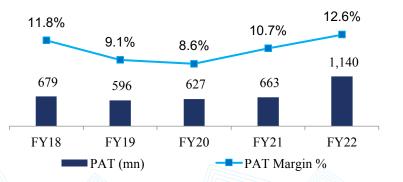


EBITDA & EBITDA MARGIN

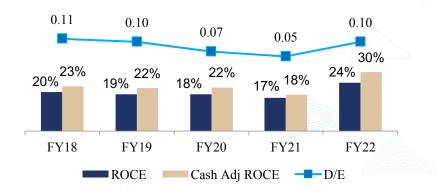
In ₹ Mn



PAT & PAT MARGIN



LEVERAGE & RETURN RATIOS



Note - EBITDA does not include other income

Revenues exclude Raw Material Sales (Yarns, Fabrics & Trims)

Inventory Data related to FY18 onwards is according to the cost method of valuation and the data related prior to FY18 is according to retail method of valuation

MONTE CARLO INC.

Q3FY23 & 9MFY23: Highlights

•••

•••

Investor Presentation Q3FY23 & 9MFY23

RECOGNITION FOR EXCELLENCE



WE START THE YEAR BY BEING RECOGNIZED BY THE

MONTE CARLO

It's the way you make me feel





9M FY23 Advertising Campaigns

.

Investor Presentation Q3FY23 & 9MFY23





PRINT









OTHERS



Company Overview

 •
 •
 •
 •
 •
 •
 •
 •
 •
 •
 •
 •
 •
 •
 •
 •
 •
 •
 •
 •
 •
 •
 •
 •
 •
 •
 •
 •
 •
 •
 •
 •
 •
 •
 •
 •
 •
 •
 •
 •
 •
 •
 •
 •
 •
 •
 •
 •
 •
 •
 •
 •
 •
 •
 •
 •
 •
 •
 •
 •
 •
 •
 •
 •
 •
 •
 •
 •
 •
 •
 •
 •
 •
 •
 •
 •
 •
 •
 •
 •
 •
 •
 •
 •
 •
 •
 •
 •
 •
 •
 •
 •
 •
 •
 •
 •
 •
 •
 •
 •
 •
 •
 •
 •
 •
 •
 •
 •
 •
 •
 •
 •
 •
 •
 •
 •
 •
 •
 •













Monte Carlo: INDIA'S First Organised Lifestyle

Apparel Brand

Investor Presentation Q3FY23 & 9MFY23



Strong Pedigree

Leading Winter wear Brand, launched in 1984 promoted by Sh. Jawahar Lal Oswal ,CMD, Oswal woolen Mills Ltd and Nahar Group



Super Brand

Recognized as Super brand for woolen knitted apparel in India



Wide Reach

Presence across India through various distribution channels



Cash Balance Cash balance of Rs. 2,647 Mn as on 31st December 2022

(includes cash and bank balance along with current and non-current investments)



Manufacturing Plants 2 Manufacturing Plant located in Ludhiana



Diversified Product Portfolio

Successfully diversified brand across Woollen, Cotton, Kids & Home Furnishing



In House Designing Team

35+ professionals closely tracking the trending global fashion



Low Debt

Long-Term borrowing at Rs. 59 Mn as on 31st December 2022

MONTE CARLO IL's the way you make me feel

Diversified Product Portfolio

Investor Presentation Q3FY23 & 9MFY23

TRENDY AND PREMIUM QUALITY APPROACH TO CLOTHING

Range	Woolen	Cotton	Home Furnishing	Kids	~
Monte Carlo Mid Premium / Premium	Sweaters, Pullovers thermals, woolen accessories (caps, mufflers, shawls, stoles)	Shirts, trousers, t-shirts, track-suits and jackets	Mink blankets, bed sheets and quilts	-	Alpha O
Luxuria - Mid Premium / Premium	Cash wool sweaters , blazers ,coats	Cotton Shirts, trousers and t-shirts	-	-	Alpha Q
Denim- Mid Premium / Premium	-	Denim Trouser (jeans) and Shirts	-	-	TWEENS MONTE GARLO
Alpha – Women wear	Sweaters, cardigans	Shirts, T-shirts, Trousers , jackets and sweat-shirts	-	Sweat - Shirts	
Tweens – Kids wear (7-13 years)	-	-	-	Sweaters, Cardigans, Shirt, T-Shirts and Bottoms	
Cloak & Decker– Men's wear	Sweaters, cardigans	Cotton and cotton blended T-shirts	-		
Rock It – Sports wear		Tank, Polo T-Shirt, Shorts, Track Pants	-	-	rock.it

Our Business Model

Investor Presentation Q3FY23 & 9MFY23



DESIGNING IS AN ONGOING PROCESS THROUGHOUT THE YEAR FOR BOTH COTTON AND WOOLLEN GARMENTS

PRODUCTION OF PLAIN AND BASIC DESIGNS CONTINUE THROUGHOUT THE YEAR FOR BOTH WOOLLEN AND COTTON GARMENTS



Distribution Model

Investor Presentation Q3FY23 & 9MFY23



	Distributors					
Distribution Sale Model	Pre-Booking of orders Outright Sales	SOR – Sale or Return / Outright Sales	Pre-Booking of orders Outright Sales	Inventory owned by Company	Pre-Booking of orders Outright sale	
Goods Return Risk	No	Yes	No	N.A	Minimal 5% - 10 % of Products Return Allowed	
Discount Sharing	No	Yes	Yes	Yes	Yes Range of 5% - 17.5%	2
Payment Collection Credit Risk	Exclusive commissioned agents are liable to pay	Reputed retail chains	Exclusive commissioned agents are liable to pay	-	Bank guarantee's and PDC taken from franchise	

Investment Rationale

 •
 •
 •
 •
 •
 •
 •
 •
 •
 •
 •
 •
 •
 •
 •
 •
 •
 •
 •
 •
 •
 •
 •
 •
 •
 •
 •
 •
 •
 •
 •
 •
 •
 •
 •
 •
 •
 •
 •
 •
 •
 •
 •
 •
 •
 •
 •
 •
 •
 •
 •
 •
 •
 •
 •
 •
 •
 •
 •
 •
 •
 •
 •
 •
 •
 •
 •
 •
 •
 •
 •
 •
 •
 •
 •
 •
 •
 •
 •
 •
 •
 •
 •
 •
 •
 •
 •
 •
 •
 •
 •
 •
 •
 •
 •
 •
 •
 •
 •
 •
 •
 •
 •
 •
 •
 •
 •
 •
 •
 •
 •
 •
 •
 •
 •
 •
 •
 •
 •

Investor Presentation Q3FY23 & 9MFY23

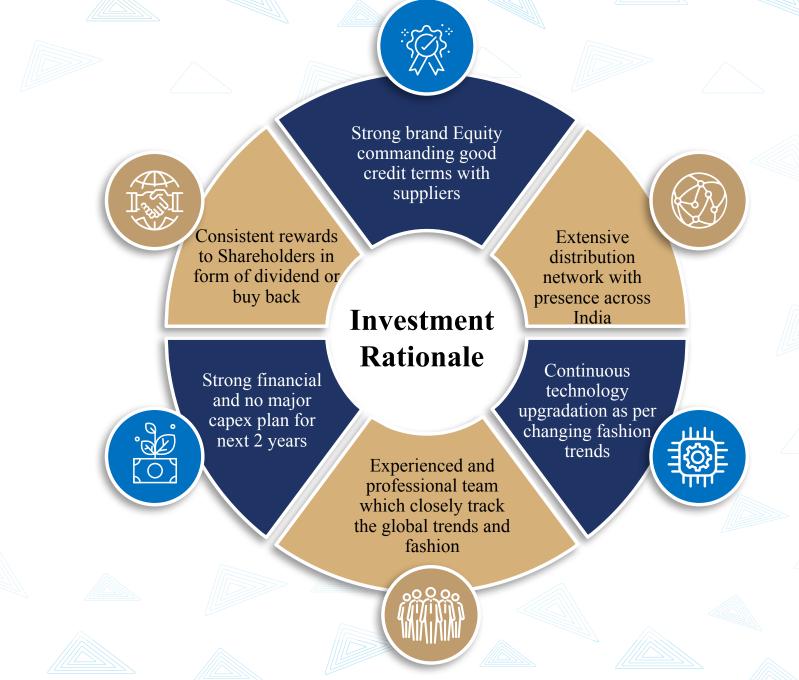








Investment Rationale

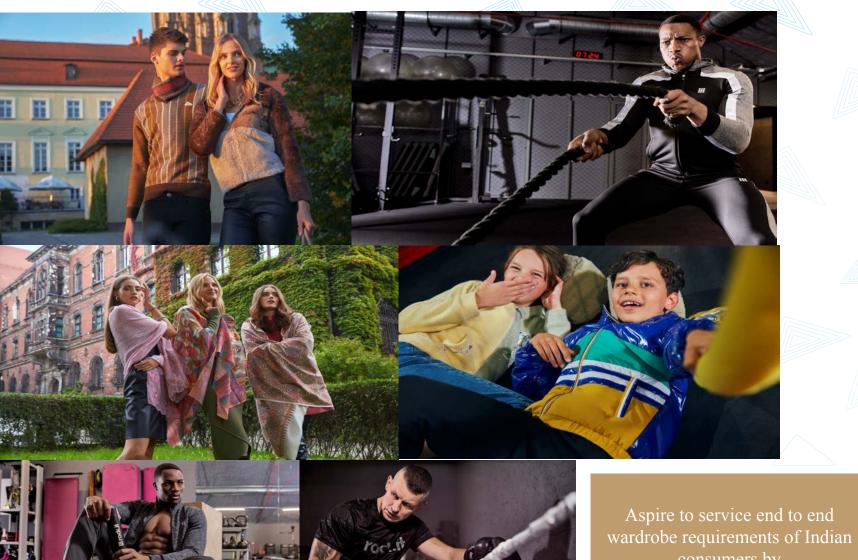




Strong brand equity

- Monte Carlo" has Strong Brand Equity
- Being a Premium Brand, Monte Carlo enjoys Pricing Power & Customer Loyalty
- Regular Investment in Brand Building & Marketing Initiatives

Investor Presentation Q3FY23 & 9MFY23

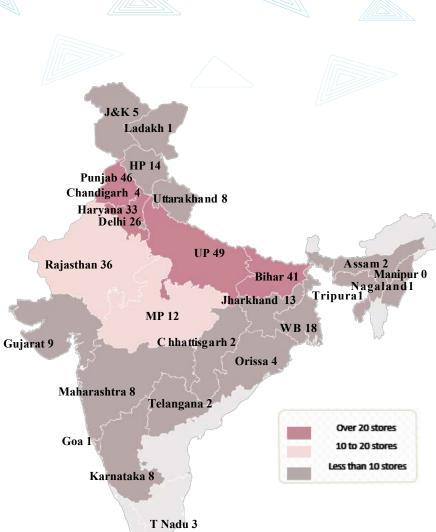


further introducing exciting range of new products

MONTE CARLO INC. It's the way you make me feel

Our Pan-India Presence

Investor Presentation Q3FY23 & 9MFY23



DISTRIBUTION NETWORK

	STORE NET	WORK		
Type of Store	FY21	FY22	9MFY23	
EBO – COCO	43	55	69	
EBO – FOFO	256	260	278	
MBO and Distributors	1,777*	2,108	2364	
NCS	622	740	788	
SIS	153	287	306	

E-Commerce

Own sitesales and online channesls.

*MBO, SIS & Distributors count have been taken on the basis of Primary billing done during the period.

	TIONS	
FY21	FY22	9M FY23
278	298	315
28	24	38
8	7	6
298	315	347
	278 28 8	278 298 28 24 8 7

NEW STORE LAUNCHES – Q3 FY23

FOFO: NORTH (5) EAST (4) CENTRAL (2)

COCO: NORTH (2)

Continuously upgrading our technology

 •
 •
 •
 •
 •
 •
 •
 •
 •
 •
 •
 •
 •
 •
 •
 •
 •
 •
 •
 •
 •
 •
 •
 •
 •
 •
 •
 •
 •
 •
 •
 •
 •
 •
 •
 •
 •
 •
 •
 •
 •
 •
 •
 •
 •
 •
 •
 •
 •
 •
 •
 •
 •
 •
 •
 •
 •
 •
 •
 •
 •
 •
 •
 •
 •
 •
 •
 •
 •
 •
 •
 •
 •
 •
 •
 •
 •
 •
 •
 •
 •
 •
 •
 •
 •
 •
 •
 •
 •
 •
 •
 •
 •
 •
 •
 •
 •
 •
 •
 •
 •
 •
 •
 •
 •
 •
 •
 •
 •
 •
 •
 •
 •
 •
 •
 •
 •
 •
 •
 •
 •
 •
 •
 •
 •
 •
 •
 •
 •
 •
 •
 •
 •
 •
 •
 •</t

Investor Presentation Q3FY23 & 9MFY23







- 35+ professionals closely tracking the trending global fashion
- To meet the standards of technology upgradation and modernisation, Company has installed the automatic whole-garment state-of-art manufacturing facility, at the existing Ludhiana's unit.
- This technology, in knit is one entire piece which provides a seam-free fit and comfort, unmatched by any other knitwear. This helps in elimination of multiple manufacturing processes, thereby, reducing the wastage and increasing the efficiency.

•••

Led by Experienced Management Team



Sh. Jawaharlal Oswal • Chairman & MD

Sh. Sandeep Jain Executive Director

- Sh. Jawahar Lal has More than 51 years of experience in the textile and woollen industry
- Awarded the 'Udyog Ratna Award' by the PHD Chamber of Commerce and Industry, the 'LMA-Sat Paul Mittal Life Time Achievement Award' by the Ludhiana Management Association and the 'Achievers of the North' by the Economic Times
- Sh. Sandeep Jain has more than 22 years of experience in the field of administration
- He is Bachelor's in Pharmacy, Diploma in Export Management and certified in wool from AWTA AUSTRALIA
- Prior to joining Monte Carlo he worked with Oswal Woolen Mills as its executive Director and he was also past chairman CII Punjab



Sh. Rishabh Oswal Executive Director

- Rishabh Oswal is part of third generation of Oswal family
- He has completed his BA Hons in Management Studies from University of Nottingham, UK in 2013 and then went on to pursue an Executive MBA from the prestigious Indian School of Business, Hyderabad



Sh. Dinesh Gogna Director

- Sh. Dinesh Gogna has more than 36 years of experience in the field of Corporate Finance and Taxation
- He has Bachelor's Degree in Law, completed the United States Money and Capital Market Seminar conducted by New York Institute of Finance



Resulting in Strong Financials

Investor Presentation Q3FY23 & 9MFY23





Healthy Return Ratios

Ability to sustain Robust growth without any major capex; Return Ratios set to improve



Strong Balance Sheet Position

Cash balance of Rs 2,647 Mn (includes cash and bank balance along with current and non-current investments) as on 31st December 2022

25



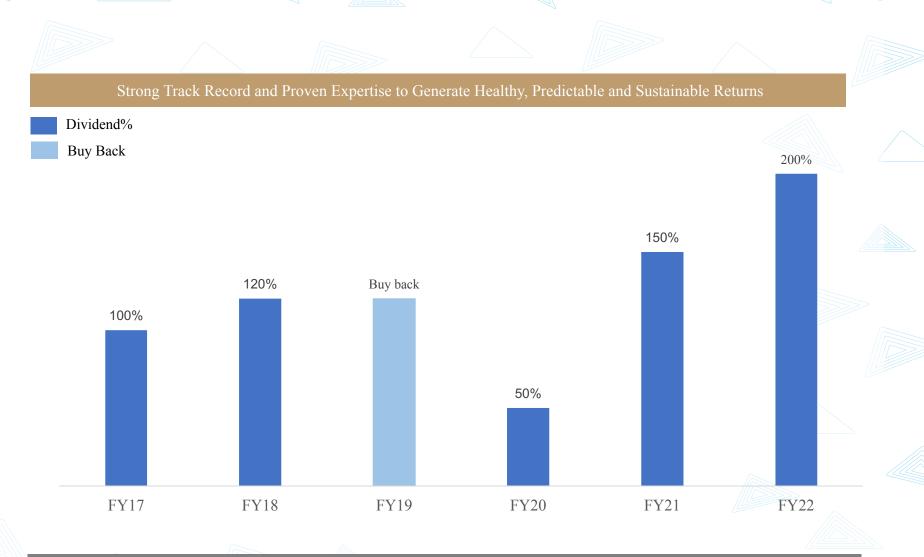
Lower Debt

Low overall debt; Long-term borrowing at Rs. 59 Mn as on 31st December 2022

MONTE CARLO INC. It's the way you make me feel

Consistent Reward to Shareholders

Investor Presentation Q3FY23 & 9MFY23



COMPANY HAS DONE BUY BACK OF RS. 550 MN IN FY19 TO REWARD SHAREHOLDERS. PROMOTERS HAVE NOT PARTICIPATED IN THE BUY BACK

Annexure













Branding Initiatives

Investor Presentation Q3FY23 & 9MFY23 Proven track record in building brands in India

Clothing partner for the blockbuster Bollywood films Saaho, Barfi, Mary Kom, Bhaag Milkha Bhaag, and Student of the Year

TIE-UPS WITH NATIONAL CHAIN STORES







RTRENDS

KARAN JOHAR SUN



STRATEGIC TIE-UPS with Theatres, Air Lines & Digital





TIE-UPS WITH ONLINE PLATFORMS



CSR Activities

Investor Presentation Q3FY23 & 9MFY23

review

Education

Health



The organization has worked towards the **betterment of various schools & institution** at Dhandari Kalan Government Primary school, Govt School (Magra Lulu), Brailee Bhawan Ludhiana by providing them operational & Financial support

WE BELIEVE IN "FULFILLING ASPIRATIONS AND TRANSFORMING LIVES"



Oswal Foundation **renovated fountain chowk in Ludhiana** also **planted numerous trees** to promote greenery and to enhance the flora and fauna



Contributed in this field by **organizing on open women Taekwood Championship** at LETC, Katani Kalan, Ludhiana



In this sector Oswal Foundation has done its bit by **organizing eye camp** & by **providing medical support** to those in need ,through various means







Thank You>>>>

MONTE CARLO

Mr. Dinesh Gogna Director

Mr. Sandeep Jain Executive Director

Mr. Rishabh Oswal Executive Director

Email: investor@montecarlocorporate.com

Disclaimer:

This presentation and the following discussion may contain "forward looking statements" by Monte Carlo Fashions Ltd ("MCFL" or the Company) that are not historical in nature. These forward looking statements, which may include statements relating to future results of operations, financial condition, business prospects, plans and objectives, are based on the current beliefs, assumptions, expectations, estimates, and projections of the management of MCFL about the business, industry and markets in which MCFL operates. These statements are not guarantees of future performance, and are subject to known and unknown risks, uncertainties, and other factors, some of which are beyond MCFL's control and difficult to predict, that could cause actual results, performance or achievements to differ materially from those in the forward looking statements. Such statements are not, and should not be construed, as a representation as to future performance or achievements of MCFL. In particular, such statements should not be regarded as a projection of future performance of MCFL. It should be noted that the actual performance or achievements of MCFL may vary significantly from such statements.

DICKENSON

Ms. Kinneri Saha Associate Director

Mr. Chintan Mehta Director

Email: monte.carlo@dickensonworld.com