

LUPIN LIMITED

FY 2017 Investor Presentation

May 24, 2017



MARKET LEADERSHIP

Lupin is a Dominant Force in Global Generics



Globally

4th

largest generic globally
(by market cap¹)

6th

largest generic company (by sales²)

2nd

largest Indian Pharma Co (by global sales²) #1

in Anti-TB

USD2.55bn

Global Revenues

Advanced Markets

5th

largest US (by prescriptions³)

6th

Largest Japanese Gx⁴ **Emerging Markets**

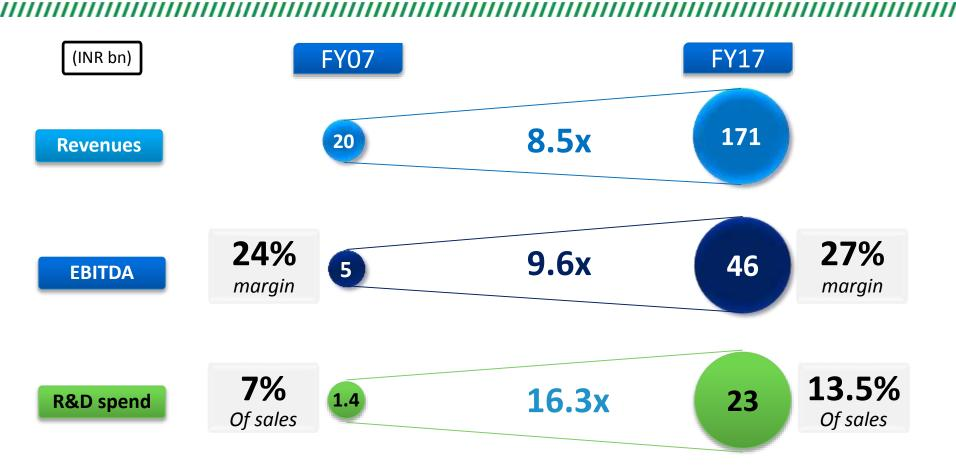
6th

India Pharma Market Rank⁵ 4th

largest South
Africa generics⁶

A Decade of Stellar Financial Performance





Enhanced profitability despite significant step-up in R&D investments

Lupin – Awards and Accolades



- Forbes Global 2000, FY 2016
- Forbes India "Super 50", FY 2016
- Lupin in AON Best Employers India 2016
- Thomson Reuters India Innovation Awards for R&D, FY 2015 16
- The Golden Peacock Award for Excellence in Corporate Governance, FY 2016
- Ranked 15th in the Great Places to Work "Best Companies to Work for in Asia"
- Forbes India Business Leadership Awards 2016 Vinita Gupta & Nilesh Gupta awarded the Entrepreneur of the Year
- Vinita Gupta: "Outstanding Woman Business Leader" CNBC-IBLA: FY 2016
- Vinita Gupta: Forbes Asia Power Businesswomen, "Power 50", FY 2016
- Vinita Gupta: Hall of Fame The Most Powerful Business Women 2016 by
 Business Today
- Ramesh Swaminathan: Best CFO Best Inorganic Growth Strategy, 2017 by
 BusinessWorld Best CFO Awards



























MSCI EMERGING MARKETS INDEX

WHAT ARE THE MARKET DYNAMICS?

Evolving Dynamics in Global Pharma Market



Markets

- Innovation led growth in Developed markets
- Emerging markets growth driven by volume

Generics

- Pricing
 Pressure and customer consolidation
- Increasing competition
- Shift to complex generics

Specialty

- Generics
 focusing to
 build specialty
 / branded
 business
- Focus on niche areas with small prescriber population

Biosimilars

- Mixed success in EU and US varied by type of biologic
- US biosimilars pathway evolving

Regulatory

- Faster
 approvals in
 US an
 opportunity
 and a
 challenge
- Compliance challenges increasing

Global Generics Growth Prospects



Generics growth is slowing across markets

US Generics Market

Expected to grow at mid single digits CAGR till 2021¹

- LOE of \$80 bn over the next 5 years
- Complex generics and branded generics likely to aid growth
- Pricing pressure persists
- Increased pace of approvals by FDA

Japan Generics Market

Expected to grow at 7% CAGR till 2021²

- Government continues to push generics to increase penetration
- Incentivizing channel to promote generics and penalizing low usage
- Price cuts: Proposed annual from current biennial system

India Pharma Market

Expected to grow faster than other EMs¹

India expected to enter
 Top 10 pharma markets by
 2021



Our Strategic Direction



2016

- Primarily a Generic
 / Branded Generic
 Business
- 3 strong geographies

2017-2020

- Leading generics player with a larger complex generics mix
- Building Specialty business
- Stronger geographic spread

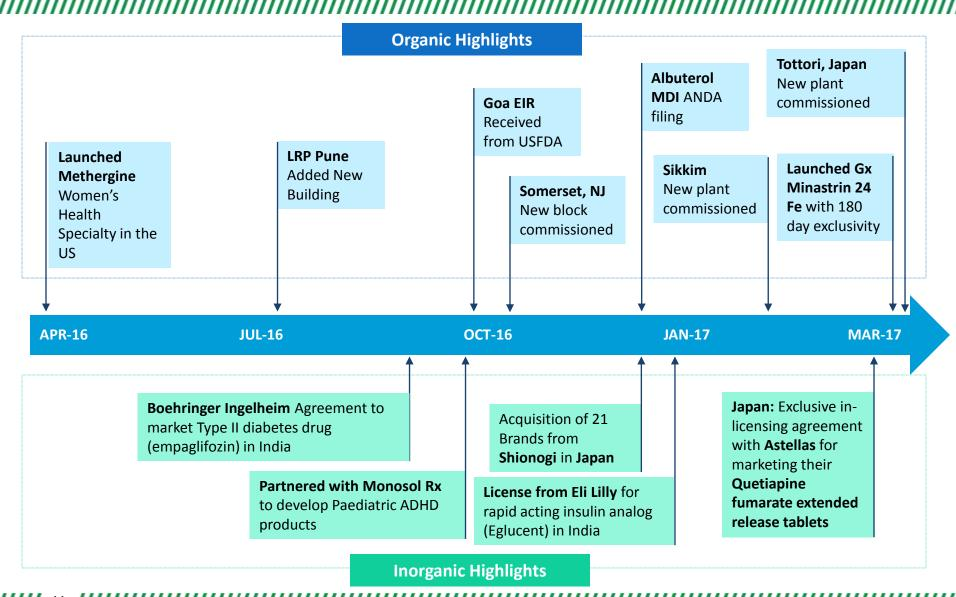
2020+

- Leading generics
 player with a
 significant complex
 generics mix
- Material Specialty business
- Leading Global player

FY17 PERFORMANCE

FY17 Milestones

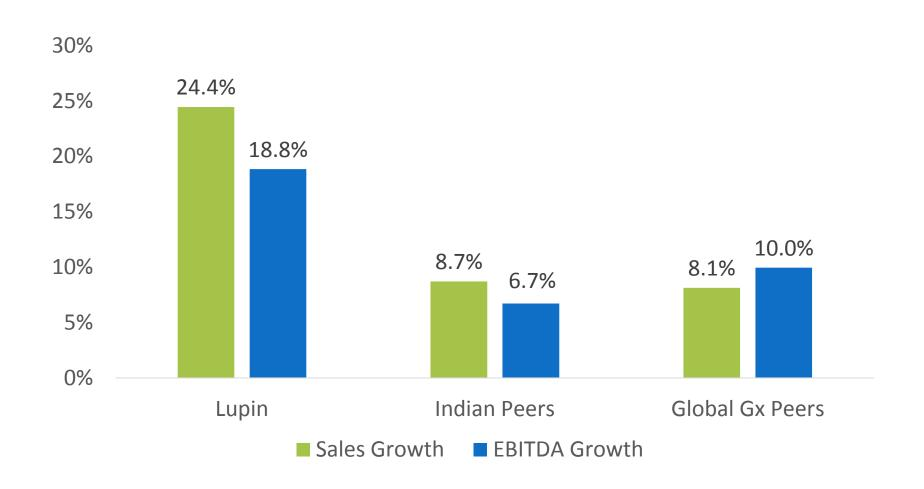




Outpaced Peers in FY17¹



Lupin has outpaced local as well as global generic peers in terms of performance



Source:

^{1.} Used actuals for reported and Bloomberg consensus estimates for unreported

P&L Highlights – FY17



Particulars (INRmn)	FY2017	% of net sales	FY2016	% of net sales	YoY growth
Net sales	171,198	100.0%	137,579	100.0%	24.4%
Other operating income	3,745		4,976		
Total revenue	174,943		142,555		22.7%
Gross margin (excl. other operating income)	121,184	70.8%	94,253	68.5%	28.6%
EBITDA	45,997	26.9%	38,705	28.1%	18.8%
EBIT	36,875	21.5%	33,834	24.6%	9.0%
Net profit	25,575	14.9%	22,607	16.4%	13.1%

FY17 EBITDA includes the impact of:

- Provision made for liability towards its Australian subsidiary with respected to Isabelle
- Net Impact of foreign exchange fluctuation

P&L Highlights – Q4FY17



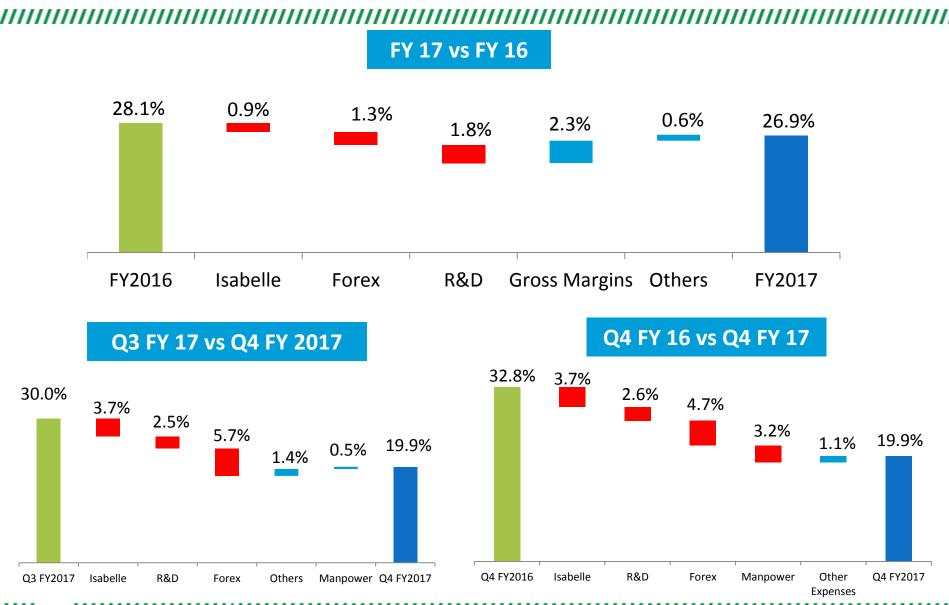
Particulars (INRmn)	Q4FY17	% of net sales	Q4FY16	% of net sales	YoY growth	Q3FY17	% of net sales	QoQ growth
Net sales	41,619	100.0%	41,090	100.0%	1.3%	44,049	100.0%	(5.5%)
Other operating income	914		884			780		
Total revenue	42,533		41,974		1.3%	44,829		(5.1%)
Gross margin (excl. other operating income)	29,768	71.5%	30,080	73.2%	(1.0%)	31,033	70.5%	(4.1%)
EBITDA	8,267	19.9%	13,497	32.8%	(38.7%)	13,219	30.0%	(37.5%)
EBIT	5,593	13.4%	12,009	29.2%	(53.4%)	10,910	24.8%	(48.7%)
Net profit	3,802	9.1%	7,479	18.2%	(49.2%)	6,331	14.4%	(39.9%)

Q4 FY17 EBITDA includes the impact of:

- Provision made for liability towards its Australian subsidiary with respected to Isabelle
- Net Impact of foreign exchange fluctuation

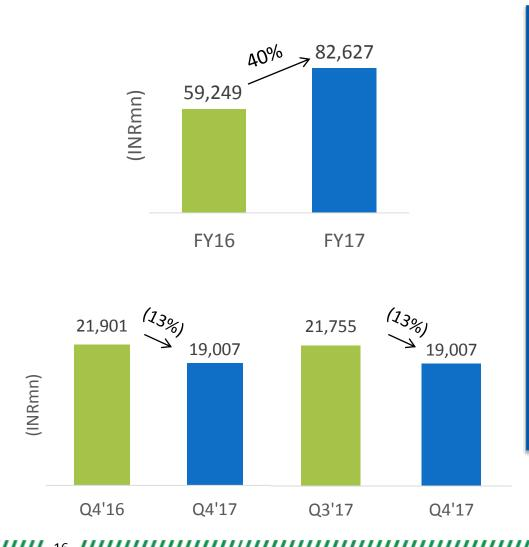
EBITDA Margin Bridge





North America

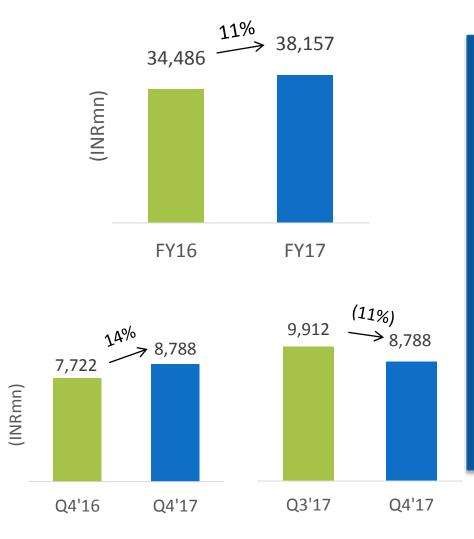




- US business crossed \$ 1 bn mark in FY17,
 registering 37% growth (\$1,207 mn)
 - Brands grew by 90% to \$78 mn
- Accelerated approvals (34) throughout FY17
- 18 product launches in FY17 with 11 in Q4FY17
- US Market Share: No. 1 in 45 & top 3 in
 83 products¹
- 154 pending ANDAs targeting \$76 bnbrand size

India



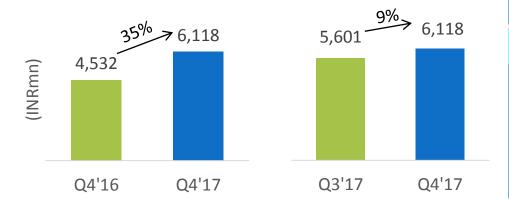


- Moved up to 6th rank in the IPM¹
- Total field force of 6,650+
- Launched 62 SKUs in FY17
- Therapy-wise split FY17:
 - Chronic sales 55.4%;
 - Semi-chronic sales 27.5%
 - Acute 17.1%
- Sustained Market Share gain in chronic therapies during FY17¹
 - Cardiac: Maintained 2nd rank
 - Antidiabetics: Moved up to 4th rank
 - Respiratory: Ranking moved up to 2nd

APAC







Japan

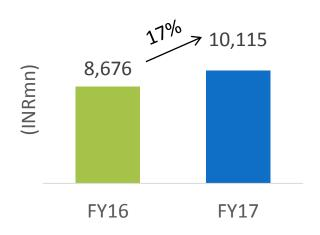
- Japan sales grew by 15% to JPY 28,756 mn during FY17
- Strengthened CNS positioning with
 - Shionogi brands acquisition in Dec-16
 - In-licensing agreement to market
 Quetiapine Fumarate ER tablets
- 6th largest¹ generic company
- Tottori site commissioned during the year
- Strategic partnership with a national distributor

Philippines

- Philippines business grew by 23% to PHP 1,969 mn in FY17
- Ranked 4th branded Gx player²
- Growth of 32.3%² against industry growth of 6.7%²

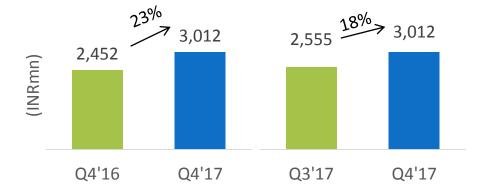
EMEA





Europe

- Focus on Germany: Business grew by 24% in EUR
- EU 5 markets: Focus on neuro specialty products (viz. Temmler)
- Expanding EU Partnered Business



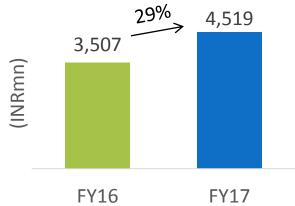
South Africa

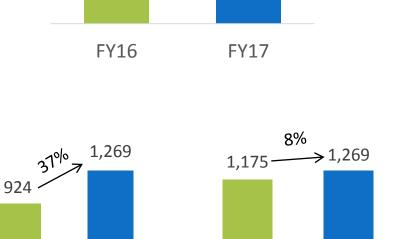
- South Africa business grew by 21% to ZAR
 1,012 mn in FY17
- 4th largest generic company¹ & #1 CVS
 player¹

LatAm

Q4'17







Q3'17

Mexico

- Mexico business grew by 5% in MXN 530 mn in FY17
- IMS growth of 12.8%¹
- **Launched Omnicef brand under** license from Astellas

Brazil

- Brazil business grew by 53% to BRL 126 mn in FY17
- IMS growth of 29% vs market growth of 14%²

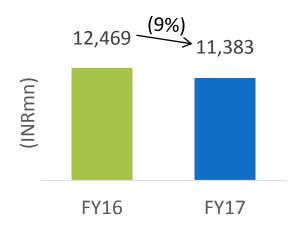
(INRmn)

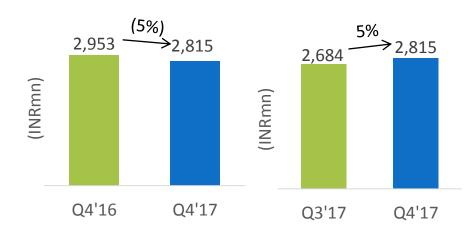
Q4'17

Q4'16

API







- Enhanced focus on pipeline of complex and first-to-file APIs
- Significant new product portfolio expansion to cater to US/EU/Japan markets
- Foray into Oncology APIs
- 15 US DMFs filed during the year taking cumulative filings to 187 (March 2017)

THE ROAD AHEAD

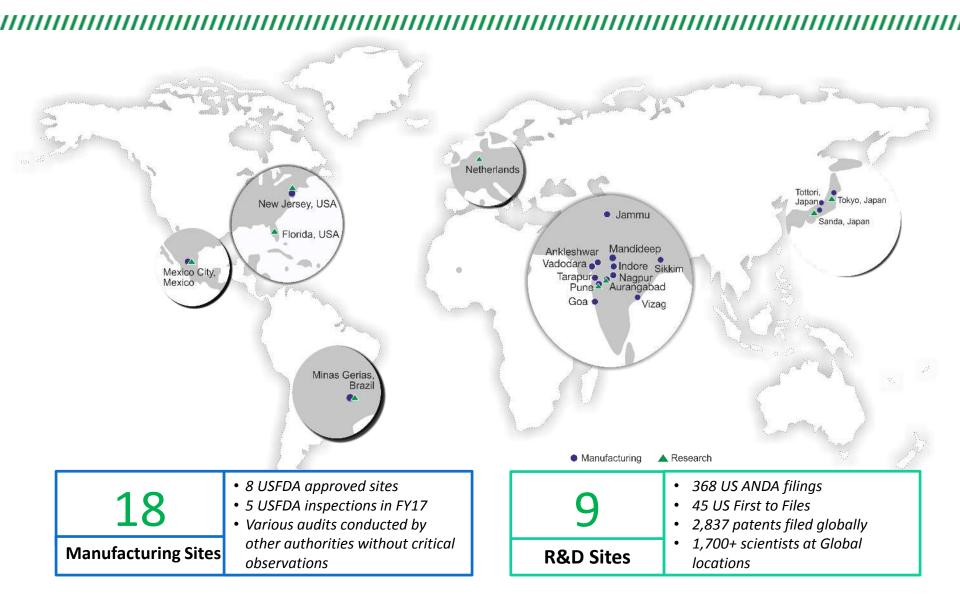
Uniquely positioned to become a leading Global Pharma





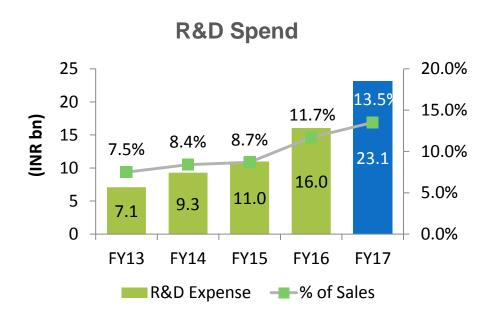
Manufacturing & R&D— A Diverse Global Network

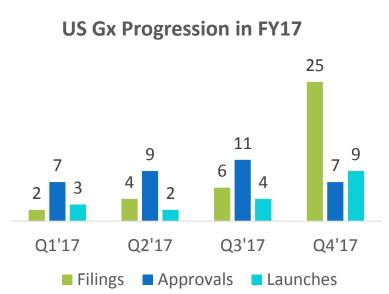




Our Investments for the Future







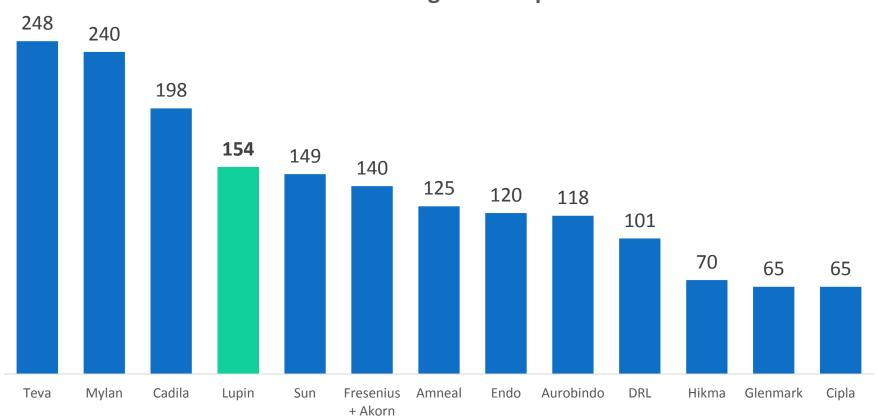
- 154 ANDA pending filings with record 37 filings and 34 approvals in FY17
 - Pending filings target market size of \$76bn
 - 28 pending FTFs targeting market size of \$12.4 bn
- Enhanced investment on inhalation, biosimilars and injectables

Lupin has the 4th largest ANDA pipeline*



Despite record approvals by FDA and heightened consolidation in the sector, Lupin holds the 4th largest USFDA ANDA pipeline

USFDA Pending ANDA Pipeline



Development Pipeline and Spend across Focus Areas

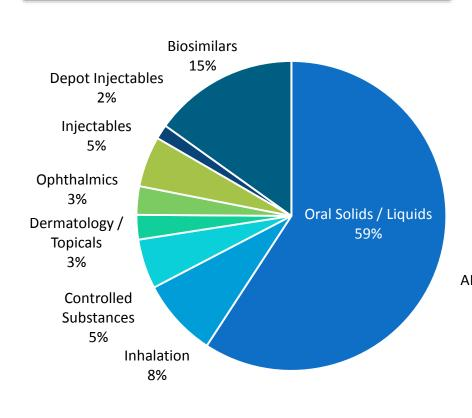


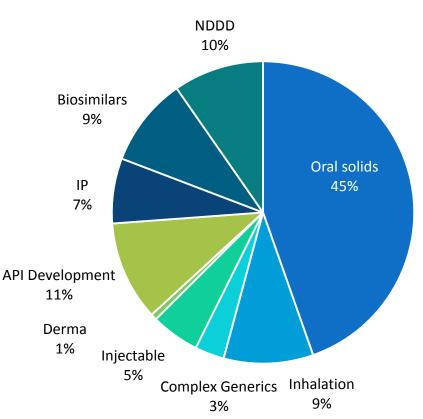
>400 products in pipeline targeting total US market of ~\$200bn..

Pipeline Market Size Split

...with Investment across key R&D Focus
Areas in FY17

FY17 R&D Spend Split





Evolving in Complex Generics and Specialty



Complex Injectables

- Microsieve emulsification technology
- Targeting first filing in FY19

Inhalation

- Filed first MDI (albuterol)
- Tiotropium DPI development on track



Biosimilars



CNS

- CNS franchise in Japan boosted by acquisition (Shionogi) & in-licensing (Quetiapine Fumarate ER)
- Product development for movement disorder in Germany

Women's Health

- US Women's health foray with Methergine launch
- Dedicated OB/GYNs fieldforce

Biosimilars

Etanercept development on track

Paediatrics

Partnership with Monosol Rx

Success hinges on Continued Execution



Delivering on complex generic pipeline, our impeccable compliance record backed by strong execution will help sustain our growth momentum in the mid to long-term

Research

- Investments towards new capabilities
- High-barrier generics, biosimilars and Specialty

Manufacturing

- Build the right capacities in time
- Focus on Operational Efficiencies
- Truly global supply chain

Quality and Regulatory

- Maintain our impeccable compliance record
- Focus on timely approval of the right products

Inorganic

- Focus on Specialty areas in developed markets
- Continue inlicensing initiatives

Specialty

- Establish legitimacy and depth in areas of focus
- Women's health, paediatric and CNS

Thank You