



February 23, 2018

To Manager (CRD) Bombay Stock Exchange Ltd. (BSE) P.J. Towers, Dalal Street, Mumbai 400 001

Manager (CRD)
National Stock Exchange of India Ltd. (NSE)
Exchange Plaza, Bandra Kurla Complex
Bandra (E), Mumbai - 400051

Ref: Script Code- 516064 Script Code- ARROWGREEN

Sub: Presentation on Business Performance of the Company

Dear Sir,

With reference to captioned subject matter, please find enclosed herewith the presentation on business performance of the Company.

This is for your information and records.

Thanking you,

Yours faithfully,

For Arrow Greentech LimitedEC

Company Secretary

Pocnani Banse





Safe Harbor

This presentation and the accompanying slides (the "Presentation"), which have been prepared by **Arrow Greentech Limited** (the "Company"), have been prepared solely for information purposes and do not constitute any offer, recommendation or invitation to purchase or subscribe for any securities, and shall not form the basis or be relied on in connection with any contract or binding commitment what so ever. No offering of securities of the Company will be made except by means of a statutory offering document containing detailed information about the Company.

This Presentation has been prepared by the Company based on information and data which the Company considers reliable, but the Company makes no representation or warranty, express or implied, whatsoever, and no reliance shall be placed on, the truth, accuracy, completeness, fairness and reasonableness of the contents of this Presentation. This Presentation may not be all inclusive and may not contain all of the information that you may consider material. Any liability in respect of the contents of, or any omission from, this Presentation is expressly excluded.

Certain matters discussed in this Presentation may contain statements regarding the Company's market opportunity and business prospects that are individually and collectively forward-looking statements. Such forward-looking statements are not guarantees of future performance and are subject to known and unknown risks, uncertainties and assumptions that are difficult to predict. These risks and uncertainties include, but are not limited to, the performance of the Indian economy and of the economies of various international markets, the performance of the industry in India and world-wide, competition, the company's ability to successfully implement its strategy, the Company's future levels of growth and expansion, technological implementation, changes and advancements, changes in revenue, income or cash flows, the Company's market preferences and its exposure to market risks, as well as other risks. The Company's actual results, levels of activity, performance or achievements could differ materially and adversely from results expressed in or implied by this Presentation. The Company assumes no obligation to update any forward-looking information contained in this Presentation. Any forward-looking statements and projections made by third parties included in this Presentation are not adopted by the Company and the Company is not responsible for such third party statements and projections.



Content

Particulars	S. No.
About the Company	4
Water Soluble Film	12
KLENZ Pro	18
Intellectual Property	22
Strategic Benefits & Growth Opportunities	24
Financials	28



About the Company



Arrow Greentech in a Snapshot ...

Only Manufacturer of Water Soluble Films in India

Vastly Experienced Research & Development Team



State of the Art
Manufacturing Facility
located in Ankleshwar,
Gujarat

Caters to the Niche Market

38 registered patents across the globe





Experienced Board Of Directors



Mr. Shilpan P. Patel Chairman & M.D



Mr. Neil Patel Joint Managing Director



Mr. Haresh Mehta Independent Director



Mr. Harish Mishra Independent Director



Mr. Dinesh Modi Independent Director

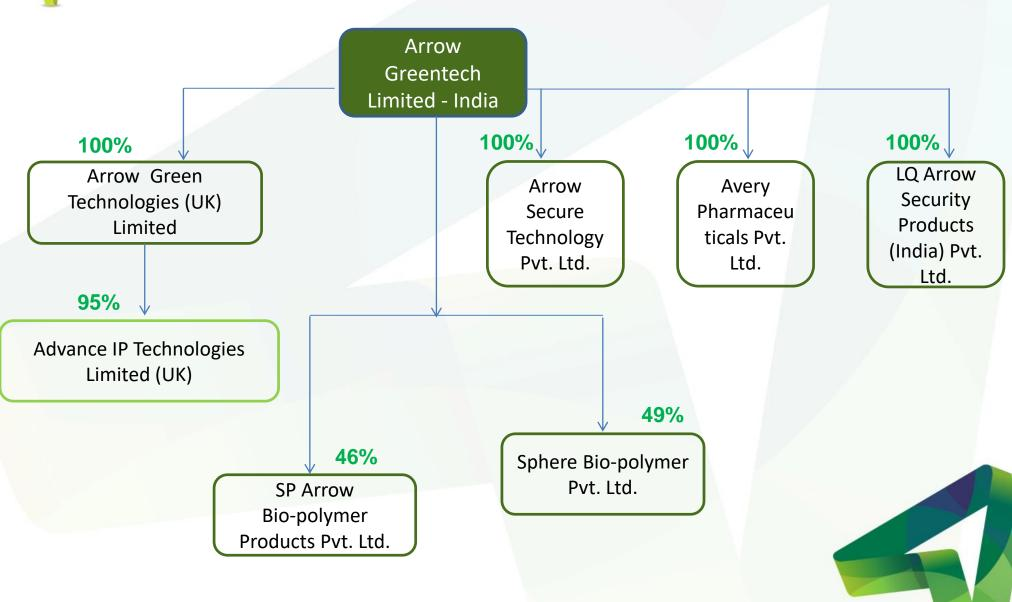


Mr. Dinkar Trivedi Independent Director





Corporate Structure





1. Result Highlights



Consolidated Result Highlights

Reduction in Royalty Income

- Income from Royalty has been decreasing as one of our Major Customer is facing headwinds in their business
- We expect their business to come back to normalcy in the future

Water Soluble Films (WSF)

- During the quarter the Company carried out Trial-run for a New-grade of Film. By the end of FY18, we expect to streamline the new capacity and which will be available for utilising from FY19 onwards
- There have been certain costs and overheads related to expansion which have been charged to the P&L during the quarter which impacted our Profitability



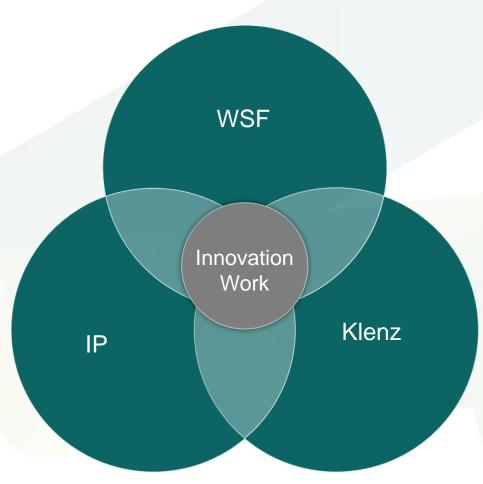
Strategic Investments in Wholly owned Subsidiary

- LQ Arrow Security Products (India) Private Limited (Security Business)
 - Incorporated to manufacture, produce or to otherwise deal in all types of technologies relating to all kinds of paper layers
 - Paid-up Capital of Rs. 25 lakhs (2,50,000 equity shares of Rs. 10 each)
- Avery Pharmaceuticals Private Limited (Pharmaceuticals Business)—
 - Incorporated as wholly owned Subsidiary to manufacture, produce or to otherwise deal in pharmaceuticals and other related product
 - Paid-up Capital of Rs. 25 lakhs (2,50,000 equity shares of Rs. 10 each)





Business Overview



1 Water Soluble Film (WSF)

Development, Production & Marketing of Wide Range of Water Soluble Film

2 Klenz Pro

Arrow's Klenz Pro is the most concentrated range of hygiene, in water-soluble capsules. Does not generate plastic waste and is firmly committed to the environment

3 Intellectual Property


Total of 38 granted patents across the World, based on Core Technology of Water Soluble Film



1. Water Soluble Film (WSF)



What is Water Soluble Film (WSF)?



What it WSF?

 Packaging material that is environmentally safe & fully biodegradable when disposed in water or waste

Properties of WSF

- Optimum Tensile Strength
- Flexibility for using in multiple forms of packaging
- Excellent Moisture/Heat Sealing
- Eco-friendly





Applications of WSF

Packaging Film

Safe for the environment & fully biodegradable when disposed of in water or in waste

02

Soap Film

Watersol Soap Strips, 'Arrow Magic Strips' are a boon for travellers for maintaining hygiene while on the move

Water Transfer Printing Film

Decoration technology that uses a specialized Watersol film that is printed with a range of natural and abstract patterns to decorate complex-shaped plastics, metals and other materials

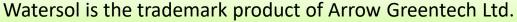
Embroidery Film

Help to avoid puckering and slipping of the fabric and make it more stable

Mould Release Film

Forms a barrier between parts and mold surfaces that are still curing. Film is resistant to solvents and yet is water-soluble









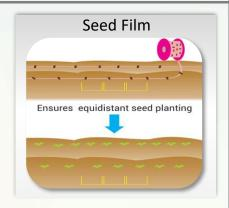
Use of WSF in Packaging Film



















State of the art Manufacturing Facilities



State of art Manufacturing Facilities

Ankleshwar, Gujarat: ~ 350 Km far from Bombay

Land on 99 years renewable lease from GIDC

R&D Centre with Modern Equipment's

Common Utilities and R&D available for future expansion





Global Presence



Presence in Europe, Asia, North & South America and Africa – mainly 3 supply points located in India, United Kingdom and South America

Wide Distribution channel to service our clients from around the world









2. KLENZ PRO



What is Arrow Klenz Pro?

Klenz Pro is the most concentrated range of hygiene chemicals available in India

Product Range: General Cleaning, Kitchen Cleaning, Industrial Cleaning and Laundry Cleaning

Klenz Presence is currently in all states in West and South region of India with over 25 distributors

59 products already introduced in the market and plans to expand the range to about 90 products by 2018

First company to successfully launch cleaning chemical in water-soluble film

Designed in collaboration with Proquimia (Spain)

Caters to Hotels, Pharmaceutical plants, Manufacturing Industry, Auto Mobile Industry, Corporate offices, Facility Management companies, Government bodies











Benefits of Klenz Pro

100% ECO-FRIENDLY



High concentrated bio-degradable products
Reduced use of raw materials and packaging
Reduced use of energy on the production process
75% less CO₂ emissions during transport
No plastic packaging (water soluble pouches) and carton casing

APPLICATION COST CONTROL



Precise control over product consumption, same dosage every time No more waste management costs

OCCUPATIONAL RISKS MANAGEMENT



Safe handling, no direct contact with chemical product 85% reduction on loading weight Easier and more convenient (pouch dissolves in water) Dosing system not required

REDUCES 85% STORAGE ROOM AND TRANSPORT



Reduced volume thanks to its high Concentration formula

Klenz Pro Products are all compliant with European 2017 norms and have a wide range of ECO-LABELED products in the portfolio



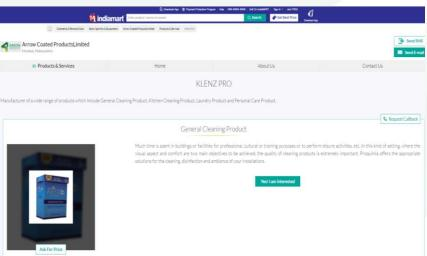


Distribution Channel



Company's website –

http://klenzpro.com/general
cleaning.html





Our Marketing & Launch Strategy along with Quality built Products made us win the "Best Innovative Chemical Product" in to build a strong Distribution and Sales team which will help our long-term vision



3. Intellectual Property



Key Granted Patents across the Globe

Health Hygiene Packaging Security Printing Self-Adhesive

- Mouth Melting strips, Gel strips, Enzyme strips,
- Vitamins, Drugs, Medicine, Disinfectants and other Pharma ingredients
- For clinical setting like blood, serum, urine testing etc.
- Used to add Active ingredients of Detergents, Softeners, Cleaning Laundry, Dishes, Floorings, Walls, Furnitures and other Cleaning agents that are retained and remained intact for a longer time
- Used in agronutrients such as fertilizers, urea, agrochemicals etc.
- Used for packaging for food products, liquid cement, shopping bags etc. or other biodegrable material
- Used in making security labels or secure packaging of the products for identification
- Used in manufacturing of security documents such as cheques, bank notes, passport papers etc.
- Used for printing sarees, net or perforated cloth
- Used for printing paper, vinyl
- Used in printing of hoardings, one-way vision films
- Used in making labels for product identification and/or advertising etc.

38 patents granted across the world



Strategic Benefits & Growth Opportunities



Key Entry Barriers

Product Formulation

Proprietary Information

- · Special Chemistry per end use
- Customized Formulations designed for various types of parameters of WSF
- Example: Various Water Temperature, time of dissolution and types of Water
 Hard, soft, Salty etc.

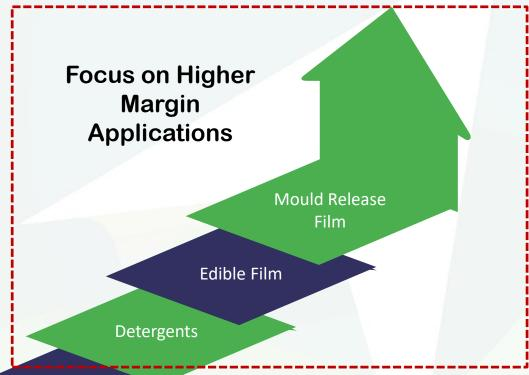


- RND outcome is privy to Arrow
- Example: Given a particular material to be packed: Under What Conditions will the WSF dissolve and the Chemical Properties of WSF once it is dissolved

- WSF goes through Accelerated Ageing test under accelerated ageing conditions. This matrix of information is vital to development of right WSF
- To help determine the long-term effects for the purpose of expected shelf life of packed product



Future Potential for Water Soluble Film



Current WSF Revenue Contributors

Agrochemical Packaging

Embroidery



Growth Drivers

Intellectual Property

- Monetize the existing Patents by selling or licensing the Patents
- R&D to develop more of Products & Processes and file New Patents

KLENZ

- Increase the product basket under KLENZ
- Once KLENZ reaches a sizeable turnover, we shall manufacture the chemicals ourselves

Water Soluble Film

 Focussing on high margin applications thereby moving up the value chain

Partnerships / JV's

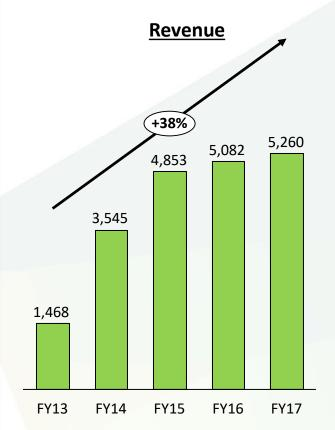
- Partner / JV with the players in the FMCG and Pharmaceuticals to develop products for the end consumers using our Patents
- Water Soluble Film /
 Packaging to be provided
 by Arrow Greentech Film
 Division

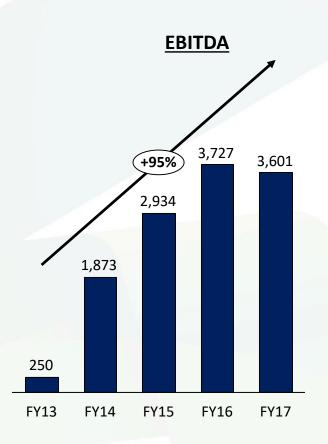


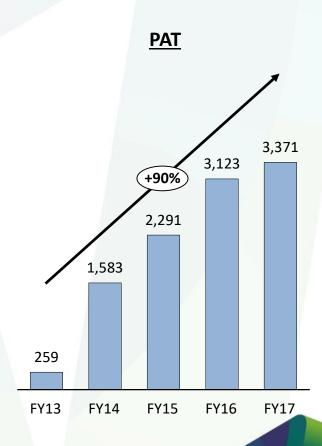
Financials



Financial Highlights - Consolidated



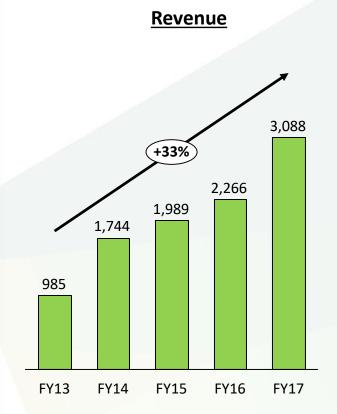


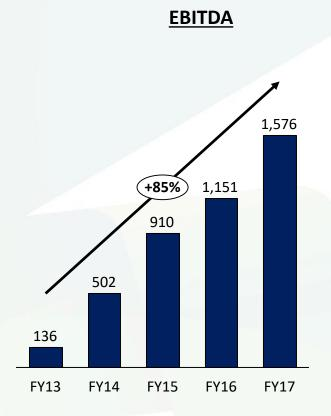


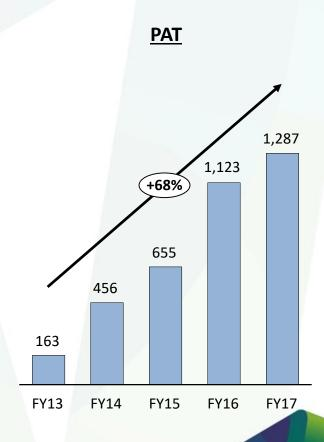
Rs. In Lakhs



Financial Highlights - Standalone







Rs. In Lakhs



Consolidated Profit & Loss Statement

Particulars (Rs. In lakhs)	Q3 FY18	Q3 FY17	Y-o-Y	9M FY18	9M FY17	Y-o-Y
Gross Revenue from Operations	818	1,405		3,536	3,900	
Less : Excise Duty	0	18		15	62	
Net Revenue from Operations	818	1,387	-41%	3,522	3,838	-8%
Cost of Material Consumed	63	57		219	158	
Purchase of Stock-in-Trade	130	68		422	75	
Change in Inventories	-41	-60		-129	-30	
Total Raw Material	152	66		511	203	
Employee Expenses	171	123		520	314	
Other Expenses	299	203		945	588	
EBITDA	196	996	-80%	1,546	2,732	-43%
EBITDA Margin (%)	23.9%	71.8%		43.9%	71.2%	
Other Income	105	14		266	288	
Depreciation	113	63		322	139	
EBIT	188	947	-80%	1,490	2,881	-48%
EBIT Margin (%)	23.0%	68.2%		42.3%	75.1%	
Finance Cost	0	0		0	0	
Profit before Tax	188	947		1,490	2,881	
Tax	69	182		398	418	
Profit After Tax before Minority Interest	119	764	-84%	1,092	2,464	-56%
Less: Minority Interest	7	11		23	36	
Profit After Tax	112	753	-85%	1,069	2,428	-56%
PAT Margin (%)	13.7%	54.3%		30.4%	63.3%	
Other Comprehensive Income (Net of Tax)	0	0		1	0	
TOTAL COMPREHENSIVE INCOME	112	764		1,093	2,464	
EPS	0.96	6.40		9.11	20.68	



Standalone Profit & Loss Statement

Particulars (Rs. In lakhs)	Q3 FY18	Q3 FY17	Y-o-Y	9M FY18	9M FY17	Y-o-Y
Gross Revenue from Operations	970	734		2,872	2,350	
Less : Excise Duty	0	18		15	62	
Net Revenue from Operations	970	717	35%	2,857	2,288	25%
Cost of Material Consumed	63	57		219	158	
Purchase of Stock-in-Trade	134	68		410	75	
Change in Inventories	-39	-60		-122	-29	
Total Raw Material	157	66		507	204	
Employee Expenses	168	121		511	308	
Other Expenses	267	187		767	454	
EBITDA	378	343	10%	1,072	1,322	-19%
EBITDA Margin (%)	39.0%	47.8%		37.5%	57.8%	
Other Income	77	-1		1,036	136	
Depreciation	104	53		296	112	
EBIT	351	288	22%	1,812	1,346	35%
EBIT Margin (%)	36.3%	40.2%		63.4%	58.8%	
Finance Cost	0	0		0	0	
Profit before Tax	351	288		1,812	1,346	
Tax	84	96		314	209	
Profit After Tax	268	192	39%	1,498	1,138	32%
PAT Margin (%)	27.6%	26.8%		52.4%	49.7%	
Other Comprehensive Income (Net of Tax)	0	0		1	0	
TOTAL COMPREHENSIVE INCOME	268	192		1,499	1,138	
EPS	2.28	1.64		12.76	9.69	



Consolidated Balance Sheet

Particulars	As on Sept'17
Equity and liabilities	
Equity attributable to owners of the company	10,538
(i) Equity Share capital	1,174
(ii) Other Equity	9,364
Non controlling interest	196
Non-current liabilities	729
Financial liabilities	
(i) Other Financial liabilities	5
Long-term provisions	32
Provision for Income tax	588
Deferred tax liabilities (net)	104
Current liabilities	737
Financial liabilities	
(i) Trade payables	387
(ii) Other Financial liabilities	53
Other current liabilities	297
Total	12,199

Particulars		As on Sept'17
Assets		
Non-current assets		5,331
Property, plant and equip	ment	2,478
Investment property		15
Other Intangible assets		196
Intangible assets under de	evelopment	50
Financial assets		
(i) Long-term loans ar	nd advances	588
(ii) Investments		1,699
(ii) Other Financial as	sets	116
Other non-current assets		188
Current assets		6,868
Inventories		327
Financial assets		
(i) Trade receivables		1,148
(ii) Cash and cash equ	uivalents	5,009
(iii) Bank balances ot	her than (ii) above	30
(iv) Other Financial as	ssets	56
Other current assets		297
Total		12,199



Standalone Balance Sheet

Particulars	As on Sept'17
Equity and liabilities	
Equity attributable to owners of the company	4,729
(i) Equity Share capital	1,174
(ii) Other Equity	3,555
Non-current liabilities	124
Long-term provisions	32
Deferred tax liabilities (net)	93
Current liabilities	701
Financial liabilities	
(i) Trade payables	352
(ii) Other Financial liabilities	53
Other current liabilities	297
Other Provisions	-
Total	5,554

Particulars	As on Sept'17
Assets	
Non-current assets	3,748
Property, plant and equipment	1,466
Investment property	15
Other Intangible assets	194
Intangible Assets under development	50
Investment in subsidiaries and associates	64
Financial assets	
(i) Long-term loans and advances	139
(ii) Investments	1,699
(ii) Other Financial assets	116
Other non-current assets	4
Current assets	1,806
Inventories	317
Financial assets	
(i) Trade receivables	322
(ii) Cash and Cash equivalents	791
(iii) Bank Balance other than (ii) above	30
(iv) Other Financial assets	56
Other current assets	291
Total	5,554



For further information, please contact

Company: Investor Relations Advisors:

Arrow Greentech Ltd

CIN: L21010MH1992PLC069281

Ms. Poonam Bansal

poonam@arrowgreentech.com

www.arrowgreentech.com

Strategic Growth Advisors Pvt. Ltd. CIN: U74140MH2010PTC204285 Ms. Neha Shroff / Mr. Vishal Nair

payal.dave@sgapl.net / neha.shroff@sgapl.net

+91 22 61146600 / +91 22 61146603

www.sgapl.net

