

# **Lumax Industries Limited**

**Investor Presentation - November 2019** 



#### Safe Harbor



This presentation and the accompanying slides (the "Presentation"), which have been prepared by **Lumax Industries Limited** (the "Company"), have been prepared solely for information purposes and do not constitute any offer, recommendation or invitation to purchase or subscribe for any securities, and shall not form the basis or be relied on in connection with any contract or binding commitment whatsoever. No offering of securities of the Company will be made except by means of a statutory offering document containing detailed information about the Company.

This Presentation has been prepared by the Company based on information and data which the Company considers reliable, but the Company makes no representation or warranty, express or implied, whatsoever, and no reliance shall be placed on the truth, accuracy, completeness, fairness and reasonableness of the contents of this Presentation. This Presentation may not be all inclusive and may not contain all of the information that you may consider material. Any liability in respect of the contents of, or any omission from, this Presentation is expressly excluded.

Certain matters discussed in this Presentation may contain statements regarding the Company's market opportunity and business prospects that are individually and collectively forward-looking statements. Such forward-looking statements are not guarantees of future performance and are subject to known and unknown risks, uncertainties and assumptions that are difficult to predict. These risks and uncertainties include, but are not limited to, the performance of the Indian economy and of the economies of various international markets, the performance of the industry in India and world-wide, competition, the company's ability to successfully implement its strategy, the Company's future levels of growth and expansion, technological implementation, changes and advancements, changes in revenue, income or cash flows, the Company's market preferences and its exposure to market risks, as well as other risks. The Company's actual results, levels of activity, performance or achievements could differ materially and adversely from results expressed in or implied by this Presentation. The Company assumes no obligation to update any forward-looking information contained in this Presentation. Any forward-looking statements and projections made by third parties included in this Presentation are not adopted by the Company and the Company is not responsible for such third party statements and projections.

### **DK Jain Group**



Seven Decade Strong

Leader in Automotive Lighting & Gear Shifters

14 Entities in 8 States

29 Manufacturing Facilities

4 R&D Centres (India)

& 1 Design Centre (Taiwan)

Over 9,000 Employees

#### Two Listed Entities



#### **Lumax Industries Limited**

#### **Products & Services**

**End-to-end Automotive Lighting Solutions** 

#### **Partnerships**

- Stanley Japan
- SL Corporation Korea

#### **Lumax Auto Technologies Limited**

#### **Products & Services**

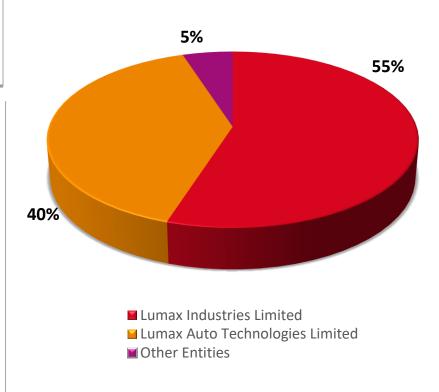
Intake Systems, Integrated Plastic modules, 2-wheeler Chassis & Lighting, Gear Shifters, Shift Tower, Seat Structures, LED Lighting, Aftermarket, Electrical & Electronics components, Telematics Products and Services, Oxygen Sensors

#### **Partnerships**

- Cornaglia SPA Italy
- Mannoh Industrial Co. Limited Japan
   Ituran Israel
- Gill Industries Inc. USA
- Austem Co. Limited Korea

- Alpine Japan
- FAE Spain
- JOPP Germany


### **Group Revenue Break Up (%)** FY19 Revenue of Rs. 3,370 Cr




### **Purpose, Vision & Values**



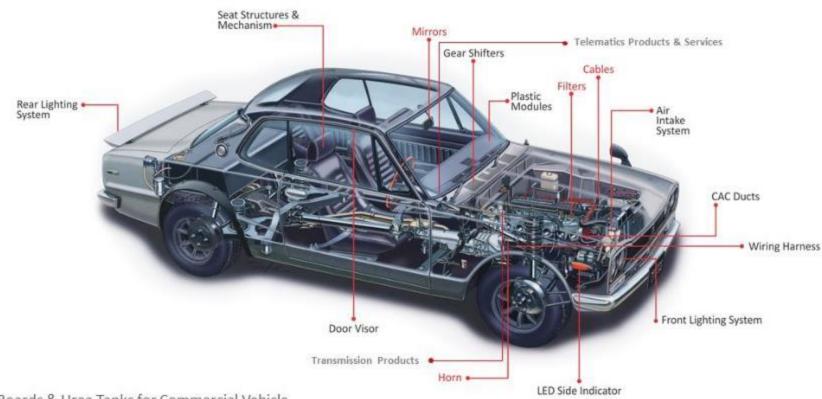






# **Diversified Product Range – 4-wheelers & CV**

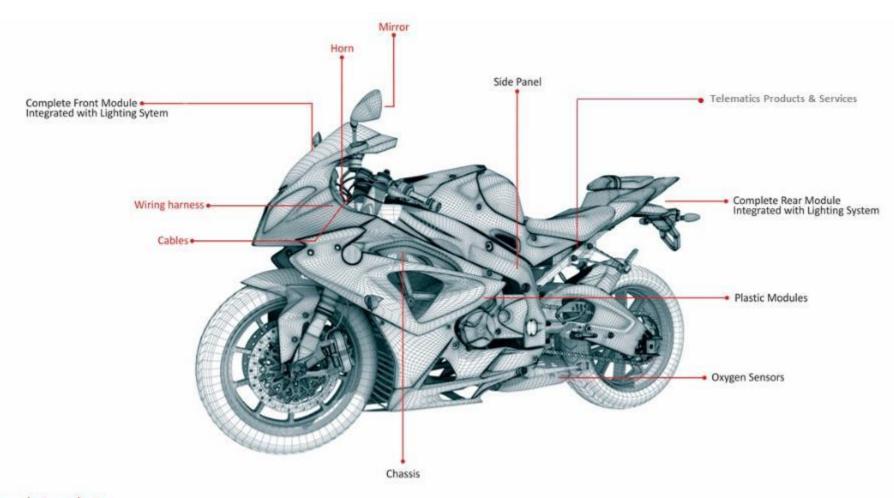




- Destination Boards & Urea Tanks for Commercial Vehicle
- Aftermarket products

# **Diversified Product Range – 2-wheelers**





Aftermarket products

### **Fostering Partnerships to Deliver Excellence**





Japan

JV FOR LIGHTING

Relationship Since 1984 37.5% in Lumax Industries Limited





**Technologies Pvt Limited** 





### **Fostering Partnerships to Deliver Excellence**











#### 29 Locations close to Customers



#

1

1

2

3

9

3

2

1

1

1

1

3

1

29

Mfg Locations

Bawal

Dharuhera

Gurugram

Manesar

Pune

Waluj

Bengaluru

Sanand

Mehsana

Sriperumbudur

Haridwar

Pantnagar

Kale Amb

State

Haryana

Maharashtra

Karnataka

Gujarat

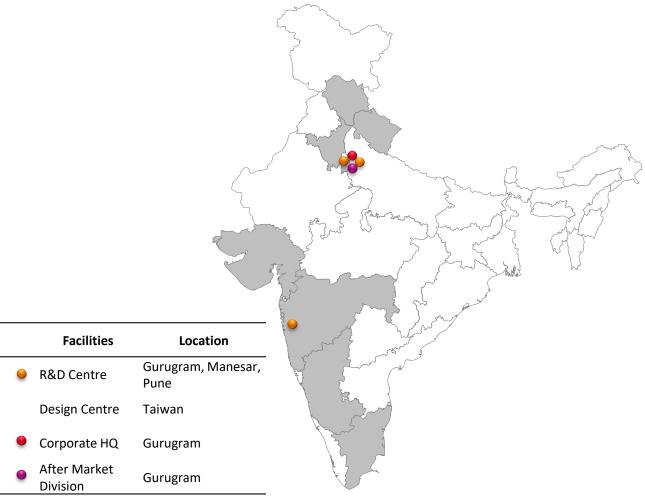
**Tamil Nadu** 

Uttarakhand

Himachal

**Pradesh** 

Total



#### **Enhanced 360°Customer View**



#### **Understand the Customer**

 A real understanding of varying customer needs & the capability to deliver outstanding results

#### **Environmental Conscious**

Environment-conscious work practices



#### **Experienced Team**

 Highly Qualified & Experienced workforce of dedicated professionals

#### **Technology Leadership**

- Partnerships with global players provides competitive edge
- Avant-grade technology at par with the best players worldwide

#### **Research & Development**

 Government approved 3 R&D facilities & 1 Overseas Design Centre in Taiwan

#### **Global Footprints**

 Global footprint through exports

#### **Faster Turnaround**

 Lightning-fast turnaround time & impressive speed to market

### **Relationships with Diversified Customers**



#### **Two Wheeler**

















Tier 1







#### **Four Wheeler**























#### **Commercial Vehicle**



















### **Relationships with Diversified Customers**



#### Tractor/FES

### Mahindra Rise.











### **Defence & Aero Space**



#### **Export**



















... Strong After Market Exports Presence



# **Lumax Industries Limited**

**Driving Leadership in Automotive Lighting** 



#### Milestone



**1945:** Founded a partnership firm 'Globe Auto Industries' as a Trading concern

**1956-57:** Set-up dedicated unit for Automotive Lighting Equipment in Delhi

**1977-79:** Setup manufacturing units in Faridabad, Haryana and Pune, Maharashtra

1945-80

**1981:** Lumax Industries Pvt Limited established after taking over partnership firm Globe Auto Industries

**1984:** TA signed with Stanley, Japan for Lighting Equipment

1985

1985: Setup a manufacturing unit in Gurugram, Haryana. The company went public & is listed on the stock exchange

**1994:** Equity participation of Stanley, Japan in Lumax Industries Limited

1994

Manufacturing unit setup in Aurangabad, Maharashtra

**1997:** Joint Venture agreement with SL Lumax Limited. Further Equity participation by Stanley, Japan

1997-98

**1998:** Set-up manufacturing unit at Dharuhera, Haryana

#### Milestone



### ...2005 -2019 a period of strategic expansion

**2007:** Further Equity participation by Stanley, Japan

2008: Setup
manufacturing plant in
Pantnagar, Uttarakhand
& expansion of
Dharuhera and Chakan
plants. Also setup a R&D
centre at Gurugram

2006-09

**2003:** Demerger Lumax Industries

**2005:** Setup

manufacturing unit in Chakan, Maharashtra

2002-05

**2010:** Setup a manufacturing plant in Haridwar, Uttarakhand

**2011:** Setup manufacturing plants in Bawal, Haryana; Sanand, Gujarat (Land) & Bidadi, Karnataka. Also setup a R&D centre at Pune

2010-13

2014-16

**2014:** The Company completed 25 years of listing on BSE

**2015:** The Pantnagar plant received the TPM award from JIPM

**2016:** Opening of **Design Centre** in Taiwan

**2017:** Start of Sanand, Gujarat facility

2017-19

**2018:** The Bawal plant received the TPM award from JIPM

**2019:** Bangalore plant has been awarded JIPM-TPM Excellence award

Pantnagar plant received the JIPM-TPM Award for Consistency in Excellence award

Commencement of Electronics Facility at Manesar

### **Competitive Advantages**



#### **Partnerships**

With more than **3** decades of partnership with Stanley, Japan, the only global auto lighting company to manufacture LED worldwide, having presence in Japan, America, China, Asia Pacific and Europe

#### Market Leaders

Leadership in Lighting

#### **Product Portfolio**

One of the few players with largest range of lighting solutions & Electronics

#### **Technology Expertise**

State-of-the-art facilities allows us to benchmark our products



#### **In-House Design**

2 R&D centers & 1 Overseas
Design centre to stay ahead of
the curve in design trends

#### Financial Stability

Consistent financial performance with improving return ratios



#### **Experience**

Over **7** decades of OEM relationships

#### **Proximity to Customers**

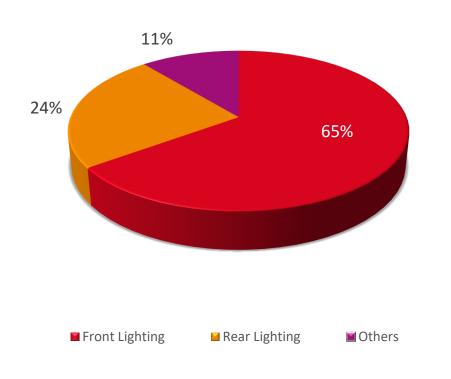
11 manufacturing facilities strategically located at key automotive hubs in the country

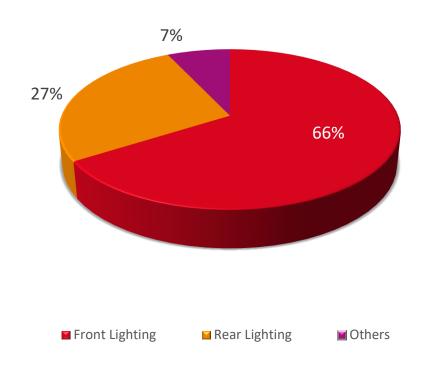
### **Product Mix Q2FY20**



#### Product wise Sales Q2FY19 (Rs. 500 Crores)\*

#### **Product wise Sales Q2FY20 (Rs. 386 Crores)\***





Front Lighting – Head Lamp & Fog Lamp
Rear Lighting – Tail Lamp & High Mount Stop Lamp
Others – Auxiliary Lamps, Indicators

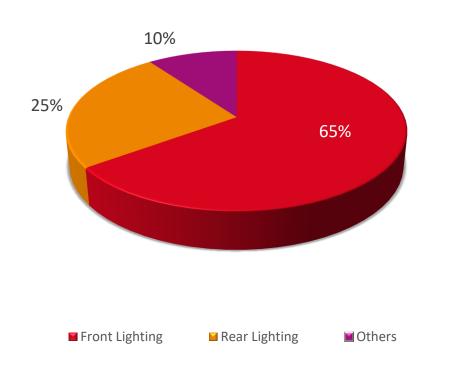
<sup>\*</sup> Excludes Mould Sales

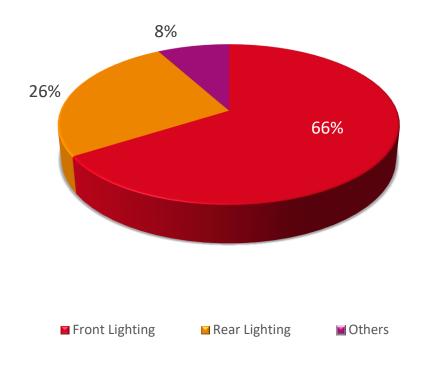
### **Product Mix H1FY20**



#### Product wise Sales H1FY19 (Rs. 968 Crores)\*

#### Product wise Sales H1FY20 (Rs. 777 Crores)\*





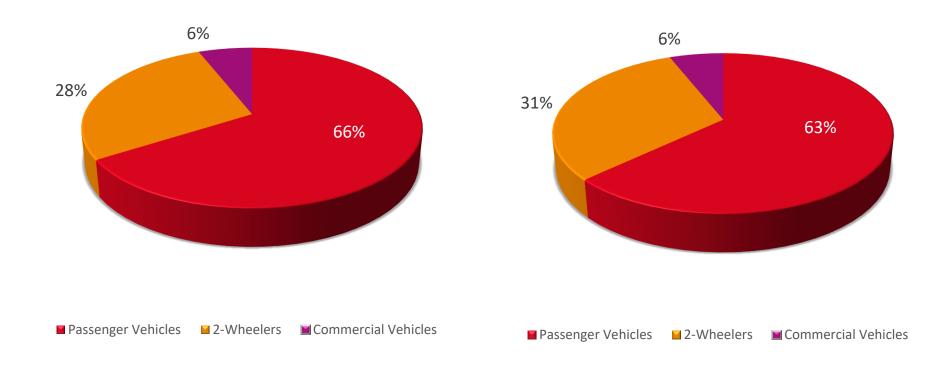
Front Lighting – Head Lamp & Fog Lamp
Rear Lighting – Tail Lamp & High Mount Stop Lamp
Others – Auxiliary Lamps, Indicators

<sup>\*</sup> Excludes Mould Sales



#### Segment wise Sales Q2FY19 (Rs. 500 Crores)\*

Segment wise Sales Q2FY20 (Rs. 386 Crores)\*

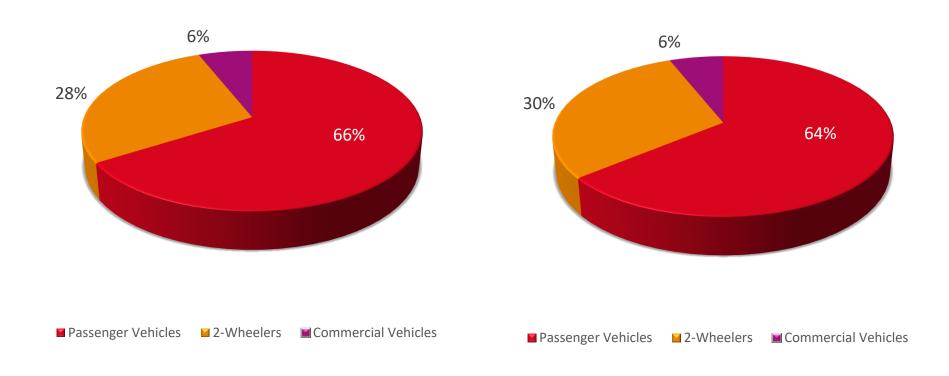


<sup>\*</sup> Excludes Mould Sales



#### Segment wise Sales H1FY19 (Rs. 968 Crores)\*

Segment wise Sales H1FY20 (Rs. 777 Crores)\*

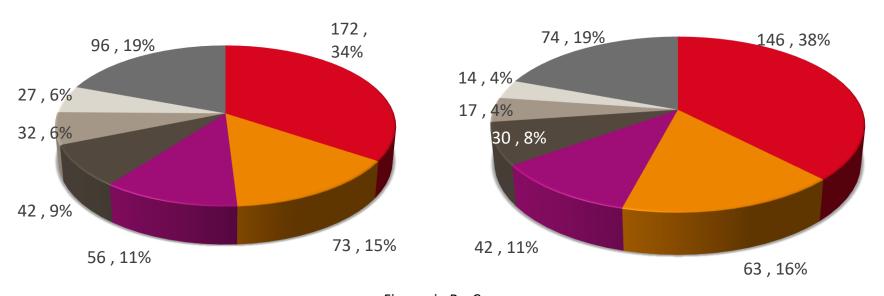


<sup>\*</sup> Excludes Mould Sales



#### Customer wise Sales Q2FY19 (Rs. 500 Crores)\*

Customer wise Sales Q2FY20 (Rs. 386 Crores)\*



Figures in Rs. Crores

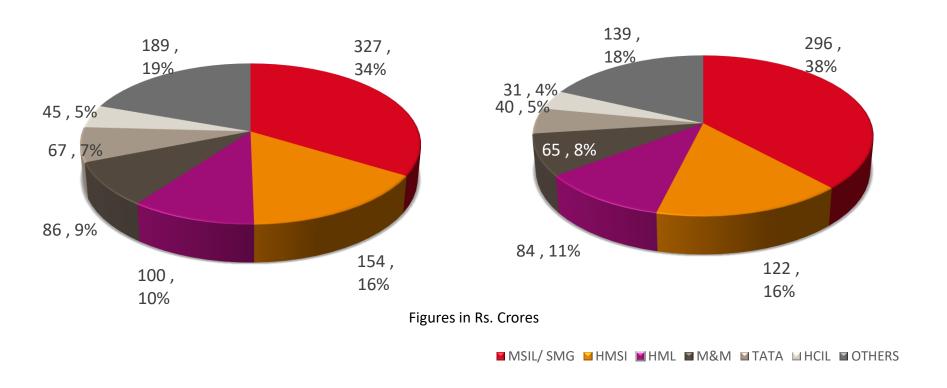


<sup>\*</sup> Excludes Mould Sales



#### Customer wise Sales H1FY19 (Rs. 968 Crores)\*

#### Customer wise Sales H1FY20 (Rs. 777 Crores)\*



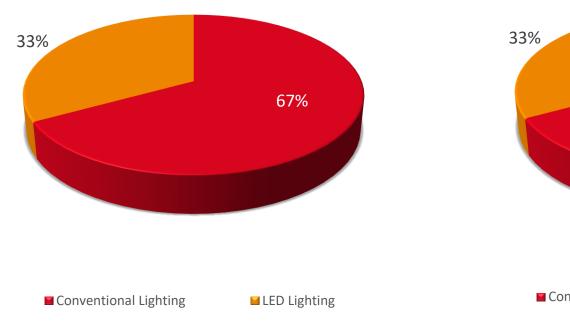
<sup>\*</sup> Excludes Mould Sales

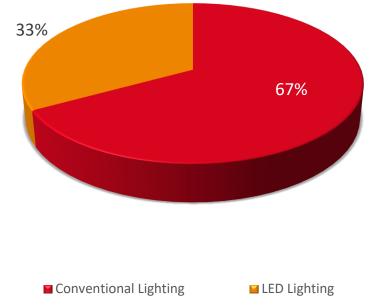
## **LED Lighting vs Conventional Lighting**



Product wise Sales FY19 (Rs. 1,802 Crores)\*

Product wise Sales H1FY20 (Rs. 777 Crores)\*





<sup>\*</sup> Excludes Mould Sales

#### **SL Lumax Limited**



#### **SL Lumax Limited**

Associate Company with 21.28% holding

Plant in Sriperumbudur (Chennai)

In partnership with SL Corporation, Korea, a multinational automotive player with presence in Asia-Pacific, Europe & US

#### **Products**

#### Lamps

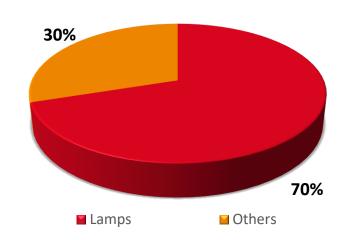
Head Lamp, Rear Combination Lamp, Fog Lamp


#### **Others**

Chassis, Trim & Mirrors

Shift Lever, Parking Brakes

### Sales Breakup FY19 – Rs. 1,255 Crores





### **Strong Customer Base ...**



#### **Four Wheeler**



















#### **Two Wheeler**















#### **Commercial Vehicle**

















#### **Export**











#### **Tractor /FES**







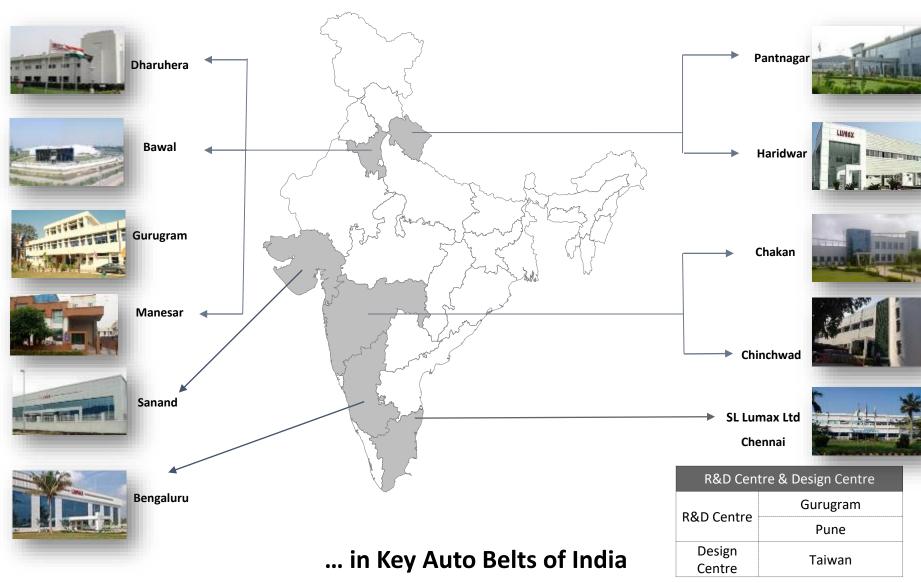






### ... From Strategic Locations ...





# **State of Art Manufacturing Facilities**







# **State of Art Manufacturing Facilities**







# **State of Art Manufacturing Facilities**








# ...In-house R&D & Validation Facility







# ...In-house Design Studio



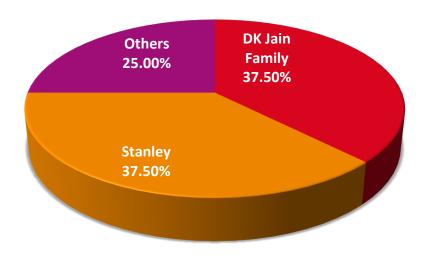








### Shareholding breakup



#### **Stanley Electric Company Ltd**

Over three decades of strong technical & financial collaboration with Stanley Electric Company Ltd, Japan

A world leader in Vehicle Lighting & Illumination products for Automobiles

The only Global Auto Lighting company to manufacture LED worldwide

### **Promoter Group**





Mr. Dhanesh Kumar Jain Chairman Emeritus

 He is 76 years of age & holds a MBA degree from Delhi university & has successfully completed President Management Program from Harvard Business School

\_\_\_\_\_

- Over 50 years of experience in the automotive industry in management, operations & administrative roles
- He has held various industry positions
  - Past president of ACMA,
     President suppliers association –
     Toyota Kirloskar Motors,
     Chairman of Trade Fairs
     Committee ACMA, Co-chairman of Regional Committee on
     Membership of Northern Region
     CII, Past Chairman of CSR subcommittee of the Northern
     Region of CII



Mr. Deepak Jain Chairman & Managing Director

- He is 44 years of age & is a Business Graduate from Illinois Institute of Technology, USA with specialization in Operations Management & International Business
- He has undergone extensive training at Stanley Co. Limited, U.S.A. & Stanley Electric Co. Limited, Japan. He has over 21 years experience
- He is present President of ACMA
- He was chairman of ACMA's HR/IR & Skill
  Development Committee, past chairman of
  Sustainable Technology Development
  Committee of ACMA, past National
  Coordinator of Young Business Leader Forum
  of ACMA and past president of Supplier's
  club, Honda Cars India Limited
- He is Member of Young President
   Organization and Entrepreneurs'
   Organization. He also holds the position of
   President of ACMA & Vice President of Toyota
   Kirloskar Supplier's Association



Mr. Anmol Jain
Jt. Managing Director

- He is 40 years of age & holds Bachelors in Business Administration in Finance & Supply Chain Management (Double major) from Michigan State University, U.S.A.
- He worked as a Management Trainee with GHSP, U.S.A. & subsequently, joined Lumax Group, in 2000 & has over 17 years of experience
- He has held various positions in Industry associations. He was the National Coordinator of ACMA-YBLF from 2014-16. He was also the Chairman CII Haryana State Council in 2012-13
- He is currently the President of Honda Cars India Supplier's Club & MC member of Bajaj Auto Vendor Association

### **Promoter Group**





Mr. Tadayoshi Aoki Senior Executive Director

- He is 52 years old & is a Mechanical Engineering from Tokoyo Denki University Japan
- He is Nominee Director of M/s Stanley Electric Co. Limited, Japan and possesses over 28 years of rich experience in the field of Car Electronics, Engineering, Sales of car electronic parts and Sales Planning Division
- He is with Lumax since 2017



Mr. Koji Swada Executive Director

 He is 55 years old & graduated from Osaka Institute of Technology

\_\_\_\_\_

- He is a Nominee Director of M/s Stanley Electric Co.
   Limited, Japan and possesses over 31 years of rich experience in Quality Control & Lamp Assembly
- He is with Lumax since 2008



Mr. Toru Tanabe Non-Executive Director

- He is 58 years old & is a graduate from Hosei university, japan
- He has over 25 years of rich experience in R&D of Electrical components & advanced Illumination systems for automotive equipment
- He also has about 10 years of experience in automotive electronics
- He joined Stanley, Japan in 1981

### ...Supported by Strong Independent Directors






Mr. A P Gandhi

- He is 80 years old & is a mechanical engineer
- He has held top leadership positions in prestigious organisations having over 40 years of experience
- His last assignment was as President at Hyundai Motors India Limited. Prior to that he was Chief Executive –R&D at Escorts Limited & at Telco before that, holding various senior positions in the area of manufacturing operations



Mr. Rajeev Kapoor

- He is 66 years old and mechanical engineer (hons) from NIT, Kurukshetra
- He was MD for Copart Inc. and has served as independent director on the board of RICO industries, Co-Chair of Economic Committees SIAM, Served on board of ARAI, Pune and on board of Indo Italian chamber of Commerce
- Listed on the power list of 2012, alongside Mr. Ratan Tata, Mr. Rahul Bajaj, Mr. Anand Mahindra etc.
- Entrepreneurial by nature and experience in excess of 40 years



Mr. M.C. Gupta


- He is 80 years old and is MA in English Literature from Agra University
- He is a Retd. IAS officer

   has served the Union
   State Governments
   in various capacities
   including Deputy
   Secretary, Min of
   Finance-Dept. of
   economic Affairs,
   Advisor UNIDO
   (United Nations
   Industrial Development
   Organisation)



Mr. Dhiraj Dhar Gupta

- He is 68 years old and holds B.Com honours from SRCC, Delhi University
- He is an Industrialist; Director & Promoter of KSS Abhishek Auto Pvt Limited, having over 3 decades of experience in Auto Component manufacturing



Mr. Ratan Kapur

- He is 61 years old & is a B.Com Graduate from Delhi University
- He is an Industrialist & possesses more than 32 years of experience in Auto Component Industry
- He is the current President of ACMA & Chairman of Haryana State Council of CII



Ms. Ritika Modi

- She is 53 years old and has an industry experience of over 25 years in the travel and airline industry
- She is currently Regional President of UNIGLOBE Travel South Asia, heading the largest single brand travel franchise network in South Asia region

## **Professional & Experienced Team**





Mr. Vineet Sahni
CEO & Senior Executive Director
Age: 54 years
Experience: 30 Years



Mr. Sanjay Mehta Group – Chief Financial Officer Age: 52 years Experience: 29 Years



Mr. Naval Khanna
Corporate Head – Taxation
Age: 61 years
Experience: 40 years



Mr. Vikas Marwah Chief Strategy Officer Age: 51 Years Experience: 28 Years



Mr. Shrutikant Rustagi Chief Financial Officer Age: 49 Years Experience: 24 Years



Ms. Ibha Lal Corporate Head - HR Age: 52 Years Experience: 26 Years



Ms. Priyanka Sharma Corporate Communication & CSR Age: 50 Years Experience: 24 Years



Mr. Atul Jain Corporate Head - Materials Age: 49 Years Experience: 26 Years



Mr. Sanjay Sachdev Corporate Head - Legal Age: 53 Years Experience: 27 Years



# **The Path Ahead**





## **Rear Lamp – Technology Evolution**





Split type Tail Lamp



Tail Lamp with LED Signature and Tail function



All LED Tail Lamp



3D LED Tail lamp



Adaptive rear Lighting

#### 2011-12

 Tail lamps were introduced with Clear Lenses with adoption of Multi Color Molding technique for giving a Homogenous appearance to the tail lamp

### 2013-mid of 2014

 New Styling adopted in Tail Lamps with introduction of Split Tail Lamp design

### End of 2014 - 2015

- Penetration of LED's into Tail Lamps with introduction of one or more feature with LED.
- LED's adopted for giving Signature shape in the Tail Lamps

### 2016

 Almost all the new models launched were having presence of LED's either for one of the functions or for Signature Lighting

#### 2017 onwards

 All the new models to be introduced are with LED's for having better Aesthetic Appearance and Signature Appearance

LED to drive the future growth

## **Head Lamp – Technology Evolution**









Projector Head Lamp



All LED Head Lamp



Head Lamp with bulb + Led DRI



Head Lamp with LED Projector and LED DRI

#### 2011-13

- Head Lamps with Halogen Bulbs with Clear PC Lens with Multi Focal Reflector (MFR) for Light Distribution were introduced in the passenger vehicle segment
- Indian OEM's introduced
   Projector Lamps with Halogen
   Lamps and some features with
   LED like the DRL (Daytime

   Running Lights). But Projector
   Lamps were offered as an option

   in top variants of the vehicles and

   not as a standard feature

### 2014-15

- Introduction of Projector Lamps with Halogen Bulbs for new vehicles launched in India by more number of OEM's as standard feature
- In the later half of 2014 and start of 2015 more number of OEM's shifted focus to introduction of LED's for feature of DRL's and / or signature Lighting
- Also in 2015 more number of Head Lamps were introduced with LED's for DRL feature with usage of HID (High Intensity Discharge) Bulbs for Projector

### 2016-17

- Almost all the models were introduced either with LED DRL feature or Projector Head Lamp (either with Halogen Bulb or HID Bulb) or with both LED DRL and Projector Head Lamp
- Headlamps with Signature DRL's or Lighting become a styling feature and were introduced in the vehicles launched in 2016
- Later half of 2016 also witnessed the introduction of LED Projector Head Lamps thus leading to more penetration of Electronics and LED into Head Lamps
- Year 2017 witnessed the transition to manufacturing of Localized LED Head Lamp with Signature DRL and Position

#### 2017-19

 The future models which are replacing the existing models are now either with Projector Head Lamp (Bulb) whose predecessor were with Halogen Bulbs and with Projector Head Lamp (with LED) whose predecessors were with Projector with Halogen Bulbs

LED to drive the future growth

## **Leveraging on our Strengths for LED Market**



### The Market Scenario

Increased styling demands by OEMs to individualise & differentiate

Influencing the cost of lighting cluster

Creating revenue opportunities for Tier I suppliers

Partnership with Stanley Electric -

Stanley is one of the Auto Lighting company globally to manufacture LEDs

Lumax is supplying to almost 90% of OE customers

Higher need for Localization of Engineering & Cost Reduction

Strategically located Manufacturing Infrastructure

Consistent Investment in R&D

Backward integration with PCBMT (Surface Mounting Technology)

To gain from Bharat Stage VI



Creating The Advantage



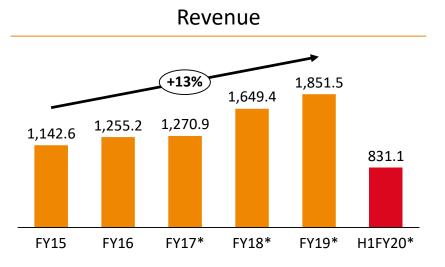
# **Financials**

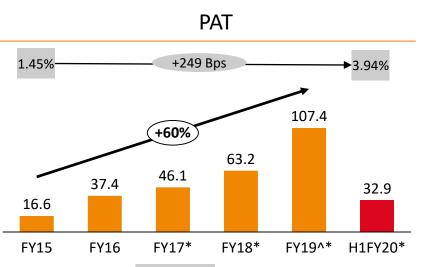




# **Strong Growth in Total Income with Healthy Margins**



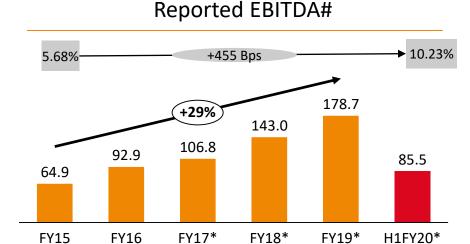


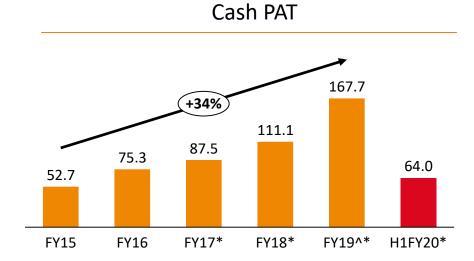


\* Numbers updated as per IND-AS

# Including other income

Margins



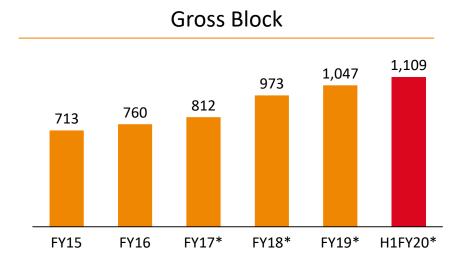


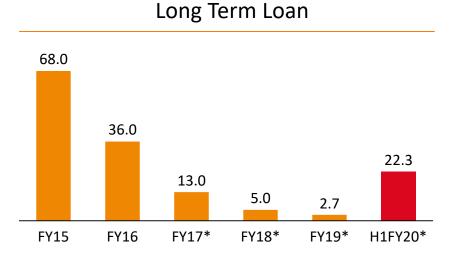
^Includes one-time gain on sale of asset of Rs. 36.20 Crores and the tax paid on the same was Rs. 7.20 Crores, in FY19

Standalone Results

# **Expansion funded through Internal Accruals**







Capex

162.0

94.0

52.0

52.0

52.0

FY15

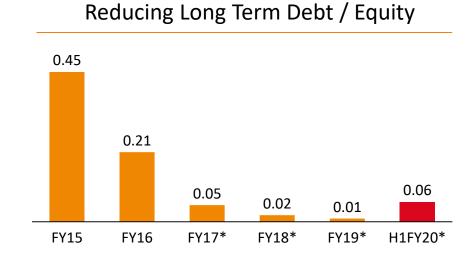
FY16

FY17\*

FY18\*

FY19\*

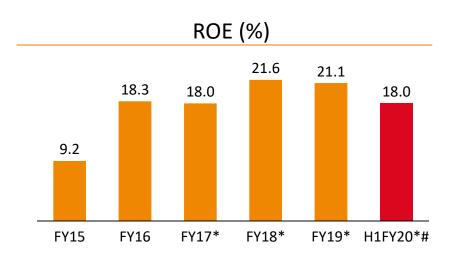
H1FY20\*

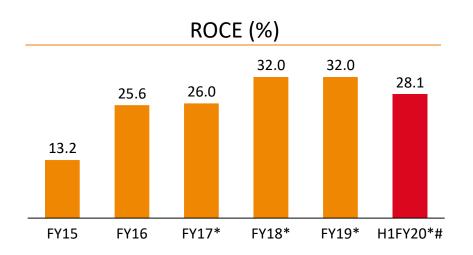


Standalone Results

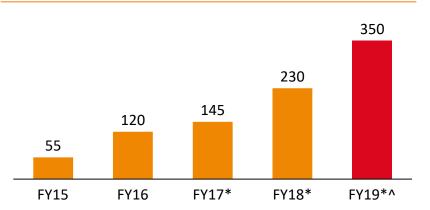
## **Healthy Return Ratios**



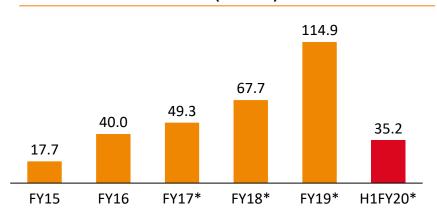




Dividend (% of Face Value)



EPS (in Rs.)



^ Total Dividend includes special dividend of Rs. 10/share on account of income on sale of land and building in FY19

Standalone Results

\* Numbers updated as per IND-AS

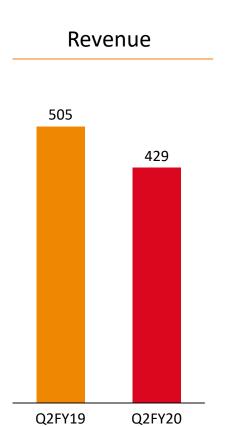
ROCE = EBIT / Capital Employed

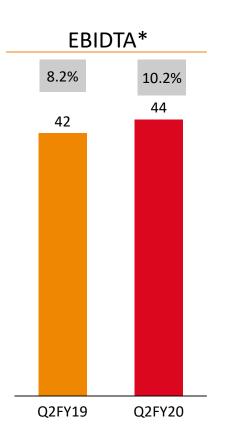
# TTM Basis Capital Employed = Networth + Long term debt including Current Maturity 45

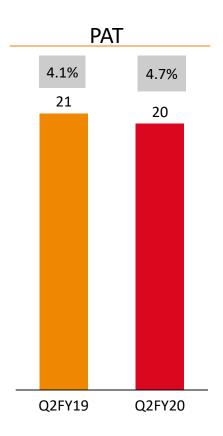
# **Q2FY20** Highlights - Consolidated



46





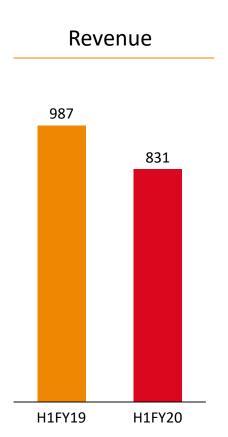


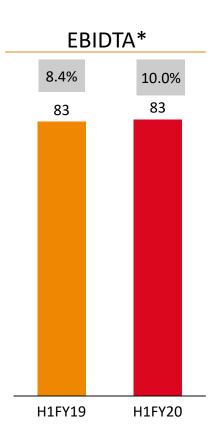
# Numbers updated as per IND-AS

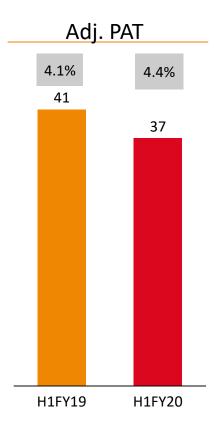
# **H1FY20** Highlights - Consolidated



47







# Numbers updated as per IND-AS

# **Standalone P&L Statement**



Particulars (Rs. in Crores.)	Q2 FY20	Q2 FY19	Y-o-Y	H1 FY20	H1 FY19	Y-o-Y
Manufacturing Revenue	385.84	499.59	-22.77%	776.88	967.72	-19.72%
Molds Revenue	43.19	5.19		54.17	18.97	
Total Operating Revenue (Net of Excise duty)	429.03	504.78	-15.01%	831.05	986.69	-15.77%
Other Income	3.49	10.95		4.58	11.33	
Total Income	432.51	515.72	-16.13%	835.63	998.02	-16.27%
Raw Material	267.65	335.17	-20.14%	515.62	653.86	-21.14%
Employee Expenses	53.20	55.40		106.34	109.17	
Other Expenses	65.57	73.67		128.18	142.61	
EBITDA	46.10	51.48	-10.47%	85.50	92.38	-7.46%
EBITDA Margin	10.66%	9.98%		10.23%	9.26%	
Depreciation	15.88	13.81		31.07	27.11	
Finance Cost	5.01	3.68		9.65	6.76	
РВТ	25.20	33.99	-25.86%	44.77	58.52	-23.49%
Tax	6.25	6.69		11.89	13.85	
PAT	18.95	27.30	-30.58%	32.89	44.66	-26.37%
PAT margin	4.38%	5.29%		3.94%	4.48%	
EPS	20.27	29.20		35.18	47.78	

# **Standalone Balance Sheet**



ASSETS (Rs. in Crores)	Sep-19	Mar-19
Non-current assets		
Property, plant and equipment	550.12	544.12
Capital work-in-progress	96.30	49.00
Investment property	0.72	0.72
Intangible assets	4.24	4.61
Intangible assets under development	0.00	0.79
Right of use assets	16.53	0.00
Goodwill	9.78	0.00
Financial assets		
Investments	5.15	5.15
Loans	5.16	5.38
Others	2.62	2.27
Other tax Assets	5.23	5.17
Other non-current assets	44.31	31.99
Sub-total - Non-Current Assets	740.15	649.20
Current assets		
Inventories	170.36	204.15
Financial assets		
Investments	0.14	0.14
Trade receivables	214.24	221.01
Cash and cash equivalents	0.72	2.01
Bank balances other than Cash	0.23	0.23
Loans	1.08	0.99
Others	6.89	10.62
Derivatives	0.19	0.00
Other current assets	30.51	25.75
Sub-total - Current Assets	424.37	464.91
TOTAL - ASSETS	1,164.52	1,114.11

EQUITY & LIABILITIES	Sep-19	Mar-19	
Equity			
Equity Share capital	9.35	9.35	
Other equity	355.29	362.90	
Sub-total - Shareholders' funds	364.64	372.24	
LIABILITIES			
Non-current liabilities			
Financial liabilities			
Borrowings	10.69	0.94	
Provisions	21.98	25.25	
Deferred tax liabilities (net)	8.58	4.34	
Lease liabilities	21.80	0.00	
Sub-total - Non-current liabilities	63.05	30.53	
Current liabilities			
Financial liabilities			
Borrowings	207.79	136.96	
Trade payables	302.35	380.09	
Other financial liabilities	139.84	101.63	
Provisions	17.18	12.34	
Other current liabilities	69.43	80.31	
Lease liabilities	0.24	0.00	
Sub-total - Current liabilities	736.83	711.34	
TOTAL - EQUITY AND LIABILITIES	1,164.52	1,114.11	

# **Standalone Cash Flow Statement**



Particulars (Rs in Cr)	H1 FY20	H1 FY19
РВТ	44.77	58.52
Adjustments	42.01	27.22
Operating profit before working capital changes	86.78	85.74
Changes in working capital	(50.52)	24.16
Cash generated from operations	36.26	109.90
Direct taxes paid (net of refund)	5.35	9.32
Net Cash from Operating Activities	30.91	100.58
Net Cash from Investing Activities	(72.82)	(82.81)
Net Cash from Financing Activities	40.61	(17.00)
Net Change in cash and cash equivalents	(1.29)	0.77
Opening Cash Balance	2.01	1.24
Closing Cash Balance	0.72	2.01

# **Consolidated P&L Statement**



Particulars (Rs. in Crores.)	Q2 FY20	Q2 FY19	YoY	H1 FY20	H1 FY19	YoY
Manufacturing Revenue	385.84	499.59	-22.77%	776.88	967.72	-19.72%
Molds Revenue	43.19	5.19		54.17	18.97	
Total Operating Revenue (Net of Excise duty)	429.03	504.78	-15.01%	831.05	986.69	-15.77%
Other Income	1.18	1.08		2.27	1.47	
Total Income	430.21	505.86	-14.96%	833.32	988.16	-15.67%
Raw Material	267.65	335.17		515.62	653.86	
Employee Expenses	53.20	55.40		106.34	109.17	
Other Expenses	65.57	73.67		128.18	142.61	
EBITDA	43.79	41.62	5.20%	83.19	82.52	0.81%
EBITDA Margin	10.18%	8.23%		9.98%	8.35%	
Depreciation	15.88	13.81		31.07	27.11	
Finance Cost	5.01	3.68		9.65	6.76	
PBT before Exceptional items & share of profit/ (loss) of associate	22.89	24.13	-5.12%	42.46	48.65	-12.72%
Profit from Associates	3.58	1.83		6.68	5.07	
Profit before Tax	26.47	25.96	1.95%	49.14	53.72	-8.51%
Tax	6.38	5.09		12.50	12.80	
PAT	20.08	20.87	-3.78%	36.64	40.91	-10.44%
PAT margin	4.67%	4.13%		4.40%	4.14%	
EPS	21.48	22.33		39.20	43.77	

# **Consolidated Balance Sheet**



ASSETS (Rs. in Crores)	Sep-19	Mar-19
Non-current assets		
Property, plant and equipment	550.12	544.12
Capital work-in-progress	96.30	49.00
Investment property	0.72	0.72
Intangible assets	4.24	4.61
Intangible assets under development	0.00	0.79
Investments accounted Using Equity Method	82.70	79.08
Right of use assets	16.53	0.00
Goodwill	9.78	0.00
Financial assets		
Investments	1.60	1.60
Loans	5.16	5.38
Others	2.62	2.27
Other tax Assets	5.23	5.17
Other non-current assets	44.31	31.99
Sub-total - Non-Current Assets	819.30	724.74
Current assets		
Inventories	170.36	204.15
Financial assets		
Investments	0.14	0.14
Trade receivables	214.24	221.01
Cash and cash equivalents	0.72	2.01
Bank balances other than Cash	0.23	0.23
Loans	1.08	0.99
Others	6.89	10.62
Derivatives	0.19	0.00
Other current assets	30.51	25.75
Sub-total - Current Assets	424.37	464.91
TOTAL - ASSETS	1,243.67	1,189.64

EQUITY & LIABILITIES	Sep-19	Mar-19	
Equity			
Equity Share capital	9.35	9.35	
Other equity	420.94	425.55	
Sub-total - Shareholders' funds	430.29	434.90	
LIABILITIES			
Non-current liabilities			
Financial liabilities			
Borrowings	10.69	0.94	
Provisions	21.98	25.25	
Deferred tax liabilities (net)	22.08	17.22	
Lease liabilities	21.80	0.00	
Sub-total - Non-current liabilities	76.55	43.41	
Current liabilities			
Financial liabilities			
Borrowings	207.79	136.96	
Trade payables	302.35	380.09	
Other financial liabilities	139.84	101.63	
Provisions	17.18	12.34	
Other current liabilities	69.43	80.31	
Lease liabilities	0.24	0.00	
Sub-total - Current liabilities	736.83	711.34	
TOTAL - EQUITY AND LIABILITIES	1,243.67	1,189.64	

# **Consolidated Cash Flow Statement**



Particulars (Rs in Cr)	H1 FY20	H1 FY19
РВТ	49.14	53.72
Adjustments	37.92	32.02
Operating profit before working capital changes	87.07	85.74
Changes in working capital	(50.80)	24.16
Cash generated from operations	36.26	109.90
Direct taxes paid (net of refund)	5.35	9.32
Net Cash from Operating Activities	30.91	100.58
Net Cash from Investing Activities	(72.82)	(82.81)
Net Cash from Financing Activities	40.61	(17.00)
Net Change in cash and cash equivalents	(1.29)	0.77
Opening Cash Balance	2.01	1.24
Closing Cash Balance	0.72	2.01











Lumax Industries Limited, Bengaluru bagged Gold Award respectively at ICQCC 2019 held at Tokyo, Japan in September, 2019. A total of 368 teams from 13 countries participated in the global Quality Control Circles competition.





Lumax Industries Limited won the Overall Performance (Shield) Award from Maruti Suzuki India Limited in May, 2019.





Lumax Industries bagged four prestigious awards from ACMA for Manufacturing Excellence, Excellence in Inclusive Growth, Excellence in Technology - Product Innovation and Excellence in Supplier Development in 2019.





Lumax Industries Limited, Dharuhera bagged the Gold Award in Digitalisation Robotics and Automation Category amongst 48 nominees at Low Cost Automation & Digitalisation Robotics and Automation Competition organised by Confederation of Indian Industry in September, 2019 held at Gurugram.









Award received from Maruti Suzuki India Ltd - May 2018

For Tier 2 Upgradation

For Gujarat Localization

For Overall Vendor Performance





**HMSI Awards for New Product Development** 





SML Isuzu Award for Design and Development

## **TPM Award**







JIPM Award for Excellence in Consistent TPM Commitment Pantnagar Plant, 2019

JIPM-TPM Excellence Award Bengaluru Plant, 2019

## **TPM Award**







JIPM-TPM Excellence Award Pantnagar Plant, March 2014

JIPM-TPM Excellence Award Bawal Plant, November 2017

### **CSR Initiatives**









### **Education**

Towards its endeavour to give back to society, the group has taken various initiatives towards Education of the underprivileged. Four schools in the NCR region, close to its facilities have been adopted, starting with improving its infrastructure, to facilitating the annual fee so as to ensure a conducive environment for learning and continuity in education.

Also provide support towards maintaining good health of the community around its facilities

### Health









### For further information, please contact:

Company:	<b>Investor Relations Advisors:</b>
----------	-------------------------------------

**Lumax Industries Limited** 

CIN: L74899DL1981PLC012804

Ms. Priyanka Sharma priyanka.sharma@lumaxmail.com

www.lumaxworld.in/lumaxindustries

**Strategic Growth Advisors Pvt. Limited** 

CIN: U74140MH2010PTC204285

Mr. Shogun Jain / Mr. Pratik R. Shah

shogun.jain@sgapl.net / pratik.shah@sgapl.net

Tel: +91 77383 77756 / +91 97692 60769

www.sgapl.net