



May 30, 2017

Infinite possibilities with technology



SAFE HARBOR



This presentation has been prepared by Kellton Tech Solutions Limited solely to provide information about the Company.

No representation or warranty, express or implied is made as to, and no reliance should be placed on, the fairness, accuracy, completeness or correctness of such information or opinions contained herein. None of the Company nor any of its respective affiliates, advisers or representatives, shall have any liability whatsoever (in negligence or otherwise) for any loss howsoever arising from any use of this presentation or its contents or otherwise arising in connection with this presentation.

The information contained in this presentation is only current as of its date. The Company may alter, modify or otherwise change in any manner the content of this presentation, without obligation to notify any person of such revision or changes. Certain statements made in this presentation may not be based on historical information or facts and may be "forward-looking statements", including those relating to the Company's general business plans and strategy, its future financial condition and growth prospects, and future developments in its industry and its competitive and regulatory environment. Actual results may differ materially from these forward-looking statements due to a number of factors, including future changes or developments in the Company's business, its competitive environment, information technology and political, economic, legal and social conditions in India.

Please note that this presentation is based on the publicly available information on Kellton Tech including but not limited to Company's website and Annual Reports.

This communication is for general information purposes only, without regard to specific objectives, financial situations and needs of any particular person. Please note that investments in securities are subject to risks including loss of principal amount.

This presentation does not constitute an offer or invitation to purchase or subscribe for any shares in the Company and neither any part of it shall form the basis of or be relied upon in connection with any contract or commitment whatsoever.

AGENDA



- Performance Highlight
- Financial Performance

FY17 - HIGHLIGHTS



➤ Financial Highlights

- ✓ Total revenue of Rs. 6157.4 Million; growth of 32.7% YoY
- ✓ EBITDA was at Rs. 867.60 Million; growth of 36.2% YoY
- ✓ EBITDA Margin stood at 14.1%
- ✓ Net Profit stood at Rs. 537.6 Million; growth of 35.9% YoY
- ✓ PAT Margin of 8.7%
- ✓ EPS stood at Rs. 11.43

Note: 1. Kellton Tech has changed its fiscal year end from June to March (effective FY2015-16)
2. For comparative purpose, FY2016 refers to the 12 months period from 1st April'16 to 1st March'17.

HIGHLIGHTS OF THE YEAR - FY 17



- Won 'Best e-Governance Initiative of the Year' Award at the Digital India Summit organized by BusinessWorld
- Featured in 'Best Places to Work' by 'The CEO Magazine'
- Acquired Lenmar Group to strengthen our capabilities in the BFSI sector
- mSehat, a Kellton Tech project which earlier in the year was featured as a case study in a WHO report, won the Skoch Award for Best Health Initiative in India
- Ranked 19th and 193rd in the 2016 Deloitte Technology Fast 50 India and Fast 500 Asia-Pacific respectively
- Won the prestigious Digitizing India Award, a Cisco initiative in collaboration with CNBC
- Brand consolidation of all group companies under umbrella brand Kellton Tech.
- Credit Rating of A- by ICRA



Q4 FY17 – HIGHLIGHTS



>Financial Highlights

- ✓ Total revenue of Rs. 1658.0 Million; up 4.7% QoQ and up 24.9% YoY
- ✓ EBITDA was at Rs. 240.4 Million; up 8.6% QoQ and up 35.9% YoY
- ✓ EBITDA Margin stood at 14.5%
- ✓ Net Profit stood at Rs. 143.1 Million; up 2.5% QoQ and up 26.9% YoY
- ✓ PAT Margin of 8.6%

➤ People:

- ✓ Net addition of 130 in the Quarter
- ✓ Total Headcount ~1400

NEW CLIENT WINS - Q4 FY 2017



Acquired 9 new clients, prominent of them are:



A leading insurance provider

Kellton Tech is providing a cognitive virtual agent solution using chatbots, artificial intelligence to improve customer service and satisfaction.



A major airport

Kellton Tech is implementing an end-to-end Digital Transformation solution utilizing blockchain, advanced analytics and cloud services enhancing security



A leading creditreporting agency

Kellton Tech is developing a Digital Roadmap and advanced analytics platforms to enhance their digital capability and improve credit accuracy.



A leading US mobile communication solutions provider

Kellton Tech is scaling up their enterprise systems to support increased demand and enabling them to achieve performance optimization.

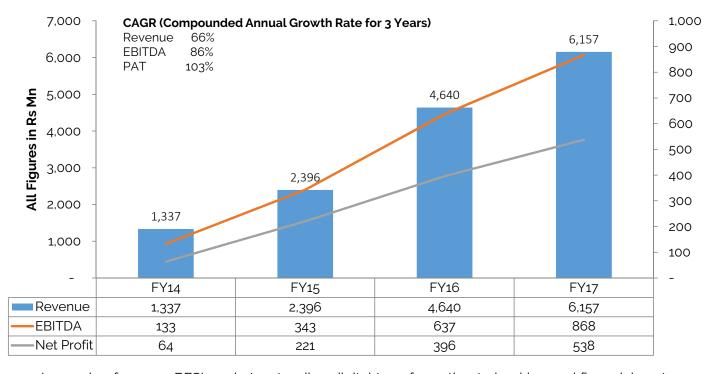
AGENDA



- Performance Highlight
- Financial Performance

FINANCIAL SUMMARY – FY17





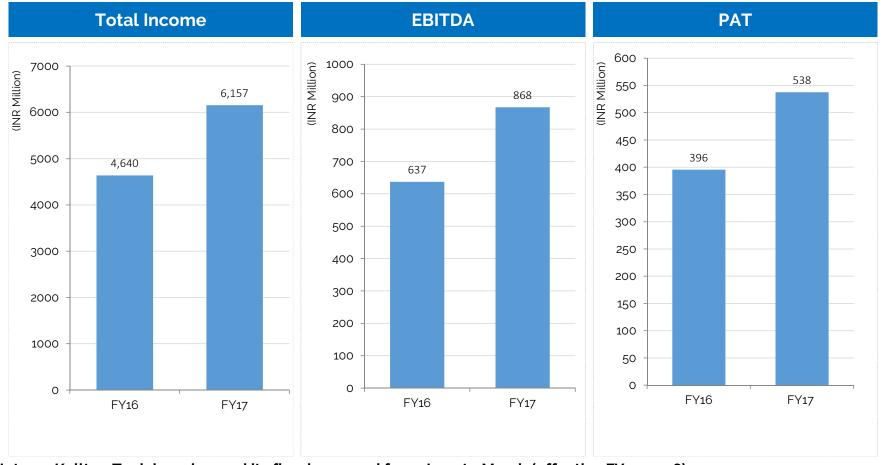
- \bullet Increasing focus on BFSI market, extending digital transformation to banking and financial sector
- Growth in European market, led by growth in digital opportunities
- Won multiple prestigious awards from industry-leading platforms; enhancing brand value and recognition

Note: 1. Kellton Tech has changed its fiscal year end from June to March (effective FY2015-16)

2. For comparative purpose, FY2016 refers to the 12 months period from 1st April'16 to 1st March'17.

FINANCIAL SUMMARY – FY17



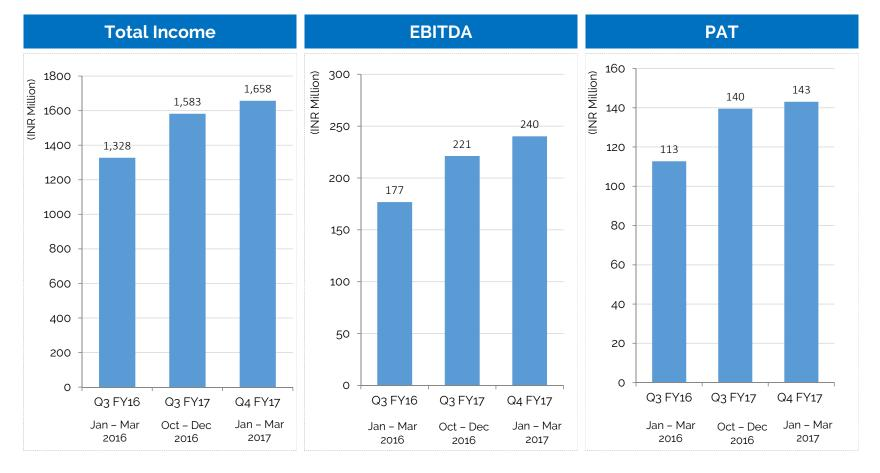


Note: 1. Kellton Tech has changed its fiscal year end from June to March (effective FY2015-16)

2. For comparative purpose, FY2016 refers to the 12 months period from 1st April'16 to 1st March'17.

FINANCIAL SUMMARY – Q4 FY17

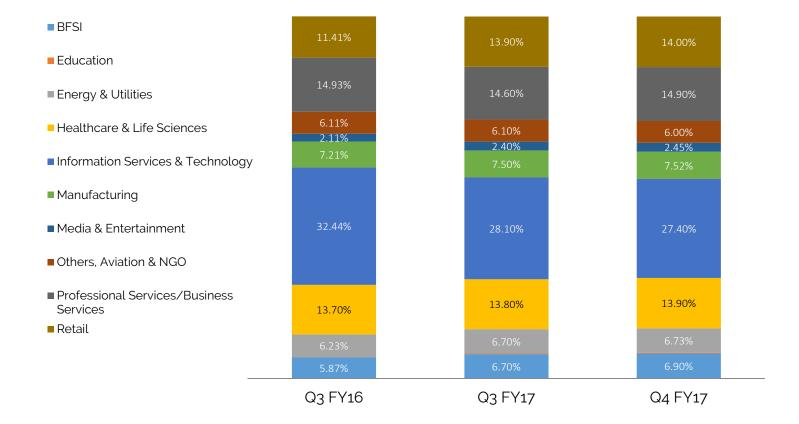




Note: 1. Kellton Tech has changed its fiscal year end from June to March (effective FY2015-16)
2. For comparative purpose, FY2016 refers to the 12 months period from 1st April'16 to 1st March'17.

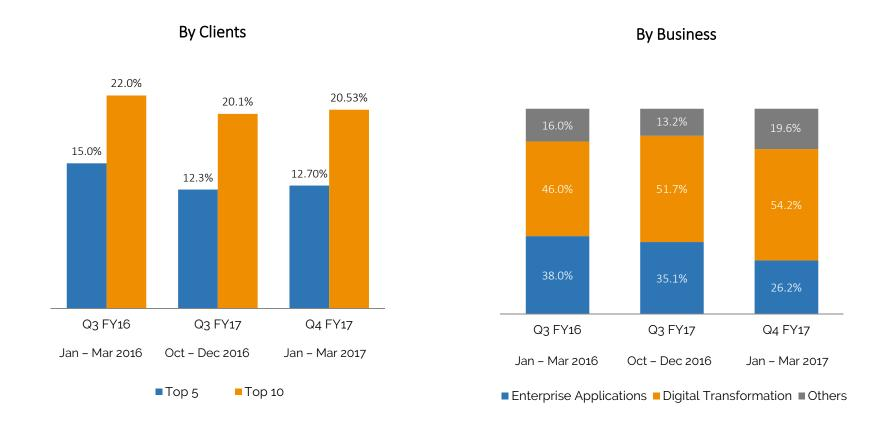
REVENUE BY INDUSTRY – Q4 FY17





REVENUE ANALYSIS – Q4 FY17

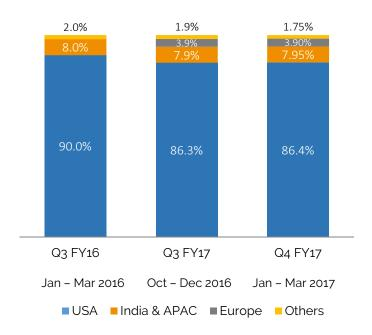




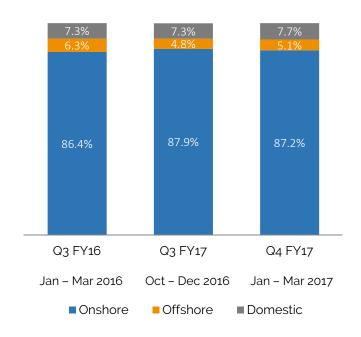
REVENUE ANALYSIS – Q4 FY17







By Delivery Location





©2017 Kellton Tech Solutions Limited, All Rights Reserved.

Kellton Tech Solutions Limited Logo is trademarks of Kellton Tech Solutions Limited

In addition to Company data, data from market research agencies, Stock Exchanges and industry publications has been used for this presentation. This material was used during an oral presentation; it is not a complete record of the discussion. This work may not be used, sold, transferred, adapted, abridged, copied or reproduced in whole on or in part in any manner or form or in any media without the prior written consent. All product names and company names and logos mentioned herein are the trademarks or registered trademarks of their respective owners.