

Date: August 04, 2023

To, BSE Limited, Phiroze Jeejeebhoy Towers, Dalal Street, Mumbai, Maharashtra – 400 001

Sub: Investor Presentation

Scrip Code: 541167

Dear Sir/ Madam,

Pursuant to Regulation 30 of the Securities and Exchange Board of India (Listing Obligations and Disclosure Requirements) Regulations, 2015, a copy of the Investor's Presentation is enclosed herewith and the said Investor's Presentation has also been uploaded on the Company's website at www.yashoindustries.com

We request you to kindly take the same on record.

Thanking You,

For Yasho Industries Limited

Komal Bhagat (Company Secretary & Compliance Officer)

Encl: As above



Safe Harbor



This presentation and the accompanying slides (the "Presentation"), which have been prepared by **Yasho Industries Limited** (the "Company"), have been prepared solely for information purposes and do not constitute any offer, recommendation or invitation to purchase or subscribe for any securities, and shall not form the basis or be relied on in connection with any contract or binding commitment what so ever. No offering of securities of the Company will be made except by means of a statutory offering document containing detailed information about the Company.

This Presentation has been prepared by the Company based on information and data which the Company considers reliable, but the Company makes no representation or warranty, express or implied, whatsoever, and no reliance shall be placed on, the truth, accuracy, completeness, fairness and reasonableness of the contents of this Presentation. This Presentation may not be all inclusive and may not contain all of the information that you may consider material. Any liability in respect of the contents of, or any omission from, this Presentation is expressly excluded.

Certain matters discussed in this Presentation may contain statements regarding the Company's market opportunity and business prospects that are individually and collectively forward-looking statements. Such forward-looking statements are not guarantees of future performance and are subject to known and unknown risks, uncertainties and assumptions that are difficult to predict. These risks and uncertainties include, but are not limited to, the performance of the Indian economy and of the economies of various international markets, the performance of the industry in India and world-wide, competition, the company's ability to successfully implement its strategy, the Company's future levels of growth and expansion, technological implementation, changes and advancements, changes in revenue, income or cash flows, the Company's market preferences and its exposure to market risks, as well as other risks. The Company's actual results, levels of activity, performance or achievements could differ materially and adversely from results expressed in or implied by this Presentation. The Company assumes no obligation to update any forward-looking information contained in this Presentation. Any forward-looking statements and projections made by third parties included in this Presentation are not adopted by the Company and the Company is not responsible for such third party statements and projections.

COMPANY OVERVIEW

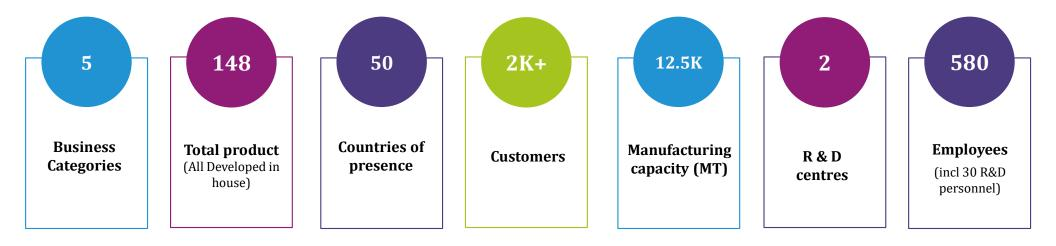


Business Overview



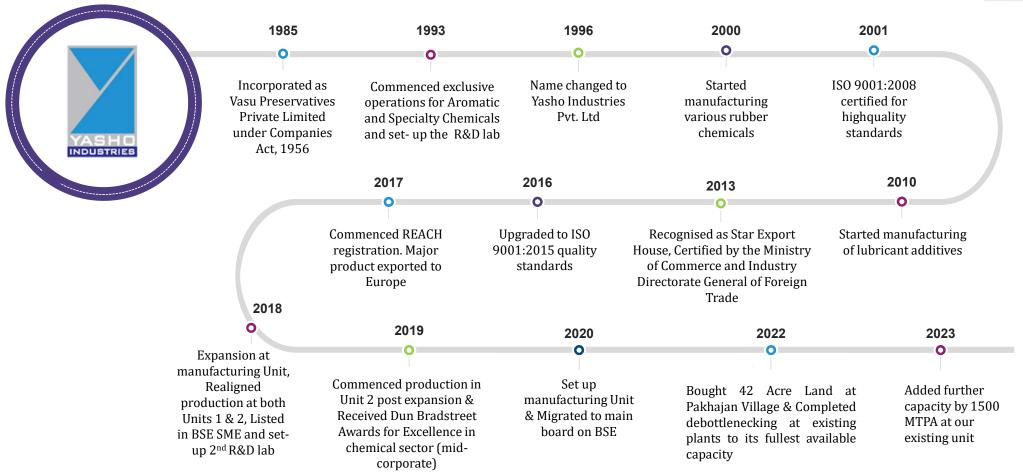
Leading specialty and performance chemicals manufacturer

Yasho Industries is a pioneer in specialty and fine chemicals manufacturing, incorporated in 1985 by Mr. Vinod Jhaveri. Equipped with a dedicated research and development centre and state-of the-art manufacturing facilities, we manufacture 148 products across five business verticals - Food Antioxidants, Aroma Chemicals, Rubber Chemicals, Lubricant Additives, and Specialty Chemicals. Our diverse product portfolio helps us serve a dynamic and far-reaching customer base across the world including the United States of America (USA), Europe, Asia, and the Middle East, securing around 65% of revenue from exports.



History Timeline





Board of Directors





MR. VINOD JHAVERI
Chairman & Executive Director



MR. PARAG JHAVERI

Managing Director & CEO



MR. YAYESH JHAVERI
Whole Time Director



MR. ANURAG SURANA

Non-Executive Independent Director



Non-Executive Independent Director

MR. ULLAL BHAT



DR. PRAKASH BHATE

Non-Executive Independent Director



MRS. SUDHA NAVANDAR

Non-Executive Independent Director

Diversified portfolio of over 148 products



Consumer Division

Applications

- o Flavours and fragrances; personal care products cosmetics & toiletries
- Agro chemicals as pheromones; Pharmaceutical products such as pain relief, cold & cough formulations
- o Dentifrices and oral care preparations including toothpaste, tooth powder and mouthwash
- o Edible oil, Confectioneries & food stuff, Animal feed, Vitamin premix, Nutraceutical

Offerings - Chemicals like fatty esters and natural essential / aroma oils find utilisation in various industries.

Branded as YANTQ, with their superior anti-oxidative power, find widespread application in keeping food fresh and appetizing for a longer time while enhancing its nutrient content

Industrial Division

Applications

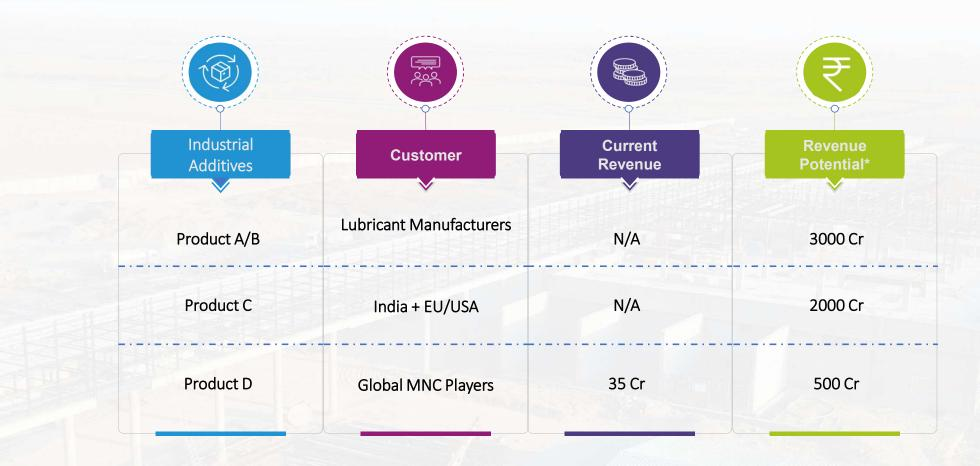
- Tyres, Automobile components, Conveyor belts, surgical gloves, latex gloves, condoms, balloons
- o Hydraulic, turbine, engine & gear oils, metal working fluids & greases
- Stabilisers for acrylics, printing inks/coating, UPR resins and fibre composite resins
- o Intermediates for API and bulk drugs, and agrochemicals

Offerings - Products like tyres and automotive components like hoses, seals, conveyor belts etc.

Branded as YALUB elevate the performance of lubricants by improving boundary lubricity, oxidation resistance, extreme pressure properties, and inhibiting corrosion

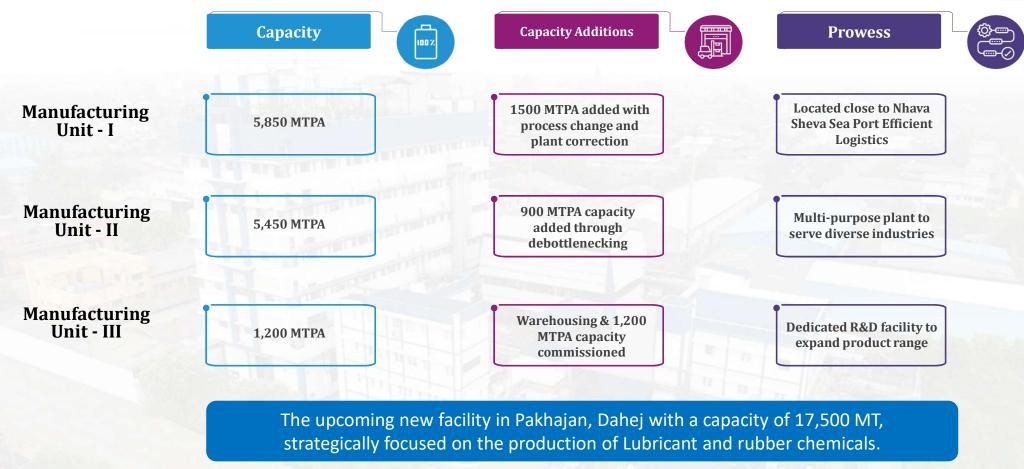
Product Pipeline & Revenue Potential



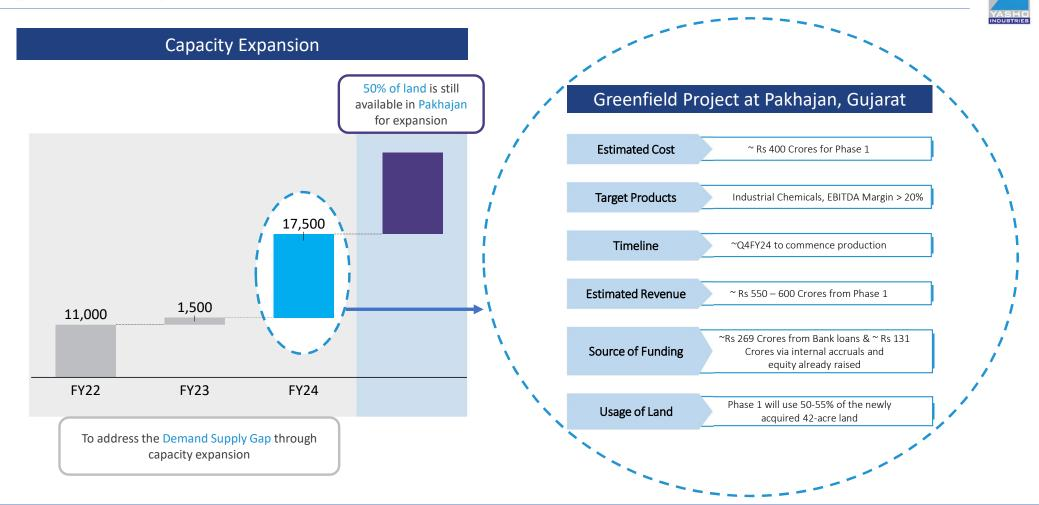


Manufacturing Capabilities





Update on Capex - Trial run to start in Q3FY24



Green Field Project at Pakhajan, Gujarat













Research & Development





Research & Development

- As the cornerstone of our business, R&D is led by our promoters with active contribution and guidance
- We are working on process improvements and new products which align with our business portfolio
- Recently, we have upgraded our R&D facility and now have more than 30 chemists contributing actively
- Several projects are in various stages of development, and we are confident that this will help us to achieve our future growth



Quality Control

Research & Development & Quality Control is our core strength. YIL continues to invest in R&D and technological upgradation to ensure sustainable operations throughout its facilities

Our In-house testing facility & the state-of-theart laboratory uses modern quality control methods and sophisticated instrumentation such as:

- AAS(Atomic Absorption Spectrophotometer)
- CHNS Analyzer
- Differential Scanning Calorimeter (DSC)
- FTIR (Fourier Transforms Infrared Spectrophotometer)
- GC (Gas Chromatography)
- HPLC (High-Performance Liquid Chromatography)
- UV Spectrophotometer

Certifications & Accreditation



ISO Certification



FSSC 22000 Certification



FSSAI Certification



NSF Certified



STAR KOSHER Certification



FAMIQS Certification



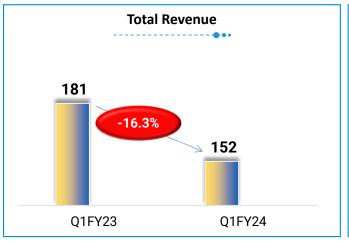
ecovadis Certified

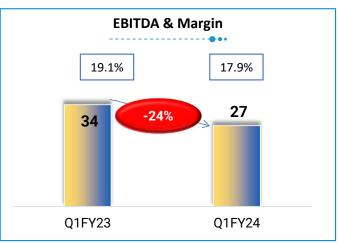


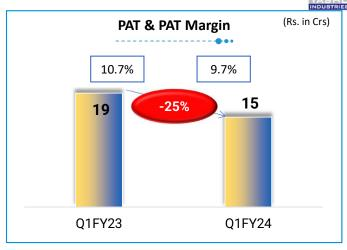
Q1FY24 Results Highlights



Results Highlights (Q1FY24)







Category-wise Revenue Breakup			Geography-wise Revenue Breakup			
	Industrial Chemicals	Consumer Chemicals		International	Domestic	
Q1 FY24	81%	19%	Q1 FY24	64%	36%	
Q1 FY23	79%	21%	Q1 FY23	69%	31%	

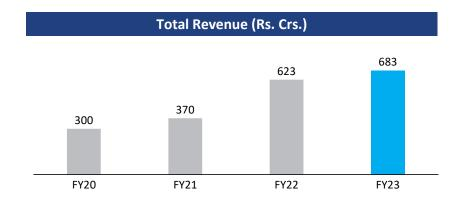
Consolidated Income Statement - Q1FY24

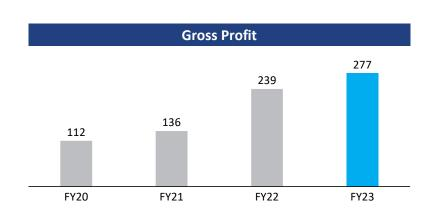


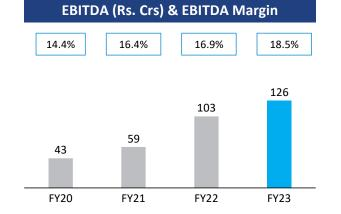
Particulars (Rs. in Crs)	Q1 FY24	Q1 FY23	Y-o-Y	Q4 FY23	Q-o-Q	FY23	FY22	Y-o-Y
Revenue from Operations	150.3	177.2		152.0		671.6	612.7	
Other Income	1.5	4.1		1.5		11	10.3	
Total Revenue	151.7	181.3	-16.3%	153.5	-1.2%	682.6	623.0	9.60%
Cost of Material Consumed	89.1	128.9		106.1		462.7	409.1	
Change in Inventories of Finished goods & Work in Progress	9.3	-26.5		-11		-57.4	-19.9	
Total Raw Material	98.4	102.4		95.1		405.3	389.2	
Gross Profit	53.3	78.9		58.4		277.2	233.8	
Gross Profit Margin (%)	35.4%	43.5%		38.0%		40.6%	37.5%	
Employee Expenses	10.1	9.0		9.9		38.6	32.5	
Other Expenses	16.4	36.1		20.6		112.7	97.9	
EBITDA	26.8	33.8	-20.7%	27.9	-3.9%	126	103.3	22%
EBITDA Margin (%)	17.8%	19.1%		18.4%		18.5%	16.9%	
Depreciation	3.8	4.9		4.7		19.8	18.7	
EBIT	22.9	28.9	-20.8%	23.2	-1.3%	106.2	84.6	25.50%
EBIT Margin (%)	15.2%	15.9%		15.1%		15.6%	13.6%	
Finance Cost	2.9	3.9		3.8		15.6	13.8	
Profit before Tax	19.9	25.0	-20.4%	19.5	2.1%	90.6	70.8	27.90%
Profit before Tax(%)	13.0%	13.8%		12.7%		13.5%	11.6%	
Tax	5.1	5.6		3.8		22.7	18.5	
Profit After Tax	14.8	19.4	-24%	15.7	-6%	67.9	52.3	29.80%
PAT Margin (%)	9.7%	10.7%		10.2%		9.9%	8.4%	
EPS (As per Profit after Tax)	12.9	17.0		13.8		59.5	47.2	

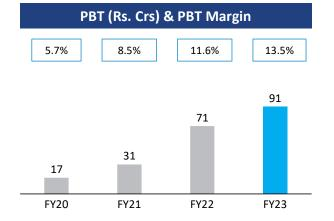
Financial Performance

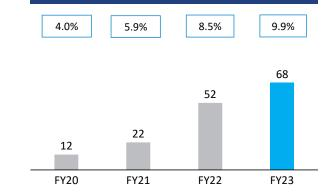








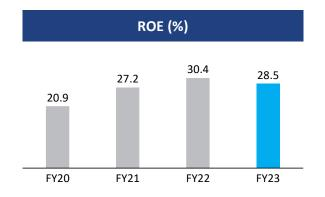


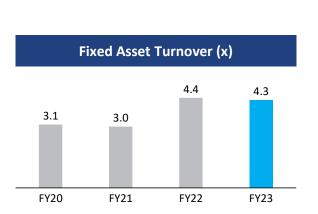


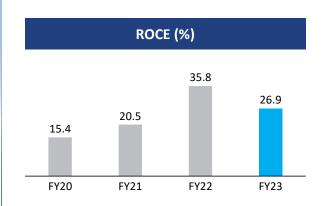
PAT (Rs. Crs) & PAT Margin

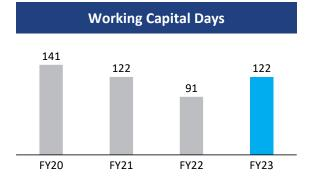
Financial Performance

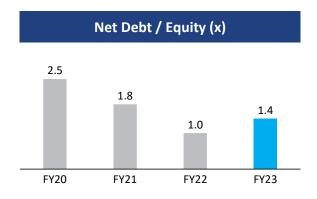


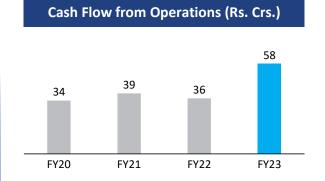












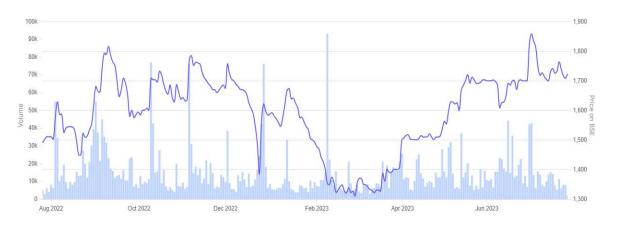
Shareholders Information




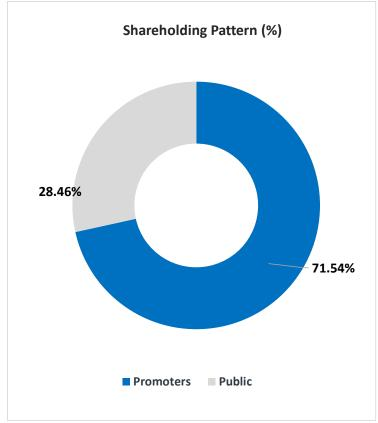
Stock Information (as on 3rd August 2023)

Market Capitalization (₹)	1,973 Cr
Shares Outstanding	11.4 mn
Free Float	553 Cr
Symbol (BSE)	524709

Stock Performance Chart (as on 3rd August 2023)









Mr. Deepak Kaku CFO

deepak@yashoindustries.com
www.yashoindustries.com

CIN - L74110MH1985PLC037900



Investor Relations:

Mr. Bhavya Shah bhavya.shah@linkintime.co.in +91 80827 48577

Mr. Nachiket Kale nachiket.kale@linkintime.co.in +91 99209 40808

www.orientcap.com

