







Maral Overseas Limited





The LNJ Bhilwara Group

*Established in 1961 *A USD 1 billion conglomerate *Among leading business groups in India *Diversified interests in textiles, graphite electrodes, power generation, power engineering, ITeS and consultancy services *Promoted by Shri L. N. Jhunjhunwala.

50 Glorious Years

A journey that began in 1961 with a single textile unit in the lesser known town of Bhilwara, Rajasthan has, over five decades, created one of India's leading business conglomerates, firmly etching itself in the global space.

Pioneering pedigree:

- Possesses India's second-largest spindle capacity
- Largest Indian producer and exporter of polyester/viscose blended yarn
- Provides largest range in grey, dyed and mélange yarns
- Possesses the world's largest single-location plant for graphite electrodes with an installed capacity of 66,000 TPA
- Commissioned India's first hydro-power project co-financed by the International Finance Corporation, Washington
- Emerged as the first merchant power producer in India's hydro sector

Awards and recognition:

- Winner of the SRTEPC (The Synthetic and Rayon Textiles Export Promotion Council) award for exports for the last 17 years – a record in the Indian textiles space and Rajiv Gandhi National Quality Award (RSWM Ltd.)
- Recipient of the CAPEXIL award for 19 consecutive years and the prestigious Rajiv Gandhi National Quality award (HEG Ltd.)
- Awarded the Greentech Environment Excellence Award (Malana Power Company Ltd)

Number of Companies	No. of Manufacturing Facilities	Human Capital	Revenue	Exports	EBIDTA	Profit After Tax
			₹	₹	₹	₹
14	24	25,000	4,739	2,252	900	238
			crore	crore	crore	crore
March 31, 2011	March 31, 2011	March 31, 2011	2010-11	2010-11	2010-11	2010-11

Group Statistics



CORPORATE INFORMATION

BOARD OF DIRECTORS

L. N. Jhunjhunwala Ravi Jhunjhunwala Shekhar Agarwal D. N. Davar Dr. Kamal Gupta P. S. Dasgupta

KEY EXECUTIVES

Corporate Office	
P. S. Puri	Chief Financial Officer

Chairman-Emeritus

Managing Director

Chairman

Director

Director

Director

President

Vice President

• Sarovar Unit Tarun Baldua

Noida Unit
 Naveen Maheshwari

COMPANY SECRETARY

Vikas Prakash

AUDITORS Doogar & Associates, New Delhi Ashim & Associates, New Delhi

REGISTERED OFFICE

Maral Sarovar, V. & P.O. Khalbujurg, Tehsil Kasrawad, Distt. Khargone - 451 660 (M.P.)

CORPORATE OFFICE

Bhilwara Towers, A-12, Sector-1, Noida - 201 301 (U.P.) Website: www.maraloverseas.com

WORKS :

• Sarovar Unit

Maral Sarovar, V. & P.O. Khalbujurg, Tehsil Kasrawad, Distt. Khargone - 451 660 (M.P.)

Noida Unit

A-11, Hosiery Complex, Phase - II (Extension), Noida - 201 305 (U.P.)

BANKERS

State Bank of India Bank of Baroda Export-Import Bank of India Central Bank of India Industrial Development Bank of India Ltd Axis Bank Ltd Canara Bank The Jammu & Kashmir Bank Ltd State Bank of Patiala State Bank of Hyderabad State Bank of Bikaner & Jaipur IndusInd Bank Ltd Yes Bank Ltd

CONTENTS

Management Discussion & Analysis	2
Directors' Report	4
Annexure to the Directors' Report	6
Report on Corporate Governance	8
Shareholders' Information	12
Auditors' Report	14
Balance Sheet	16
Profit & Loss Account	17
Schedules to Statement of Accounts	18
Balance Sheet Abstract	39
Cash Flow Statement	40
Financial Indicators & Statistics	42
Auditors' Certificate on Corporate Governance	44

MANAGEMENT DISCUSSION AND ANALYSIS

The global textile industry is undergoing growth, restructuring and relocation in the wake of dismantling of restrictions on the movement of textile products across the world. India's textiles and clothing industry holds significant status and is one of the largest contributing sectors of India's exports worldwide. The Role of Textile Industry in India's GDP at 4% also includes a hike in the investment flow both in the domestic market and the export production of textiles. It has been assumed that by the year 2012, the investment in textile industry is most likely to touch USD 38.14 billion. Textiles & Clothing employ 35 mn people directly and contributes to 9% of India's exports at \$ 22 billion.

As per the Index of Industrial Production (IIP) data released by the Central Statistical Organisation (CSO), cotton textiles has registered a growth of 8.2 per cent during April to September 2010-11, while wool, silk and man-made fibre textiles have registered a growth of 2.2 per cent and textile products including wearing apparel have registered a growth of 3 per cent. Textiles, overall, constitutes 14 per cent of industrial production in India.

Further, as per the press release issued by Ministry of Textiles dated November 2, 2010, India has the potential to increase its textile and apparel share in the world trade from the current level of 4.5 per cent to 8 per cent and reach US\$ 80 billion by 2020.

Thus, the growth and all round development of this industry has a direct bearing on the improvement of the economy of the nation. Besides, there are a large number of allied and ancillary industries dependent on this sector, such as those manufacturing machinery, accessories, stores, ancillaries, dyes & chemicals etc.

The Government has taken a number of steps for expansion of Textile Industry including technology upgradation and modernization of textile mills under the Technology Upgradation Fund Scheme and Technology Mission on cotton through various Mini Missions, support for industry infrastructure through Scheme for Integrated Textile Parks (SITP); Integrated Scheme for Development of Powerloom Sector along with Group Workshed Scheme for the sector, scheme for skill upgradation of textiles workers under the Integrated Skill Development Scheme and other capacity building programmes for the industry like Knitwear Technology Mission. In addition, various fiscal incentives are provided for exports of Textile & Clothing items under various provisions of the Foreign Trade Policy -2009-14.

Also during the financial year ended March 31, 2011, the Ministry of Textiles informed a parliamentary panel that it proposes to allocate US\$ 785.2 million for the modernisation of the textile industry.

In the last few years, India's textile sector is rapidly integrating with the global textile industry with alliances and acquisitions in the wake of dismantling of restrictions on the movement of textile products across the world. As a result, the Competition for India's textile companies became bigger and non-traditional. The Indian textile producers in order to sustain their existence, built up better competence with respect to cost, services, innovation, technology upgradation, value added products etc. to face these global challenges viz. tough competition with low cost producing neighboring countries, uncompetitive pricing, costly raw material etc. Further, due to elimination of quantitative restrictions, the Indian textile industry was also subjected to tough foreign competition due to low-cost imports from neighboring countries.

Maral Overseas Limited (MOL), realizing these challenges, is fully geared to meet them. The Company, in the past, undertook substantial investments in upgrading technology, building scales and creating cost efficient manufacturing operations and to focus on cost efficient operations, value added products, quality, competitive pricing, design, meeting delivery schedules etc. which have started to yield results.

Opportunities and Threats

The fundamental growth drivers of the Country's economy as well as Textile Industry, continue to remain strong despite the slowdown and inflationary conditions prevailing in the nation and also globally. With the introduction of the agreement on Textiles and Clothing by the WTO in 1995 and following the integration of the textiles and clothing sector under General Agreement on Tariffs and Trade (GATT) in 2005, this sector has undergone a significant transformation and further added to growth opportunities for Indian textile sector. Indian Textile and Clothing Industry has envisaged high growth prospects in the future considering the projections and targets set by the government. However, in order to achieve the growth, the production output of the Industry would need to be increased substantially from the current levels. The higher growth would be driven from manufacturing of more value added products and rise in usage of technical textiles, rising income and consumption levels. Recognizing the ability to capitalize on this opportunity, your Company had undertaken a few initiatives in last few years to bring about economies of scale by undertaking spinning capacity expansion, cost effective operations, captive quality power by installation of coal based thermal power plant, consolidation and restructuring of operations, reliable services to customers as well as making its presence felt in new markets through systematic innovations and higher levels of service based activities.

The threats to the segments in which the Company operates are severe competition among textile producers both domestic and globally through low-cost imports from neighboring countries, pricing pressures, stricter environment laws, inflation, steep increase in price of raw material more particularly, cotton.

Businesses

MOL is one of the leading manufacturer and exporter of cotton yarn, knitted fabric (both grey and processed) and knitted garments. During the year under review, cotton prices touched an all time high in over 140 years due to major demand from China and other countries and lower production in Pakistan due to floods. During the financial year ended March 31, 2011, the Company achieved a Turnover of ₹ 509.11 Crores against ₹ 199.62 Crores in the previous year ended the 31st March, 2010 (six months period) and the operating profit of the Company is ₹ 60.70 Crores against ₹ 25.89 Crores in the previous period.

During the period under review, the Company's exports (FOB value) were to the tune of ₹ 338.69 Crore and accounts for 66.55 % of MOL's Turnover. The yarn business accounts for 65.81% (Previous year 61.98%) while knitted fabric and textile made-ups business accounts for 23.32% and 10.87% respectively.

The Company is focused on value-addition and cost control, in order to be competitive and survive in global market. The Company expects that demand for fabrics and yarn is likely to increase in the months to come, as exports of textiles and apparel from the country should rise. The Company offers to its customers the finest quality of yarn which commands a premium in the global market. It is expected that increased demand for Indian yarn and fabric in the months to come would benefit the Company.

Yarn Business

The performance of the Yarn Business was satisfactory during the year despite increase in cotton price touching all time high. The market for yarn was buoyant, due to higher demand, not only in the domestic market but also in the world market. This business contributed ₹ 325.82 crores towards the turnover of the Company.



Knitted Fabric Business

The performance of the Fabric Business was satisfactory during the year, inspite of major resistance to price increase in fabric because of increase in raw material prices coupled with strengthening of Rupee. Fabric margins could have been better had market responded to price increase of yarn. This business contributed ₹ 123.01 crores towards the turnover of the Company.

Garment Business

The performance and profitability of this segment was not inline with the overall performance of the Company due to combination of global and domestic factors. During the year there was major resistance to price increase in garments and hence it could not absorb the spurt in raw material prices of yarn & fabrics and volatility in exchange rate. This business contributed ₹ 60.28 crores (11.84%) towards the turnover of the Company. During the year, about 35% of the garment capacity was shut down due to it not being viable.

Risk Management

Market Risk

The textile business is cyclical in nature and largely driven by market conditions across the globe. As the international markets are coming out of recession there had been good recovery in the demand of textile products. The spurt in the raw material prices, inflationary trend, strengthening of rupee are other factors which has a bearing on the profitability and the cost of production.

Your Company is making continuous efforts to explore new markets and identify value added products to its profile to maximize its realizations to achieve overall growth and maintain margins.

Currency Risk

There had been a lot of volatility in the currency market mainly due to the inflows and outflows of forex, which has determined the value of rupee in the recent years. During the year under review the rupee has been volatile which affected the prices of imported inputs and realization of finished goods. The Company hedges currency risks by taking offsetting positions to the tune of export orders-in-hand in the currency market and thus eliminating the risks of forex fluctuations to a large extent.

Regulatory Risk

The regulatory policies of the Government play a vital role in the functioning of the industry as a whole. The Government policies help in maintaining global competitiveness and at the same time catering to the domestic demand and growth. This is evident from the fact that during the year Government capped the export of cotton to 935 million kg to ensure the supply of cotton in the domestic market despite a phenomenal rise in the prices of cotton in the international market.

Internal Control Systems and their adequacy

The Company maintains a system of internal controls designed to provide a high degree of assurance regarding the effectiveness and efficiency of operations, the adequacy of safeguards for assets, the reliability of financial controls and compliance with applicable laws and regulations. The Company takes abundant care to design, review and monitor the working of internal control system. The Company has also implemented suitable controls to ensure that all resources are utilized optimally, financial transactions are reported with accuracy and there is strict adherence to applicable laws and regulations. The Company has also in place, well documented policies on most aspects of its business which are regularly discussed and monitored by the Audit Committee of the Board. The Management of the Company and the Audit Committee regularly interact with internal & management auditors and seek their independent opinion on the policies and procedures being followed at its various units.

Human Resources

Your Company continued building sustainable competitive advantage through its human resource and maximizing human resource potential to match the market environment. Your Company also focused on the training and development of its people through various training and development programmes. In the past, the Company took various HR measures to bring it in line with the required business needs. Your Company has a strong dedicated work force of employees and they have shown commitment, competence and dedication in all areas of business.

The Company had 1545 employees at the end of 2010-11. Industrial relations continued to be cordial during the year.

Corporate Social Responsibility

Corporate Social Responsibility has always been an integral part of the LNJ Bhilwara Group's vision and the cornerstone of our Core Value of Good Corporate Citizenship. Company believes that a substantial business success cannot be achieved solely through maximizing short term profits. It requires market oriented yet responsible behaviour. Maral has a long tradition of community service and a strong sense of Corporate Social Responsibility towards various stakeholders viz Employees: providing a competitive and challenging work environment that respects his health, having ethical recruitment, remuneration, promotion and other policies that allows him to move to better living conditions, ensuring a safe working environment for them, having fair policies for the solution of employee disputes; Shareholders: presenting a fair picture of the company's financial position and profit/loss to the shareholders; Government: providing the necessary information to the government as and when required, timely payment of the due taxes and duties, abiding by the laws and regulations of the land in which the Company operates, contributing to the economy through exports; Customers: Focus on service & reliability to see whether it adds value in the eves of our customers, enhancing products quality, ensuring reasonable prices and quick response to market needs; Investors: giving the investors a true and fair picture of the financial condition of the business; Suppliers: making competitive and timely payment to the suppliers for the products purchased as well as maintaining an amicable relationship with them; Competitors: indulging in ethical and healthy competition for the betterment of the industry; Society: undertaking community development and area development programmes and creating job opportunities; Environment: ensuring the purchase of environmentfriendly supplies, ensuring a pollution-free process of production, having an efficient system for the disposal of waste, making the product and the process of production as environment-friendly as possible, protecting the environment by planting trees and supporting the community around us.

Cautionary Statement

Certain statements in this Management Discussion and Analysis describing the Company's objectives, projections, estimates and expectations may be 'forward-looking statements' within the meaning of applicable laws and regulations. Forward-looking statements are identified in this report by using words like 'anticipates', 'believes', 'expects', 'intends' and similar expressions in such statements. Although we believe our expectations are based on reasonable assumptions, these forward-looking statements may be influenced by numerous risks and uncertainties that could cause actual outcomes and results to be materially different from those expressed or implied. Some of these risks and uncertainties have been discussed in the section on 'Risk Management'. The Company takes no responsibility for any consequence of decisions made based on such statements and holds no obligation to update these in the future.

DIRECTORS' REPORT

Your Directors have pleasure in presenting the Twenty Second Annual Report of the Company and the audited financial statements for the year ended 31st March, 2011.

Financial Results

(🕈 in Crore)

	31.03.2011 Current Year (12 months)	31.03.2010 Previous Year (6 months)
Net Turnover	509.11	199.62
Profit/(Loss) from operations	12.87	3.59
Less: Taxation	-	0.09
Profit / (Loss) after Tax	12.87	3.50
Add: Balance brought forward from previous year	(123.73)	(126.32)
Balance carried to Balance Sheet	(112.96)	(123.73)
F' ' L X		

Financial Year

The last financial year ended 31st March, 2010 of the Company comprised of only 6 months period as the financial year prior to that was extended by six months and ended on 30th September, 2009 for an 18 months' period. However, the accounts of the Company for the year ended the 31st March, 2011 have been prepared for the twelve months period i.e. from 1st April, 2010 to 31st March, 2011.

Operations

Your Directors feel pleasure in informing the members that due to a number of steps taken by the management in the last couple of years, including the successful implementation of CDR package, the operations of the Company improved during the year under review, despite a few impediments such as quantitative restriction on export of cotton yarn in last quarter of the financial year and a very steep rise in the prices of raw cotton.

The Company achieved a Turnover of ₹ 509.11 Crores for the year ended the 31st March, 2011 against ₹ 199.63 Crores in the previous year ended the 31st March, 2010 (six months period). The Company achieved an operating profit of ₹ 60.70 Crores against ₹ 25.89 Crores in the previous six months period.

During the period under review, your Company has been able to achieve a production of 16562 MT of cotton yarn (8452 MT), 1117 MT of dyed yarn (548 MT), 3050 MT of grey knitted fabric (1348 MT), 3992 MT of processed fabric (2043 MT) and 36.63 lakhs pieces of textile made-ups (17.99 lakhs pieces).

Dividend

Your Directors recommend to the Annual General Meeting, a preference dividend @ 8% p.a i.e ₹ 8/- per share on 18,85,400 Cumulative Redeemable Preference Shares (CRPS) of ₹ 100/- each issued to various Banks/ Institutions; @ 3% p.a. i.e. ₹ 3/- per share on 8,00,000 Cumulative Redeemable Preference Shares (CRPS) of ₹ 100/- each and ₹ 1.30 on 4,00,000 Cumulative Redeemable Preference Shares (CRPS) of ₹ 100/- each issued to persons forming part of promoter and promoter group, in accordance with CDR package.

The dividend on CRPS will absorb ₹ 209.23 Lacs (inclusive of distribution tax). A proposal for confirmation of the dividend on CRPS will be placed before the shareholders at the ensuing Annual General Meeting.

No dividend is recommended on the Equity Shares.

Industry Scenario

The textile industry in the Country of late has responded positively vis-à-vis the recovery in the global economies, particularly in the U.S and Europe. The margins improved due to revival in demand and improvement in sentiments across the globe. The textile industry, during the period under review, underwent a lot of global events impacting the overall industry scenario. The cotton crop in many producing countries such as China & Pakistan failed due to natural calamities faced by these countries. Fortunately our country had a slightly better crop of cotton in the current cotton year. In order to ensure cotton supply for domestic consumers, the Government capped cotton exports from India at 935 million kgs.

The rise in cotton imports by countries like China, Bangladesh, Pakistan & others coupled with a stagnant world supply of cotton resulted in an all time high in prices of cotton globally. The down stream industry except the retail, was able to absorb a major part of this raw material cost increase.

Your Directors are optimistic that the current uptrend in demand will continue to enable your Company to report further improvement in its performance in years to come.

Directors

Mr. Ravi Jhunjhunwala and Mr. P. S. Dasgupta, Directors, retire by rotation and being eligible, offer themselves for reappointment.

Potentially Sick Company

Your Directors are pleased to inform that with the corrective/ effective measures taken by the Company including implementation of Corporate Debt Restructuring (CDR) package in the last year, the operations of the Company have improved considerably which resulted in improvement in profitability over the previous years.

Auditors

M/s. Doogar & Associates and M/s. Ashim & Associates, Chartered Accountants, Auditors of the Company, retire at the conclusion of the ensuing Annual General Meeting of the Company, and are eligible for re-appointment.

The observations of the Auditors are explained wherever necessary, in the appropriate notes to the accounts.

Upto financial year 1999-2000, the Company was treating plant & machinery of spinning unit as continuous process plant and, was accordingly charging depreciation based on an estimated useful life of 18 years. The estimated useful life was revised to 13 years on basis of the then available technology indicators. From 2008-2009, based on usage, technology and efficiency parameters, the Company, in order to reflect a more appropriate preparation/ presentation of financial statements, has revised the estimated useful life of such plant & machinery by reinstating the same to 18 years.



The Company, during the period 2008-2009, reported its potential sickness to the Board for Industrial and Financial Reconstruction in accordance with the Section 23(1)(a)(ii) of the Sick Industrial Companies (Special Provisions) Act, 1985 (SICA). Your Directors further state that with the corrective/effective measures taken and improvement in market conditions, the Company has made Net profit in the financial period ended March 31, 2010 and year ended March 31, 2011.

Corporate Governance

Report on Corporate Governance along with the Certificate of Auditors, M/s. Doogar & Associates and M/s. Ashim & Associates, Chartered Accountants, confirming compliance of conditions of Corporate Governance as stipulated under Clause 49 of the Listing Agreement, forms part of the Annual Report.

Management Discussion and Analysis Report

Management Discussion and Analysis Report, as required by clause 49 of listing agreement, forms part of the Annual Report.

Internal Control Systems

Your Company has maintained appropriate internal control systems supplemented by internal/management audits covering all financial and operating functions. Such audits ensures that responsibilities are executed effectively. The Audit Committee reviews and ensures that the Internal Control System operates effectively in the organization and then recommends to the Board any changes in the system of Internal Controls, procedures and practices which they determine to be appropriate. Details on the composition and functions of the Audit Committee can be found in the chapter on Corporate Governance of the Annual Report.

Particulars of Employees

There was no employee drawing remuneration in excess of limits prescribed under section 217 (2A) of the Companies Act, 1956 read with Companies (Particulars of Employees) Rules, 1975 and any amendment thereto.

Energy Conservation, Technology Absorption and Foreign Exchange Earnings and Outgo

The particulars relating to conservation of Energy, Technology Absorption and Foreign Exchange Earnings and Outgo as required under Section 217(1)(e) of the Companies Act, 1956, read with Companies (Disclosure of particulars in the report of Board of Directors) Rules 1988, are given as per Annexure-I to the Directors' Report.

Directors' Responsibility Statement

Pursuant to Section 217 (2AA) of the Companies Act, 1956, the Directors state that:

- in the preparation of the annual accounts, the applicable accounting standards have been followed;
- appropriate accounting policies have been selected and applied consistently and they have made judgments and estimates that are reasonable and prudent, so as to give a true and fair view of the state of affairs of the Company on 31st March 2011, and of the profit or loss of the Company for the year ended on that date;
- proper and sufficient care has been taken for the maintenance of adequate accounting records in accordance with the provisions of the Companies Act, 1956, for safeguarding the assets of the Company and for preventing and detecting fraud and other irregularities;
- the Annual Accounts have been prepared on a going concern basis.

Acknowledgements

Your Directors take this opportunity to express their appreciation for the assistance and continued support of the Customers, Suppliers, Bankers, Financial Institutions, Central and State Governments and Shareholders. Your Directors also acknowledge the dedicated service rendered by the Employees of the Company at all levels.

for and on behalf of the Board

Noida (U.P.) April 26, 2011 Ravi Jhunjhunwala Chairman DIN - 00060972

ANNEXURE - I TO DIRECTORS' REPORT

Statement of particulars pursuant to Companies (Disclosure of particulars in the report of Board of Directors) Rules, 1988.

I. CONSERVATION OF ENERGY

- (a) Energy conservation measures taken :
 - 1. Replacement of high energy consumer machine with new energy efficient machine for fabric dying.
 - 2. Condition monitoring of electric motor to reduce energy losses.
 - 3. Control and monitoring of compressed air.
 - 4. Energy audit by external agency.
 - 5. Replacement of rewound motors by energy efficient motors.
 - 6. Reduction in auxillary power consumption in Captive Thermal Power Plant by taking various energy conservation measures.

(b) Additional Investment & proposals, if any, being implemented for reduction of consumption of energy :

- 1. Replacement of Higher efficiency Motor in ringframe Unit 3.
- 2. Installation of VFD in Humidification Plant for Pump.
- 3. VFD Installation for ID & FD Fans in Thermopack.
- 4. Installation of variable frequency drive in spg Unit 4.
- 5. Replacement of 45KW motor and drive with 55 KW motor and drive to improve specific power consumption.
- 6. Installation of automatic air and fuel control system in Thermopack.
- 7. Control and monitoring of compressed air.
- 8. Modernization of effluent treatment plant.
- 9. Replacement of rewound motors by energy efficient motors.
- 10. Power monitoring system for power measurement in ring frame machine.
- 11. Replacement of Higher efficiency Motor in ringframe Unit 1 & 2.
- 12. To replace existing compressor with Energy efficient VFD operated compressor.
- 13. Switching of fuel in Thermal Power Plant from coal to biomass to reduce emmissions.
- 14. Replacement of 12 nos of old finisher drawframe with new technology machine.
- 15. Replacement of 8 nos of old Speed frame with new technology inverter driven machine.

(c) Impact of measures at (a) & (b) for reduction of energy consumption and consequent impact on the cost of production of goods. Impact of measure (a)

- 1. Reduction in specific power consumption at Fabric Dyeing and Spinning.
- 2. Reduction in auxillary power consumption in Captive Thermal Power Plant thus reduction in emission.

Impact of measure (b)

1. Reduction in specific power consumption at Fabric Dyeing and Spinning.

INFORMATION AS PRESCRIBED IN FORM A

(A) POWER AND FUEL CONSUMPTION

	31.03.2011 (12 Months)	31.03.2010 (6 Months)
1. Electricity		
a. Purchased		
Units	8,056,798	1,849,382
Total amount (₹)	38,993,377	9,018,324

		Rate Unit (₹)
		Own Generation
••••••	•••••••	(i) Through Diocol Conorator

Units	3,116,526	508,026
Units / Litre of HSD / FO	3.90	2.57
Cost / Unit	7.22	10.53

4.84

4.88



•••••		•••••••••••••••••••••••••••••••••••••••	
		31.03.2011	31.03.2010
•••••	•••••••••••••••••••••••••••••••••••••••	(12 Months)	(6 Months)
.	(ii) Through Thermal Power Plant		
••••••	Units	65,966,830	37,320,630
	Units / Kg, of Coal	1.00	1.08
	Gas	-	-
	Cost / Unit	3.46	2.78
	c. Sale		
	Units	4,497,818	3,283,805
2.	Coal		
•	Quantity KG	77,467,421	40,259,628
	Total Cost	270,172,568	121,618,353
•••••	Average Rate / KG	3.49	3.02
3.	Furnace Oil / HSD		
•••••	Quantity KL	1149.943	556.91
	Total Cost	33,330,637	17,867,948
•••••	Average Rate / Litre	28.98	32.08
4.	Other / Internal generation	N.A.	N.A.

(B) CONSUMPTION PER UNIT OF PRODUCTION

I)	Electricity		
	Cotton Yarn (Kg.)	3.28	3.19
	Knitted Fabric (Kg.)	0.35	0.34
	Processed Fabric (Kg.)	1.16	1.25
	Garment (Pc.)	0.29	0.26
	Yarn Dying (Kg.)	1.94	1.95

II. TECHNOLOGY ABSORPTION

A. RESEARCH AND DEVELOPMENT

1. Specified areas in which Research & Development carried out by the Company and future plan of action:

R&D done by Company by using different types of yarn like supima/ lenzing micro modal (50/50 %), coolmax, bamboo, vortex, viscose, modal, Polyester/cotton, slub yarn, acrylic/modal, milk yarn etc. .By using these yarn we have developed different types of knitted fabric & structure of 1x1 rib, Single jersy, interlock. These high value added products developed for apparel section.

In technical textile(special finish) we have developed antibacterial, wicking finish (moisture management), Alovera finish, DWR finish (teflon finish),anti UV finish.

Future plan of action :

Reduce process route & lead time of fabric by adding new technology in terms of high speed m/c, yarn, new beneficial fabric (low cost).

2. Benefits derived as a result of above R&D:

Profits increase by value addition to our products, cost reduction by value engineering, exposer of Company in market by new development.

B. TECHNOLOGY ABSORPTION, ADAPTION AND INNOVATION

Efforts in brief, made towards technology absorption and innovation
 The Company has continued efforts in reducing the cost as well as enhance the capacity utilization by improving the quality and process
 time in dyed fabric and Yarn Division.

2. Benefit derived as a result of the above efforts

The Company has produced more value added export quality fabric and yarn in the competitive environment.

- 3. In case of recently imported technology, the requisite information in brief
 - The Company has not recently imported any technology.

III. Foreign Exchange Earnings and Outgo.

The Company is exporting Yarn, Fabric and Garments. The Company is working upon the Export Product-Mix by increasing value added items on perpetual basis. During the twelve month period, the Company has earned Foreign Exchange of ₹ 33868.69 Lac at FOB Price against an Outgo of ₹ 1817.92 Lac compared to the previous period's six month Foreign Earning of ₹ 12,858.95 Lac and Outgo of ₹ 675.61 Lac.

REPORT ON CORPORATE GOVERNANCE

1. Company's Philosophy on Corporate Governance

Maral Overseas Limited (MOL) is committed to high standards of Corporate Governance and has in place appropriate structures and reporting systems. The Company believes that the governance process should ensure that the available resources are utilized in a manner that meets the aspirations of all its stakeholders. Therefore, the Company follows Corporate Governance envisaging timely disclosures, the attainment of high level of transparency and has a strong and professional Board which seeks to achieve shareholders trust and maximize shareholder value. The Board ensures that the Corporate Governance processes are directed to achieve the referred purpose and the Company follows the same in practice and spirit.

2. Board of Directors

The present strength of the Board is Six Directors, comprising of the Chairman-Emeritus, Chairman, Managing Director and three Independent Directors. The Chairman-Emeritus, Chairman and the Managing Director are Promoter Directors. The Managing Director is Executive and all the other Directors are Non-Executive. All the three Independent Directors are professionals and have expertise in their respective functional areas.

The Composition of the Board, their attendance at the Board Meetings held during the year alongwith the number of Directorships, Memberships held in various Committees in other Companies during the financial year ended the 31st March, 2011, are given below:

SI. Nama		Name Title		No. of Meetings		No. of other Directorships and Committee Membership/Chairmanship#		
No.	Name	nue	Category	Held	Attended	Directorships*	Committee Memberships	Committee Chairmanships
1.	Mr. L. N. Jhunjhunwala	Chairman-Emeritus	Promoter - Non-Executive	4	0	6	2	1
2.	Mr. Ravi Jhunjhunwala	Chairman	Promoter – Non-Executive	4	4	9	4	2
3.	Mr. Shekhar Agarwal	Managing Director	Promoter – Executive	4	4	5	3	0
4.	Mr. D. N. Davar	Director	Independent – Non-Executive	4	4	14	8	5
5.	Dr. Kamal Gupta	Director	Independent – Non-Executive	4	4	6	7	3
6.	Mr. P.S. Dasgupta	Director	Independent – Non-Executive	4	3	7	8	2

* Excludes Directorships held in private limited companies, Foreign Companies, Membership of Management Committee of various chambers/ bodies/section 25 Companies.

Includes Audit and Shareholders/Investors Grievance Committees only.

The Board of Directors meets regularly throughout the financial year. The meetings of the Board of Directors during the financial year ended 31st March, 2011 were held on the 27th April, 2010, 27th July, 2010, 25th October, 2010 and the 25th January, 2011.

The previous Annual General Meeting of the Company was held on the 14th September, 2010 and was attended by Dr. Kamal Gupta, Chairman of the Audit Committee and Mr. Shekhar Agarwal, Managing Director of the Company.

3. Audit Committee

The Audit Committee of members of the Board comprises of following Four Directors as on the 31st March, 2011:

- 1) Mr. L. N. Jhunjhunwala
- 2) Dr. Kamal Gupta
- 3) Mr. D. N. Davar
- 4) Mr. P. S. Dasgupta

All the members of the Audit Committee are Non-Executive Directors. Mr. L. N. Jhunjhunwala, Chairman-Emeritus is a Promoter Director. The other Directors are Independent Directors with Dr. Kamal Gupta being the Chairman of the Audit Committee.

Dr. Kamal Gupta, Chairman of the Audit Committee, possesses high degree of accounting and financial management expertise and all members of the Committee have sound accounting and financial knowledge.

The Company Secretary of the Company is the Secretary to the Committee. Invitees to the Audit Committee include the Chief Financial Officer, Chief Coordinator- Internal Audit and the representative of the Statutory Auditors, Internal Auditors and Cost Auditors. The functions of the Audit Committee include the following:

- Oversight of the Company's financial reporting process and the disclosure of its financial information to ensure that the financial statement is correct, sufficient and credible.
- Recommending to the Board, the appointment, re-appointment and, if required, the replacement or removal of the statutory auditor and the fixation of audit fees.
- Approval of payment to statutory auditors for any other services rendered by the statutory auditors.
- Reviewing, with the management, the annual financial statements before submission to the Board for approval, with particular reference to:
 Matters required to be included in the Director's Responsibility Statement to be included in the Board's report in terms of clause (2AA) of section 217 of the Companies Act, 1956.
 - Changes, if any, in accounting policies and practices and reasons for the same.
 - Major accounting entries involving estimates based on the exercise of judgment by management.
 - Significant adjustments made in the financial statements arising out of audit findings.
 - Compliance with listing and other legal requirements relating to financial statements.
 - Disclosure of any related party transactions.
 - Qualifications in the draft audit report.
- Reviewing, with the management, the quarterly financial statements before submission to the Board for approval.
- Reviewing, with the management, the statement of uses / application of funds raised through an issue (public issue, rights issue, preferential issue, etc.), the statement of funds utilized for purposes other than those stated in the offer document/prospectus/notice and the report submitted by the monitoring agency monitoring the utilisation of proceeds of a public or rights issue, and making appropriate recommendations to the Board to take up steps in this matter.
- Reviewing, with the management, performance of statutory and internal auditors, adequacy of the internal control systems.
- Reviewing the adequacy of internal audit function, if any, including the structure of the internal audit department, staffing and seniority of the



official heading the department, reporting structure coverage and frequency of internal audit.

- Discussion with internal auditors any significant findings and follow up there on.
- Reviewing the findings of any internal investigations by the internal auditors into matters where there is suspected fraud or irregularity or a failure of internal control systems of a material nature and reporting the matter to the Board.
- Discussion with statutory auditors before the audit commences, about the nature and scope of audit as well as post-audit discussion to ascertain any area of concern.
- To look into the reasons for substantial defaults in the payment to the depositors, debenture holders, shareholders (in case of non payment of declared dividends) and creditors.
- Approval of appointment of CFO (i.e., the whole-time Finance Director or any other person heading the finance function or discharging that function) after assessing the qualifications, experience & background, etc. of the candidate.
- Carrying out any other function as is mentioned in the terms of reference of the Audit Committee.
- MOL has systems and procedures in place to ensure that the Audit Committee mandatorily reviews:
- Management discussion and analysis of financial condition and results of operations.
- Statement of significant related party transactions (as defined by the Audit Committee), submitted by management.
- Management letters / letters of internal control weaknesses issued by the statutory auditors.
- Internal audit reports relating to internal control weaknesses.
- The appointment, removal and terms of remuneration of the Chief internal auditor shall be subject to review by the Audit Committee.
- Whenever applicable, the uses/applications of funds raised through public issues, rights issues, preferential issues by major category (capital expenditure, sales and marketing, working capital, etc), as part of the quarterly declaration of financial results.
- If applicable, on an annual basis, statement certified by the statutory auditors, detailing the use of funds raised through public issues, rights
 issues, preferential issues for purposes other than those stated in the offer document/prospectus/notice.

With regard to information on related party transactions, whenever applicable, the Audit Committee is presented with the following information:

- A statement in summary form of transactions with related parties in the ordinary course of business.
- Details of material individual transactions with related parties which are not in the normal course of business.
- Details of material individual transactions with related parties or others, which are not on an arm's length basis along with management's justification for the same.

Pursuant to its terms of reference, the Audit Committee is empowered to:

- Investigate any activity within its terms of reference and to seek any information it requires from any employee.
- Obtain legal or other independent professional advice and to secure the attendance of outsiders with relevant experience and expertise, when
 considered necessary.

The Audit Committee of the Company met four times during the period under review. The meetings were held on the 27th April, 2010, 27th July, 2010, 25th October, 2010 and the 25th January, 2011. The attendance of the Committee members at these meetings was as follows:

Name of the Member	No. of Meetings Attended
Mr. L. N. Jhunjhunwala	0
Dr. Kamal Gupta	4
Mr. D. N. Davar	4
Mr. P.S. Dasgupta	3

4. Remuneration Committee

The Remuneration Committee considers, approves and recommends to the Board the remuneration payable to Managerial personnel coming within the purview of applicable provisions of the Companies Act, 1956.

The Remuneration Committee comprised of following Three Non-Executive Independent Directors as on the 31st March, 2011:

- 1) Dr. Kamal Gupta
- 2) Mr. D.N. Davar
- 3) Mr. P.S. Dasgupta

Dr. Kamal Gupta is the Chairman of this Committee.

A meeting of the Remuneration Committee was held during the year on the 27th July, 2010, for the purpose of fixing the remuneration of Mr. Shekhar Agarwal consequent upon his reappointment as Managing Director of the Company for a period starting from 1st January, 2011 to 31st March, 2013. This meeting was attended by Dr. Kamal Gupta and Mr. D.N. Davar.

Table 1 gives details of the remuneration paid to Directors during the year ended the 31st March, 2011.

Table: 1 - Remuneration Paid or Payable to Directors as on 31.03.2011 (₹)

Name of Director Category		Sitting fee	Salaries, Allowances and Perquisites #	Commission	Total (₹)
Mr. L. N. Jhunjhunwala	Promoter - Non-Executive	-	-	-	-
Mr. Ravi Jhunjhunwala	Promoter - Non-Executive	80,000	-	_	80,000
Mr. Shekhar Agarwal*	Promoter - Executive	-	48,88,000	-	48,88,000
Dr. Kamal Gupta	Independent - Non-Executive	3,60,000	-	-	3,60,000
Mr. D. N. Davar	Independent - Non-Executive	2,60,000	-	-	2,60,000
Mr. P.S Dasgupta	Independent - Non-Executive	1,20,000	-	-	1,20,000

includes retirement benefits excluding leave encashment & gratuity.

* Mr. Shekhar Agarwal, Managing Director holds 1.82% of Equity Shares as on 31.03.2011 in the Company.

During the year ended the 31st March, 2011, the Company did not advance any loans to any of its Directors. The Company does not have any Stock Option Scheme.

Table 2 gives details of the shares held by the Non-Executive Directors as on the 31st March, 2011. Table: 2 - Equity Shares Held by Non-Executive Directors as on the 31st March, 2011.

Name of Director	Category	Number of Shares held
Mr. L. N. Jhunjhunwala	Promoter - Non-Executive	Nil
Mr. Ravi Jhunjhunwala	Promoter - Non-Executive	10
Dr. Kamal Gupta	Independent - Non-Executive	1,000
Mr. D. N. Davar	Independent - Non-Executive	1,000
Mr. P.S. Dasgupta	Independent - Non-Executive	Nil

The Non-Executive Directors are paid sitting fees for attending the Board meetings as well as Committee meetings. There were no other pecuniary relationships or transactions of the Non-Executive Directors vis-à-vis the Company.

5. Shareholders/Investors Grievance Committee

The Company's Shareholders/Investors Grievance Committee comprised of following Directors as on the 31st March, 2011:

- 1) Dr. Kamal Gupta- Independent Director
- 2) Mr. D. N. Davar- Independent Director
- 3) Mr. Shekhar Agarwal- Managing Director

Dr. Kamal Gupta is the Chairman of this Committee and the Company Secretary of the Company is the Compliance Officer. The terms of reference of the Committee include redressal of Shareholders and Investors complaints relating to transfer and transmission of shares, non-receipt of Annual Reports, Dividend Warrants and to ensure expeditious share transfer process. The Committee also reviews the status of Investors' grievances and redressal mechanism.

The Committee met four times during the year under review ended the 31st March, 2011 on the 27th April, 2010, 27th July, 2010, 25th October, 2010 and the 25th January, 2011.

Ten Complaints were received during the year ended 31st March, 2011 all of which were redressed/answered to the satisfaction of the shareholders. No Investor Grievance remained unattended /pending for more than 30 days. There were no complaints pending disposal as on the 31st March, 2011. No request for dematerialisation of Equity Shares of the Company was pending for approval as at the 31st March, 2011.

The Company has constituted a Share Transfer Committee to look after requests for transfer/ transmission of equity shares, issue of duplicate share certificates, consolidation/split/ replacement of share certificates and for re-materialisation of shares. The Share Transfer Committee presently comprises of:

- 1) Mr. Shekhar Agarwal
- 2) Dr. Kamal Gupta

The Share Transfer Committee of the Company meets as often as required under the chairmanship of Mr. Shekhar Agarwal, Managing Director. All valid requests for share transfer received during the year have been acted upon by the Company within the stipulated time limit.

The Board of Directors has also delegated the authority to approve the share transfers to Mr. Shekhar Agarwal, Managing Director and Mr. P.S. Puri, Chief Financial Officer who attend and approve the share transfer requests on a fortnightly basis.

6. Code of Conduct

MOL's Board has laid down a code of conduct for all Board members and designated senior management of the Company. All Board members and designated senior management personnel have affirmed compliance with this Code of Conduct. The code of conduct is displayed on the website of the Company www.maraloverseas.com. A declaration signed by Mr. Shekhar Agarwal, Managing Director and Chief Executive Officer and Mr. P.S. Puri, Chief Financial Officer, to this effect is enclosed at the end of this report.

7. Management

The Management Discussion and Analysis Report forms part of the Annual Report.

During the financial year ended the 31st March, 2011, there were no material financial or commercial transactions by the Company with its Promoters, Directors, Management or relatives, etc. that may have potential conflict with the interests of the Company at large.

As required by Accounting Standards-AS-18, the details of related party transactions are given in Schedule 16 to the Annual Accounts.

The Company has followed the guidelines of accounting standards laid down by the Institute of Chartered Accountants of India (ICAI) in preparation of its financial statements.

The Board has also laid down the procedures to inform the Board Members about the Risk assessment and minimization procedures.

8. General Body Meetings

The details of the location and time of the Annual General Meetings held during the preceding 3 years are as follows:

Annual General Meetings (AGM)

Date of AGM	Relevant Financial Year	Venue/Location where held	Time of Meeting	Special Resolution
29th September, 2008	2007-2008	Maral Sarovar, V & P.O. Khalbujurg, Tehsil Kasrawad, Distt. Khargone Madhya Pradesh – 451 660.	2.00 P.M.	-
23 rd December, 2009	2008-2009	Maral Sarovar, V & P.O. Khalbujurg, Tehsil Kasrawad, Distt. Khargone Madhya Pradesh – 451 660.	2.30 P.M	Approval to issue of Shares under Section 81(1A) of the Companies Act, 1956.
14 th September, 2010	2009-2010	Maral Sarovar, V & P.O. Khalbujurg, Tehsil Kasrawad, Distt. Khargone Madhya Pradesh – 451 660.	10.30 A.M	Approval for the reappointment of Mr. Shekhar Agarwal as Managing Director of the Company for a period starting from 1 st January. 2011 to 31 st March. 2013

During the year ended 31st March 2011, no resolution was required to be passed through Postal Ballot.



9. Compliances

No penalties/strictures were imposed on the Company by the Stock Exchanges or SEBI or any statutory authority relating to capital markets during the last three years.

The Company is compliant with the applicable mandatory requirements of Clause 49 of the Listing Agreements. The Company has also complied to an extent with the non-mandatory requirements of Clause 49 of the Listing Agreements such as constitution of a Remuneration Committee.

10. Means of Communication

The quarterly and annual audited results are sent immediately to the Stock Exchanges after they are approved by the Board of Directors. The Company publishes its results in at least one prominent national and regional newspaper. The same are also displayed on Company's website at www.maraloverseas.com.

The Company has designated an email-id maral.investor@lnjbhilwara.com

11. Shareholders

Re-Appointments of Directors

Five of the Directors of your Company are liable to retire by rotation. Of these Directors, at least one-third retires every year and if eligible, propose themselves for the re-appointment. This year, Mr. Ravi Jhunjhunwala & Mr. P.S. Dasgupta, are retiring by rotation and being eligible, offer themselves for re-appointment in the ensuing Annual General Meeting. Their brief resume is given below:

Mr. Ravi Jhunjhunwala

Mr. Ravi Jhunjhunwala is a Non-Executive Promoter Director of the Company. Shri Ravi Jhunjhunwala, holds a Bachelor degree in Commerce from Delhi University and Master in Business Administration from the Centre D'etudes Industrielles (CEI) Geneva. Shri Ravi Jhunjhunwala joined HEG Limited as a Management Trainee and having gone through a very well planned grooming in all aspects of Business Management and was later assigned the reins of HEG as Managing Director. His leadership has enabled the group to establish a presence in more than 75 countries across five continents today. He is also active on number of National Management forums and is associated with various chambers of commerce including CII.

Mr. P.S. Dasgupta

Mr. P.S. Dasgupta is an Independent- Non executive Director of the Company. Mr. P.S. Dasgupta holds Post Graduate Diploma in Corporate Laws & Labour Laws, LLB and B.A. Eco. (H). Mr. P.S. Dasgupta is renowned international corporate lawyer and represents a leading law firm in Delhi. He serves as a director on the Board of various national and multinational corporates doing business in India.

Directors Name	Name of the Company in which Directorship held*	Committee Chairmanship	Committee Membership
Mr. Ravi	HEG Ltd.	-	Shareholders' / Investors' Grievance Committee
Jhunjhunwala	RSWM Ltd.	-	_
	Malana Power Company Ltd.	Audit Committee	-
	Bhilwara Energy Ltd.	-	_
	Indo Canadian Consultancy Services Ltd.	-	_
	BSL Ltd.	-	Shareholders' / Investors' Grievance Committee
	AD Hydro Power Ltd.	Audit Committee	_
	Cheslind Textiles Ltd.	-	_
	India Glycols Ltd.	-	_
Mr. P. S. Dasgupta	Cummins India Ltd.	-	 Audit Committee Shareholders' / Investors' Grievance Committee
	Otis Elevator Co. India Ltd.	-	 Audit Committee Shareholders' / Investors' Grievance Committee
	Timken India Ltd.	Audit Committee	
	Tricone Projects India Ltd.	_	Audit Committee
	Asian Hotel (North) Ltd.	-	_
	Bhilwara Technical Textiles Ltd.	Shareholders' / Investors' Grievance Committee	Audit Committee
	Ester Industries Ltd.	-	_

Details of Other Directorship Held in Other Companies

* Excludes Directorships held in private limited companies, Foreign Companies, Membership of Management Committee of various chambers/ bodies/section 25 Companies.

SHAREHOLDERS' INFORMATION

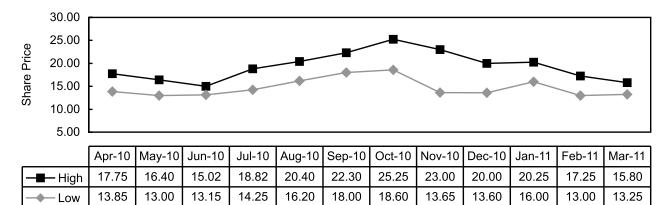
1.	Annual General Meeting		
	Day, Date and Time	:	Thursday, 22 nd September, 2011, 11.00 A.M.
	Venue	:	Maral Sarovar, V. & P. O. Khalbujurg, Tehsil Kasrawad, Distt. Khargone -451 660, Madhya Pradesh
2.	Financial Calendar		
	Financial year	:	April, 2010 to March, 2011
	Quarterly Financial reporting	:	Within 45 days from the end of each quarter except fourth quarter when audited annual results are published within 60 days
3.	Dates of Book Closure	:	16 th September, 2011 (Friday) to 22 nd September, 2011 (Thursday) (Both days inclusive)
4.	Equity Dividend Payment Date	:	N/A
5.	Listing of Equity Shares on Stock Exchang	e	
	1) Bombay Stock Exchange Ltd., Phiroz	e Jeej	eebhoy Towers, Dalal Street, Mumbai - 400 001
	2) National Stock Exchange of India Ltd	., Exc	hange Plaza, Bandra-Kurla Complex, Bandra (East), Mumbai - 400 051
	Listing fee as prescribed has been paid t	the	National Stock Exchange of India Limited and Rombay Stock Exchange Limited unto

Listing fee as prescribed has been paid to the National Stock Exchange of India Limited and Bombay Stock Exchange Limited upto 31st March, 2012.

6. Stock Code

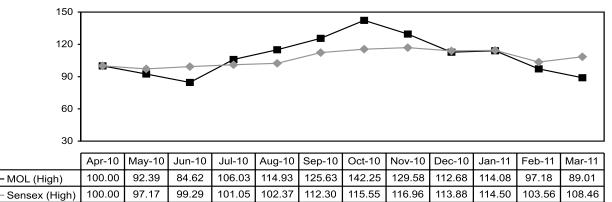
Bombay Stock Exchange Ltd.	: 521018
National Stock Exchange of India Ltd.	: MARALOVER

7. Stock Market Data: Monthly High Low (in ₹) at BSE



Source : Bombay Stock Exchange Ltd.

8. Performance in comparison with BSE Sensex (Both series indexed to 100 as on April, 2010)



Source : Bombay Stock Exchange Ltd.



9. Registrar and Transfer Agent

M/s MCS Limited is the Registrar & Share Transfer Agent of the Company. The Shareholders may contact M/s MCS Ltd. for matters related to Share Transfers etc. at the following address:

MCS Limited, F-65, Okhla Industrial Area, Phase I, New Delhi – 110 020 Phone No (s) : 011 - 41406149 - 52, Fax No : 011 - 41709881, E- Mail : admin@mcsdel.com

10. Share Transfer System

The matters related to Share Transfer and transmission etc. are attended by the delegated authorities on fortnightly basis. Share transfers are registered and returned within 30 days from the date of receipt, if the documents are in order in all respects. The total number of shares transferred during the financial year ended 31st March, 2011 were 9200 shares. As per the requirement of clause 47(c) of the Listing Agreement with the Stock Exchanges, the Company has obtained half-yearly certificates from Practising Company Secretary for due compliance of share transfer formalities.

11. Distribution of Shareholding as on the 31st March, 2011

No. of Equity Shares held	No. of Shareholders	% of Shareholders	No. of Shares	% of Shareholding
1-500	16,479	87.28	24,96,056	6.01
501-1000	1,148	6.08	9,92,380	2.39
1001-10000	1,071	5.67	31,13,591	7.50
10001 and above	125	0.66	3,48,05,392	83.85
Shares in Transit	58	0.31	1,00,581	0.24
Total	18,881	100.00	4,15,08,000	100.00

12. Dematerialisation of Shares and liquidity

A. Equity Shares

The ISIN number for Equity Shares of the Company in NSDL and CDSL is INE882A01013.

4,05,02,080 Equity shares were dematerialised till 31st March, 2011, which is 97.58% of the total paid-up Equity Share Capital of the Company. Trading in Shares of the Company is permitted in dematerialised form only.

B. Cumulative Redeemable Preference Shares (CRPS)

The ISIN numbers for 18,85,400 8% Cumulative Redeemable Preference Shares of ₹ 100/- each of the Company in NSDL and CDSL is as follows:-

INE882A04017 INE882A04025

INE882A04033

INE882A04041

The Company has also issued 12,00,000 3% Cumulative Redeemable Preference Shares of ₹ 100/- each, to the persons falling under promoters and promoters group in physical form.

13. Outstanding GDRs/ADRs/Warrants or any Convertible instruments, conversion date and likely impact on equity

The Company has not issued any GDRs/ADRs/Warrants or any convertible instruments.

14. Plant Locations:

- 1) Maral Sarovar, V. & P. O. Khalbujurg, Tehsil Kasrawad, Distt. Khargone 451660, Madhya Pradesh.
- 2) A-11, Hosiery Complex, Phase-II (Extension), Noida 201 305 (U.P.)

15. Address for Correspondence

Investor correspondence should be addressed to:

1. Registrar & Share Transfer Agent :

MCS Limited, F-65, Okhla Industrial Area, Phase I, New Delhi – 110 020 Phone No (s) : 011-41406149-52, Fax No : 011-41709881, E -Mail : admin@mcsdel.com

2. Company Secretary,

Maral Overseas Limited, Bhilwara Towers, A-12, Sector 1, Noida- 201301 (U.P.) Phone No: 0120 -2541810, Fax No. : 0120-2531648, E-mail :maral.investor@lnjb.com

Shekhar Agarwal Managing Director DIN - 00066113

AUDITORS' REPORT

To the Members of Maral Overseas Limited

We have audited the attached Balance Sheet of Maral Overseas Limited as at 31^{st} March, 2011 and also the Profit and Loss Account and the Cash Flow Statement of the Company for the year ended on that date annexed thereto.

These financial statements are the responsibility of the Company's management. Our responsibility is to express an opinion on these financial statements based on our audit.

We have conducted our audit in accordance with auditing standards generally accepted in India. These Standards require that we plan and perform the audit to obtain reasonable assurance about whether the financial statements are free of material misstatement. An audit includes examining, on a test basis, evidence supporting the amounts and disclosures in the financial statements. An audit also includes assessing the accounting principles used and significant estimates made by management, as well as evaluating the overall financial statement presentation. We believe that our audit provides a reasonable basis for our opinion.

As required by the Companies (Auditors' Report) Order, 2003, issued by the Central Government of India in terms of Section 227 (4A) of the Companies Act, 1956 and on the basis of such checks as we considered appropriate and according to the information and explanations given to us, we give in the Annexure 'A' a statement on the matters specified in paragraph 4 and 5 of the said order.

Further to our comments in the Annexure referred to above, we report that:

- We have obtained all the information and explanations, which to the best of our knowledge and belief were necessary for the purposes of our audit;
- b) In our opinion, proper books of account as required by law, have been kept by the Company so far as appears from our examination of those books;
- c) The Balance Sheet, Profit and Loss Account and Cash Flow Statement dealt with by this report are in agreement with the books of account;
- d) In our opinion, the Balance Sheet, Profit and Loss Account and Cash Flow Statement, dealt with by this report, comply with the Accounting Standards referred to in sub-section (3C) of Section 211 of the Companies Act, 1956.
- e) On the basis of written representations received from the directors, as on 31st March, 2011 and taken on record by the Board of Directors, we report that none of the directors is disqualified as on 31st March, 2011 from being appointed as a director in terms of clause (g) of subsection (1) of Section 274 of the Companies Act, 1956.
- f) Without qualifying our opinion, we draw attention to: Note 5 of Schedule 15B to these financial statements wherein the Company has given effect to the financial restructuring package approved by the Corporate Debt Restructuring Cell ('CDR') and the various lenders. In view of the status of CDR scheme as explained therein, the Management is confident of being able to continue and operate the business as a going concern and accordingly, these financial statements have been prepared on a going concern basis.
- g) The Company, has considered certain plant & machinery as continuous process and charged depreciation accordingly. This being a technical matter, we cannot form an independent opinion on such classification of assets and are therefore unable to comment thereon. (Refer Note no.4 of Schedule 15B to these financial statements). Subject to matter stated in paragraph (g) above, in our opinion and to the best of our information and according to the explanations given to us, the said accounts read with the accounting policies and notes thereon, give the information required by the Companies Act, 1956 in the manner so required and give a true and fair view in conformity with the accounting principles generally accepted in India:

- In the case of Balance Sheet, of the state of affairs of the Company as at 31st March, 2011;
- ii) In the case of the Profit and Loss Account, of the profit for the year ended on that date; and
- iii) In the case of the Cash Flow Statement, of the cash flows for the year ended on that date.

For Doogar & Associates	For Ashim & Associates
Chartered Accountants	Chartered Accountants
Firm Registration No. 000561N	Firm Registration No.006064N

Mukesh Goyal Partner

Noida (U.P.)

2.

Membership No. 081810

Ashim Agarwal Partner Membership No.084968

26th April, 2011 ANNEXURE 'A' TO AUDITORS' REPORT

(Referred to in the Auditors' Report of even date to the members of Maral

- Overseas Ltd for the year ended 31st March, 2011) 1. (a) The Company has maintained proper records showing full particulars, including quantitative details and situation of fixed assets.
 - (b) The Company has a phased programme of physical verification of its fixed assets which, in our opinion, is reasonable having regard to the size of the Company and the nature of its assets. While management has physically verified certain fixed assets during the year, the verification, in accordance with the phased programme, for the other assets was in progress as at end of the year. As informed to us, no material discrepancies were noticed on such verification, to the extent carried out.
 - (c) Fixed assets disposed off during the year were not substantial and therefore do not affect the going concern assumption.
 - (a) The inventory, except material lying with third parties, has been physically verified by the management during the year. In our opinion, the frequency of such verification is reasonable.
 - (b) The procedures for physical verification of inventory followed by the management are, in our opinion, reasonable and adequate in relation to the size of the Company and nature of its business.
 - (c) In our opinion, the Company is maintaining proper records of inventory. The discrepancies noticed on physical verification of inventory as compared to book records were not material and have been properly dealt with in the books of accounts.
- (a) The Company has not granted any loans to companies, firms or other parties covered in the register maintained under section 301 of the Act. Accordingly clauses 4 (iii) (b) to (d) of the Companies (Auditor's Report) Order, 2003 are not applicable.
 - (b) The Company has not taken any loans from companies, firms or other parties covered in the register maintained under section 301 of the Act. Accordingly clauses 4 (iii) (f) of the Companies (Auditor's Report) Order, 2003 is not applicable.
 - (c) As explained, interest payable, being carried forward from previous period, was payable on demand and was not due for payment during the year.
- 4. In our opinion, and according to the information and explanations given to us during the course of the audit, there are adequate internal control procedures commensurate with the size of the Company and the nature of its business with regard to purchase of inventory and fixed assets and for the sale of goods & services. We did not observe any major weaknesses in internal control during the course of our audit.



- 5. (a) Based upon the audit procedures applied by us and according to the information and explanations given to us, we are of the opinion that the particulars of contracts or arrangements referred to in section 301 of the Companies Act, 1956 have been entered in the register required to be maintained under that section.
 - (b) In our opinion, and according to the information and explanations given to us, the transactions made in pursuance of such contracts or arrangements and aggregating during the year to Rupees five lakhs or more in respect of each party have been made at prices which are reasonable having regard to the prevailing market prices at the relevant time, where such market prices are available.
- 6. The Company has not accepted any deposits from the public.
- 7. In our opinion, the Company has an internal audit system commensurate with the size & nature of its business.
- 8. We have broadly reviewed the records, including the books of account maintained by the Company pursuant to the rules prescribed by the Central Government for the maintenance of cost records under clause (d) of sub-section (1) of section 209 of the Companies Act, 1956 in respect of Company's products and are of the opinion that prima facie the prescribed accounts and records have been made and maintained.
- 9. (a) According to the records of the Company, undisputed statutory dues including Provident Fund, Investor Education and Protection Fund, Employees' State Insurance, Income tax, Sales tax, Wealth tax, Service tax, Custom Duty, Excise Duty, Cess and other material statutory dues have been regularly deposited during the year with the appropriate authorities. According to the information and explanations given to us and as per the books and records examined by us, there are no arrears of undisputed material statutory dues outstanding as on the date of balance sheet for a period exceeding six months from the date they became payable.

Further, since the Central Government has till date not prescribed the amount of cess payable under section 441A of the Companies Act, 1956, we are not in a position to comment upon the regularity or otherwise of the Company in depositing the same.

- (b) According to the information and explanations given to us and the records of the Company examined by us, the particulars of statutory dues of the specified status as at the end of the year, which have not been deposited on account of a dispute are referred to in Annexure 'B'.
- 10. The accumulated losses of the Company at the end of the financial year are more than fifty percent of its net worth. The Company has not incurred cash losses in the current financial year and the immediately preceding financial period.
- 11. In view of the practice followed by the lenders, as more fully explained in note 5 of schedule 15B to these financial statements and according to the records of the Company examined by us and

the information and explanations given to us, the Company has not defaulted in repayment of dues to any financial institution or bank as at the Balance Sheet date.

- 12. According to the information and explanations given to us, the Company has not granted any loans and advances on the basis of security by way of pledge of shares, debentures and other securities.
- 13. Provisions of the order applicable to chit funds, nidhi, mutual benefit fund / societies are not applicable to the Company.
- 14. According to the information and explanations given to us, the Company is not dealing or trading in shares, securities, debentures and other investments.
- 15. According to the information and explanations given to us and as per the books and records examined by us, the Company has not given any guarantee for loans taken by others from bank or financial institutions.
- 16. In our opinion, and according to the information and explanations given to us, the term loans raised during the year by the Company have been applied for the purpose for which the said loans were obtained, where such end use has been stipulated by the lender.
- 17. According to the information and explanations given to us and as per the books and records examined by us, as on the date of balance sheet, we report that no funds raised on short term basis have been used for long term investments. However, it is noted that the losses had to be met from the overall sources of funds.
- 18. The Company has made preferential allotment of preference shares to companies covered in the register maintained under Section 301 of the Act, pursuant to the terms of the CDR scheme (Refer note 5 of schedule 15B to these financial statements). In our opinion the terms and conditions of issue of the cumulative redeemable preference shares are not prejudicial to the interests of the Company.
- 19. The Company has not issued any debentures.
- 20. The Company has not raised any money by way of public issue, during the year.
- 21. Based on our examination of the books and records of the Company and according to the information and explanations given to us, no fraud on or by the Company has been noticed or reported during the year.

For Doogar & AssociatesFor Ashim & AssociatesChartered AccountantsChartered AccountantsFirm Registration No. 000561NFirm Registration No.0006064N

Mukesh Goyal Partner Membership No. 081810 Noida (U.P.) 26th April, 2011 A Registration No.006064N
Ashim Agarwal
Partner

Partner Membership No.084968

ANNEXURE 'B' TO AUDITORS' REPORT

Referred to in Paragraph 9 (b) of Annexure 'A' a statement on the matters specified in the Companies (Auditors' Report) Order, 2003 of Maral Overseas Limited for the year ended 31st March, 2011

Name of the Statute	Nature of Dues	Amount ₹ In lacs	Forum where the dispute is pending
Income Tax Act	Disputed regular income tax demands	8.34	ITAT appeal disposed. Effect to be given
Income Tax Act	Disputed regular income tax demands	27.64	CIT (Appeals)
Madhya Pradesh Parvesh Kar Adhiniyam	Entry Tax	42.21	Addl. Commissioner (Commercial Tax)
Central Excise Act	Duty on scrap sale	152.57	CESTAT
	Duty rate on debonded goods	88.69	CESTAT
	Duty on shortage of cotton	5.47	CESTAT

BALANCE SHEET AS AT 31ST MARCH, 2011

• • • • • • • • • • • • • • • • • • •		₹ / Lac	₹/La
	••••••••••••••••••	•••••••••••••••••••••••••••••••••••••••	••• •••••
	••••••		••••••
1	7,236.20	6,836.2	20
2a	4,713.54	4,713.5	54
	•	11,949.74	11,549.7
	•		•
3	28,932.45	27,655.6	53
•	•	28,932.45	27,655.6
		-	
••••••••••••••••••••••••••••	••••••	40,882.19	39,205.3
•••••••••••••••••••••••••••••••••••••••	•••••	••••••	•••••••••••
4	•••••		••••••
•••••••••••••••••••••••••••••••••••••••	45,175.42	44,700.5	52
	23,831.93	21,688.0	00
••••••••••••••••••••••••••••	21,343.49	23,012.5	52
	102.36	3.9	90
	•	21,445.85	23,016.4
5	•••••	3.02	3.0
6	•••••		•
	10,804.20	5,752.4	43
	5,668.20	3,130.4	19
	327.00	422.5	50
	3,147.27	3,363.0)5
•••••••••••••••••••••••••••••••	19,946.67	12,668.4	47
7	••••••	•••••••••••••••••••••••••••••••••••••••	•••••••••••••••
	8,103.72	5,333.2	71
	429.64	249.6	59
• • • • • • • • • • • • • • • • • • • •	8,533.36	5,583.4	40
		11,413.31	7,085.0
8		10.22	13.6
2b	•••••••••••••••••••••••	8,009.79	9,087.2
• • • • • • • • • • • • • • • • • • • •	•••••••••••••••••	40,882.19	39,205.3
	2a 2a 3 4 4 7 7	2a 4,713.54 3 28,932.45 3 28,932.45 4 4 4 45,175.42 23,831.93 21,343.49 102.36 5 6 10,804.20 5,668.20 327.00 3,147.27 19,946.67 7 8,103.72 429.64 8,533.36 8 2b	2a 4,713.54 4,713.5 11,949.74 11,949.74 3 28,932.45 27,655.6 28,932.45 - - 4 40,882.19 - 4 45,175.42 44,700.5 23,831.93 21,688.6 21,343.49 23,012.5 102.36 3.9 21,445.85 3.9 5 3.02 6 - 6 - - - 10,804.20 5,752.4 3,130.4 3,147.27 3,363.0 19,946.67 12,668.4 7 - - - 8,103.72 5,333.3 429.64 249.6 8,533.36 5,583.4 11,413.31 - 8 10.22 2b 8,009.79 40,882.19

As per our report of even date For Doogar & Associates Chartered Accountants Firm Registration No. 000561N **Mukesh Goyal** Partner Membership No.081810

Noida (U.P.) 26th April, 2011 For Ashim & Associates Chartered Accountants Firm Registration No.006064N Ashim Agarwal

Partner Membership No. 084968 **Ravi Jhunjhunwala** Chairman DIN : 00060972

P.S. Puri Chief Financial Officer Shekhar Agarwal Managing Director DIN : 00066113



PROFIT & LOSS ACCOUNT FOR THE YEAR ENDED 31ST MARCH, 2011

	SCHEDULE		Year Ended 31.03.2011 (12 Months)		Period Ende 31.03.201 (6 Monthe
•••••••••••••••••••••••••••••••••••••••		••••••	₹ / Lac	••••••	₹/La
Income	······		·····	·····	
Gross Turnover	9	50,941.52		19,971.42	
Less : Excise Duty		30.59		9.37	
Net Turnover			50,910.93		19,962.0
Other Income	10		872.75		386.9
Increase / (Decrease) in Stocks	11		651.36		138.0
Net Profit / (Loss) on sale of fixed assets (Discontinuing opera	tion)		5.17		(0.0-
			52,440.21		20,487.0
Expenditure					
Materials	12	•••••••••••••••••••••••••••••••••••••••	36,627.99	••••••	13,479.3
Operating & Other Expenses	13	•••••••••••••••••••••••••••••••••••••••	9,741.91	••••	4,418.0
Financial Expenses	14	•••••••••••••••••••••••••••••••••••••••	2,450.17	•••••	1,251.9
•••••••••••••••••••••••••••••••••••••••		••••••	48,820.07	••••••••••••••••	19,149.3
Profit Before Depreciation, Amortisation & Impairment	••••••••••••••••••	••••••	3,620.14	••••••••••••••••	1,337.6
Depreciation & Amortisation	••••••••••••••••••••••••••••••••••••••	••••••	1,931.03		
Impairment Loss (Refer note 8 & 10 of Schedule 15B)			402.44		
Profit before Tax	••••••	•••••	1,286.67	•••••••••••••••••	358.9
Profit from continuing operations before tax (Refer Note 9 of Schedule 15B)	•••••••••••••••••••••••••••••••••••••••	1,318.01	•••••	351.38	•••••
Taxation - Adjustment for earlier years		-		(9.14)	
Profit from continuing operations after tax - (a)			1,318.01		342.2
Profit / (Loss) from discontinuing operations before tax (Refe Note 9 of Schedule 15B)	er	••••••	(31.34)	•••••••••••••••••••••••••••••••••••••••	7.5
Profit / (Loss) from discontinuing activities after tax - (b)		•••••	(31.34)	••••••••	7.5
Profit After Taxation (a + b)		• • • • • • • • • • • • • • • • • • • •	1,286.67	• • • • • • • • • • • • • • • • • • • •	349.7
Balance brought forward from previous year	••••••		(12,373.39)		(12,631.7
•••••••••••••••••••••••••••••••••••••••		• • • • • • • • • • • • • • • • • • • •	(11,086.72)	• • • • • • • • • • • • • • • • • • • •	(12,281.9
Appropriations		•••••	•••••	• • • • • • • • • • • • • • • • • • • •	•••••
Proposed dividend on	••••••	•••••	••••••	••••••••••••••••••••••••••••••••••••••	
– Preference Shares	••••••	••••••	180.03	••••	
Tax on Dividend	••••••	••••••	29.20	••••	13.0
Balance Carried to Balance Sheet	••••••	••••••	(11,295.95)	••••	(12,373.3
	•••••••••••••••••••••••	•••••••••••••••••••••••••••••••••••••••	(11,086.72)	•••••••••••••••••••••••••••••••••••••••	(12,281.9
Earnings Per Share (equity shares, par value ₹ 10 each)	•••••••••••••••••••••••••••••••••••••••	•••••	(11,000.72)	•••••	(12,201.)
Basic	••••••	••••••	2.60	••••	0.6
Diluted		••••••	0.80	•••••	0.2

As per our report of even date For Doogar & Associates Chartered Accountants Firm Registration No. 000561N **Mukesh Goyal**

Partner Membership No.081810 Noida (U.P.)

Noida (U.P.) 26th April, 2011 For Ashim & Associates Chartered Accountants Firm Registration No.006064N

Ashim Agarwal Partner Membership No. 084968 **Ravi Jhunjhunwala** Chairman DIN : 00060972

P.S. Puri Chief Financial Officer Shekhar Agarwal Managing Director DIN : 00066113

SCHEDULES TO STATEMENT OF ACCOUNTS

		As at 31.03.2011 ₹ / Lac		As at 31.03.2010 ₹ / Lac
. Share Capita	al			
Authorised			······	
····· ••····	00 (Previous year 4,40,00,000) Equity Shares of ₹ 10/- each	4,400.00		4,400.00
31,00,00	0 (Previous year 31,00,000) Cumulative Redeemable Preference Shares of ₹ 100/- each	3,100.00		3,100.00
Issued, Subs	cribed & Paid-up	7,500.00	••••••	7,500.00
•••••	0 (Previous year 4,15,08,000) Equity Shares of ₹ 10/- each fully paid up	4,150.80	•••••••••••••••••••••••••••••••••••••••	4,150.80
18,85,40	······································	1,885.40		1,885.40
12,00,00	00 (Previous Year - 8,00,000) 3 per cent Cumulative Redeemable Preference Shares ('3%CRPS') of ₹ 100 each	1,200.00	••••••	800.00
		7,236.20		6,836.20
erstwh	⁷ Share Capital includes 16,68,837 equity shares issued for consideration ot nile Asian Knitwears Limited. cent (CRPS) allotted to the various banks and financial institutions, pursuant to			
	mable in four equal annual instalments from 2016 to 2019. cent (CRPS) allotted to promoters, against infusion of funds by them, pursuant	to the Corrector D	obt Postructurin	g ('CDP') Package
are rec 4. The C	deemable on 31st March, 2019. DR package grants a right to the various banks and financial institutions to con	vert 20% of their de	bt outstanding b	eyond seven year
are rec 4. The C	deemable on 31st March, 2019. DR package grants a right to the various banks and financial institutions to com he date of CDR Letter i.e March 26, 2009 into equity shares, as per SEBI guide	vert 20% of their de ines / loan covenan	bt outstanding b ts, whichever is	eyond seven year applicable.
are rec 4. The C	deemable on 31st March, 2019. DR package grants a right to the various banks and financial institutions to com he date of CDR Letter i.e March 26, 2009 into equity shares, as per SEBI guidel As at 31.03.2010 Surplus	vert 20% of their de	bt outstanding b ts, whichever is	eyond seven year
are rec 4. The C from t a. Reserves and	deemable on 31st March, 2019. DR package grants a right to the various banks and financial institutions to com he date of CDR Letter i.e March 26, 2009 into equity shares, as per SEBI guidel As at 31.03.2010 Surplus ₹/ Lac	vert 20% of their de ines / loan covenan Additions	bt outstanding b ts, whichever is Deductions	beyond seven year applicable. As at 31.03.201 ₹ / La
are rec 4. The C from t a. Reserves and Capital Reserv	deemable on 31st March, 2019. DR package grants a right to the various banks and financial institutions to com he date of CDR Letter i.e March 26, 2009 into equity shares, as per SEBI guidel As at 31.03.2010 Surplus ₹ / Lac ve 123.47	vert 20% of their de ines / loan covenan Additions	bt outstanding b ts, whichever is Deductions	eeyond seven year applicable. As at 31.03.201 ₹ / La 123.4
are rec 4. The C from t a. Reserves and Capital Reserv Capital Reder	deemable on 31st March, 2019. DR package grants a right to the various banks and financial institutions to com he date of CDR Letter i.e March 26, 2009 into equity shares, as per SEBI guidel As at 31.03.2010 Surplus ₹ / Lac ve 123.47 mption Reserve Account 2,000.00	vert 20% of their de ines / loan covenan Additions	bt outstanding b ts, whichever is Deductions	beyond seven year applicable. As at 31.03.201 ₹ / La 123.4 2,000.0
are rec 4. The C from t a. Reserves and Capital Reserv	deemable on 31st March, 2019. DR package grants a right to the various banks and financial institutions to com- he date of CDR Letter i.e March 26, 2009 into equity shares, as per SEBI guidel Surplus	vert 20% of their de ines / loan covenan Additions	bt outstanding b ts, whichever is Deductions	beyond seven year applicable. As at 31.03.201 ₹ / La 123.4 2,000.00 2,590.0
are rec 4. The C from t a. Reserves and Capital Reserv Capital Reder Share Premiu	deemable on 31st March, 2019. DR package grants a right to the various banks and financial institutions to com- he date of CDR Letter i.e March 26, 2009 into equity shares, as per SEBI guidel As at 31.03.2010 Surplus ₹ / Lac ve 123.47 nption Reserve Account 2,000.00 m Account 2,590.07 4,713.54	vert 20% of their de ines / loan covenan Additions	bt outstanding b ts, whichever is Deductions	beyond seven year applicable. As at 31.03.201 ₹ / La 123.4 2,000.0
are rec 4. The C from t a. Reserves and Capital Reserv Capital Reder Share Premiuu b. Profit & Loss	deemable on 31st March, 2019. DR package grants a right to the various banks and financial institutions to com- he date of CDR Letter i.e March 26, 2009 into equity shares, as per SEBI guidel As at 31.03.2010 Surplus ₹ / Lac ve 123.47 nption Reserve Account 2,000.00 m Account 2,590.07 4,713.54 Account (Debit Balance)	vert 20% of their de ines / Ioan covenan Additions ₹ / Lac – – – –	bt outstanding b ts, whichever is Deductions ₹ / Lac _ _ _ _ _ _	eeyond seven year applicable. As at 31.03.201 ₹ / La 123.4 2,000.00 2,590.0 4,713.5
are rec 4. The C from t a. Reserves and Capital Reserv Capital Reder Share Premiun b. Profit & Loss As per profit &	deemable on 31st March, 2019. DR package grants a right to the various banks and financial institutions to com- he date of CDR Letter i.e March 26, 2009 into equity shares, as per SEBI guidel As at 31.03.2010 Surplus ₹ / Lac ve 123.47 mption Reserve Account m Account Count As at 31.03.2010 ₹ / Lac ve 123.47 Account 4,713.54 Account (Debit Balance) & loss account 12,373.39	vert 20% of their de ines / loan covenan Additions	bt outstanding b ts, whichever is Deductions	beyond seven year applicable. As at 31.03.201 ₹ / La 123.4 2,000.00 2,590.0 4,713.5 11,295.9
are rec 4. The C from t a. Reserves and Capital Reserv Capital Reder Share Premiun b. Profit & Loss As per profit &	deemable on 31st March, 2019. DR package grants a right to the various banks and financial institutions to comble date of CDR Letter i.e March 26, 2009 into equity shares, as per SEBI guidel As at 31.03.2010 Surplus ₹ / Lac ve 123.47 nption Reserve Account 2,000.00 m Account 2,590.07 4,713.54 Account (Debit Balance) & loss account 12,373.39 in General Reserve (3,286.16)	vert 20% of their de ines / loan covenan Additions ₹ / Lac – – – (1,286.67)	bt outstanding b ts, whichever is Deductions ₹ / Lac - - - 209.23 -	beyond seven year applicable. As at 31.03.201 ₹ / La 123.4 2,000.00 2,590.0 4,713.5 11,295.9 (3,286.16
are rec 4. The C from t a. Reserves and Capital Reserv Capital Reder Share Premiun b. Profit & Loss As per profit &	deemable on 31st March, 2019. DR package grants a right to the various banks and financial institutions to comble date of CDR Letter i.e March 26, 2009 into equity shares, as per SEBI guided As at 31.03.2010 Surplus ₹ / Lac ve 123.47 nption Reserve Account 2,000.00 m Account 2,590.07 4,713.54 Account (Debit Balance) & loss account 12,373.39 in General Reserve (3,286.16) 9,087.23	vert 20% of their de ines / loan covenan Additions ₹ / Lac – – – (1,286.67) – (1,286.67)	bt outstanding b ts, whichever is Deductions ₹ / Lac _ _ _ _ _ _	beyond seven year applicable. As at 31.03.201 ₹ / La 123.4 2,000.00 2,590.0 4,713.5 11,295.9 (3,286.16 8,009.7
are rec 4. The C from t a. Reserves and Capital Reserves Capital Reserves Capital Rederres Share Premiuue b. Profit & Loss As per profit & Less: Balance 3. Secured Loan	deemable on 31st March, 2019. DR package grants a right to the various banks and financial institutions to comble date of CDR Letter i.e March 26, 2009 into equity shares, as per SEBI guidel As at 31.03.2010 Surplus ₹ / Lac ve 123.47 nption Reserve Account 2,000.00 m Account 2,590.07 4,713.54 Account (Debit Balance) & loss account 12,373.39 in General Reserve (3,286.16) 9,087.23 A	vert 20% of their de ines / loan covenan Additions ₹ / Lac – – – (1,286.67)	bt outstanding b ts, whichever is Deductions ₹ / Lac - - - 209.23 -	beyond seven year applicable. As at 31.03.201 ₹ / La 123.4 2,000.00 2,590.0 4,713.5 11,295.9 (3,286.16
are rec 4. The C from t a. Reserves and Capital Reserves Capital Reder Share Premiun b. Profit & Loss As per profit & Less: Balance 3. Secured Loan Debenture	deemable on 31st March, 2019. DR package grants a right to the various banks and financial institutions to com- he date of CDR Letter i.e March 26, 2009 into equity shares, as per SEBI guidel As at 31.03.2010 Surplus ₹ / Lac ve 123.47 mption Reserve Account 2,000.00 m Account 2,590.07 4,713.54 Account (Debit Balance) & loss account 12,373.39 in General Reserve (3,286.16) 9,087.23 A	vert 20% of their de ines / loan covenan Additions ₹ / Lac - - (1,286.67) - (1,286.67) s at 31.03.2011	bt outstanding b ts, whichever is Deductions ₹ / Lac - - - 209.23 -	beyond seven year applicable. As at 31.03.201 ₹ / La 123.4 2,000.00 2,590.0 4,713.5 11,295.9 (3,286.16 8,009.7 As at 31.03.2010
are rec 4. The C from t a. Reserves and Capital Reserves Capital Reder Share Premiun b. Profit & Loss As per profit & Less: Balance 3. Secured Loan Debenture	deemable on 31st March, 2019. DR package grants a right to the various banks and financial institutions to comble date of CDR Letter i.e March 26, 2009 into equity shares, as per SEBI guidel As at 31.03.2010 Surplus ₹ / Lac ve 123.47 nption Reserve Account 2,000.00 m Account 2,590.07 4,713.54 Account (Debit Balance) & loss account 12,373.39 in General Reserve (3,286.16) 9,087.23 A	vert 20% of their de ines / loan covenan Additions ₹ / Lac - - (1,286.67) - (1,286.67) s at 31.03.2011	bt outstanding b ts, whichever is Deductions ₹ / Lac - - - 209.23 -	beyond seven year applicable. As at 31.03.201 ₹ / La 123.4 2,000.00 2,590.0 4,713.5 11,295.9 (3,286.16 8,009.7 As at 31.03.2010
are red 4. The C from t a. Reserves and Capital Resen Capital Reder Share Premiu b. Profit & Loss As per profit & Less: Balance 3. Secured Loan Debenture Loans and Ad (i) Rupee Ter	deemable on 31st March, 2019. DR package grants a right to the various banks and financial institutions to com he date of CDR Letter i.e March 26, 2009 into equity shares, as per SEBI guidel As at 31.03.2010 Surplus ₹ / Lac ve 123.47 mption Reserve Account 2,000.00 m Account 2,590.07 4,713.54 Account (Debit Balance) & loss account 12,373.39 in General Reserve (3,286.16) 9,087.23 Name Account Structure Account Acc	vert 20% of their de ines / loan covenan Additions ₹ / Lac - - (1,286.67) - (1,286.67) s at 31.03.2011	bt outstanding b ts, whichever is Deductions ₹ / Lac - - - 209.23 -	beyond seven year applicable. As at 31.03.201 ₹ / La 123.4 2,000.00 2,590.0 4,713.5 11,295.9 (3,286.16 8,009.7 As at 31.03.2010
are red 4. The C from t a. Reserves and Capital Reserves Capital Reder Share Premium b. Profit & Loss As per profit & Less: Balance 3. Secured Loan Debenture Loans and Ad	deemable on 31st March, 2019. DR package grants a right to the various banks and financial institutions to com he date of CDR Letter i.e March 26, 2009 into equity shares, as per SEBI guidel As at 31.03.2010 Surplus ₹ / Lac ve 123.47 mption Reserve Account 2,000.00 m Account 2,590.07 4,713.54 Account (Debit Balance) & loss account 12,373.39 in General Reserve (3,286.16) 9,087.23 Name Account Structure Account Acc	vert 20% of their de ines / loan covenan Additions ₹ / Lac – – (1,286.67) – (1,286.67) s at 31.03.2011 ₹ / Lac –	bt outstanding b ts, whichever is Deductions ₹ / Lac - - - 209.23 -	beyond seven year applicable. As at 31.03.201 ₹ / La 123.4 2,000.00 2,590.0 4,713.5 11,295.9 (3,286.16 8,009.7 As at 31.03.2010 ₹ / La
are rec 4. The C from t a. Reserves and Capital Reserves Capital Reserves Capital Reserves Capital Reserves Capital Reserves Share Premiuue b. Profit & Loss As per profit & Less: Balance B. Secured Loan Debenture Loans and Ad (i) Rupee Terves (ii) Working (deemable on 31st March, 2019. DR package grants a right to the various banks and financial institutions to com he date of CDR Letter i.e March 26, 2009 into equity shares, as per SEBI guidel As at 31.03.2010 Surplus ₹ / Lac ve 123.47 mption Reserve Account 2,000.00 m Account 2,590.07 4,713.54 Account (Debit Balance) & loss account 12,373.39 in General Reserve (3,286.16) 9,087.23 Name Account Structure Account Acc	vert 20% of their de ines / loan covenan Additions ₹ / Lac - - (1,286.67) - (1,286.67) s at 31.03.2011 ₹ / Lac - 20,650.16	bt outstanding b ts, whichever is Deductions ₹ / Lac - - - 209.23 -	beyond seven year applicable. As at 31.03.201 ₹ / La 123.4 2,000.00 2,590.00 4,713.5 11,295.9 (3,286.16 8,009.7 As at 31.03.201(₹ / La 22,818.5
are rec 4. The C from t a. Reserves and Capital Reserves Capital Reserves Capital Reder Share Premiun b. Profit & Loss As per profit & Less: Balance B. Secured Loan Debenture Loans and Ad (i) Rupee Ten (ii) Working C (iii) Interest A	deemable on 31st March, 2019. DR package grants a right to the various banks and financial institutions to comble date of CDR Letter i.e March 26, 2009 into equity shares, as per SEBI guidel As at 31.03.2010 Surplus ₹ / Lac ve 123.47 nption Reserve Account 2,000.00 m Account 2,590.07 4,713.54 Account (Debit Balance) & loss account 12,373.39 in General Reserve (3,286.16) 9,087.23 As Name Account Structures from banks and financial institutions rm Loans Capital	vert 20% of their de ines / loan covenan Additions ₹ / Lac - - (1,286.67) - (1,286.67) s at 31.03.2011 ₹ / Lac - 20,650.16 8,282.29 -	bt outstanding b ts, whichever is Deductions ₹ / Lac - - - 209.23 -	beyond seven year applicable. As at 31.03.201 ₹ / La 123.4 2,000.00 2,590.00 4,713.5 11,295.9 (3,286.16 8,009.7 As at 31.03.201(₹ / La 22,818.5

Notes :

 Term loans are secured by a first charge on all the present and future immovable & movable properties (other than current assets) (other than those situated in the State of Jammu & Kashmir) of the Company ranking pari-passu, subject to prior charges in favour of the Company's bankers on current assets of the Company for availing working capital facilities.

2. Forex derivative loss loan of ₹ 909 lacs is secured with residual charge on the fixed assets and current assets of the Company (other than those situated in the State of Jammu & Kashmir).

3. Term Loans repayable in next 12 months ₹ 2,761 lac (Previous Year - ₹ 2,734 lac).

4. Working capital facilities from banks are secured by way of hypothecation first charge on stocks of raw material, stock in process, finished goods, book debts and all current assets of the Company and second pari-passu charge on the entire immovable properties of the Company, both present and future (other than those situated in the State of Jammu & Kashmir).

5. Term loans and working capital facilities are secured by pledge of stipulated promoter's equity shareholding in favour of the lenders on pari-passu basis.



(₹ / Lac)

		Gross Bl	ock		Dep	reciation, Imp	airment & A	mortisatio	n	Net B	ock
Particulars	As At 01.04.2010	Additions During The Year	Sale/ Adj.	As At 31.03.2011	As At 01.04.2010	For The Year	Sale/ Adj.	Impair- ment	As At 31.03.2011	As At 31.03.2011	As A 31.03.201
A Fixed Assets		ine real									
Land - Lease Hold	36.60	-	-	36.60	4.82	0.37	-	-	5.19	31.41	31.7
- Free Hold	42.43	-	-	42.43	-	-	-	-	-	42.43	42.4
Building	6,593.87	3.58	-	6,597.45	1,765.74	191.20	-	-	1,956.94	4,640.51	4,828.1
Plant & Machinery	36,353.86	630.04	195.64	36,788.26	18,642.66	1,686.58	155.38	339.13	20,512.99	16,275.27	17,711.2
Furniture & Office Equip.	545.07	16.29	0.65	560.71	354.55	21.05	0.44	63.31	438.47	122.24	190.5
Vehicles	190.86	61.81	26.76	225.91	124.81	22.03	19.51	-	127.33	98.58	66.0
Livestock	2.66	1.16		3.82	_			_		3.82	2.6
B Intangibles											
Software	567.06		0.42	566.64	555.44	2.68	0.42		557.70	8.94	11.6
Total (A + B) C Capital Work in Progress	44,332.41	712.88	223.47	44,821.82	21,448.02	1,923.91	175.75	402.44	23,598.62	21,223.20	22,884.3
Building										2.72	
Plant & Machinery		••••••	••••••	•••••	••••••	••••••	•••••	••••	••••	89.32	2.5
Capital Advances	. <u>.</u>		·····	·····	·····	·····	.		·····	·····	
(Unsecured, Considered go	ood)		• • • • • • • • • • •							10.32	1.3
Total (C)										102.36	3.9
D Held for Disposal		······		·····	·····	·····		·····	······	·····	
Land - Lease Hold	17.71	-		17.71	1.22	0.26			1.48	16.23	16.4
Building	113.74	-	-	113.74	17.96	3.80	-	-	21.76	91.98	95.7
Plant & Machinery	216.92	-	13.38	203.54	201.06	3.06	12.66		191.46	12.08	15.8
Furniture & Office Equip.	19.74		1.13	18.61	19.74		1.13		18.61	<u>-</u>	
Total (D)	368.11	<u>-</u>	14.51	353.60	239.98	7.12	13.79		233.31	120.29	128.1
Grand Total	44,700.52	712.88	237.98	45,175.42	21,688.00	1,931.03	189.54	402.44	23,831.93	21,445.85	23,016.4
Previous Year	44,789.30	143.33	232.11	44,700.52	20,898.41	978.73	189.14	<u>-</u>	21,688.00	23,016.42	
Notes: i. Buildings inclu ii Fixed assets he iii Opening balar impact on the	eld for disposa nce of gross bl	l, include ass lock, depreci	ets belong ation and	ging to the d net block a	iscontinued	or reclassifica		t categori		These do no	
											.05.2010
						AS	₹/			/\s at 51	₹/Lac
5. Investments		•••••	•••••	••••••	••••••	A5			••••••	7.5 at 51	₹/Lac
••••••••	ment or Trust	t Securities				A5				/\s at 31	₹/Lac
Investments in Govern						Α5				7/3 at 51	₹/Lac
Investments in Govern Investment in shares, c						A5				//s at 51	₹/Lac
Investments in Govern Investment in shares, c (i) Quoted						A5					₹ / Lac
Investments in Govern Investment in shares, c (i) Quoted A. Current 7,700 (Previou	lebentures or s year 7,700)	bonds Equity Share		- each fully			₹/				
Investments in Govern Investment in shares, c (i) Quoted A. Current 7,700 (Previou paid-up 5,600 (Previou	lebentures or s year 7,700) of BPL Engine s year 5,600)	bonds Equity Share eering Limite Equity Share	ed es of₹10/			A5	₹/	Lac			5.78
Investments in Govern Investment in shares, c (i) Quoted A. Current 7,700 (Previou paid-up 5,600 (Previou paid-up	lebentures or s year 7,700) of BPL Engine	bonds Equity Share eering Limite Equity Share	ed es of₹10/				₹/	Lac			5.78
Investments in Govern Investment in shares, c (i) Quoted A. Current 7,700 (Previou paid-up 5,600 (Previou paid-up (ii) Unquoted	lebentures or s year 7,700) of BPL Engine s year 5,600) of State Bank	bonds Equity Share eering Limite Equity Share	ed es of₹10/				₹/	Lac			5.78
Investments in Govern Investment in shares, c (i) Quoted A. Current 7,700 (Previou paid-up 5,600 (Previou paid-up (ii) Unquoted Immovable Prope	lebentures or s year 7,700) of BPL Engine s year 5,600) of State Bank rties	bonds Equity Share eering Limite Equity Share of Bikaner 8	d es of ₹ 10/ ⁄ Jaipur				₹/	Lac			5.78
Investments in Govern Investment in shares, c (i) Quoted A. Current 7,700 (Previou paid-up 5,600 (Previou paid-up (ii) Unquoted Immovable Prope Investments in the	lebentures or s year 7,700) of BPL Engine s year 5,600) of State Bank rties e capital of pa	bonds Equity Share eering Limite Equity Share of Bikaner 8	d es of ₹ 10/ ⊿Jaipur ms				₹/	Lac			5.78
Investments in Govern Investment in shares, c (i) Quoted A. Current 7,700 (Previou paid-up 5,600 (Previou paid-up (ii) Unquoted Immovable Prope	lebentures or s year 7,700) of BPL Engine s year 5,600) of State Bank rties e capital of pa	bonds Equity Share eering Limite Equity Share of Bikaner 8	d es of ₹ 10/ ⊿Jaipur ms				₹/	Lac 			₹ / Lac
Investments in Govern Investment in shares, c (i) Quoted A. Current 7,700 (Previou paid-up 5,600 (Previou paid-up (ii) Unquoted Immovable Prope Investments in the	lebentures or s year 7,700) of BPL Engine s year 5,600) of State Bank rties e capital of pa zed monies r	bonds Equity Share eering Limite Equity Share of Bikaner & irtnership firr aised by issu	d es of ₹ 10/ 4 Jaipur ms e	- each fully			₹/ 5 3 8	Lac			5.78

2. None of the Investments are trade investments.

.....

	As	at 31.03.2011		As at 31.03.20
	•••••••••••••••••••••••••••••••••••••••	₹/Lac	••••••	₹/L
Current Assets, Loans & Advances A. CURRENT ASSETS				
INVENTORIES	•••••			
(at Lower of cost or net realizable value)	•••••	•••••••••••••••••••••••••••••••••••••••		
· · · · · · · · · · · · · · · · · · ·	•••••	7 205 09		2 770
Raw Materials		7,305.98		2,770. 272.
Stores and spare parts Packing Materials	•••••	29.18		7.
Dyes & Chemicals	······	94.31		
Embellishments	••••••	28.17		
Fuels		255.98		
Stock-in-trade		255.90		
- Finished goods	1,638.51	·····	1,311.76	
	1,109.88		863.32	
 Stock in process Waste 	1,109.88	2,891.01	64.57	2,239.
	142.02	10,804.20	04.37	5,752.
SUNDRY DEBTORS	••••••	10,004.20	•••••	5,752.
(a) Debts outstanding for a period exceeding six months	······	••••••		
 (i) Debts considered good in respect of which the Company is fully secured 	-		-	
 (ii) Debts considered good for which the Company holds no security other than the debtor's personal security and 	26.32		138.09	
(iii) Debts considered doubtful or bad	207.06	233.38	329.23	467.
(b) Other Debts	••••••	••••••		
 Debts considered good in respect of which the Company is fully secured 	-		-	
 (ii) Debts considered good for which the Company holds no security other than the debtor's personal security and 	5,610.28		2,992.40	
(iii) Debts considered doubtful or bad	39.50	5,649.78	_	2992.
Less : Provision for doubtful debts (Refer note below)		(214.96)		(329.2
		5,668.20		3,130
Note: Provision for doubtful debts has been created after taking into consid	leration probability	of recovery from th	ne credit guaran	tee agency.
CASH & BANK BALANCES	•••••	•••••••••••••••••••••••••••••••••••••••		
Cash Balance on hand (including cheques and stamps in hand)		29.20		25.
Bank Balance -	•••••	•••••••••••••••••••••••••••••••••••••••		
(a) With Scheduled Banks		·····		
Current Account	159.78	•••••••••••••••••••••••••••••••••••••••	265.19	
Deposit Account #	129.22		70.01	
Margin Money Account #	8.78	······	61.30	
Savings Bank Account (Employees' Security Deposit)	0.01	297.79	0.01	396.
(b) With Others		······		
Post Office Saving Account	0.01	0.01	0.01	0.
# Includes pledged with :	••••••	327.00	••••••	422.
Government Departments ₹ 4.09 Lacs (Previous Year ₹ 4.09 Lacs)	•••••	······		



	As at 31.03.2011	As at 31.03.2010
	₹/Lac	₹/La
B. LOANS AND ADVANCES		•••••
(Unsecured, considered good)		
Advances and loans to subsidiaries		
Advances and loans to partnership firms in which the Company or any of its subsidiaries is a partner	-	-
Bills of Exchange	-	
Advances recoverable in cash or in kind or for value to be received	2,893.11	3,131.5
Excise and other deposits	254.16	231.5
	3,147.27	3,363.0
	19,946.67	12,668.4
Current Liabilities & Provisions		•••••
CURRENT LIABILITIES	······	
Acceptances	-	
Sundry Creditors		
Total outstanding dues to Micro and Small enterprises (Refer Note 7 of Schedule 15B)	207.31	21.7
Total outstanding dues of creditors other than Micro and Small enterprises	5,637.05	3,355.6
Subsidiary companies	_	•••••••••••••••••••••••••••••••••••••••
Advance payments and unexpired discounts for the portion for which value has still to be given	429.47	273.1
Investor Education and Protection fund shall be credited by the :		••••••
(i) Unpaid Dividend	_	••••••
(ii) Unpaid application money received by the companies for allotment of securities and due for refund	-	
(iii) Unpaid Matured Deposits	_	••••••
(iv) Unpaid Matured debentures	_	•••••••••••••••••••••••••••••••••••••••
(v) Interest accrued on (i) to (iv)	_	••••••
Other Liabilities	1,713.58	1,510.3
Interest accrued but not due	116.31	172.7
·····	8,103.72	5,333.7
PROVISIONS	•••••••••••••••••••••••••••••••••••••••	••••••
Provision for Taxation	8.35	8.3
Proposed dividends		•••••••••••••••••••••••••••••••••••••••
On Preference Shares	180.03	78.4
For Tax on Dividend	29.20	13.0
For contingencies	_	••••••
For provident fund scheme	_	••••••
For insurance, pension and similar staff benefit schemes		
– Gratuity	55.85	
– Leave Encashment	118.92	100.2
– Medical Leave	6.93	9.1
– Supperannuation	29.29	15.8
Other provisions		
	4 07	
– Wealth Tax	1.07	0.4
······	429.64 8,533.36	249.6 5,583.4

	As at		As a
	31.03.2011		31.03.201
0. Minalla	₹/Lac	••••••	₹/La
8 Miscellaneous Expenditure			
(To the extent not written off or adjusted)		••••••	
Share Issue Expenses	10.22	••••••	13.6
		••••••	13.6
	Year Ended		Period Ende
	31.03.2011 (12 months)		31.03.201 (6 months
	₹ / Lac		₹/La
9 Turnover	•	••••••	
Export Sales	34,291.31		13,052.10
Deemed Export Sales	177.19		177.18
Domestic Sales	11,937.73		4,544.28
Domestic Waste Sales	3,272.90		1,178.69
Job Charges	88.32		3.23
Export Incentives	1,174.07		1,015.94
10 Other Income Insurance and Other Claims	12.33		
Exchange Gain, Net	421.09		120.19
Miscellaneous Income	431.38	••••••	
Miscellaneous Income Dividends on Non Trade Investment	431.38		221.93
Dividends on Non Trade Investment	1.21		221.93
	1.21 6.74		221.93
Dividends on Non Trade Investment Profit on sale of fixed assets (Continuing operations)	1.21		221.93
Dividends on Non Trade Investment Profit on sale of fixed assets (Continuing operations) 11 Increase / (Decrease) in Stocks	1.21 6.74		221.93
Dividends on Non Trade Investment Profit on sale of fixed assets (Continuing operations) 11 Increase / (Decrease) in Stocks Stock in Trade (At close)	1.21 6.74 872.75	1,311.76	221.93
Dividends on Non Trade Investment Profit on sale of fixed assets (Continuing operations) 11 Increase / (Decrease) in Stocks	1.21 6.74 872.75 1,638.51	······	221.93
Dividends on Non Trade Investment Profit on sale of fixed assets (Continuing operations) 11 Increase / (Decrease) in Stocks Stock in Trade (At close) Finished Goods Stock in Process	1.21 6.74 872.75	863.32	221.9 44.8
Dividends on Non Trade Investment Profit on sale of fixed assets (Continuing operations) 11 Increase / (Decrease) in Stocks Stock in Trade (At close) Finished Goods	1.21 6.74 872.75 1,638.51 1,109.88 142.62	······	221.9 44.8 386.9
Dividends on Non Trade Investment Profit on sale of fixed assets (Continuing operations) 11 Increase / (Decrease) in Stocks Stock in Trade (At close) Finished Goods Stock in Process	1.21 6.74 872.75 1,638.51 1,109.88	863.32	221.9 44.8 386.9
Dividends on Non Trade Investment Profit on sale of fixed assets (Continuing operations) 11 Increase / (Decrease) in Stocks Stock in Trade (At close) Finished Goods Stock in Process Waste	1.21 6.74 872.75 1,638.51 1,109.88 142.62	863.32	221.9 44.8 386.9
Dividends on Non Trade Investment Profit on sale of fixed assets (Continuing operations) 11 Increase / (Decrease) in Stocks Stock in Trade (At close) Finished Goods Stock in Process Waste Stock in Trade (At opening)	1.21 6.74 872.75 1,638.51 1,109.88 142.62 2,891.01	863.32 64.57	221.9 44.8 386.9
Dividends on Non Trade Investment Profit on sale of fixed assets (Continuing operations) 11 Increase / (Decrease) in Stocks Stock in Trade (At close) Finished Goods Stock in Process Waste Stock in Trade (At opening) Finished Goods	1.21 6.74 872.75 1,638.51 1,109.88 142.62 2,891.01 1,311.76	863.32 64.57 1,235.40	221.93



	Year En 31.03.20		Period Ende 31.03.201
	(12 mon		(6 month
	₹/	Lac	₹/La
Purchases & Materials Consumed			
Purchases	5,961	.80	2,257.0
Raw Material Consumed			
Stock at opening	2,770.37	1,087.74	
Purchases	29,056.80	10,311.86	
Less: Cotton Sold		92.32	
Less: Stock at close	7,305.98	2,770.37	
	24,521	.19	8,536.9
Packing Materials	593	.09	278.7
Dyes & Chemicals	1,459	.73	692.4
Embellishments	473	.02	199.3
Stores	355	.27	91. 7
Fuels	3,263	.89	1,423.1
	36,627	.99	13,479.3
Operating & Other Expenses			
Salaries, Wages & Benefits			
Salaries, Wages, Bonus & Gratuity etc.	3,300.55	1,512.73	
Contribution to Provident Fund, ESI etc.	189.47	86.66	
Employee Welfare & Other Expenses	112.02	58.36	
	3,602	.04	1,657.7
Job Charges	1,425	.05	687.5
Power	409	.45	97.8
Repairs & Maintenance			
Machinery (including spares)	852.10	418.02	
Building	21.52	10.18	
Others	130.50	66.49	
	1,004	.12	494.6
Insurance Charges	63	.83	28.2
Rent	209	.61	107.
Rates & Taxes	37	.40	10.8
Traveling & Conveyance	230	.12	81.2
Managerial Remuneration (including sitting fee)	57	.08	28.3
Miscellaneous Expenses	670	.10	272.
Freight & Forwarding	938	.43	465.
Commission to selling agents	600	.82	217.
Other Selling Expenses	411	.46	152.4
Provision for doubtful debts	11	.70	84.0
Loss on sale of fixed assets (Continuing operations)	29	.85	14.
Excise Duty (Incl. adjustment on stocks)	36	.37	12.
Wealth Tax	1	.07	0.4
Amortisation of miscellaneous expenditure	3	.41	5.3
•••••••••••••••••••••••••••••••••••••••	9,741	.91	4,418.0

•••••••••••••••••••••••••••••••••••••••	Year Ended	•••••••••••••••••••••••	Period Ended
	31.03.2011		31.03.2010
	(12 months)		(6 months)
	₹/Lac		₹/Lac
Financial Expenses			
Interest			
On Term Loans (net of TUFF subsidy)	1,503.39	783.14	
On Working Capital	620.99	242.63	
Others	91.30	60.26	
	2,215.68	1,086.03	
Less : Interest Income (T.D.S. ₹ 1.44 Lacs Previous Year ₹ 0.49 lacs)	36.94	11.53	
	2,178.74		1,074.50
Bank charges & other financial expenses	271.43		177.47
•••••••••••••••••••••••••••••••••••••••	2,450.17	••••••••••••••••••••••	1,251.97



15. Accounting Policies & Notes on Accounts

A. Accounting Policies

1) General

The financial statements have been prepared to comply in all material respects with the Notified accounting standards by Companies (Accounting Standards) Rules, 2006 and the relevant provisions of the Companies Act, 1956. The financial statements have been prepared under the historical cost convention on an accrual basis. The accounting policies have been consistently applied by the Company and are consistent with those used in the previous year.

2) Use of Estimates

The preparation of financial statements in conformity with generally accepted accounting principles requires management to make estimates and assumptions that affect the reported amounts of assets and liabilities and disclosure of contingent liabilities at the date of the financial statements and the results of operations during the reporting period. Although these estimates are based upon management's best knowledge of current events and actions, actual results could differ from these estimates. Difference between the actual results and estimates are recognized in the period in which the results are known / materialized.

3) Revenue Recognition

- i) Income is accounted for on accrual basis in accordance with Accounting Standard (AS) 9 "Revenue Recognition".
- ii) Sale is recognised on dispatch to customer.
- iii) Insurance and other claims are recognised in accounts on lodgment to the extent these are measurable with reasonable certainty of acceptance. Excess/shortfall is adjusted in the year of receipt.

4) Inventories

Inventories are valued at lower of cost, computed on a weighted average basis, and estimated net realisable value, after providing for cost of obsolescence and other anticipated losses, wherever considered necessary. Finished goods and work-in-progress include costs of conversion and other costs in bringing the inventories to their present location and condition.

5) Investments

Long term investments are stated at cost. Provision for diminution in the value of long-term investments is made only if such a decline is other than temporary in the opinion of the management. The current investments are stated at lower of cost or quoted / fair value computed category wise.

6) Fixed & Intangible Assets

- i) Fixed assets are stated at historical cost less provision for impairment losses, if any, depreciation and amortization.
- ii) Borrowing costs eligible for capitalisation incurred, in respect of acquisition / construction of a qualifying asset, till the asset is substantially ready for use, are capitalised as part of the cost of that asset.
- iii) Pre-operative, trial run and incidental expenses relating to the projects are carried forward to be capitalised and apportioned to various assets on commissioning of the project.
- iv) Intangible assets are recognised on the basis of recognition criteria as set out in Accounting Standard (AS) 26 "Intangible Assets".

7) Depreciation & Amortisation

Depreciation & Amortisation for the year has been accounted on the following basis:

- i) Plant & machinery, building, furniture & office equipment, on straight line method at the rates specified in Schedule XIV to the Companies Act, 1956 (Also refer note no. 4 of this Schedule-Notes on Accounts).
- ii) Vehicles, on written down value method at the rates specified in Schedule XIV to the Companies Act, 1956.
- iii) Leasehold land is amortised over the period of lease.
- iv) Free hold land and live stock are not depreciated.
- v) Assets costing upto ₹ 5,000 are fully depreciated in the year of purchase.
- vi) Software costs are amortised, on straight line method, at the rate applicable for computers specified in Schedule XIV to the Companies Act, 1956, which is a fair representation of the period of time over which the asset is expected to be used.
- vii) In the case of assets where an impairment loss is recognized, the revised carrying amount is depreciated over the remaining estimated useful life.

8) Impairment of assets

Assets are reviewed for impairment whenever events or changes in circumstances indicate that the carrying amount may not be recoverable. An impairment loss is recognised for the amount by which the asset's carrying amount exceeds its recoverable amount being the higher of the asset's net selling price and its value in use. Value in use is based on the present value of the estimated future cash flows relating to the asset. For the purposes of assessing impairment, assets are grouped at the lowest levels for which there are separately identifiable cash flows (i.e. cash generating units).

Previously recognised impairment losses are reversed where the recoverable amount increases because of a favourable change in the

estimates used to determine the recoverable amount since the last impairment was recognised. A reversal of an asset's impairment loss is limited to its carrying amount that would have been determined (net of depreciation or amortization), had no impairment loss been recognised in prior years.

9) Foreign Currency Transactions

Foreign exchange transactions are recorded at the rates of exchange prevailing on the dates of the respective transactions. Exchange differences arising on foreign exchange transactions settled during the period are recognised in the profit and loss account of the period.

Monetary assets and liabilities denominated in foreign currencies, which are outstanding as at the year end are translated at exchange rates prevailing on the last working day of the accounting year. The resultant exchange differences are recognized in the profit & loss account.

Forward contracts are entered into, to hedge the foreign currency risk of the underlying outstanding at the balance sheet date as well as future transactions in respect of which either firm commitments have been made or which are highly probable forecast transactions. Any profit or loss arising on cancellation or renewal of forward exchange contract is recognized as income or as expense for the period.

In relation to the forward contracts entered into, to hedge the foreign currency risk of the underlying outstanding at the balance sheet date, the exchange difference is calculated and recorded in accordance with AS-11. The exchange difference on such a forward exchange contract is calculated as the difference between the foreign currency amount of the contract translated at the exchange rate at the reporting date, or the settlement date where the transaction is settled during the reporting period, and the corresponding foreign currency amount translated at the later of the date of inception of the forward exchange contract and the last reporting date. Such exchange differences are recognised in the profit and loss account in the reporting period in which the exchange rates change.

Derivative financial instruments not covered by AS-11, relating to a firm commitment or a highly probable forecast transaction, which qualify for hedge accounting and where Company has met all the conditions of AS-30, are fair valued at balance sheet date and resultant exchange gain / loss accounted for in the balance sheet as per provisions of AS-30. This gain / loss would be recorded in profit and loss account when the underlying transactions affect earnings. Other derivative instruments that relate to a firm commitment or a highly probable forecast transaction and that do not qualify for hedge accounting are recorded at fair value at the reporting date and the resultant exchange gain / loss credited / debited to profit and loss account for the period.

10) Government Grants

Government grants, where reasonable certainity exists that the ultimate collection will be made, are recognized as follows:

- i) Grants of the nature of promoter's contribution are credited to Capital Reserve.
- ii) Grants related to specific depreciable fixed assets are deducted from gross values of the related fixed assets in arriving at their book value.
- iii) Grants related to revenue are recognised on a systematic basis in the Profit and Loss Account, either as income or deducted from related expenses, over the periods necessary to match them with their related costs.

11) Miscellaneous Expenditure

- i) Premium paid on resetting of interest rate on term loans is amortised over balance period of the respective loans.
- ii) Share issue expenses are amortised over a period of five years or earlier on annual appraisal.

12) Employee Benefits

The Company's employee benefits primarily cover provident fund, superannuation, gratuity and compensated absences.

Provident fund and Superannuation fund are defined contribution schemes and the Company has no further obligation beyond the contributions made to the fund. Contributions are charged to profit and loss account in the year in which they accrue.

Gratuity liability is a defined benefit obligation and is recorded based on actuarial valuation made at the end of the year. The gratuity liability and net periodic gratuity cost is actuarially determined after considering discount rates, expected long term return on plan assets and increase in compensation levels. All actuarial gains and losses are immediately recorded to the profit and loss account and are not deferred.

The undiscounted amount of short-term employee benefits expected to be paid in exchange for the services rendered by employees is recognised during the period when the employee renders the service. Accumulating compensated absences are provided for based on actuarial valuation.

13) Tax On Income

- i) Current corporate tax is provided on the results for the year after considering applicable tax rates and laws.
- ii) Deferred tax is provided on timing differences between tax and accounting treatments that originate in one period and are expected to be reversed or settled in subsequent periods. Deferred tax assets and liabilities are measured using the enacted / substantively enacted tax rates and laws for continuing operations.

Deferred tax assets in the event of unabsorbed depreciation and carry forward losses under tax laws, that exceed the deferred tax liability, are recognized only where there is virtual certainty of realization.

Deferred tax assets on other accounts are recognized only to the extent there is reasonable certainty of realization.

The carrying amount of deferred tax assets is reviewed at each balance sheet date to reassess realization.



14) Provisions and Contingent Liabilities

Provisions are recognized for present obligations, of uncertain timing or amount, arising as a result of a past event where a reliable estimate can be made and it is probable that an outflow of resources embodying economic benefits will be required to settle the obligation. Where it is not probable that an outflow of resources embodying economic benefits will be required or the amount cannot be estimated reliably, the obligation is disclosed as a contingent liability unless the possibility of outflow of resources embodying economic benefits.

Possible obligations, whose existence will only be confirmed by the occurrence or non-occurrence of one or more uncertain future events, are also disclosed as contingent liabilities unless the possibility of outflow of resources embodying economic benefits is remote.

B. Notes on Accounts

		As at 31.03.2011 (₹ in lacs)	As at 31.03.2010 (₹ in lacs)
1) (Contingent liabilities not provided for in respect of :	••••••••••••••••••	••••••
i)) Counter guarantees given in respect of Guarantees given by the Company's bankers	149.53	203.75
i	i) Duties & tax liabilities disputed by the Company	339.64	396.78
i	ii) Claims not acknowledged by the Company	1.56	50.40
i	v) Unexpired Letters of Credit	732.30	418.26
2) (Obligations and commitments outstanding :	•	
i)) Estimated value of contracts remaining to be executed on capital account and not provided for (net of advances)	113.39	155.19
i	i) Bills discounted with banks	3310.92	2362.75

- 3) The Government of Madhya Pradesh had imposed electricity cess on captive generation of electricity vide the Madhya Pradesh Upkaar (Dwitiya Sanshodhan) Adhiniyam, 2005. The imposition of cess was challenged by the Company along with other industrial units before the Hon'ble High Court of Madhya Pradesh. In the meanwhile the State Government passed legislation revoking imposition of the cess effective 17.8.2007. The Hon'ble High Court dismissed the petition and issue is now pending before the Supreme Court for final decision. Pending disposal of the case, Company feels that no provision is considered necessary in respect of above matter. Amount involved & paid on this account ₹ 408 lacs (Previous year ₹ 408 lacs), not included under note no. B (1) (ii) of this Schedule.
- 4) Upto financial year 1999-2000, Company was treating plant & machinery of spinning unit as continuous process plant and accordingly charging depreciation based on an estimated useful life of 18 years. The estimated useful life was then revised to 13 years on basis of the then available technology indicators.

From 2008-2009, based on usage, technology and efficiency parameters, the Company, in order to reflect a more appropriate preparation/ presentation of financial statements, revised the estimated useful life of such plant & machinery by reinstating the same to 18 years.

Had the depreciation been provided at rates applicable for triple shift operations, the depreciation charge for the period would have been higher by ₹ 230.16 lacs (Previous period – ₹ 112.20 lacs)

5) (i) The Company's financial restructuring package was approved under the Corporate Debt Restructuring mechanism (CDR) by the CDR Empowered Group vide their letter dated March 26, 2009 ('CDR letter') and subsequent approvals from the various financial institution and banks received .

The CDR scheme included inter-alia reduction of interest rate on loans, rescheduling of loan repayments, conversion of interest payable into funded interest term loan, conversion of certain portion of the working capital into term loan and conversion of part term loan into preference shares. The restructuring package also stipulated conditions to be complied with by the Company and its promoters relating inter-alia to disposal of surplus assets, fresh infusion of additional equity by promoters, arrangement for additional infusion of term loan and working capital from existing lenders and bringing in funds by promoters to bridge shortfall of funding, if any. The Company has taken necessary action to ensure compliance with the above conditions, and is confident that all the conditions as stipulated will be complied with in agreement with the CDR Monitoring Committee.

- (ii) Some of the lenders have been following the practice to recover suo motto, payment of both principal as well as interest from the working capital facility advanced by them, where applicable, or from the current account under instructions from the Company. It is regarded as accepted practice that the due date for payment shall be the date next following the date when interest is charged. Any delay on part of the lender to recover payment, either in line with past practice or specific instructions given in this regard by the Company, is not attributable to default on part of the Company.
- 6) Miscellaneous income includes provision for diminution in value of investments written back during the year of ₹ Nil (Previous Period ₹ 2.86 lacs).
- 7) The information as required to be disclosed under The Micro, Small and Medium Enterprises Development Act, 2006 ("the Act") has been determined to the extent such parties have been identified by the Company, on the basis of information and records available with them.

This information has been relied upon by the auditors. Disclosure as required under section 22 of the Act, is as under. Disclosure in respect of interest due on delayed payment has been determined only in respect of payments made after the receipt of information, with regard to filing of memorandum, from the respective suppliers.

			₹/Lac
S. No.	Particulars	As at 31.03.2011	As at 31.03.2010
(i)	Principal amount remaining unpaid as at end of the year	207.31	21.75
(ii)	Interest due on above	-	-
1.	Total of (i) & (ii)	207.31	21.75
2.	Interest paid on delayed payment of principal, paid along with such interest during the year	-	-
3.	Interest due on delayed payment of principal, paid without such interest during the year	-	-
4.	Interest accrued but not due, in respect of delayed payments of principal due as at end of the year	-	-
5.	Total interest due and payable together with that from prior year(s)	-	-

8) During 2007-08 the Company closed its garment division at the Sarovar unit. Major part of the machinery has since been relocated to another manufacturing facility. In respect of the assets not relocated, the management has recognized an impairment loss of ₹ 67.42 lacs based on the estimated net selling price realizable for such assets. This impairment has been shown under un-allocated items in the segment information.

Company had closed the garment division as per provisions of the Industrial Disputes Act, 1947 after ensuring due compliance with all stipulated regulatory provisions. The Company's action for closure was challenged by the District Labour Officer before the local civil court. Company in the meanwhile obtained stay from the Hon'ble High Court of Madhya Pradesh precluding the local authorities from initiating any action for recovery of wages after the date of closure. The Hon'ble High Court has referred matter to the Industrial Tribunal. The Company's Special Leave Petition before the Hon'ble Supreme Court challenging the terms of reference to the Industrial Tribunal was dismissed. Company does not foresee any further liability on the above accounts.

9) In July, 2006, the Board of Directors had resolved substantive downsizing of the Company's manufacturing facility at Jammu in the State of Jammu & Kashmir. After obtaining necessary approval for closure from the state regulatory authorities in March, 2007, the Board of Directors formally approved closure of the unit and relocation/disposal of its assets in May, 2007.

Jammu unit's operations have been shown under unallocated items in the segment information. The Company expects to complete the process of disposing the unit's remaining assets during the financial year 2011-12.

As at end of the year, the carrying amount of assets & liabilities of the discontinued operation were as follows:

		₹/Lac
	As at 31.03.2011	As at 31.03.2010
Fixed assets (Net Block)	120.28	128.12
Current assets, loans & advances	14.78	19.08
Total Assets	135.06	147.20
Current liabilities	9.92	17.02
Advance towards land	150.00	-
Total Liabilities	159.92	17.02

The following statement shows the revenue and expenses of continuing and discontinuing operation:

						₹ / Lac
•••••	Continuing Operations		Discontinuing Operation		Total	
	2010-11	2009-10	2010-11	2009-10	2010-11	2009-10
Net sales from operations	50,910.93	19,962.05	-	-	50,910.93	19,962.05
Other income	870.88	361.92	1.87	25.04	872.75	386.96
Total income	51,781.81	20,323.97	1.87	25.04	51,783.68	20,349.01
Operating expenses	48,013.65	18,720.65	38.36	17.44	48,052.01	18,738.09

x / 1



					₹/Lac
Continuing O	perations	Discontinuing	Operation	Tota	l
2010-11	2009-10	2010-11	2009-10	2010-11	2009-10
3,768.16	1,603.32	(36.49)	7.60	3,731.67	1,610.92
-	-	5.17	(0.04)	5.17	(0.04)
2,450.15	1,251.94	0.02	0.02	2,450.17	1,251.96
1,318.01	351.38	(31.34)	7.54	1,286.67	358.92
-	(9.14)	_	-	-	(9.14)
1,318.01	342.24	(31.34)	7.54	1,286.67	349.78
	2010-11 3,768.16 - 2,450.15 1,318.01 -	3,768.16 1,603.32 2,450.15 1,251.94 1,318.01 351.38 - (9.14)	2010-11 2009-10 2010-11 3,768.16 1,603.32 (36.49) - - 5.17 2,450.15 1,251.94 0.02 1,318.01 351.38 (31.34) - (9.14) -	2010-11 2009-10 2010-11 2009-10 3,768.16 1,603.32 (36.49) 7.60 - - 5.17 (0.04) 2,450.15 1,251.94 0.02 0.02 1,318.01 351.38 (31.34) 7.54 - (9.14) - -	2010-11 2009-10 2010-11 2009-10 2010-11 3,768.16 1,603.32 (36.49) 7.60 3,731.67 - - 5.17 (0.04) 5.17 2,450.15 1,251.94 0.02 0.02 2,450.17 1,318.01 351.38 (31.34) 7.54 1,286.67 - (9.14) - - -

10) As part of a restructuring exercise being undertaken in respect of the garment operations at Noida, the management has identified certain assets as surplus and recognized an impairment loss of ₹ 335.02 lacs based on the estimated net selling price realizable for such assets.

11) Adjustment relating to previous year includes Expenses ₹ 149.49 lacs and Income ₹ 0.05 lacs (Previous period Expenses ₹ 3.22 lacs and Income ₹ Nil)

12) The following were the unadjusted foreign exchange contracts & unhedged exposures as at the balance sheet date

Category	Purpose	Currency / Pair of currency	As at 31.3.2011	As at 31.3.2010
• Outstanding forward exchange contracts				
Sell	Hedging	INR - USD	60,37,495	84,61,417
	Hedging	Euro – USD	7,00,000	4,00,000
Unhedged foreign currency exposures				
Receivables		USD	37,01,975	-
		Euro	-	38,815
		GBP	1,69,761	1,06,981

13) Deferred taxes

Deferred taxes arise because of difference in treatment between financial accounting and tax accounting, known as "Timing differences". The tax effect of these timing differences is recorded as "deferred tax assets" (generally items that can be used as a tax deduction or credit in future periods) and "deferred tax liabilities" (generally items for which the Company has received a tax deduction, but have not yet been recorded in the statement of income).

The principal components of the net deferred tax balance are as follows:

		₹/Lac
	As at	As at
	31.03.2011	31.03.2010
Deferred tax liabilities		
Depreciation	2,508.81	2,612.17
Deferred tax assets		
Employee benefits	68.46	49.65
Voluntary retirement scheme	-	122.76
Unabsorbed depreciation	2,368.73	2,328.48
Others	71.62	111.28
Net deferred tax liability / (assets)	-	-

Recognition of deferred tax assets has been restricted to the extent of deferred tax liabilities available. Based on schedule of reversal of timing differences giving rise to deferred tax liabilities, the management believes there is requisite degree of virtual certainty that the deferred tax assets, to the extent recognized, would be realised.

	2010-2011 ₹/Lac	2009-2010 ₹/Lac
4) A ı	Iditors' remuneration	
Aı	udit Fee 12.00	6.00
Ta	x Audit 1.00	0.50
Ce	ertification 4.21	3.85
Re	eimbursement of Expenses 0.49	0.31
5) (a)	Managerial Remuneration	
	Salary 42.40	21.20
	Provident Fund Contribution 2.88	1.44
	Contribution to Superannuation 3.60	0.50
	48.88	23.14
••••••••••	The above excludes provisions for leave encashment and gratuity which are determined based on an actuarial valua overall basis for the Company. As no commission is payable to the Managing Director, the computation of net profi with Section 309 (5) read with Section 349 of the Companies Act, 1956, has not been given.	
(b)	Payments to Directors:	
	Sitting fee 8.20	5.20
•••••	Sitting fee 8.20 8.20 8.20	5.20 5.20
6) Le		•••••
6) Le a)	8.20	5.20
-,	8.20 Pase Commitments The Company leases space for office and other facilities under various operating leases for periods ranging between t	5.20 hree to five year
-,	8.20 The Company leases space for office and other facilities under various operating leases for periods ranging between t along with options that permit renewals for additional periods.	5.20 hree to five year ut below.
-,	8.20 The Company leases space for office and other facilities under various operating leases for periods ranging between t along with options that permit renewals for additional periods. Future minimum commitments in respect of the operating leases that have remaining non-cancelable terms are set or As at	5.20 hree to five year ut below. ₹ /La As at
-,	8.20 The Company leases space for office and other facilities under various operating leases for periods ranging between t along with options that permit renewals for additional periods. Future minimum commitments in respect of the operating leases that have remaining non-cancelable terms are set or As at 31.03.2011	5.20 hree to five year ut below. ₹ /La As at 31.03.2010
-,	8.20 The Company leases space for office and other facilities under various operating leases for periods ranging between t along with options that permit renewals for additional periods. Future minimum commitments in respect of the operating leases that have remaining non-cancelable terms are set or As at 31.03.2011 Within one year 42.62	5.20 hree to five year ut below. ₹ /La As a 31.03.2010 53.19
a)	8.20 ase Commitments The Company leases space for office and other facilities under various operating leases for periods ranging between t along with options that permit renewals for additional periods. Future minimum commitments in respect of the operating leases that have remaining non-cancelable terms are set or As at 31.03.2011 Within one year 42.62 One year to five years -	5.20 hree to five yea ut below. ₹ /La As a 31.03.2010 53.19 42.62
-,	8.20 The Company leases space for office and other facilities under various operating leases for periods ranging between t along with options that permit renewals for additional periods. Future minimum commitments in respect of the operating leases that have remaining non-cancelable terms are set or As at 31.03.2011 Within one year 42.62	5.20 hree to five year ut below. ₹ /La As at 31.03.2010 53.19 42.62 mount recognise
a)	8.20 ase Commitments The Company leases space for office and other facilities under various operating leases for periods ranging between t along with options that permit renewals for additional periods. Future minimum commitments in respect of the operating leases that have remaining non-cancelable terms are set or As at 31.03.2011 Within one year 42.62 One year to five years - The Company has taken motor cars on operating lease, which are non-cancelable for tenure of four years. The total ar in the profit & loss account on account of rental expense for these operating leases, for the year, is Rs. 2.90 Lacs (5.20 hree to five year ut below. ₹ /La As at 31.03.2010 53.19 42.62 mount recognise
a)	8.20 Asse Commitments The Company leases space for office and other facilities under various operating leases for periods ranging between t along with options that permit renewals for additional periods. Future minimum commitments in respect of the operating leases that have remaining non-cancelable terms are set or As at 31.03.2011 Within one year One year to five years The Company has taken motor cars on operating lease, which are non-cancelable for tenure of four years. The total ar in the profit & loss account on account of rental expense for these operating leases, for the year, is Rs. 2.90 Lacs (Rs. 2.14 Lacs).	5.20 hree to five year ut below. ₹/La 31.03.2010 53.19 42.62 nount recognise Previous period
a)	8.20 ase Commitments The Company leases space for office and other facilities under various operating leases for periods ranging between t along with options that permit renewals for additional periods. Future minimum commitments in respect of the operating leases that have remaining non-cancelable terms are set or As at 31.03.2011 Within one year 42.62 One year to five years - The Company has taken motor cars on operating lease, which are non-cancelable for tenure of four years. The total ar in the profit & loss account on account of rental expense for these operating leases, for the year, is Rs. 2.90 Lacs (Rs. 2.14 Lacs). Future minimum commitments payable under these operating leases are as under:	5.20 hree to five year ut below. ₹ /La 31.03.2010 53.19 42.62 nount recognise Previous period ₹ /La As at
a)	8.20 ase Commitments The Company leases space for office and other facilities under various operating leases for periods ranging between t along with options that permit renewals for additional periods. Future minimum commitments in respect of the operating leases that have remaining non-cancelable terms are set or As at 31.03.2011 Within one year One year to five years The Company has taken motor cars on operating lease, which are non-cancelable for tenure of four years. The total ar in the profit & loss account on account of rental expense for these operating leases, for the year, is Rs. 2.90 Lacs (Rs. 2.14 Lacs). Future minimum commitments payable under these operating leases are as under:	5.20 hree to five year ut below. ₹ /La As at 31.03.2010 53.19 42.62 mount recognised

17) Employee benefit obligations

Defined contribution plans

The Company makes contributions towards provident fund and superannuation fund, to defined contribution retirement benefit plans for qualifying employees. The provident fund plan is operated by the Regional Provident Fund Commissioner and the superannuation fund is administered by the Trustees of the 'Maral Overseas Limited Senior Executive Superannuation Fund'. Under the schemes, the Company is required to contribute a specified percentage of payroll cost to the retirement benefit schemes to fund the benefits.

The contributions payable to these plans by the Company are at rates specified in the rules of the schemes. The amounts recognized as expense for defined contribution plans are as follows:



	₹ /Lac
Year ended	Period ended
31.03.2011	31.03.2010
(12 Months)	(6 Months)
Provident fund 153.49	70.69
Superannuation fund 29.29	14.92

Defined benefit plan

The Company makes annual contributions to the Employees' Group Gratuity-cum-Life Insurance Scheme of ICICI Prudential Life Insurance Company Limited, a funded defined benefit plan for qualifying employees. The scheme provides for lump sum payment to vested employees at retirement, death while in employment or on termination of employment of an amount equivalent to 15 days salary (last drawn salary) payable for each completed year of service or part thereof in excess of six months. Vesting occurs upon completion of five years of service.

The present value of the defined benefit obligation and the related current service cost were measured using the Projected Unit Credit Method with actuarial valuations being carried out at each balance sheet date.

method with actualian valuations being carried out at each balance sheet date.		
The amounts recognized in the balance sheet are as follows:		₹ /Lao
	As At	As At
	31.03.2011	31.03.2010
Present value of obligation	349.17	295.09
Fair value of plan assets	293.32	270.86
Net liability	55.85	24.23
Amounts in balance sheet		
Liability	55.85	24.23
Asset	_	-
Net liability	55.85	24.23
The amounts recognized in the profit and loss account are as follows:		₹/La
	Year ended	Period ended
	31.03.2011	31.03.2010
	(12 Months)	(6 Months)
Current service cost	35.88	15.93
Interest cost	23.61	10.12
Expected return on plan assets	(27.09)	(12.71)
Recognized net actuarial (gain) / loss	23.46	3.05
Total included in 'salaries, wages & benefits'	55.85	16.40
Actual return on plan assets	17.43	11.67
Reconciliation of benefit obligations & plan assets for the period		
Changes in present value of defined benefit obligation		₹ /Lac
	Year ended	Period ended
	31.03.2011	31.03.2010
	(12 Months)	(6 Months)
Obligations at period beginning	295.09	289.19
Current service cost	35.88	15.93
nterest cost	23.61	10.12
Benefits paid / payable	(19.20)	(21.73)
Benefits paid directly	-	(0.45)
Curtailments paid directly	-	-
Actuarial (gain) / loss	13.80	2.02
Obligations at period end	349.17	295.09

Changes in the fair value of plan assets		₹ /Lac
•••••••••••••••••••••••••••••••••••••••	Year ended	Period ended
	31.03.2011	31.03.2010
	(12 Months)	(6 Months)
Plan assets at period beginning, at fair value	270.86	240.92
Expected return on plan assets	27.09	12.71
Actuarial (gain) / loss	(9.66)	(1.03)
Contributions by employer	24.23	40.00
Benefits paid / payable	(19.20)	(21.73)
Plan assets at period end, at fair value	293.32	270.86
The major categories of plan assets as a percentage of total plan assets are as follows:		₹ /Lac
•••••••••••••••••••••••••••••••••••••••	As at	As at
	31.03.2011	31.03.2010
Insurer managed funds	100%	100%
Others	-	-
The assumptions used in accounting for the gratuity plan are set out as below:		
•••••••••••••••••••••••••••••••••••••••	Year ended	Period ended
	31.03.2011	31.03.2010

31.03. (12 Ma		31.03.2010 (6 Months)
Discount rate 8	8.00%	7.00%
	.00%	10.00%
	.50%	4.50%
		₹ /Lac
Expected contribution to the fund over next one year	55.85	24.23

The estimates of future salary increase, considered in actuarial valuation, take account of inflation, seniority, promotions and other relevant factors such as supply and demand in the employment market.

The Company evaluates these assumptions annually based on its long-term plans of growth and industry standards.

The discount rate is based on prevailing market yields of Indian government bonds, as at the balance sheet date, consistent with the currency and estimated term of the post employment benefit obligations.

The expected rate of return on plan assets is based on the expectation of the average long term rate of return expected on investments of the fund during the estimated term of the obligations.

The Company adopted AS-15 (Revised) from April 1, 2007 and has accordingly given the following disclosure prospectively from this date:

Defined benefit gratuity plans				₹ /Lac
	Year ended 31.03.2011	Period ended 31.03.2010 (6 Months)	Period ended 30.09.2009 (18 Months)	Year ended 31.03.2008
Defined benefit obligation	349.17	295.09	289.19	258.56
Plan assets	293.32	270.86	240.92	206.14
Surplus / (deficit)	(55.85)	(24.23)	(48.28)	(52.42)
Experience adjustments on plan liabilities	(15.42)	(12.82)	21.77	_
Experience adjustments on plan assets	(9.66)	(1.03)	(0.19)	



18) Earnings per share

Basic earning per share is computed by dividing the net profit or loss for the year available to equity shareholders by the weighted average number of equity shares outstanding during the year. Diluted earnings per share is computed by dividing the net profit or loss for the year by the weighted average number of equity shares in issue, adjusted for the effect of all dilutive potential equity shares that were outstanding during the year. Dilutive potential equity shares are weighted for the period they were outstanding and are deemed converted as of beginning of the year, unless they have been issued at a later date.

	ic and diluted earnings per share: 2010-2011		2009-2010		
		Basic	Diluted	Basic	Diluted
Numerator	•••••		•••••••••	• •••••	•••••••••••••••••••
Net income / (loss) for the year	•••••	1286.67	1286.67	349.77	349.77
Less: Dividend on Cumulative Preference Shares		209.23	209.23	91.44	91.44
Add: Interest (net of tax)		_	1026.67	_	349.67
Net earnings / (loss) for per share calculation		1077.44	2104.11	258.33	608.00
Denominator			•••••	•	
Weighted average number of equity shares		4,15,08,000	4,15,08,000	3,72,75,857	3,72,75,857
Dilutive potential equity shares		-	22,02,69,915	-	17,99,89,783
Total average equivalent shares		4,15,08,000	26,17,77,915	3,72,75,857	21,72,65,640
Net earnings / (loss) per share	Rupees	2.60	0.80	0.69	0.28
Nominal value per share	Rupees	10	10	10	10

Potential equity options exist in the form of right of CDR lenders to convert 20% of their debt outstanding beyond seven years from the date of CDR Letter into equity capital, more fully explained in Note 5 of this schedule. Potential options may also arise in the event of default in payment due on loan funds.

19) Related Party Disclosure

Following information regarding related parties has been determined on the basis of criteria specified in AS-18 "Related Party Disclosures".

a) Related parties

- i) Key management personnel
 - Mr. Ravi Jhunjhunwala, Chairman
 - Mr. Shekhar Agarwal, Managing Director
- ii) Relatives of key management personnel
 - Mrs. Shashi Agarwal
 - Mr. Shantanu Agarwal
 - Shekhar Agarwal (HUF)
- iii) Enterprises over which any person described in (i) & (ii) above is able to exercise significant influence
 - RSWM Limited
 - HEG Limited
 - BMD Private Limited
 - Agarwal Trademart Private Limited
 - Mayur Knits Private Limited
 - Ultramarine Impex Private Limited
 - Apeksha Vyapar Private Limited
 - Indo Canadian Consultancy Services Limited
 - BSL Limited
 - Bhilwara Spinners Limited
 - Cheslind Textiles Limited
 - Pawanputra Trading Private Limited
 - Sita Nirman Private Limited

Fransactions with related parties:		₹/
	2010-11 (12 months)	2009- (6 month
i) For the parties referred to in item (i) above		
Sitting fees paid to		
– Mr. Ravi Jhunjhunwala, Chairman	0.80	0.4
Remuneration paid to		
– Mr. Shekhar Agarwal, Managing Director (Note 14 of this schedule)	48.88	23.
Consideration for assignment of key man insurance policy to		
– Mr. Shekhar Agarwal, Managing Director	226.80	
ii) For the parties referred to in item (ii) above		
Rent paid to		
– Mrs. Shashi Agarwal	2.25	1.
– Mr. Shantanu Agarwal	2.25	1.
– Shekhar Agarwal (HUF)	1.50	0.
3%CRPS allotted to		
– Mr. Shantanu Agarwal	-	125.
Share application money received and refunded		
– Mr. Shantanu Agarwal	35.00	
iii) For the parties referred to in item (iii) above		
Sales (as a proportion to turnover)		
– RSWM Limited	1.03%	1.44
– BSL Limited	0%	(
 Indo Canadian Consultancy Services Limited 	-	(
Purchase of materials (as a proportion to materials consumed)		
– RSWM Limited	2.08%	1.09
– BSL Limited	0.01%	0.0
 Cheslind Textiles Limited 	0.07%	
Sale of cotton to		
 RSWM Limited 	-	66
Outstanding 'Due from'		
 RSWM Limited 	-	6
 Indo Canadian Consultancy Services Limited 	-	0
– BSL Limited	-	0
– HEG Limited	3.92	3
Outstanding 'Due to'		
– RSWM Limited	37.21	
 Ultramarine Impex Private Limited 	2.27	2
 Apeksha Vyapar Private Limited 	3.71	3.
 Agarwal Trademart Private Limited 	55.59	60.
 Mayur Knits Private Limited 	-	5
– BSL Limited	3.34	
Investment - Provision for diminution in value		
 Bhilwara Spinners Limited 	-	(2
Investment sold		
 Bhilwara Spinners Limited 	_	13.



		₹ /La
	2010-11 (12 months)	2009-10 (6 months)
Rent paid		
- RSWM Limited	55.04	29.25
Job charges paid		
- RSWM Limited	22.21	-
Reimbursement of expenses paid		
 RSWM Limited 	111.54	33.62
 BMD Private Limited 	0.28	0.85
 HEG Limited 	0.06	12.96
Interest paid		
 RSWM Limited 	0.37	0.30
 Ultramarine Impex Private Limited 	-	1.68
 Apeksha Vyapar Private Limited 	-	3.16
Consultancy charges paid		
 Indo Canadian Consultancy Services Limited 	-	1.65
Reimbursement of expenses recovered		
 RSWM Limited 	7.85	0.22
 BMD Private Limited 	0.05	0.29
Equity shares allotted to		
 Agarwal Trademart Private Limited 	-	1975.00
3%CRPS allotted to		
 Ultramarine Impex Private Limited 	-	200.00
 Apeksha Vyapar Private Limited 	-	475.00
 Pawanputra Trading Private Limited 	200.00	-
 Sita Nirman Private Limited 	200.00	-
Share application money received and refunded		
 Agarwal Trademart Private Limited 	45.00	_

20) Segment information

The Company is currently organized into three business operating segments: Yarn, Fabric and Textile Made-ups. The Company's business segments offer different products and require different technology and marketing strategies.

Yarn includes bought out yarn as well as production of cotton yarn over a wide range of counts, which besides being sold, is also used for further value addition in fabric. It also includes surplus captive & standby power. Fabric includes both bought out fabric as well as the value added activities relating to knitting, dyeing and processing. Textile Made-ups, comprise of made-ups made for renowned international brands.

The accounting principles used in preparation of the financial statements are consistently applied to record revenue and expenditure in individual segments and are as set out in the note on significant accounting policies.

Transfer prices for inter segment revenues are generally set on an arm's length basis and are eliminated in consolidation.

Revenue and direct expenses in relation to segments are categorized based on items that are individually identifiable or allocable on a reasonable basis to that segment. Revenue and expenses, besides financial costs and taxes that are not allocated to operating segments, are included under "inter segment & un-allocated items".

Assets and liabilities represent assets (both tangible and intangible) employed in operations and liabilities owed to third parties that are individually identifiable or allocable on a reasonable basis to that segment. Assets and liabilities excluded from allocation to operating segments, are included under "inter segment & un-allocated items".

Segment assets employed in the Company's various business segments are all located in India. Capital expenditure includes expenditure incurred during the period on acquisition of segment fixed assets.

Geographical revenues are segregated based on location of the customer who is invoiced. North America comprises the United States of America, Canada and Mexico; Europe includes continental Europe (both the east and west), Ireland and the United Kingdom; Africa includes Mauritius; Asian continent has been segregated into the Middle East & Gulf countries while the rest of Asia, other than India has been covered under Far East & South East Asia; Rest of the World comprises all other places except those mentioned above and India.

	Yarn*	Fabric	Textile Made-ups	Inter Segment and unallocated Items	Consolidated Tota
	•••••••	••••••			
External	32,582	12,301	6,028	_	50,91
	(12,372)	(4,932)	(2,658)	(-)	(19,962
Inter segment	11,889	2,910	-	(-)14,799	•••••••
	(3,381)	(1,174)	(—)	(- 4,555)	(–
Total revenue	44,470	15,211	6,028	(-)14,799	50,91
	(15,753)	(6,106)	(2,658)	(- 4,555)	(19,962
Segment result (Continuing)	3,594	668	(-) 617	-	3,64
	(1,339)	(303)	(- 174)	(—)	(1,468
Segment result (Discontinuing)	-	-	-	(-) 31	(-) 3
	(—)	(—)	(—)	(8)	(8
Other income				1	
		·····		(3)	(3
Unallocated expense				(-) 143	(-) 14
		·····		(- 42)	(- 42
Financial costs				(-) 2,185	(-) 2,18
	······	·····		(- 1,078)	(- 1,078
Taxes				- (- 9)	(-
Net profit	3,594	668	(-) 617	(-) 2,358	1,28
-	(1,339)	(303)	(- 174)	(- 1,118)	(35
Assets	32,982	4,968	1,763	1,683	41,39
	(25,838)	(4,533)	(3,813)	(1,504)	(35,68
Liabilities	6,194	1,310	534	495	8,53
	(3,449)	(1,079)	(788)	(267)	(5,58)
Capital employed	26,788	3,658	1,229	1,188	32,86
	(22,389)	(3,424)	(3,025)	(1,237)	(30,10
Capital expenditure	180	502	31	-	71
	(95)	(31)	(17)	(-)	(143
Non cash expense		·····			
Depreciation & Amortisation	1,328	495	95	13	193
	(675)	(245)	(56)	(3)	(979
Impairment	-	-	335	67	40
	(–)	(—)	(—)	(-)	(-
Other non cash expense	3	-	-	-	
	(5)	(-)	(-)	(-)	(!

				₹/Lac
Geographic Segments	Yarn*	Fabric	Textile Made-ups	Total
North America	88	59	578	725
	(15)	(33)	(534)	(582)
Europe	2,667	29	2,842	5,538
	(1,012)	(28)	(873)	(1,913)
Gulf & Middle East	388	_	1,199	1,587
	(136)	_	(810)	(946)



₹/Lac

				₹/Lac
Geographic Segments	Yarn*	Fabric	Textile Made-ups	Total
Far East & South East Asia	14,854	6,807	421	22,082
	(4,660)	(2,653)	(121)	(7,434)
Africa	3,556	222	_	3,778
	(1,805)	(35)	(_)	(1,840)
Rest of the World	461	119	_	580
	(337)	(–)	(_)	(337)
India*	10,568	5,065	988	16,621
	(4,407)	(2,183)	(320)	(6,910)
Total	32,582	12,301	6,028	50,911
	(12,372)	(4,932)	(2,658)	(19,962)

* Includes surplus captive & standby power

21) Additional information pursuant to Schedule VI to the Companies Act, 1956.

a) Installed Capacity *

	Unit	Current Year	Previous Period
Spindles	Nos.	75600	75600
Knitted Fabric	MT/Annum	5400	5000
Processed Fabric	MT/Annum	5229	5229
Dyed Yarn	MT/Annum	1000	1000
Readymade Garments	Lac Pcs. /Annum	48	48

* As certified by the Management. Since the Company's installations can technically be considered as multi-purpose plants, their capacity is variable in line with process improvements and the product mix adopted from time to time. The figures given in relation to installed capacities, are therefore, approximate and refer to an assumed product mix.

b) Production, Turnover & Stocks

	Opening Stocks			Production [%] / Purchases C		Captive Tu Consumption				ng :k	
	Unit	Qty.	Value	Qty.		Value	Qty.	Qty.	Value	Qty.	Value
Yarn *	MT	237.431 (242.955)		18,590.468 (9,522.382)	@ @	- (–)	5,253.510 (2,700.438)	13,070.943 (6,827.468)	26,484.53 (9,440.44)	503.446 (237.431)	857.10 (324.94)
Dyed Yarn	MT	41.620 (48.527)	78.50 (79.90)	1,536.580 (721.699)	•	- (–)	743.702 (362.851)	800.244 (365.755)	2,270.78 (772.24)	34.254 (41.620)	88.36 (78.50)
Knitted Fabric	MT	106.002 (153.117)	183.88 (195.52)	4,487.439 (2,285.802)	# #	- (–)	4,356.944 (2,274.964)	79.705 (57.953)	73.54 (76.55)	156.792 (106.002)	344.14 (183.88)
Processed Fabric	MT	131.606 (131.791)	331.19 (279.11)	4,245.753 (2,093.046)	^	- (–)	988.044 (507.351)	3,295.974 (1,585.880)	11,800.05 (4,704.94)	93.341 (131.606)	264.48 (331.19)
Garments/ Made-ups	Lac Pcs	4.268 (4.417)	393.25 (432.38)	36.629 (17.991)	•••••	- (–)	- (-)	39.358 (18.140)	5,534.08 (2,446.56)	1.539 (4.268)	84.43 (393.25)
Cotton/Other Waste	MT	156.426 (155.673)	64.57 (66.25)	7,432.006 (3,636.537)	•••••	- (-)	- (-)	7,411.681 (3,635.784)	3,516.15 (1,511.52)	176.751 (156.426)	142.62 (64.57)

* Includes surplus captive & standby power

	Unit	2010-2011	2009-2010
Notes :			
Includes outside production/purchases	MT	2,028.675	1,070.397
\$ Includes outside production/purchases	MT	420.005	173.538
# Includes outside production/purchases	MT	1,437.877	937.774
 Includes outside processing/purchases 	MT	253.759	49.704

* Production excludes quantities produced for third parties under contract with the Company

			2010-20	011	2009-20	10
		Unit	Qty	Value ₹ / Lac	Qty	Value ₹ / Lac
Raw	Material Consumed					
Cotto	on	MT	24,024.989	24,469.22	11,898.533	8,518.34
Visco	ose	MT	28.404	51.97	12.969	18.58
Yarn) purchased	MT	1,398.025	3,662.10	612.377	1,323.14
Fabri	ics purchased	MT	186.136	533.87	123.777	222.46
				28,717.16		10,082.52
Valu	e of Imports calculated on CIF basis in resp	ect of :				
Raw	Materials			429.57		262.36
Store	es & Spares (including Dyes, Chemicals & En	nbellishments)		468.59		274.45
Capi	ital Goods			485.66		17.82
Expe	enditure in Foreign Currency					
Trave	elling			52.26		25.14
Com	nmission and others		•••••	381.84		95.83
Earn	ings in Foreign Currency					
FOB	value of Exports	••••••	•••••••••••••••••••	33,868.69	•••••••••••••••••	12,858.95
Othe	ers (Freight, Insurance, Claims etc.)		••••••	423.68	•••••	218.17
			2010-20)11	2009-20	10
			Value ₹ / Lac	%	Value ₹ / Lac	%
Deta	ails of imported and indigenous Raw Materia	al & Stores consumed	1	•••••	••••••	
Raw	Material		••••••	•	•	
– Im	ported		495.79	1.73	499.04	4.95
– Inc	digenous		28,221.36	98.27	9,583.46	95.05
Store	es & Spares (including Dyes, Chemicals & En	nbellishments)				
– Im	ported		215.15	7.43	193.75	14.89

22 a) Figures in brackets, wherever given, are in respect of previous period.

b) Figures for the previous period are of six months ended 31st March, 2010 and hence are not strictly comparable with those of current year.

c) Previous period's figures have been regrouped and recast wherever considered necessary.

The Schedules referred to in Balance Sheet and Profit & Loss Account form an integral part of the accounts.

Signed for identification Schedule 1 to 15

– Indigenous

For Doogar & Associates Chartered Accountants Firm Registration No. 000561N

Mukesh Goyal Partner Membership No.081810

Noida (U.P.) 26th April, 2011 For Ashim & Associates Chartered Accountants Firm Registration No.006064N

Ashim Agarwal Partner Membership No. 084968 **Ravi Jhunjhunwala** Chairman DIN : 00060972

2,679.64

P.S. Puri Chief Financial Officer Shekhar Agarwal Managing Director DIN: 00066113

85.11

1,107.14

92.57



SCHEDULE - VI

PART - IV

BALANCE SHEET ABSTRACT & COMPANY'S GENERAL BUSINESS PROFILE

I.	Registration Details			
	Registration No. 0 0 0	0 0 8 2 5 5	State Code	1 0
	Balance Sheet Date 3	0 3 2 0 1 1		
II.	Capital Raised during the year (Amo	unt in Rupees Thousands)		
	Public Issue	N I L	Right Issue	N I L
	Bonus Issue	N I L	Private Placement	4 0 0
III.	Position of Mobilisation and Deploy	ment of Funds (Amount in R	upees Thousands)	
	Total Liabilities	4 0 8 8 2 1 9	Total Assets	4 0 8 8 2 1 9
	Sources of Funds		Application of Funds	
	Paid-up Capital	7 2 3 6 2 0	Net Fixed Assets	2 1 3 4 3 4 9
	Reserves & Surplus	4 7 1 3 5 4	Investments	3 0 2
	Secured Loans	2 8 9 3 2 4 5	Net Current Assets	1 1 4 1 3 3 1
	Unsecured Loans	N I L	Miscellaneous Expenditure	1 0 2 2
	Deferred Tax Liability	N I L	Accumulated Losses	8 0 0 9 7 9
			Deferred Tax Assets	N I L
IV.	Performance of Company (Amount i	n Rupees Thousands)		
	Turnover	5 0 9 4 1 5 2	Total Expenditure	5 1 1 5 3 5 4
	+/- Profit/Loss before tax	+ 1 2 8 6 6 7	+/- Profit/Loss after tax	+ 1 2 8 6 6 7
	Earning per share (in ₹)	2.60	Dividend Rate (%)	0.00
v.	Generic Names of Three Principal P	roducts / Services of the Con	npany (As per monetary terms)	
	Item Code No. (ITC Code)		Product Description	
	5 2 . 0 0	C O T T O N C	O M B E D H O S I E	R Y Y A R N
	Item Code No. (ITC Code)		Product Description	
	60.00	C O T T O N K	N I T T E D F A B R	IC
	Item Code No. (ITC Code)		Product Description	
	6 1 . 0 0	C O T T O N K	N I T T E D G A R M	E N T

Ravi Jhunjhunwala Chairman DIN : 00060972 Shekhar Agarwal Managing Director DIN: 00066113

P.S. Puri Chief Financial Officer

CASH FLOW STATEMENT FOR THE PERIOD ENDED 31ST MARCH, 2011

			••••••	₹/Lac
		Year Ended 31.03.2011	F	Period Ended 31.03.2010
		(12 months)		(6 months)
A. CASH FLOW FROM OPERATING ACTIVITIES	••••••••••••••••••••••••••••••	••••••	•••••	••••••••••
Net Profit / (Loss) before tax		1,286.67		358.92
Adjustments for:		•••••••••••••••••••••••••••••••••••••••	•••••••••••••••••••••••••••••••••••••••	
Depreciation & amortisation		1,931.03	······	978.73
Impairment loss		402.44	•••••••••••••••••••••••••••••••••••••••	-
Dividend received		(1.21)		-
Financial Charges		2,178.74	•••••••••••••••••••••••••••••••••••••••	1,074.50
Diminution in value of investments		-	······	(2.86)
(Profit)/Loss on sale of Fixed Assets (Net)		17.94	•••••••••••••••••••••••••••••••••••••••	(29.92)
Provision for doubtful debts		11.70	••••••	84.07
Miscellaneous Expenditure written off	•••••••	3.41	••••••••••••••••••••••••••••••••••••	5.35
Operating profit before working capital changes		5,830.72		2,468.79
Adjustments for:		•••••••••••••••••••••••••••••••••••••••	•••••••••••••••••••••••••••••••••••••••	
Trade Receivables		(2,549.41)	••••••	85.38
Inventories		•••••••••••••••••••••••••••••••••••••••	••••••••••••••••••••••••••••••••••••	
Raw material & Packing material	(4,556.92)	••••••	(1,682.64)	
Stock in process	(246.56)	••••	(63.37)	
Finished Goods & Waste	(404.80)	••••••	(74.68)	
Stores, spares & others	156.51	(5,051.77)	(190.07)	(2,010.76)
Loans & Advances		277.58	••••••	(57.79)
Trade Payables	2,826.45	•••••••••••••••••••••••••••••••••••••••	764.57	
Provisions	62.16	2,888.61	(9.19)	755.38
Deferred Revenue Expenditure		-	•••••••••••••••••••••••••••••••••••••••	(0.13)
Cash from operating activities	••••••••••••••••••••••••••••••••	1,395.73	•••••••	1,240.87
Taxes Paid		-	••••••••••	-
Net cash from operating activities		1,395.73	••••••••••••••••	1,240.87
B. CASH FLOW FROM INVESTING ACTIVITIES:		• • • • • • • • • • • • • • • • • • • •	•••••••••••••••	• • • • • • • • • • • • • • • • • • •
Purchase of fixed assets		(811.35)	•••••••••••••••••••••••••••••••••••••••	(135.72)
Sale of fixed assets		30.52	••••••	72.89
Sale of investments		-	••••••	13.50
Interest received		31.40	••••••	13.00
Dividend received		1.21	••••••	-
Dividend Paid (Including Tax)		(91.44)		-
Net Cash used in investing activities		(839.66)	•••••	(36.33)
C. CASH FLOW FROM FINANCING ACTIVITIES:	•••••••••••••••••	••••••	•••••	••••••
Proceeds from increase in share capital	400.00	•••••••••••••••••••••••••••••••••••••••	2,775.00	
Receipts from Term Borrowings	683.62	•••••••••••••••••••••••••••••••••••••••	455.85	
Receipts from Unsecured Loans	_	•••••••••••••••••••••••••••••••••••••••	200.00	



		Year Ended	F	Period Ended
		31.03.2011 (12 months)		31.03.2010 (6 months)
Increase\ (Decrease) in Short Term Bank Borrowings	3,445.20	4,528.82	602.29	4,033.14
Repayment of Term Borrowings	(2,852.00)		(1,835.80)	
Repayment of Unsecured Loans	-	•	(2,575.00)	
Interest Cost	(2,272.12)	(5,124.12)	(1,150.92)	(5,561.72)
Net Cash from financing activities		(595.30)		(1,528.58)
Net increase in Cash and Cash equivalents		(39.23)		(324.04)
Opening Cash and Cash equivalents		291.18		615.22
Closing Cash and Cash equivalents		251.95		291.18
lotes				
. Cash and cash equivalents consist of cash on hand and demand de	posits with bank	••••	••••••	
•	poola man bann			
2. Cash and cash equivalents included in the cash flow statement cor	•	s:		
· · · · · · · · · · · · · · · · · · ·	•	s: 29.20		25.98
2. Cash and cash equivalents included in the cash flow statement cor	•	•••••		
 Cash and cash equivalents included in the cash flow statement cor Cash, Cheques & Stamps in hand 	•	29.20		396.51
 Cash and cash equivalents included in the cash flow statement cor Cash, Cheques & Stamps in hand Balances with bank 	•	29.20 297.79		396.51 0.01
 2. Cash and cash equivalents included in the cash flow statement cor Cash, Cheques & Stamps in hand Balances with bank Post Office Saving Account 	•	29.20 297.79 0.01	65.01	25.98 396.51 0.01 422.50
 2. Cash and cash equivalents included in the cash flow statement cor Cash, Cheques & Stamps in hand Balances with bank Post Office Saving Account As per the Balance Sheet 	nprise of the following amount	29.20 297.79 0.01	65.01 61.30	396.51 0.01
 2. Cash and cash equivalents included in the cash flow statement cor Cash, Cheques & Stamps in hand Balances with bank Post Office Saving Account As per the Balance Sheet Less: Deposits under lien 	nprise of the following amount 65.01	29.20 297.79 0.01	•••••	396.51 0.01
 2. Cash and cash equivalents included in the cash flow statement cor Cash, Cheques & Stamps in hand Balances with bank Post Office Saving Account As per the Balance Sheet Less: Deposits under lien Margin Money Account 	nprise of the following amount 65.01 8.78	29.20 297.79 0.01	61.30	396.51 0.01

	Continuing Operations		Discontinuing Operations		Tota	al
	2010-11	2009-10	2010-11	2009-10	2010-11	2009-10
Net cash from / (used in) operating activities	1,276.97	1,228.75	118.86	12.12	1,395.73	1,240.87
Net cash from / (used in) investing activities	(845.56)	(36.47)	5.90	0.14	(839.66)	(36.33)
Net cash from / (used in) financing activities	(595.30)	(1,528.58)	-	-	(595.30)	(1,528.58)
	•••••••••••••••••••••••••••••••••••••••		•••••••••••••••••••••••••••••••••••••••	•••••••••••••••••••••••••••••••••••••••	••••••••	•••••••

4. Previous period's figures have been rearranged wherever necessary

As per our report of even date

For Doogar & Associates Chartered Accountants Firm Registration No. 000561N

Mukesh Goyal Partner Membership No.081810

Noida (U.P.) 26th April, 2011 For Ashim & Associates Chartered Accountants Firm Registration No.006064N

Ashim Agarwal Partner Membership No. 084968 **Ravi Jhunjhunwala** Chairman DIN : 00060972

Chief Financial Officer

P.S. Puri

Shekhar Agarwal Managing Director DIN: 00066113

FINANCIAL INDICATORS

₹/Lac

2010-11	2009-10 (6 months)	2008-2009 (18 months)	2007-2008	2006-2007	DESCRIPTION	s. no.
50,910.93	19,962.05	51,862.61	31,890.82	28,991.88	Net Turnover	1.
6,070.31	2,589.62	2,943.36	569.26	(286.00)	PBIDT	2.
					Interest	3.
1,503.39	783.14	2,132.08	1,186.18	728.55	– Long Term	
946.78	468.83	1,832.56	1,022.19	969.48	– Short Term	
2,450.17	1,251.97	3,964.64	2,208.37	1,698.03	– Total	
2,333.47	978.73	3,125.42	2,648.93	1,701.70	Depreciation	4.
1,286.67	358.92	(4,146.70)	(4,288.04)	(3,685.73)	РВТ	5.
-	9.14	40.22	203.57	(1,235.14)	Provision for Income Tax	6.
1,286.67	349.78	(4,186.92)	(4,491.61)	(2,450.59)	РАТ	7.
2.60	0.69	(19.24)	(20.64)	(11.26)	EPS (Weighted Avg.)	8.
4,150.80	4,150.80	2,175.80	2,175.80	2,175.80	Equity Capital	9.
3,085.40	2,685.40	1,885.40	-	-	Preference Capital	10.
					Return on Net Worth (%)	11.
32.74	14.28	(302.23)	(262.25)	(39.57)	(PAT/Net Worth)	
2.48	2.06	0.73	0.17	0.56	Interest Cover (PBIDT-Tax) / Interest	12.
5.25	9.32	17.79	13.62	3.54	Debt - Equity	13.
2.53	1.75	(8.07)	(14.08)	(8.45)	Return on Sales	14.
32,862.18	30,104.51	30,264.93	32,130.42	35,998.19	Total Capital Employed	1.
3,929.73	2,448.88	1,385.33	1,712.71	6,192.64	Net Worth	2.
28,932.45	27,655.63	28,879.60	30,418.00	29,805.54	Total Debt	3.
20,650.16	22,818.54	24,644.80	23,323.00	21,939.98	Term Debt	4.
45,175.42	44,704.42	44,800.81	46,215.00	42,756.34	Gross Fixed Assets	5.



YEAR	Grey YARN MT	Dyed YARN MT	FABRIC MT	PROCESSED FABRIC MT	GARMENT LAC PCS
PRODUCTION					
2005-2006	11786.826	164.151	2849.389	2951.374	67.622
2006-2007	11747.810	656.562	3041.150	2858.950	60.520
2007-2008	14817.600	930.323	2451.690	2753.470	53.510
2008-2009 (18 months)	23010.466	1471.154	3686.699	4565.858	52.008
2009-2010 (6 months)	8451.985	548.161	1348.028	2043.342	17.991
2010-2011	16561.793	1116.575	3049.562	3991.994	36.629
SALES					
2005-2006	9263.748	45.094	82.757	961.814	64.251
2006-2007	9688.770	346.596	147.590	1662.370	60.520
2007-2008	12030.620	632.473	161.040	1450.720	57.020
2008-2009 (18 months)	18384.479	985.689	158.056	3439.541	53.608
2009-2010 (6 months)	6827.468	365.755	57.953	1585.880	18.140
2010-2011	13070.943	800.244	79.705	3295.974	39.358

QUANTITATIVE DATA

FINANCIAL STATISTICS CAPITAL ACCOUNT

₹/Lac

YEAR	CAPITAL	RESERVES	NET-WORTH
2005-2006	2175.80	6497.10	8620.16
2006-2007	2175.80	4046.51	6192.64
2007-2008	2175.80	(445.10)	1712.71
2008-2009	6036.20	(4632.02)	1385.33
2009-2010	6836.20	(4373.69)	2448.88
2010-2011	7,236.20	(3,296.25)	3,929.73

REVENUE ACCOUNT

₹/Lac

2010-2011	50,910.93	36,034.90	593.09	14,282.94	6,070.31	2,450.17	2,333.47	1,286.67	-	1,286.67
2009-2010 (6 months)	19,962.05	13,200.65	278.73	6,482.67	2,589.62	1,251.97	978.73	358.92	9.14	349.78
2008-2009 (18 months)	51,862.61	34,532.19	708.74	16,621.68	2,943.36	3,964.64	3,125.42	(4,146.70)	40.22	(4,186.92)
2007-2008	31,890.82	16,976.71	502.25	14,411.86	569.26	2,208.37	2,648.93	(4,288.04)	203.57	(4,491.61)
2006-2007	28,991.88	15,109.49	525.21	13,357.18	(286.00)	1,698.03	1,701.70	(3,685.73)	(1,235.14)	(2,450.59)
2005-2006	24,522.88	12,452.24	451.59	11,619.05	2,630.52	1,209.02	1,646.24	(224.74)	(274.18)	49.44
		RAW MATERIAL	PACKING COST	VALUE Added						
YEAR	NET SALES	OP	ERATING CO	DST	PBIDT	INTEREST	DEPRECIATION	PBT	TAX	PAT

CERTIFICATE OF COMPLIANCE FROM AUDITORS AS STIPULATED UNDER CLAUSE 49 OF THE LISTING AGREEMENT

To the Members of Maral Overseas Limited

We have examined the compliance of conditions of Corporate Governance by Maral Overseas Limited, for the year ended on 31st March, 2011, as stipulated in clause 49 of the Listing Agreement of the said Company with Stock Exchanges.

The compliance of conditions of Corporate Governance is the responsibility of the Management. Our examination was carried out in accordance with the Guidance Note on Certification of Corporate Governance (as stipulated in Clause 49 of the listing Agreement), issued by the Institute of Chartered Accountant of India and was limited to review of procedures and implementation thereof, adopted by the Company for ensuring the compliance of the conditions of the Corporate Governance. It is neither an audit nor an expression of opinion on the financial statements of the Company.

In our opinion and to the best of our information and according to the explanations given to us, we certify that the Company has complied with the conditions of Corporate Governance as stipulated in the above mentioned Listing Agreement.

We state that such compliance is neither as assurance as to the future viability of the Company nor the efficiency or effectiveness with which the management has conducted the affair of the Company.

For Doogar & Associates Chartered Accountants Firm Registration No. 000561N

Mukesh Goyal

Partner Membership No. 081810 For Ashim & Associates Chartered Accountants Firm Registration No. 006064N

> Ashim Agarwal Partner Membership No. 084968

Noida (U.P.) 26th April, 2011

CERTIFICATION BY CHIEF EXECUTIVE OFFICER AND CHIEF FINANCIAL OFFICER OF THE COMPANY.

We, Shekhar Agarwal, Managing Director & Chief Executive Officer and P.S. Puri, Chief Financial Officer, of Maral Overseas Limited, hereby certify to the Board that:

- (a) We have reviewed financial statements and the cash flow statement for the year and that to the best of our knowledge and belief:
 - (i) These statements do not contain any materially untrue statement or omit any material fact or contain statements that might be misleading;
 - (ii) These statements together present a true and fair view of the Company's affairs and are in compliance with existing accounting standards, applicable laws and regulations.
- (b) There are, to the best of our knowledge and belief, no transactions entered into by Maral Overseas Limited during the year which are fraudulent, illegal or violative of the Company's Code of Conduct.
- (c) We are responsible for establishing and maintaining internal controls for financial reporting in Maral Overseas Limited and we have evaluated the effectiveness of the internal control systems of the Company pertaining to financial reporting. We have disclosed to the auditors and the Audit Committee, deficiencies in the design or operation of such internal controls, if any, of which we are aware and the steps we have taken or propose to take to rectify these deficiencies.
- (d) We have indicated to the auditors and the Audit Committee
 - (i) Significant changes in internal control over financial reporting during the year;
 - (ii) Significant changes in accounting policies during the year and the same have been disclosed in the notes to the financial statements; and
 - (iii) Instances of significant fraud of which we have become aware and the involvement therein, if any, of the management or an employee having a significant role in the Company's internal control system over financial reporting.
- (e) We affirm that we have not denied any personnel access to the Audit Committee of the Company (in respect of matters involving alleged misconduct).
- (f) We further declare that all Board members and designated senior management have affirmed compliance with the Code of Conduct for the current year.

Noida (U.P.) 26th April, 2011 Shekhar Agarwal Managing Director & Chief Executive Officer DIN : 00066113 P. S. Puri Chief Financial Officer



NOTICE

NOTICE is hereby given that the Twenty Second Annual General Meeting of the Members of the Company will be held on Thursday, the 22nd September, 2011 at the Registered Office of the Company at Maral Sarovar, V. & P. O. Khalbujurg, Tehsil Kasrawad, Distt. Khargone, Madhya Pradesh – 451 660 at 11:00 A.M. to transact the following businesses:

ORDINARY BUSINESS

- To receive, consider and adopt the Audited Balance Sheet as at 31st March, 2011 and Profit & Loss Account for the year ended on that date alongwith the Reports of Directors and Auditors thereon.
- 2. To declare the Dividend on Cumulative Redeemable Preference Shares.
- 3. To appoint a Director in place of Shri Ravi Jhunjhunwala who retires by rotation and being eligible, offers himself for reappointment.
- 4. To appoint a Director in place of Shri P. S. Dasgupta who retires by rotation and being eligible, offers himself for reappointment.
- 5. To appoint Auditors and to fix their remuneration.

SPECIAL BUSINESS

6 To consider and if deem fit to pass with or without modifications, the following resolutions as a **SPECIAL RESOLUTION:**

"RESOLVED THAT pursuant to Section 31 and other applicable provisions, if any, of the Companies Act, 1956, the Articles of Association of the Company be and are hereby altered in the manner set out below:

The existing Article 154 be substituted as under:

The Company shall comply with the provisions of Section 53, 171, 172 and 190 of the Act as to the service of notices and documents to any member of the Company, either by post or through electronic mode or by personal delivery."

7. To consider and if thought fit, to pass, with or without modifications, the following resolution as an **ORDINARY RESOLUTION**:

"RESOLVED THAT the consent of the members of the Company be and is hereby accorded to the Board of Directors of the Company in terms of Section 293(1)(a) and other applicable provisions, if any, of the Companies Act, 1956, to the creation of Second Charge subject to the First Charge of the Term Lenders on all the immovable and movable properties of the Company, wheresoever situated, present and future, and the whole of the undertaking of the Company except the asset relating to erstwhile Jammu unit of the Company and/or conferring power to enter upon and take possession of the assets of the Company in certain events to or in favour of the Consortium Banks led by Bank of Baroda and for granting to the Company Working Capital Facilities to the extent of ₹ 156.50 Crores or to any enhancements in the limits in future from time to time."

> By order of the Board For Maral Overseas Limited

Place : Noida (U.P.)	Vikas Prakash
Date : 3 rd August, 2011.	Company Secretary

NOTES:

1. A MEMBER ENTITLED TO ATTEND AND VOTE AT THE MEETING IS ENTITLED TO APPOINT A PROXY TO ATTEND AND VOTE INSTEAD OF HIMSELF/HERSELF AND THE PROXY NEED NOT BE A MEMBER OF THE COMPANY. PROXIES IN ORDER TO BE EFFECTIVE, MUST BE RECEIVED BY THE COMPANY NOT LESS THAN FORTY EIGHT HOURS BEFORE THE MEETING.

- The relevant Explanatory Statement pursuant to the section 173(2) of the Companies Act, 1956, in respect of business under item no. 6 & 7, and relevant details in respect of item No.(s) 3 & 4 pursuant to Clause 49 of the Listing Agreement are annexed hereto.
- 3. The Register of Members and Share Transfer Books of the Company will remain closed from Friday, 16th September, 2011 to Thursday, 22nd September, 2011 (both days inclusive).
- 4. Members are requested to:
 - (i) Quote their folio number in all correspondence with the Company.
 - (ii) Notify immediately to the Company all changes with respect to their bank details, mandate, nomination, Power of Attorney and Change of Address. Members holding shares in electronic form should send their requests regarding the same to their respective Depository Participants.
- 5. Members who are holding Company's shares in electronic form are required to bring details of their Depository Account such as Client ID and DP ID Numbers for identification.
- 6. Members seeking any information/clarification with regard to accounts and audit are requested to write to the Company in advance and their queries should reach the Registered Office of the Company at least seven days prior to the date of meeting, so as to enable the Management to keep the information/clarification ready.
- 7. Members may please note that the unclaimed dividends for the financial years 1994-95 to 2000-02 have already been transferred to the Investor Education and Protection Fund. Further, No claims for dividends can be made for these years.
- 8. Members holding shares in physical form are requested to furnish their email ID through e-mail at maral.investor@lnjb.com and/or send letter to us quoting their Folio No. and e-mail ID for sending necessary communication/information in future. Members holding shares in demat form may get their email ID updated with their respective Depository Participants. The Annual Report of the Company will also be available on the website of the Company, www.maraloverseas.com. Documents in physical form shall be sent to members upon request.

By order of the Board For Maral Overseas Limited

Place : Noida (U.P.)	Vikas Prakash
Date : 3 rd August, 2011.	Company Secretary

ANNEXURES TO NOTICE

EXPLANATORY STATEMENT PURSUANT TO SECTION 173(2) OF THE COMPANIES ACT, 1956.

Item No. 6

As the members are aware that Ministry of Corporate Affairs has vide its Circular No. 17/2011 dated 21.04.2011 and Circular No. 18/2011 dated 29.04.2011 introduced "Green Initiatives in the Corporate Governance" by allowing service of notice / documents by a company to its shareholders through electronic mode.

Your Company has always initiated and supported environmental friendly practices. The Company proposes to amend its Articles of Association in line with the aforesaid circulars i.e. to enable the service of documents to the members by the Company also through electronic mode.

Your Directors recommend the resolution as special resolution for your approval.

None of the Directors is concerned or interested in the resolution.

Item No. 7

The Company is availing working capital facilities from the consortium of banks led by Bank of Baroda to the extent of ₹ 156.50 crores. The terms and conditions of the availment of the working capital limits from Banks stipulate a second charge on all the fixed assets of the Company in favour of the Banks. Accordingly the Company wishes to create a second charge in their favour.

Section 293(1)(a) of the Companies Act, 1956, provides inter-alia that the Board of Directors of the Company shall not, without the consent of members of the Company in general meeting sell, lease or otherwise dispose off the whole of the undertaking of the Company or where the Company owns more than one undertaking of the whole or substantially the whole, of any such undertaking. Since the creation

of second charge by the Company on its fixed assets may be regarded as disposal of Company's properties/undertaking, it is necessary for the Company's members to pass a resolution under Section 293(1)(a) of the Companies Act, 1956.

Copies of sanction letters received from these Banks and copies of relevant documents are open for inspection at the Registered Office of the Company during the office hours on any working day prior to the date of meeting.

Your Directors recommend the resolution for approval.

None of the Directors is concerned or interested in the resolution.

DETAILS OF THE DIRECTORS SEEKING RE-APPOINTMENT IN FORTHCOMING ANNUAL GENERAL MEETING

(In pursuance of Clause 49 of the Listing Agreements)

Independent Director, Non Executive N. A. 30.06.1955 20.10.2003 B.A. Eco (H), LLB, Post Graduate Diploma in Corporate Laws & Labour Law. erience Renowned International Corporate Lawyer and represent a leading Law firm in Delhi. 1. Cummins India Ltd.
30.06.1955 20.10.2003 B.A. Eco (H), LLB, Post Graduate Diploma in Corporate Laws & Labour Law. erience Renowned International Corporate Lawyer and represent a leading Law firm in Delhi.
20.10.2003 B.A. Eco (H), LLB, Post Graduate Diploma in Corporate Laws & Labour Law. erience Renowned International Corporate Lawyer and represent a leading Law firm in Delhi.
B.A. Eco (H), LLB, Post Graduate Diploma in Corporate Laws & Labour Law. erience Renowned International Corporate Lawyer and represent a leading Law firm in Delhi.
Corporate Laws & Labour Law. erience Renowned International Corporate Lawyer and represent a leading Law firm in Delhi.
represent a leading Law firm in Delhi.
1 Cummins India Ltd
 Otis Elevator Co. India Ltd. Timken India Ltd. Tricone Projects India Ltd. Asian Hotel (North) Ltd. Bhilwara Technical Textiles Ltd. Ester Industries Ltd.
Audit Committee-Member
n 1. Timken India LtdChairman 2. Cummins India LtdMember 3. Otis Elevator Co. India LtdMember 4. Tricone Projects India LtdMember 5. Bhilwara Technical Textiles LtdMember
 Bhilwara Technical Textiles Ltd Chairman Cummins India LtdMember Otis Elevator Co. India LtdMember
NIL



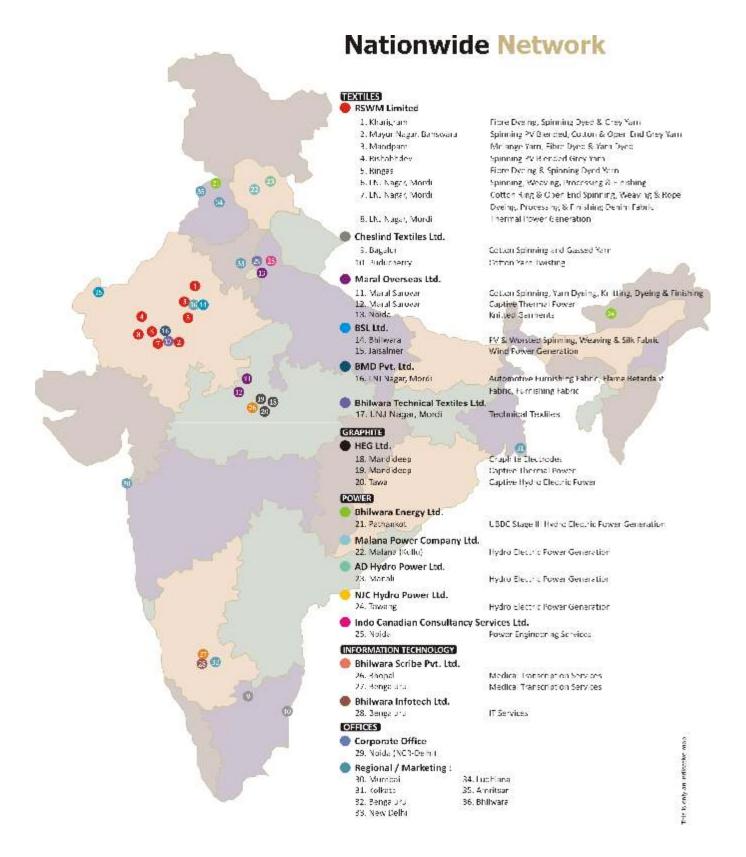
PROXY FORM

مله ۸

l

ATTENDANCE SLIP MARAL OVERSEAS LIMITED Regd. Office : Maral Sarovar, V. & P.O. Khalbujurg, Tehsil Kasrawad, Distt. Khargone, - 451 660, Madhya Please complete this attendance slip and hand it over at the entrance of the meeting hall. DP Id* Folio No. Client Id* No. of Share(s) held Name and address of the Shareholders : I hereby record my presence at the 22 nd Annual General Meeting of the Company held on Thursday, the 22 nd day of Sep A.M. at the Registered Office of the Company at Maral Sarovar, V. & P.O. Khalbujurg, Tehsil Kasrawad, Distt. Khargo * Applicable for investors holding Shares in electronic form.	MARAL O Regd. Office : Maral Sarovar, V. & P.O. Khalbujur	/ERSEAS LIMITED g, Tehsil Kasrawad, Distt. Khargone, - 45	51 660, Madhya Pradesh
I/We		Folio No	
of	·	No. of Share(s) held	
being a member/members of Maral Overseas Ltd., hereby appoint of ditter			
of			
of	member/members of Maral Overseas Ltd., hereby	appoint	
ofas my/our Proxy in my/our absence to attend and vote for mat the 22 nd Annual General Meeting of the Company to be held on Thursday, the 22 nd day of September, 2011 at 1 adjournment thereof. As WITNESS my/our hand/hands this	failing him		
at the 22 nd Annual General Meeting of the Company to be held on Thursday, the 22 nd day of September, 2011 at 1 adjournment thereof. As WITNESS my/our hand/hands this	or failing him		
Signed by the saidAffix Address Affix 15 Paise Revenue Stamp Note : The Proxy must be deposited at the Registered Office of the Company at Maral Sarovar, V. & P.O. Khalbuj Distt. Khargone - 451 660 (M.P.) not less than forty eight hours before the time of holding the meeting. * Applicable for investors holding Shares in electronic form. 	2nd Annual General Meeting of the Company to be he		
Address Affix 15 Paise Revenue Stamp Note : The Proxy must be deposited at the Registered Office of the Company at Maral Sarovar, V. & P.O. Khalbuj Distt. Khargone - 451 660 (M.P.) not less than forty eight hours before the time of holding the meeting. * Applicable for investors holding Shares in electronic form.	JESS my/our hand/hands this	day of	
Address 15 Paise Revenue Stamp Note : The Proxy must be deposited at the Registered Office of the Company at Maral Sarovar, V. & P.O. Khalbuj Distt. Khargone - 451 660 (M.P.) not less than forty eight hours before the time of holding the meeting. * Applicable for investors holding Shares in electronic form.	by the said		
Distt. Khargone - 451 660 (M.P.) not less than forty eight hours before the time of holding the meeting. * Applicable for investors holding Shares in electronic form. ATTENDANCE SLIP MARAL OVERSEAS LIMITED Regd. Office : Maral Sarovar, V. & P.O. Khalbujurg, Tehsil Kasrawad, Distt. Khargone, - 451 660, Madhya Please complete this attendance slip and hand it over at the entrance of the meeting hall. DP Id*		15 Paise Revenue	
ATTENDANCE SLIP MARAL OVERSEAS LIMITED Regd. Office : Maral Sarovar, V. & P.O. Khalbujurg, Tehsil Kasrawad, Distt. Khargone, - 451 660, Madhya Please complete this attendance slip and hand it over at the entrance of the meeting hall. DP Id* Folio No. Client Id* No. of Share(s) held Name and address of the Shareholders : I hereby record my presence at the 22 nd Annual General Meeting of the Company held on Thursday, the 22 nd day of Sep A.M. at the Registered Office of the Company at Maral Sarovar, V. & P.O. Khalbujurg, Tehsil Kasrawad, Distt. Khargot * Applicable for investors holding Shares in electronic form.	Distt. Khargone - 451 660 (M.P.) not less than forty eig applicable for investors holding Shares in electronic fo	ht hours before the time of holding the m m.	neeting.
Image: Contract of the state of the sta	0		
DP Id* Folio No Client Id* No. of Share(s) held Name and address of the Shareholders : I hereby record my presence at the 22 nd Annual General Meeting of the Company held on Thursday, the 22 nd day of Sep A.M. at the Registered Office of the Company at Maral Sarovar, V. & P.O. Khalbujurg, Tehsil Kasrawad, Distt. Khargo * Applicable for investors holding Shares in electronic form.	MARAL O Regd. Office : Maral Sarovar, V. & P.O. Khalbujur	/ERSEAS LIMITED g, Tehsil Kasrawad, Distt. Khargone, - 45	51 660, Madhya Pradesh
Client Id* No. of Share(s) held Name and address of the Shareholders : I hereby record my presence at the 22 nd Annual General Meeting of the Company held on Thursday, the 22 nd day of Sep A.M. at the Registered Office of the Company at Maral Sarovar, V. & P.O. Khalbujurg, Tehsil Kasrawad, Distt. Khargo * Applicable for investors holding Shares in electronic form.		itrance of the meeting hall.	
Name and address of the Shareholders : I hereby record my presence at the 22 nd Annual General Meeting of the Company held on Thursday, the 22 nd day of Sep A.M. at the Registered Office of the Company at Maral Sarovar, V. & P.O. Khalbujurg, Tehsil Kasrawad, Distt. Khargo * Applicable for investors holding Shares in electronic form.		Folio No	
I hereby record my presence at the 22 nd Annual General Meeting of the Company held on Thursday, the 22 nd day of Sep A.M. at the Registered Office of the Company at Maral Sarovar, V. & P.O. Khalbujurg, Tehsil Kasrawad, Distt. Khargo * Applicable for investors holding Shares in electronic form.		No. of Share(s) held	
A.M. at the Registered Office of the Company at Maral Sarovar, V. & P.O. Khalbujurg, Tehsil Kasrawad, Distt. Khargo * Applicable for investors holding Shares in electronic form.	Id address of the Shareholders :		
	he Registered Office of the Company at Maral Sarova		
Strike out whichever is not applicable	out whichever is not applicable		
I Signature of the Shareholder/Proxy/R		Signature of the Share	holder/Proxy/Representative**







Registered Office: Maral Overseas Limited Maral Sarovar, V. & P.O. Khalbujurg, Tehsil Kasrawad, Distt. Khargone - 451 660, Madhya Pradesh Website : www.maraloverseas.com / www.lnjbhilwara.com

