RUDRA GLOBAL INFRA PRODUCI

(Formerly known as M.D. INDUCTO CAST LTD

Office: M.D. House, Plot No. 2715/A, Waghawadi Road, Bhavnagar-364 002 Gujarat, India.

Works: Survey No. 144 Paiki 1 &2, Survey No. 145 Paiki 1, Nesada, Tal-Sihor-364240. Dist. Bhavnagar(GUJARAT)

Phone: 8238041111 / 0278-2570133 - E-mail: info@rudratmx.com, info@mdgroup.in Web: www.rudratmx.com - CIN: L28112GJ2010PLC062324 A BSE Listed Entity





Date:- June 05, 2023

To, Corporate Relationship Department **BSE** Limited, 14th Floor, P. J. Towers, Dalal Street, Fort, Mumbai-400001.

Security Id:-Rudra **Scrip Code:-** 539226

:- Submission of Investor Presentation. **Subject**

Respected Sir/Madam,

With respect to the captioned subject; we hereby enclose the Investor Presentation.

So kindly take on your record and acknowledge the same.

Thank You.

For, RUDRA GLOBAL INFRA PRODUCTS LIMITED

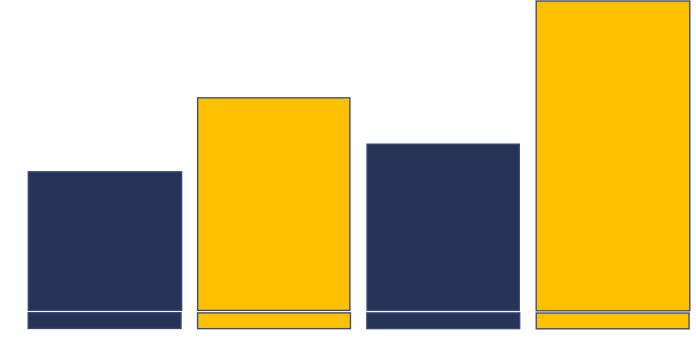
Sahil Ashok Gupta

Managing Director

DIN:- 02941599



Investor Presentation 2023



STEEL | SHIP RECYCLING | CEMENT | DEFENCE

Flow of Presentation



Sr. No	Particulars	Slide No
1	Group Overview	3
2	Rudra Global Journey	4
3	Manufacturing Facility	5
4	Product Portfolio	6
5	Marketing Strategies	7-15
6	Annual Dealer Meet	16
7	CSR Activities	17
8	Clients	18
9	Financial Highlights	19-21

Company Overview



Rudra Global Infra Products Ltd. (formerly known as MD Inducto Cast Ltd.) was incorporated in 2012. We are manufacturers of superior quality Billets and TMT Bars. The company indulged in forward integration and set up TMT rolling mill with an annualized production capacity of 1,20,000 MT/annum. Our brand - RudraTMX is a premium brand for TMT Bars in Gujarat.

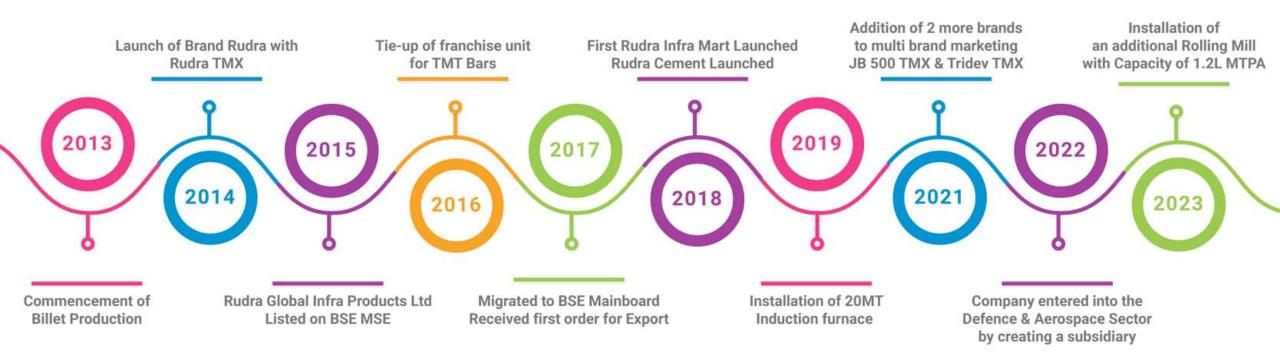
The company further expanded its operations by doubling its billet manufacturing capacity to 240000 MT/annum. Latest Thermax Quenching System of Germany is used in the process of manufacturing TMT.

Extensive retail network of 400+ dealers spread across Gujarat. We also have set up multiple shoppe's in the name of RUDRA INFRAMART - A flagship service to provide "one stop solution" to cater to all infra needs of a customer.

A parallel network to capitalize on our established brand - RUDRA, was created wherein the company holds exclusive rights to market TMT brands, which include JB 500 TMX & TRIDEV TMX

Rudra Global Journey





Manufacturing Facility

- > Spread over more than 60,000 sq. mtr., our manufacturing facility is located at Nesada, Sihor
- Fully integrated and fully automated plant providing competitive edge in the industry Manufactures both Billets & TMT Bars
- TMT bars are made from 100% billets, manufactured in house Production capacity of 2,00,000 MT p.a. both for billets and TMT bars
- Integrated plant with 2x20 MT Induction furnace, 6/11 Continuous casting machine and fully automatic new age Rolling mill.
- > Advanced German Technology Thermex, used to manufacture our product.
- ➤ Rudra TMX produces grades like Fe500, Fe500D, Fe550D, Fe600 & CRS (Corrosion Resistant Steel) and sizes ranging from 8mm to 40mm. Specialized in Fix cut as per requirement.

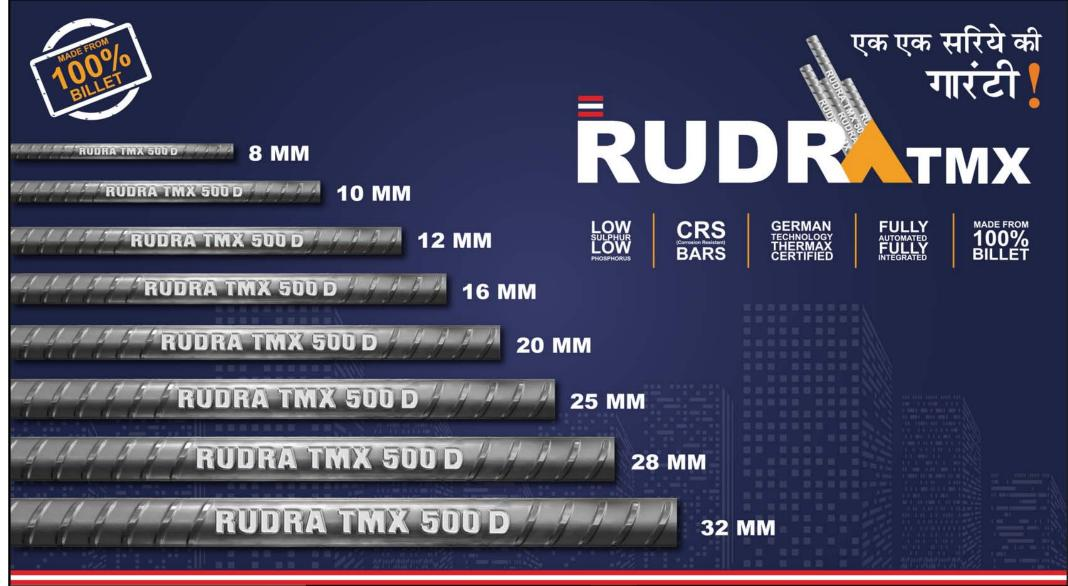







Product Portfolio



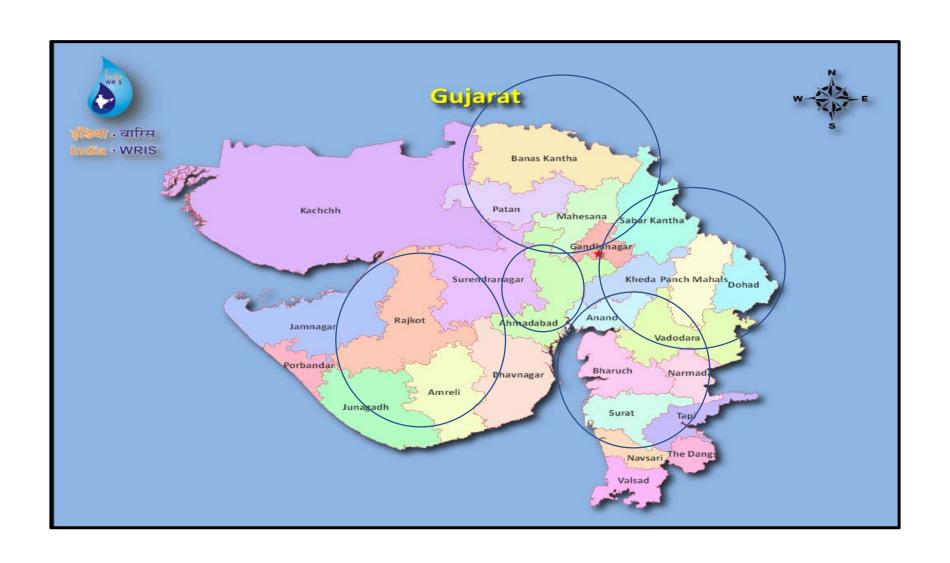


Marketing



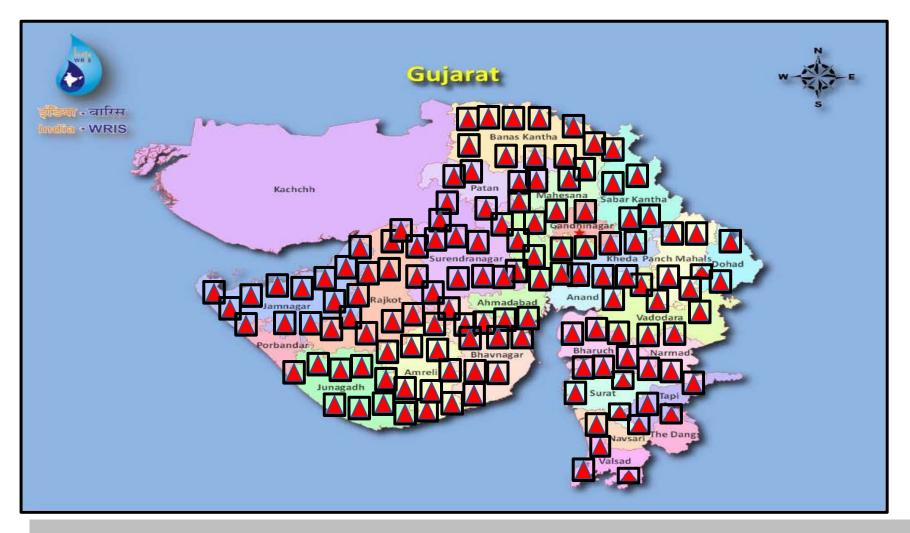
Distributor's Network





Dealers Network





Rudra Global having the strong retail network of 400+ Dealers across Gujarat

Rudra Infra Mart



Assurance

Convenience

Customer

Rudra provides the trust factor behind availability of genuine brands, large selection of products

Convenience for fulfilling their need for branded building products at a single location

Improved merchandising to suit customer requirements and targeted customer reach out







Multi-Brand Marketing



- ➤ The company had successfully established a name for itself as a premium brand in the retail consumer segment
- In order to capitalize on its brand value and established marketing network, the company decided to cater to even the price sensitive consumer by marketing TMT products made by other manufacturers
- This enabled the company to increase its market share by penetrating deeper into TMT bars market catering to different category of customers
- > By increasing the overall quantity available for sale the company has been able to extend its reach from rural to urban markets, retail to bulk buyers, price-conscious to quality demanding customers.



Marketed By :- ≡RUDRA GLOBAL



Brand Awareness



Brand awareness & channel partner meet across Gujarat.











Exhibition











Print & Digital Media





https://www.youtube.com/watch?v=kWCjtTm2FAc



https://www.youtube.com/watch?v=beHVX 8z2fA



https://www.youtube.com/watch?v=rYMPV42Gqyw&list=PPSV



Social Media





Annual Dealer's Meet











Annual Dealers Meet

CSR Activity





Helmet Distribution on World Road Safety Week



Supporting Govt. social welfare programs



Inaugurate
Sheri Library
for Students



Our Prestigious Clients












































Financial Highlights Q4 FY23







Q3 FY23	Rs. 114.27Cr
Q2 FY23	Rs. 103.41Cr
Q1 FY23	Rs. 96.52Cr



Q3 FY23	Rs. 6.13Cr
Q2 FY23	Rs. 8.56Cr
Q1 FY23	Rs. 10.05Cr



Q3 FY23	Rs. 1.43Cr
Q2 FY23	Rs. 4.40Cr
Q1 FY23	Rs. 3.84Cr

Profit & Loss A/c



(Rs. In Lakhs)	2023	2022	2021	2020
Revenue from Operations	45,194.95	35,096.01	24,062.48	36,237.66
EBITDA	3139.35	3,020.07	(445.19)	2,237
EBITDA (%)	6.95%	8.61%	(1.85%)	6.17%
Finance Cost	1462.61	1,644.99	1,819.57	1,598.84
Depreciation & Amortization	527.82	551.54	576.92	567.22
Exceptional Items	(227.27)	-	(202.13)	-
PBT	1,376.19	823.54	(3,043.81)	
TAX	(11.83)	(19.81)	7.07	57.50
PAT	1,388.02	843.35	(3,050.89)	13.44
PAT (%)	3.07%	2.40%	(12.68%)	0.04%

Balance Sheet

Balance Sneet					
(Rs. In Lakhs)	2023	2022	2021	2020	
Assets					
Non-Current Assets Property, Plant & Equipment	6,006.85	5,568.92	5,974.77	6,457.96	
Intangible Assests	3.19	1.48	-	-	
Other Non-Current Assets	713.61	1,153.07	854.81	798.71	
Current Assets Inventories	18,322.49	20,077.64	17,175.85	14,763.26	
Trade Receivables	4,315.59	3,970.14	7,068.32	4,274.30	
Cash & Cash Equivalent	251.97	265.69	251.38	250.19	
Other Current Assests	1,607.97	1,876.68	1,300.52	2,634	
Total Assets	31,221.66	32,913.62	32,848.35	29,401.14	
Equity & Liabilities Equity Share Capital	2,508.60	2,508.60	2,508.60	2,508.60	
Other Equity	6,758.81	5,316.41	4,467.88	7,514.69	
Non-Current Liabilities Long Term Borrowings	3,844.31	5,063.17	5,208.50	1,815.63	
Other Non Current Liabilities	779.91	1,056.77	1,093.65	1,076.23	
Current Liabilities Short Term Borrowings	7,666.61	8,168.7	11,653.46	8,563.96	
Trade Payables	8,400.76	9,604.38	6,560.93	5,898.79	
Other Current Liabilities	1,262.66	1,195.51	1,355.31	2,023.23	
Total Liabilities	31,221.66	32,913.54	32,848.33	29,401.13	

Disclaimer



This presentation has been prepared by Rudra Global Infra Product limited (the "Company") solely for information purposes and does not constitute any offer, recommendation or invitation to purchase or subscribe for any securities, and shall not form the basis or be relied on in connection with any contract or binding commitment what so ever. No offering of securities of the Company will be made except by means of a statutory offering document containing detailed information about the Company.

This Presentation has been prepared by the Company based on information and data which the Company considers reliable, but the Company makes no representation or warranty, express or implied, whatsoever, and no reliance shall be placed on, the truth, accuracy, completeness, fairness and reasonableness of the contents of this Presentation. This Presentation may not be all inclusive and may not contain all of the information that you may consider material. Any liability in respect of the contents of, or any omission from, this Presentation is expressly excluded.

Certain matters discussed in this Presentation may contain statements regarding the Company's market opportunity and business prospects that are individually and collectively forward-looking statements. Such forward-looking statements are not guarantees of future performance and are subject to known and unknown risks, uncertainties and assumptions that are difficult to predict. These risks and uncertainties include, but are not limited to, the performance of the Indian economy and of the economies of various international markets, the performance of the industry in India and world-wide, competition, the company's ability to successfully implement its strategy, the Company's future levels of growth and expansion, technological implementation, changes and advancements, changes in revenue, income or cash flows, the Company's market preferences and its exposure to market risks, as well as other risks. The Company's actual results, levels of activity, performance or achievements could differ materially and adversely from results expressed in or implied by this Presentation. The Company assumes no obligation to update any forward-looking information contained in this Presentation. Any forward-looking statements and projections made by third parties included in this Presentation are not adopted by the Company and the Company is not responsible for such third party statements and projections.

Rudra Global Infra Products Ltd.



Thank you



Mr. Sahil Gupta
Managing Director
sahil@rudraglobal.in

Mr. Vivek Tyagi CEO vivek@rudraglobal.in