

July 28, 2020

IDFCFIRSTBANK/SD/121/2020-21

The Manager-Listing Department National Stock Exchange of India Limited Exchange Plaza Bandra Kurla Complex, Bandra (East) Mumbai 400 051. Tel No.: 022 – 2659 8237/ 38 NSE - Symbol – IDFCFIRSTB The Manager-Listing Department BSE Limited Phiroze Jeejeebhoy Towers Dalal Street, Fort Mumbai – 400 001. Tel No.: 022 – 2272 2039/ 37/ 3121 BSE - Scrip Code – 539437

Sub.: IDFC FIRST Bank Limited - Outcome of the Board Meeting held on July 28, 2020.

Ref.: Unaudited Financial Results of IDFC FIRST Bank Limited (the 'Bank') for the quarter ended June 30, 2020.

Dear Sir / Madam,

Pursuant to Regulation 33 and other applicable provisions, if any, of the Securities and Exchange Board of India (Listing Obligations and Disclosure Requirements) Regulations, 2015, as amended from time to time ('**SEBI Listing Regulations**'), please find enclosed copies of Unaudited Financial Results (Standalone and Consolidated) of the Bank for the quarter ended June 30, 2020, considered and approved by the Board of Directors at its meeting held on July 28, 2020, together with copy of Limited Review Reports issued by the Statutory Auditors of the Bank *viz*. M/s. B S R & Co. LLP, Chartered Accountants (Firm Registration No. 101248W / W-100022) on the said Unaudited Financial Results.

The Statutory Auditors of the Bank have issued unmodified opinion with respect to the aforesaid Unaudited Standalone and Consolidated Financial Results of the Bank for the quarter ended June 30, 2020.

Further, please find enclosed copies of Press Release and Investor presentation on the financials for the quarter ended June 30, 2020.

As required under the SEBI Listing Regulations, all the above-mentioned documents are also being posted on our website: <u>www.idfcfirstbank.com</u>.

The meeting of the Board of Directors of the Bank commenced at 03:00 p.m. and concluded at 08:35 p.m.

Please take the above on record and acknowledge receipt of the same.

Thanking you,

Yours faithfully

For IDFC FIRST Bank Limited

Sd/-Satish Gaikwad Head – Legal & Company Secretary Encl.: as above

IDFC FIRST Bank Limited (formerly IDFC Bank Limited)

Naman Chambers, C 32, G Block, Bandra-Kurla Complex, Bandra (East), Mumbai - 400 051. Tel: +91 22 7132 5500 Fax: +91 22 2654 0354 **Registered Office:** KRM Towers, 7th Floor, No.1, Harrington Road, Chetpet, Chennai - 600 031. Tel: +91 44 4564 4000 Fax: +91 44 4564 4022 CIN: L65110TN2014PLC097792 bank.info@idfcfirstbank.com www.idfcfirstbank.com

Chartered Accountants

5th Floor, Lodha Excelus, Apollo Mills Compound N. M. Joshi Marg,Mahalaxmi Mumbai - 400 011 India Telephone +91 (22) 4345 5300 Fax +91 (22) 4345 5399

Limited review report on the quarterly unaudited standalone financial results of IDFC FIRST Bank Limited pursuant to Regulation 33 of the Securities and Exchange Board of India (Listing Obligations and Disclosure Requirements) Regulations, 2015

To the Board of Directors of IDFC FIRST Bank Limited

(formerly, IDFC Bank Limited)

- 1. We have reviewed the accompanying Statement of Unaudited Standalone Financial Results of IDFC FIRST Bank Limited (formerly, IDFC Bank Limited) (the 'Bank') for the quarter ended 30 June 2020 (the 'Statement'), except for the disclosures relating to "Pillar 3 under Basel III Capital Regulations", and those relating to "Leverage Ratio", "Liquidity Coverage Ratio" under Capital Adequacy and Liquidity Standards issued by Reserve Bank of India ('RBI') as have been disclosed on the Bank's website and in respect of which a link has been provided in the Statement and have not been reviewed by us. This Statement is the responsibility of the Bank's Management and has been approved by the Board of Directors. Our responsibility is to issue a report on the Statement based on our review.
- 2. We conducted our review of the Statement in accordance with the Standard on Review Engagements (SRE) 2410, "Review of Interim Financial Information Performed by the Independent Auditor of the Entity", issued by the Institute of Chartered Accountants of India. This standard requires that we plan and perform the review to obtain moderate assurance as to whether the financial statements are free of material misstatement. A review is limited primarily to inquiries of Bank personnel and analytical procedures applied to financial data and thus provides less assurance than an audit. We have not performed an audit and accordingly, we do not express an audit opinion.
- 3. Attention is drawn to the fact that the figures for the three months ended 31 March 2020 as reported in this Statement are the balancing figures between audited figures in respect of the full previous financial year and the published year to date figures up to the third quarter of the previous financial year. The figures up to the end of the third quarter of previous financial year had only been reviewed and not subjected to audit.
- 4. Based on our review conducted as above, nothing has come to our attention that causes us to believe that the accompanying Statement of Unaudited Standalone Financial Results prepared in accordance with applicable accounting standards and other recognized accounting practices and policies has not disclosed the information required to be disclosed in terms of Regulation 33 of the SEBI (Listing Obligations and Disclosure Requirements) Regulations, 2015 including the manner in which it is to be disclosed, or that it contains any material misstatement or that it has not been prepared in accordance with the relevant prudential norms issued by the Reserve Bank of India in respect of income recognition, asset classification, provisioning and other related matters.

B S R & Co (a partnership firm with Registration No. BA61223) converted into B S R & Co. LLP (a Limited Liability, Partnership with LLP Registration No. AAB-8181) with effect from October 14, 2013 Registered Office: 5th Floor, Lodha Excelus Apollo Mills Compound N. M. Joshi Marg, Mahalaxmi Mumbai - 400 011. India Limited review report on the quarterly unaudited standalone financial results of IDFC FIRST Bank Limited pursuant to Regulation 33 of the Securities and Exchange Board of India (Listing Obligations and Disclosure Requirements) Regulations, 2015

IDFC FIRST Bank Limited

(formerly, IDFC Bank Limited)

5. As described in Note 6 to the Statement, the Bank has recognized provision on loans for which moratorium has been granted and asset classification benefit has been taken at 30 June 2020 in accordance with the COVID-19 Regulatory Package announced by the Reserve Bank of India vide notifications dated 27 March 2020, 17 April 2020 and 23 May 2020. During the quarter ended 30 June 2020, the Bank has provided incremental COVID-19 related provision of Rs.375 crore. This provision includes the provision prescribed by the RBI's notification dated 17 April 2020. Further, the extent to which the COVID-19 pandemic will have an impact on the Bank's financial performance is dependent on future developments, which are highly uncertain.

Our review report is not modified in respect of this matter.

6. The comparative figures for the quarter ended 30 June 2019 provided in the Statement were reviewed by the predecessor auditor, who have expressed an unmodified opinion on those figures vide their review report dated 24 July 2019.

Our review report is not modified in respect of this matter.

For **B S R & Co. LLP** *Chartered Accountants* Firm's Registration No: 101248W/W-100022

Mumbai 28 July 2020 Sd/-Manoj Kumar Vijai Partner Membership No: 046882 UDIN: 20046882AAAACH5108



IDFC FIRST Bank Limited

Registered Office: KRM Towers, 7th Floor, No. 1 Harrington Road, Chetpet, Chennai 600031, Tamilnadu

CIN : L65110TN2014PLC097792

Statement of Unaudited Financial Results for quarter ended June 30, 2020 (Standalone)

(₹ in lakhs)

Sr. No.	Particulars	Quarter ended 30.06.2020 (Unaudited)	Quarter ended 31.03.2020 (Unaudited)	Quarter ended 30.06.2019 (Unaudited)	Year ended 31.03.2020 (Audited)
1	Interest Earned (a)+(b)+(c)+(d)	383139.12	395586.48	379311.86	1586730.97
	(a) Interest/discount on advances/bills	300592.13	300094.65	276662.11	1163454.48
	(b) Income on investments	75045.19	86528.60	96084.28	391728.49
	(c) Interest on balances with Reserve Bank of India and other inter- bank funds	3508.06	4538.21	1648.57	8052.43
	(d) Others	3993.74	4425.02	4916.90	23495.57
2	Other Income (refer note 5)	48485.30	48376.99	31045.14	172215.77
3	TOTAL INCOME (1+2)	431624.42	443963.47	410357.00	1758946.74
4	Interest Expended	220549.13	239236.66	261865.32	1023199.89
5	Operating Expenses (i)+(ii)+(iii)	121912.01	152749.80	116718.11	542073.26
	(i) Employees cost	44316.17	36355.62	36108.67	152758.24
	(ii) Other operating expenses	77595.84	116394.19	80609.44	389315.02
6	TOTAL EXPENDITURE (4+5) (excluding provisions and contingencies)	342461.14	391986.46	378583.43	1565273.15
7	Operating Profit (3–6) (Profit before provisions and contingencies)	89163.28	51977.01	31773.57	193673.59
8	Provisions (other than tax) and Contingencies (Net)	76408.78	41238.39	128075.68	431525.34
9	Exceptional Items	-	-	-	-
10	Profit / (Loss) from Ordinary Activities before tax (7–8–9)	12754.50	10738.62	(96302.11)	(237851.75)
11	Tax Expense	3400.00	3584.58	(34566.49)	48569.29
12	Net Profit / (Loss) from Ordinary Activities after tax (10–11)	9354.50	7154.04	(61735.62)	(286421.04)
13	Extraordinary Items (net of tax expense)	-	-	· - /	-
14	Net Profit / (Loss) for the period (12–13)	9354.50	7154.04	(61735.62)	(286421.04)
15	Paid-up Equity Share Capital (Face Value ₹ 10 per share) (refer note 3 & 4)	567234.37	480990.30	478247.71	480990.30
16	Reserves excluding Revaluation Reserves				1053269.74
17	Analytical Ratios				
	(i) Percentage of shares held by Government of India (refer note 3 & 4)	4.61%	5.43%	5.47%	5.43%
	(ii) Capital adequacy ratio (Basel III)	15.03%	13.38%	14.01%	13.38%
	(iii) Earnings per share (EPS) for the period / year (before and after extraordinary items)				
	(not annualized) (refer note 3 & 4)				
	- Basic (₹)	0.19	0.15	(1.29)	(5.98)
	- Diluted (₹)	0.19	0.15	(1.27)	(5.91)
	(iv) NPA ratios	0.10		(,	(0.0.)
	(a) Amount of gross NPAs	174166.42	227956.44	241856.25	227956.44
	(b) Amount of net NPAs	43658.76	80857.45	121513.22	80857.45
	(c) % of gross NPAs to gross advances	1.99%	2.60%	2.66%	2.60%
	(d) % of net NPAs to net advances	0.51%	0.94%	1.35%	0.94%
	(v) Return on assets (annualized)	0.24%	0.18%	(1.47%)	(1.79%)



Segment Information in accordance with the Accounting Standard on Segment Reporting (AS 17) of the operating segments of the Bank is as under :

Sr.	nt Information in accordance with the Accounting Standard on Segment Reporting (AS 1 Particulars	Quarter ended 30.06.2020	Quarter ended 31.03.2020	Quarter ended 30.06.2019	Year ended 31.03.2020
No.		(Unaudited)	(Unaudited)	(Unaudited)	(Audited)
1	Segment Revenue	(Onadaned)	(Onaddited)	(Onaddited)	(Addited)
I	a Treasury	299037.17	287917.57	331069.11	1286601.96
	b Wholesale Banking	164950.02	189745.33	204746.64	802832.92
	c Retail Banking	316243.40	319544.29	243397.18	
	d Other Banking Business	1302.24	4033.80	884.57	15852.68
	e Unallocated	(60.70)	373.85	1.33	4349.09
	Total Segment Revenue	781472.13		780098.83	3243383.71
	Add/(Less) : Inter Segment Revenue	(349847.71)	(357651.37)	(369741.83)	(1484436.97)
	Income from Operations	431624.42	443963.47	410357.00	1758946.74
2	Segment Results After Provisions & Before Tax				
L	a Treasury	43561.33	35928.12	(89961.66)	(124168.21)
	b Wholesale Banking	1718.84	3413.98	19151.38	(2560.72)
	c Retail Banking	(21105.40)	(28664.58)	(19261.86)	(91732.78)
	d Other Banking Business	(2391.99)	(952.71)	255.51	(628.64)
	e Unallocated	(9028.28)	1013.81	(6485.48)	(18761.40)
	Total Profit Before Tax	12754.50	10738.62	(96302.11)	(237851.75)
3	Segment Assets				
	a Treasury	5912702.71	5772753.85	7330237.79	5772753.85
	b Wholesale Banking	3005815.83	3066045.37	4245811.04	3066045.37
	c Retail Banking	5809753.62	5733425.62	4882649.60	5733425.62
	d Other Banking Business	181.96	7636.90	20.88	7636.90
	e Unallocated	335606.53	340178.12	411764.69	340178.12
	Total Segment Assets	15064060.65	14920039.86	16870484.00	14920039.86
4	Segment Liabilities				
	a Treasury	5558947.19		10187379.94	5829458.54
	b Wholesale Banking	3497383.59	3907267.83	3041838.54	3907267.83
	c Retail Banking	4239632.15	3623642.03	1865382.99	3623642.03
	d Other Banking Business	2180.43	7057.09	-	7057.09
	e Unallocated	22302.74	18354.33	21414.90	
	Total Segment Liabilities	13320446.10		15116016.37	13385779.82
5	Capital Employed (Segment Assets - Segment Liabilities)	1743614.55	1534260.04	1754467.63	1534260.04

Business segments have been identified and reported taking into account the target customer segment, the nature of products, internal business reporting system, transfer pricing policy approved by Asset Liability Committee (ALCO), the guidelines prescribed by the Reserve Bank of India ('the RBI'), which has been relied upon by the auditors.



- 1 The above financial results for the quarter ended June 30, 2020 were reviewed by the Audit Committee and approved by the Board of Directors on July 28, 2020 and have been subjected to a "Limited Review" by the Statutory Auditors.
- 2 The above financial results of the Bank have been prepared in accordance with the provisions of the Banking Regulation Act, 1949, Generally Accepted Accounting Principles in India, including Accounting Standards as specified under Section 133 of the Companies Act, 2013, Regulation 33 of the SEBI (Listing Obligation and Disclosure Requirement) Regulation, 2015 in so far as they apply to Banks, and the guidelines issued by the RBI. In addition, the Bank has automated its key operations with key applications largely integrated with core banking solution and general ledger system. Accordingly, branch returns are not required to be submitted.
- 3 During the quarter ended June 30, 2020 the Bank raised additional capital aggregating to ₹ 2,000 crore (rounded off) on a preferential basis through issuance of 862440704 equity shares, fully paid-up, at the price of ₹ 23.19/- per equity share (including premium).
- 4 During the quarter ended June 30, 2020, the Bank has issued Nil equity shares pursuant to the exercise of options under the Employee Stock Option Scheme.
- 5 Other income relates to income (including commission) from non-fund based banking activities, fees, earnings from foreign exchange and derivative transactions, profit / loss from sale of investments.
- 6 The SARS-CoV-2 virus responsible for COVID-19 continues to spread across the globe and India. On March 11, 2020, the COVID-19 outbreak was declared a global pandemic by the World Health Organization. On March 24, 2020, the Indian government announced a strict 21-day lockdown which was further extended until May 31, 2020 across the country to contain the spread of the virus. On May 30, 2020 the Government announced a phased reopening of certain activities outside specified containment zones, while the lockdown was extended to June 30, 2020 in such containment zones. Some of the States further extended the lockdown to July 31, 2020.

The impact of COVID-19, has led to significant volatility in global and Indian financial markets and a significant decrease in global and local economic activity, which may persist even after the restrictions related to the COVID-19 outbreak are lifted. During the quarter ended June 30, 2020, the loan growth and fee income was impacted due to lower credit demand and consumer spends. The extent to which the COVID-19 pandemic will impact the Bank's operations and asset quality will depend on the future developments, which are highly uncertain, including among the other things any new information concerning the severity of the COVID-19 pandemic and any action to contain its spread or mitigate its impact whether government mandated or elected by the Bank. We believe that the Bank's capital and liquidity position is strong and would continue to be the focus area for the Bank during this period.

In accordance with the RBI guidelines relating to COVID-19 Regulatory Package guidelines dated March 27, 2020 and April 17, 2020 the Bank has granted a moratorium of three months on the payment of all installments and / or interest, as applicable, due between March 1, 2020 and May 31, 2020 to all eligible borrowers classified as standard, even if overdue, as on February 29, 2020. Further, in line with the Regulatory Package guidelines dated May 23, 2020, the Bank granted a second three-month moratorium on installments and / or interest, as applicable, due between June 1, 2020 and August 31, 2020. For all eligible accounts, where the moratorium is granted, the asset classification shall remain stand still during the moratorium period (i.e. the number of days past-due shall exclude the moratorium period for the purposes of asset classification under the Income Recognition, Asset Classification and Provisioning norms). During the quarter ended June 30, 2020, the Bank has made an additional COVID-19 related provision amounting to ₹ 375 crores. The COVID-19 related provisions held by the Bank are in excess of the prescribed RBI norms.

- In accordance with the RBI circular DBR.No.BP.BC.1/21.06.201/2015-16 dated July 1, 2015 on 'Basel III Capital Regulations' and the RBI circular DBR.No.BP.BC. 80/21/21.06.201/ 2014-15 dated March 31, 2015 on 'Prudential Guidelines on Capital Adequacy and Liquidity Standards Amendments', banks are required to make Pillar 3 disclosures including leverage ratio and liquidity coverage ratio under the Basel III framework. The Bank has made these disclosures on its website at the link : http://www.idfcfirstbank.com/regulatorydisclosures.html. These disclosures have not been subjected to audit or limited review by the Statutory Auditors of the Bank.
- 8 The figures for the previous quarter/period have been regrouped wherever necessary in order to make them comparable.
- 9 The figures for the quarter ended March 31, 2020 are the balancing figures between audited figures in respect of the full financial year and the published year to date figures upto the end of the third quarter of the previous financial year which was subject to limited review.



- 10 The Bank has followed the same significant accounting policies in the preparation of these financial results as those followed in the annual financial statements for the year ended March 31, 2020
- 11 The figures for the quarter ended June 30, 2019 provided in the statement of financial results were reviewed by another firm of Chartered Accountants.

For and behalf of the Board of Directors of IDFC FIRST Bank Limited

Date: July 28, 2020 Place: Mumbai Sd/-V. Vaidyanathan Managing Director & Chief Executive Officer Chartered Accountants

5th Floor, Lodha Excelus, Apollo Mills Compound N. M. Joshi Marg,Mahalaxmi Mumbai - 400 011 India Telephone +91 (22) 4345 5300 Fax +91 (22) 4345 5399

Independent Auditor's Review Report on quarterly unaudited consolidated financial results of IDFC FIRST Bank Limited pursuant to Regulation 33 of the Securities and Exchange Board of India (Listing Obligations and Disclosure Requirements) Regulations, 2015

To the Board of Directors of IDFC FIRST Bank Limited

(formerly, IDFC Bank Limited)

- 1. We have reviewed the accompanying Statement of Unaudited Consolidated Financial Results of IDFC FIRST Bank Limited (formerly, IDFC Bank Limited) (the 'Bank'/ the 'Parent') and its subsidiary (the Parent and its subsidiary together referred to as the 'Group'), and its share of the net profit after tax of its associate for the quarter ended 30 June 2020 (the 'Statement'), being submitted by the Bank pursuant to the requirement of Regulation 33 of the SEBI (Listing Obligations and Disclosure Requirements) Regulations, 2015, as amended, except for the disclosures relating to consolidated Pillar 3 disclosure as at 30 June 2020, including leverage ratio and liquidity coverage ratio under Basel III Capital Regulations as have been disclosed on the Bank's website and in respect of which a link has been provided in the Statement and have not been reviewed by us.
- 2. This Statement, which is the responsibility of the Parent's Management and approved by the Parent's Board of Directors, has been prepared in accordance with the recognition and measurement principles laid down in Accounting Standard 25 "Interim Financial Reporting" ('AS 25'), prescribed under Section 133 of the Companies Act, 2013, the relevant provisions of the Banking Regulation Act, 1949, the circulars, guidelines and directions issued by the Reserve Bank of India (RBI) from time to time ('RBI Guidelines') and other accounting principles generally accepted in India. Our responsibility is to express a conclusion on the Statement based on our review.
- 3. We conducted our review of the Statement in accordance with the Standard on Review Engagements ('SRE') 2410 "Review of Interim Financial Information Performed by the Independent Auditor of the Entity", issued by the Institute of Chartered Accountants of India. A review of interim financial information consists of making inquiries, primarily of persons responsible for financial and accounting matters, and applying analytical and other review procedures. A review is substantially less in scope than an audit conducted in accordance with Standards on Auditing and consequently does not enable us to obtain assurance that we would become aware of all significant matters that might be identified in an audit. Accordingly, we do not express an audit opinion.

We also performed procedures in accordance with the circular issued by the SEBI under Regulation 33 (8) of the SEBI (Listing Obligations and Disclosure Requirements) Regulations, 2015, as amended, to the extent applicable.

B S R & Co (a partnership firm with Registration No. BA61223) converted into B S R & Co. LLP (a Limited Liability, Partnership with LLP Registration No. AAB-8181) with effect from October 14, 2013 Registered Office: 5th Floor, Lodha Excelus Apollo Mills Compound N. M. Joshi Marg, Mahalaxmi Mumbai - 400 011. India Independent Auditor's Review Report on quarterly unaudited consolidated financial results of IDFC FIRST Bank Limited pursuant to Regulation 33 of the Securities and Exchange Board of India (Listing Obligations and Disclosure Requirements) Regulations, 2015 (*Continued*)

IDFC FIRST Bank Limited

(formerly, IDFC Bank Limited)

- 4. Attention is drawn to the fact that the figures for the three months ended 31 March 2020 as reported in this Statement are the balancing figures between audited figures in respect of the full previous financial year and the published year to date figures up to the third quarter of the previous financial year. The figures up to the end of the third quarter of previous financial year had only been reviewed and not subjected to audit.
- 5. The Statement includes the results of the following entities:

Subsidiary: IDFC FIRST Bharat Limited (formerly, IDFC Bharat Limited); and

Associate: Millennium City Expressway Private Limited

- 6. Based on our review conducted and procedures performed as stated in paragraph 3 above, and based on the consideration of the review report of the other auditor referred to in paragraph 8 below and based on our assessment of the financial results/ financial information certified by the Board of Directors as stated in paragraph 9 below, nothing has come to our attention that causes us to believe that the accompanying Statement, prepared in accordance with the recognition and measurement principles laid down in the aforesaid Accounting Standard, RBI Guidelines and other accounting principles generally accepted in India, has not disclosed the information required to be disclosed in terms of Regulation 33 of the SEBI (Listing Obligations and Disclosure Requirements) Regulations, 2015, as amended, including the manner in which it is to be disclosed, except for the disclosures relating to consolidated Pillar 3 disclosure as at 30 June 2020, including leverage ratio and liquidity coverage ratio under Basel III Capital Regulations as have been disclosed on the Bank's website and in respect of which a link has been provided in Note 3 in the Statement and have not been reviewed by us, or that it contains any material misstatement.
- 7. As described in Note 6 to the Statement, the Bank has recognized provision on loans for which moratorium has been granted and asset classification benefit has been taken at 30 June 2020 in accordance with the COVID-19 Regulatory Package announced by the Reserve Bank of India vide notifications dated 27 March 2020, 17 April 2020 and 23 May 2020. During the quarter ended 30 June 2020, the Bank has provided incremental COVID-19 related provision of Rs.375 crore. This provision includes the provision prescribed by the RBI's notification dated 17 April 2020. Further, the extent to which the COVID-19 pandemic will have an impact on the Bank's financial performance is dependent on future developments, which are highly uncertain.

Our review report is not modified in respect of this matter.

8. We did not review the interim financial results of one subsidiary included in the Statement, whose interim financial results reflect total revenues of Rs. 97 crore and net profit after tax of Rs 7 crore for the quarter ended 30 June 2020, as considered in the consolidated unaudited financial results. These interim financial results have been reviewed by another auditor whose report has been furnished to us by the Management and our conclusion on the Statement, in so far as it relates to the amounts and disclosures included in respect of this subsidiary, is based solely on the report of the other auditor and the procedures performed by us as stated in paragraph 3 above.

Our review report is not modified in respect of this matter.

Independent Auditor's Review Report on quarterly unaudited consolidated financial results of IDFC FIRST Bank Limited pursuant to Regulation 33 of the Securities and Exchange Board of India (Listing Obligations and Disclosure Requirements) Regulations, 2015 (*Continued*)

IDFC FIRST Bank Limited

(formerly, IDFC Bank Limited)

9. The consolidated unaudited financial results also includes the Group's share of net profit/ (loss) after tax of Rs. Nil for the quarter ended 30 June 2020, as considered in the consolidated unaudited financial results, in respect of one associate based on their interim financial information which have not been reviewed/ audited. This interim financial information has been furnished to us by the management. According to the information and explanations given to us by the management, this interim financial information is not material to the Group.

Our review report is not modified in respect of this matter.

10. The comparative figures for the quarter ended 30 June 2019 provided in the Statement were reviewed by the predecessor auditor, who have expressed an unmodified opinion on those figures vide their review report dated 24 July 2019.

Our review report is not modified in respect of this matter.

For **B S R & Co. LLP** *Chartered Accountants* Firm's Registration No: 101248W/W-100022

Mumbai 28 July 2020 Sd/-Manoj Kumar Vijai Partner Membership No: 046882 UDIN: 20046882AAAACJ4240



IDFC FIRST Bank Limited

Registered Office: KRM Towers, 7th Floor, No. 1 Harrington Road, Chetpet, Chennai 600031, Tamilnadu CIN: L65110TN2014PLC097792

Statement of Unaudited Financial Results for the guarter ended June 30, 2020 (Consolidated)

(₹ in lakhs) Sr. Particulars Year ended Quarter ended Quarter ended Quarter ended No. 30.06.2020 31.03.2020 30.06.2019 31.03.2020 (Unaudited) (Unaudited) (Unaudited) (Audited) 392829.53 406948.48 386571.21 1624031.90 Interest Earned (a)+(b)+(c)+(d) Interest/discount on advances/bills 310275.22 311446.82 283911.23 1200716.74 (a) 75045.19 96084.28 (b) Income on investments 86528.60 391728.49 Interest on balances with Reserve Bank of India and other inter- bank funds (c) 3508.06 4538.21 1648.57 8052.43 4434.85 23534.24 Others 4001.06 4927.13 (d) 2 Other Income 48490.23 48358.80 31147.06 172240.87 TOTAL INCOME (1+2) 455307.28 417718.27 1796272.77 3 441319.76 1022826.95 Interest Expended 220535.71 239173.43 261739.37 4 5 Operating Expenses (i) + (ii) 130732.47 163052.35 123391.96 576479.58 51255.73 179500.57 Employees cost 43980.01 41385.14 (i) 79476.74 119072.34 82006.82 396979.01 (ii) Other operating expenses TOTAL EXPENDITURE (4+5) (excluding provisions and contingencies) 351268.18 402225.78 385131.33 1599306.53 6 Operating Profit (3–6) (Profit before provisions and contingencies) 90051.58 53081.50 32586.94 196966.24 7 Provisions (other than tax) and Contingencies (Net) 431555.72 8 76408.78 41268.35 128076.09 9 Exceptional Items Profit / (Loss) from Ordinary Activities before tax (7–8–9) 13642.80 11813.15 (95489.15) (234589.48) 10 Tax Expense 11 3635.29 4176.69 (34325.43)49749.55 Net Profit / (Loss) from Ordinary Activities after tax (10–11) 12 10007.51 7636.46 (61163.72)(284339.03)13 Extraordinary Items (net of tax expense) Net Profit / (Loss) for the period (12–13) 14 10007.51 7636.46 (61163.72)(284339.03)15 Share in loss of Associate Consolidated Net Profit / (Loss) for the period (14+15) 10007.51 7636.46 (61163.72)(284339.03) 16 Paid-up Equity Share Capital (Face Value ₹ 10 per share) (refer note 4 & 5) 480990.30 17 567234.37 480990.30 478247.71 Reserves excluding Revaluation Reserves 18 1059361.99 19 Analytical Ratios (refer note 7) Earnings per share (EPS) for the period / year (before and after extraordinary items) (not annualized) (refer note 4 & 5) Basic (₹) 0.20 0.16 (1.28)(5.94)Diluted (₹) 0.20 0.16 (1.26)(5.86)



Consolidated Segment Information in accordance with the Accounting Standard on Segment Reporting (AS 17) of the operating segments of the Group is as under :

Sr. No.	Particulars	Quarter ended 30.06.2020	Quarter ended 31.03.2020	Quarter ended 30.06.2019	Year ended 31.03.2020
		(Unaudited)	(Unaudited)	(Unaudited)	(Audited)
1	Segment Revenue				
	a Treasury	299037.17	287917.57	331069.11	1286601.96
	b Wholesale Banking	164950.02	189745.33	204746.64	802832.92
	c Retail Banking	325938.74	330888.12	250758.45	1171073.11
	d Other Banking Business	1302.24	4033.78	884.57	15852.66
	e Unallocated	(60.70)	373.85	1.33	4349.09
	Total Segment Revenue	791167.47	812958.65	787460.10	3280709.74
	Add/(Less) : Inter Segment Revenue	(349847.71)	(357651.37)	(369741.83)	(1484436.97)
	Income from Operations	441319.76	455307.28	417718.27	1796272.77
2	Segment Results After Provisions & Before Tax				
	a Treasury	43561.33	35928.12	(89961.66)	(124168.21)
	b Wholesale Banking	1718.84	3413.98	19151.38	(2560.72)
	c Retail Banking	(20217.10)	(27590.04)	(18448.90)	(88470.50)
	d Other Banking Business	(2391.99)	(952.71)	255.51	(628.64)
	e Unallocated	(9028.28)	1013.80	(6485.48)	(18761.41)
	Total Profit Before Tax and Earnings from Associates	13642.80	11813.15	(95489.15)	(234589.48)
3	Segment Assets				
	a Treasury	5889687.08	5749738.22	7307222.16	5749738.22
	b Wholesale Banking	3005815.83	3066045.37	4245811.04	3066045.37
	c Retail Banking	5827197.70	5751048.34	4897253.71	5751048.34
	d Other Banking Business	181.96	7636.90	20.88	7636.90
	e Unallocated	336967.06	341386.36	412582.32	341386.36
	Total Segment Assets	15059849.63	14915855.19	16862890.11	14915855.19
4	Segment Liabilities				
	a Treasury	5558795.43	5829304.85	10187288.26	5829304.85
	b Wholesale Banking	3496450.12	3906331.02	3041396.63	3906331.02
	c Retail Banking	4230358.08	3614909.80	1854042.96	3614909.80
	d Other Banking Business	2054.27	6878.93	0.00	6,878.93
	e Unallocated	21831.90	18078.30	21112.48	18078.30
	Total Segment Liabilities	13309489.80	13375502.90	15103840.33	13375502.90
5	Capital Employed (Segment Assets - Segment Liabilities)	1750359.83	1540352.29	1759049.78	1540352.29

Business segments have been identified and reported taking into account the target customer segment, the nature of products, internal business reporting system, transfer pricing policy approved by Asset Liability Committee (ALCO), the guidelines prescribed by the Reserve Bank of India ('the RBI'), which has been relied upon by the auditors.



Notes:

- 1 The above financial results represent the consolidated financial results for IDFC FIRST Bank Limited ('the Bank' or 'Holding company'), its subsidiary together constituting the 'Group' and share of profit / loss of its associate. The above results for the quarter ended June 30, 2020 were reviewed by the Audit Committee and approved by the Board of Directors on July 28, 2020 and have been subjected to a "Limited Review" by the Statutory Auditors.
- 2 The consolidated financial results are prepared in accordance with the provisions of the Banking Regulation Act, 1949, Generally Accepted Accounting Principles in India, including Accounting standards as specified under Section 133 of the Companies Act, 2013 and Regulation 33 of the SEBI (Listing Obligation and Disclosure Requirement) Regulation, 2015 in so far as they apply to banks, and the guidelines issued by the RBI.
- 3 In accordance with the RBI circular DBR.No.BP.BC.1/21.06.201/2015-16 dated July 1, 2015 on 'Basel III Capital Regulations' and the RBI circular DBR.No.BP.BC.80/21/21.06.201/2014-15 dated March 31, 2015 on 'Prudential Guidelines on Capital Adequacy and Liquidity Standards Amendments', banks are required to make Pillar 3 disclosures including leverage ratio and liquidity coverage ratio under the Basel III framework. The Bank has made these disclosures on its website at the link : http://www.idfcfirstbank.com/regulatory-disclosures.html. These disclosures have not been subjected to audit or limited review by the Statutory Auditors of the Bank.
- 4 During the quarter ended June 30, 2020 the Holding company raised additional capital aggregating to ₹ 2,000 crore (rounded off) on a preferential basis through issuance of 862440704 equity shares, fully paid-up, at the price of ₹ 23.19/- per equity share (including premium).
- 5 During the quarter ended June 30, 2020, the Holding company has issued Nil equity shares pursuant to the exercise of options under the Employee Stock Option Scheme.
- 6 The SARS-CoV-2 virus responsible for COVID-19 continues to spread across the globe and India. On March 11, 2020, the COVID-19 outbreak was declared a global pandemic by the World Health Organization. On March 24, 2020, the Indian government announced a strict 21-day lockdown which was further extended until May 31, 2020 across the country to contain the spread of the virus. On May 30, 2020 the Government announced a phased reopening of certain activities outside specified containment zones, while the lockdown was extended to June 30, 2020 in such containment zones. Some of the States further extended the lockdown to July 31, 2020.

The impact of COVID-19, has led to significant volatility in global and Indian financial markets and a significant decrease in global and local economic activity, which may persist even after the restrictions related to the COVID-19 outbreak are lifted. During the quarter ended June 30, 2020, the loan growth and fee income was impacted due to lower credit demand and consumer spends. The extent to which the COVID-19 pandemic will impact the Bank's operations and asset quality will depend on the future developments, which are highly uncertain, including among the other things any new information concerning the severity of the COVID-19 pandemic and any action to contain its spread or mitigate its impact whether government mandated or elected by us. We believe that the Group's capital and liquidity position is strong and would continue to be the focus area for the Group during this period.

In accordance with the RBI guidelines relating to COVID-19 Regulatory Package guidelines dated March 27, 2020 and April 17, 2020 the Holding company has granted a moratorium of three months on the payment of all installments and / or interest, as applicable, due between March 1, 2020 and May 31, 2020 to all eligible borrowers classified as standard, even if overdue, as on February 29, 2020. Further, in line with the Regulatory Package guidelines dated May 23, 2020, the Holding company granted a second three-month moratorium on installments and / or interest, as applicable, due between June 1, 2020 and August 31, 2020. For all eligible accounts, where the moratorium is granted, the asset classification shall remain stand still during the moratorium period (i.e. the number of days past-due shall exclude the moratorium period for the purposes of asset classification under the Income Recognition, Asset Classification and Provisioning norms). During the quarter ended June 30, 2020, the Holding company has made an additional COVID-19 related provision amounting to ₹ 375 crores. The COVID-19 related provisions held by the Holding company are in excess of the prescribed RBI norms.

- 7 Analytical ratios are part of standalone financial results available on the Bank's website (www.idfcfirstbank.com) and on the Stock Exchange websites (www.nseindia.com and www.bseindia.com).
- 8 The figures for the quarter ended June 30, 2019 provided in the statement of financial results were reviewed by another firm of Chartered Accountants.



- 9 The figures for the quarter ended March 31, 2020 are the balancing figures between audited figures in respect of the full financial year and the published year to date figures upto the end of the third quarter of the previous financial year which was subject to limited review.
- 10 The Group has followed the same significant accounting policies in the preparation of these financial results as those followed in the annual financial statements for the year ended March 31, 2020

For and behalf of the Board of Directors of IDFC FIRST Bank Limited

Date: July 28, 2020 Place: Mumbai Sd/-V. Vaidyanathan Managing Director & Chief Executive Officer



IDFC FIRST Bank Q1 FY21 Profit after Tax at Rs. 94 crore

CASA deposits grows 145% YoY; CASA% reaches 33.7%; Capital adequacy reaches 15%

Financial results at a glance

The Board of Directors of IDFC FIRST Bank, the Bank created by the merger of IDFC Bank and Capital First recently, in its meeting held today, approved the combined audited financial results for the quarter ended June 30, 2020, as summarized below.

Earnings

- The Profit after Tax for Q1 FY21 is reported at Rs. 94 crore as compared to Loss of Rs. 617 crore for Q1 FY20.
- Q1 FY21 Net Interest Income (NII) grew 38% Y-o-Y to Rs. 1,626 crore, up from Rs. 1,174 crore in Q1 FY20. Despite the COVID-19 pandemic and lockdown impact, the Q-o-Q NII grew by 4%.
- Net Interest Margin (quarterly annualized) rose to 4.53% in Q1 FY21 from 3.01% in Q1 FY20.
- Fee and Other Income (without trading gains) decreased 54% to Rs. 148 Crore in Q1 FY21 as compared to Rs. 321 crore in Q1-FY20 due to lower loan originations and reduced banking activity on account of COVID-19 pandemic and related lockdown throughout the country. The trading gain for Q1-FY21 was at Rs. 337 crore.
- Total Income (net of Interest Expense) grew by 42% at Rs. 2,111 crore for Q1-FY21 as compared to Rs. 1,485 crore for Q1-FY20.
- Pre-Provisioning Profit (PPOP) increased by 181% to Rs. 892 crore in Q1 FY21 as compared to Rs. 318 crore in Q1 FY20.
- Without the trading gain, Core PPOP, which is the Core Pre-Provisioning Operating Profit (Total Income net of Treasury gains and operating expenditure) increased by 69% on YOY basis from Rs. 328 crore in Q1-FY20 to Rs. 555 crore in Q1-FY21.
- The provision for Q1-FY21 was at Rs. 764 crore as compared to Rs. 1,281 crore for Q1
 FY20 and as compared to Rs. 679 crore in Q4 FY20. In the first phase of moratorium, the
 Bank took COVID-19 related provision of Rs. 225 crore through the profit and loss account

in the quarter ending on March 31, 2020. During Q1-FY21 the Bank has created additional COVID-19 related provision of Rs. 375 crore to further strengthen the balance sheet.

Liabilities – Strong and Steady growth

- CASA Deposits posted strong growth, rising 145% YoY to Rs. 23,491 crore as on June 30, 2020 as compared to Rs. 9,594 crore as on June 30, 2019.
- CASA Ratio improved to 33.74% as on June 30, 2020 as compared to 14.57% as on June 30, 2019.
- Core Deposits (Retail CASA and Retail Term Deposits) increased 139% to Rs. 39,872 crore as on June 30, 2020 from 16,672 crore in June 30, 2019. This signifies the sticky and sustainable nature of the growing deposit balance.
- The Fixed Deposits of the Bank has been assigned the highest rating "FAAA/Stable" by CRISIL.
- The Bank has reduced its dependence on the wholesale and market borrowings which have been suitably replaced by the growth of core Retail Deposits. The borrowing through Certificate of Deposits (CD) of the Bank has reduced by 64% on YOY basis to Rs. 7,212 crore as on June 30, 2020 from Rs. 20,058 crore as of June 30, 2019.
- As of June 30, 2020, the Bank has 503 branches and 417 ATMs across the country.

Loans and Advances – stable with growing retail %

- Total Funded Loan Assets, gross of Inter-Bank Participation Certificates (IBPC), stood at Rs. 1,04,050 crore as on June 30, 2020, compared to Rs. 1,12,558 crore as on June 30, 2019 and as compared to Rs. 1,07,004 crore as on March 31, 2020. As the stated strategy the Bank focused on growing the retail loan book and decreased the wholesale loan book including infrastructure loans to reduce concentration risk on the portfolio.
- Out of the total book mentioned above, Retail Loan Book increased by 26% to Rs. 56,043
 crore as on June 30, 2020, compared to Rs. 44,642 crore as on June 30, 2019.

- The Bank also acquired inorganic portfolio buyouts, primarily to cater to the PSL requirements where the underlying assets are retail loans. Retail loans including such inorganic portfolio constitute 61% of the overall loan assets.
- Wholesale Loan Book, including Security receipts and Loans converted to equity reduced by 28% from Rs. 55,648 crore as of June 30, 2019 to Rs. 40,275 crore as of June 30, 2020 as the Large corporate loans and infrastructure loans continue to decline steadily as per the stated objective.
- Within the wholesale segment as stated above, the Infrastructure loan book reduced by 34% to Rs. 13,416 crore as on June 30, 2020 from Rs. 20,322 crore as on June 30, 2019.

Asset Quality

- Gross NPA of the Bank reduced to 1.99% as of June 30, 2020, as compared to 2.60% as of March 31, 2020.
- Net NPA was 0.51% as of June 30, 2020, as compared to 0.94% as of March 31, 2020.
- As of June 30, 2020, the Gross NPA % of the Retail Loan Book was at 0.87% as compared to 1.77% as of March 31, 2020 and Net NPA % of the Retail Loan Book of the Bank was at 0.24% as compared to 0.67% as of March 31, 2020.
- The Provision coverage ratio on NPA accounts improved to 74.93% at June 30, 2020 as compared to 49.76% at June 30, 2019 and 64.53% at March 31, 2020.
- The current NPA levels include the benefit of the moratorium provided to customers, including the overdue accounts which were at standstill.
- Apart from the NPA, the identified stressed asset pool of the Bank, reduced by Rs. 943 crore during the last financial year. This stressed pool stood at Rs. 3,195 crore as of 30 June 2020 against which the Bank has done provisioning of Rs. 1,668 crore, 52% of the pool.
- Apart from the NPA and Stressed Accounts as mentioned above, the Bank had also marked one large telecom account as stressed and provisioned 50% against the total outstanding of Rs. 3,244 crore (Funded – Rs. 2,000 crore and Non-Funded – Rs. 1,244

crore) in the quarter ending on 31 December 2019. The Bank continues to carry the same provision for the account as of June 30, 2020.

COVID-19 situation

- During Q1-FY21, the nation-wide lockdown due to COVID19 pandemic stayed for the entire first two months of the last quarter and practically continues till now in the localized manner in some of the key business locations including main cities in India.
- In the midst of such situation, the Bank continued to service its customers in all possible ways emphasizing on technology driven solutions and grew its business gradually, both for deposits and loans.
- The branches of the Bank have remained open during this emergency time and the employees have efficiently helped their customers for all their needs in this situation, while remaining under the guidelines as prescribed by the Government Authorities.
- The Bank introduced video-based KYC to onboard customers remotely in a completely touch-free way during the last quarter.

Impact on Disbursements

- Retail disbursals were significantly impacted, especially during the month of April and May 2020, because of COVID-19 pandemic and related lockdown throughout the country. However, during June 2020, the disbursal revived once the lockdowns were relaxed up to an extent and has been in an improving trend since then.
- The Emergency Credit Line Guarantee Scheme announced by the Government of India has been an excellent initiative to revive the businesses for the MSMEs and we have been participating to extend to our eligible customers under this scheme.
- During May 2020, the RBI also announced the second phase of moratorium till end of August 2020 and the Bank accordingly extended moratorium to its eligible customers. For the second phase, till date, the Bank has provided moratorium to about 28% of its

customers based on the value, out of which 23% is in retail assets including rural portfolio and 35% is in the wholesale financing portfolio.

Capital Position

- As of June 30, 2020, the Net Worth of the Bank was Rs. 17,436 crore and the Book Value per share was Rs. 30.74.
- Capital Adequacy of the Bank is strong at 15.03% with CET-1 Ratio at 14.58% as of June 30, 2020 as compared to Capital Adequacy Ratio of 13.38% and CET-1 Ratio of 13.30% as of March 31, 2020.
- The Bank successfully raised Rs. 2,000 crore of fresh equity capital through preferential route during the quarter.

Mr. V Vaidyanathan, Managing Director and CEO, IDFC FIRST Bank, said, "We are happy to inform that we continue to progress well on all parameters as per the guidance provided for the bank. Further, we have liberally provided moratorium to customers who sought it, and our moratorium was about 45% last quarter. This has reduced to 28% now, which we expect to fall below 10% by August 31, 2020 based on the strong improving trend in collections we are experiencing."

About IDFC FIRST Bank

IDFC FIRST Bank was founded by the merger of IDFC Bank and Capital First in December 2018. The Bank provides a range of financial solutions to individuals, small businesses and corporates. The Bank offers savings and current accounts, NRI accounts, salary accounts, demat accounts, fixed and recurring deposits, home and personal loans, two-wheeler loans, consumer durable loans, small business loans, forex products, payment solutions and wealth management services. IDFC FIRST Bank has a nationwide presence and operates in the Retail Banking, Wholesale Banking and other Banking segments. Customers can choose where and how they want to Bank: 503 Bank liability branches, 133 asset branches, 417 ATMs and 645 rural business correspondent centres across the country, net Banking, mobile Banking and 24/7 toll free Banker-on-Call service.



Corporate Presentation – Q1 FY21

IDFC FIRST Bank | आई डी एफ सी फररे बेंक

Disclaimer

This presentation has been prepared by and is the sole responsibility of IDFC FIRST Bank (together with its subsidiaries, referred to as the "Company"). By accessing this presentation, you are agreeing to be bound by the trailing restrictions.

This presentation does not constitute or form part of any offer or invitation or inducement to sell or issue, or any solicitation of any offer or recommendation to purchase or subscribe for, any securities of the Company, nor shall it or any part of it or the fact of its distribution form the basis of, or be relied on in connection with, any contractor commitment therefore. In particular, this presentation is not intended to be a prospectus or offer document under the applicable laws of any jurisdiction, including India. No representation or warranty, express or implied, is made as to, and no reliance should be placed on, the fairness, accuracy, completeness or correctness of the information or opinions contained in this presentation. Such information and opinions are in all events not current after the date of this presentation. There is no obligation to update, modify or amend this communication or to otherwise notify the recipient if information, opinion, projection, forecast or estimate set forth herein, changes or subsequently becomes inaccurate.

Certain statements contained in this presentation that are not statements of historical fact constitute "forward-looking statements." You can generally identify forward-looking statements by terminology such as "aim", "anticipate", "believe", "continue", "could", "estimate", "expect", "intend", "may", "objective", "goal", "plan", "potential", "project", "pursue", "shall", "should", "will", "would", or other words or phrases of similar import. These forward-looking statements involve known and unknown risks, uncertainties, assumptions and other factors that may cause the Company's actual results, performance or achievements to be materially different from any future results, performance or achievements expressed or implied by such forward-looking statements or other projections. Important factors that could cause actual results, performance or achievements to differ materially include, among others: (a) material changes in the regulations governing our businesses; (b) the Company's inability to comply with the capital adequacy norms prescribed by the RBI; (c) decrease in the value of the Company's collateral or delays in enforcing the Company's collateral upon default by borrowers on their obligations to the Company; (d) the Company's inability to control the level of NPAs in the Company's portfolio effectively; (e) certain failures, including internal or external fraud, operational errors, systems malfunctions, or cyber security incidents; (f) volatility in interest rates and other market conditions; and(g) any adverse changes to the Indian economy.

This presentation is for general information purposes only, without regard to any specific objectives, financial situations or informational needs of any particular person. The Company may alter, modify, regroup figures wherever necessary or otherwise change in any manner the content of this presentation, without obligation to notify any person of such change or changes.



Results at a glance: IDFC FIRST Bank: Strong Strides across all the Strategic Priorities

We are happy to report that we are making strong progress on the guidance given at the time of merger.

<u>1. Strong Growth in Retail Assets:</u>

- Retail Book increased 26% YoY to **Rs. 56,043 crore** June 30, 2020 from **Rs. 44,642 crore** on June 30, 2019
- Retail constitutes 61% of funded loan assets June 30, 2020 including Inorganic portfolio, where the underlying assets are retail loans
- As per stated strategy, wholesale funded book decreased by 28% from Rs. 52,675 crore as on June 30, 2019 to Rs. 37,928 crore as on June 30, 2020
- Within Wholesale funded book, the Infrastructure loans **decreased by 34%** from **Rs. 20,322 crore** as on June 30, 2019 to **Rs. 13,416** crore as on June 30 2020, as per stated plan to wind down infrastructure financing business.

2. Strong growth in retail Liabilities

- CASA Deposits increased to Rs. 23,491 crore as on June 30, 2020 from Rs. 9,594 crore as on June 30, 2019, Y-o-Y increase of 145%
- CASA Ratio improved to **33.74%** as on June 30, 2020 from **14.57%** as on June 30 2019
- Strong CASA growth of **Rs. 2,830 crore** during Q1 FY21, despite disturbance of COVID and other local bank issues
- Retail deposits increased to Rs. 39,872 crore as on June 30, 2020 from Rs. 16,672 crore as on June 30, 2019, Y-o-Y increase of 139%.
- IDFC First Bank Fixed Deposit program have the highest safety rating of FAAA by CRISIL
- As per stated strategy to strengthen liabilities of the balance sheet, Certificate of Deposits (CD) was reduced from Rs. 20,058 crore as on June 30, 2019 to Rs. 7,212 crore as on June 30, 2020, a Y-o-Y reduction of 64%, CD are short term and institutional borrowing in nature, we have replaced them with retail FD and CASA deposits



Results at a glance: IDFC FIRST Bank: Strong Strides across all the Strategic Priorities

3. Strong growth in Core Earnings:

- a. <u>Strong NII Growth:</u> NII grew by 38% YOY from Rs. 1,174 crore in Q1 FY20 and by 4% QOQ from Rs. 1,563 crore to Rs. 1,626 crore in Q1 FY21
- **b.** <u>Strong NIM improvement:</u> NIM has improved to **4.53%** in Q1 FY21 as compared to **3.01%** in Q1 FY20 and **4.24%** in Q4 FY20.
- c. <u>Strong growth in Total Income (NII + Fees+ OI)</u>: Total income Grew 42% YOY from Rs. 1,485 crore in Q1 FY20 and de-grew by 9% QOQ from Rs. 2,314 crore in Q4 FY20 to Rs. 2,111 crore in Q1 FY21.
- d. <u>Strong Growth in Pre-Provisioning Operating Profit:</u>
 - PPOP grew 181% YOY and 13% QOQ to Rs. 892 crore in Q1 FY21 as compared to Rs. 318 crore in Q1 FY20 and as compared to Rs. 787 crore in Q4 FY20.
 - CORE PPOP (PPOP Net of treasury income), grew 69% YOY and 19% QOQ, to Rs. 555 crore in Q1 FY21 as compared to Rs. 328 crore in Q1 FY20 and as compared to Rs. 468 crore in Q4 FY20.
- e. <u>Provision</u>: The total provisions for Q1 FY 21 was Rs. 764 crores as compared to Rs. 1281 crores in Q1 FY 20. This includes additional COVID-19 related provision of **Rs. 375 crore** in Q1-FY21, over and above **Rs.225 crore** taken in Q4 FY20 for COVID 19.
- f. <u>Profit After Tax: The PAT for Q1 FY21 is reported at Rs. 94 crore as compared to Loss of Rs. 617 crore for Q1 FY20 and as compared to Profit of Rs.</u> 72 crore in Q4 FY20, up by 31%(QOQ). The bank reported second consecutive quarter of profits despite providing conservatively for COVID.
- g. Improved Cost to Income Ratio (excl. Trading gains): 68.72% for Q1 FY21 as compared to 78.06% in Q1 FY20 and compared to 76.54% in Q4 FY20.



4. Asset Quality of the Bank remains high

- Bank's Gross NPA reduced sequentially from **2.60%** as of March 31, 2020 to **1.99%** as of June 30, 2020.
- Bank Net NPA reduced sequentially from **0.94%** as of March 31, 2020 to **0.51%** as of June 30, 2020.
- Provision Coverage Ratio (PCR) has improved to 74.93% as of June 30, 2020 as compared to 49.76% as of June 30, 2019 and as compared to 64.53% as of March 31, 2020.

Strong Asset Quality on Retail Loan Book:

- Retail Asset Gross NPA stood at **0.87%** as of June 30, 2020 as compared to **1.77%** as of March 31, 2020 and **2.32%** as of June 30, 2019.
- Retail Asset's Net NPA stood at **0.24%** as of June 30, 2020 as compared to **0.67%** as of March 31, 2020 and **1.14%** as of June 30, 2019.
- The numbers above are benefited by the moratorium provided to customers.



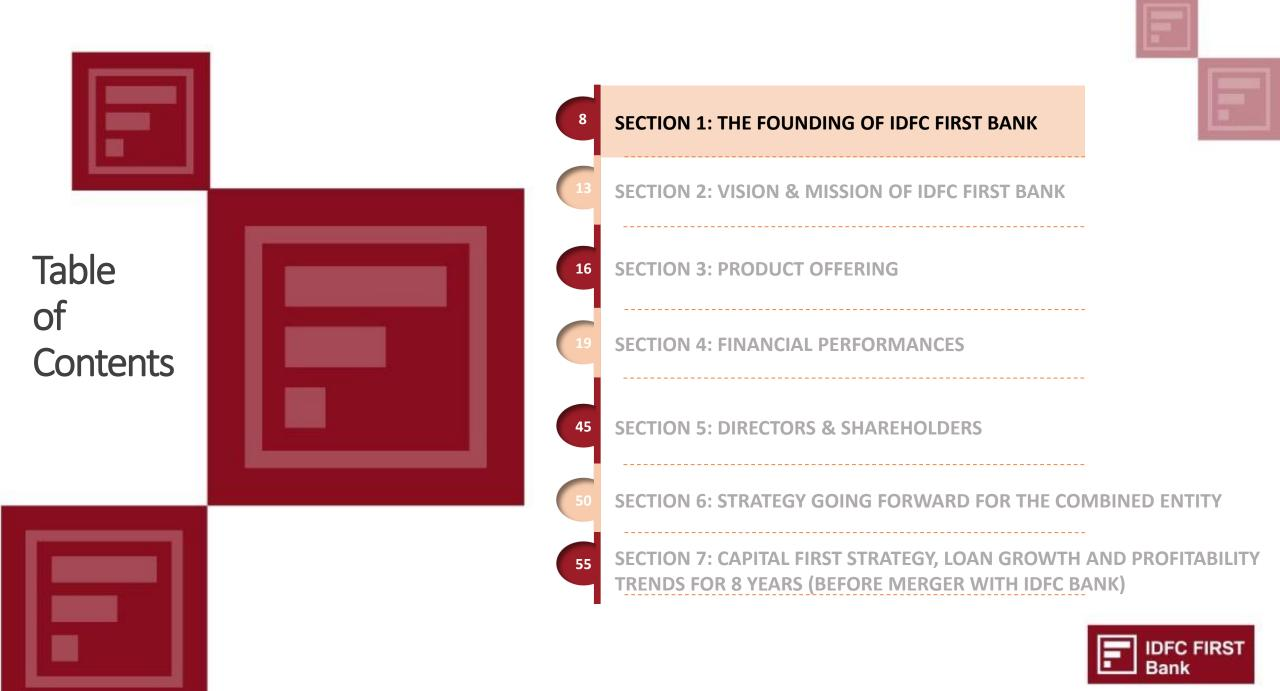
5. Strong Capital Adequacy:


- Capital Adequacy Ratio is strong at **15.03%** with CET-1 Ratio at **14.58%** as of June 30, 2020.
- The Bank has raised Rs. 2,000 crore of fresh equity capital during Q1 FY 21.

6. Franchise:

• The Branch Network now stands at **503** branches and **417** ATMs across the country as on June 30, 2020.







SECTION 1: The Founding of IDFC FIRST Bank

- Events Leading to Merger
 - ✓ Erstwhile IDFC Bank Origin & History
 - ✓ Erstwhile Capital First Origin & History
 - ✓ Merger between Erstwhile IDFC Bank and Erstwhile Capital First



Section 1: The Founding of IDFC FIRST Bank..



IDFC FIRST Bank was founded by the merger of Erstwhile IDFC Bank and Erstwhile Capital First on December 18, 2018.



Erstwhile IDFC BANK

IDFC Limited was set up in 1997 to finance infrastructure focusing primarily on project finance and mobilization of capital for private sector infrastructure development. Whether it is financial intermediation for infrastructure projects and services, whether adding value through innovative products to the infrastructure value chain or asset maintenance of existing infrastructure projects, the company focused on supporting companies to get the best return on investments. The Company's ability to tap global as well as Indian financial resources made it the acknowledged experts in infrastructure finance.

Dr. Rajiv Lall joined the company in 2005 and successfully expanded the business to Asset Management, Institutional Broking and Infrastructure Debt Fund. He applied for a commercial banking license to the RBI in 2013. In 2014, the Reserve Bank of India (RBI) granted an in-principle approval to IDFC Limited to set up a new bank in the private sector.

Following this, the IDFC Limited divested its infrastructure finance assets and liabilities to a new entity - IDFC Bank- through demerger. Thus IDFC Bank was created by demerger of the infrastructure lending business of IDFC to IDFC Bank in 2015. *Contd..*

Erstwhile CAPITAL FIRST LIMITED

Mr Vaidyanathan who had built ICICI Bank's Retail Banking business from 2000-2009 and was then the MD and CEO of ICICI Prudential Life Insurance Company in 2009-10, quit the group for an entrepreneurial foray to conclude a Management Buyout of a listed NBFC with the stated intent of converting it to a commercial bank financing small businesses.

During 2010-12, he acquired a significant stake in a real-estate financing NBFC through personal leverage, and launched businesses of financing small entrepreneurs and consumers (loan against property, two wheeler loans, micro enterprise loans, home loans, personal loans etc). The key focus was customers and purposes not financed by existing banks.

He built a prototype for such financing (Rs 12000-Rs. 30,000, ~\$300-\$500), built a loan book of Rs. 770 crore (\$130m, March 2011) within a year, and presented the proof of concept to many global private equity players for a management Buyout.

In 2012, he concluded India's largest Management Buyout, got fresh equity into the company and founded Capital First as a new entity with new shareholders, new Board, new business lines, and fresh equity infusion. *Contd..*



Section 1: The Founding of IDFC FIRST Bank..

Erstwhile IDFC BANK

Continued from page 6

The bank was launched through this demerger from IDFC Limited in November 2015. During the subsequent three years, the bank developed a strong and robust framework including strong IT capabilities for scaling up the banking operations.

The Bank designed efficient treasury management system for its own proprietary trading, as well as for managing client operations. The bank started building Corporate banking businesses. Recognizing the change in the Indian landscape, emerging risk in infrastructure financing, and the low margins in corporate banking, the bank launched retail business for assets and liabilities and put together a strategy to retailise its loan book to diversify and to increase margins.

Since retail required specialized skills, seasoning, and scale, the Bank was looking for inorganic opportunities for merger with a retail lending partner who already had scale, profitability and specialized skills.

As part of its strategy to diversify its loan book from infrastructure, the bank was looking for a merger with a retail finance institution with adequate scale, profitability and specialized skills.

Erstwhile CAPITAL FIRST LIMITED

Continued from page 6

.. Between March 31, 2010 to March 31, 2018, the Company's Retail Assets under Management increased from Rs. 94 crore (\$14m) to Rs. 29,625 crore (\$4 b, Sep 2018). The company financed seven million customers for Rs. 60,000 crore (\$8.5b) through new age technology models.

The company turned around from losses of Rs. 30 crore and Rs. 32 crore in FY 09 and FY 10 respectively, to Rs. 327 crore by 2018, representing a 5 year CAGR increase of 56%. The loan assets grew at a 5 year CAGR of 29%.

The ROE steadily rose from losses in 2010 to 15% by 2018. The market capitalization of the company increased ten-fold from Rs. 780 crore on in March 2012 at the time of the LBO to over Rs. 8000 crore in January 2018 at the time of announcement of the merger.

As per its stated strategy, the company was looking out for a banking license as it was a non-deposit taking NBFC and funding could be a constraint for growth.

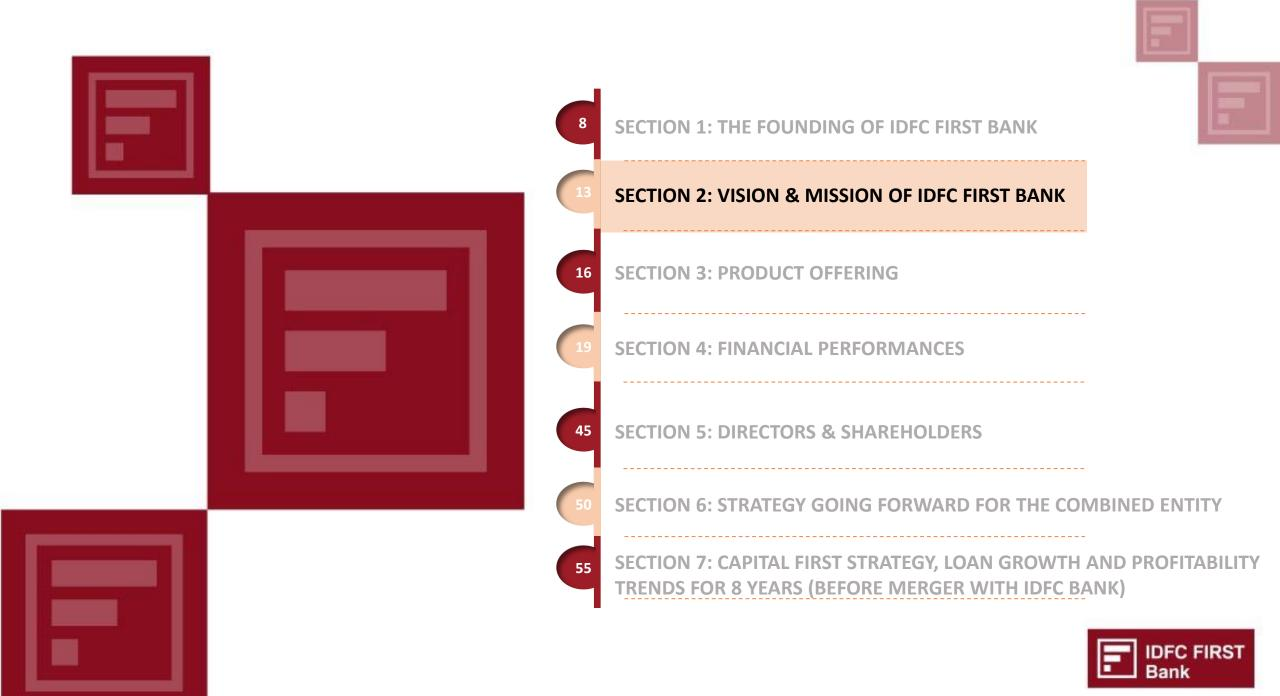
Erstwhile Capital First, as part of its stated strategy, was on the lookout for a commercial banking license in order to access retail deposits.



In January 2018, Erstwhile IDFC Bank and Erstwhile Capital First announced a merger. Shareholders of Erstwhile Capital First were to be issued 13.9 shares of the merged entity for every 1 share of Erstwhile Capital First.

Thus, IDFC FIRST Bank was founded as a new entity by the merger of Erstwhile IDFC Bank and Erstwhile Capital First on December 18 2018.





Section 2: Key excerpts from MD & CEO's Letter - Annual Report 2018-19

Theme of inaugural Annual Report after merger AR 18-19: "A New Beginning"

Our founding philosophy:



"The founding years, which I call the next five years, are particularly important, as the DNA we establish now will be hard to correct later. We will make every effort to sell the right products to customers, avoid mis-selling, avoid selling such third-party products that make wonderful fees for us but at the cost of expensive products for the customer. If we make a mistake, we will apologise and correct it. After all, we do not want to take this Bank to great heights in profits and profitability while having earned any penny that truly does not belong to us."

Strategy for the Bank:

We plan to implant the erstwhile Capital First's tried and tested model of financing small entrepreneurs and consumers [a retail franchise, growing at 29% per annum and 5-year profit CAGR of 55%, (FY18 PAT grew by 37%)], on a bank platform, (IDFC Bank's strong branch network of 242 and growing, excellent technology stack, quality internet and mobile banking, and strong rural presence). "

V Vaidyanathan, MD & CEO, IDFC FIRST Bank

Our Vision

We want to create the world's best bank, right here in India, for aspiring Consumers and Entrepreneurs.

Our Mission

We want to touch the lives of millions of Indians in a positive way by providing high-quality banking products and services to them, with particular focus on aspiring consumers and entrepreneurs of our new India, using contemporary technologies.

#alwaysyoufirst

When IDFC FIRST Bank was formed with the merger between erstwhile Capital First and erstwhile IDFC Bank, we deliberated a lot on what our founding theme should be and finalised on the theme 'Always You First' - where 'You' refers to our customer. This theme cuts across the entire organisation and binds the bank to a single theme.



Section 2: Key excerpts from MD & CEO's Letter - Annual Report 2019-20

Theme of 2nd Annual Report after merger: AR 19-20: "Building a Strong Foundation"

"

The financial year 2019-20 was a year of building the foundation for the Bank. This was a year of non-stop, high octane action at our Bank; we completed the merger, integrated two systems, technology, processes and people, re-defined reporting hierarchies, energised the teams, went all out for retail liabilities (up 157%), grew retail loans (up 40%), changed the composition of the balance sheet, reduced dependence on institutional deposits, reduced Top-20 borrower exposure percentages, reduced Top-20 depositor percentages, dealt with unexpected hits on some wholesale banking accounts, appointed a brand ambassador, dealt with COVID-19 and lockdowns, raised ₹ 2,000 crore of equity capital in the midst of the lockdown, and are submitting this annual report to you from behind screens.

"

"

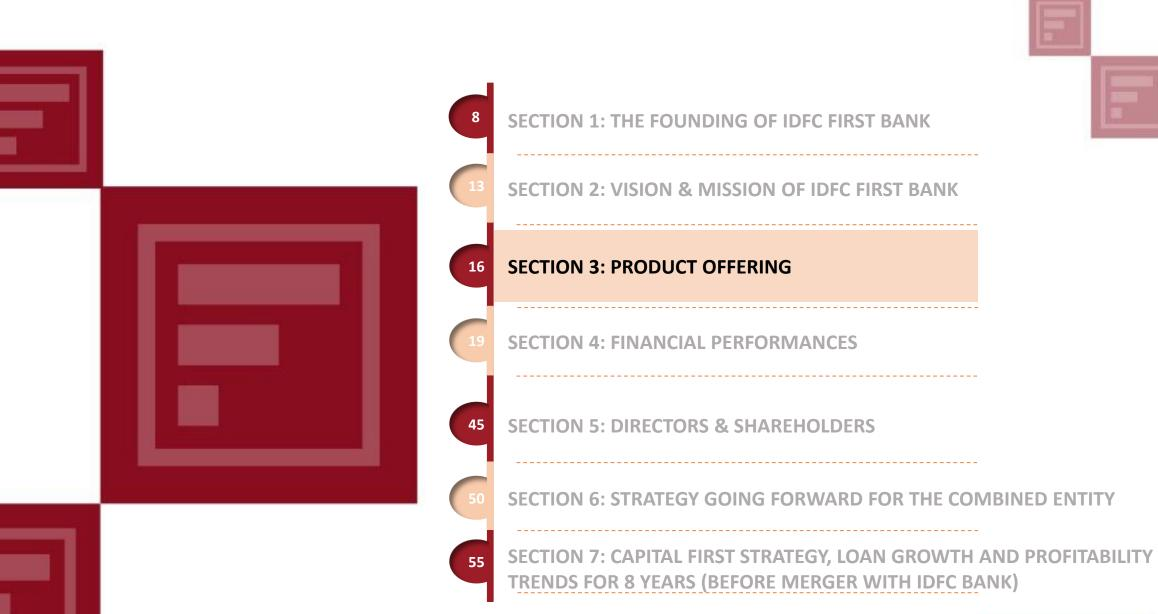
Our Bank enjoys an excellent brand image. Q4 FY20 was, without doubt, the most trying period of our lifetime. Global indices crashed 20-25%, and NYSE shut down at lower circuit breakers, twice in March 2020. Our own stock exchanges were crashing by the day due to COVID-19. There was total panic in the markets. At the same time, news about one private sector bank was quite negative and that bank was put on moratorium by the regulatory authorities. You will be happy to note even in a quarter of such chaos, the Retail Deposits of our Bank grew by ₹ 4,658 crore in Q4 FY20 alone, representing a sequential QoQ growth of 16%. Such is the confidence our Bank enjoys in the market.

"

Growth, you will agree, is not an issue in India. Mid-teens ROE can be built for sure, most good banks have achieved it. Our incremental margins are strong. Our business is highly scalable. We have a very high level of corporate governance. We focus on the customer. I believe it is inevitable that value will be created in this approach.

Culture is not just about how things get done around here, it's a much longer list such as, about how people conduct themselves in office and in society, how committed they are to the mission, how to resolve conflicts, not using offensive or abusive words, imbibing the organisation's policy that the customer comes first and so on.







<u>Section 3</u>: Product Offering (Assets) – IDFC FIRST Bank offers a bouquet of loan products..

.. across varied customer segments including MSMEs and Consumers in different parts of India



Loan Against Property: Long term loans to MSMEs after proper evaluation of cash flows; against residential or commercial property



Business Loans: Unsecured Loans to the selfemployed individual or entity against business cashflows



Consumer Durable Loans: financing to individuals for purchasing of LCD/LED panels, Laptops, Air-conditioners etc



Two Wheeler Loans: To the salaried and selfemployed customers for purchasing new two wheelers



Home Loans: To the salaried and selfemployed customers for purchasing house property



Micro Enterprise Loans: Loan solutions to small business owner



Commercial Vehicle Loans: Term Loans for individuals and firms for purchasing new and pre-owned CVs



JLG Loan for Women: Sakhi Shakti Ioan is especially designed as the livelihood advancement for women, primarily in rural areas



Pre-owned Car Loan: To the salaried and selfemployed customers for purchasing a pre-owned car




Personal Loans: Unsecured Loans to the salaried and self-employed customers for fulfilling their financial needs

Apart from these products, IDFC FIRST Bank also offers Working Capital Loans, Corporate Loans for Business Banking and Corporate Customers in India



Section 3: Product Offerings – Liabilities, Payments and other Services

IDFC FIRST Bank provides wide range of Deposit facilities along with Wealth Management, Forex Services, Cash Management Services and Insurance services to its customers across different segments.



Get up to 2% interest p.a. on your IDFC FIRST Bank Savings Account Earn on the entire balance starting from the first rupee

Deposit Accounts:

- ✓ Savings Account
- ✓ Current Account
- ✓ Corporate Salary Account
- ✓ Fixed Deposit
- ✓ Recurring Deposit

Wealth Management Services, Investments and Insurance Distribution:

- ✓ Investment Solutions
- ✓ Personal Insurance Solutions
- ✓ Business Insurance Solutions
- ✓ Mutual Funds distribution
- ✓ Life, Health and General Insurance distribution



Payments and Online Services:

- ✓ Debit Cards & Prepaid Cards
- ✓ NACH & BHIM UPI




Forex Services:

- ✓ Import and Export Solutions
- ✓ Domestic Trade Finance
- ✓ Forex Solutions and Remittances
- ✓ Overseas Investments & Capital A/C Transactions









SECTION 4: FINANCIAL PERFORMANCE OF THE BANK FOR Q1 FY21

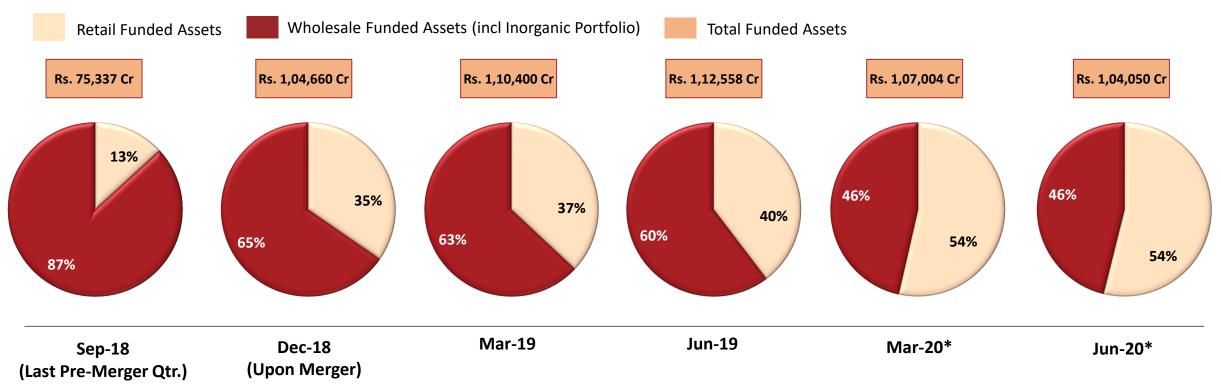
Assets Update

- Update on Liabilities
- Key Business & Financial Parameters
 - ✓ COVID-19 Impact
 - ✓ Income Statement
 - ✓ Balance Sheet
 - ✓ Capital Adequacy



Section 4: Retail loans as a % of total loans has improved strongly after merger.

The Bank proposes to follow the strategy guided earlier - building strong capabilities on financing consumers, MSMEs, small businesses and other retail loans which is a large opportunity in India. We have strong capabilities on this front, have strong incremental margin, and the portfolio is diversified.



The Retail contribution to the overall Loan Assets is 61% as of June 30, 2020, if we include inorganically acquired portfolio (mostly PSL) as the underlying assets are retail loans,

21

F

IDFC FIRST

*The figures above are gross of Inter-Bank Participant Certificate (IBPC) transactions.

Section 4: Trend of Retail Funded Assets over the quarters.

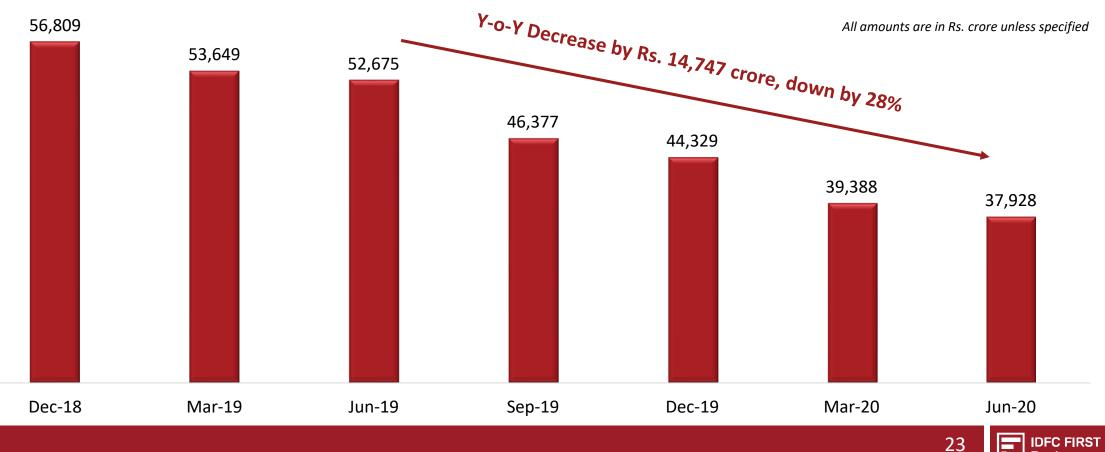
• The retail loan book of erstwhile Capital First sustainably grew at CAGR of 35% over last 5 years and CAGR *All amounts are in Rs. crore unless specified* of 96% over last 8 years since 2010 to reach Rs. 30,000 crore from Rs. 94 crore in 2010.

• The Company focused on growing the SME Loans including LAP, Consumer Loans and Affordable Housing Loans

Y-O-Y Increase by Rs. 11,401 crore, growth of 26% Erstwhile IDFC Bank which started its retail loan • book in 2016, primarily focused on prime home loans and rural micro finance Given the opportunity in the retail financing in ٠ 56,043 India and our skillsets and capabilities in this 53,685 space, we are confident that we can sustain the growth of this business at ~ 25% over the next 48,069 many years. 44,642 40,812 36,236 Mar-20 Jun-20 Dec-18 Mar-19 Jun-19 Sep-19 Dec-19 22 **IDFC FIRST**

Section 4: Trend of Wholesale Funded Assets over the quarters.

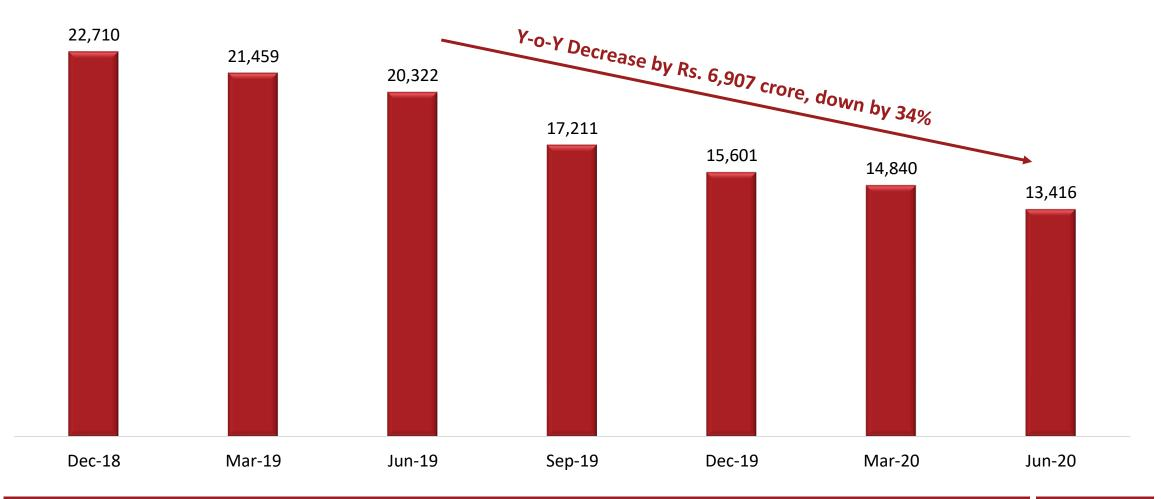
- Erstwhile IDFC Bank had a large corporate and infrastructure loan book of Rs. 54,084 crore whereas erstwhile Capital First had a small wholesale ٠ loan book of Rs. 3,053 crore as of Sep,2018.
- Post merger, the Bank has gradually reduced the overall Wholesale Funded Assets of the combined entity, in order to diversify the loan book ٠ and for better margins.



IDFC FIRST Bank

<u>Section 4</u>: As per stated strategy at merger, the Infrastructure Loan Book has been reduced steadily post the merger

All amounts are in Rs. crore unless specified





Section 4: Total Funded Assets Breakup

In Rs. Crore	Jun-19	Sep-19	Dec-19*	Mar-20*	Jun-20*	Growth% (YoY)	Growth% (QoQ)
Mortgage Loans	15,620	16,929	19,023	20,314	20,288	30%	0%
Consumer Loans	16,212	17,159	19,152	19,971	19,211	18%	-4%
MSME Loans	7,925	8,491	9,559	10,338	9,775	23%	-5%
Rural Micro Finance	4,885	5,491	5,951	6,687	6,769	39%	1%
Total Retail Funded Assets (A)	44,642	48,069	53,685	57,310	56,043	26%	-2%
Corporates	32,352	29,165	28,728	24,548	24,512	-24%	0%
- Emerging Large Corporates	9,145	8,345	7,419	6,629	6,411	-30%	-3%
- Large Corporates	2,415	2,438	2,121	1,540	1,832	-24%	19%
- Financial Institutional Group	12,933	12,610	13,604	12,645	12,036	-7%	-5%
- Others	7,860	5,772	5,584	3,733	4,231	-47%	13%
Infrastructure	20,322	17,211	15,601	14,840	13,416	-34%	
Total Wholesale Funded Assets (B)	52,675	46,377	44,329	39,388	37,928	-28%	-4%
PSL Inorganic (C)	12,268	10,318	8,913	7,954	7,732	-37%	-3%
SRs and Loan Converted into Equity (D)	2,973	2,892	2,770	2,351	2,347	-21%	0%
Total Funded Assets (A)+(B)+(C)+(D)	112,558	107,656	109,698	107,004	104,050	-8%	-3%

*The figures above are gross of Inter-Bank Participant Certificate (IBPC) transactions.



Section 4: Sharp improvement in NIM from 2.89% (merger quarter) to 4.53% in Q1 FY21.

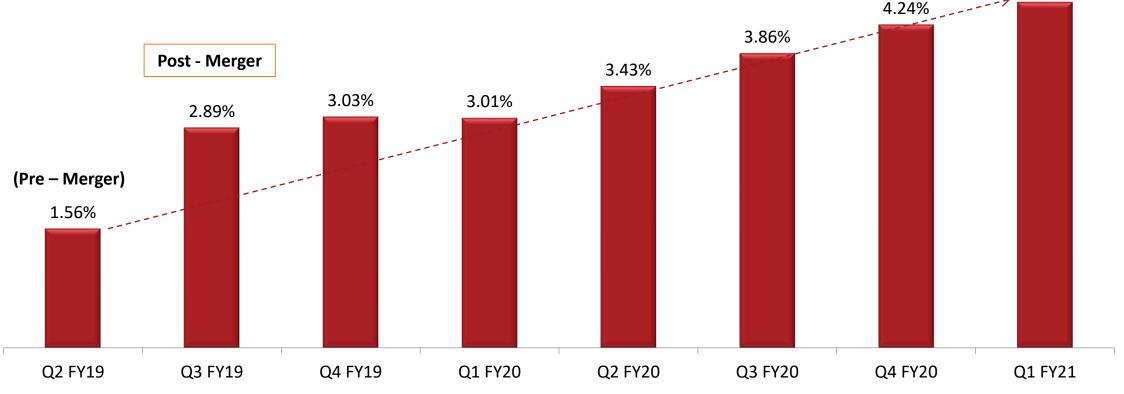
• The NIM of the standalone Bank IDFC bank was 1.56% in September 2018, which was the last quarter prior to the merger in December 2018. On merger, the NIM increased to 2.89%. This has fast accelerated to 4.53% in the Q1 FY21.

4.53%*

IDFC FIRST

26

- NIMs have increased every quarter due to gradual shift towards retail banking businesses.
- As per our earlier guidance, we aspire to take it to 5-5.5% in the next 5 years. We are confident of getting there.



*Excluding Rs. 20 crore of interest recovery on account of one infrastructure loan which was classified as NPA

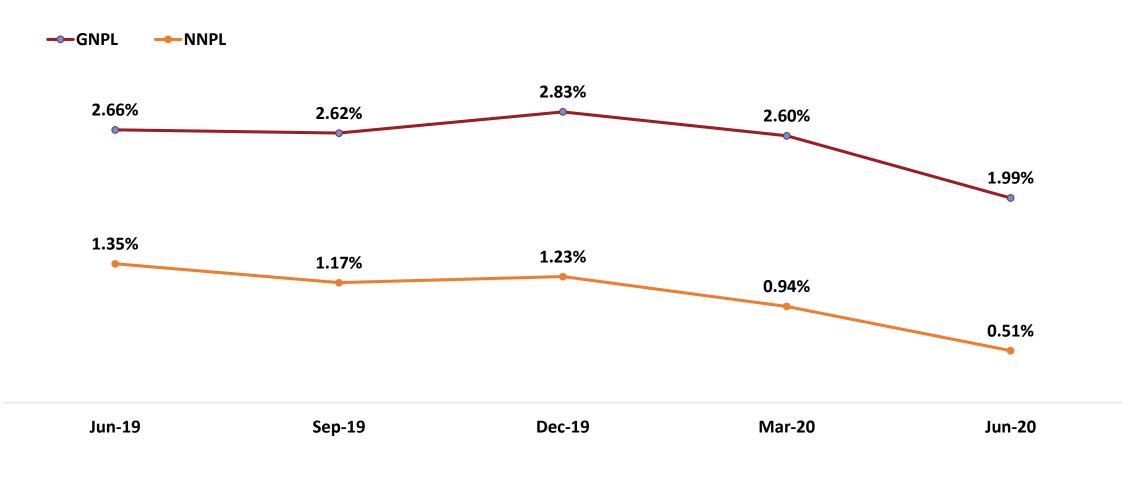
Section 4: Bank maintains strong overall Asset Quality, Retail Asset quality remains high

In Rs. Crore	Jun-19	Sep-19	Dec-19	Mar-20	Jun-20
GNPL	2,419	2,306	2,511	2,280	1,742
Provisions for GNPL	1,203	1,294	1,440	1,471	1,305
NNPL	1,216	1,012	1,071	809	437
GNPA (%)	2.66%	2.62%	2.83%	2.60%	1.99%
NNPA (%)	1.35%	1.17%	1.23%	0.94%	0.51%
Provision Coverage Ratio %	49.73%	56.11%	57.35%	64.53%	74.93%

- As of June 30, 2020, after considering the moratorium impact, the Gross NPA % of the Retail Loan Book was at 0.87% (as compared to 1.77% as of March 31, 2020) and Net NPA % of the Retail Loan Book of the Bank was at 0.24% (as compared to 0.67% as of March 31 2020).
- The asset quality trends for the combined bank has been consistently high at GNPA of around 2%, and Net NPA of around 1% over a long period, i.e over 10 years of operation. The combined experience of Capital First since 2010 has been considered for this purpose as the experience of the bank as the book as well as capabilities of origination, monitoring and collections has been combined into the merged entity IDFC FIRST Bank.
- The above NPA figures include the benefit of moratorium granted to the customers including the overdue accounts which were at standstill.



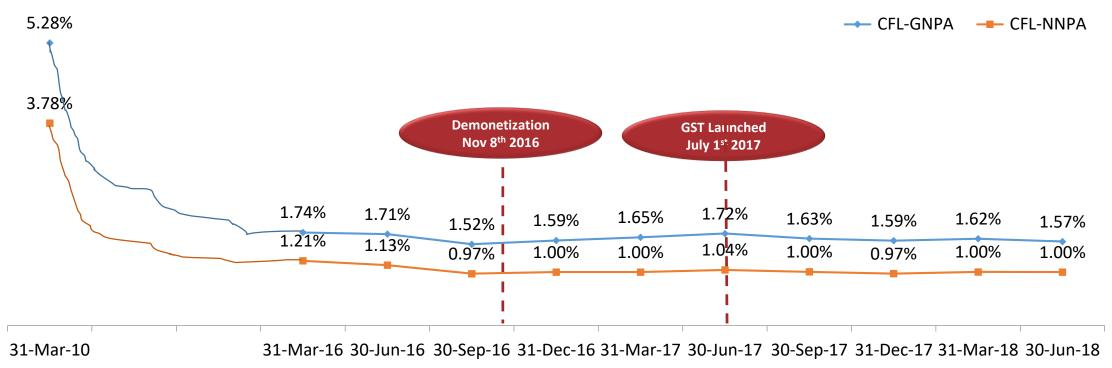
Section 4: Gross and Net NPA of the Bank have reduced over the last five quarters.





<u>Section 4:</u> Since Retail Loans model imported from Capital First is the key model for loans going foward, we present asset quality trends over the last 8 years at Capital First as below as a demonstration of our trend in asset quality and our capabilities in this space. The incipient retail loan of erstwhile IDFC bank is also demonstrating strong asset quality.

Since most of the loan book in the merged entity has been built and seasoned in Capital First prior the merger and the same model is being scaled up now, we present below the asset quality trends of the book in Capital First which have stayed continuous steady over the years, i.e. Gross NPA ~2% and Net NPA ~1%. The portfolio remained stable even after being stress tested through economic slowdown in 2010-2014, demonetization (2016), GST implementation (2017) and economic slowdown in recent times. Hence gives us confidence to grow in future on this strong asset quality model.



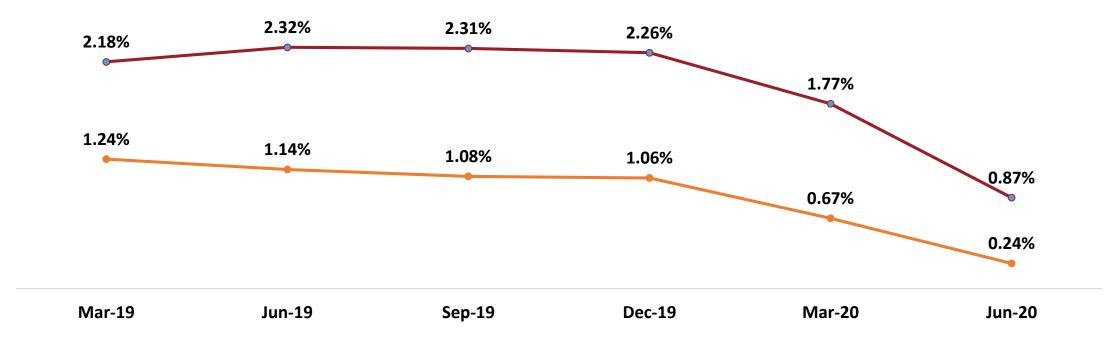
Note: NPA recognition norm migrated to 90 dpd effective from 01 April, 2017.



<u>Section 4</u>: Gross and Net NPA pertaining to Retail Loans have broadly remained steady, and showed a reducing trend over the last six quarters on the banking platform.

Even post-merger, the asset quality trends have remained stable for the Bank. Prior to COVID-19 and related lockdowns, the Gross and Net NPA on the retail advances of the Bank were coming down gradually.

---Gross NPA ---Net NPA



IDFC FIRST Bank

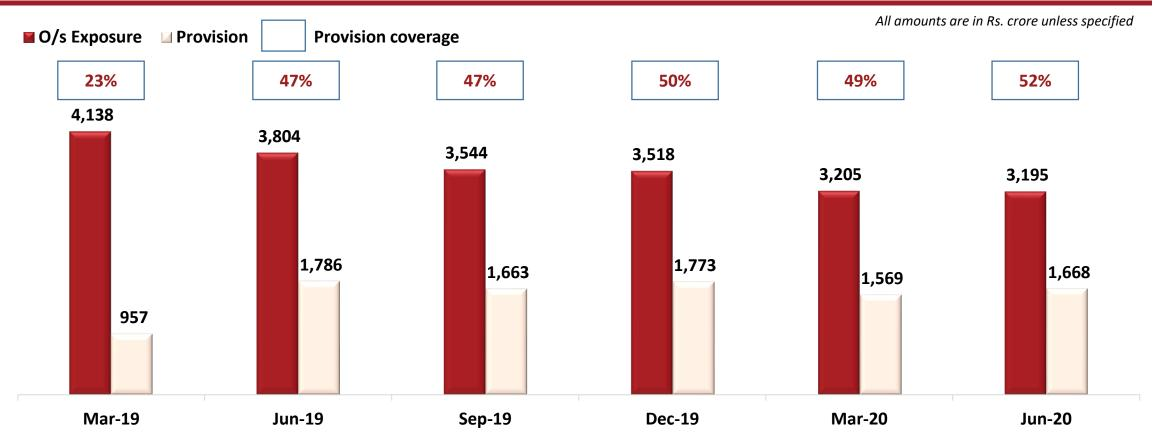
30

<u>Section 4</u>: Apart from NPA accounts, Bank has proactively identified certain accounts, which are standard on the books but are assessed to be stressed, and taken provisions for the same proactively.

Client Description (Rs. Crore)	O/S Exposure	Provision	PCR%	Comments
Toll Road (BOT) project in MH	239	12	5%	Repayments are regular thus far but certain developments at the company give us reason to believe that repayments may get delayed in future. Possibility of eventual economic loss, though low, may arise.
Toll Road Projects in TN	45	10	23%	The accounts were current and the repayments regular prior to the lockdown. The accounts are currently under moratorium. There is a concern as concession agreement may get cancelled due to O&M issues. It is likely to cause moderate economic losses going forward.
Wind Power Projects in AP, GJ, KN, RJ	166	92	55%	The account is currently under moratorium but repayments have been regular in the past. The company has experienced delay in repayment from certain discoms after change of government; repayment may be delayed, but eventual economic loss may be low.
Solar Projects in RJ	88	-	0%	The account is currently under moratorium but repayments have been regular in the past. Due to Operations and Maintenance issues , the generation of cash flows are under stress lately.
Thermal Power Project in Odisha	548	548	100%	Account under moratorium; there are delayed payment receipts from three discoms due to PPA related dispute. While the account may become NPA, possibility of any significant economic loss is low. There is a public announcement on change of promoters but the transaction is on hold due to COVID19 situation.
Wind Power Projects in KN and RJ	22	18	80%	Repayments were regular in the past. One of the accounts is under moratorium. No delay in discom payments in Karnataka but there is delay in discom payments in Rajasthan; eventual economic loss may be low.
Toll Road Project in Punjab	17	17	100%	Account under moratorium. The company has been servicing the lenders with delays as toll receipts have reduced due to alternate road; eventual economic loss may be low.
Coal beneficiation & thermal power in Chattisgarh	82	16	19%	Account under moratorium; Repayments have been regular in the past, with no overdues as new promoter has taken over; still under watch-list; eventual economic loss may be low.
Toll Road Projects in MH	927	154	17%	Account under moratorium. Due to COVID-19 related lockdown, the revenue from the tolls have been impacted but improving gradually. The repayment has been consistently delayed (SMA2) but regular prior to the lockdown. Possibility of eventual economic loss is considered low.
Logistics Company in Karnataka	100	53	53%	The group has been under financial stress and company's activity levels have reduced significantly resulting in default on debt obligations. The Bank has initiated legal proceedings against the company.
Large Housing Finance Company in Mumbai	596	460	77%	The company's operations have virtually ceased, they have defaulted on repayments, and the company has been referred to NCLT. We expect significant principal loss from this account against our exposure and adequate provision has been made. We have sold half of our exposure in July with minimal additional loss vis-à-vis existing provisions.
Diversified Financial Conglomerate in Mumbai	365	288	79%	These companies have been in significant stress and have defaulted on repayments. We expect significant principal loss from these accounts against our exposure and adequate provisions have been made.
Total Stressed Pool Identified	3,195	1,668	52%	




<u>Section 4</u>: Exposure to identified Stressed Assets mentioned in previous slide, has reduced by Rs. 943 crore during the last 6 quarters, a reduction of 23%. PCR increases to 52%.



- Apart from the accounts mentioned above, the Bank had also marked one large telecom account as stressed and provisioned 50% against the total outstanding of Rs. 3,244 Cr (Funded – Rs. 2,000 crore and Non-Funded – Rs. 1,244 crore) in the quarter ending on 31 December 2019 based on telecom market conditions.
- The Bank continues to carry the same provision for the account as of 30 June 2020. The said account is current and has no overdues as of 30 June 2020.





SECTION 4: FINANCIAL PERFORMANCE OF THE BANK FOR Q1 FY21

Assets Update

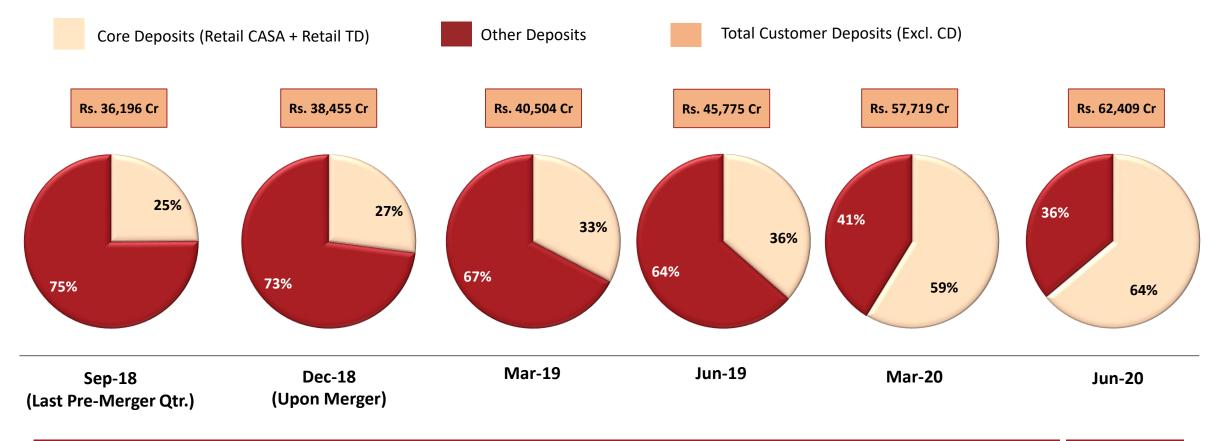
• Update on Liabilities

- Key Business & Financial Parameters
 - ✓ COVID-19 Impact
 - ✓ Income Statement
 - ✓ Balance Sheet
 - ✓ Capital Adequacy



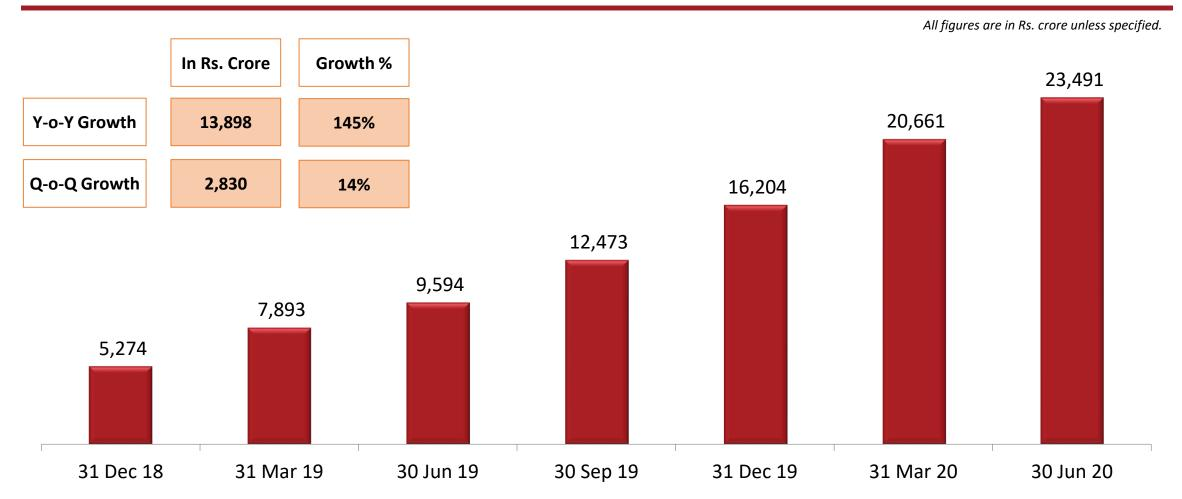
<u>Section 4</u>: The Bank has made rapid progress in retailisation of Liabilities. Retail liabilities now comprise 64% of customer deposits, up from 25% at merger.

The Bank is focused for retailisation of the liabilities which is evident by the growth in its Core Deposits. Such Deposits are sticky and sustainable in nature in comparison to traditional institutional borrowings. Core Deposits (Retail CASA + Retail Term Deposits) as a % of Total Customer Deposits of the Bank as on June 30, 2020 were **64%** as compared to **27%** as on December 31, 2018 (merger quarter).





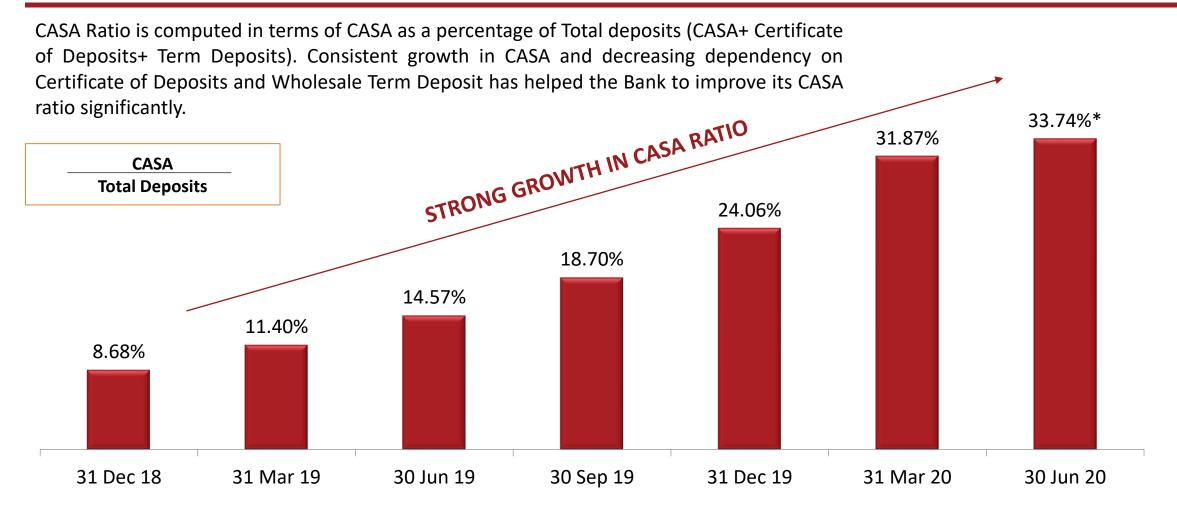
Section 4: CASA deposits have registered a strong YOY growth of 145%



\$Excluding deposits from NHB which are one-time/ temporary in nature and are considered as non-sustainable in nature with fluctuating balance. This was a special deal which has already expired in June 2020. Otherwise the Total CASA balance as of June 30, 2020 would have been Rs.23,703 crore.



<u>Section 4</u>: CASA Ratio has improved rapidly over last 6 quarters since merger to reach 33.7%



*This is excluding CASA deposits of Rs. 211 crore from NHB which is non-sustainable in nature with fluctuating balance. This was a special deal which has expired in June 2020. Including this, the CASA to total deposits ratio would have been 33.94%.



<u>Section 4</u>: The Bank continues to see strong growth in Retail Deposits which has reduced the dependence on wholesale deposits and borrowings and brought more stability.

In Rs. Crore	Jun-19	Mar-20	Jun-20	YOY %	QOQ%
Legacy Long Term Bonds	13,865	12,013	10,638	-23%	-11%
Infra Bonds	10,434	10,434	10,166	-3%	-3%
Refinance	13,379	14,738	12,000	-10%	-19%
Other Borrowings	23,966	12,984	12,471	-48%	-4%
Total Borrowings (A)	61,644	50,169	45,274	-27%	-10%
CASA	9,594	20,661	23,491	145%	14%
Term Deposits*	36,181	37,058	38,917	7.6%	5.0%
Total Customer Deposits (B)	45,775	57,719	62,409	36%	8%
Certificate of Deposits (C)**	20,058	7,111	7,212	-64%	1%
Money Market Borrowings (D)	14,399	7,228	7,123	-51%	-1%
Borrowings + Deposits (A)+(B)+(C)+(D)	141,876	122,227	122,018	-14%	0%
CASA % of Deposits	14.57%	31.87%	33.74%		
Customer Deposits as % of Borrowings + Deposits	32.26%	47.22%	51.15%		

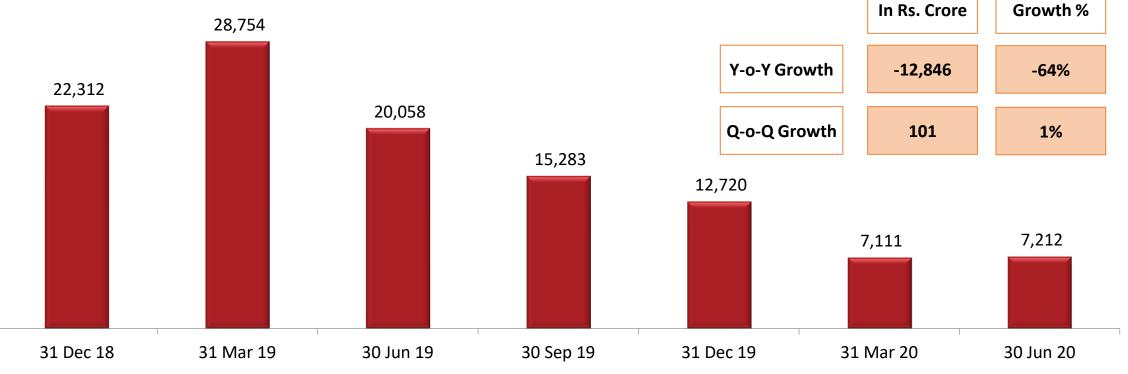
* Though the customer Term Deposits are Rs. 38,917 crores, the underlying composition of Terms Deposits have improved substantially. Retail Term Deposits were up 92% over last year and Wholesale Term Deposits were reduced by 26% YOY, resulting in combined growth of Term Deposits at 7.6%

** The reduction in Certificate of Deposits by 64% YoY represents our direction to increase CASA and Retail Deposits which are more sticky in nature.




<u>Section 4</u>: Declining Certificate of Deposits as per the stated Strategy to reduce short term institutional borrowings to strengthen the balance sheet.

- In March 2019, we started the process to reduce our dependence on Certificate of Deposits and have consciously brought it down every quarter since then by repaying the same through Retail Deposits which is stable and long term by nature.
- The borrowing through Certificate of Deposits (CD) of the Bank has reduced by **64%** on YOY basis to **Rs. 7,212 crore** as on June 30, 2020 from **Rs. 20,058 crore** as of June 30, 2019.







SECTION 4: FINANCIAL PERFORMANCE OF THE BANK FOR Q1 FY21

- Assets Update
- Update on Liabilities
- Key Business & Financial Parameters
 - ✓ COVID-19 Impact
 - ✓ Income Statement
 - ✓ Balance Sheet
 - ✓ Capital Adequacy



Section 4: Update on COVID-19 Situation and Moratorium

Banking Operations

- During Q1-FY20, the nation-wide lockdown due to COVID19 pandemic stayed for the first two months of the last quarter and often continuing in a localized manner.
- In the midst of such situation, the Bank continued to service its customers in all possible ways emphasizing on technology driven solutions and grew its business gradually, both for deposits and loans, as well as opened new branches.
- The branches of the Bank have remained open during this emergency time and the employees have efficiently helped their customers for all their needs in this situation, while remaining under the guidelines as prescribed by the Government Authorities.



The Bank introduced video-based KYC to onboard customers remotely



Mobile ATM for the Housing Societies



Section 4: Update on COVID-19 Situation and Moratorium .. continued

Disbursals

- During April 2020, the incremental disbursals on the retail loan book came practically to a halt due to intense lockdown across the country but revived gradually since end of May 2020 as the lockdowns were gradually relaxed.
- The Emergency Credit Line Guarantee Scheme by the Government of India has been an excellent initiative to revive the businesses for the MSMEs and we have been participating wholeheartedly to extend to our eligible customers under this scheme.
- In some of the business segments, the disbursals improved very fast, especially due to some pent up demand. We have experienced good recovery in the rural segments as well as the collection efficiencies gradually improved from the level in April 2020.

Moratorium & Related Provisioning

- During May 2020, the RBI also announced the second phase of moratorium till end of August 2020 and the Bank accordingly extended moratorium to its eligible customers based on their requests.
- For the second phase, till date, the Bank has provided moratorium to 28% of its customers based on the value.
- Out of this, in Retail Financing segment including rural portfolio the moratorium percentage is 23% and 35% is in the wholesale financing portfolio.
- In Q4 FY 20, the Bank took COVID-19 related provision of Rs. 225 crore in the quarter ending on March 31, 2020. During Q1 FY 21, the bank has taken additional provisions for COVID 19 of Rs. 375 crores.



Section 4: Income Statement - Quarterly

In Rs. Crore	Q1 FY20	Q4 FY20	Q1 FY21	Growth (%) Q-o-Q	Growth (%) Y-o-Y
Interest Income	3,793	3,956	3,831	-3%	1%
Interest Expense	2,619	2,392	2,205	-8%	-16%
Net Interest Income	1,174	1,563	1,626	4%	38%
Fee & Other Income	321	432	148	-66%	-54%
Trading Gain	(10)	319	337	6%	
Operating Income	1,485	2,314	2,111	-9%	42%
Operating Expense	1,167	1,527	1,219	-20%	4%
Pre-Provisioning Operating Profit (PPOP)	318	787	892	13%	181%
PPOP (Excluding Trading Gain)	328	468	555	19%	69%
Provisions	1,281	679	764*	12%	-40%
Profit Before Tax	(963)	107	128	19%	
Тах	(346)	36	34	-5%	
Profit After Tax	(617)	72	94	31%	

* This includes COVID-19 related additional provision of Rs. 375 crore for the quarter Q1-FY21.



Section 4: Balance Sheet

In Rs. Crore	Jun-19	Mar-20	Jun-20	Growth (%) (Y-o-Y)	Growth (%) (Q-o-Q)
Shareholders' Funds	17,545	15,343	17,436	-1%	14%
Deposits	66,226	65,108	69,832	5%	7%
- Retail Deposits	16,672	33,924	39,872	139%	18%
- Wholesale Deposits	49,553	31,184	29,959	-40%	-4%
Borrowings	76,044	57,397	52,397	-31%	-9%
Other liabilities and provisions	8,891	11,353	10,975	23%	-3%
Total Liabilities	168,705	149,200	150,641	-11%	1%
Cash and Balances with Banks and RBI	7,200	4,191	5,932	-18%	42%
Net Funded Assets	108,035	98,062	97,940	-9%	0%
- Net Retail Funded Assets	44,453	54,848	55,741	25%	2%
- Net Wholesale Funded Assets*	63,582	43,214	42,199	-34%	-2%
Investments	43,223	35,841	35,942	-17%	0%
Fixed Assets	919	1,038	1,079	17%	4%
Other Assets	9,328	10,069	9,747	4%	-3%
Total Assets	168,705	149,200	150,641	-11%	1%

*includes credit investments (Non-Convertible Debentures, RIDF, PTC, SRs and Loan Converted into Equity)



Section 4: Capital Adequacy Ratio is 15.03% with CET-1 Ratio at 14.58%

In Rs. Crore	Jun-19	Mar-20	Jun-20
Common Equity	16,340	14,690	17,065
Tier 2 Capital Funds	156	90	538
Total Capital Funds	16,496	14,780	17,593
Total RWA	1,17,733	1,10,481	1,17,077
CET 1 Ratio (%)	13.88%	13.30%	14.58%
Total CRAR (%)	14.01%	13.38%	15.03%

- The regulatory requirement for the Capital Adequacy Ratio is **10.875%** with CET-1 Ratio at **7.375%** and Tier I at **8.875%** as per the RBI Guidelines.
- The Bank has raised Rs. 2,000 crore of Equity Capital through the preferential issue during the quarter





IDFC FIRST

Section 5: Board of Directors



Mr. V. Vaidyanathan is the first Managing Director and CEO of IDFC FIRST Bank, a bank founded by the merger of Erstwhile Capital First and Erstwhile IDFC Bank in December 2018. He is a banker turned entrepreneur turned banker by merging the NBFC he founded with an existing commercial bank. He holds shares and options totalling 3.60% of the equity of the company on a fully diluted basis.

Prior to this role, he founded Capital First Limited by first acquiring an equity stake in an existing NBFC, and then executing a Leveraged Management Buyout (MBO) by securing an equity backing of Rs. 810 crore in 2012 from PE Warburg Pincus. The MBO included (a) buyout of majority and minority shareholders through Open Offer to public; (b) Fresh capital raise of Rs. 100 crore into the company; (c) Reconstitution of the Board of Directors (d) Change of business from wholesale to retail lending; (e) Creation of a new brand "Capital First".

As part of his entrepreneurial foray, he left ICICI Group in 2010 and acquired a stake in a small start-up NBFC. He then exited legacy businesses of Real estate financing, Foreign Exchange, Broking, Investment management businesses and instead transformed the company into a large retail financing institution with operations in more than 225 locations across India. Between March 2010 to September 2018, he grew the retail financing book from Rs. 94 crore (\$14 million) to Rs. 29,625 crore (\$4.06 billion), grew the Equity Capital from Rs. 690 crore (\$106 million) to Rs. 2,928 crore (\$401.1 million) reduced Gross NPA from 5.36% to 1.94% & reduced Net NPA from 3.78% to 1.00%, and from losses of Rs. 32 crore to Profits of Rs. 328 crore (FY 18) Under his leadership, Company's long term credit rating was upgraded four notches to AAA.

Earlier, he joined ICICI Limited in early 2000 when it was a Domestic Financial Institution (DFI) and the retail businesses he built helped the transition of ICICI from a DFI to a Universal Bank. He built the Retail Banking Business for ICICI Limited since its inception, and grew ICICI Bank (post merger in 2002) to 1411 Bank branches in 800 cities, 25 million customers, a vast CASA and retail deposit base, branch, internet and digital banking, built a retail loan book of over Rs. 1,35,000 crore (\$20 billion) in Mortgages, Auto loans, Commercial Vehicles, Credit Cards, Personal Loans. In addition, he also built the SME business and managed the Rural Banking Business for the bank. These businesses helped the conversion of the institution to a universal bank renowned for retail banking.

He was appointed the Executive Director on the Board of ICICI Bank in 2006 at 38, and later became the Managing Director on the Board of ICICI Prudential Life Insurance Company in 2009. He was also the Chairman of ICICI Home Finance Co. Ltd (2006), and served on the Board of CIBIL- India's first Credit Bureau (2005), and SMERA- SIDBI's Credit Rating Agency (2005). He started his career with Citibank India in 1990 and worked there till 2000, where he learnt the ropes in Consumer Banking.

During his career, he and his organization have received a number of domestic and international awards including the prestigious CNBC Asia "Innovative company of the year" IBLA-2017, "Most Inspirational Leveraged Management Buyout, India 2018" by CFI Awards, "Entrepreneur of the Year" Award at Asia Pacific Entrepreneurship Awards 2017, "Transformational Leader 2018" by CFI Awards UK, "Financial Services Company of the Year, 2018 - VC Circle", "Outstanding contribution to Financial Inclusion, India, 2017" from Capital Finance International, London, "Most Promising Business Leaders of Asia" 2016 by Economic Times, 'Outstanding Entrepreneur Award' in Asia Pacific Entrepreneurship Awards 2016, Greatest Corporate Leaders of India-2014, Business Today - India's Most Valuable Companies 2016 & 2015, Economic Times 500 India's Future Ready Companies 2016, Fortune India's Next 500 Companies 2016, Dun & Bradstreet India's Top 500 Companies & Corporates 2016 & 2015. During his prior stint, awards included "Best Retail bank in Asia 2001", "Excellence in Retail Banking Award" 2002, "Best Retail Bank in India 2003, 2004, and 2005" from the Asian Banker, "Most Innovative Bank" 2007, "Leaders under 40" from Business Today in 2009, and was nominated "Retail Banker of the Year" by EFMA Europe for 2008. He is an alumnus of Birla Institute of Technology and Harvard Business School. He is a regular marathoner and has run 22 half-marathons and 8 full marathons.



Section 5: Board of Directors



DR. RAJIV B. LALL - PART-TIME NON-EXECUTIVE CHAIRMAN

Dr. Rajiv Lall is the Non-Executive Chairman of IDFC Bank. He was the Founder MD & CEO of IDFC Bank from October 1, 2015 till December 18, 2018. Previously, he was the Executive Chairman of IDFC Limited. A veteran economist for 30 years, Dr. Lall has been an active part of the finance and policy landscape, both in India and internationally. In his diverse career, he has also held leadership roles in global investment banks and multilateral agencies.



DR. SANJAY KUMAR – NON-EXECUTIVE NON INDEPENDENT DIRECTOR (REPRESENTING THE GOVT. OF INDIA) (w.e.f June 22, 2020)

Dr. Sanjay Kumar joined Board of Directors of IDFC FIRST Bank w.e.f. June 22, 2020. He belongs to 2003 batch of Indian Post & Telecom accounts and Finance Service. He has joined Department of Financial Service as Director on September 21, 2017. Prior to joining this Department, He worked in Department of Telecommunication (DoT) and Department of Post (DoP). Dr. Kumar has been on the Board of Syndicate Bank, as a Government Nominee Director, from April 05, 2018 till March 31, 2020.



MR. SUNIL KAKAR - NON-EXECUTIVE NON INDEPENDENT DIRECTOR (REPRESENTING IDFC LIMITED)

Mr. Sunil Kakar is the Managing Director & CEO of IDFC Limited. He started his career at Bank of America where he worked in various roles, covering Business Planning & Financial Control, Branch Administration and Operations, Project Management and Internal Controls. After Bank of America, Mr. Kakar was the CFO at Max New York Life Insurance. He led numerous initiatives including Planning, Investments / Treasury, Finance and Accounting, Budgeting and MIS, Regulatory Reporting and Taxation.



MR. ANAND SINHA - INDEPENDENT DIRECTOR

Mr. Anand Sinha joined the Reserve Bank of India in July 1976 and rose to become Deputy Governor in January 2011. He was Adviser in RBI up to April 2014 after demitting the office of Deputy Governor in RBI on 18th January 2014. As Deputy Governor, he was in-charge of regulation of commercial banks, Non-Banking Financial Companies, Urban Cooperative Banks and Information Technology, among others.



MR. HEMANG RAJA - INDEPENDENT DIRECTOR

Mr. Hemang Raja, is an MBA from Abeline Christian University, Texas, with a major in finance. He has also done an Advance Management Program (AMP) from Oxford University, UK. He has vast experience in the areas of Private Equity, Fund Management and Capital Markets in companies like Credit Suisse and Asia Growth Capital Advisers in India as MD and Head - India. He has served on the executive committee of the board of the National Stock Exchange of India Limited; also served as a member of the Corporate Governance Committee of the BSE Limited.



Section 5: Board of Directors

DR.(MRS.) BRINDA JAGIRDAR - INDEPENDENT DIRECTOR



Dr. (Mrs.) Brinda Jagirdar, is an independent consulting economist with specialization in areas relating to the Indian economy and financial intermediation. She is on the Governing Council of Treasury Elite, a knowledge sharing platform for finance and treasury professionals. She retired as General Manager and Chief Economist, State Bank of India, based at its Corporate Office in Mumbai. She has a brilliant academic record, with a Ph.D. in Economics from the Department of Economics, University of Mumbai, M.S. in Economics from the University of California at Davis, USA, M.A. in Economics from Gokhale Institute of Politics and Economics, Pune and B.A. in Economics from Fergusson College, Pune. She has attended an Executive Programme at the Kennedy School of Government, Harvard University, USA and a leadership programme at IIM Lucknow.



MR. SANJEEB CHAUDHURI - INDEPENDENT DIRECTOR

Mr. Sanjeeb Chaudhuri is a Board member and Advisor to global organizations across Europe, the US and Asia. He has most recently been Regional Business Head for India and South Asia for Retail, Commercial and Private Banking and also Global Head of Brand and Chief Marketing Officer at Standard Chartered Bank. Prior to this, he was CEO for Retail and Commercial Banking for Citigroup, Europe, Middle East and Africa. He has an MBA in Marketing and has completed an Advanced Management Program.



MR. PRAVIR VOHRA - INDEPENDENT DIRECTOR

Mr. Pravir Vohra is a postgraduate in Economics from St. Stephen's College, University of Delhi & a Certified Associate of the Indian Institute of Bankers. He began his career in banking with State Bank of India where he worked for over 23 years. He held various senior level positions in business as well as technology within the bank, both in India & abroad. The late 1990s saw Mr. Vohra as Vice President in charge of the Corporate Services group at Times Bank Ltd. In January 2000, he moved to the ICICI Bank group where he added a number of functions like the Retail Technology Group & Technology Management Group. From 2005 till 2012 he was the President and Group CTO at ICICI Bank.



MR. AASHISH KAMAT - INDEPENDENT DIRECTOR

Mr. Aashish Kamat has over 30 years of experience in the corporate world, with 24 years being in banking & financial services & 6 years in public accounting. Mr. Kamat was the Country Head for UBS India, from 2012 until his retirement in January 2018. Prior to that he was the Regional COO/CFO for Asia Pacific at JP Morgan based out of Hong Kong. Before moving to Hong Kong, Mr. Kamat was in New York, where is was the Global Controller for the Investment Bank (IB) at JP Morgan in New York; & at Bank of America as the Global CFO for the IB, and, Consumer and Mortgage Products. Mr. Kamat started his career with Coopers & Lybrand, a public accounting firm, in 1988 before he joined JP Morgan in 1994.



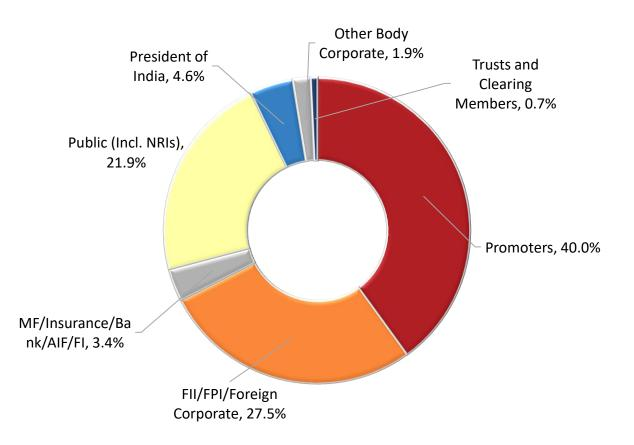
MR. VISHAL MAHADEVIA – NON-EXECUTIVE NON INDEPENDENT DIRECTOR

Mr. Vishal Mahadevia joined Warburg Pincus in 2006 & is a member of the firm's executive management group. Previously, he was a Principal at Greenbriar Equity Group, a fund focused on private equity investments in the transportation sector. Prior to that, Mr. Mahadevia worked at Three Cities Research, a New York-based PE fund, & as a consultant with McKinsey & Company. He received a B.S. in economics with a concentration in finance & B.S. in electrical engineering from the University of Pennsylvania



Section 5: Shareholding Pattern as of June 30, 2020

Scrip Name : IDFC FIRST Bank (BSE: 539437, NSE:IDFCFIRSTB)

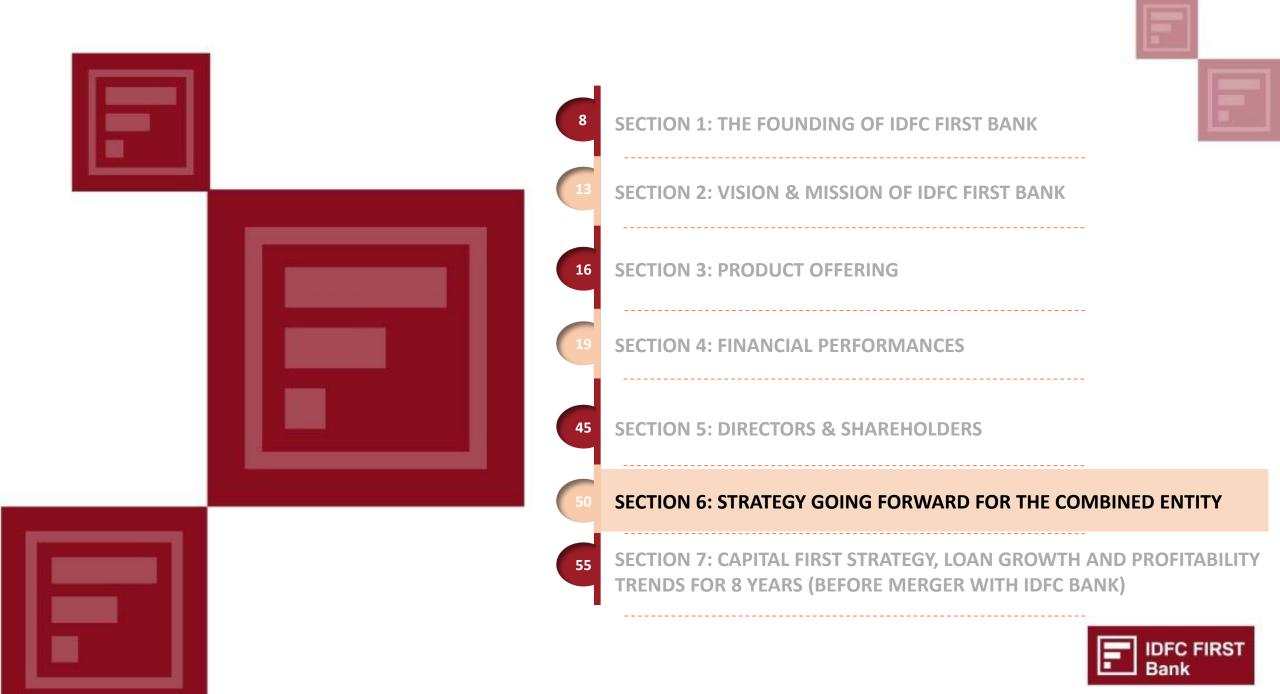



Total # of shares as of June 30, 2020 : 567.23 Cr Book Value per Share as of June 30, 2020: Rs. 30.74 Market Cap. as on June 30, 2020: Rs. 14,578 Crore

Key Shareholders (through their respective various funds and affiliate companies wherever applicable)	% Holding
IDFC Financial Holding Company Limited	40.00
Warburg Pincus through its affiliated entities	9.94
President of India	4.61
ICICI Prudential Life Insurance	4.56
Odyssey 44	4.03
Aditya Birla Asset Management	1.86
Bajaj Allianz Life Insurance	1.76
HDFC Life Insurance Company	1.52
Vanguard	1.44
Wellington	0.60
Ishares	0.55
V Vaidyanathan*	0.55

*On a fully diluted basis, including shares and options, Mr. Vaidyanathan holds 2.34% of the equity of the Bank including shares held in his social welfare trust.







SECTION 6: STRATEGY GOING FORWARD FOR THE COMBINED ENTITY

- Key Strategies for the combine entity
 - ✓ Asset Strategy
 - Growth of Assets
 - Diversification of Assets
 - Gross Yield expansion
 - ✓ Liability Strategy
 - CASA Growth
 - Diversification of Liability
 - Branch Expansion
 - ✓ Profitability
 - Expand Net Interest Margin
 - Reduce Cost to Income Ratio
 - Improve RoA and RoE



<u>Section 6</u>: Asset Strategy for IDFC FIRST Bank as guided at the time of merger in December 2018.

• Growth of Assets:

- The Bank plans to grow retail loan assets from Rs. 36,236 crore (December 31, 2018) to over Rs. 100,000 crore in the next 5 years
- The Bank plans to wind down loans to infrastructure to NIL within five years (Rs. 22,710 as of 31 December 2018).
- The Bank plans to reduce the total Wholesale loan assets (including the Infrastructure Loans) from Rs. 56,809 crore (December 31, 2018) to Rs. 40,000 crore by March 2020 in order to rebalance and diversify the overall Loan Book. Thereafter, the Bank plans to maintain it at the similar levels for the next 5 years and would grow the business based on opportunities available at the marketplace.
- **Diversification of Assets:** We recognize that loan book of the bank needs to be well diversified across sectors and a large number of consumers. The Bank plans to increase the retail book composition from 34.62% to 70% within 5 years and set the target to take it to 80% thereon.
- **Gross Yield Expansion:** As a result of the growth of the retail loan (at a relatively higher yield compared to the wholesale loans), the gross yield of the Bank's Loan Book was initially guided to increase from 9.4% (as per Q2-FY19, pre-merger) to more than 12% in the next 5 years, however we now upgrade our guidance and project the yield to be at 13.5% in the next 5 years. The bank will expand Housing loan portfolio as one of its important product lines.



<u>Section 6</u>: Liability Strategy for IDFC FIRST Bank as guided at the time of merger in December 2018.

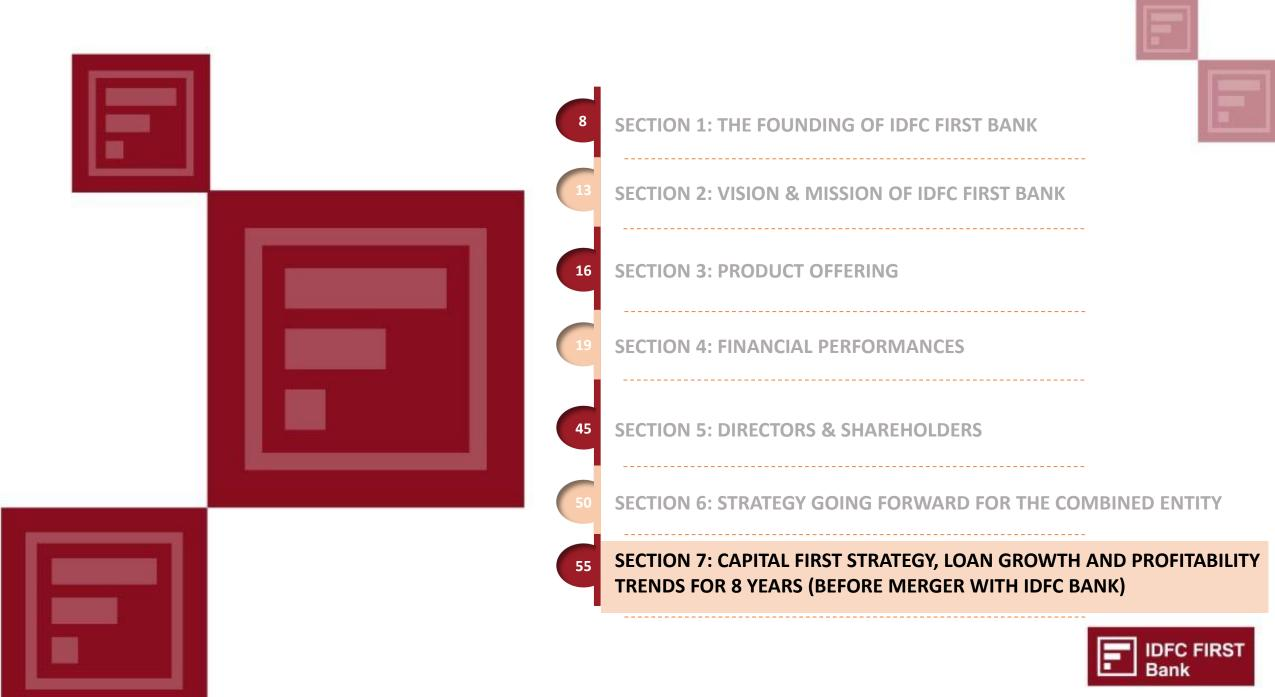
- CASA Growth: This is a key focus and growth area for the bank. We plan to increase the CASA Ratio from 8.68% as of December 31, 2018 on a continuous basis year on year and strive to reach 30% CASA ratio within 5 years, and increase it to 40-50% from there on. An array of digital savings & current accounts are planned to be offered to the customer base (more than 7 million customers) of Erstwhile Capital First.
- **Diversification of Liabilities:** We will focus on Retail CASA and Retail Term Deposits in order to diversify the liabilities of the bank. As a percentage of the total borrowings, the Retail Term Deposits and Retail CASA is proposed to increase from 8.04% as of December 31, 2018, to over 50% in the next 5 years and set up a trajectory to reach 75% thereafter.
- **Branch Expansion:** In order to grow Retail Deposits and CASA, the bank plans to set up 600-700 more bank branches in the next 5 years from the branch count of 206 (as of 31 Dec 2018). This would be suitably supported by the attractive product propositions and other associated services as well as cross selling opportunities.




Section 6: Profitability

- Net Interest Margin: The bank plans to expand the NIM to about 5.0% 5.5% in the next 5 years based on better cost of funds and carefully selecting the product segments where we have strong proven capabilities over the years.
- Asset Quality: Over 90% of the Retail Loan Book of the bank constitutes of loan book brought from erstwhile Capital First. The book is seasoned over 8 years across business and loan cycles and has had stable performance throughout, and has been adequately stress tested across significant events such as high interest rate cycle (2010-2014), high inflation rate cycle (2010-2014), Demonetization (2016, where over 86% of the cash of the country was withdrawn overnight), GST implementation (2017, which changed the business environment and methods for MSMEs) and yet asset quality remained high over the period.
- **Cost to Income:** The Bank plans to improve Cost to Income ratio to ~50-55% over the next 5 years, down from ~80% (post merger results, Quarter ended December 31, 2018)
- ROA and ROE: With the improvement in the NIM and cost to income ratio, the bank aims to reach the following benchmarks in the next 5-6 years.
 - ROA of 1.4%-1.6%
 - ROE of 13%-15%







SECTION 7:

CAPITAL FIRST STRATEGY, LOAN GROWTH AND PROFITABILITY TRENDS FOR 8 YEARS (BEFORE MERGER WITH IDFC BANK)

- History of Capital First Limited
- Transformation into Retail Franchise
- Business Areas of Focus
- Past Financial Performances



<u>Section 7</u>: Extract from Capital First investor Presentation of September 2018, which is the last quarter prior to merger. Presented here to demonstrate the capability of the core loan book and the track record of growth and profitability.

Since the business model of Capital First is an important part of the business to be built in the merged bank, we present to you the business model, business lines, business and profitability trajectory, and financial trends of Capital First Limited. The following slides are essentially an extract of the last official investor presentation of Capital First just prior to the merger (Period ending September 30 2018) and are meant to give the reader a picture of what the merged bank could look like in the years to come.



History of Capital First Limited

The Company was first listed on Stock Exchanges in January 2008. Between 2010 to 2012, Mr Vaidyanathan acquired a stake in the company and executed a Management Buyout (MBO) of the Company with equity backing of Rs. 810 crore from Warburg Pincus, and created a new brand and entity called Capital First. As part of the MBO, the company raised fresh equity, reconstituted a new Board and got new shareholders, including open offer to public. A brief history of the company is as follows:

- 2008-10 The Company was largely in the business of Wholesale Financing, PE, Asset Management, Foreign Exchange and Retail Equity Broking. The total AUM of the Company was Rs. 935 crore of which Retail AUM was 10%, Rs. 94 crore.
- 2010-11 Mr. V Vaidyanathan joined the Company and prepared the ground for executing a Management Buyout by taking significant corporate actions including divesting Forex JV to JV partner, merging a subsidiary NBFC with itself, by winding down other non core businesses and launching retail businesses in the Company. The Company launched technology driven financial businesses for the consumer and SME segments. The Retail loan book crossed Rs. 700 crore by March 2011. The Company presented this as proof of concept to many global private equity players for Buyout.
- 2011-12 The company continued to present the concept to prospective PE players throughout the year. The Company undertook additional corporate actions and further wound down non-core business subsidiaries and launched more retail financing businesses. The concept, model and volume of retail financing businesses gained traction and reached to Rs. 3,660 crore, 44% of the overall AUM.
- 2012-13 Mr. Vaidyanathan secured equity backing of Rs. 810 crore from Warburg Pincus for an MBO and thus Capital First was founded. As part of the transaction an open offer was launched, the Company raised Rs. 100 crore of fresh equity capital, a new Board was reconstituted and a new brand and entity "Capital First" was created.
- 2013-14 The Company further raised Rs. 178 crore as fresh equity at Rs. 153/ share. It acquired HFC license from NHB and launched housing finance business under its wholly owned subsidiary.
- 2014-15 Company's Assets under Management reached Rs. ~12,000 crore and the number of customers financed since inception crossed 10 lacs. The Company raised Rs. 300 crore through QIP at Rs. 390 per share from marquee foreign and domestic investors.
- 2015-16 The Company received recognition as "Business Today India's most Valuable Companies 2015" and "Dun & Bradstreet India's top 500 Companies, 2015". The Company scrip was included in S&P BSE 500 Index.
- 2016-17 Company's Assets under Management reached ~ Rs. 20,000 crore and the number of customers financed since inception crossed 4.0 million. The Company raised fresh equity capital of Rs. 340 crore from GIC, Singapore through preferential allotment @ Rs. 712 per share. The Company received recognition as "CNBC Asia Innovative Company of the Year, IBLA, 2017", "Economic Times 500 India's Future Ready Companies 2016" and "Fortune India's Next 500 Companies, 2016".
- 2017-18 The Company's Asset Under Management touch ~Rs. 27,000 crore and number of customers financed crossed 6.0 million. The Company received "Best BFSI Brand Award 2018" at The Economic Times Best BFSI Brand Awards 2018 and "Financial Services Company of the Year 2018" at VC Circle Awards 2018. In January 2018, the Company announced the merger with IDFC Bank subject to regulatory approvals.



This page is an extract from Capital First investor Presentation of September 2018, which is the last quarter prior to merger. Presented here to demonstrate the capability of the core loan book and the track record of growth and profitability.

From 31-March-2010 to 31-Mar-2018, the company has transformed across all key parameters including:

The total Capital has grown from Rs. 691 crore to Rs. 3,993 crore ٠ The Assets under Management increased from Rs. 935 crore to Rs. 26,997 crore ٠ The Retail Assets Under Management increased from Rs. 94 crore to Rs. 25,243 crore ٠ The long term credit rating has upgraded from A+ to AAA ٠ The number of lenders increased from 5 to 297 ٠ The Gross NPA reduced from 5.28% to 1.62% The Net NPA reduced from 3.78% to 1.00% ٠ Cumulative customers financed reached over 7 million • The Net Profit/(Loss) increased from loss of Rs. 32.2 crore in FY 09 to Profit of Rs. 327.4 crore (FY18) ٠

 8-Yr CAGR%
 %Growth – FY18

 Total Capital
 25%
 17%

 Total AUM
 52%
 36%

 Retail AUM
 101%
 38%

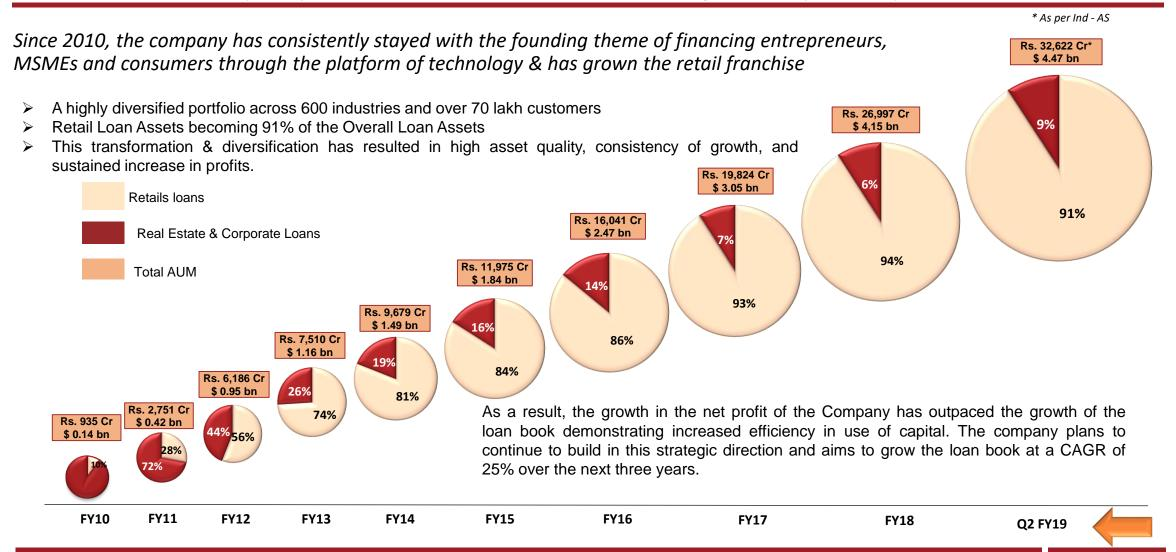
The 5 year CAGR for key parameters are as follows:

- o Total Asset Under Management has grown at a CAGR of
- Total Income has grown at a CAGR of
- Profit After Tax has grown at a CAGR of
- Earning Per Share has grown at a CAGR of

29% from Rs. 7,510 crore (FY13) to Rs. 26,997 crore (FY18)
47% from Rs. 357.5 crore (FY13) to Rs. 2429.6 crore (FY18)
56% from Rs. 35.1 crore (FY13) to Rs. 327.4 crore (FY18)
46% from Rs. 4.94 (FY13) to Rs. 33.04 (FY18)



This page is an extract from Capital First investor Presentation of September 2018, which is the last quarter prior to merger. Presented here to demonstrate the capability of the core loan book and the track record of growth and profitability.

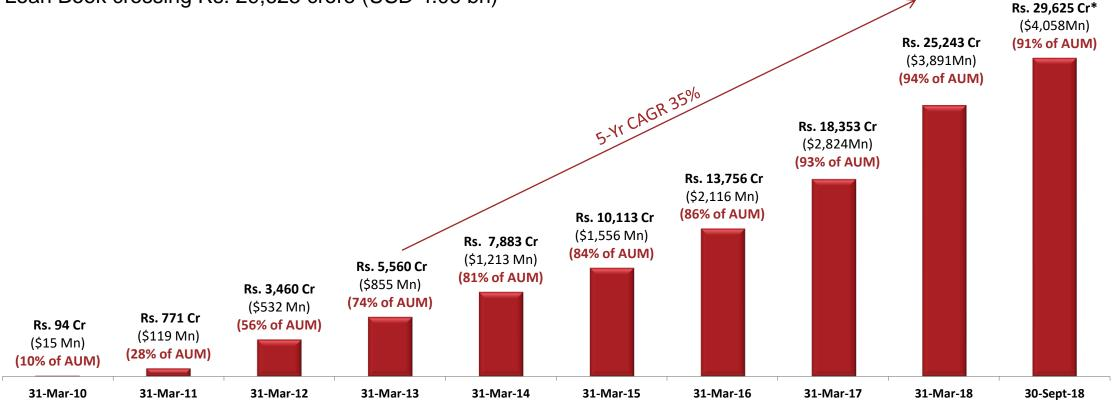


60

IDFC FIRST

This page is an extract from Capital First investor Presentation of September 2018, which is the last quarter prior to merger. Presented here to demonstrate the capability of the core loan book and the track record of growth and profitability.

The company's product launches had been highly successful in the marketplace and the company had emerged as a significant player in Indian retail financial services within eight years of inception with the Retail Loan Book crossing Rs. 29,625 crore (USD 4.06 bn)



61

IDFC FIRST Bank

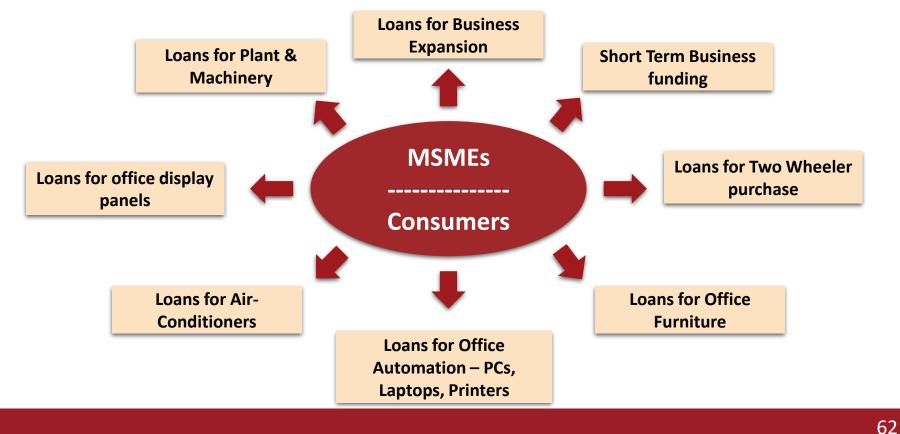
*Under Ind - AS

This page is an extract from Capital First investor Presentation of September 2018, which is the last quarter prior to merger. Presented here to demonstrate the capability of the core loan book and the track record of growth and profitability.

LINES OF BUSINESS: Capital First provided financing to select segments that are traditionally underserved by the existing

financing system

- By staying focused on a specific niche (small entrepreneurs and Indian consumers), the company avoided competing with traditional large players.
- Capital First provides financing to select segments that are traditionally underserved by the existing financing system.
- Traditionally these end uses are underserved by the financial system as ticket sizes are small, credit evaluation is difficult, collections is difficult, and business is often unviable owing to huge operating and credit costs.





This page is an extract from Capital First investor Presentation of September 2018, which is the last quarter prior to merger. Presented here to demonstrate the capability of the core loan book and the track record of growth and profitability.

SPECIALITY: *MSME Financing – A key area of focus for Capital First*

Capital First has emerged as a Specialized Player in financing MSMEs by offering different products for their various financing needs

Typical Loan Ticket Size From CFL	Typical Customer Profile
Rs. 10 lacs - Rs. 2 crore	To Small and Medium Entrepreneurs financing based on customised cash flow analysis and references from the SME's customers, vendors, suppliers.
Rs. 1 lakh - Rs. 10 lacs	To Small Entrepreneurs/ partnership firms in need of immediate funds, for say, purchase of additional inventory for an unexpected large order.
Rs. 15k - Rs. 1 lakh	To Micro business owners and consumers for purchase of office PC, office furniture, Tablets, Two-Wheeler, etc.



This page is an extract from Capital First investor Presentation of September 2018, which is the last quarter prior to merger. Presented here to demonstrate the capability of the core loan book and the track record of growth and profitability.

Credit Framework

STRONG RISK MANAGEMENT PROCEDURES:

Capital First is structured with inherent checks and balances for effective risk management

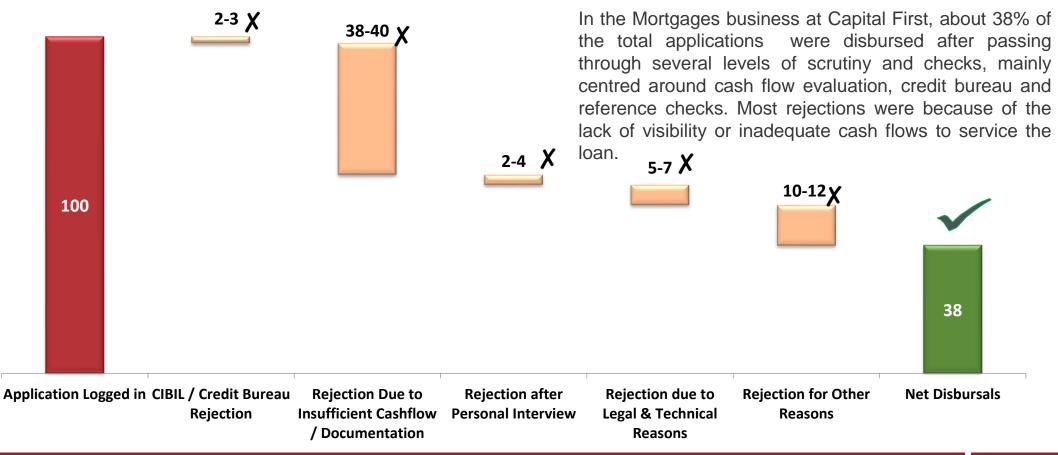


Sales, credit, operations and collections are independent of each other, with independent reporting lines for checks and balances in the system



This page is an extract from Capital First investor Presentation of September 2018, which is the last quarter prior to merger. Presented here to demonstrate the capability of the core loan book and the track record of growth and profitability.

Rigorous Credit Underwriting Process helped in maintaining high asset quality

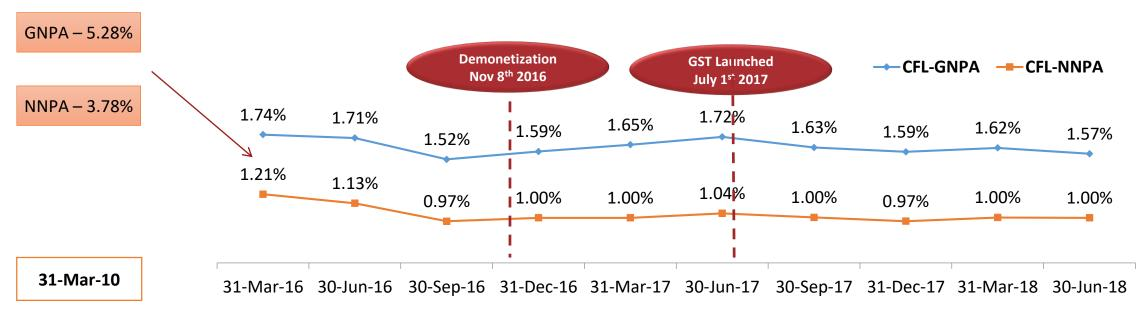




This page is an extract from Capital First investor Presentation of September 2018, which is the last quarter prior to merger. Presented here to demonstrate the capability of the core loan book and the track record of growth and profitability.

STABLE ASSET QUALITY: The Company's asset quality consistently remained high consistently over 8

Years. Over 8 years, the GNPA was ~1.7% and NNPA was ~1.0% which came down from 5.28% and 3.78% respectively (31-March-10)



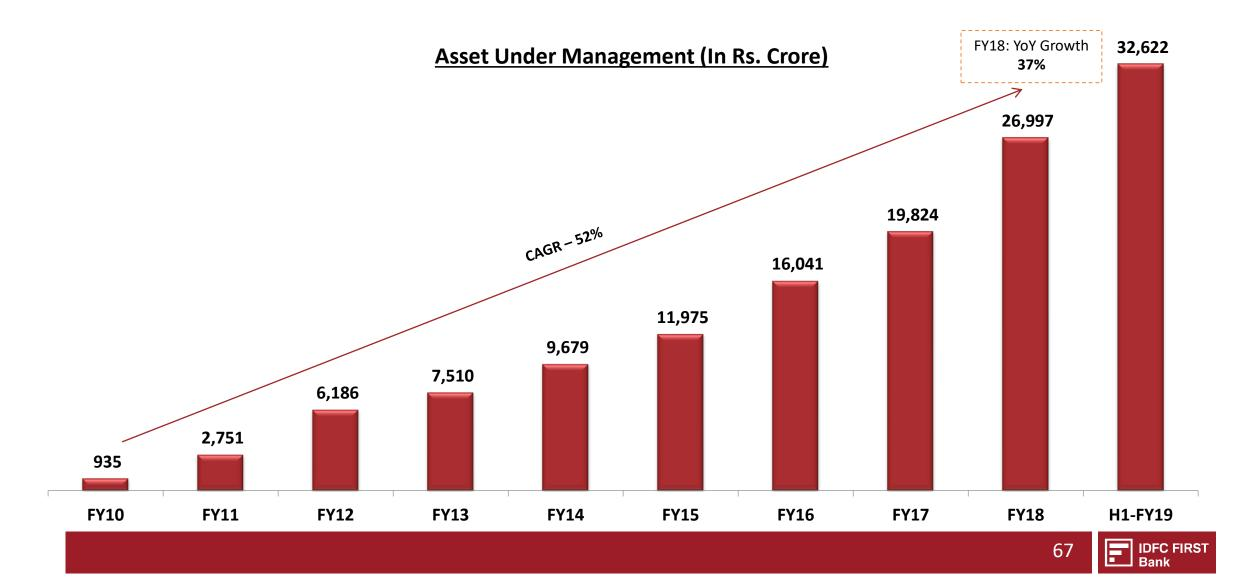
This is despite the fact that the company was providing finance in a less banked segment. Further the portfolio has been stress tested over three significant events since inception :

- a) FY 2010-2014 where there was high inflation, elevated interest rates and sharp Rupee Depreciation,
- b) Demonetization (FY16) where 86% of the country's currency was invalidated and
- c) GST Implementation (FY17) which affected our target segment directly.

Note: NPA recognition norm migrated to 90 dpd effective from 01 April, 2017.

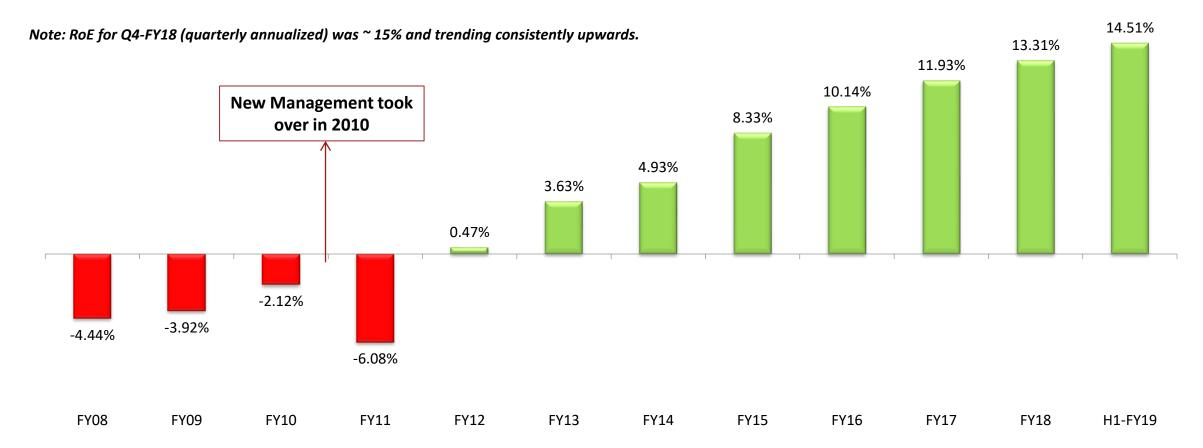


This page is an extract from Capital First investor Presentation of September 2018, which is the last quarter prior to merger. Presented here to demonstrate the capability of the core loan book and the track record of growth and profitability.



This page is an extract from Capital First investor Presentation of September 2018, which is the last quarter prior to merger. Presented here to demonstrate the capability of the core loan book and the track record of growth and profitability.



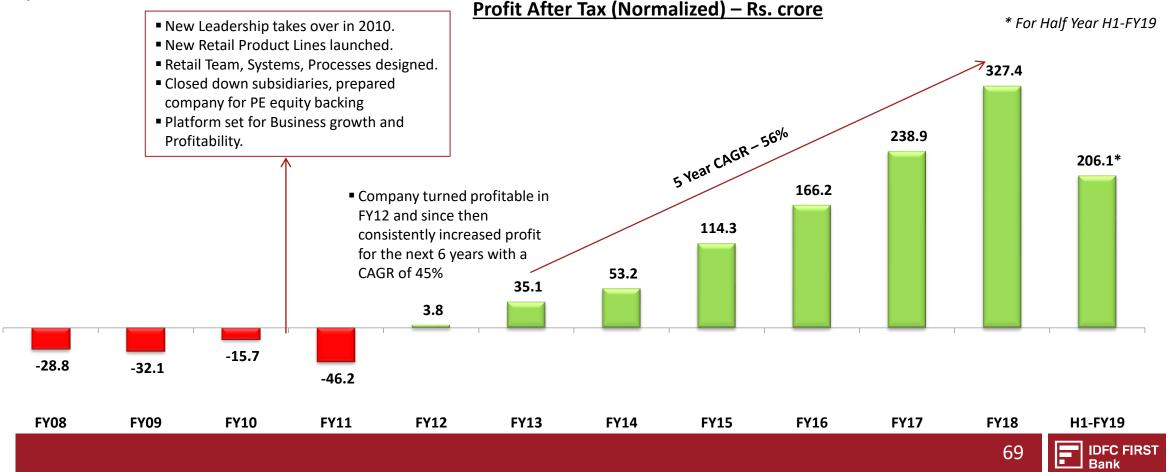


Note: FY13 onwards, the Company amortized securitization income. Prior periods are normalized for such items for consistency to arrive at normalized profitability



This page is an extract from Capital First investor Presentation of September 2018, which is the last quarter prior to merger. Presented here to demonstrate the capability of the core loan book and the track record of growth and profitability.

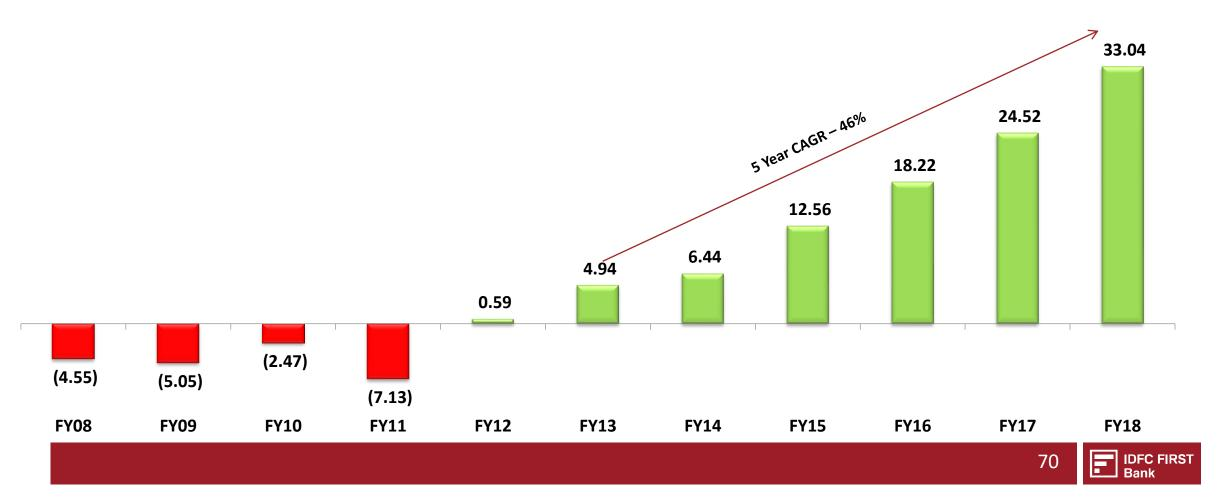
In FY 08 and 09, the Company had made losses. Even after the new leadership took over, for two years the company continued to post losses as the building blocks for new age retail lending were prepared. Once the company turned around and became profitable in FY 12, there was no looking back, Capital First posted a CAGR growth in profits of 56% for last 5 years, latest year profit up 37%.



This page is an extract from Capital First investor Presentation of September 2018, which is the last quarter prior to merger. Presented here to demonstrate the capability of the core loan book and the track record of growth and profitability.

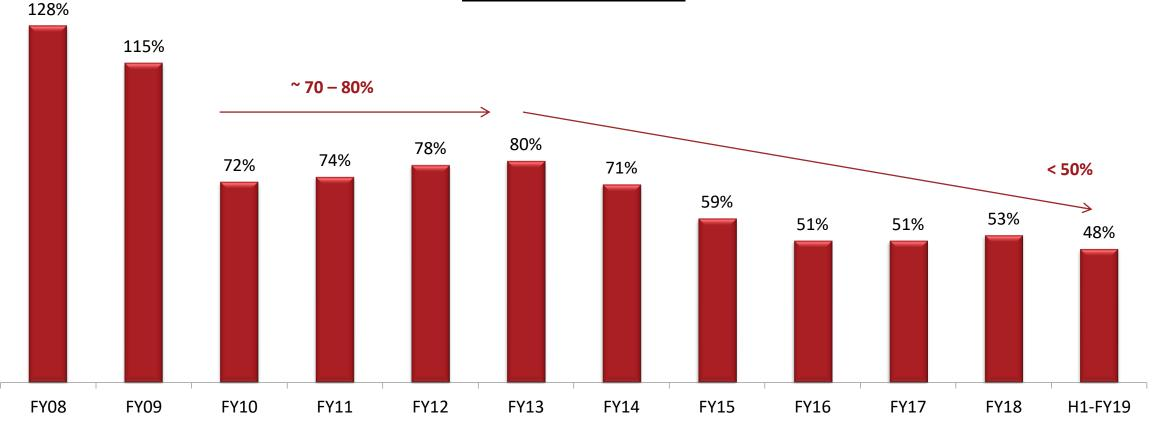
Earning per Share (EPS) has consistently grown at CAGR of 46% in the last 5 years, this created value for all shareholders.

Earning Per Share (Rs.)



This page is an extract from Capital First investor Presentation of September 2018, which is the last quarter prior to merger. Presented here to demonstrate the capability of the core loan book and the track record of growth and profitability.

The Cost to Income ratio, which was high at ~130% in the early stages of the company, reduced to <50% once the business model stabilized over the years.

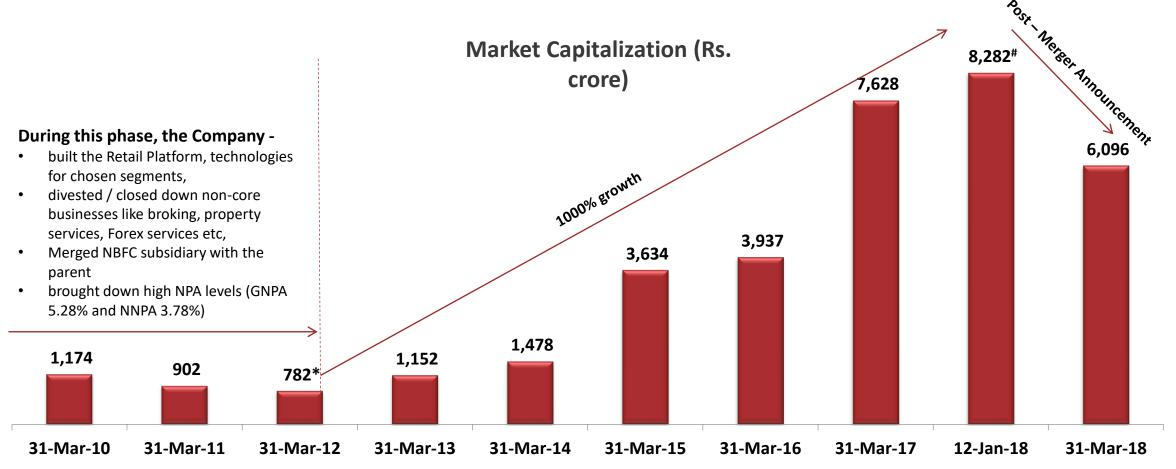


71

IDFC FIRST Bank

Cost to Income ratio (%)

This page is an extract from Capital First investor Presentation of September 2018, which is the last quarter prior to merger. Presented here to demonstrate the capability of the core loan book and the track record of growth and profitability.



72

F

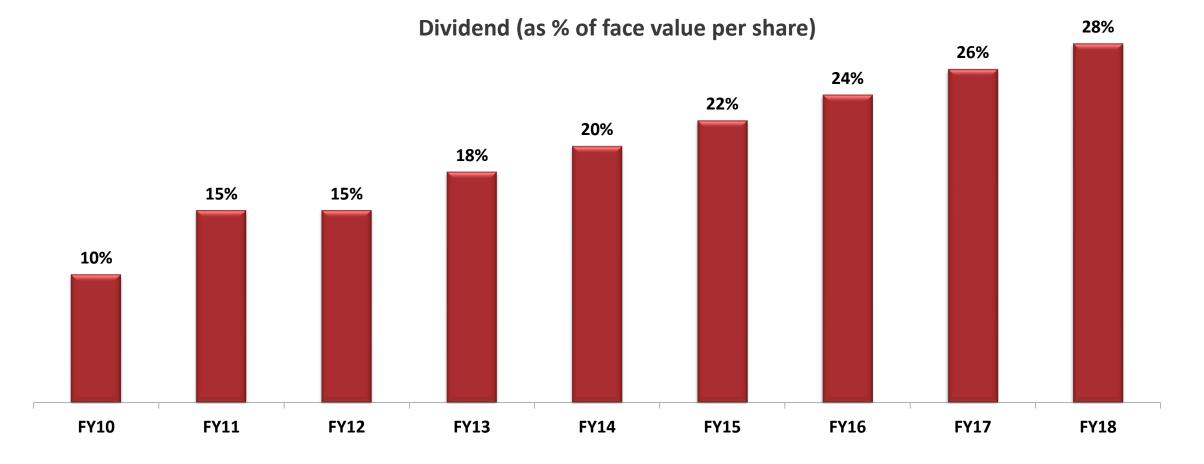
IDFC FIRST

* Market Cap as on 31-March-2012, the year of Management Buyout

Market Cap on the day before the announcement of merger with IDFC Bank (Jan 13, 2018).

This page is an extract from Capital First investor Presentation of September 2018, which is the last quarter prior to merger. Presented here to demonstrate the capability of the core loan book and the track record of growth and profitability.


The Company has been steadily increasing dividend pay-out every year starting from 10% in FY10 to 28% in FY18.





In summary, under our stated strategy for the combined entity, **IDFC FIRST Bank**, the same successful model of **Capital First lending business** is now being built on a **Bank platform** from **IDFC Bank**, thus the business becomes more profitable, robust and sustaining because of availability of low cost and more abundant funding.





THANK YOU

