# Investor Presentation Q3 FY2021-22

January 2022



# Disclaimer



- This presentation is confidential and may not be copied, published, distributed or transmitted. The information in this presentation is being provided by Bandhan Bank Limited (also referred to as 'Bank'). By attending a meeting where this presentation is made, or by reading this presentation material, you agree to be bound by following limitations:
  - The information in this presentation has been prepared for use in presentations by Bank for information purposes only and does not constitute, or should be regarded as, or form part of any offer, invitation, inducement or advertisement to sell or issue, or any solicitation or any offer to purchase or subscribe for, any securities of the Company in any jurisdiction, including the United States and India, nor shall it, or the fact of its distribution form the basis of, or be relied on in connection with, any investment decision or any contract or commitment to purchase or subscribe for any securities of the Company in any jurisdiction, including the United States and India. This presentation does not constitute a recommendation by the Bank or any other party to sell or buy any securities of the Bank. This presentation and its contents are not and should not be construed as a prospectus or an offer document, including as defined under the Companies Act, 2013, to the extent notified and in force or an offer document under the Securities and Exchange Board of India (Issue of Capital and Disclosure Requirements) Regulations, 2009as amended.
  - The Bank may alter, modify, or otherwise change in any manner the contents of this presentation without obligation to modify any person of such change or changes. No representation warranty implied as to and reliance or warranty, express or implied, is made to, nor should be placed on, the fairness, accuracy, completeness or correctness of the information or opinions contained in this presentation. Neither Bank nor any of its affiliates, advisors or representatives shall have any responsibility or liability whatsoever (for negligence or otherwise) for any loss howsoever arising from any use of this presentation or its contents or otherwise arising in connection with this presentation. The information set out herein may be subject to updating, completion, revision, verification and amendment and such information may change materially. This presentation is based on the economic, regulatory, market and other conditions as in effect on the date hereof. It should be understood that subsequent developments may affect the information contained in this presentation, which neither Bank nor its affiliates, advisors or representatives are under any obligation to update, revise or affirm.
  - This presentation contains certain supplemental measures of performance and liquidity that are not required by or presented in accordance with Indian GAAP, and should not be considered as an alternative to profit, operating revenue or any other performance measures derived in accordance with Indian GAAP or an alternative to cash flow from operations as a measure of liquidity of the Bank. You must make your own assessment of the relevance, accuracy and adequacy of the information contained in this presentation and must make independent analysis as you may consider necessary or appropriate for such purpose. Any opinions expressed in this presentation are subject to change without notice and past performance is not indicative of future results. By attending this presentation you acknowledge that you will be solely responsible for your own assessment of the market position of the Bank and that you will conduct your own analysis and be solely responsible for forming your own view of the potential future performance of the Bank's business.
  - This presentation contains forward-looking statements based on the currently held beliefs and assumptions of the management of the Bank, which are expressed in good faith and, in their opinion, reasonable. Forward-looking statements involve known and unknown risks, uncertainties and other factors, which may cause the actual results, financial condition, performance, or achievements of the Bank or industry results, to differ materially from the results, financial condition, performance or achievements expressed or implied by such forward-looking statements. The risks and uncertainties relating to these statements include, but are not limited to, risks and uncertainties regarding expansion plans and the benefits there from, fluctuations in our earnings, our ability to manage growth and implement strategies, competition in our business including those factors which may affect our cost advantage, wage increases in India, our ability to attract and retain highly skilled professionals, our ability to win new contracts, changes in technology, availability of financing, our ability to successfully complete and integrate our expansion plans, liabilities, political instability and general economic conditions affecting our industry. Unless otherwise indicated, the information contained herein is preliminary and indicative and is based on management information, current plans and estimates. Industry and market-related information is obtained or derived from industry publications and other sources and has not been verified by us. Given these risks, uncertainties and other factors, recipients of this document are cautioned not to place undue reliance on these forward-looking statements. The Bank disclaims any obligation to update these forward-looking statements to reflect future events or developments.
  - This presentation is not an offer for sale of securities in the UNITED STATES or elsewhere.

# **Key Highlights**



# **Key Highlights**



### **Bandhan Bank - Overview**

- Loan portfolio (on book + off book + TLTRO + PTC) for Q3 FY 21-22 grew 7.8% Q-o-Q & 9.6% Y-o-Y
- Deposits grew by 18.7% Y-o-Y in Q3 FY 21-22; Retail Deposit to Total Deposit at 84.5%
- PPoP to Loan Book at 9.12%
- GNPA as on December 31, 2021 at 10.81% against 10.82% as on September 30, 2021
- Net NPAs as on December 31, 2021 at 3.01% against 3.04% as on September 30, 2021
- Added 0.8 million Customer during the quarter with total customer base reaching to 25.1 million (EEB- 19.5 million, Non EEB - 5.6 million)
- There is no restructuring done during the quarter
- Despite technical write off of ₹12 bn during the quarter, PCR improved from 74.1% as on September 30, 2021 to 74.4% as on December 31, 2021

### Snapshot of operations Q3 FY 2021-22

**Total Deposits** ₹ 845 bn

Total Loans and ₹ 880 bn1 advances

**Net Interest** Margin (NIM)

7.8%

**CASA Ratio** 

45.6%

**ROAA (%)\*** 

2.8%

**ROAE (%)\*** 

22.2%



States & UTs



Cities



1,176 **Branches** 



**ATMs** 



**Banking Units** 



**Employees** 



25.13mn Customers

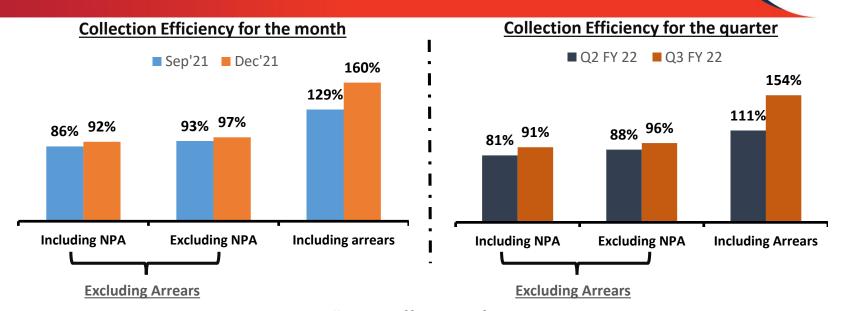


51.6% EEB# Group based loans

- On book + Off Book+TLTRO+PTC; #Emerging Entrepreneurs Business (Erstwhile Miro Banking Unit)
- 2. \*Annualised

# **EEB Collection Efficiency**





### **Collection Efficiency of top states**

<u>States</u>	For the month of Sep'21	For the month of Dec'21	For Q2 FY 22	For Q3 FY 22
West Bengal	92%	97%	86%	96%
Assam	82%	96%	67%	91%
Rest of India	94%	98%	93%	97%
Total	93%	97%	88%	96%

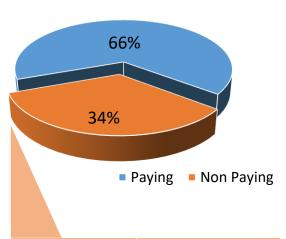
### **Customer Paying Profile**

Catagory	For the month of Sep'21		For the month of Dec'21		
<u>Category</u>	Share of customers	Share of Receivables	Share of customers	Share of Receivables	
Full Paying	79%	84%	89%	93%	
Partial Paying	17%	14%	7%	6%	
Non Paying	4%	2%	4%	1%	
Total	100%	100%	100%	100%	

# EEB NPA and Restructured customer payment pattern analysis for Q3 FY 22



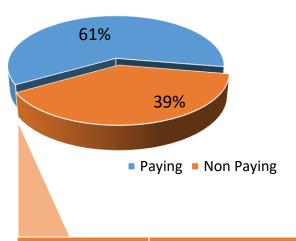
### **NPA** customers payment pattern



<u>States</u>	Share of non paying customers
Assam	26%
Rest of India	74%
Total	100%

2/3<sup>rd</sup> of NPA customers continue to pay

### Restructured customers payment pattern

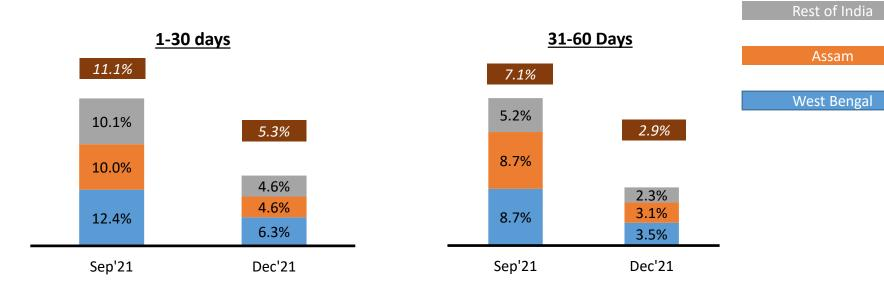


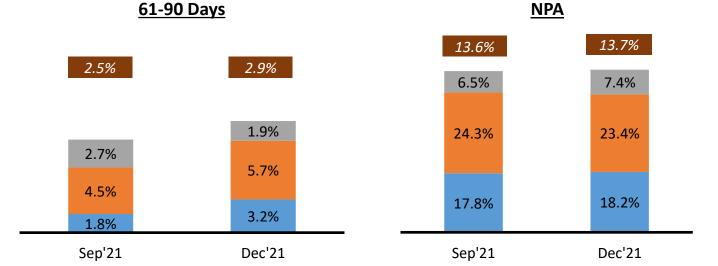
<u>States</u>	Share of non paying customers		
Assam	34%		
Rest of India	66%		
Total	100%		

Despite under moratorium, nearly 2/3rd of the customers continue to pay

## **EEB DPD movement**

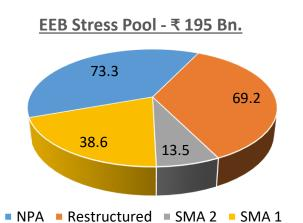




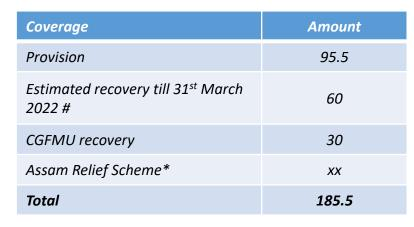


## EEB stress pool coverage analysis



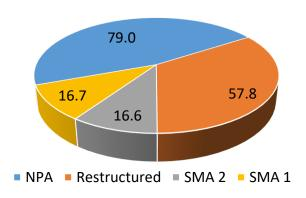


## Sep'21



## **Dec'21**

EEB Stress Pool - ₹ 170 Bn.
-----------------------------



Coverage	Amount
Provision	91.7
Estimated recovery till 30 <sup>th</sup> June 2022 #	50
CGFMU recovery	25
Assam Relief Scheme*	Xx
Total	166.7

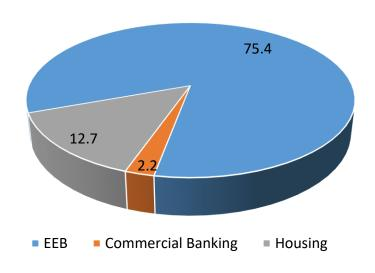
### \*Amount cannot be ascertained today

# The recovery estimate is conservatively based on the actual recovery made from the stress pool in Q3 FY 22. Historically Q4 has always been the best quarter of the year in terms of recovery.

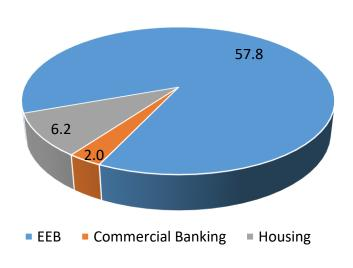
## Restructured portfolio position







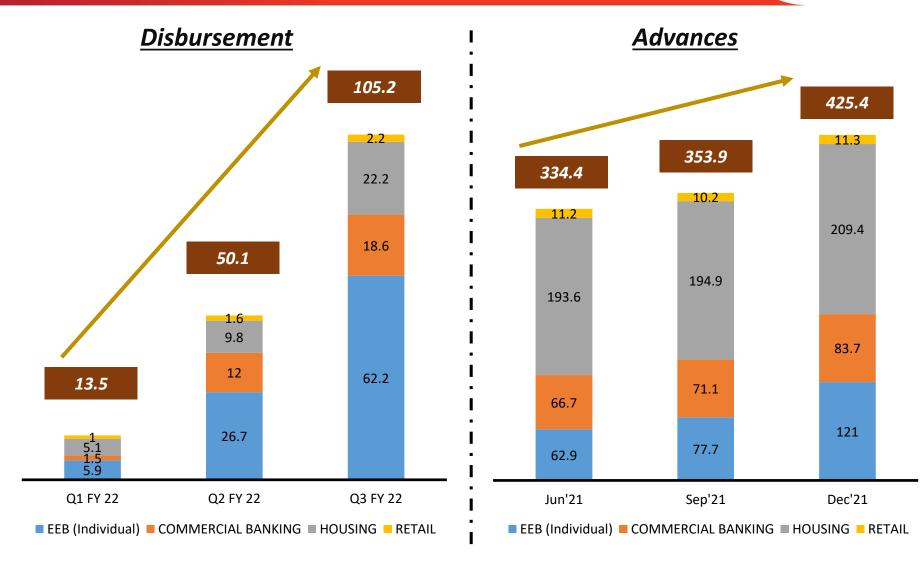
# **Exposure as on Dec'21** — ₹ 66.0 Bn.



Despite portfolio under moratorium (Restructuring), Exposure has reduced by 27%

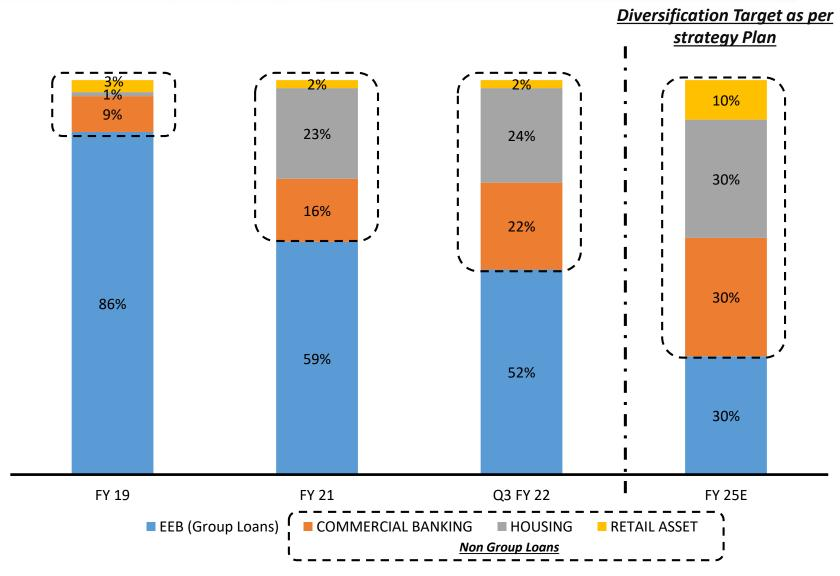
# Strong traction outside EEB Group loans with a target to diversify the asset book





# Bank on track to achieve the diversification goal as per stated strategy for FY 25





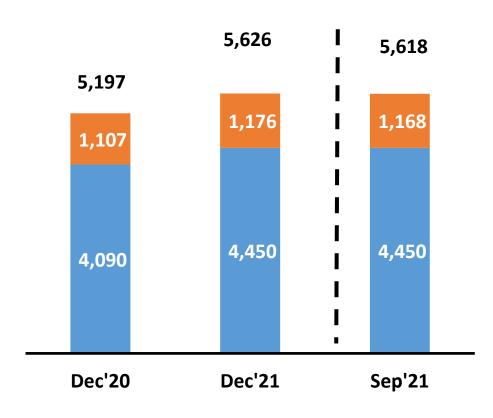
# Business & Financial Overview



# **Geographical Distribution**

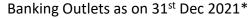


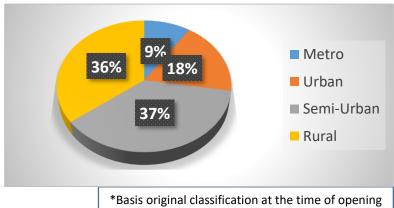




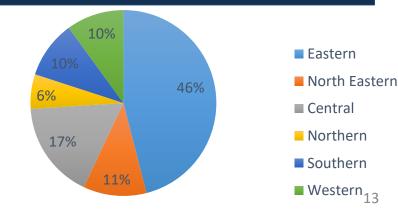
■ Banking Units
■ Branches

# Focus on serving the rural & underbanked population



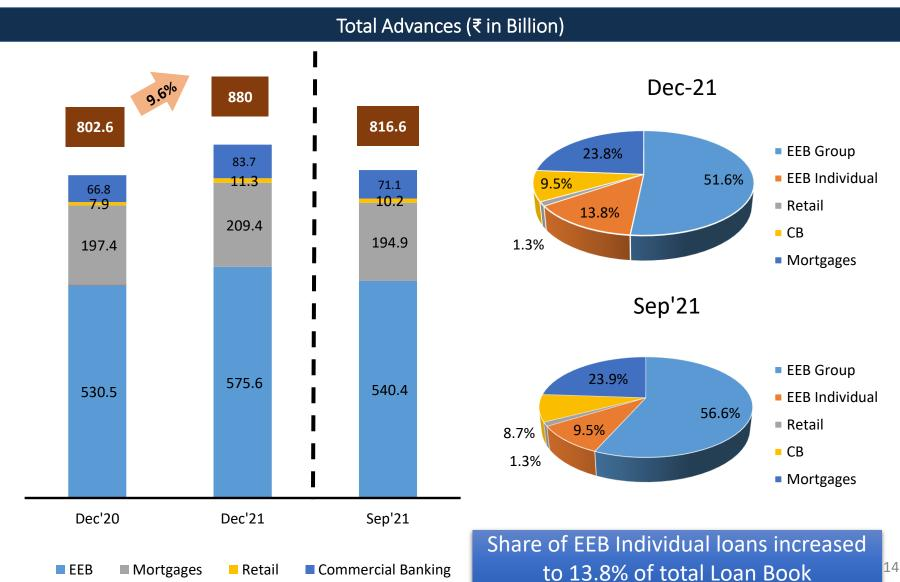


## Geographic Distribution – Banking Outlets



## **Asset Book Mix**

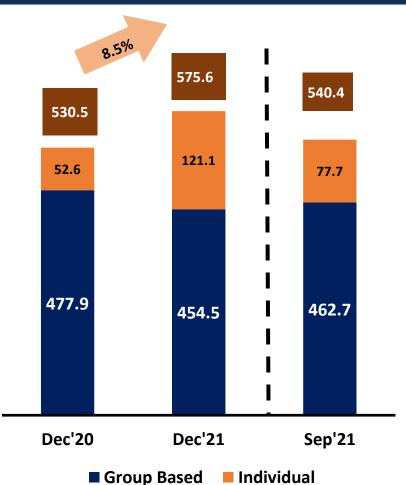




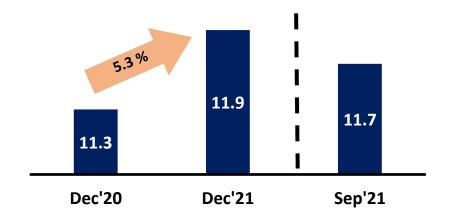
# **Emerging Entrepreneurs Business (EEB)**



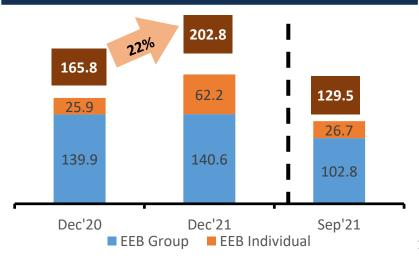




## Number of Active Borrowers (Mn)



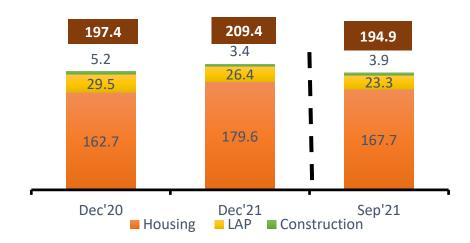
## **EEB Loan Disbursement (₹ in Billion)**



## **Housing Finance**



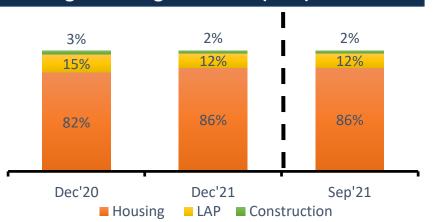
## Housing Asset Bifurcation (₹ in Billion)



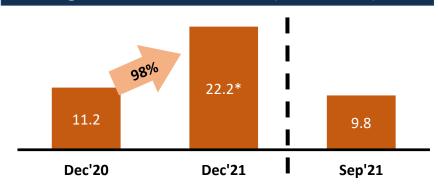
## **Customers Bifurcation – Dec'21**



### Housing Asset Segment wise (in %)

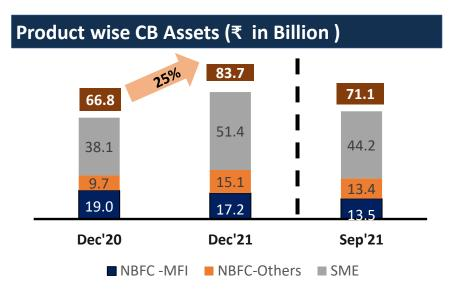


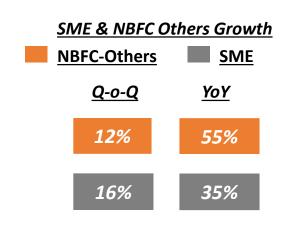
### Housing Asset Disbursements (₹ in Billion)

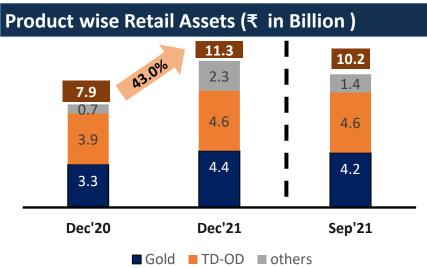


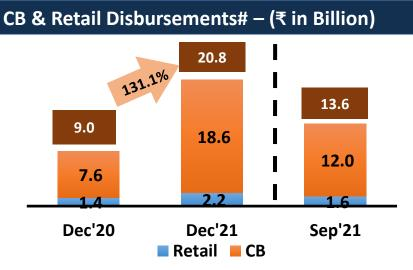
# **Commercial Banking (CB) & Retail Assets**





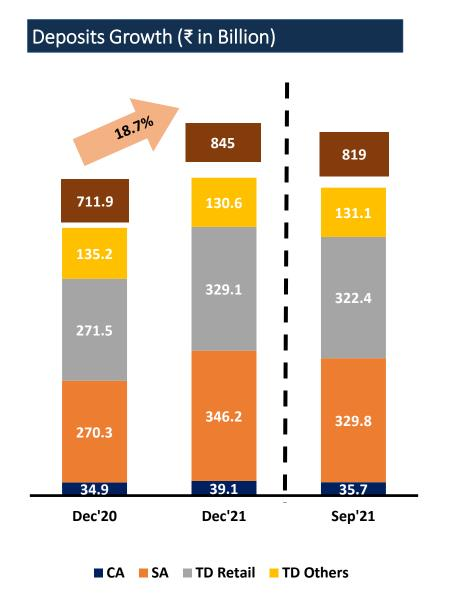


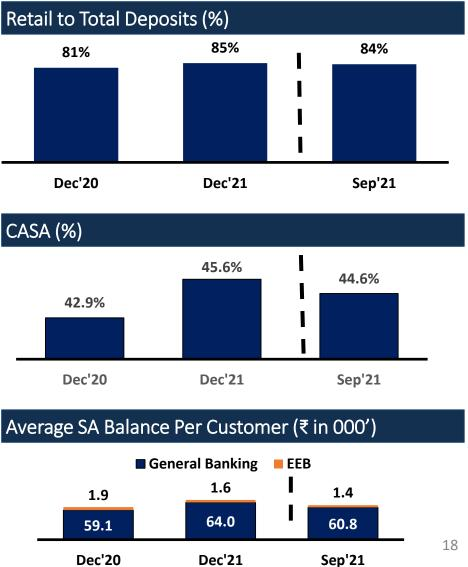




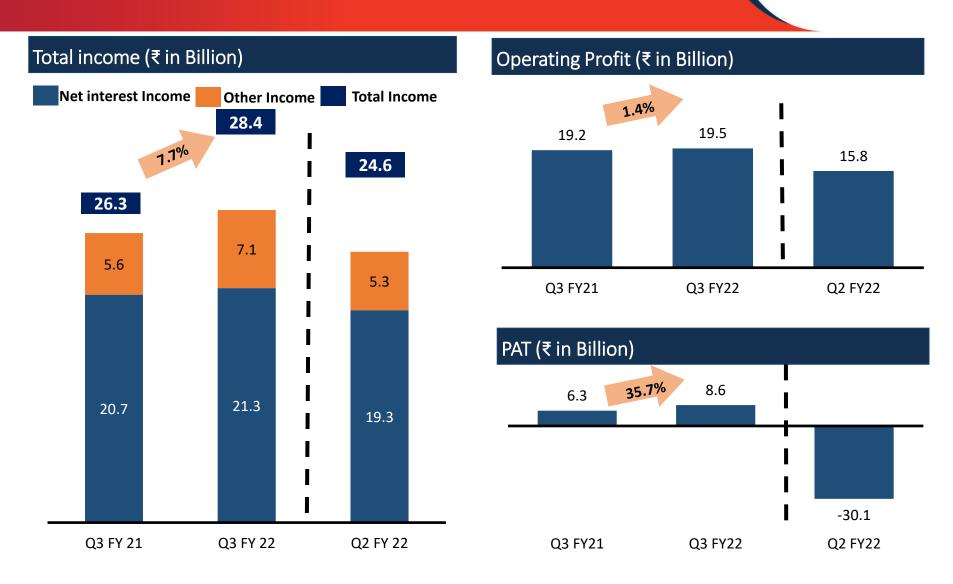
## **Liabilities Profile**



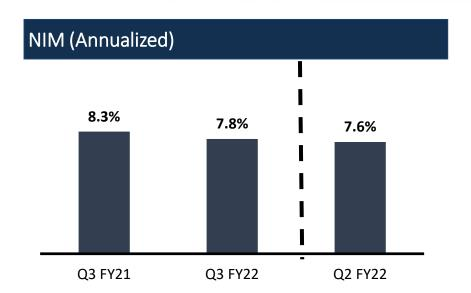


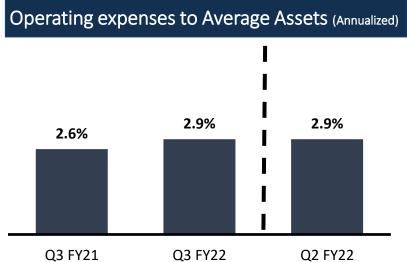


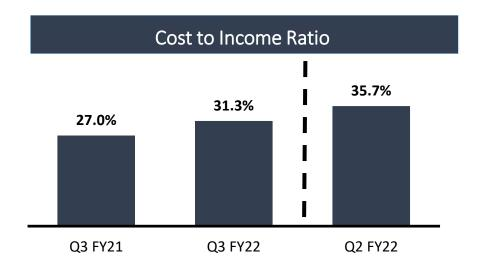




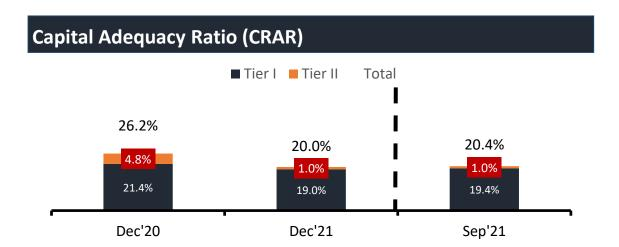


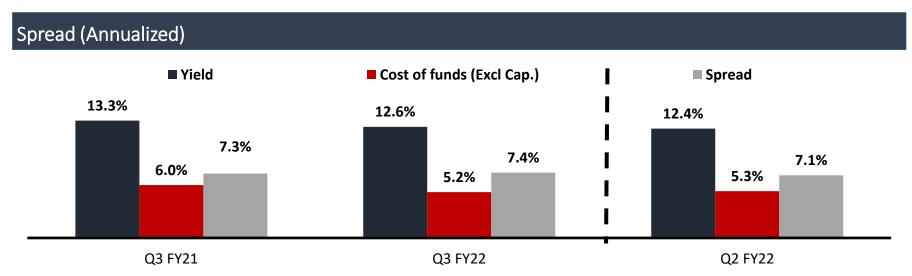




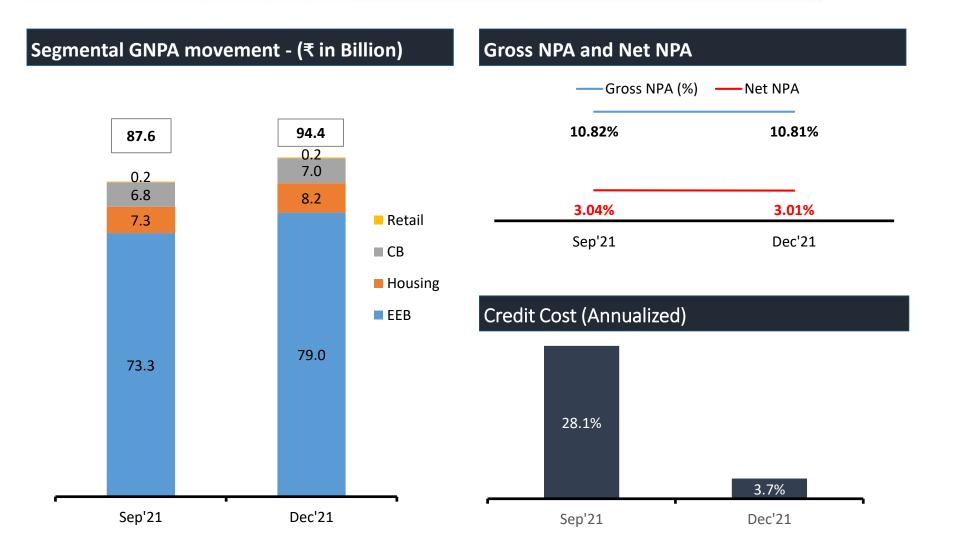












# **Profit & Loss Statement (IN ₹ Bn)**



Particulars	Q3 FY 22	Q2 FY 22	QoQ%	Q2 FY 21	YoY%
Interest Income					
	34.09	31.81	7.17%	33.08	3.05%
Interest expenses	12.84	12.46	3.05%	12.36	3.88%
Net Int. Income (NII)	21.25	19.35	9.82%	20.72	2.56%
Non Interest Income	7.12	5.27	35.10%	5.62	26.69%
Total Income	28.37	24.62	15.23%	26.34	7.71%
Operating Expenses	8.87	8.78	1.03%	7.11	24.75%
Operating Profit	19.50	15.84	23.11%	19.23	1.40%
Provision (Std. + NPA)					
	8.06	56.13	-85.64%	10.78	-25.23%
Profit before tax	11.44	-40.29	-	8.45	35.38%
Tax	2.85	-10.20	-	2.12	34.43%
Profit after tax	8.59	-30.09	-	6.33	35.70%

# **Balance Sheet (IN ₹Billion)**



	As at	As at	
Particulars	31 <sup>st</sup> Dec 2021	31 <sup>st</sup> Mar 2021	% Change
Capital & Liabilities			
Capital	16.11	16.11	0.00%
Reserves & Surplus	138.66	157.98	-12.23%
Shareholder Funds	154.77	174.09	-11.10%
Deposits	845.00	779.72	8.37%
Borrowings	163.82	169.60	-3.41%
Other liabilities and provisions	48.87	26.52	84.28%
Total	1,212.46	1,149.93	5.44%
Assets			
Cash and balances with Reserve Bank of India	70.74	52.35	35.13%
Balance with Banks and Money at call and short	11.90	9.58	
notice			24.22%
Investments	291.09	251.55	15.72%
Advances	802.79	816.13	-1.63%
Fixed Assets	5.52	4.87	13.35%
Other Assets	30.42	15.45	96.89%
Total	1,212.46	1,149.93	5.44%

# **Credit Rating**



Rating of Bank's Financial Securities					
Instrument	Rating	Rating Agency	Amount (₹ in Billion)		
Non Convertible Debenture #	[ICRA] AA; Negative	ICRA	20.53**		
Non-Convertible Debenture #	CRISIL AA/Negative	CRISIL	20.55		
Term Loans From Bank	ICRA]AA Negative	ICRA	0.80		
Certificate of Deposit	CRISIL A1+	CRISIL	60.00*		
Certificate of Deposit	[ICRA] A1+	ICRA	00.00		
Fixed Deposit Program #	CRISIL FAAA/Negative	CRISIL	16.00		

<sup>\*</sup>Rating of ICRA is for ₹ 30 bn only

<sup>\*\*</sup>Rating of ICRA is for ₹ 1.96 bn only

<sup>#</sup>erstwhile GRUH Finance Limited transferred to Bandhan Bank Ltd.

# Our Board & Management



# Experienced and professional team...





Chandra Shekhar Ghosh MD & CEO

- > Founder of BFSL, has 30 years of experience in the field of microfinance and development
- Awarded 'Entrepreneur of the Year' by Forbes and ET in 2014



**Arvind Singla** 

### **Head-Operations & Technology**

- > 26+ years experience in banking Industry and IT Sector.
- Previously worked as Director and Head, Consumer Operations for Citi Bank



Sunil Samdani Chief Financial Officer

- > 20+ years of experience in financial industry
- Previously served as Head of Business Analytics and Strategy at Development Credit Bank and as CFO at Karvy



Sanjeev Naryani

### Head, Business

- > 32+ years of experience in banking Industry
- Previously worked as Chief General Manager and Head of Real Estate and Housing Business Unit at SBI



Indranil Banerjee
Company Secretary

- > 20+ years experience in financial industry
- Previously served as Company Secretary at Energy Development Company



Santanu Banerjee

### Head, HR

- > 27+ years of experience in the field of banking and finance
- Previously worked as Head of HR Business Relationship at Axis bank



Siddhartha Sanyal

### Chief Economist and Head Research

- > 20+ years of experience in the field of Macro Economic
- Previously served as Director and Chief India Economist at Barclavs Bank PLC.



Biswajit Das Chief Risk Officer

- > 28 years of experience in banking industry
- Previously served as Head-RBS and regulatory reporting at ICICI Bank



Ronti Kar

### Chief Information Officer

- > 27+ years of experience in IT Sector.
- Previously served as Project Manager at Cognizant Technology Solution



**Kamal Batra** 

#### Head - Assets

- > 25+ years of experience at a banking industry
- Previously served as Executive Vice President and Head, Business Banking and Secured Assets at IndusInd Bank



Satyajit Ghosh

### **Incharge-Emerging Entrepreneurs Business**

- > 26+ years of experience in the field of microfinance industry.
- Previously served as Area Manager at V.W.S India.



**Sudheer Reddy Govula** 

### Chief Compliance Officer

- > 26+ years experience in banking industry.
- Previously served as Senior Vice President Compliance at HDFC Bank Ltd.



Arvind Kanagasabai

### Head, Treasury

- > 30+ years of experience at a PSU Bank
- Previously served as CFO at SBI DFHI Limited, Mumbai



### Suresh Srinivasan Iyer Head-Housing Finance

- > 23+ years experience in financial industry.
- Previously served as critical role in creating and managing the affordable housing portfolio at GRUH Finance Limited.

# ... backed by a strong independent Board





Dr. Anup Kumar Sinha

### Non-executive Chairman

- Economist with Ph.D from University of Southern California
- Served as Professor of Economics at IIM Calcutta for 25 years



Chandra Shekhar Ghosh

### MD & CEO

- Has more than 30 years of experience in microfinance & development terrain
- Awarded 'Outstanding Leadership Award' by **Dhaka University**



Dr. A S Ramasastri

### Independent Director

- Previously, Director of Institute for Development & Research of Banking Technology (IDRBT);
- Prior to IDRBT. he was the CGM-in-charge of Department of IT at RBI



Dr. Holger Dirk Michaelis

### Nominee Director

- Significant experience in private equity and as strategic advisor to financial services companies
- Currently, he is working with GIC



### N V P Tendulkar

### Independent Director

- Significant experience in finance, accounts and management
- Former Whole time Director Finance, Hewlett Packard (India)



### Ranodeb Rov

### Non-Executive Non-Independent Director

- Founder of RV Capital Management Private Limited, Singapore,
- Was earlier heading Fixed Income Asia Pacific in Morgan Stanley Asia) Singapore



Santanu Mukherjee Independent Director

- Significant experience in Banking at various capacities in SBI Group
- Former MD of State Bank of Hyderabad



**Snehomov Bhattacharva** 

### Independent Director

- Significant experience in public and private banking sector
- Previously worked as Executive Director -Corporate Affairs, Axis Bank



Subrata Dutta Gupta Independent Director

- Significant experience in Asset-based Financing including mortgage finance in Asia
- Retired as Principal Financial Officer of IFC



**Suhail Chander** 

### **Independent Director**

- He is a veteran banker
- Retired as the Head of Corporate and Institutional Banking at IndusInd Bank



T. S. Raii Gain

### **Independent Director**

- Significant experience in the field of agricultural and rural development, Previously, she has worked with BIRD
- Recently retired as CCM & State in Charge-MP, NABARD



Vijay N Bhatt Independent Director

- Significant experience in accounting, audit and assurance
- Former Sr. Independent Director of BSR & Co... Chartered Accountants

## Awards and accolades





# Businessworld Magna Awards 2019

At Magna Awards 2019 organised by Businessworld, Bandhan Bank won two awards.

- 1. Best Bank
- 2. Fastest Growing Bank

Mr. Ghosh also won the 'Banker of the Year' award.



# Banker of the Year by Business Standard

Mr. Chandra Shekhar Ghosh, Managing Director and Chief Executive Officer was declared as the Business Standard 'Banker of the Year' for 2018-19 on November 14, 2019.



# The Economic Times ET Bengal Corporate Awards

Bandhan recognised as the 'Fastest Growing Company', and also received the award for 'Excellence in Business Performance' in the category of companies with turnover of Rs.3,000 crore.



# **Emerging Company of the Year** by Economic Times

Bandhan Bank recognized as the Emerging Company of the Year by Economic Times Awards for Corporate Excellence, 2019.

# Awards and accolades



# **Dun & Bradstreet Corporate Awards 2021**

Dun & Bradstreet honoured the torchbearers among Indian corporates at its annual 'Corporate Awards 2021' held on July 16, 2021.

The awards were virtually presented across 30+ categories.

Bandhan Bank was recognised in the category of **Best Growth Performance Bank -2021**.



# Campaigns



### **Home Loan**

Bandhan Bank introduced an attractive interest rate of 6.4% p.a. on Home Loans for customers who meet the criteria based on credit score and amount of loan sought. This was highlighted through a large-scale OOH campaign across 31 cities.







# Campaigns



## **Assam Brand Campaign**

Assam being an important market for the Bank, it hired Zubeen Garg as its brand ambassador in Assam. Zubeen is one of the most famous, respected and loved celebrity in the state.

As a part of the campaign, the Bank released a music video with Zubeen that received widespread visibility and feedback on ground. The campaign was also carried out on digital, print, TV, radio and OOH media.





View the Axom Amaar music video here: <a href="https://www.youtube.com/watch?v=32DC">https://www.youtube.com/watch?v=32DC</a>
53XPGgM

View the customer testimonial video here: <a href="https://www.youtube.com/watch?v=t44Yv">https://www.youtube.com/watch?v=t44Yv</a> 386A5s

# Thank You

Investor.relations@bandhanbank.com

