Investor Presentation Q4 FY2020-21

May 2021



Disclaimer



- This presentation is confidential and may not be copied, published, distributed or transmitted. The information in this presentation is being provided by Bandhan Bank Limited (also referred to as 'Bank'). By attending a meeting where this presentation is made, or by reading this presentation material, you agree to be bound by following limitations:
 - The information in this presentation has been prepared for use in presentations by Bank for information purposes only and does not constitute, or should be regarded as, or form part of any offer, invitation, inducement or advertisement to sell or issue, or any solicitation or any offer to purchase or subscribe for, any securities of the Company in any jurisdiction, including the United States and India, nor shall it, or the fact of its distribution form the basis of, or be relied on in connection with, any investment decision or any contract or commitment to purchase or subscribe for any securities of the Company in any jurisdiction, including the United States and India. This presentation does not constitute a recommendation by the Bank or any other party to sell or buy any securities of the Bank. This presentation and its contents are not and should not be construed as a prospectus or an offer document, including as defined under the Companies Act, 2013, to the extent notified and in force or an offer document under the Securities and Exchange Board of India (Issue of Capital and Disclosure Requirements) Regulations, 2009as amended.
 - The Bank may alter, modify, or otherwise change in any manner the contents of this presentation without obligation to modify any person of such change or changes. No representation warranty implied as to and reliance or warranty, express or implied, is made to, nor should be placed on, the fairness, accuracy, completeness or correctness of the information or opinions contained in this presentation. Neither Bank nor any of its affiliates, advisors or representatives shall have any responsibility or liability whatsoever (for negligence or otherwise) for any loss howsoever arising from any use of this presentation or its contents or otherwise arising in connection with this presentation. The information set out herein may be subject to updating, completion, revision, verification and amendment and such information may change materially. This presentation is based on the economic, regulatory, market and other conditions as in effect on the date hereof. It should be understood that subsequent developments may affect the information contained in this presentation, which neither Bank nor its affiliates, advisors or representatives are under any obligation to update, revise or affirm.
 - This presentation contains certain supplemental measures of performance and liquidity that are not required by or presented in accordance with Indian GAAP, and should not be considered as an alternative to profit, operating revenue or any other performance measures derived in accordance with Indian GAAP or an alternative to cash flow from operations as a measure of liquidity of the Bank. You must make your own assessment of the relevance, accuracy and adequacy of the information contained in this presentation and must make independent analysis as you may consider necessary or appropriate for such purpose. Any opinions expressed in this presentation are subject to change without notice and past performance is not indicative of future results. By attending this presentation you acknowledge that you will be solely responsible for your own assessment of the market position of the Bank and that you will conduct your own analysis and be solely responsible for forming your own view of the potential future performance of the Bank's business.
 - This presentation contains forward-looking statements based on the currently held beliefs and assumptions of the management of the Bank, which are expressed in good faith and, in their opinion, reasonable. Forward-looking statements involve known and unknown risks, uncertainties and other factors, which may cause the actual results, financial condition, performance, or achievements of the Bank or industry results, to differ materially from the results, financial condition, performance or achievements expressed or implied by such forward-looking statements. The risks and uncertainties relating to these statements include, but are not limited to, risks and uncertainties regarding expansion plans and the benefits there from, fluctuations in our earnings, our ability to manage growth and implement strategies, competition in our business including those factors which may affect our cost advantage, wage increases in India, our ability to attract and retain highly skilled professionals, our ability to win new contracts, changes in technology, availability of financing, our ability to successfully complete and integrate our expansion plans, liabilities, political instability and general economic conditions affecting our industry. Unless otherwise indicated, the information contained herein is preliminary and indicative and is based on management information, current plans and estimates. Industry and market-related information is obtained or derived from industry publications and other sources and has not been verified by us. Given these risks, uncertainties and other factors, recipients of this document are cautioned not to place undue reliance on these forward-looking statements. The Bank disclaims any obligation to update these forward-looking statements to reflect future events or developments.
 - This presentation is not an offer for sale of securities in the UNITED STATES or elsewhere.

Key Highlights



Key Highlights



Bandhan Bank - Overview

- Loan portfolio (on book + off book + TLTRO) for Q4 FY 20-21 grew 21.2% Y-o-Y
- Deposits grew by 36.6% Y-o-Y in Q4 FY 20-21; Retail Deposit to Total Deposit at 78.8%
- Gross NPA is at 6.8% & Net NPA is at 3.5%
- ➤ Added 0.52 million Customer during the quarter with total customer base reaching to 23.0 million (EEB- 17.5 million, Non EEB − 5.5 million)
- ➤ Accelerated technical write off of ₹19.3 bn during the quarter to strengthen the balance sheet
- The Board of Directors has proposed a dividend of ₹ 1 per share for the year ended March 31, 2021

omerponies on ope	
Total Deposits	₹ 779.7 bn
Total Loans and advances	 ₹ 870.4 bn¹
Net Interest Margin (NIM)	 7.8%
CASA Ratio	 43.4%
ROAA (%)	 2.1%
ROAE (%)	13.2%

Snapshot of operations FY 2020-21



34 States & UTs



548 Cities



1,147 Branches



487 ATMs



4,163
Banking Units



Employees



23.0mn Customers

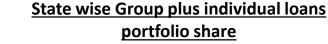


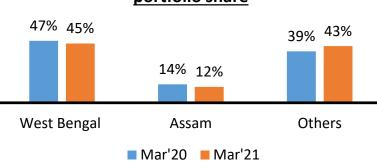
59.4%
EEB* Group
based loans

^{1.} On book + Off Book (including TLTRO ₹ 4 bn)
*Emerging Entrepreneurs Business (Erstwhile Miro Banking Unit)

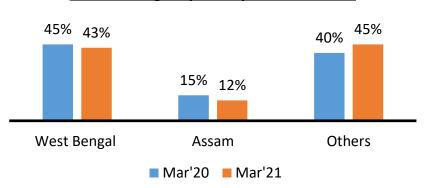
Diversification of EEB Business





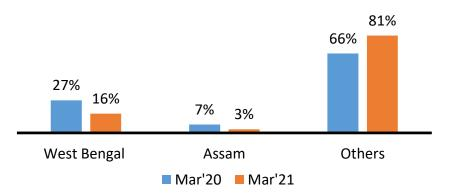


State wise group loan portfolio share

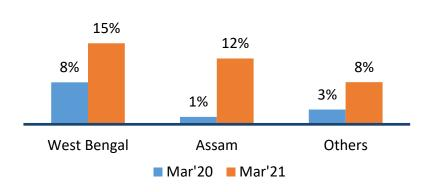


Continuous reduction in portfolio share for West Bengal and Assam

Newly Added Borrowers



Increase in share of Individual loans

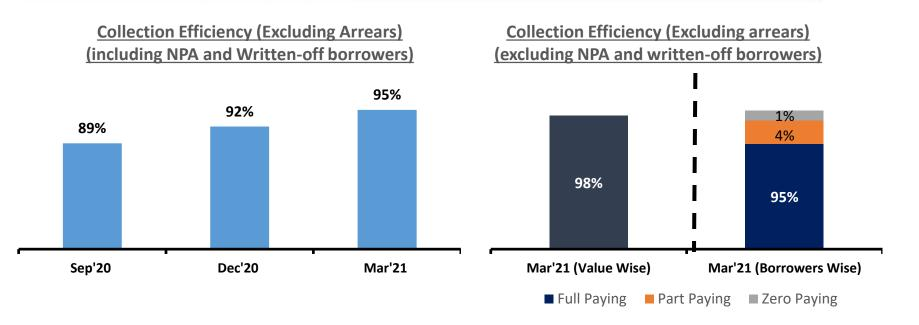


81% of newly added borrowers are in states other than West Bengal and Assam

Eligible High vintage borrowers in West Bengal and Assam elevated to individual loans

EEB Collection Efficiency



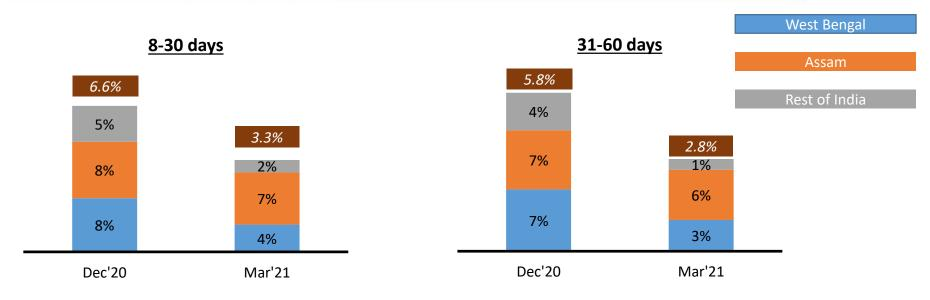


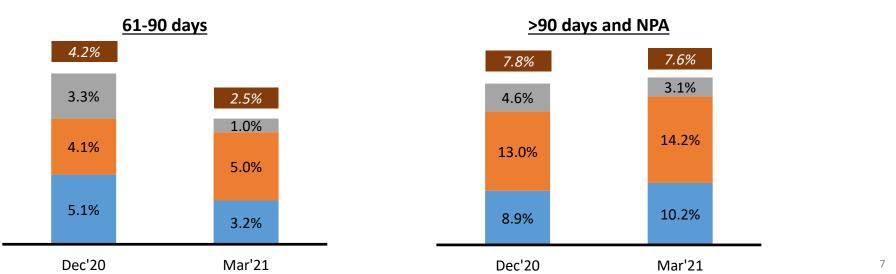
Collection Efficiency of top states

<u>States</u>	<u>Sep'20</u>	<u>Dec'20</u>	Mar'21 (Incl WO and NPA)	Mar'21 (Excl WO and NPA)	New Borrowers added in FY 21
West Bengal	87%	90%	95%	98%	99.6%
Assam	75%	88%	83%	94%	98.5%
Rest of India	95%	94%	97%	99%	99.6%
Total	89%	92%	95%	98%	99.6%

EEB DPD movement







NPA and Risk analysis of EEB portfolio

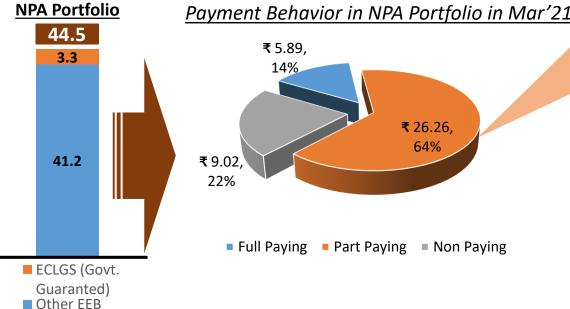


All amount in INR Bn.

8

NPA portfolio analysis





Loans

Part paying borrowers portfolio break-up				
Up to 25%	9.3			
> 25% to 50%	7.7			
Above 50%	9.3			

Provision details of EEB Portfolio (INR Bn)				
NPA Provision	21.83			
Addnl. Std Provision	3.88			
Total	25.71			

Risk estimate based on NPA analysis

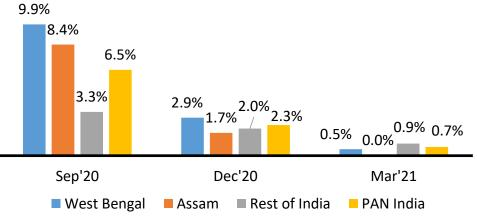
EEB Category	Provision Calculation	Risk Coverage with current provisions on EEB book (times)
Provision as a % of Non paying NPA portfolio	25.7/9.02	2.85
Provision as a % of Non paying NPA portfolio + up to 25% paying NPA portfolio	25.7/18.3	1.40
Provision as a % of entire non paying borrower portfolio (across all dpd buckets)	25.7/15.2	1.69
Provision as a % of entire non paying borrower portfolio (across all dpd buckets)+ up to 25% paying entire portfolio(across all dpd buckets)	25.7/28.4	0.91

EEB Top Up Loans Movement

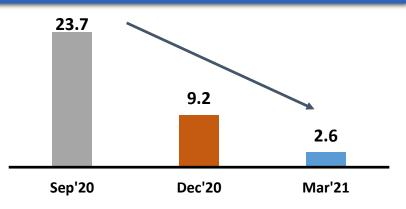


No of borrowers availed as % of borrower on that Quarter



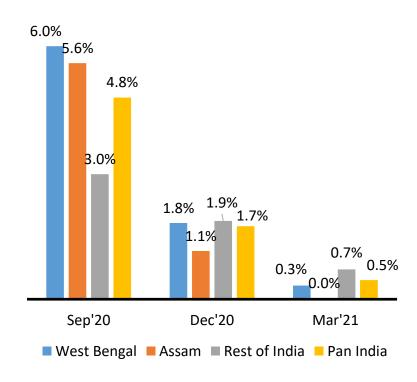


Top-up Loan Disbursement (₹ in Billion)



Top – Up Loans disbursements in key states - as % of portfolio as on that quarter

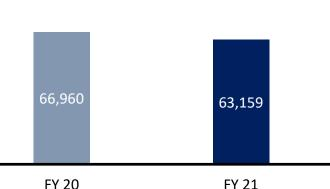
Top-up loans (value)



Bandhan Bank EEB Portfolio vis-à-vis Industry

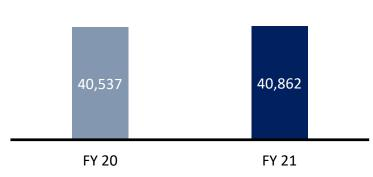






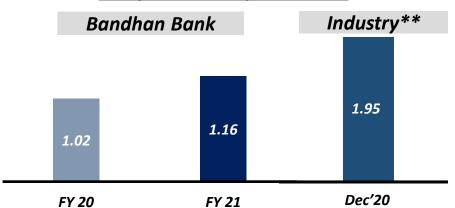
YoY, decline in ATS

ATS on Outstanding (INR)



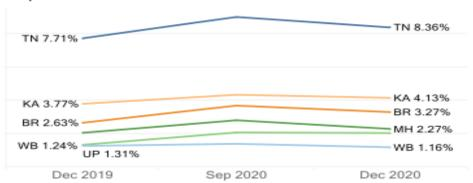
ATS at similar levels for both FY 20 and FY 21

No. of active loans per borrower



Increase in FY 21 on account of ECLGS disbursements, done in Q3FY21 of ₹18.3 bn to 1.72 mn customers; however significantly lower as compared to industry

Top States - Borrowers associated with 4 or more Lenders



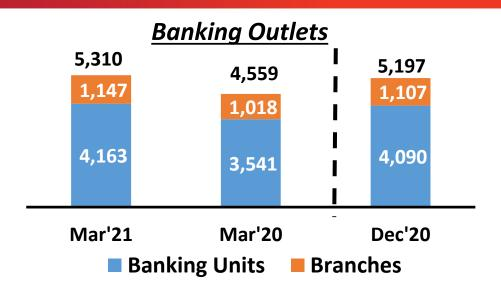
*Among top states, only West Bengal has witnessed a fall in borrowers associated with 4 or more lenders

Business & Financial Overview

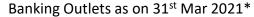


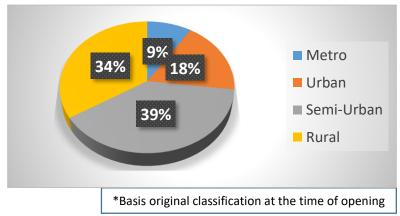
Geographical Distribution



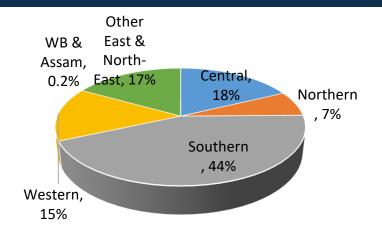


Focus on serving the rural & underbanked population

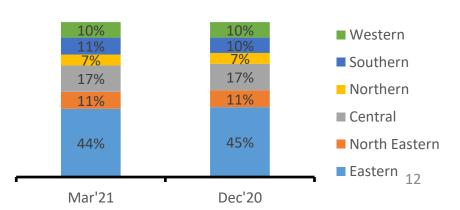




New BUs expansion focussing outside WB & Assam in FY21

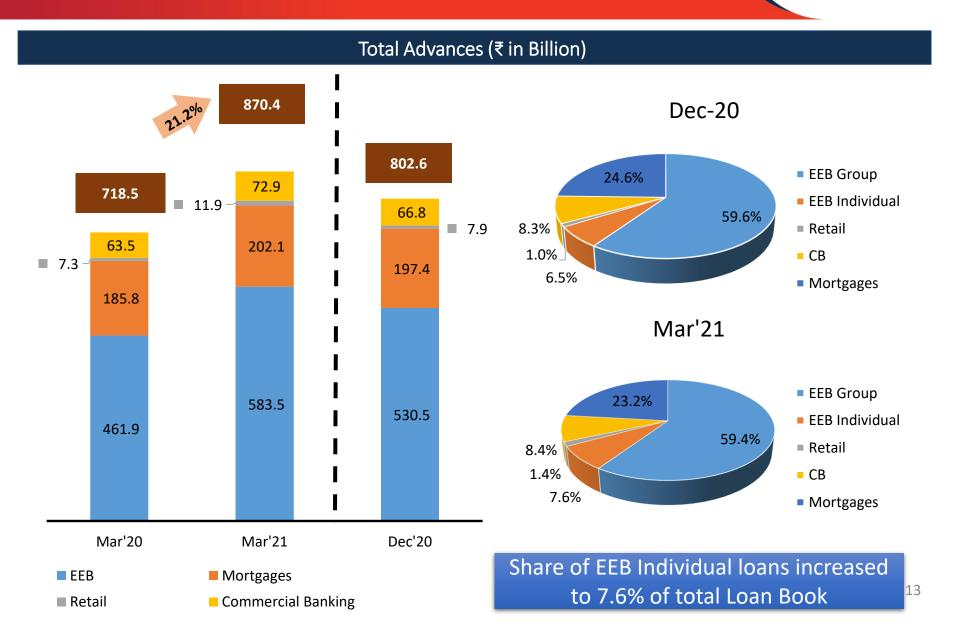


Diversifying presence with non-east increasing over 50% now



Asset Book Mix

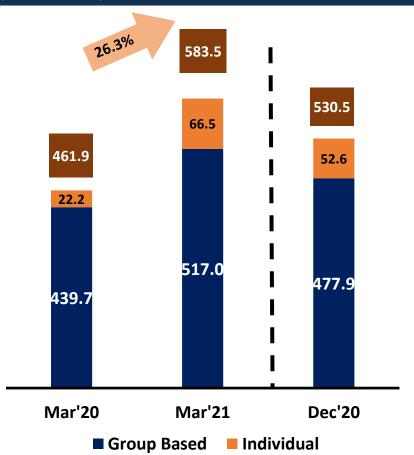




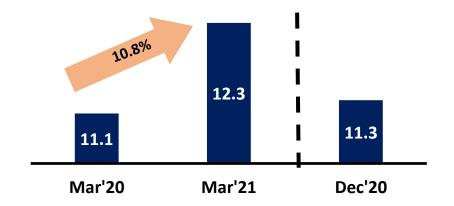
Emerging Entrepreneurs Business



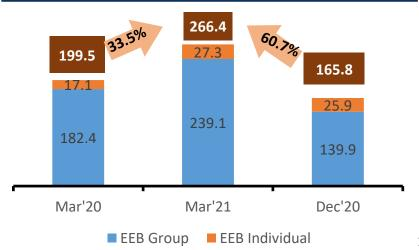




Number of Active Borrowers (Mn)



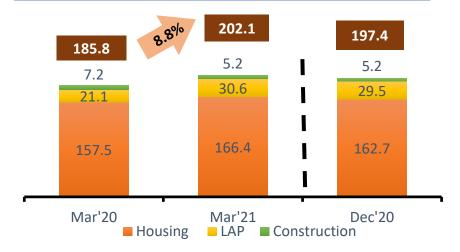
EEB Loan Disbursement (₹ in Billion)



Housing Finance



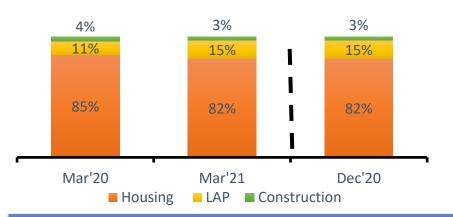
Housing Asset Bifurcation (₹ in Billion)



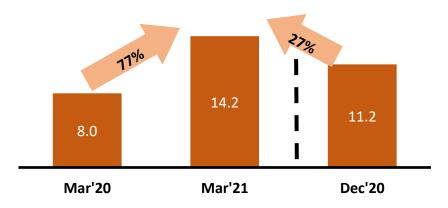
Customers Bifurcation – Mar'21



Housing Asset Segment wise (in %)

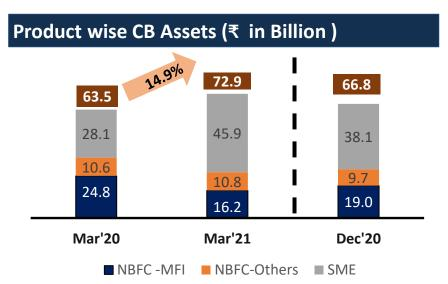


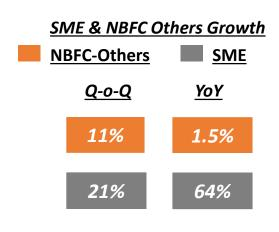
Housing Asset Disbursements (₹ in Billion)

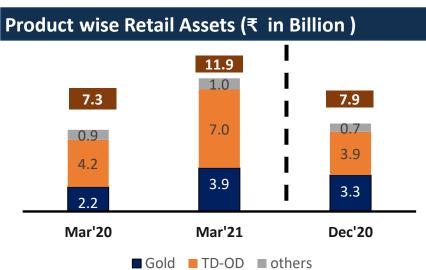


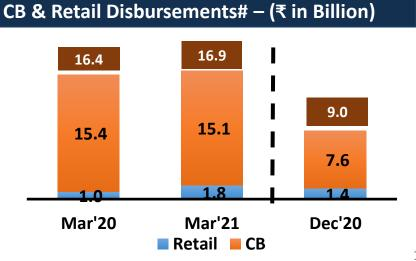
Commercial Banking (CB) & Retail Assets







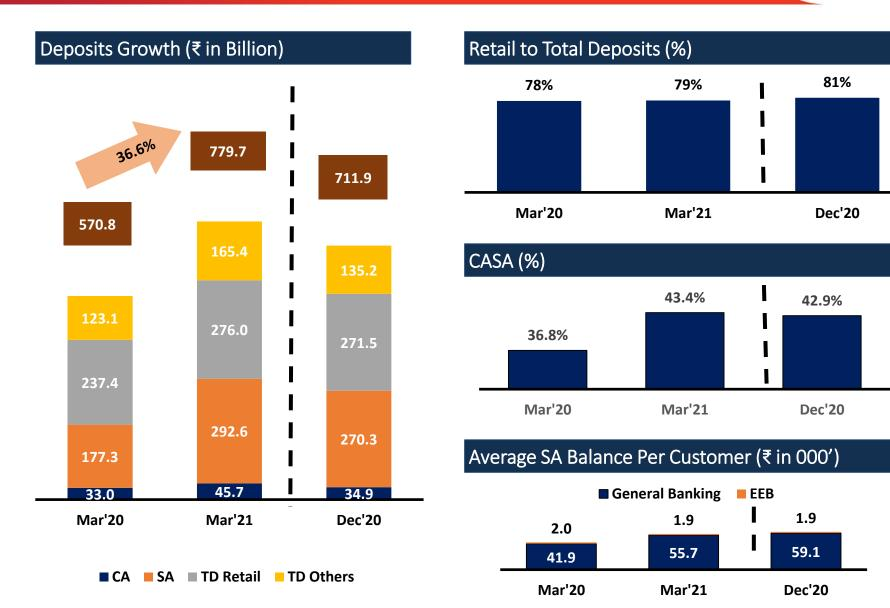




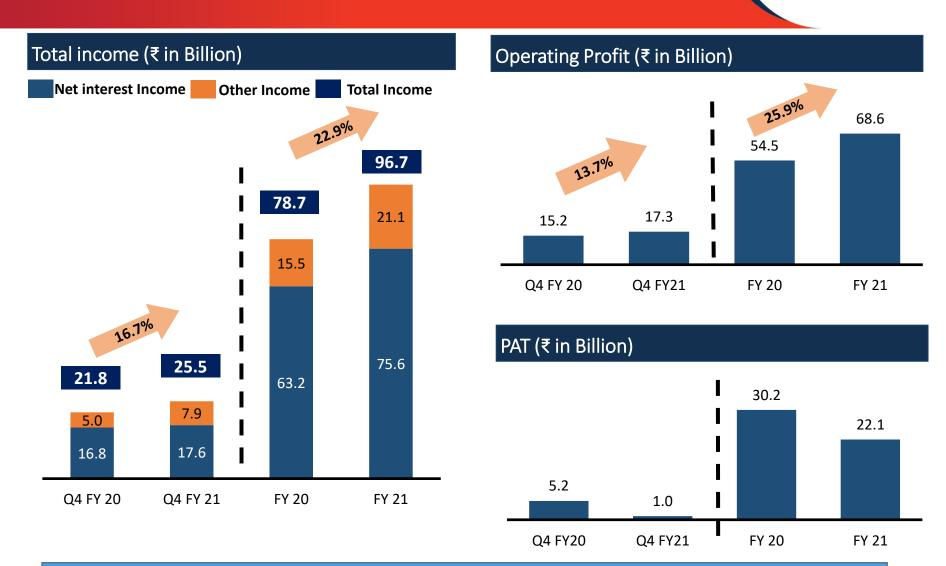
Liabilities Profile



17

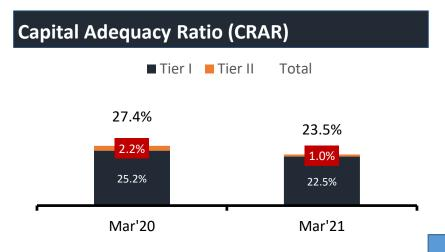


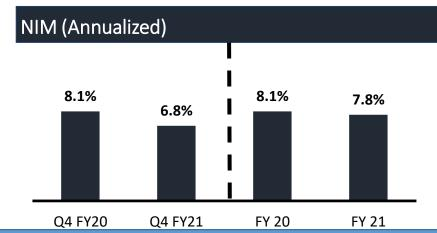




One time interest reversal on NPA recognition amounting to ₹ 5.25 bn and interest on interest above ₹2bn outstanding loan amounting to ₹0.13bn in Q4 FY 21

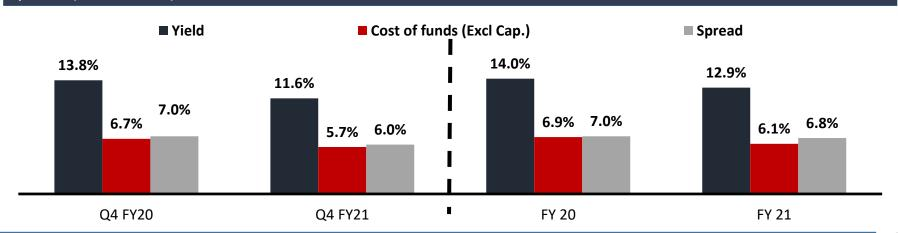




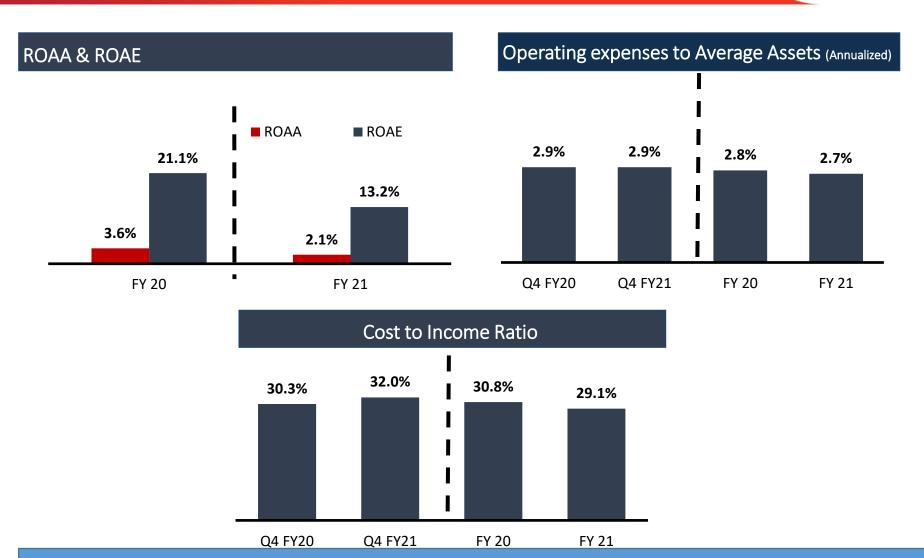


NIM in Q4 FY 21 at 8.8% excluding one time interest reversal on NPA recognition amounting to ₹ 5.25 bn and interest on interest above ₹2bn outstanding loan amounting to ₹0.13bn in Q4 FY 21

Spread (Annualized)



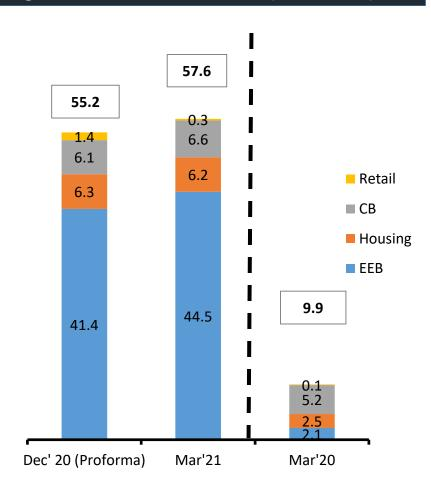




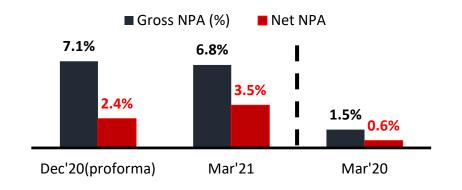
Cost to income in Q4 FY 21 at 26.4% excluding one time interest reversal on NPA recognition amounting to ₹ 5.25 bn and interest on interest above ₹2bn outstanding loan amounting to ₹0.13bn in Q4 FY 21



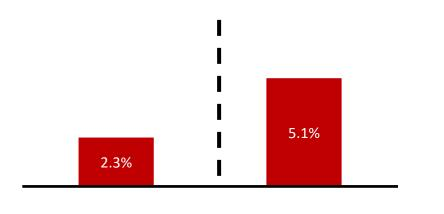
Segmental GNPA movement - (₹ in Billion)



Gross NPA and Net NPA



Credit Cost



FY 20 FY 21

21

Profit & Loss Statement (IN ₹ Bn)



Particulars	Q4 FY 21	Q3 FY 21	QoQ%	Q4 FY 20	YoY%	FY 21	FY 20	YoY%
Interest Income	30.01	33.08	-9.28%	28.46	5.45%	125.24	108.86	15.05%
Interest expenses	12.44	12.36	0.65%	11.66	6.69%	49.61	45.62	8.75%
Net Int. Income (NII)	17.57	20.72	-15.20%	16.8	4.58%	75.63	63.24	19.59%
Non Interest Income	7.87	5.53	42.31%	5	57.40%	21.09	15.49	36.15%
Total Income	25.44	26.25	-3.09%	21.8	16.70%	96.72	78.73	22.85%
Operating Expenses	8.15	7.11	14.63%	6.59	23.67%	28.17	24.27	16.07%
Operating Profit	17.29	19.14	-9.67%	15.21	13.68%	68.55	54.46	25.87%
Provision (Std. + NPA)	15.94	10.69	49.14%	8.28	92.55%	39.07	13.93	180.45%
Profit before tax	1.35	8.45	-84.06%	6.93	-80.57%	29.48	40.53	-27.25%
Tax	0.32	2.12	-85.06%	1.76	-82.00%	7.43	10.29	-27.76%
Profit after tax	1.03	6.33	-83.73%	5.17	-80.08%	22.05	30.24	-27.08%

Balance Sheet (IN ₹Billion)



	As at	As at	% Change	
Particulars	31st Mar 2021	31 st Mar 2020		
Capital & Liabilities				
Capital	16.11	16.10	0.06%	
Reserves & Surplus	157.98	135.85	16.29%	
Shareholder Funds	174.09	151.95	14.57%	
Deposits	779.72	570.82	36.60%	
Borrowings	169.60	163.79	3.55%	
Other liabilities and provisions	26.52	30.62	-13.39%	
Total	1,149.93	917.18	25.38%	
Assets				
Cash and balances with Reserve Bank of India	52.35	63.45	-17.49%	
Balance with Banks and Money at call and short notice	9.58	20.08	-52.29%	
Investments	251.55	153.52	63.85%	
Advances	816.13	666.30	22.49%	
Fixed Assets	4.87	3.69	31.98%	
Other Assets	15.45	10.14	52.37%	
Total	1,149.93	917.18	25.38%	

Credit Rating



Rating of Bank's Financial Securities					
Instrument	Rating	Rating Agency	Amount (₹ in Billion)		
Subordinated Tier II Non -	CARE AA-; Stable	CARE Ratings	1.60		
Convertible Debenture	[ICRA]AA; Stable	ICRA			
Non Convertible Debouture #	[ICRA] AA; Stable	ICRA	50.75**		
Non-Convertible Debenture #	CRISIL AA/Stable	CRISIL	50.75		
Term Loans From Bank	ICRA]AA Stable	ICRA	0.80		
Certificate of Deposit	CRISIL A1+	CRISIL	60.00*		
Certificate of Deposit	[ICRA] A1+	ICRA	80.00		
Fixed Deposit Program #	CRISIL FAAA/Stable	CRISIL	16.00		
Subordinated Debt #	CRISIL AA/Stable	CRISIL	0.35		

^{*}Rating of ICRA is for ₹ 30 bn only

^{**}Rating of ICRA is for ₹ 1.96 bn only

[#]erstwhile GRUH Finance Limited transferred to Bandhan Bank Ltd.

Our Board & Management



Experienced and professional team...





Chandra Shekhar Ghosh

MD & CEO

- > Founder of BFSL, has 27 years of experience in the field of microfinance and development
- > Awarded 'Entrepreneur of the Year' by Forbes and ET in 2014



Arvind Singla

Head-Operations & Technology

- > 26+ years experience in banking Industry and IT Sector .
- Previously worked as Director and Head, Consumer Operations for Citi Bank.



Deepankar Bose

Head, Corporate Centre

- > 36+ years experience in banking industry
- Previously served as Chief General Manager and Head Of Wealth Management business, at SBI



Sanjeev Naryani

Head, Business

- 32+ years of experience in banking Industry
- Previously worked as Chief General Manager and Head of Real Estate and Housing Business Unit at SBI



Sunil Samdani Chief Financial Officer

- > 20+ years of experience in financial industry
- Previously served as Head of Business Analytics and Strategy at Development Credit Bank and as CFO at Karvy



Santanu Banerjee

Head, HR

- > 27+ years of experience in the field of banking and finance
- > Previously worked as Head of HR Business Relationship at Axis bank



Indranil Banerjee

Company Secretary

- > 20+ years experience in financial industry
- Previously served as Company Secretary at Energy Development



Biswajit Das

Chief Risk Officer

- > 28 years of experience in banking industry
- > Previously served as Head-RBS and regulatory reporting at ICICI Bank



Siddhartha Sanyal Chief Economist and Head Research

- > 20+ years of experience in the field of Macro Economic
- Previously served as Director and Chief India Economist at Barclays Bank PLC.



Nand Kumar Singh

Head, Banking Operations and Customer Services

- 27+ years experience in banking industry
- Previously served as Retail Banking Head, Patna Circle, at Axis Bank



Kumar Ashish

Head, Emerging Entrepreneurs Business

- > 26+ years experience in the field of Banking and Finance.
- Previously served as North Zone Head of ICICI Bank and as Group Director at Airtel Money.



Srinivasan Balachander Chief Compliance Officer

- 20+ years experience in banking industry.
- Previously served as Chief Compliance Officer at Axis Bank Ltd.



Ronti Kar

Chief Information Officer

- > 27+ years of experience in IT Sector.
- Previously served as Project Manager at Cognizant Technology Solution



Rahul Dhanesh Parikh

Chief Marketing & Digital Officer

- 20+ years experience in Financial Industry.
- Previously served as Chief Executive Officer at Bajaj Capital Ltd.



Arvind Kanagasabai Head, Treasury

- > 30+ years of experience at a PSU Bank
- > Previously served as CFO at SBI DFHI Limited, Mumbai



Suresh Srinivasan Iyer Head-Housing Finance

- 23+ years experience in financial industry.
- Previously served as critical role in creating and managing the affordable housing finance portfolio at GRUH Finance Limited.

... backed by a strong independent Board



Board of Directors



Dr. Anup Kumar Sinha
Non-executive Chairman

- Economist with Ph.D from University of Southern California
- Served as Professor of Economics at IIM Calcutta for 25 years



Dr. Holger Dirk Michaelis

Nominee Director

- Significant experience in private equity and as strategic advisor to financial services companies
- Currently, he is working with GIC



Santanu Mukherjee

Independent Director

- Significant experience in Banking at various capacities in SBI Group
- Former MD of State Bank of Hyderabad



Suhail Chander

Additional (Independent) Director

- He is a veteran banker
- Retired as the Head of Corporate and Institutional Banking at IndusInd Bank



Chandra Shekhar Ghosh

- WID & C20
- Has more than 30 years of experience in microfinance & development terrain
- Awarded 'Outstanding Leadership Award' by Dhaka University



N V P Tendulkar

Independent Director

- Significant experience in finance, accounts and management
- Former Whole time Director Finance, Hewlett Packard (India)



Snehomoy Bhattacharya

Independent Director

- Significant experience in public and private banking sector
- Previously worked as Executive Director Corporate Affairs, Axis Bank



T. S. Raji Gain

Independent Director

- Significant experience in the field of agricultural and rural development, Previously, she has worked with BIRD
- Currently, CCM & State in Charge MP, NABARD



Dr. A S Ramasastri

Independent Director

- Previously, Director of Institute for Development & Research of Banking Technology (IDRBT);
- Prior to IDRBT, he was the CGM-in-charge of Department of IT at RBI



Ranodeb Roy

Non-Executive Non-Independent Director

- Founder of RV Capital Management Private Limited, Singapore,
- Was earlier heading Fixed Income Asia Pacific in Morgan Stanley Asia) Singapore



Subrata Dutta Gupta

Additional (Independent) Director

- Significant experience in Asset-based Financing including mortgage finance in Asia
- Recently retired as the Principal Financial Officer of IFC



Vijay N Bhatt
Independent Director

- Significant experience in accounting, audit and assurance
- Former Sr. Independent Director of BSR & Co., Chartered Accountants

Awards and accolades





Businessworld Magna Awards 2019

Bandhan Bank won two awards in the small size bank category at Magna Awards 2019 by Businessworld.

- 1. Best Bank
- 2. Fastest Growing Bank

Mr. Ghosh also won the 'Banker of the Year' award.



Banker of the Year by Business Standard

Mr. Chandra Shekhar Ghosh, Managing Director and Chief Executive Officer was declared as the Business Standard 'Banker of the Year' for 2018-19 on November 14, 2019.



The Economic Times ET
Bengal Corporate Awards

Bandhan recognised as the 'Fastest Growing Company', and also received the award for 'Excellence in Business Performance' in the category of companies with turnover of Rs.3,000 crore.



Emerging Company of the Year by Economic Times

Bandhan Bank recognized as the Emerging Company of the Year by Economic Times Awards for Corporate Excellence, 2019.

Thank You

Investor.relations@bandhanbank.com

