Investor Presentation Q4 FY2021-22

May 2022



Disclaimer



- This presentation is confidential and may not be copied, published, distributed or transmitted. The information in this presentation is being provided by Bandhan Bank Limited (also referred to as 'Bank'). By attending a meeting where this presentation is made, or by reading this presentation material, you agree to be bound by following limitations:
 - The information in this presentation has been prepared for use in presentations by Bank for information purposes only and does not constitute, or should be regarded as, or form part of any offer, invitation, inducement or advertisement to sell or issue, or any solicitation or any offer to purchase or subscribe for, any securities of the Company in any jurisdiction, including the United States and India, nor shall it, or the fact of its distribution form the basis of, or be relied on in connection with, any investment decision or any contract or commitment to purchase or subscribe for any securities of the Company in any jurisdiction, including the United States and India. This presentation does not constitute a recommendation by the Bank or any other party to sell or buy any securities of the Bank. This presentation and its contents are not and should not be construed as a prospectus or an offer document, including as defined under the Companies Act, 2013, to the extent notified and in force or an offer document under the Securities and Exchange Board of India (Issue of Capital and Disclosure Requirements) Regulations, 2009as amended.
 - The Bank may alter, modify, or otherwise change in any manner the contents of this presentation without obligation to modify any person of such change or changes. No representation warranty implied as to and reliance or warranty, express or implied, is made to, nor should be placed on, the fairness, accuracy, completeness or correctness of the information or opinions contained in this presentation. Neither Bank nor any of its affiliates, advisors or representatives shall have any responsibility or liability whatsoever (for negligence or otherwise) for any loss howsoever arising from any use of this presentation or its contents or otherwise arising in connection with this presentation. The information set out herein may be subject to updating, completion, revision, verification and amendment and such information may change materially. This presentation is based on the economic, regulatory, market and other conditions as in effect on the date hereof. It should be understood that subsequent developments may affect the information contained in this presentation, which neither Bank nor its affiliates, advisors or representatives are under any obligation to update, revise or affirm.
 - This presentation contains certain supplemental measures of performance and liquidity that are not required by or presented in accordance with Indian GAAP, and should not be considered as an alternative to profit, operating revenue or any other performance measures derived in accordance with Indian GAAP or an alternative to cash flow from operations as a measure of liquidity of the Bank. You must make your own assessment of the relevance, accuracy and adequacy of the information contained in this presentation and must make independent analysis as you may consider necessary or appropriate for such purpose. Any opinions expressed in this presentation are subject to change without notice and past performance is not indicative of future results. By attending this presentation you acknowledge that you will be solely responsible for your own assessment of the market position of the Bank and that you will conduct your own analysis and be solely responsible for forming your own view of the potential future performance of the Bank's business.
 - This presentation contains forward-looking statements based on the currently held beliefs and assumptions of the management of the Bank, which are expressed in good faith and, in their opinion, reasonable. Forward-looking statements involve known and unknown risks, uncertainties and other factors, which may cause the actual results, financial condition, performance, or achievements of the Bank or industry results, to differ materially from the results, financial condition, performance or achievements expressed or implied by such forward-looking statements. The risks and uncertainties relating to these statements include, but are not limited to, risks and uncertainties regarding expansion plans and the benefits there from, fluctuations in our earnings, our ability to manage growth and implement strategies, competition in our business including those factors which may affect our cost advantage, wage increases in India, our ability to attract and retain highly skilled professionals, our ability to win new contracts, changes in technology, availability of financing, our ability to successfully complete and integrate our expansion plans, liabilities, political instability and general economic conditions affecting our industry. Unless otherwise indicated, the information contained herein is preliminary and indicative and is based on management information, current plans and estimates. Industry and market-related information is obtained or derived from industry publications and other sources and has not been verified by us. Given these risks, uncertainties and other factors, recipients of this document are cautioned not to place undue reliance on these forward-looking statements. The Bank disclaims any obligation to update these forward-looking statements to reflect future events or developments.
 - This presentation is not an offer for sale of securities in the UNITED STATES or elsewhere.

Key Highlights



Key Highlights



Bandhan Bank - Overview

- Loan portfolio (on book + off book + TLTRO + PTC) for Q4 FY 21-22 grew 12.9% Q-o-Q and 14.1% Y-o-Y
- Deposits grew by 14.0% Q-o-Q and 23.5% Y-o-Y in Q4 FY 21-22; Retail Deposit to Total Deposit at 77.3%
- Gross NPA is at 6.5% & Net NPA is at 1.7% vs. 10.8% and 3.0% respectively in previous quarter
- Added 1.2 million Customer during the quarter with total customer base reaching to 26.3 million (EEB- 19.8 million, Non EEB – 6.5 million)
- Accelerated technical write off of ₹20.29 bn during the quarter to strengthen the balance sheet

Snapshot of operations Q4 FY 2021-22

Total Deposits ₹ 963.3 bn

Total Loans and ₹ 993.4 bn1 advances

Net Interest 8.7% Margin (NIM)

CASA Ratio 41.6%

ROAA (%) 6.0%

ROAE (%) 46.5%



States & UTs



Cities



1,189 **Branches**



ATMs





60,211 **Employees**



26.3mn Customers

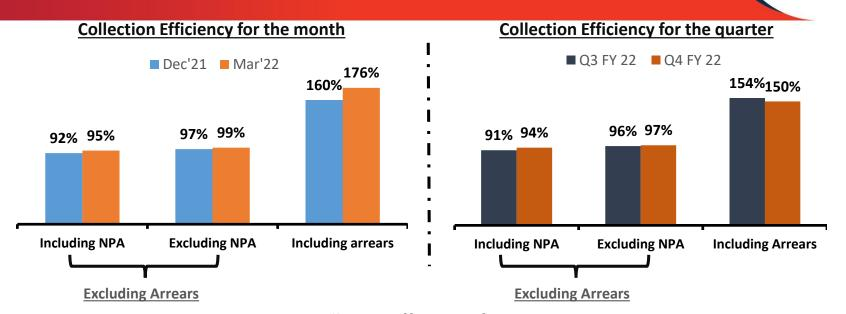


46.8% **EEB* Group** based loans

1. On book + Off Book (including TLTRO ₹ 2.4 bn and PTC of ₹ 3.1 bn) *Emerging Entrepreneurs Business (Erstwhile Micro Banking Unit)

EEB Collection Efficiency





Collection Efficiency of top states

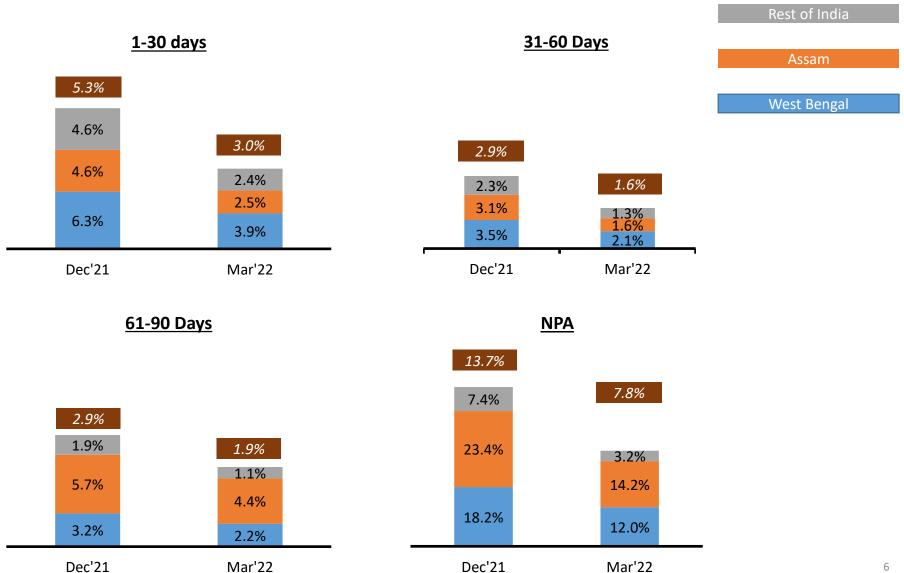
<u>States</u>	For the month of Dec'21	For the month of Mar'22	For Q3 FY 22	For Q4 FY 22
West Bengal	97%	99%	96%	97%
Assam	96%	98%	91%	93%
Rest of India	98%	99%	97%	97%
Total	97%	99%	96%	97%

Customer Paying Profile

Cotocomi	For the mor	nth of Dec'21	For the month of Mar'22		
<u>Category</u>	Share of customers	Share of Receivables	Share of customers	Share of Receivables	
Full Paying	88.6%	93.2%	93.0%	97.0%	
Partial Paying	7.4%	6.3%	3.3%	2.5%	
Non Paying	4.0%	0.5%	3.7%	0.5%	
Total	100%	100%	100%	100%	

EEB DPD movement

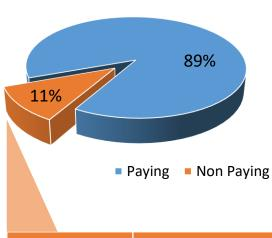




EEB NPA and Restructured customer payment pattern analysis for Q4 FY 22



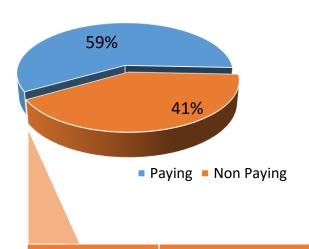
NPA customers payment pattern



Share of non paying customers
32%
68%
100%

~90% of NPA customers continue to pay

Restructured customers payment pattern



<u>States</u>	Share of non paying customers
Assam	35%
Rest of India	65%
Total	100%

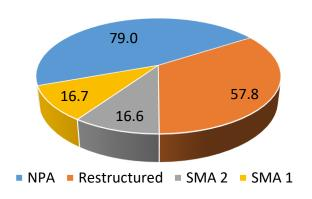
Despite under moratorium, most of the customers have paid in Q4

EEB stress pool coverage analysis



<u>All amount in ₹ Bn.</u>

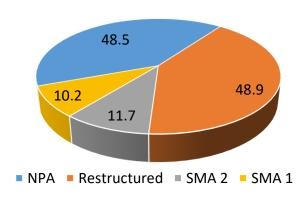
EEB Stress Pool - ₹ 170 Bn.



Dec'21

Coverage	Amount	
Provision	91.7	
Estimated recovery till 30 th June 2022 #	50	
CGFMU recovery	25	
Assam Relief Scheme*	Xx	
Total	166.7	

EEB Stress Pool - ₹ 119 Bn.

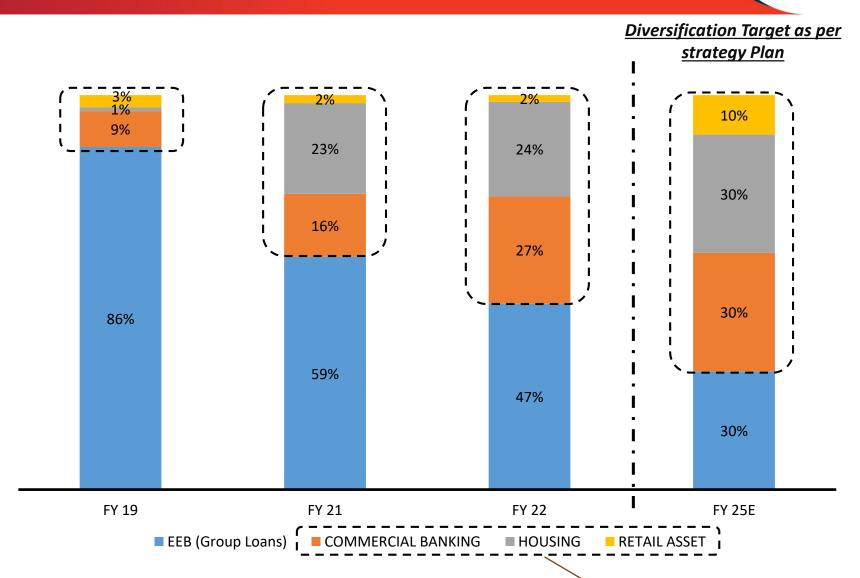


<u>Mar'22</u>

Coverage	Amount
Provision	69.7
Estimated recovery till 30 th Sep 2022 #	30
CGFMU recovery	25
Assam Relief Scheme*	Xx
Total	124.7

Bank on track to achieve the diversification goal as envisaged in the strategy plan for FY 25



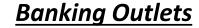


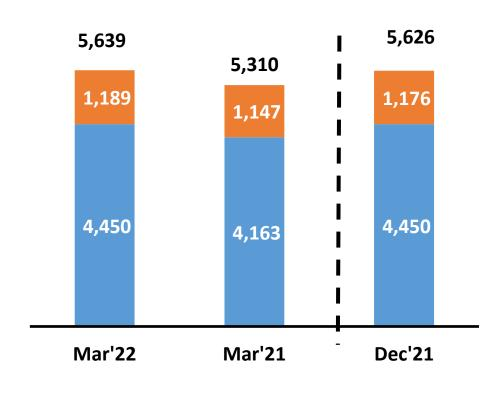
Business & Financial Overview



Geographical Distribution



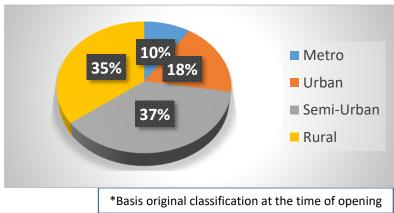




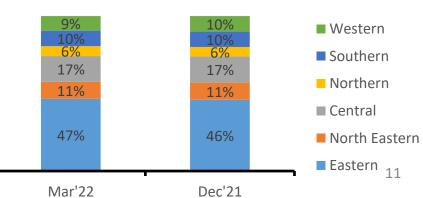
Banking Units Branches

Focus on serving the rural & underbanked population

Banking Outlets as on 31st Mar 2022*

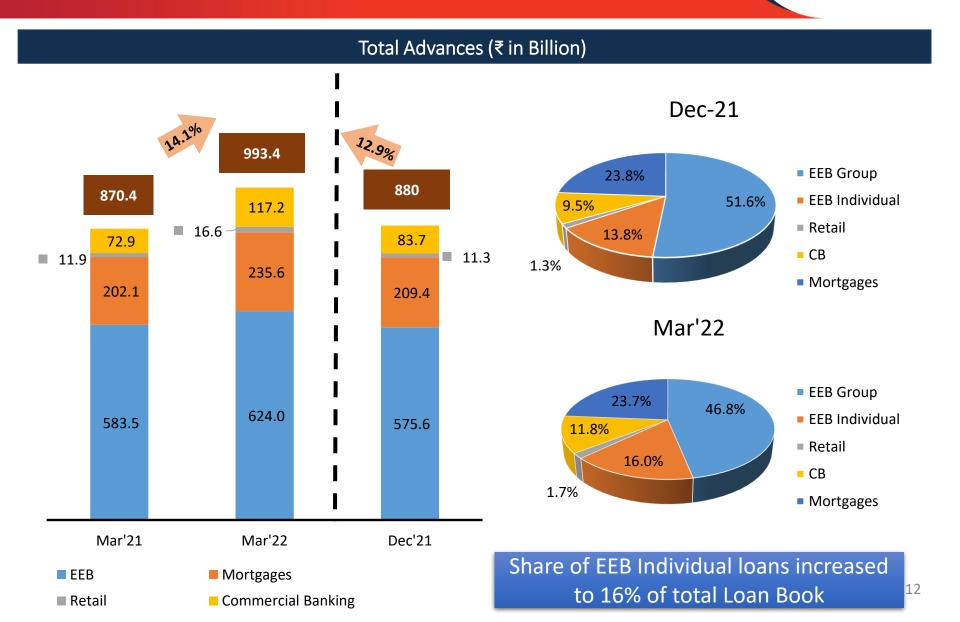


Diversifying presence with non-east increasing over 50% now



Asset Book Mix

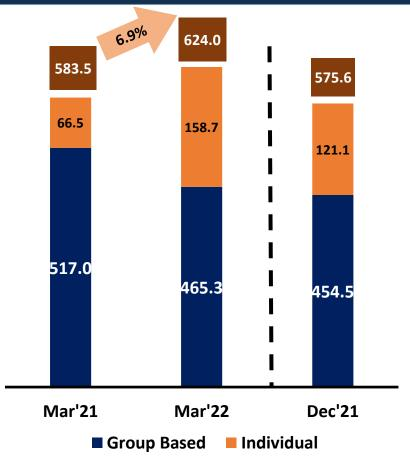




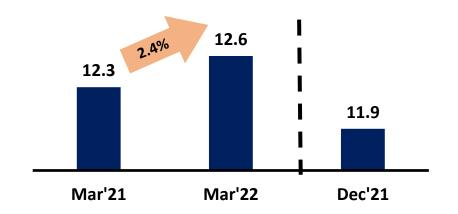
Emerging Entrepreneurs Business



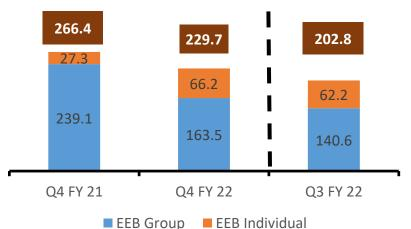




Number of Active Borrowers (Mn)



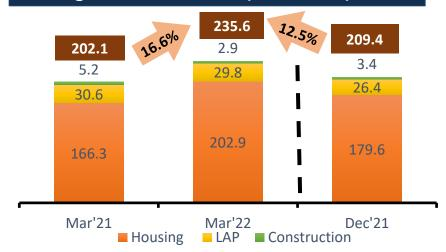
EEB Loan Disbursement (₹ in Billion)



Housing Finance



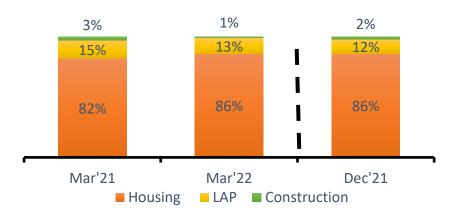
Housing Asset Bifurcation (₹ in Billion)



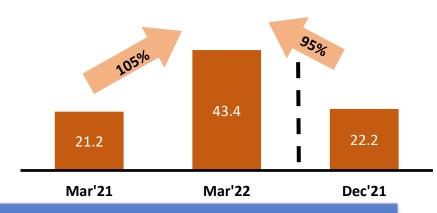
Borrowers Bifurcation – Mar'22



Housing Asset Segment wise (in %)



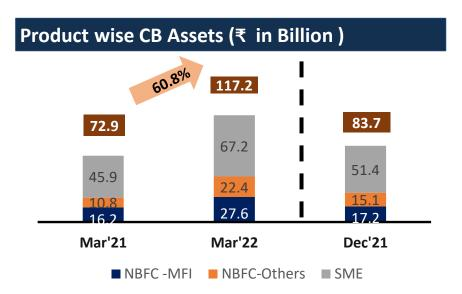
Housing Asset Disbursements (₹ in Billion)

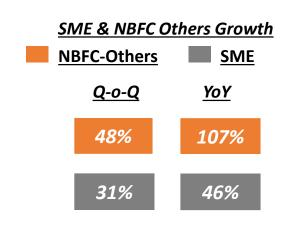


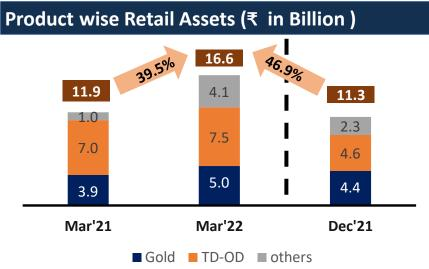
*Includes ₹7 Bn., ₹ 8.7 Bn. and ₹ 19.1 Bn. asset purchased under IBPC in Mar'21, Dec'21 and Mar'22 respectively

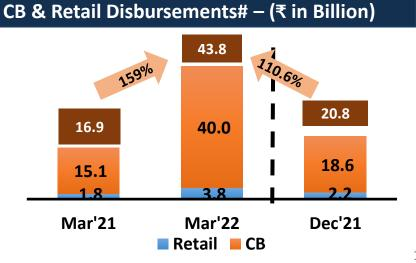
Commercial Banking (CB) & Retail Assets









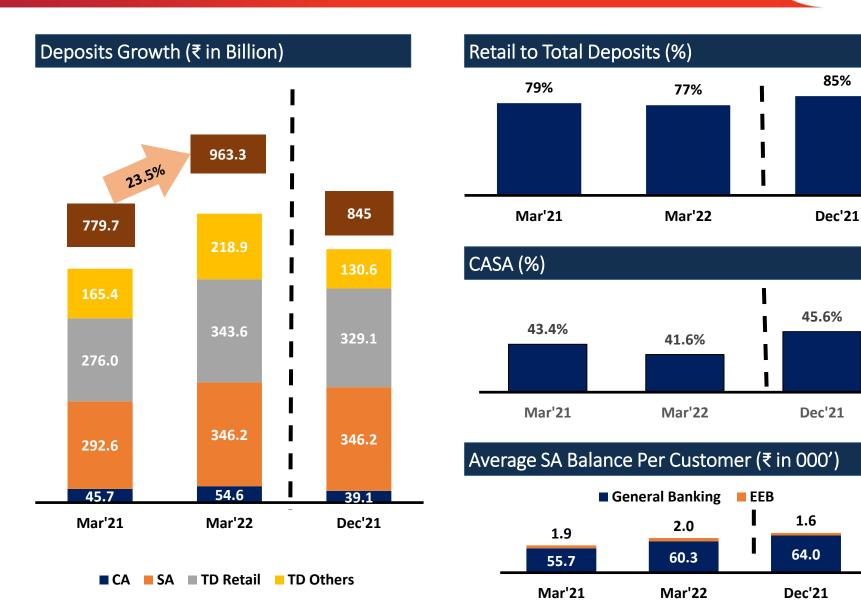


Liabilities Profile

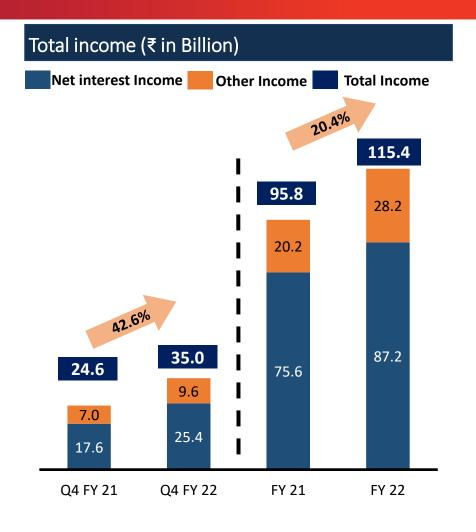


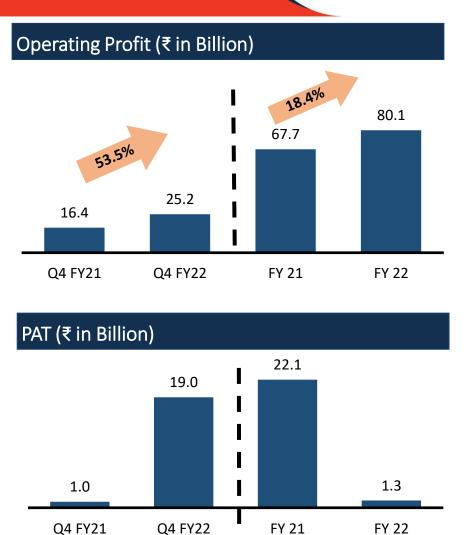
85%

16

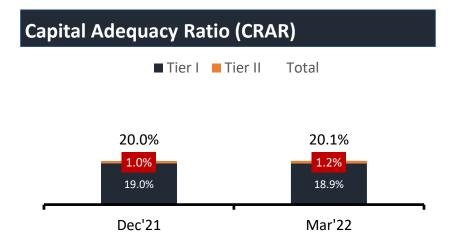


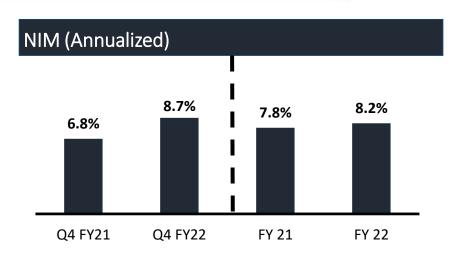


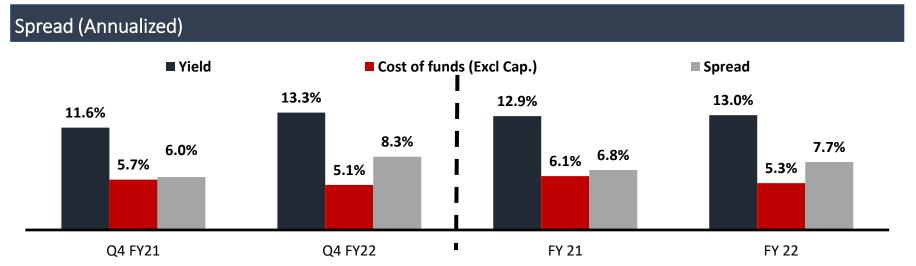




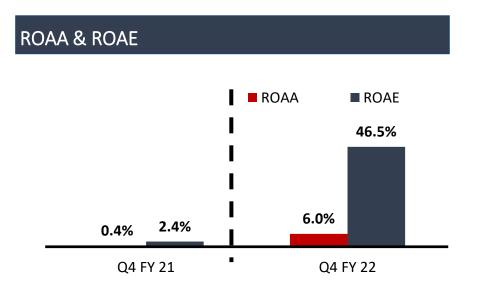


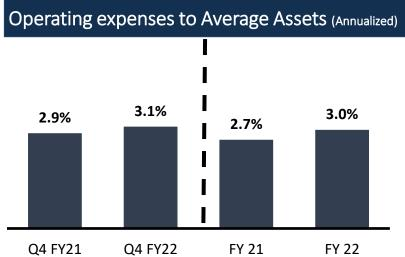


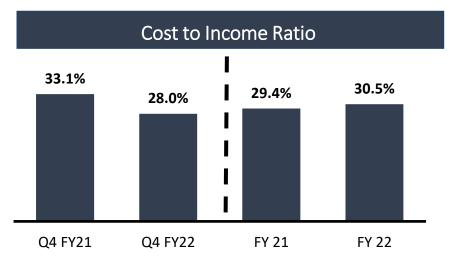






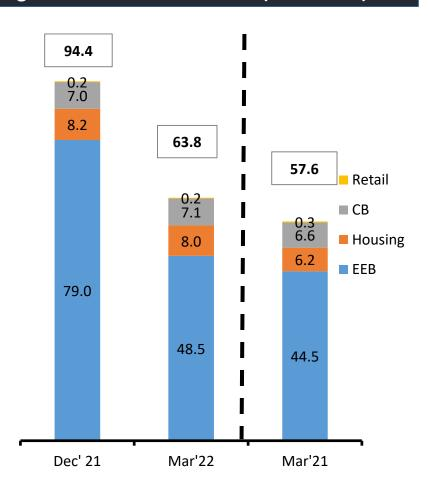




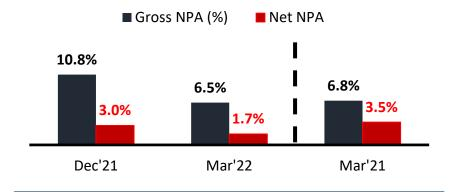




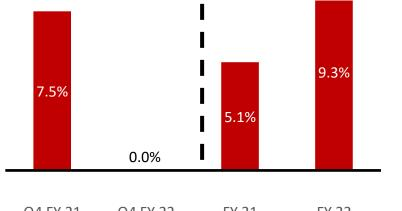
Segmental GNPA movement - (₹ in Billion)



Gross NPA and Net NPA







Q4 FY 21 Q4 FY 22 FY 21 FY 22

Profit & Loss Statement (IN ₹ Bn)



Particulars	Q4 FY 22	Q3 FY 22	QoQ%	Q4 FY 21	YoY%	FY 22	FY 21	YoY%
Interest Income	38.72	34.09	13.58%	30.01	29.04%	138.71	125.24	10.76%
Interest expenses	13.32	12.84	3.74%	12.44	7.10%	51.57	49.61	3.95%
Net Int. Income (NII)	25.4	21.25	19.53%	17.57	44.56%	87.14	75.63	15.22%
Non Interest Income	9.64	7.12	35.39%	7	37.63%	28.23	20.22	39.61%
Total Income	35.04	28.37	23.51%	24.57	42.59%	115.37	95.85	20.36%
Operating Expenses	9.83	8.87	10.82%	8.15	20.67%	35.23	28.17	25.08%
Operating Profit	25.21	19.5	29.28%	16.43	53.45%	80.13	67.68	18.40%
Provision (Std. + NPA)	0.05	8.06	-99.38%	15.08	-99.67%	78.85	38.2	106.41%
Profit before tax	25.16	11.44	119.93%	1.35	1,761.31%	1.29	29.48	-95.64%
Tax	6.14	2.85	115.44%	0.32	-	0.03	7.43	-
Profit after tax	19.02	8.59	121.42%	1.03	1,746.60%	1.26	22.05	-94.30%

Balance Sheet (IN ₹Billion)



	As at	As at	% Change	
Particulars	31st Mar 2022	31 st Mar 2021		
Capital & Liabilities				
Capital	16.11	16.11	0.00%	
Reserves & Surplus	157.70	157.98	-0.18%	
Shareholder Funds	173.81	174.09	-0.16%	
Deposits	963.31	779.72	23.55%	
Borrowings	199.21	169.60	17.46%	
Other liabilities and provisions	52.34	26.75	95.66%	
Total	1,388.67	1,150.16	20.74%	
Assets				
Cash and balances with Reserve Bank of India	49.43	33.35	48.22%	
Balance with Banks and Money at call and short notice	43.79	28.93	51.37%	
Investments	290.79	251.55	15.60%	
Advances	939.75	816.13	15.15%	
Fixed Assets	5.88	4.87	20.74%	
Other Assets	59.03	15.33	285.06%	
Total	1,388.67	1,150.16	20.74%	

Credit Rating



Rating of Bank's Financial Securities					
Instrument	trument Rating		Amount (₹ in Billion)		
Non Convertible Debenture #	[ICRA]AA (Negative)	ICRA	20.53**		
Non-Convertible Debenture #	CRISIL AA/Negative	CRISIL	20.53		
Term Loans From Bank	[ICRA]AA (Negative)	ICRA	0.80		
Cortificate of Donosit	CRISIL A1+	CRISIL	60.00*		
Certificate of Deposit	[ICRA] A1+	ICRA	00.00		
Fixed Deposit Program #	FAAA/Negative	CRISIL	16.00		

^{*}Rating of ICRA is for ₹ 30 bn only

^{**}Rating of ICRA is for ₹ 1.96 bn only

[#]erstwhile GRUH Finance Limited transferred to Bandhan Bank Ltd.

Our Board & Management



Experienced and professional team...





Chandra Shekhar Ghosh

MD & CFC

- Founder of BFSL, has 27 years of experience in the field of microfinance and development
- Awarded 'Entrepreneur of the Year' by Forbes and ET in 2014



Arvind Singla

Head-Operations & Technology

- 26+ years experience in banking Industry and IT Sector .
- Previously worked as Director and Head, Consumer Operations for Citi Bank.



Sunil Samdani
Chief Financial Officer

- 23+ years of experience in financial industry
- Previously served as Head of Business Analytics and Strategy at Development Credit Bank and as CFO at Karvy



Sanjeev Naryani

Head, Business

- > 33+ years of experience in banking Industry
- Previously worked as Chief General Manager and Head of Real Estate and Housing Business Unit at SBI



Indranil Banerjee
Company Secretary

- > 20+ years experience in financial industry
- Previously served as Company Secretary at Energy Development Company



Santanu Banerjee

Head, HR

- > 27+ years of experience in the field of banking and finance
- Previously worked as Head of HR Business Relationship at Axis bank



Siddhartha Sanyal

Chief Economist and Head Research

- > 21+ years of experience in the field of Macro Economic
- Previously served as Director and Chief India Economist at
 Barclavs Bank PLC.



Biswajit Das Chief Risk Officer

- > 28 years of experience in banking industry
- > Previously served as Head-RBS and regulatory reporting at ICICI Bank



Ronti Kar

Chief Information Officer

- > 27+ years of experience in IT Sector.
- Previously served as Project Manager at Cognizant Technology Solution



Kamal Batra Head - Assets

- 25+ years of experience in banking industry
- Previously served as Executive Vice President and Head, Business Banking and Secured Assets at IndusInd Bank



Satyajit Ghosh

Incharge-Emerging Entrepreneurs Business

- > 26+ years of experience in the field of microfinance industry.
- Previously served as Area Manager at V.W.S India.



Sudheer Reddy Govula Chief Compliance Officer

- > 26+ years experience in banking industry.
- Previously served as Senior Vice President Compliance at HDFC Bank Ltd.



Arvind Kanagasabai

Head. Treasury

- > 30+ years of experience at a PSU Bank
- > Previously served as CFO at SBI DFHI Limited, Mumbai



Suresh Srinivasan Iyer Head-Housing Finance

- > 23+ years experience in financial industry.
- Previously served as critical role in creating and managing the affordable housing portfolio at GRUH Finance Limited.

... backed by a strong independent Board



Board of Directors



Dr. Anup Kumar Sinha

Non-executive Chairman

- Economist with Ph.D from University of Southern California
- Served as Professor of Economics at IIM Calcutta for 25 years



Chandra Shekhar Ghosh

MD & CEO

- Has more than 30 years of experience in microfinance & development terrain
- Awarded 'Outstanding Leadership Award' by Dhaka University



Dr. A S Ramasastri

Independent Director

- Previously, Director of Institute for Development & Research of Banking Technology (IDRBT);
- Prior to IDRBT, he was the CGM-in-charge of Department of IT at RBI



Dr. Holger Dirk Michaelis

Nominee Director

- Significant experience in private equity and as strategic advisor to financial services companies
- Currently, he is working with GIC



N V P Tendulkar

Independent Director

- Significant experience in finance, accounts and management
- Former Whole time Director Finance, Hewlett Packard (India)



Divya Krishnan

Additional Non-Executive Non-Independent Director (Nominee of NOFHC)

- Finance and investment banking professional
- Former Chief Investment Officer and Head of Investment at SBI Mutual Fund



Santanu Mukherjee

Independent Director

- Significant experience in Banking at various capacities in SBI Group
- Former MD of State Bank of Hyderabad



Snehomoy Bhattacharya

Independent Director

- Significant experience in public and private banking sector
- Previously worked as Executive Director Corporate Affairs, Axis Bank



Subrata Dutta Gupta

Independent Director

- Significant experience in Asset-based Financing including mortgage finance in Asia
- Recently retired as the Principal Financial Officer of IFC



Suhail Chander

Independent Director

- He is a veteran banker
- Retired as the Head of Corporate and Institutional Banking at IndusInd Bank



T. S. Raji Gain

Independent Director

- Significant experience in the field of agricultural and rural development, Previously, she has worked with BIRD
- Ex-CCM & State in Charge MP, NABARD



Vijay N Bhatt Independent Director

- Significant experience in accounting, audit and assurance
- Former Sr. Independent Director of BSR & Co., Chartered Accountants

Awards and accolades





Businessworld Magna Awards 2019

At Magna Awards 2019 organised by Businessworld, Bandhan Bank won two awards.

- 1. Best Bank
- 2. Fastest Growing Bank

Mr. Ghosh also won the 'Banker of the Year' award.



Banker of the Year by Business Standard

Mr. Chandra Shekhar Ghosh, Managing Director and Chief Executive Officer was declared as the Business Standard 'Banker of the Year' for 2018-19 on November 14, 2019.



The Economic Times ET Bengal Corporate Awards

Bandhan recognised as the 'Fastest Growing Company', and also received the award for 'Excellence in Business Performance' in the category of companies with turnover of Rs.3,000 crore.



Emerging Company of the Year by Economic Times

Bandhan Bank recognized as the Emerging Company of the Year by Economic Times Awards for Corporate Excellence, 2019.

Awards and accolades



Dun & Bradstreet Corporate Awards 2021

Dun & Bradstreet honoured the torchbearers among Indian corporates at its annual 'Corporate Awards 2021' held on July 16, 2021.

The awards were virtually presented across 30+ categories.

Bandhan Bank was recognised in the category of **Best Growth Performance Bank -2021**.



Awards and accolades



Forbes Worlds Best Banks 2022

Bandhan Bank featured in Forbes World Best Bank's list for the year 2022. Market research was conducted by leading firm 'Statista'.



e4m Pride of India Brands 2022

Bandhan Bank received Pride of India Brands awards organized by Exchange for Media, the awards were recognised and celebrated for setting new standards of innovation and excellence in their products, processes and marketing practices.



Thank You

Investor.relations@bandhanbank.com

