

July 24, 2023

**BSE Limited** 

Corporate Relationship Department 25<sup>th</sup> Floor, Phiroze Jeejeebhoy Towers, Dalal Street, Fort, Mumbai - 400 001.

BSE Scrip Code: 524000

**National Stock Exchange of India Limited** 

The Listing Department, Exchange Plaza, Bandra- Kurla Complex, Bandra (East), Mumbai - 400 051.

**NSE Symbol: POONAWALLA** 

Dear Sir / Madam,

Subject Investor/Analysts' Presentation

Reference Regulation 30 of the SEBI (Listing Obligations and Disclosure Requirements)

Regulations, 2015 ('SEBI Listing Regulations')

Pursuant to Regulation 30 of the SEBI Listing Regulations we are enclosing herewith the presentation to be made to the Investors/Analysts on the Unaudited Financial Results of the Company for the quarter ended June 30, 2023.

The presentation is also being uploaded on the website of the Company at the URL https://poonawallafincorp.com/investor-financials.php in accordance with Regulation 46 of the SEBI Listing Regulations.

Kindly take the above intimation on record.

Thanking You,

Yours faithfully, For Poonawalla Fincorp Limited

Shabnum Zaman Company Secretary ACS-13918



# Poonawalla Fincorp Limited

**Investor Presentation Q1FY24** 

# Agenda – PFL Standalone



1 Overview & Executive Summary	•	2
2 Strategy Execution	•	6
3 Our Fintech Play		20
4 Business & Financial Highlights		27
5 Digital Transformation Journey So Far & Way Forward	•	34
6 Board Members and Awards & Accolades	•	40

### Q1FY24 Performance – PFL Standalone

#### **Excellent Quarter on All Fronts**



# Differentiated strategy and execution excellence led to all round performance across business growth, credit quality & profitability

**Highest ever quarterly disbursement** 

**Highest ever quarterly PAT** 

**Lowest GNPA & NNPA** 

What do we stand for

"Scalable business model with pure retail play strategy"

"Technology led and customer centric approach"

"Business construct to deliver sustainable RoA of 4.0% - 4.5%"

AUM

₹ 17,776 crore

+41% YoY | +10% QoQ

PAT

₹ 200 crore

+62% YoY | +11% QoQ

**GNPA**\*

1.42%

-126 bps YoY | -2 bps QoQ

CRAR

36%

**Disbursement** 

₹ 7,063 crore

+143% YoY | +11% QoQ

NIM

11.4%

+108 bps YoY | +12 bps QoQ

NNPA\*

0.76%

-35 bps YoY | -2 bps QoQ

RoA

4.8%

# **Executive Summary – PFL Standalone**

### Setting the momentum for expanding growth horizon



#### **Strong Business Momentum Continues in Q1FY24**



- Highest ever disbursement (entirely organic) of ₹ 7,063 crore with growth across all product lines
- Consistent increase in disbursement: Up 143% YoY & 11% QoQ
- AUM at ₹ 17,776 crore with a growth of 41% YoY & 10% QoQ despite reduction in discontinued legacy book | Focused AUM grew 66% YoY & 13% QoQ

#### **Strengthened Distribution – Direct Digital Program (DDP)**



- DDP contribution in disbursements increased to 86% in Q1FY24 as compared to 81% in Q4FY23, 66% in Q3FY23 and 54% in Q2FY23
- All the products covered under DDP model

#### **Efficiently Managed Liability Book**



- Average CoB contained at 8.0% in Q1FY24 against 7.9% in Q4FY23
- Well diversified borrowing profile spread across various banks, financial institutions and capital market participants
- Long term credit rating of AAA/Stable from both CRISIL and CARE Ratings

# **Executive Summary – PFL Standalone**

### Setting the momentum for expanding growth horizon



#### **Robust Asset Quality**



- GNPA\* & NNPA\* reduced to 1.42% and 0.76% respectively compared to 1.44% & 0.78% in Q4FY23 and as compared to 2.68% & 1.11% in Q1FY23
- Stage 3 PCR stood at 46.4% as on June 30, 2023

#### Rise in Profitability – Q1FY24



- NIM at 11.4%, up 108 bps YoY and 12 bps QoQ
- Operating Expenses stood at ₹ 183 crore, down 4% YoY and 7% QoQ, resulting in improvement of Opex to AUM ratio from 5.43% in Q4FY23 to 4.38% in Q1FY24
- Operating Profit (PPOP) stood at ₹ 294 crore, up 148% YoY and 39% QoQ
- PAT stood at ₹ 200 crore, up 62% YoY and 11% QoQ
- Return on Assets stood at 4.8% during Q1FY24 as compared to 4.1% in Q1FY23

#### **End to End Digital Capabilities**



- 100% digital journey capability for customers across all products
- Focus on customer/partner advocacy: Robotic interfaces, Straight through processing, Multiple self-service channels
- Advanced data analytics usage Across sales (Including X sell), underwriting, collections & risk monitoring

# Agenda – PFL Standalone



1 Overview & Executive Summary		2
2 Strategy Execution	<b>)</b>	6
3 Our Fintech Play		20
4 Business & Financial Highlights	•	27
5 Digital Transformation Journey So Far & Way Forward		34
6 Board Members and Awards & Accolades		40

### **Scalable Business Model to Drive Profitable Growth**



#### **Inherent Strengths...**

#### **Brand Strength & Strong Management**

Flagship financing arm of Cyrus Poonawalla Group with shared brand identity Professionally run organization with seasoned leadership team

#### **Robust Balance Sheet**

Healthy CRAR at **36%** against regulatory requirement of 15%

Total Balance Sheet size grew by 44% YoY to reach ₹ 19,679 crore

#### **Digital First and Technology Led**

Digitalized end to end processes Advanced data analytics being leveraged for all business use cases

#### **Retail Franchise**

Focus on Consumer & MSMEs with diversified product suite & PAN-India retail franchise

Granular book | Risk based pricing

#### **Target Market Aligned Distribution & Products**

Unique sourcing model with mix of Direct Digital Program (DDP) and DSA

Digital First Products focused on credit tested customers

#### **Efficiently Managed Liability Book**

Long term rating of AAA/Stable by CRISIL and CARE Ratings
Diversified borrowing mix

#### ...to capture market opportunities

# **Technology disrupting traditional ways** of lending

Rapid expansion & consolidation (Partnership / acquisition) in Fintech space

Exponential rise in digital lending with focus on customer experience & faster TAT

#### Structural tailwinds

Fast growing economy punctuated by high share of consumption spending

Favorable demographics: High share of digital savvy young population with rising acceptance of credit

# Large and fast growing total addressable market

Large and growing opportunity for consumer & MSME finance

Growing demand for Pre-owned cars + shift towards digital marketplaces

# Management Vision 2025 : PFL Standalone

Performance well ahead of long-term guidance



#### **Vision 2025**

To be amongst the **Top 3 NBFCs in consumer and MSME segment** 

Risk-calibrated accelerated growth, ~3x of FY21 AUM

Amongst the lowest COF in the industry ~250 bps reduction in borrowing cost

Best-in-class Asset Quality; **Net Stage 3 < 1%** 

#### On the right track (Q1FY24 status)

Product diversification to have large presence in chosen segments. Leadership in select products achieved

AUM @ 1.7x of FY21 | Focused AUM @ 3.7x of FY21

#### **Achieved**

Long term credit rating AAA by CRISIL and CARE Ratings
Continues to be amongst the lowest cost borrower

#### **Achieved**

Net NPA @ 0.76% as on June 30, 2023

# **Long Term Guidance on Financial Metrics**

PFL Standalone - Profitable Growth with Best-in-Class Asset Quality





AUM Growth 35-40%



Profit Growth 30-35%



**GNPA** 1.3-1.8%



NNPA 0.5-0.9%



Return on Assets 4-4.5%

# Successfully Executing our Strategic Plan



- **PFL Standalone**
- 1 Differentiating by Offering Superior Customer Value
- 2 Aligning Distribution & Products that Suits Target Market
- 3 Digital-First, Technology-Led to the Core
- 4 Upholding Robust Credit Quality
- 5 Continuously Optimizing Cost of Borrowing & Liquidity
- 6 Future Ready Human Capital with Strong Leadership

**1**a

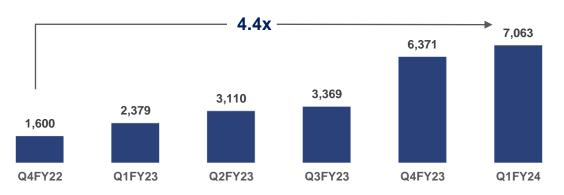
# Differentiating by Offering Superior Customer Value



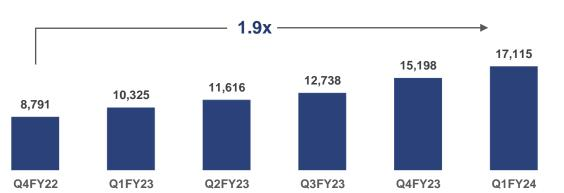
In ₹ crore

To ensure sustainable growth & leadership in chosen segments - PFL Standalone

#### Accelerating organic disbursement growth



#### Focused AUM has grown 66% YoY



- ▶ 100% end to end digital journey capability
- ➤ Customer Orientation: Committed to give superior experience & create customer delight
- ► Amongst the best Turn Around Time (TAT)
- ► Continuous engagement across customer lifecycle

Minimal paperwork, reduced human intervention & advanced data analytics

Amongst the best NPS score in industry | 24\*7 customer service availability using digital mediums

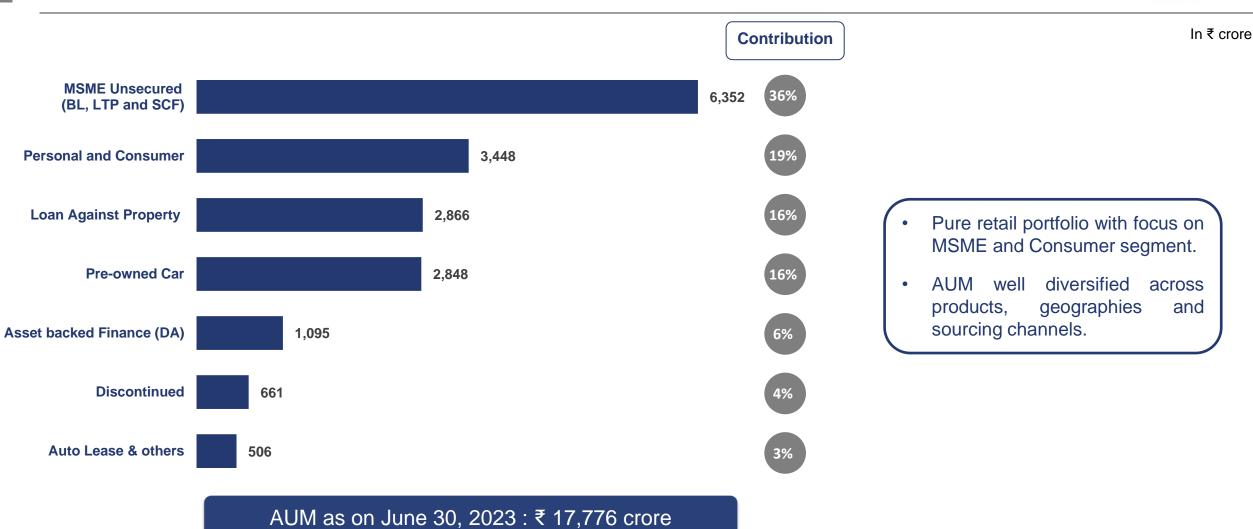
Constant reduction in TAT | Loan disbursals facilitated by lean & agile backend operations

Through distribution reach & technology

### 1b

# Diversified Assets Under Management





# Distribution: In Sync with Emerging Business Models

P

Direct Digital Program (DDP) led distribution model- PFL Standalone

#### **Direct Channel**

In-house sourcing of customers through own branches & call center

#### **Digital Channel**

In-house sourcing of customers through web, social media & other digital platforms

#### **Digital ecosystem**

Multiple tie-ups, alliances & partnership arrangements



**DDP Distribution** 

Accelerated customer acquisition...

...with enhanced X-sell / upsell capabilities

...at a cost lower than traditional origination led model...



**Higher Profitability** 

- ► Rise in proportion of Direct Digital Program (DDP) Mix
- ► Focus on Customer Lifetime Value (CLTV)
- Technology first & risk calibrated approach

86% of disbursement came through DDP channel in Q1FY24 compared to 81% in Q4FY23

X-sell / upsell & pre-approved offers

Leads to lower customer acquisition cost & better asset quality

2b

# **Product Suite: Tailored for the Target Segment**



Focus on Consumer & MSME segment with diversified offerings- PFL Standalone

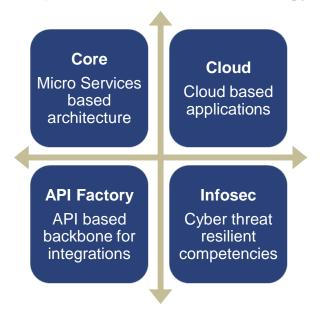
	Existing products		Upcoming products
Pre-owned Cars	Digital Business Loans	Machinery Loan	Credit Card
Merchant Cash Advance	Digital Personal Loan	Digital Consumption Loan	EMI Card
Digital Consumer Finance	Digital Loan to Professionals	Medical Equipment Loan	
Auto Lease	Loan Against Property	Supply Chain Finance	
Expanding product suite to mee	et customer needs	Consumption led new custome Leveraging customer base for	er acquisition with an eye on future X-sell / up-sell opportunities
➤ Digital led product innovation		Digital First products, process	es & entire customer journey
► Complete transparency in produ	uct features	No hidden charges	

# Digital-First, Technology-Led to the Core



Leading to competitive moat, efficient operations & sustained growth- PFL Standalone

#### **Deep Investments in Technology**



- ▶ Backend built to scale → capability to process high volume & high speed of transactions
- ► Preferred partner for Tech-led ecosystem
- Last mover advantage

#### **Building a Tech led Play**

#### **Customers** Partners

Self service online web application Contact center led digital onboarding Contactless customer service Extended API Infrastructure
CRM Extension
Customized Credit & Risk

#### **Digitized Operating Layer with inbuilt controls**

Sales Process Digitization Credit Decision Automation Disbursement & customer service

Digitized Collections

Modular || Scalable || Secure || Analytics Driven || Plug & Play Technology

API Backbone & Cloud Ready Infrastructure

Robotic Process
Automation

Best-in-Class Infosec Data Analytics & Machine Learning Driven

Plug & Play API Stack → Less customization + Low maintenance

Speed of Execution - BRE, API based integration for underwriting checks & validations

Faster adoption of technology leading to fully digitized business operations

# **Digital Transformation Yielding Results**



#### **PFL Standalone**

#### End to End Digitalized Lending – Lower TATs, Minimal Paperwork, Reduced human intervention

- End to end digital journey capability for customers across all products via Digital KYC, Digital Onboarding (e-sign, e-agreement & e-Nach),
   Automated BRE for quick decisioning & Digital collections via multiple payment modes | Rise in penetration for all metrics
- Straight Through Digital Small Ticket Personal Loan Single interface for customers

# Focus on customer/partner advocacy – Robotic interfaces, Straight through processing, Multiple self-service channels

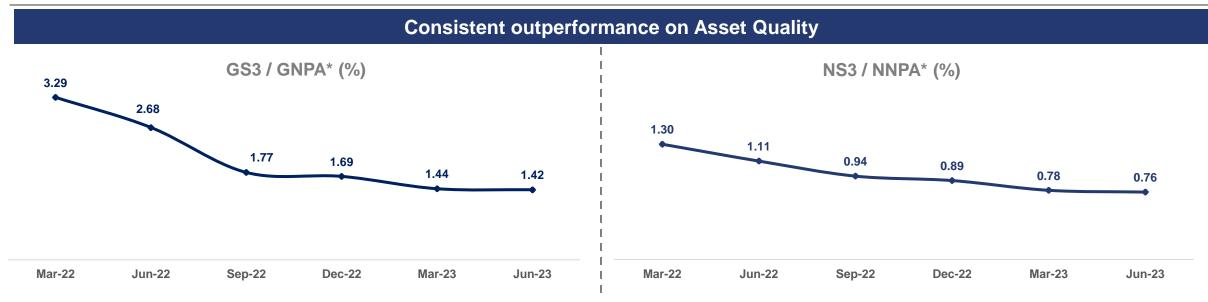
- Seamless & integrated Omni-channel customer engagement (call center, branch office, mobile app, and website) with focus on 'First
  Time Right' approach and maximizing NPS on all transactions
- 100% digital onboarding of channel partners with same day TAT + system-based payouts + online platform for loan application

#### Advanced data analytics usage - Across sales, underwriting, collections & risk monitoring

- Policy optimization & rationalization done through portfolio deep dive using advanced analytics | Risk scorecards for pre-approved offers,
   Propensity models leading to higher sales conversions | Predictive models for delinquency & risk segmentation to streamline collection effort
- Leverage 'data warehouse' with real time update of customer data

# **Upholding Robust Credit Quality - PFL Standalone**





#### Chosen market segment, Prudent underwriting & Collection capabilities: Drivers of our robust asset quality

- High Quality customer profile
- Closely monitored Early Warning Signals
- Conservative underwriting standards with counter cyclic adjustments in policy and front ended write offs

Metropolitan & Urban area focused portfolio

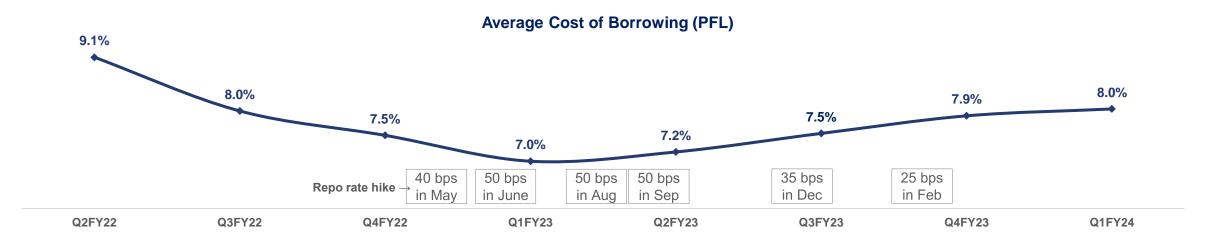
Early-stage delinquency within guardrails

Approval rate guided by conservative policy parameters to have predictable portfolio quality

# Optimizing Cost of Borrowing & Liquidity Position PFL Standalone



#### Despite repo rate hike of 250 bps, our average cost of borrowing increased only by 50 bps since Q4FY22



#### **Enabling growth at optimum cost of borrowing**

- ► Long term credit rating of AAA by CRISIL & CARE Ratings
- **▶** Expansion of lenders / subscribers
- Maintaining adequate liquidity

Recent rating upgrade will further optimize the borrowing cost

**Onboarded new Mutual Funds and Banks** 

₹ 4,020 crore of liquidity surplus as on June 30, 2023

# **Future Ready Human Capital with Strong Leadership**

Building the Right Culture with focus on Productivity



- · OKR framework launched
- New incentive model & policy implemented
- Enhanced ESOP coverage to include middle management
- Productivity enhancement program across the functions leading to leaner structures



- Well defined development plan across all levels
- Competency framework implemented
- Functional & Behavioral training program launched
- Leadership program for high potentials



- New HRMS system & analytics launched
- Strengthened the staff governance framework
- Flexibility at work-Leave, Work From Home & Comp Off



- Synergy Organization wide townhalls started
- Collaboration meets
- Fun at work programs
- Reward & Recognition program

Building a high-performance culture in the organization with a balance of employee development & engagement

# Agenda – PFL Standalone



1 Overview & Executive Summary	2
2 Strategy Execution	6
3 Our Fintech Play	20
4 Business & Financial Highlights	27
5 Digital Transformation Journey So Far & Way Forward	34
6 Board Members and Awards & Accolades	40

### **Customer's Problem Statement and Persona**

# P

#### An illustration

**Rajiv**, a 34-year-old businessman from Pune, runs a manufacturing unit since last 8 years from rented premise. He has an annual turnover of ₹ 3 crore, stays in his owned house and pays GST on time. He is tech savvy, uses internet banking, active on social media and uses WhatsApp extensively, for both personal as well as business purpose.

He has grown his business over the years by securing a cash credit facility by mortgaging his residential property with bank. Now, he wants to expand his business further in new product line for which he needs ₹ 23 lakh. He has ₹ 15 lakh from his own sources and for the shortfall amount of ₹ 8 lakh, he is thinking of taking a loan. His CIBIL score is 783 and his expectation is as follows:

- ✓ ₹8 lakh of loan amount in form of a term loan
- ✓ Collateral free, as he has no additional collateral available (house is already mortgaged to bank)
- ✓ Quick approval basis cash flow, willing to provide all documents in digital mode including PDF banking
- ✓ Convenience through a completely digital mode without visiting the branch
- ✓ Low interest rate along with zero prepayment and no hidden charges (most critical aspect for any borrower)

He explored multiple options and is amazed that no lender meets all his requirements until his friend Sanjeev, who recommended Poonawalla Fincorp, based on his own superior experience with Poonawalla Fincorp.

### Customer Dilemma – Where is my lender of choice?



Parameters	Traditional Bank	Traditional NBFC	Large NBFC with Digital Capability	Fintech NBFC	Poonawalla Fincorp
Loan Amount Flexibility	No	Yes	Yes	No	Yes
Collateral Free	No	Yes	Yes	Yes	Yes
Quick Turnaround Time	No	No	Yes	Yes	Yes
100% Digital Process	No	No	No	Yes	Yes
Low Interest rate & No hidden charges	Yes	No	No	No	Yes
Flexible Tenure & Min. Documents	No	No	Yes	Yes	Yes
Zero Prepayment Charges	Yes	No	No	No	Yes

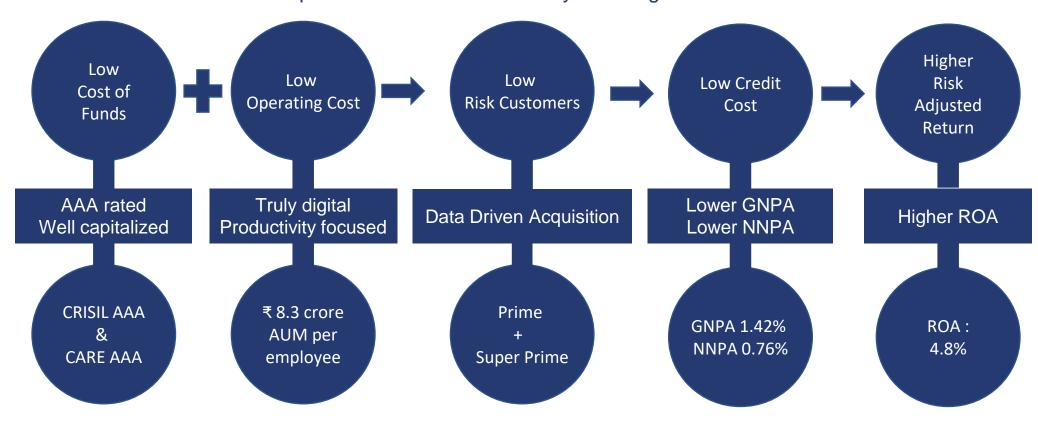
<u>Customer needs a combo of Fintech, NBFC and Bank, hence a big opportunity for Poonawalla Fincorp</u>

Poonawalla Fincorp is uniquely positioned to further disrupt the disrupted and help customers with lender of their choice

### Poonawalla Fincorp's Fintech Model - Demystified



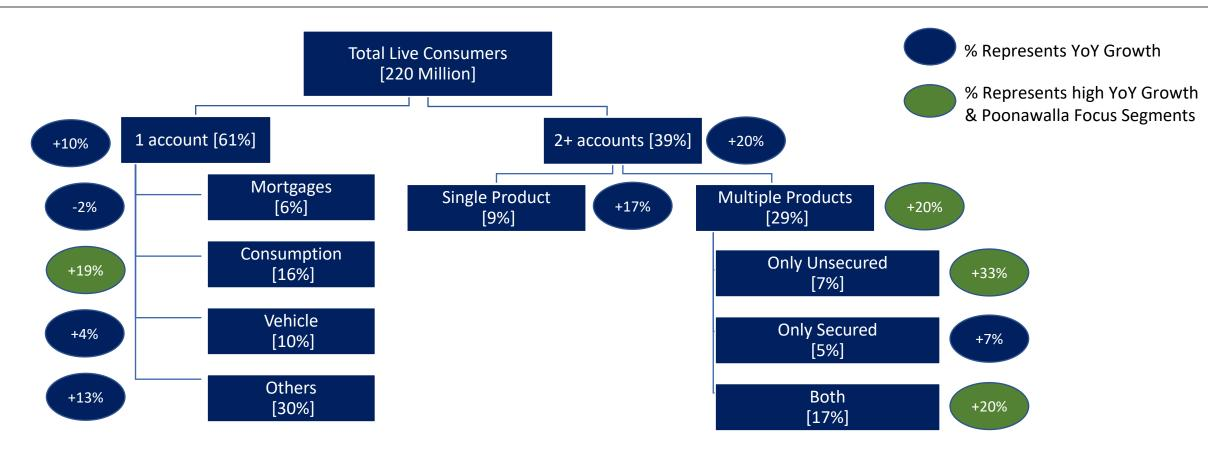
Low cost of funds and Low Opex enabling Poonawalla Fincorp to target low risk - credit tested Prime and Super Prime customers thereby resulting in lower credit cost



Poonawalla Fincorp's offering is unique as it combines - User Experience & Agility of Fintech, Cash Flow based underwriting and practical approach like a NBFC and Low rate along with no hidden charges like a bank

### **Opportunity Sizing – Bureau Based**





- Large live customer base available on bureau, hence New To Credit (NTC) not a focus segment
- 10% addition YoY to bureau, addition implying a large base expansion and further opportunity for Poonawalla Fincorp
- Largest potential on ever expanding consumption / consumer and unsecured loans → strategy aligned to the same

Source: TransUnion CIBIL

### How we are growing and the road ahead



#### **Portfolio Mix**

#### Secured Portfolio 45% Unsecured Portfolio 55%

40%

60%

#### **Road Ahead**

Current

 Customer demand moving towards consumption and unsecured finance
 Currently gap in addressing customer

Secured Portfolio

**Unsecured Portfolio** 

- Currently gap in addressing customer requirements
- Huge bureau tested customer base
- Risk adjusted returns make it an attractive proposition

#### **Tenure Mix**

Short Term (Upto 12 mths)	26%
Medium & Long Term (>12 mths)	74%

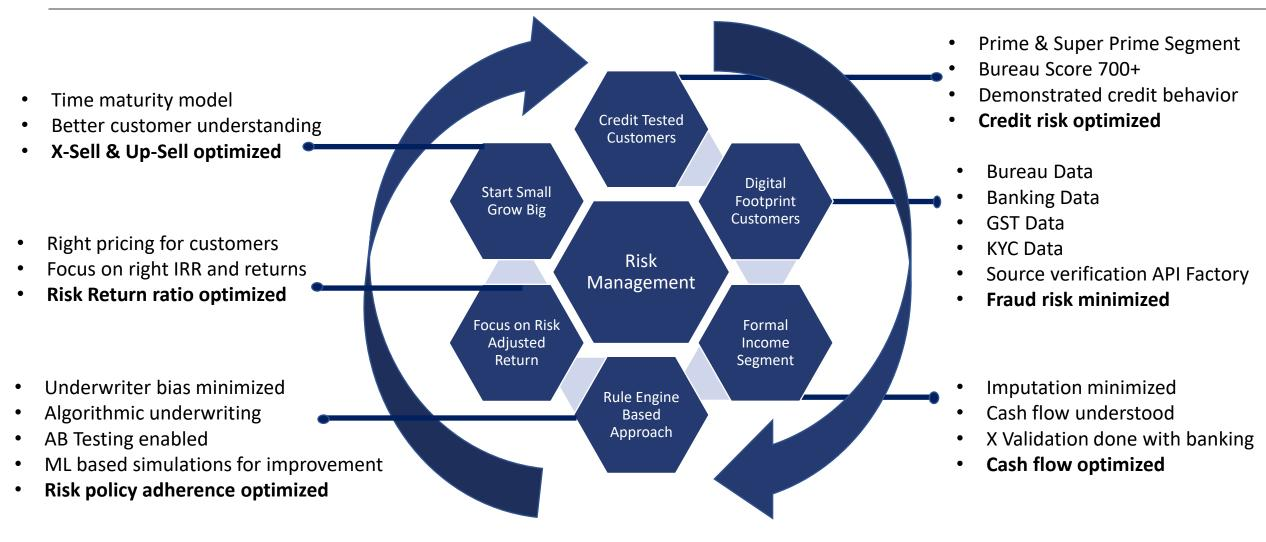
Short Term (Upto 12 mths) 20 - 25% Medium & Long Term (>12 mths) 75 - 80%

- Short tenure loans to acquire more customers with an eye for future
- Helps in risk management.
- Leverages the cost of capital advantage
- Driver for profitability
- Start small, Grow big to build competitive advantage

Rationale

### Risk Management integrated into the strategy





# Agenda – PFL Standalone

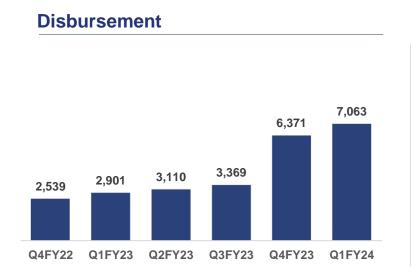


1	Overview & Executive Summary	2	
2	Strategy Execution	6	
3	Our Fintech Play	20	
4	Business & Financial Highlights	27	
5	Digital Transformation Journey So Far & Way Forward	34	

### **Performance Parameters**

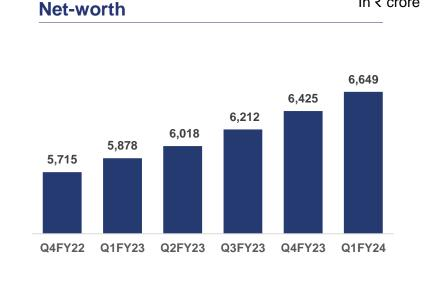
In ₹ crore

### Robust growth continues | Significant reduction in GNPA & NNPA - PFL Standalone

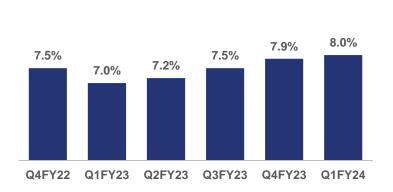




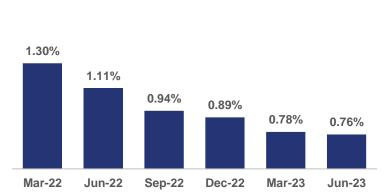
GS3 / GNPA\*



**Average Cost of Borrowing** 







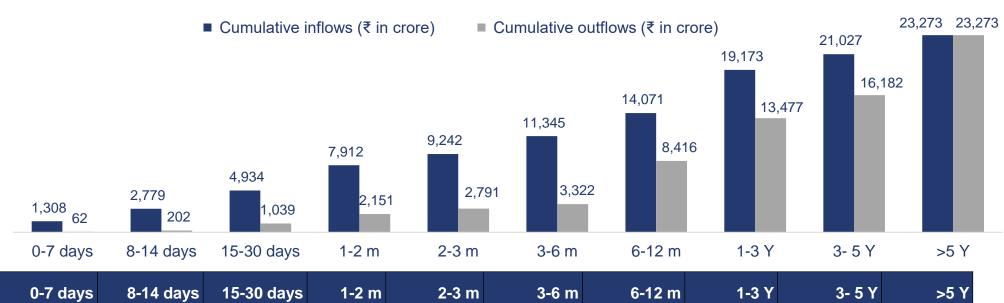
NS3 / NNPA\*

# **ALM** statement and Liquidity

#### **PFL Standalone**



#### **Structural Liquidity Statement as on June 30, 2023**



	0-7 days	8-14 days	15-30 days	1-2 m	2-3 m	3-6 m	6-12 m	1-3 Y	3- 5 Y	>5 Y
Cumulative Positive Gap	1,245	2,578	3,895	5,761	6,451	8,023	5,655	5,696	4,844	0
Cumulative (%)	2,000%	1,279%	375%	268%	231%	241%	67%	42%	30%	0%

Liquidity as on June 30, 2023 for PFL standalone at ₹ 4,020 crore in the form of cash, cash equivalents and undrawn bank lines

# **Asset Quality**

### Significant improvement on sustained basis - PFL Standalone



Jun-22	Mar-23	Jun-23
97.32%	98.56%	98.58%
327	225	245
134	121	131
2.68%	1.44%	1.42%
1.11%	0.78%	0.76%
59.16%	46.19%	46.43%
	97.32% 327 134 2.68% 1.11%	97.32%       98.56%         327       225         134       121         2.68%       1.44%         1.11%       0.78%

#### % of on-book AUM

- Portfolio well provisioned: On book AUM of discontinued portfolio has come down to ₹ 428 crore in Q1FY24 from ₹ 640 crore in Q4FY23
- The restructured book reduced to ₹ 103 crore (0.6% of AUM) as on June 30, 2023 down from ₹ 122 crore (0.8% of AUM) as on March 31, 2023
- Restructured book in 0 bucket at ₹ 52 crore ( 51% of restructured book)

### **Profit & Loss Statement - PFL Standalone**



In ₹ crore	Q1FY23	Q4FY23	Q1FY24	YoY	QoQ
Total Income	429	581	712	66%	23%
Interest Expenses	119	173	235	98%	36%
Operating Expenses	192	196	183	-4%	-7%
Operating Profit	119	212	294	148%	39%
Credit Cost	(16)	(25)	27	-	-
Profit after Tax	124	181	200	62%	11%

## **Balance Sheet - PFL Standalone**



In ₹ crore	30-Jun-22	31-Mar-23	30-Jun-23	YoY
Cash & Bank Balances	249	657	308	24%
Receivables	19	21	21	11%
Loans	11,461	15,229	17,031	49%
Investments	1,034	311	504	-51%
Other Financial Assets	333	571	614	85%
Non-Financial Assets	533	1,232	1,201	125%
Total Assets	13,628	18,022	19,679	44%
Borrowings	7,318	11,120	12,599	72%
Other Liabilities	432	478	430	-
Share Capital	153	154	154	-
Reserves & Surplus	5,725	6,271	6,496	13%
Total Liabilities	13,628	18,022	19,679	44%

Non-Financial Assets includes assets held for sale

# PHFL Transaction – Update & Rationale



#### **Update**

#### Poonawalla Fincorp announced sale of its Housing Finance Subsidiary

In Q3FY23, Poonawalla Fincorp's Board approved sale of its housing finance subsidiary Poonawalla Housing Finance Limited to TPG (Perseus SG Pte. Ltd., an entity affiliated with TPG Global, LLC)

Shareholders' and regulatory approvals have been received. The transaction is in the last leg of completion and we expect the closure of the same over the next 1 week.

#### Rationale

#### ► Shareholder Value Maximization

Maximize the shareholders' value in the long term as *Poonawalla Fincorp* focuses on building a *Tech-Led and Digital-First* financial services company, with leadership in consumer & MSME financing.

#### **▶** Differentiated Business Models

In the best interest of both the entities and all stakeholders considering the different customer segments, geographies, and distribution model. Poonawalla Fincorp will continue to focus on its growth coming from Tech-Led approach and a branch-lite model while Poonawalla Housing Finance will follow its own differentiated path as a completely independent business.

#### ► Resource Optimization and Focus

Will help both the entities focus on maximizing value creation by optimizing resource allocation and increasing management focus on their respective business needs.

# Agenda – PFL Standalone



1 Overview & Executive Summary	2	
2 Strategy Execution	6	
3 Our Fintech Play	20	
4 Business & Financial Highlights	27	
5 Digital Transformation Journey So Far & Way Forward	34	
6 Board Members and Awards & Accolades	40	



# Digital Transformation Journey So Far & Way Forward

We have successfully completed Phase 1 of technology transformation and launched multiple new products as per our stated strategy. It has helped put in place a stable and scalable digital platform.

With strong roots in place, the Company has now embarked on the phase 2 journey and on its way to launch EMI card, Co-branded Credit card, and other Digital Loan offerings over the next 2 quarters through a state-of-the-art digital platform to offer superior customer experience.

Forthcoming slides outline the strategic roadmap of Phase 2...

# Strong Roots of Digital, Technology & Analytics



### **Successfully implemented in Phase 1**

Core Platform	Customer Relationship Management	Loan Origination Platform	Rule Engine Platform	Loan Management Platform	Collection Management Platform		
	Lead generation Calling & Campaigns Validations & Checks	Onboarding Process workflow Advanced validations	Real time Analysis Policy validation Decision engine	Loan Servicing Loan Repayment Loan Closure	Dues follow up Case Allocation & Legal Repo. & Settlement		
<b>API Gateway</b>	Multiple APIs for seamless interface						
Marketing Solutions	SMS	WhatsApp	E-mail	Custom Journeys	Contact Centre		
Contact Centre	Dialler Operations	Customer History	Customer Offers	Single customer view	Call Governance		
	Across Sales & Service						
Data & Analytics	Straight Through Processing (STP)	Pre-Approved / Qualified Offer Generation	Product X-Sell / Up Sell Propensity	Data Warehouse	Analysis & Reporting		
Digital	Digital KYC Smart Contract	Chatbot & Robotic Process Automation	Unified Payments Platform	End 2 End Web based Journeys	Strong Digital Marketing Capabilities		
Infrastructure	Cloud Infrastructure	Disaster Recovery Infrastructure	High Availability Infrastructure	Data Security	Cyber Security		
Channels	Branch    Direct Sales    Web    Contact Centre    Direct Sales Agent    App						

# Phase 2: Deepening Technology, Digital & Analytics



Innovative, Personalized, Engaging & Convenient - For superior customer experience

Highly customised orchestration layer integrating across channels to create unique experience						
Data	Apps	Consumer Products	Eco-System	Personalization	Engagement	
Consent Based Data	Consumer App	Transaction Credit	Merchant Partnerships	Demographic	Rewards	
Digital Footprint Data	Merchant App	Subvention Based	E-Commerce Partnerships	Behaviour	Promotions	
Eco-System Data	Partner App	Check Out Finance	Payments Partnerships	Propensity	Utilities	
Auto Refresh Data	Referral App	Card Products	Merchant Platforms	Contextual	Notifications	

Best –In-Class → || Customer Experience || Customer Service || Customer Engagement ||

The Future of Digital is here...Optimised for Network Effect... and hence Disruptive Growth.

# Phase 2 : Journey Started...

# P

### On track to deliver it over next 2 Quarters (~70% work completed in Q1FY24)

Enhanced Digital Platform	Customer Portal	Straight Through Disbursal Platform	Customer Mobile Super App	App Based Lending & Referrals	Digital Collections Platform
	Partner On-boarding & Self- Service Platform	Automated & Fully Integrated Sales Incentives & Commissions Engine	Fully Integrated Cloud ERP Platform	Merchant Mobile App	Fully Integrated Treasury Management Platform
New Digital Products	Supply Chain Finance	Merchant Finance	Virtual Cards	Transaction Finance	Credit Limit Program
Network & Marketplace	Marketplace	E Commerce	Referrals Program	Co-Lending	QR Code Merchants
AI & ML Initiatives	ML Scorecards based Campaigns	Al Enabled Automated Voice Based Collections	Al Enabled Digital Assistant for Customer Self Service	Omnichannel Customer Persona Based Onboarding	Al Powered Transaction Recon Engine
	Al Powered Automated Outbound Sales Calls	Al Powered Inbound Voice Assistant	ML Based Collections Scorecard	ML Based Behavior Scorecard	ML Powered Sales Forecast & Management Dashboards
Infrastructure	Multi Cloud Hosting	Enhanced Info Security Operations Center	Network Operations Center	DevOps Platform	Zero On-Premises Data Center
Future Tech Thought Leadership	Stro	ong In-house Team	Industr	y best Training Program for Fr	esh Engineering Talent

### Phase 2: Enhanced Customer Service - 360° View\*



Self Service, Personalized, Insight Driven – "Making Service delivery a Sales Channel"

#### **Self Service & FTR Resolutions**

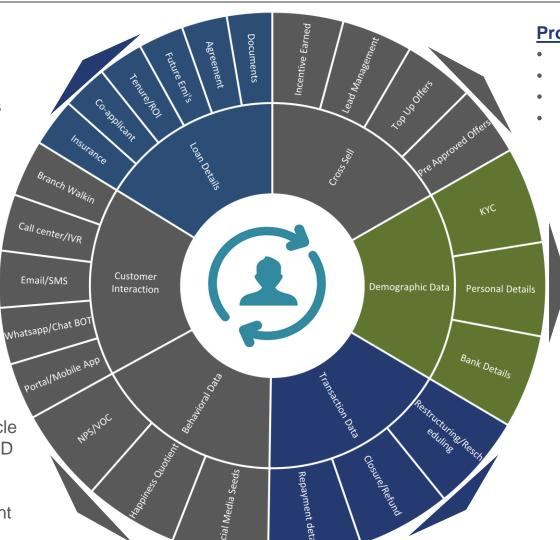
- Agent assist & Customer 360
- Loan details
- One click send for customer requests
- Integration with Insurance hub

#### **Customer Interaction Management**

- Omnichannel 3600 View
- Hyper-Personalization for distinctive & contextual experience.
- CRM to Cloud telephony dialler Integration
- Customer Portal & Mobile App
- Self Serving Kiosk @ branches
- **Integrated Communication Hub**

#### **Customer Insights**

- NPS VOC Collections across lifecycle
- NPS Score addition & mapping in MSD CRM through all digital channels
- **Customer Sentiment Analysis**
- **Building Customer Happiness Quotient**
- Contextual hyper-personalized communications



#### **Promote & Manage Cross Sell**

- Segmented campaign management in CRM
- STP fulfilment journey for Pre-Approved Offers
- Co-browser assisted Journeys
- Lead Management & tracking

#### **Drive STP & FTR**

- e-Nach Status/curing/swapping
- e-Nach registration (tracking)
- CKYC / Re-KYC initiation
- Personal data updation (Email / Mobile)

#### **STP Servicing, Process Automations**

- **Unified Payment Platform**
- Realtime Payment Posting & Receipting
- Proactive NOC Issuance Automation
- Closure & Refund Issuance Automation

\*~ 70% progress made in these propositions – On Track 39

# Agenda – PFL Standalone



1 Overview & Executive Summary	2	
2 Strategy Execution	6	
3 Our Fintech Play	20	
4 Business & Financial Highlights	27	
5 Digital Transformation Journey So Far & Way Forward	34	
6 Board Members and Awards & Accolades	40	

# **Board of Directors - Poonawalla Fincorp**

### **Experienced & Diversified Board**





Mr. Adar Poonawalla
Chairman &
Non-Executive Director



Mr. Abhay Bhutada Managing Director



Mr. Amar Deshpande
Non-Executive Director



Mr. Sajid Fazalbhoy
Non-Executive Director



Mr. Atul Kumar Gupta
Non-Executive Director



Ms. Vijayalakshmi R. lyer Independent Director



Mr. Prabhakar Dalal Independent Director



Mr. Bontha Prasad Rao Independent Director



Mr. G. Jaganmohan Rao Independent Director



Mr. Sanjay Kumar Independent Director

### **Awards and Accolades**



#### **Risk Management**



'Risk Management Team
of the Year' at UBS
Forum's CRO Summit and
Leadership Awards 2023

#### **Corporate Governance**



Awarded with 'Excellence in Corporate Governance' at UBS Forum's Audit and Risk Summit & Awards 2023

#### **Customer Centricity**



Best Customer

Experience providing

NBFC at Quantic India

Excellence Awards 2023

#### **HR Practices**



Recognised as
The Most
Preferred

Workplace

2023-24



Recognised as Economic
Times Future Ready
Organisation 2023-24 at
The Economic Times
Future Ready
Organisations Awards

### **Disclaimer**



This presentation has been prepared by Poonawalla Fincorp Limited (the "Company"), for general information purposes only, without regard to any specific objectives, suitability, financial situations and needs of any particular person and does not constitute any recommendation or form part of any offer or invitation, directly or indirectly, in any manner, or inducement to sell or issue, or any solicitation of any offer to purchase or subscribe for, any securities of the Company, nor shall it or any part of it or the fact of its distribution form the basis of, or be relied on in connection with, any contract or commitment therefore. This presentation does not solicit any action based on the material contained herein. Nothing in this presentation is intended by the Company to be construed as legal, accounting or tax advice.

This presentation has not been approved and will not or may not be reviewed or approved by any statutory or regulatory authority in India or by any Stock Exchange in India. This presentation may include statements which may constitute forward-looking statements. The actual results could differ materially from those projected in any such forward-looking statements because of various factors. The Company assumes no responsibility to publicly amend, modify or revise any forward-looking statements, on the basis of any subsequent developments, information or events, or otherwise.

This presentation contains certain forward-looking statements relating to the business, financial performance, strategy and results of the Company and/or the industry in which it operates. Forward-looking statements are statements concerning future circumstances and results, and any other statements that are not historical facts, sometimes identified by the words including, without limitation "believes", "expects", "predicts", "intends", "projects", "plans", "estimates", "aims", "foresees", "anticipates", "targets", and similar expressions. The forward-looking statements, including those cited from third party sources, contained in this presentation are based on numerous assumptions and are uncertain and subject to risks. A multitude of factors including, but not limited to, changes in demand, competition, and technology, can cause actual events, performance, or results to differ significantly from any anticipated development. Neither the Company, its affiliates or advisors or representatives nor any of its or their parent or subsidiary undertakings or any such persons' officers or employees guarantees that the assumptions underlying such forward-looking statements are free from errors nor does either accept any responsibility for the future accuracy of the forward-looking statements contained in this presentation or the actual occurrence of the forecasted developments. Forward-looking statements speak only as of the date of this presentation and are not guarantees of future performance. As a result, the Company expressly disclaims any obligation or undertaking to release any update or revisions to any forward-looking statements in this presentation as a result of any change in expectations or any change in events, conditions, assumptions or circumstances on which these forward-looking statements are based. Given these uncertainties and other factors, viewers of this presentation are cautioned not to place undue reliance on these forward-looking statements.

# **Disclaimer (Continued)**



The information contained in these materials has not been independently verified. Neither the Company, its directors, promoter affiliates, nor any of its or their respective employees, advisers or representatives or any other person accepts any responsibility or liability whatsoever, whether arising in tort, contract or otherwise, for any errors, omissions or inaccuracies in such information or opinions or for any loss, cost or damage suffered or incurred howsoever arising, directly or indirectly, from any use of this presentation or its contents or otherwise in connection with this presentation, and makes no representation or warranty, express or implied, for the contents of this presentation including its accuracy, fairness, completeness or verification or for any other statement made or purported to be made by any of them, or on behalf of them, and nothing in this presentation or at this presentation shall be relied upon as a promise or representation in this respect, whether as to the past or the future. Past performance is not a guide for future performance. The information contained in this presentation is current, and if not stated otherwise, made as of the date of this presentation. The Company undertakes no obligation to update or revise any information in this presentation as a result of new information, future events or otherwise. Any person/ party intending to provide finance/ invest in the shares/ businesses of the Company shall do so after seeking their own professional advice and after carrying out their own due diligence procedure to ensure that they are making an informed decision.

This presentation is not a prospectus, a statement in lieu of a prospectus, an offering circular, an advertisement, or an offer document under the Companies Act, 2013, as amended, the Securities and Exchange Board of India (Issue of Capital and Disclosure Requirements) Regulations, 2009, as amended, or any other applicable law in India.

This presentation is strictly confidential and must not be copied or disseminated, in whole or in part, and in any manner or for any purpose. No person is authorized to give any information or to make any representation not contained in or inconsistent with this presentation and if given or made, such information or representation must not be relied upon as having been authorized by any person. Failure to comply with this restriction may constitute a violation of the applicable securities laws. Neither this document nor any part or copy of it may be distributed, directly or indirectly, in the United States. The distribution of this document in certain jurisdictions may be restricted by law and persons into whose possession this presentation comes should inform themselves about and observe any such restrictions. By reviewing this presentation, you agree to be bound by the foregoing limitations. You further represent and agree that you are located outside the United States, and you are permitted under the laws of your jurisdiction to receive this presentation.

This presentation is not an offer to sell or a solicitation of any offer to buy the securities of the Company in the United States or in any other jurisdiction where such offer or sale would be unlawful. Securities may not be offered, sold, resold, pledged, delivered, distributed or transferred, directly or indirectly, in to or within the United States absent registration under the United States Securities Act of 1933, as amended (the "Securities Act"), except pursuant to an exemption from, or in a transaction not subject to, the registration requirements of the Securities Act and in compliance with any applicable securities laws of any state or other jurisdiction of the United States. The Company's securities have not been and will not be registered under the Securities Act.



# THANK YOU

Team – Investor Relations
Investor.relations@poonawallafincorp.com