

Welcome!



V Shankar 27th April 2016

Performance Highlights: Q4 and 12 Months (consolidated)

- ❖ Q4 Net sales up by 9% at Rs. 342 Cr
- **Q4 PAT** rises 51% to **Rs. 32 Cr**
- 12 Months Net sales crosses Rs. 1611 Cr, drop of 10%
- ❖ 12 Months PAT at Rs 143 Cr, drop of 9%
- Cash generated from operations Rs 233 Cr, up by Rs 165 Cr
- ❖ Board recommends a Dividend of Rs.2.50 per share (250%)

Financial Performance : Key Highlights vs Last Year



Rs Crs

Rallis Standalone

	YTD 14-15	YTD 15-16
Net Sales	1498.1	1290.9
EBITDA	253.41	207.39
EBITDA %	16.9%	16.1%
Profit before tax*	205.8	164.99
Net Profit After Tax	145.41	126.03
Net Profit After Tax (AfterMI)		

Rallis Consolidated

YTD 14-15	YTD 15-16
1800.8	1611.6
277.1	230.18
15.4%	14.3%
221.6	185.7
159.8	146.74
157.22	143.04

^{*} Includes non routine items



Agriculture & Industry

2015-16: Year context

Domestic Season



For third time in 143 years, country faces back-to-

back drought

Hindu Business Line

Overall rainfall deficit at 14%, says Met

The four-month south-east monsoon season (June-September) came into end on Wednesday with an overall rainfall deficiency of 14% from the benchmark long period average (LPA). By: FE Bureau | New Delhi | October 1, 2015 12:07 AM

Monsoon failure: Twice-cursed! The effects of a 'strong' El Nino event ultimately proved too much, more than neutralising any 'positive Indian Ocean Dipole, Madden-Julian Oscillations or other such countervailing weather phenomena.

INDIAN EXPRESS

Financial Express

Water reserves fall 23% as monsoon

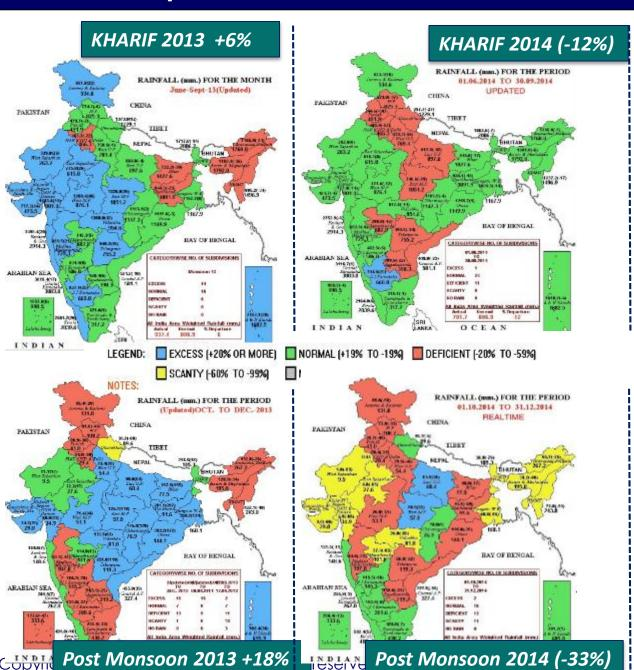
Water reserves in the country remained far from normal for nine consecutive weeks through Wednesday and By: FE Bureau | October 2, 2015 12:07 AM er monsoon season came to an end

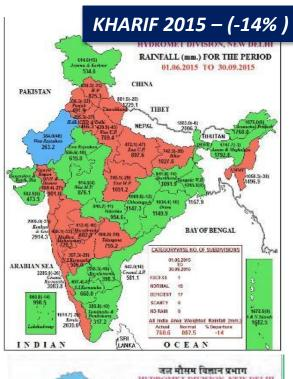
Driest India monsoon in six years hurts food crops, shrinks dams

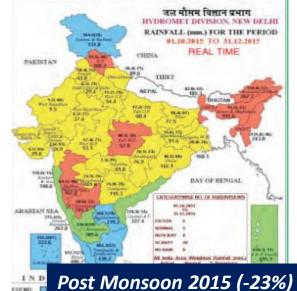
Rainfall was 14% less than the 50-year average of 89cm between June and September, IMD said on Wednesday Live Mint

IMD: Wind direction to blame for extreme October heat TIMES OF INDIA

Rainfall Comparison







Decrease in Crop Acreages in Kharif & Rabi



Whowif Crops	Area sown in	Area sown in	Area sown in	YoY Change in 2015-16	
Kharif Crops	2013-14	2014-15	2015-16	On 2013-14	On 2014-15
Rice	376.41	379.67	378.24	0%	0%
Pulses	109.08	102.89	115.62	6%	12%
Coarse Cereals	196.05	181.87	186.07	-5%	2%
Oilseeds	194.91	177.98	185.15	-5%	4%
Sugarcane	50.32	48.74	48.84	-3%	0%
Cotton	114.37	126.55	117.09	2%	-7%
Jute & Mesta	8.34	8.16	7.8	-6%	-4%
Total	1049.47	1025.85	1038.81	-1%	1%

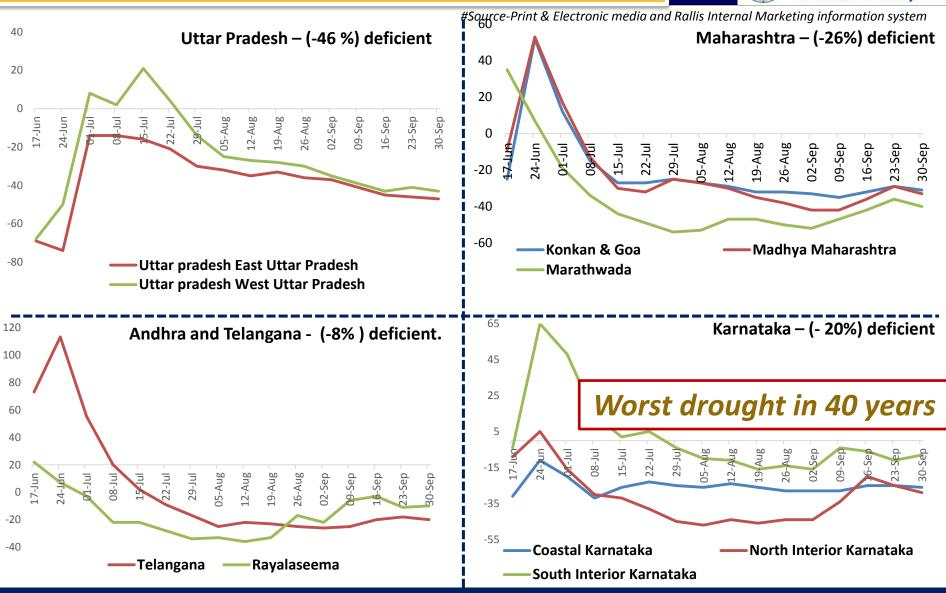
#Source- www.pib.nic.in. Data updated on 1st Week of October

Dobi Cuan	Area sown in	Area sown in	Area sown in	YoY Change in 2015-16	
Rabi Crop	2013-14	2014-15	2015-16	On 2013-14	On 2014-15
Wheat	315.32	305.94	292.52	-7%	-4%
Rice	34.14	24.08	22.41	-34%	-7%
Total Pulses	161.9	143.01	139.08	-14%	-3%
Coarse Cereals	60.94	56.76	60.08	-1%	6%
Oilseeds	90.76	79.51	77.43	-15%	-3%
Total	663.06	609.3	591.52	-11%	-3%

#Source- www.pib.nic.in. Data updated on 2nd week of February

Major Areas Impacted

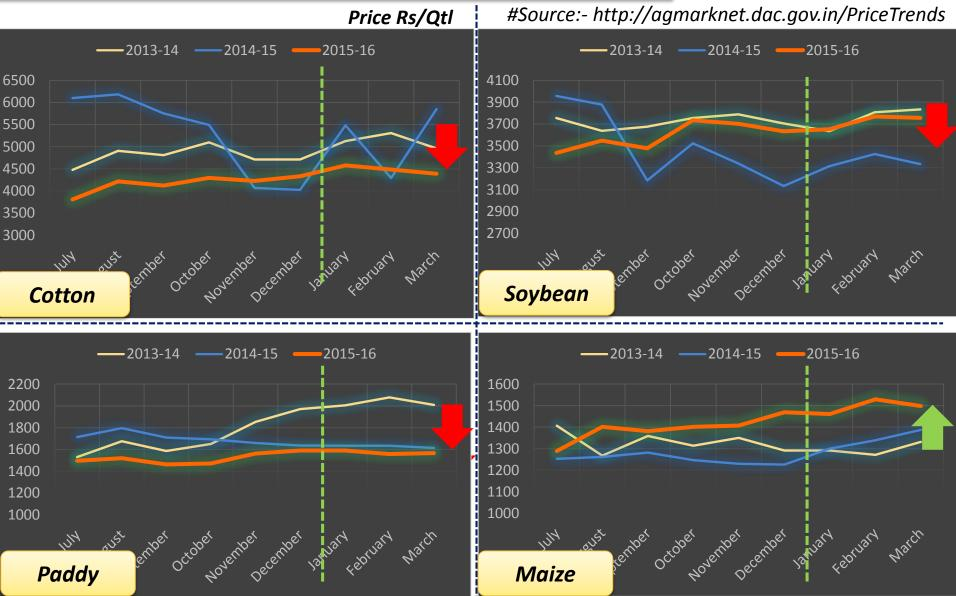




Maharashtra, UP and Karnataka account for close to 30% of India's Kharif foodgrain production

Crop Prices- 2013 Vs Current Year

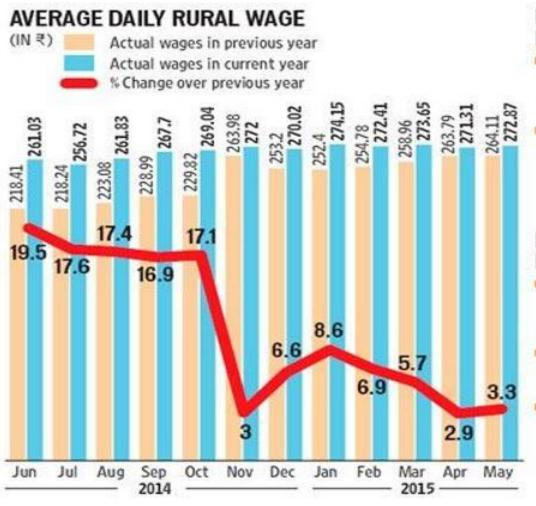




Current year during all stages of cropping cycle, Prices are lower than past; leading to lower sentiments which continued even in Rabi season

RURAL INCOME HITS A LOW

Income growth – a measure of how earnings increase or decrease – in rural areas has been stuck in the mid-to-low single digits in 2015 so far, well below the 20%-plus rates in 2011



INCOMES ARE BARELY RISING

- Since October 2014, rural wage growth has slowed from about 17% to about 3% currently
- The average daily rural wage for ploughing/ tilling in May 2015 was ₹272.87, only 3.3% higher than the wages paid in May last year.

FLOCKING BACK FROM TOWNS?

- Fewer opportunities in urban construction sector may be driving people back to villages
- More such people, in turn, are keeping rural wages from rising fast
- Roads and highways aren't being created fast enough to absorb armies of unskilled landless rural labourers

LOSING MONEY

Incomes have also eroded as minimum support prices (MSPs) haven't kept pace with rising input costs. Only a handful of crops are now profitable.

- Cost (₹/qtl)
 MSP
 Loss over the cost (in %)
- Coss over the cost (in %)

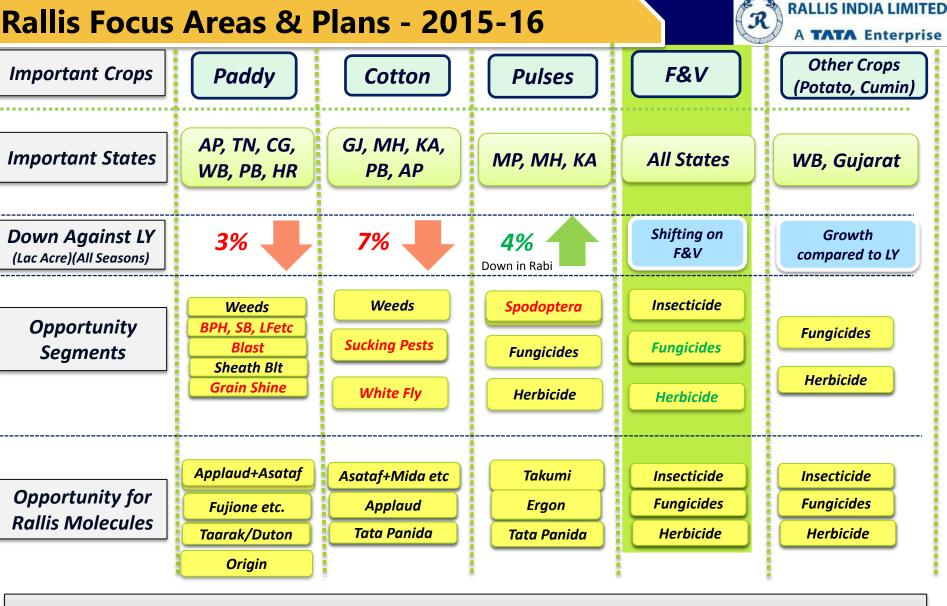
Cost: 2,069

- MSP: 1,650 Loss: -20% Hybrid Jowar Cost: 1,929
- MSP: 1,570 Loss: -19%
- Nigerseed Cost: 4,068 MSP: 3,650 Loss: -10%





SOURCE: MOSPI, RBI, CACP (GOVT OF INDIA)



Good overall growth achieved in F&V segment - which was a major focus area of our growth strategy

Drop in PADDY Segment- 2015-16



Andhra Pradesh Significant drop in Paddy Acreages-overall De-growth by more than 12 lakh acre Paddy

No irrigation support through Canal Water

Rabi is the worst affected crop season

Acreages *Irrigation*

SB, LF Blast, SB

Pests

Acreages

BPH

Weeds

BPH

BPH

BPH

Weeds

Big Drop in Kharif Acreages

Huge drop in sowing in Rabi Of the remaining, 50% of Rabi sown area

SB, LF *Irrigation* Blast, SB

got dried out due to depleting water level

Pests Nizamabad, Nalgonda worst affected dists. Kharif acreages was normal but standing **Acreages** Chhattisgarh crops got affected due to long dry spells

crops get affected due to long dry spells

Weeds SB, LF *Irrigation* Blast, SB

Big drop in Paddy acreages during Rabi No Canal Water supply for Rabi Paddy High temperature- low disease infestation Kharif acreages was normal but standing Karnataka

Acreages *Irrigation*

Pests

Pests

Weeds

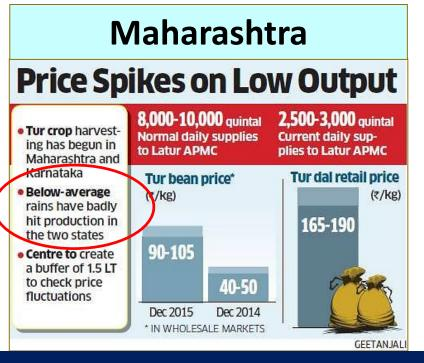
Big drop in Rabi Acreages #Source:- Rallis' MIS & Internal Analysis Copyright © Rallis India Limited. All rights reserved.

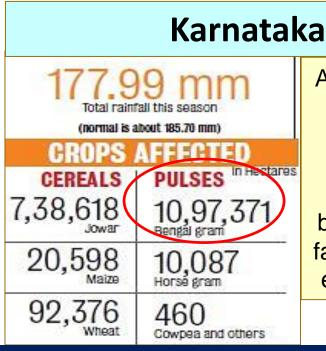
Telangana

SB, LF Blast, SB



Dry Spells after initial rains impacted the crop health



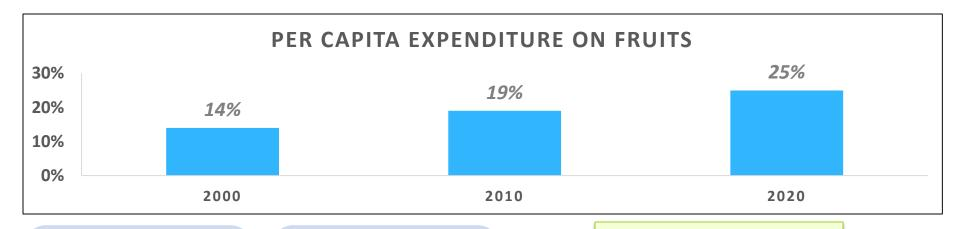


About 56 of the 59 taluks in north Karnataka region have been hit by the failure of Northeast monsoon

- Below average rains have badly hit Production in the two states
- \Box Daily supplies of pulses to Latur APMC is down by ~60%
- ☐ 11 Lac Hectares of Pulses got badly affected in Karnataka

Fruits & Vegetables – Our approach





Demand Side Drivers

Rising incomes & Urban lifestyle leading to more awareness & changing food habits

Diet cautious lifestyle leading to more consumption of Fresh fruits & Vegetables

Supply Side Drivers

Assured Acreages

Farm Income is relatively higher

ACTIONS TAKEN

- **A** Realignment of resources
- Daily Tracking
- Helpline support
- Strengthening relationship with Grower Associations, Universities, etc.

#Source-Print & Electronic media and Rallis Internal Marketing information syst

Global Agchem Environment

Year 2015-16

2015 – Agrochemicals sales dropped by 8.5% down to the \$51.84 billion

- Growth stagnant for the second year in a row.
- 2015 agricultural profitability going downward to a historic low level since 2002
- All the major regions suffered a decline in nominal US dollar terms

Brazil Market



The Brazilian agrochemical market plunged in dollar terms by almost a quarter (23%) in 2015

Brazil is recovering from its worst drought of 80 years, rains affected the wheat harvest, leading to delayed planting in Argentina and Brazil.

Business for key products in Brazil was impacted on account high inventory at Market place

Historic currency devaluation of Brazil

Discouraged imports and reduced access to credit of farmers – bought business to standstill.

Domestic Agchem Environment

Q4

Financial Performance: Key Highlights vs Last Year



Rallis Standalone

	Q 4 14-15	Q 4 15-16
Net Sales	280.7	307.2
EBITDA	44.02	46.05
EBITDA %	15.7%	14.9%
Profit before tax*	30.6	40.10
Net Profit After Tax	23.7	30.40
PAT(after MI)		

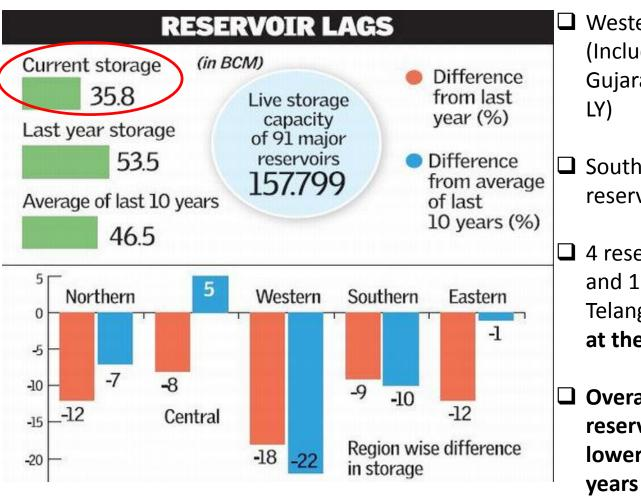
Rallis Consolidated Rs Crs

Q4 14-15	Q4 15-16	
314.8	342.0 9.4%	
44.4	41.9	
14.1%	12.3%	
29.56	41.8	
21.25	32.08	
21.32	32.26	

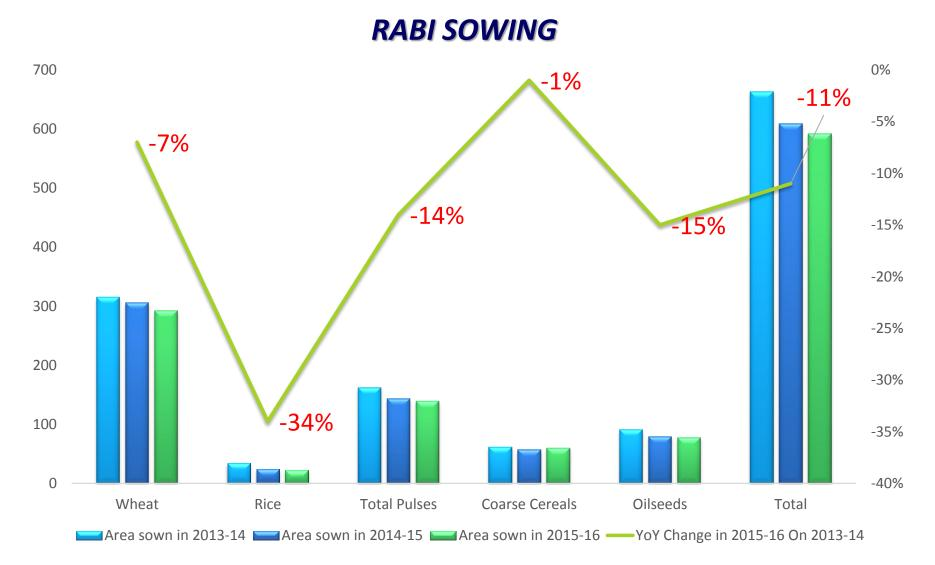
^{*} Includes non routine items



23 per cent of capacity is available – 33% below last year.



- Western region with 27 reservoirs (Including Maharashtra and Gujarat), mere 18 per cent (36% LY)
- ☐ Southern region (all states) with 31 reservoirs at 15 %
 - 4 reservoirs 3 in Maharashtra and 1 in Andhra Pradesh and Telangana are left with **no water at the moment**.
- Overall, 74 of the total 91 reservoirs have storage levels lower than the average of last ten years



Sowing is down by 3% as compared to last year and 11% as compared to 2013-14

Q4 Outlook

Low Soil Moisture & Shortage of Irrigation

: Priority to spend on Irrigation

Low Acreages of Cereal Crops

: Focus on Crops which requires less/Drip irrigation

High Temperature

: Low level of Pest infestation

Low Cash Reserves with Farmers

: To opt Low Value molecules

Carrying of Inventories

Focus Areas - Plans

- Fruit Crops- Apple, Pomo, Banana, Mango
- Cumin
- Crop Shift- On Pulses, Vegetables (Drip)
- Potato- West Bengal, Gujarat (Irrigation)

- Focus on HERBICIDE Segment
- Cumin- Tata Panida, Paddy- Taarak
- Generic /low value Molecules
- Low value Fungicides (Taqat, Captaf, Blitox etc. in Vegetables, Potato, Fruit Crops)

- To Improve on Liquidation
- Collection

Over 25% of India's population Water level in Marathwada hit by drought, Centre tells SC

33Cr People In 2.5 Lakh Villages Short Of Water

> AmitAnand.Choudhary @timesgroup.com

5 WORST HIT STATES No. of districts suffering drought Population affected (cr) **Uttar Pradesh** Madhya Pradesh 46/5 Maharashtra 21/36 22/24 **27**/30

Met dept warns eight states to prepare for heat-wave conditions

Farmers hold rally for loan waiver

disaster: SC t

seeks Data On Drought-Hit eople, Districts





Water train pull Latur after 17 long

dams at historic low of 3%

Arid Region **Faces Fourth** Drought In 5 Yrs



Mumbai stares at additional cuts

/ ith reservoirs supplying Mumbai Metropolitan Region

THE ECONOMIC TIMES

Poor back-to-back monsoons, coupled with depleting reservoirs and a heatwave have hit rural India hard

By Sutanuka Ghosal & PK KrishnakumarMadhvi SallyJayashree Bhosale, ET Bureau | 12 Apr, 2016, 07.00AM IST

Business Standard

Rural Distress: Back-to-back drought adds to the woes

The well-irrigated states of Punjab, Haryana, Karnataka, western Uttar Pradesh and coastal states

#Source-Print & Electronic media and Rallis Internal Marketing information system

Crop wise Rallis Performance – Q4



Crops

Performance of Imperative Enablers

Vegetables

Irrigation

Acreages

Pest Pressure

Fungicides, Generics

Potato

Irrigation (Canal Water)

Acreages

Pest Pressure (Diseases)

Fungicides

*in UP, the infestation was very low; Decrease in pesticide consumption

Cumin

Water Stress

Acreages

Pest Pressure (Insecticides)

Herbicides, Generics

Paddy

Reservoirs/ Irrigation Rabi/Summer Acreages

Pest Pressure

New molecules (BPH Seg.)

Quality of operations

Collection Strategy



Steps taken

- Focus approach on working capital management was the theme for the H2
- Q4 collections are generally subdued as Seeds companies collect advance from market

Focus on collections made Rallis achieve a near zero debt status

Net Working Capital – Standalone



Rs Cr

Working Capital Rs crs

	Actual	Actual	Variance
	2014-15	2015-16	over PY
Inventories	277	258	
Debtors	206	158	
Total	483	416	-67.32
Creditors	205	191	-13.8
Net Working Capital	278	224	-53.52
Short term borrowings	43	2	-40.69

Reduction in inventories and debtors coupled with substantial reduction in Working capital Loan

Cash generated from Operations

Cash generated from operations increases by 155 Crs (Increase from 64 Crs to 219 Crs) & 165 Crs consolidated

☐ Investment in subsidiary of 73 Crs through Internal accruals

RALLIS CUSTOMER CONNECT



Customer Connect

FGD

SAMPARK

Dr Vishwas

PoP Demos

Mission Sparsh Special Campaigns

Farmers Met

~ 11 lacs

Contact touch points

~ 30 lacs

Rallis – Continues to spend – Marketing Activities





ERGON - INNOVATIVE APPROACH TO INCREASE FARMERS ENGAGEMENT AND AWARENESS



UNIQUE CAMPIGN ERGON CHILLI AND BLACK GRAM IN AP















CO- Marketing visit to Partners



New Products Launched 2015-16



- New era of pre- emergent herbicide in Soyabean for grassy weeds
- In spite of tapping an entirely new segment of pre-emergence, it is well accepted by farmers



- Smoothly launched in vegetable segment
- Well accepted by farmers for control against sucking pest in vegetables

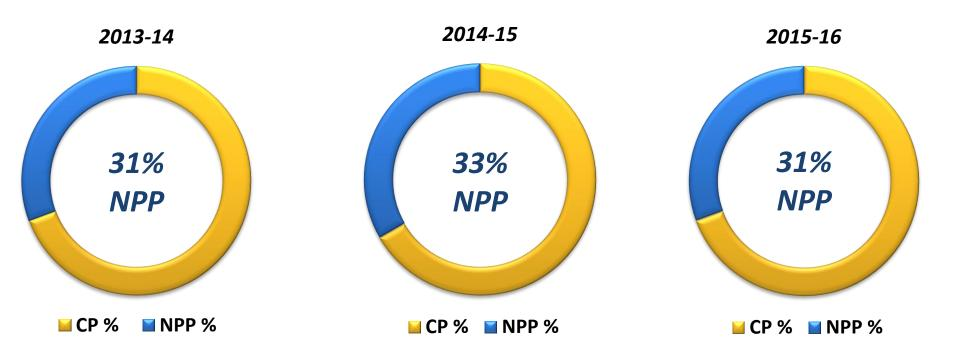


- Quickly scaled in cotton crop
- Zero inventory in market place as complete stock liquidated

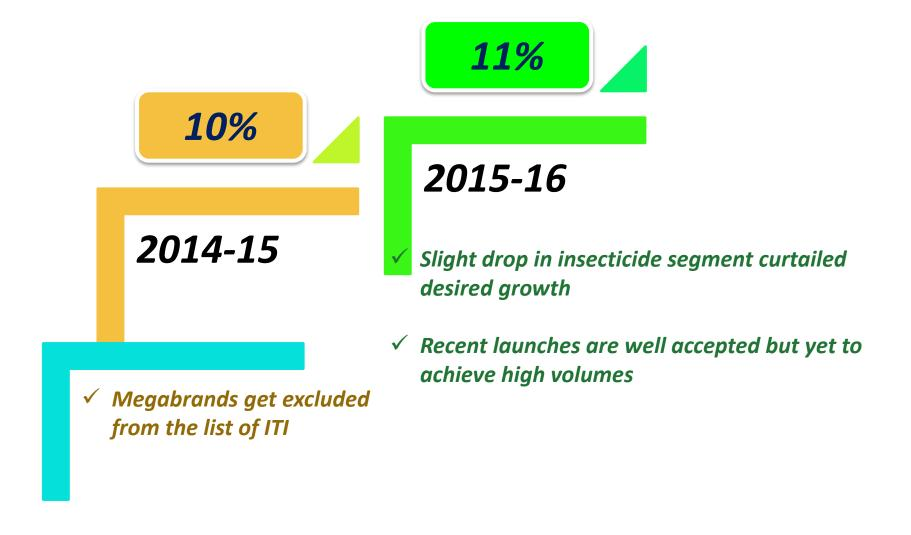
New products are promising and well accepted by Farmers



% of CP & NPP



Innovation Turnover Index



Metahelix

Metahelix

- Increased stake to 100% (Rs 73 crs)
- 8% growth in revenues to Rs 334 crs despite degrowth in many crops
- Improved market share in paddy; leading position in millets; cotton and vegetables improve
- Better working capital management

DAHEJ

Contract Manufacturing

- Made good progress in new CM opportunities
- Of the projects pursued made definitive progress in two having qualified now for piloting quantities
- During the current year we expect these to blossom into commercial quantities
- We will be manufacturing these in our Dahej facility where suitable infrastructure is available
- We can customise it to meet the requirements
- We have also made progress in obtaining regulatory approvals in Dahej to take care of expansion needs

Key Wins

For the Quarter & Year 2015-16

Rallis Commitment to Customers, Innovation

"India's most trusted brand award, 2015"





India's Most Trusted Brand Award is a recognition of excellence and appreciation of brands and a seal of approval of our products and/or services and also of customer satisfaction and delight.

Copyright © Rallis India Limited. All rights reserved.

Origin won award for product innovator — FICCI chemicals & petrochemicals awards 2015



Rallis Commitment to EXCELLENCE

CII EXIM PRIZE FOR BUSINESS EXCELLENCE





RALLIS WON THE SIGNIFICANT ACHIEVEMENT IN HR EXCELLENCE"





ICSI Award



Rallis India Limited has received the Certificate of Recognition for adopting Exemplary Corporate Governance Practices

PROJECT SUNSHINE, Dahej









43

Rallis Commitment to SUSTAINABILITY & SAFETY

50 most influential sustainability leaders







RC logo: re-certification for 3 years





Safety Award



Rallis India Limited, Lote has won the third level Safety Award
Suraksha Puraskar (Bronze trophy and Certificate) in Group
B under the manufacturing sector category





Lote and Akola units have been awarded with 'Certificate of Merit' from National Safety Council-Maharashtra Chapter for meritorious performance in industrial safety during the year-2014 in chemicals and fertilizers industrial group.

Outlook Kharif 2016

Monsoon 2016-17

IMD Forecasts this year's monsoon to be 106 % of LPA (Above Normal Rainfall)

Skymet Forecasts this year's monsoon to be 105 % of LPA (Above Normal Rainfall)

IMD

- 30 % chance of Excess rainfall
- 34 % chance of Above Normal rainfall
- 30 % chance of Normal rainfall
- 5 % chance of below normal rainfall
- 1 % chance of drought

Skymet

- 20 % chance of Excess rainfall
- 35 % chance of Above Normal rainfall
- 30 % chance of Normal rainfall
- 10 % chance of below normal rainfall
- 5 % chance of drought

