

Welcome! Rallis India Limited

Q2 & Kharif 2011-12 Performance

V Shankar



Financial Performance : Key Highlights Standalone

	Signagione		₹cr
	Q 2 10-11	Q 2 11-12	
Net Sales	363	427	18%
EBITDA	89	101	13%
Profit before tax	85	91	7%
Net Profit	59	62	5%
EBITDA % - Standalone	24.6%	23.7%	
EBITDA % - Consolidated	24.6%	22.8 %	



Published Financial Performance : Key Highlights Consolidated ₹Cr				₹Crs		
		Q 2 * 2010-11		Q 2 2011-12		
N	Net Sales	363		430	189	/0
E	BIDTA	89		98	109	10
P	Profit before tax	85		87	29	/0
N	Net Profit after Minority Interest	59		59		
E	BIDTA % - Standalone	20.3%		20.1%		
E	BIDTA % - Consolidated	20.3%		19.6%		
*	2010-11 figures does not include Metah	elix				



Financial Performance : Key Highlights Metahelix

	Q2 2011-12	H 1 2011-12
Net Sales	3.0	65
EBIDTA	-3.4	9
Net Profit	-4.7	7

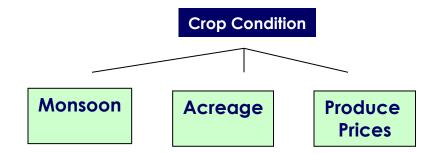
₹ Crs



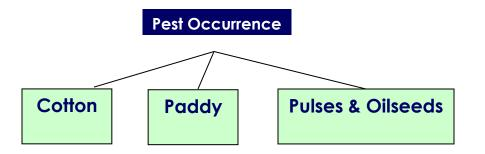
Board declares Interim Dividend ₹1.00 per share (100%)



Domestic Business



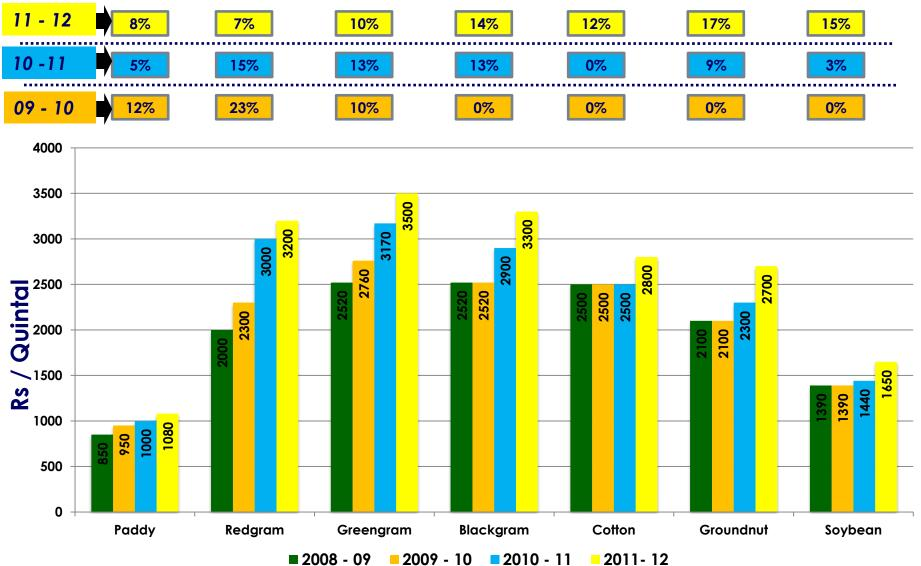
- SW Monsoon Overall good however erratic in South and West india
- Kharif acreages : Increased by 2 %
- Produce Prices : Generally Remunerative



- Minimum fungal disease occurrence and Pest attack in Paddy
- Sucking Pest in Cotton , Low Caterpillar attack in Cotton & Soybean
- Weeds in Paddy & Sugarcane
 - Reduced sprays due to continuous rains



Crop Prices in India Minimum Support Prices for Kharif Crops

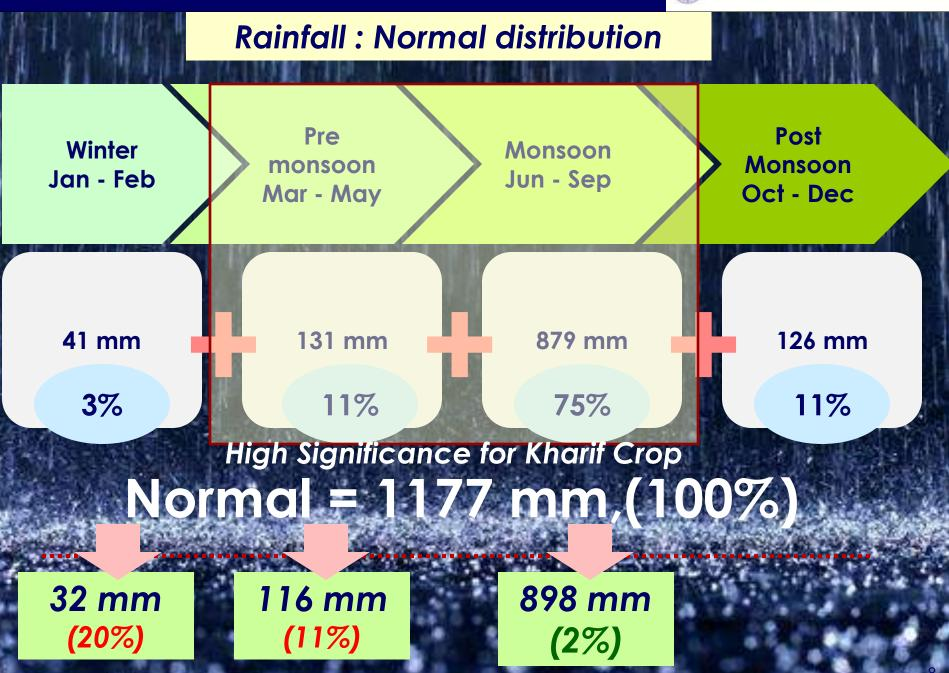


Copyright © Rallis India Limited. All rights reserved

*Source: Ministry of Agriculture

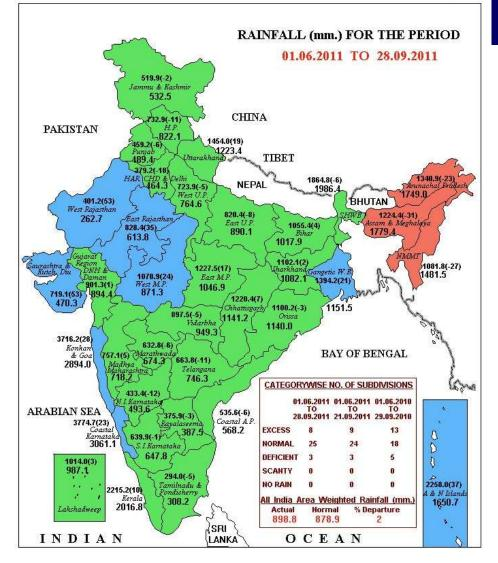
7







भारत मौसम विज्ञान विभाग INDIA METEOROLOGICAL DEPARTMENT



Copyright © Rallis India Limited. All rights reserved

South West Monsoon

1st June to 28th September, 2011

Scanty (-60% to -99%) Deficient (-20% to -59%)

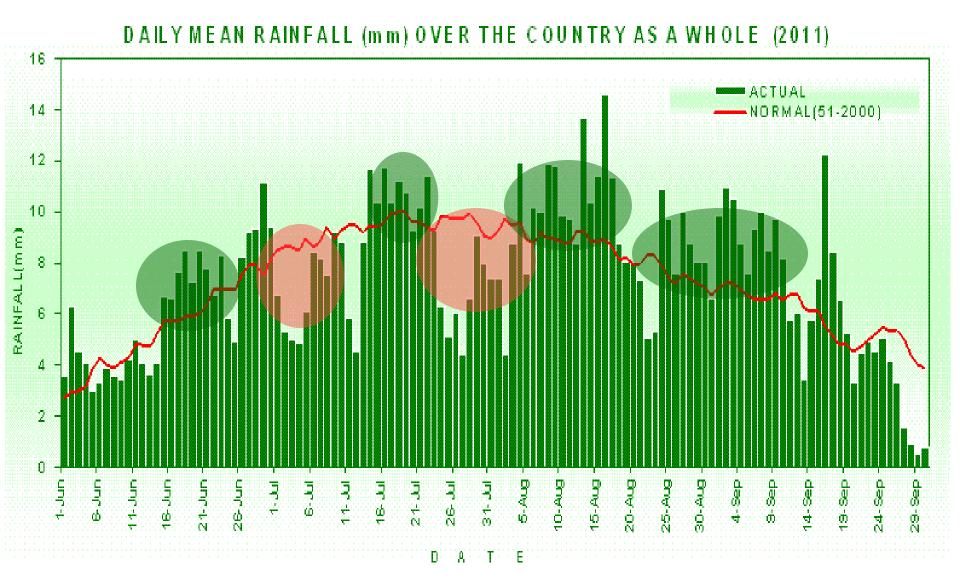
Normal (+19% to -19%)

Excess (+ 20% & more)

For the country as a whole Normal SW Monsoon Rains excess by 2%

(R) RALLIS A TATA Enterprise

Erratic Monsoon



Copyright © Rallis India Limited. All rights reserved

*Source: IMD , Ministry of Agriculture 10

Area under major Kharif Crops

•Status as on 30th Sep 2011

Crop	Normal area for Whole Kharif	Area sown on 30th September, 2011	Area sown on 30th September, 2010	% Change	% of Normal Area
Paddy	394	384	350	10%	97%
Pulses	107	110	121	-9%	103%
Sugarcane	45	51	49	4%	113%
Oil seeds	177	180	175	3%	102%
Cotton	94	120	110	9%	128%
Crop	Normal area for Whole Kharif	Area sown on 30th September, 2011	Area sown on 30th September, 2010	% Change	% of Normal Area
Soyabean	96	103	93	11%	107%
Groundnut	56	43	50	-14%	77%
Crop	Normal area for Whole Kharif	Area sown on 30th September, 2011	Area sown on 30th September, 2010	% Change	% of Normal Area
Redgram	36	39	46	-15%	108%
Green Gram	26	24	28	-14%	92%

Paddy :

Higher area coverage has been reported from West Bengal, Bihar, Jharkhand, Uttar Pradesh, Madhya Pradesh and Tamil Nadu.

Cotton :

Higher area coverage has been reported from Gujarat, Rajasthan, Maharashtra and Haryana .

Oilseeds :

Higher area coverage has been reported from Maharashtra, Madhya Pradesh, Uttar Pradesh and Rajasthan.

Coarse Cereals:

Higher area coverage has been reported from Madhya Pradesh, Andhra Pradesh, Assam and Jammu & Kashmir.

Copyright © Rallis India Limited. All rights reserved

24

23

Blackgram

* Area (in Lac Ha)

-4%

104%

25

*Source: Ministry of Agriculture and DAC



Crops Status

* Area (in Lac Ha)

Crop	Acreage	Pest Incidence	Usage of Crop Protection Molecules
Rice			
Pulses			
Sugarcane			
Cotton			
Soyabean			

Copyright © Rallis India Limited. All rights reserved

*Source: Business Times , Ministry of Agriculture and ${\rm DAC}_{12}$



Monsoon Positives

Volume and Spread:

- The rainfall was 2% above normal, contrary to the estimate of below normal rainfall.
 92% of India received normal or excess rainfall.
- 33 of the 36 sub divisions have received Excess/ Normal rainfall as compared to 31 last year.

Crops Acreage :

- The acreage of Paddy , Cotton, Sugarcane and Oilseeds increased over last year due to good rains . (Sowing Acreages) .
- High soil moisture has also led to the expectation of increased Rabi acreages this Year.

Dams & Reservoir Status:

- Rise in the storage levels of 81 important reservoirs.
- Overall reservoir levels are above last 10 years avg.
- Ample storage has increased the scope for the Rabi crops.

BEST MONSOON IN LAST 50 YEARS on Avg. basis. BOUNTIFUL KHARIF CROP EST 245 Million TONS



Monsoon Negatives

Distribution:

- The rains arrived early, three days before scheduled arrival.
- But there was deficient by 24 % vs normal till the middle of July.
- August was normal overall.
- September was 10% above normal ,(Contrary to the fact that western and northern parts had above avg. rains while Southern India had deficient.)

Sudden Breaks :

- The slowdown in the month of last week of June and July impacted the Sowing of Cotton , Pulses and Coarse grains in early stages.
- Delayed retreating monsoon may impact the Quality of the yield and delayed harvesting.



Impact of Monsoon on Industry

Increasing Acreages of Crops:

 The acreages of the paddy cotton and Oil seeds increased considerably over last year.

Crop Protection Chemicals Usage:

- It was anticipated that it will lead to increased pesticide usage but erratic rainfall led to the conservative use of the plant protection molecules by the farmers.
- Over all the low value products had a good growth over the specialty molecules in the cotton and Paddy.

Farmer Sentiments:

- Intermittent rains in the month of the September led to the missed sprays.
- Farmers were also conservative in using the high price molecules as the farmers were not seeing the benefits from the same.



Metahelix Crop and Business Environment

- Seeds business is seasonal
 - ~70 % of sowings of field crops (excluding wheat) occur during the Kharif season (May-July)
- Fixed expenses same run rate
- Most of post-sales promotional activities (field days, etc.) happen during this time.
- Continuous rains in the North and the East affected sowings of a few crops particularly pearl millet and vegetables
- The overall millet market reduced by about 25%

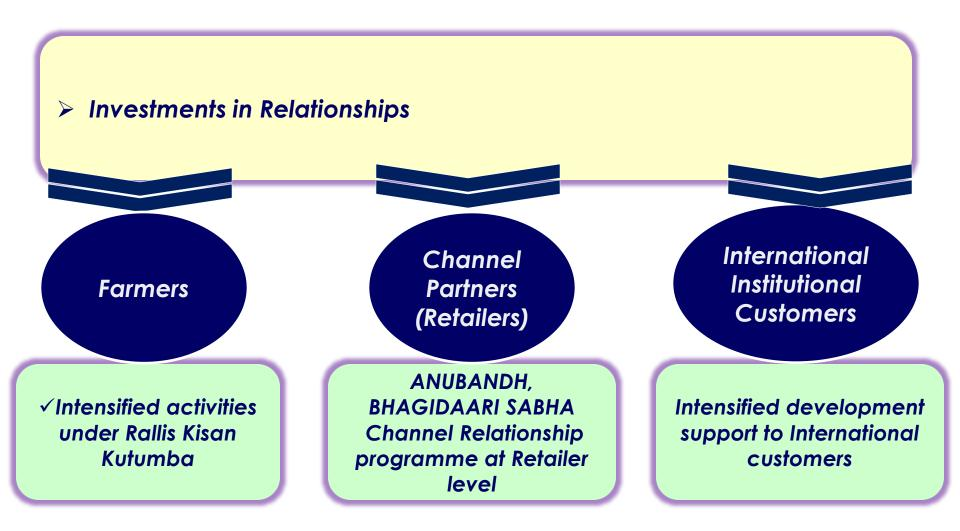


Rallis Team : Responses to Conditions






Rallis Team : Responses to Conditions











MoU Signing with Govt. Of Maharashtra for yield improvement as well as improved quality which will enable farmers to get more benefits.





9 New Products Launched

✓Insecticides.

✓ Spinosad
✓ Fipronil
✓ Fenpyroximate

✓ Herbicides.

✓ Oxyfluorfen
 ✓ Cyhalofop butyl
 ✓ Fenoxaprop ethyl
 ✓ Imazethapyr

✓ Fungicides.

✓ Dimethomorph 50% WP✓ Azoxystrobin









An Agri Services programme by Rallis which can leverage the Agri. expertise ,Reach and Farmer-connect of Rallis and increasingly available ICT led knowledge to provide solutions to farmers.

Various initiatives under Samrrudh Krishi





Currently Operational At three Locations

BolpurBaramatiDharwad

Planning to roll out at 7 more locations.

Tata Rallis Agri Training School (TRATS)



Inaugural ceremony of TRATS at Bolpur on 9th September



Copyright © Rallis India Limited. All rights reserved



Participants In the Session



First batch - Bolpur



Manufacturing









QIMPRO 2011 GREENING INITIATIVE EXCELLENCE AWARD

Merit of excellence certificate-2010, from National safety Council, Maharashtra. (Zero Accident Frequency Rate for continuous three year period 2008,2009,2010)



Celebrating JRDQV Award for Business Excellence





Highlights

- Market presence stronger (healthy revenue growth)
- Power of the Brands
- Portfolio of solutions : new products range
- International Business growth
- EBIDTA margin at 20%
- New initiatives in motion:
 - Metahelix : value-accretive
 - More Pulses programme (Mah MoU)
 - Dahej production ramp up
 - MegaBrands
- Innovatve models
 - Samrudh Krishi
 - Agri Training school
- Several external recognitions : Safety, Innovation
- Benchmark in Business Excellence : JRDQV Award winner



