

 
 REGD. OFFICE
 : 701, TOWER 'A' PENINSULA BUSINESS PARK, SENAPATI BAPAT MARG, LOWER PAREL(W) MUMBAI 400 013 INDIA TEL.: +91 22 4027 1300
 FAX: +91 22 4027 1399
 EMAIL: info@jayantagro.com
 Website: www.jayantagro.com

August 05, 2022

Corporate Relations Department BSE Limited 1<sup>st</sup> Floor, New Trading Wing Rotunda Building, P J Towers Dalal Street, Fort Mumbai 400 001 Fax Nos : 22723121 / 22722041 Code No. 524330 The Market Operations Department National Stock Exchange of India Limited Exchange Plaza, 5<sup>th</sup> Floor Plot No C/1, G Block Bandra-Kurla Complex Bandra (E), Mumbai 400 051 Fax Nos : 26598237 / 38 Code :- JAYAGROGN

Dear Sir / Madam,

#### Sub: Notice of the 30th Annual General Meeting and Annual Report for FY 2021-22

Pursuant to Regulation 30 & 34 (1) of SEBI (Listing Obligations and Disclosure Requirements) Regulations, 2015, please find enclosed herewith the Notice of 30<sup>th</sup> Annual General Meeting (AGM) along with the Annual Report for the financial year 2021-22 of the Company.

The 30<sup>th</sup> AGM is scheduled to be held on Saturday, August 27, 2022 at 11.00 a.m. (IST) through Video Conference or Other Audio Visual Means.

The Annual Report is being uploaded on our website at www.jayantagro.com.

Kindly take the above on your records and oblige.

Thanking you,

For Jayant Agro - Organics Limited

Lepaeln

Dinesh Kapadia Company Secretary & Compliance Officer

Encl: As above



# JAYANT AGRO-ORGANICS LTD.

—Leadership through Innovation ——

# Sustained Growth through Value Creation

2021-22 Annual Report

# What Drives Us?

#### CORPORATE OVERVIEW:

What drives us	1
Chairman's Message	2
Snapshot of Consolidated Sustainable Performance	4
CSR Initiatives	6
EHS activities	8
Cover Page Write-Up	9
5 year's performance at glance	10
Consolidated Performance of the last ten years	11
Board of Directors	12
Corporate Information	13

#### **STATUTORY REPORTS:**

Notice	14
Directors' Report	27
Corporate Governance Report	45
Business Responsibility & Sustainability Report	56

#### FINANCIAL STATEMENTS (STANDALONE):

Auditors' Report	76
Balance Sheet	84
Profit & Loss Account	85
Cash Flow Statement	86
Notes on Financial Statements	88

#### FINANCIAL STATEMENTS (CONSOLIDATED):

Auditors' Report	123
Balance Sheet	130
Profit & Loss Account	131
Cash Flow Statement	132
Notes on Financial Statements	134



# **Our Vision**

To win a niche for ourselves in the areas in which we operate, by providing products and services of superior quality and value which best satisfy the needs of our customers; and in doing so, to bring about prosperity to our organisation, its people, its shareholders, its investors and the country at large.



# **Our Values**

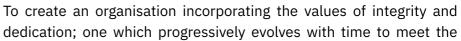
challenges of the future.



# **Our Philosophy**

It is our earnest belief that nothing of lasting and enduring value is created overnight. Everything worthwhile today is the result of yesteryears' work and vision and every successful tomorrow requires conceptualisation in the form of ideas and thoughts and crystallisation thereof through efforts to be put in today.











# Chairman's Message

#### Dear Shareholders,

Today, the world stands on the path of recovery post the pandemic, however, new challenges have emerged, pushing the global economy backwards. Geo-political uncertainties with the Ukraine-Russia conflict has resulted in slow growth and rising inflation have left all major economies reeling under this shock including the supply-chain disruptions in the global markets.

# Growing Today for a Positive Tomorrow

"

Indian economy continues to face challenges in the short term, however, it remains one of the most dynamic major economies in the world with immense opportunities for growth. The Government of India continues to make sincere efforts in the areas of healthcare, infrastructure (under Gati Shakti scheme), Digitization (under Digital India initiative) and social welfare to support various sections of the economy during these turbulent times for making the Indian economy more robust.

During the year, your company achieved a turnover of ₹1,090 crores and a net profit of ₹77.00 crores. The consolidated income from operations and net profit for the year was ₹2,590 crores and ₹92.38 crores respectively. This was a record year in terms of Sales and Profit for your company.

Although the year started on a stable note, the exports for the industry which were at 6,86,428 Metric Tons in 2020-21, stood at 6,62,812 Metric Tons in 2021-22. China, the largest consumer of castor oil, accounting for nearly 45% of India's export of Castor Oil, is going through a serious slowdown with its zero-COVID policy. Thus, the expectation is the that the demand for the balance of the year is likely to be subdued.

The diverse and growing product portfolio of your Company, backed by sound Research & Development, gives your company ability to cater to different markets under changing competitive conditions. The Management of your Company is therefore confident of posting reasonable performance even during these challenging times.

Your company's priority has been the safety of its people. The company carefully laid down strict procedures for social distancing, sanitizing, wearing of appropriate personal protective equipment amongst other measures to run its operations during COVID-19. The company has also adapted the Work from Home policy wherever feasible. We have encouraged our people to be vaccinated. I am happy to share that 100% of our Employees have been vaccinated with both their doses.

The farmers are at the heart of your company's existence, growth and prosperity. Your company is closely working with farmers in providing good quality certified hybrid sowing seeds, spreading information and knowledge on sustainable best practices for farmers. Your company's initiative has been complimented by its sustainability partners – Arkema, BASF & Solidaridad (A Dutch NGO). Together, we have established a Sustainability code SuCCESS® (Sustainable Castor Caring for Environmental & Social Standard) on Castor Farming & Supply Chain. Over the period more than 5,800 farmers have benefitted from this initiative. I am pleased to inform the shareholders that the first sustainable castor oil – SuCCESS® was shipped by your company in the last quarter of 2021-22.

Your company has placed its faith in the Indian farmers, particularly in the castor seed growing regions of Gujarat and Rajasthan to increase castor seed availability in a meaningful way. It has been our endeavor to support the efforts of the farmers by providing them a market for their produce. Your company continues to support farmers education for improvement in yield and income by engaging in several projects on its own and in partnership with other organizations.

Your company has been involved in non-food, nonfeed, renewable space with many products also being biodegradable and recyclable. This adds to the global concept of circular economy. It has always been conscious of environment and has adapted ecofriendly technologies in its areas of operations. Your company continues to focus on carrying business in a sustainable and responsible manner. The details of this are available in the Business Responsibility and Sustainability Report (BRSR) Report.

I would like to thank our team members who have kept the operations running during these trying times. I would also like to thank for the unwavering support from all our valued stakeholders including our customers, farmers, local communities, the State and Central Governments, Health Care workers, Police, Municipalities and District Administration and many others and would like to convey our deepest appreciation.

Hopefully the worst of the pandemic is behind us. I urge all the shareholders to stay safe and stay healthy.

With Best Wishes,

Abhay V. Udeshi CHAIRMAN

# **Snapshot of Sustainable Performance** (Consolidated)





Scored 70 Percentile on overall Sustainability Initiatives of the Company

rated by **ecovadis** 



# **Social**

# **₹ 1.26 Crores**

CSR Expenditure

# 5800+

Total Number of SuCCESS Certified Farmers cultivating Sustainable Castor Beans

# over 6000+ Hectares

Land under Project Pragati adopting Sustainable Farming

# ~3000+ Hours

Man-Hour Training

# **100%** vaccinated with both the Doses

Vaccination of Employees

# Less than 6% Employee Attrition Rate



# Governance

# 55% **Independent Directors**

**Board Composition** 

# More than 90%

Attendance of Board of **Directors in Meeting** 

# 80% Independent Directors

Audit Committee Composition

100% **Independent Directors** 

**NRC** Composition

# **ICRA A- & A2+**

Long Term & Short Term **Credit Rating** 

CORPORATE OVERVIEW

# **Our CSR Initiative**

The Sustainable Castor Initiative - Project Pragati (Hindi for "Progress"), a project initiated since year 2016 by Your Company along with BASF SE and Arkema France as well as NGO Solidaridad, reached towards end of Phase II of the Project. The Project has continued to train the farmers of Good Agricultural Practices, Health and Safety and Environment Awareness. The key highlights during the year are as under

- More than 5800 castor farmers certified in Success code
- Conducted Capacity Building Training sessions with the Farmers
- Training sessions with external subject experts for Phase II lead farmers
- Learning session on Success Auditors' Online Training Programme conducted with auditors from empaneled bodies

- Pilot audit of 1000+ farmers conducted by a third-party agency
- Distribution of PPE kit to the farmers
- Added new villages in the districts of Sabarkantha and Banaskantha

The Sustainable Castor Association – Section 8 Company founded by your Company along with Arkema, BASF and Solidaridad is custodian of the Sustainability Code titled Success (Sustainable Castor Caring for Environment and Social Standards) now has memberships from Companies across the globe. The Association has now also empanelled external auditors to audit contributors in the Castor value chain i.e. from farmers to downstream users.

In addition to the "Pragati" initiative, During the year under review your Company was also involved in several projects involving the welfare

of farmers, including one by The Solvent Extractors Association of India (SEA). SEA Castor Model farms entails synergies against declining productivity, resource wastages. It has developed unique, evidence based and wellbalanced approach towards resource utilization. In doing so, the Project also seeks to address country priorities for designing and/or implementing strategies to adopt climate resilient agricultural practices, based on inherent linkages between resource depletion and its impacts on adaptive capacities of rural populations. In addition to SEA project, the Company, also made contribution towards community assistance programs, healthcare assistance programs and supported programs during the COVID-19 pandemic.

Your company through, "Kalyan Foundation", a trust with whom the company is associated









along with its subsidiary, Ihsedu Agrochem Pvt. Ltd, in conjunction with progressive farmers are continuing with the project of developing model farms for the education and development of the castor industry wherein the farms are able to achieve a yield of over 6 tons per hectare which is more than 3 times the average yields. It is both the vision and the mission of the company to carry this productivity potential developed by agricultural universities to translate productivity for farmers on the field by providing extension services at the ground level. This projects & initiatives will contribute towards fulfilling the vision of our Prime Minister of doubling the farmer's income.

# **EHS** Activities



World environment day drive by the company



Inauguration ceremony of EHS bulletin



Safety drive, training and demonstrations



General health and blood donation camp at factory




Fire training

AFETY AND AFETY AFETY AND AFETY AND AFETY AND AFETY AND AFETY AND AFETY AND

Gift distribution ceremony

# Sustained Growth through Value Creation



The promoters of Jayant Agro-Organics Ltd have the spirit of sustainability imbibed in their DNA. The promoters embarked on the journey of sustainability way back in the mid 1970's when they offered free use of tractors to farmers for growing castor seeds. Shri Mulraj G. Udeshi (Fondly know as Manubhai or Dada) used to host a program on radio compered by the famous anchor Shri Harish Bhimani. This program was in the local Gujarati language and was dedicated for the education of the farmers on growing castor seeds and use of De-Oiled Cake in farming. This radio program ran for two years and in its own way contributed to the phenomenal growth of castor seeds in Gujarat. The castor seeds crop of Gujarat which was 52,000 Mt in 1974-75 increased to 4,03,600 Mt in 1984-85 a growth of 773% in a decade. This achievement was possible due to the new hybrid varieties suitable to the climatic conditions of the state introduced by the Universities of Gujarat, efforts by the Government of Gujarat, the efforts of farmers and efforts people like Shri Mulraj G. Udeshi who took the knowledge to the farmers and assured them of a market for their produce. He continued to spend most of his Sunday's meeting farmers from 1975 to 2013. His good work has been continued by the Agri team of Jayant Agro Group while he keeps himself abreast with their activities.

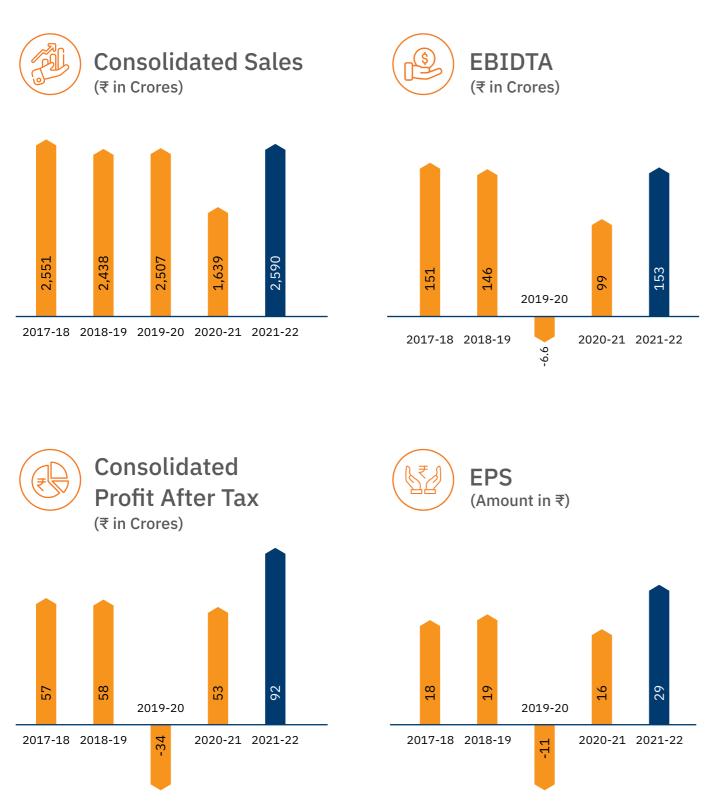
Jayant Agro Group has been involved on its own and in partnership with other NGOs in farmer education by show casing demonstration plots to educate farmers on improving yields and following sustainable practices. Your company is growing hybrid castor seed to ensure that the farmers get good quality certified seeds which are critical for the yields of castor crop. Your company has also been contributing to the Solvent Extraction Association of India project – "Promotion of Model Farms of Castor for productivity enhancement". Similarly the group has also been contributing to Kalyan Foundation, a trust formed and supported by the group, engaged in showcasing demo farms for the benefit and education of the farmers. The results of the demo farms have demonstrated yields of upto 3 to 4 times the average giving us a vision of the true untapped potential.

Over the period the concept of Sustainability has grown encompassing not just livelihood but also environment and social objectives. Your company has tried to keep pace with this awareness and responsibilities by adopting environment friendly production measures – replacing fossil fuel with Castor De-oiled Cake, power generation through windmills and co-generation, use of solar power, water recycling, waste management and amongst others replacing hazardous chemicals used in production with non-hazardous ones.

In farming too, your company has tied up with likeminded companies Arkema, BASF and a Dutch NGO Solidaridad. Together extensive work has been done resulting in the sustainable code "SuCCESS"-Sustainable Castor Caring for Environmental & Social Standards. This custody of this code has been transferred to a not-for-profit company – Sustainable Castor Association which has been opened for membership for all stakeholders associated with castor industry from farming to manufacturing and consumers of castor oil and its derivatives. We are pleased to state that we have received a positive response from global companies who have joined Sustainable Castor Association as members. It is the vision of this association to collaborate with companies, universities, NGOs and other likeminded (associations & bodies) in India and across the world to come together and drive sustainability by providing a global platform for exchange of knowledge, best practices and a sustainability code on castor farming and supply chain for the common benefit of the people, planet and the industry.

CORPORATE OVERVIEW

# **5 Years** at a glance



years ten **Consolidated Performance for the last** 

(₹ in Lakhs)

PARTICULARS	2012-13	2013-14	2014-15	2015-16	2016-17	2017-18	2018-19	2019-20	2020-21	2021-22	Total
Equity Capital	750	750	750	750	750	1500*	1,500	1,500	1,500	1,500	I
Reserves & Surplus	16,615	21,266	21,268	23,800	27,420	30,729	36,178	31,048	36,568	45,137	I
Borrowings	30,759	30,864	25,787	27,262	41,429	55,624	44,498	17,722	16,245	14,695	I
Gross Block	27,302	28,636	30,866	31,639	31,996	32,885	34,184	35,315	35,802	38,163	I
Net Block	22,126	22,119	23,079	22,724	22,059	21,889	22,103	22,054	21,384	22,589	I
Sales - Castor Oil & Derivatives	1,62,100	1,53,780	1,58,072	1,37,547	1,66,781	2,55,094	2,43,334	2,50,757	1,63,885	2,58,934	19,50,801
Net Profit	3,622	3,976	1,069	2,428	5,493	5,347	5,580	(3,216)	4,799	8,858	37,958
Dividend (%)	45	60	20	75	175	40	40	I	20	60	I
Dividend including dividend Tax	338	458	181	677	1,580	723	723	I	300	006	5,879
Dividend per Share of ₹5/- each Equity (₹)	2	ω	7	3.75	8.75	2	5	I	1	ю	I
Earning per Share (₹)	24	27	7	16	37	18	19	(11)	16	30	I
Cash Earning Per Share (₹)	36	40	14	26	45	22	23	(15)	24	36	I

Note

Thcrease from ₹750.00 lacs to ₹1500.00 lacs during the year 2017-18 is due to allotment of Bonus Shares in the ratio of 1 : 1

# **Board of Directors**



Abhay V. Udeshi Chairman & Whole-time Director



Subhash V. Udeshi Whole-time Director



Deepak V. Bhimani\*\* Independent Director



Annual Report 2021-2022

12



Varun A. Udeshi Whole-time Director



Vijay Kumar Bhandari Independent Director



Pankaj Mehta\*\*\* Independent Director



Hemant V. Udeshi Managing Director



Sanjay J. Mariwala\* Independent Director



Mukesh C. Khagram Independent Director



Vikram V. Udeshi Chief Financial Officer

# Corporate Information

#### **BOARD OF DIRECTORS**

Abhay V. Udeshi Chairman & Whole-time Director

Hemant V. Udeshi Managing Director

Subhash V. Udeshi Whole-time Director

Varun A. Udeshi Whole-time Director

Sanjay J. Mariwala Independent Director (appointed w.e.f. 30.06.2021)

Deepak V. Bhimani Independent Director (ceased w.e.f. 30.05.2022)

Vijay Kumar Bhandari Independent Director

Mukesh C. Khagram Independent Director

Sucheta N. Shah Independent Director

Pankaj M. Mehta Independent Director (appointed w.e.f. 30.05.2022)

CHIEF FINANCIAL OFF Vikram V. Udeshi

COMPANY SECRETARY & Compliance Officer Dinesh M. Kapadia

#### BANKERS

Central Bank of India State Bank of India Punjab National Bank (On merger of Oriental Bank of Comr Kotak Mahindra Bank L DBS Bank Ltd. HDFC Bank Ltd.

STATUTORY AUDITOR M/s. Vatsaraj & Co.

Chartered Accountants

**INTERNAL AUDITOR** M/s. T. P. Ostwal & Asso Chartered Accountants

**ADVOCATES & SOLICI** 

M/s J. Sagar Associates M/s PDS Legal

Day, Date & Time of 30<sup>th</sup> AGM

Saturday, August 27, 2022 at 11.00 a.m. (IST) through Video Conference / Other Audio Visual Means.

#### Composition of the Board as on March 31, 2022

9 Directors on the Board of the Company

5 Independent Directors on the Board of the Company

4 Executive Directors on the Board of the Company

FICER Y	REGISTERED OFFICE 701, Tower "A", Peninsula Business Park, Senapati Bapat Marg, Lower Parel (West), Mumbai 400 013. Website: www.jayantagro.com CIN: L24100MH1992PLC066691 Tel.: +91 022 40271300
	WORKS Plot Nos. 601,602, 624-627 & 603, Behind G.A.C.L., Ranoli PO:- Petrochemicals Dist. Vadodara 391 346. Gujarat.
merce) Limited	ISCPL Division. Plot No. 296 – 300, Near GIPCL & Hettich, Dhanora, PO :- Petrochemicals, Dist. Vadodara, 391 346, Gujarat
<b>}</b> :s	REGISTRAR & SHARE TRANSFER AGENT M/s. Link Intime India Pvt. Ltd. C-101, 247 Park, L.B.S. Marg, Vikhroli (West), Mumbai 400 083.
soci ates LLP ts ITORS	Tel: +91 22 49186000 Fax: +91 22 49186060 E-mail: rnt.helpdesk@linkintime.co.in

Women Independent Director on the Board of the Company

CORPORATE OVERVIEW

## NOTICE

Notice is hereby given that the Thirtieth (30th) Annual General Meeting ("AGM") of JAYANT AGRO-ORGANICS LIMITED ("the Company") will be held on Saturday, August 27, 2022, at 11:00 A.M. (IST) through Video Conference ("VC") / Other Audio Visual Means ("OAVM"), to transact the following business:

#### ORDINARY BUSINESS:

- 1. To receive, consider and adopt:
  - a) The Audited Standalone Financial Statements of the Company for the financial year ended March 31, 2022 along with the notes forming part thereof and the Report of the Board of Directors and Auditors thereon; and
  - b) The Audited Consolidated Financial Statements of the Company for the financial year ended March 31, 2022 along with the notes forming part thereof and the Report of the Auditors thereon.
- 2. To declare Dividend on Equity Shares for the financial year ended March 31, 2022
- To appoint Director, Mr. Abhay V. Udeshi (DIN:00355598) who retires by rotation and being eligible, offers himself for re-appointment.
- 4. To approve the appointment of the Statutory Auditor of the Company

To consider and if thought fit, to pass the following Resolution as an **Ordinary Resolution:** 

"RESOLVED THAT pursuant to the provisions of Sections 139, 142 and other applicable provisions, if any, of the Companies Act, 2013, and the Companies (Audit and Auditors) Rules, 2014 (including any statutory modification(s) or re-enactment thereof, for the time being in force) and pursuant to the recommendation of the Audit Committee, M/s. T. P. Ostwal & Associates LLP Chartered Accountants (Firm's Registration no. 124444W/W100150) be and are hereby appointed as the Statutory Auditors of the Company in place of M/s Vatsaraj & Co, Chartered Accountants, the retiring Auditors for a term of five years commencing from the conclusion of this Annual General Meeting till the conclusion of Thirty Fifth (35th )Annual General Meeting of the Company to be held in the year 2027 to examine and audit the accounts of the Company at such remuneration as may be decided by the Board of Directors in consultation with the Statutory Auditors of the Company."

#### SPECIAL BUSINESS:

5. To Approve the appointment of Mr. Pankaj M. Mehta (DIN No: 0009579581) as Independent Director of the Company To consider and if thought fit, to pass the following Resolution as a Special Resolution: "RESOLVED THAT pursuant to the provisions of Section 149, 150, 152 of Companies Act, 2013 ('the Act') read with schedule IV and Section 161(1) read with Companies (Appointment and Qualification of Directors) Rules, 2014, Companies (Creation and Maintenance of databank of Independent Directors) Rules, 2019, Regulation 16(1)(b), Regulation 25 of SEBI (Listing Obligations and Disclosure Requirements) Regulations, 2015 [SEBI Listing Regulations/ SEBI (LODR)], Articles of Association of the Company and other applicable provisions, sections, rules of the Act, SEBI Listing Regulations (including any statutory modifications or re-enactment thereof for the time being in force), on recommendation of Nomination & Remuneration Committee and pursuant to the approval of the Board of Directors on May 30 , 2022, Mr. Pankaj M. Mehta was appointed as an Additional Director (Non-Executive & Independent) on the Board of the Company w.e.f. May 30, 2022 to hold office till the conclusion of the ensuing Annual General Meeting and that in respect of whom the Company has received a notice in writing under Section 160 of the Act from a member proposing his candidature for the office of Director, the consent of the members of the Company be and is hereby accorded to approve the appointment of Mr. Pankaj M. Mehta as an Independent Director, not liable to retire by rotation and to hold office for a term of five consecutive years commencing from May 30, 2022 upto May 29, 2027."

"RESOLVED FURTHER THAT the Board of Directors, the Chief Financial Officer, the Company Secretary be and are hereby severally authorised to take such steps and to do all such acts, deeds, matters and things as may be considered necessary, proper and expedient or incidental for giving effect to the said resolution."

6. To Approve Material Related Party Transaction between the Company and Ihsedu Agrochem Private Limited To consider and if thought fit, to pass, the following resolution as an Ordinary Resolution:

"RESOLVED THAT pursuant to the provisions of Regulations 2(1)(zc), 23(4) and other applicable Regulations, if any, of the Securities and Exchange Board of India (Listing Obligations and Disclosure Requirements) Regulations, 2015 ('SEBI Listing Regulations'), as amended from time to time, Section 2(76) and other applicable provisions of the Companies Act. 2013 ('the Act') read with the Rules framed thereunder [including any statutory modification(s) or reenactment(s) thereof for the time being in force] and other applicable laws / statutory provisions, if any, the Company's Policy on Related Party Transactions as well as subject to such approval(s), consent(s) and/or permission(s), as may be required and based on the recommendation of the Audit Committee, consent of the Members of the Company be and is hereby accorded to the Board of Directors of the Company (hereinafter referred to as the 'Board', which

# NOTICE (contd..)

term shall be deemed to include the Audit Committee or any other Committee constituted / empowered / to be constituted by the Board from time to time to exercise its powers conferred by this Resolution) to the Material Related Party Transaction(s) / Contract(s) / Arrangement(s) /Agreement(s) entered into / proposed to be entered into (whether by way of an individual transaction or transactions taken together or a series of transactions or otherwise), as mentioned in detail in the Explanatory Statement annexed herewith, between the Company and Ihsedu Agrochem Private Limited (IAPL), a material subsidiary of the Company and bening a 'Related Party' of the Company, on such terms and conditions as may be mutually agreed between the Company and IAPL, for an aggregate value not exceeding ₹1,500 Crores (Rupees One Thousand Five Hundred Crores) during the financial year 2022-23, and that such transaction(s) / contract(s) / arrangement(s) / agreement(s) are being carried out at an arm's length pricing basis and in the ordinary course of business.

"RESOLVED FURTHER THAT the Board be and is hereby authorized to do and perform all such acts, deeds, matters and things, as may be necessary, including but not limited to, finalizing the terms and conditions, methods and modes in respect of executing necessary documents, including contract(s) / arrangement(s) / agreement(s) and other ancillary documents; seeking necessary approvals from the authorities; settling all such issues, questions, difficulties or doubts whatsoever that may arise and to take all such decisions from powers herein conferred; and delegate all or any of the powers herein conferred to any Director, Chief Financial Officer, Company Secretary or any other Officer / Authorised Representative of the Company, without being required to seek further consent from the Members and that the Members shall be deemed to have accorded their consent thereto expressly by the authority of this Resolution.

**RESOLVED FURTHER THAT** all actions taken by the Board in connection with any matter referred to or contemplated in this Resolution, be and is hereby approved, ratified and confirmed in all respect."

#### 7. To ratify the remuneration of Cost Auditor for the Financial Year 2022-2023

To consider and if thought fit, to pass the following Resolution as an **Ordinary Resolution**:

"RESOLVED THAT pursuant to the provisions of section 148 and other applicable provisions of the Companies Act, 2013 and Companies (Audit & Auditors) Rules, 2014, including any statutory amendment(s) or modification(s) thereto or enactment or substitution thereof for the time being in force, the aggregate remuneration of ₹2.75 lakhs (Rupees Two Lakhs & Seventy five Thousand only) plus applicable taxes and reimbursement of actual travel and out-of-pocket expenses for the financial year ending March 31, 2023, on recommendation of Audit Committee and as approved by the Board of Directors of the Company, to be paid to M/s. Kishore Bhatia & Associates, Cost Accountants (FRN 00294), for conducting audit of the Cost Accounts relating to the organics and speciality chemical products manufactured by the Company for the financial year 2022-2023 be and is hereby ratified and confirmed by the members."

"RESOLVED FURTHER THAT the Board of Directors, the Chief Financial Officer, the Company Secretary be and are hereby severally authorised to take such steps and to do all such acts, deeds, matters and things as may be considered necessary, proper and expedient or incidental for giving effect to the said resolution."

# 8. To Approve the Reduction in share pursuant to the scheme of merger by absorption between the Company and Jayant Finvest Limited.

To consider and if thought fit, to pass the following Resolution as a **Special Resolution**:

"RESOLVED THAT in accordance with the provisions of Section 66 and other applicable provisions, if any, of the Companies Act, 2013 and Articles of Association of the Company and pursuant to Scheme of Merger by Absorption between the Jayant Finvest Limited and Company under sections 230 & 232 of Companies Act, 2013 and subject to confirmation/approval by the National Company Law Tribunal (NCLT) and consequent upon becoming the said scheme effective, the consent of the members be and is hereby accorded to the Company to reduce Issued, Subscribed and Paid-Up Share Capital by cancelling 1,81,64,000 Equity Shares of ₹5/- each from present Subscribed and Paid-Up Share Capital of 3,00,00,000 Equity Shares of ₹5/- each.

"RESOLVED FURTHER THAT the Board of Directors of the Company be and are hereby authorized to make such modifications in the foregoing as may be directed by Hon'ble NCLT, Mumbai Bench and/or other applicable authorities, as required, in their discretion, consider necessary, expedient or desirable in the best interest of the Company and to do all such acts, deeds, matters and things to give effect to this resolution and to settle any question or difficulty that may arise in this regard thereto."

> By Order of the Board of Directors For Jayant Agro-Organics Limited

> > Dinesh M. Kapadia

Place: MumbaiCompany Secretary & Compliance OfficerDate: May 30, 2022(Membership No.: F2758)

Registered Office: 701, Tower 'A', Peninsula Business Park, Senapati Bapat Marg, Lower Parel (West), Mumbai – 400 013. CIN: L24100MH1992PLC066691 Tel: +91 22 4027 1300 Fax: +91 22 4027 1399 Website: www.jayantagro.com E-mail: Investors@jayantagro.com STATUTORY REPORTS

## NOTES:

 In view of the COVID-19 situation, the Government of India, Ministry of Corporate Affairs (MCA) allowed conducting Annual General Meeting ("AGM") through Video Conferencing ("VC") or Other Audio Visual Means ("OAVM") without the physical presence of the members vide MCA Circular No. 20/2020 dated May 05, 2020 read with Circular No. 14/2020 dated April 08, 2020, Circular No.17/2020 dated April 13, 2020, Circular No. 2/2021 dated January 13, 2021 and Circular No 2/2022 dated May 05, 2022(collectively referred to as 'MCA Circulars'), prescribing the procedures and manner of conducting the AGM through VC / OAVM. The said circular allowed conducting of general meeting through VC/OAVM till December 31, 2022.

In compliance with the provisions of the Companies Act, 2013 ('the Act'), the SEBI (Listing Obligations and Disclosure Requirements) Regulations, 2015 ('SEBI Listing Regulations or SEBI (LODR)') and MCA Circulars, the 30th AGM of the Company is being held through VC/OAVM on Saturday, August 27, 2022 at 11:00 a.m. IST. The deemed venue for the AGM will be the Registered Office of the Company at 701, Tower 'A' Peninsula Business Park, Senapati Bapat Marg, Lower Parel (W) Mumbai - 400013.

- The Explanatory Statement pursuant to Section 102 of the Act, which sets out details relating to Special Business at the meeting, is annexed hereto. Additionally, pursuant to the requirements of SEBI (LODR) and Secretarial Standard -2 ("SS-2") the information about the person seeking appointment/re-appointment as Directors under item nos. 3 & 5 are given in the Annexure to the Notice.
- 3. Pursuant to the provisions of the Act, a Member entitled to attend and vote at the AGM is entitled to appoint a proxy to attend and vote on his/her behalf and the proxy need not be a Member of the Company. Since this AGM is being held pursuant to the MCA Circulars through VC / OAVM, physical attendance of Members has been dispensed with. Accordingly, the facility for appointment of proxies by the Members will not be available for the AGM and hence the Proxy Form and Attendance Slip does not form part of the Notice & Explanatory Statement. Since the AGM will be held through VC / OAVM, the Route Map is not annexed in this Notice.
- 4. Members are requested to participate on first come first serve basis, as participation through video conferencing is limited and will be closed on expiry of 15 minutes from the schedule time of the AGM. However, the participation of members holding 2% or more shares of the Company, Promoters, Institutional Investors, Directors, Key Managerial Personnel, the Chairpersons of various Committees of the Company, Auditors etc. is not restricted on first come first serve basis. Members can login and join 15 minutes prior to the schedule time of meeting and window for joining shall be kept open till the expiry of 15 minutes after the schedule time. Participation is made available for 1000 members on first come first serve basis.

- 5. Members attending the AGM through VC/OAVM shall be counted for the purpose of reckoning the quorum under Section 103 of the Act.
- 6. The Register of Members and Share Transfer Books of the Company will remain closed from Saturday, July 23, 2022 to Thursday, July 28, 2021 (both days inclusive) in connection with the 30th AGM and for the purpose of payment of dividend, if approved by the members.
- 7. Members may note that the Income Tax Act, 1961, as amended by the Finance Act, 2020, mandated that dividends paid or distributed by a Company after April 1, 2020 shall be taxable in the hands of the Members. The Company shall therefore be required to deduct Tax at Source (TDS) at the time of dividend payment. In view of the same, the Company has sent individual communications to the shareholders to submit documents in accordance with the provisions of the Income Tax Act, 1961, in order to determine the appropriate tax rate at which tax has to be deducted at source / withholding tax rate applicable. Members are also requested to ensure that their PAN and Bank details are registered with the RTA for the purpose of dividend
- 8. The dividend, if declared, at the AGM, will be paid within 30 days, subject to deduction of tax at source to those persons or their mandates:
  - (a) Whose names appear as Beneficial Owners as at the end of the business hours on Friday, July 22, 2022 in the list of Beneficial Owners to be furnished by the National Securities Depository Limited and Central Depository Services (India) Limited in respect of the shares held in electronic form, and
  - (b) Whose names appear as Members in the Register of Members of the Company after giving effect to valid share transfers in physical form lodged with the RTA on or before record date.
- 9. Payment of dividend shall be made through electronic mode to the Members who have updated their bank account details. Dividend warrants / demand drafts will be despatched to the registered address of the Members who have not updated their bank account details.

Members holding shares in physical form may note that if their bank account, KYC and other requisite details are not updated with Link Intime India Private Limited by April 1, 2023, their folios shall be frozen and dealt with in accordance with SEBI Circular No. SEBI/ HO/MIRSD/ MIRSD\_RTAMB/P/CIR/2021/655 dated November 3, 2021.

10. The Statutory Registers and all other documents referred to in the Notice & Explanatory Statement will be available for inspection in electronic mode. Members can inspect the same by sending an email to <u>investors@jayantagro.com</u>.

# NOTES: (contd..)

- 11. In compliance with the MCA Circulars and SEBI Circular dated May 13, 2022, the Notice of 30th AGM and Annual Report 2021-22 is only being sent in electronic mode to Members whose e-mail address is registered with the Company, its RTA or the Depository Participants. Members may note that the Notice and Annual Report for FY 2021-22 will also be available on the Company's website <u>www.</u> <u>jayantagro.com</u>, websites of the Stock Exchanges i.e. BSE Limited and National Stock Exchange of India Limited at <u>www.bseindia.com</u> and <u>www.nseindia.com</u> respectively, and also on the website of Link Intime at <u>https://instavote. linkintime.co.in/</u>.
- 12. As required under the provisions of the Act, Members (Physical / Demat) who have not registered their email address are requested to register the same at website of Link Intime viz. <u>https://linkintime.co.in/EmailReg/Email\_ Register.html</u>.
- 13. Pursuant to the provisions of Section 108 of the Act read with Rule 20 of The Companies (Management and Administration) Rules, 2014 (as amended) and Regulation 44 of SEBI (LODR), as amended and MCA Circulars the Company is providing facility of remote e-voting to its Members in respect of the business to be transacted at the 30<sup>th</sup> AGM. For this purpose, the company has engaged the services of Link Intime India Private Limited for providing e-voting facility to the Members. The facility of casting votes by a member using remote e-voting as well as the e-voting system during the AGM will be provided by Link Intime. Details of the e-voting process and other relevant details forms part of this Notice.
- 14. Members may please note that SEBI vide its Circular No. SEBI/HO/MIRSD/MIRSD\_RTAMB/P/CIR/2022/8 dated January 25, 2022 has mandated the listed companies to issue securities in dematerialized form only while processing service requests, viz., Issue of duplicate securities certificate; claim from unclaimed suspense account; renewal/ exchange of securities certificate; endorsement; sub-division/splitting of securities certificate; consolidation of securities certificates/folios; transmission and transposition. Accordingly, Members are requested to make service requests by submitting a duly filled and signed Form ISR-4. The said form can be downloaded from the website of the RTA at https://web.linkintime.co.in/KYCdownloads.html. It may be noted that any service request can be processed only after the folio is KYC Compliant.
- 15. SEBI vide its notification dated January 24, 2022 has amended Regulation 40 of the SEBI Listing Regulations and has mandated that all requests for transfer of securities including transmission and transposition requests shall be processed only in dematerialised form. In view of this and to eliminate all risks associated with physical shares and for ease of portfolio management, Members holding shares in physical form are requested to consider converting their holding to dematerialized form.

- 16. Members holding shares in single name are advised to avail the facility of nomination in respect of shares held by them pursuant to the provisions of Section 72 of the Act. Members holding shares in physical form desiring to avail this facility may send their nomination in the prescribed Form No. SH-13 duly filled in to RTA of the Company. Members holding shares in electronic mode may contact their respective Depository Participants for availing the said facility.
- 17. Members are requested to intimate changes, if any, pertaining to their name, postal address, email address, telephone/ mobile numbers, Permanent Account Number (PAN), mandates, nominations, power of attorney, bank details such as, name of the bank and branch details, bank account number, MICR code, IFSC code, etc., to their Depository Participants in case the shares are held by them in electronic form and to Company's RTA i.e. Link Intime in case the shares are held by them in physical form.
- 18. Pursuant to the provisions of section 124(6) of the Act and Investor Education and Protection Fund Authority ("IEPF") (Accounting, Audit, Transfer and Refund) Rules, 2016, the details of unpaid and unclaimed dividends lying with the Company as on March 31, 2022 are uploaded on the website of the Company viz. <u>www.jayantagro.</u> <u>com</u>. Details of unpaid and unclaimed dividends upto March 31, 2022 are also uploaded on the website of the Company viz. <u>www.jayantagro.com</u> as well as on the website of the Ministry of Corporate Affairs viz. <u>www. iepf.gov.in</u>. The concerned members are required to verify the details of their claims, if any, from the said websites and lodge their claims with the Company's RTA before the same is due for transfer to the IEPF.
- 19. In Accordance with the Investor Education and Protection Fund (IEPF) Authority (Accounting, Audit, Transfer and Refund) Rules, 2016, during the year under review, the Company had transferred 1,949 equity shares of face value of ₹ 5/- each fully paid up to Investor Education and Protection Fund Account in respect of which dividend remained unclaimed/ unpaid for a period of seven consecutive years.
- 20. Pursuant to the provisions of Section 124(6) of the Companies Act, 2013 read with the IEPF Authority (Accounting, Audit, Transfer and Refund) Rules, 2016 which came into force from September 7, 2016 (including any amendment thereto or re-enactment thereof for the time being in force), all equity shares in respect of which dividend has not been claimed by the Member for seven consecutive years or more are required to be transferred to the IEPF Authority, a Fund constituted by the Government of India under Section 125 of the Companies Act, 2013. The Company has communicated individually to the concerned Members to claim their unclaimed dividend amount and that failure to claim the same would lead to their equity shares / unclaimed dividend being transferred to the IEPF Authority without any further notice. The Members, whose

# **NOTES:** (contd..)

unclaimed dividends/shares have been transferred to IEPF, may claim the same by making an online application to the IEPF Authority in web Form No. IEPF-5 available on www. iepf.gov.in.

- 21. The Board of Directors has appointed Mr. V. V. Chakradeo, Practicing Company Secretary (Membership No. FCS 3382) as the Scrutinizer to scrutinize the voting during the AGM and remote e-voting process in a fair and transparent manner. The results of the electronic voting shall be declared to the Stock Exchanges, within two working days of conclusion of AGM pursuant to Regulation 44 of SEBI (LODR). The results declared along with the Scrutinizer's Report shall be placed on the Company's website www. jayantagro.com and communicate to the BSE Limited (BSE), and National Stock Exchange of India Limited (NSE) where the shares of the Company are listed.
- 22. Subject to receipt of requisite number of votes, the Resolutions proposed in the Notice shall be deemed to be passed on the date of the Meeting, that is, Saturday, August 27,2022
- 23. Instructions for e-voting and joining the AGM are as follows:

#### A) VOTING THROUGH ELECTRONIC MEANS

i. In compliance with the provisions of Section 108 of the Act, read with Rule 20 of the Companies (Management and Administration) Rules, 2014, as amended from time to time, and Regulation 44 of the SEBI (LODR), the Members are provided with the facility to cast their vote electronically, through the e-voting services provided by Link Intime India Private Limited for all resolutions set forth in this Notice.

- ii. The remote e-voting period commences from wednesday, August 24, 2022 at 9:00 am (IST) and ends on Friday, August 26, 2022 at 5:00 pm (IST). During this period, Members holding shares either in physical form or in dematerialized form, as on Friday, August 19, 2022 i.e. cut-off date, may cast their vote electronically. The e-voting module shall be disabled for voting thereafter. Those Members, who will be present in the AGM through VC / OAVM facility and have not cast their vote on the Resolutions through remote e-voting and are otherwise not barred from doing so, shall be eligible to vote through e-voting system during the AGM.
- iii. The voting rights of Members shall be in proportion to their shares in the paid-up equity share capital of the Company as on the cut-off date.
- iv. A person who is not a Member as on the cut-off date i.e. Friday, July 22, 2022 should treat the Notice of 30<sup>th</sup> AGM for information purpose only.
- v. As per circular of SEBI on E-Voting Facility provided by Listed Entities, dated December 9, 2020, all "individual shareholders holding shares of the Company in demat mode" can cast their vote, by way of a single login credential, through their demat accounts / websites of Depositories / Depository Participants. The procedure to login and access remote e-voting, as devised by the Depositories/ Depository Participants is as follows:

# NOTES: (contd..)

A. Remote e-Voting Instructions for shareholders:

As per the SEBI circular dated December 9, 2020, individual shareholders holding securities in demat mode can register directly with the depository or will have the option of accessing various ESP portals directly from their demat accounts.

#### Login method for Individual shareholders holding securities in demat mode is given below:

Type of	Login Method
Shareholder	
Individual Shareholders holding securities in demat mode with NSDL	<ol> <li>Existing IDeAS user can visit the e-Services website of NSDL viz. https://eservices.nsdl. com either on a personal computer or on a mobile. On the e-Services home page click on the "Beneficial Owner" icon under "Login"" which is available under 'IDeAS' section, this will prompt you to enter your existing User ID and Password. After successful authentication, you will be able to see e-Voting services under Value added services. Click on "Access to e-Voting" under e-Voting services and you will be able to see e- Voting page. Click on company name or e-Voting service provider name i.e. LINK INTIME and you will be re-directed to "InstaVote" website for casting your vote during the remote e-Voting period.</li> </ol>
	2.If you are not registered for IDeAS e-Services, option to register is available at https://eservices.nsdl.com Select "Register Online for IDe AS Portal" or click at <u>https://eservices.nsdl.com/SecureWeb/</u> IdeasDirectReg.jsp
	3. Visit the e-Voting website of NSDL. Open web browser by typing the following URL: https://eservices.nsdl.com either on a personal computer or on a mobile. Once the home page of e-Voting system is launched, click on the icon "Login" which is available under 'Shareholder/Member' section. A new screen will open. You will have to enter your User ID (i.e. your sixteen-digit demat account number hold with NSDL), Password/OTP and a Verification Code as shown on the screen. After successful authentication, you will be redirected to NSDL Depository site wherein you can see e-Voting page. Click on company name or e-Voting service provider name i.e. LINK INTIME and you will be redirected to "InstaVote" website for casting your vote during the remote e-Voting period.

Type of	Login Method (contd)
Shareholder Individual Shareholders holding securities in demat mode with CDSL	1. Existing users who have opted for Easi / Easiest, can login through their user id and password. Option will be made available to reach e-Voting page without any further authentication. The URL for users to login to Easi / Easiest are https://web.cdslindia. com/myeasi/home/login or www.cdslindia. com and click on New System Myeasi.
	2. After successful login of Easi/Easiest the user will be able to see the E Voting Menu. The Menu will have links of e-Voting service provider i.e. LINKINTIME. Click on LINKINTIME and you will be redirected to "InstaVote" website for casting your vote during the remote e-Voting period.
	3. If the user is not registered for Easi/Easiest, option to register is available at https:// web.cdslindia.com/myeasi/Registration/ EasiRegistration
	4. Alternatively, the user can directly access e-Voting page by providing demat account number and PAN No. from a link in www. cdslindia.com home page. The system will authenticate the user by sending OTP on registered Mobile & Email as recorded in the demat Account. After successful authentication, user will be provided links for the respective ESP i.e. LINK INTIME. Click on LINK INTIME and you will be redirected to "InstaVote" website for casting your vote during the remote e-Voting period.
Individual Shareholders (holding securities in demat mode) login through their depository participants	You can also login using the login credentials of your demat account through your Depository Participant registered with NSDL/ CDSL for e-Voting facility. Upon logging in, you will be able to see e-Voting option. Click on e-Voting option, you will be redirected to NSDL/CDSL Depository site after successful authentication, wherein you can see e-Voting feature. Click on company name or e-Voting service provider name i.e. LINK INTIME and you will be redirected to "InstaVote" website for casting your vote during the remote e-Voting period.

# NOTES: (contd..)

Login method for Individual shareholders holding securities in physical form is given below:

-	n is given below:
Individual Shareholders	1. Open the internet browser and l aunch the URL: https://instavote.linkintime.co.in
of the company, holding	2. Click on <b>"Sign Up"</b> under <b>'SHARE HOLDER'</b> tab and register with your following details: -
shares in physical form as on the	A. <b>User ID:</b> Shareholders holding shares in <b>physical form shall provide</b> Event No + Folio Number registered with the Company.
cut-off date for e- voting may register for e-Voting facility of Link Intime:	<b>B.PAN:</b> Enter your 10-digit Permanent Account Number (PAN) (Shareholders who have not updated their PAN with the Depository Participant (DP)/ Company shall use the sequence number provided to you, if applicable.
	C.DOB/DOI: Enter the Date of Birth (DOB) / Date of Incorporation (DOI) (As recorded with your DP / Company - in DD/MM/YYYY format)
	D.Bank Account Number: Enter your Bank Account Number (last four digits), as recorded with your DP/Company.
	*Shareholders/ members holding shares in <b>physical form</b> but have not recorded 'C' and 'D', shall provide their Folio number in 'D' above
	Set the password of your choice (The password should contain minimum 8 characters, at least one special Character (@!#\$&*), at least one numeral, at least one alphabet and at least one capital letter). Click "confirm" (Your password is now generated).
	3. Click on 'Login' under <b>'SHARE HOLDER'</b> tab.
	<ol> <li>Enter your User ID, Password and Image Verification (CAPTCHA) Code and click on 'Submit'.</li> </ol>
Cast your vo	ote electronically:
	ccessful login, you will be able to see the ion for e-voting. Select <b>'View'</b> icon.
2. E-voting	page will appear.
	- Developing developing the set of sectors where here

 Refer the Resolution description and cast your vote by selecting your desired option 'Favour / Against' (If you wish to view the entire Resolution details, click on the 'View Resolution' file link).  After selecting the desired option i.e. Favour / Against, click on 'Submit'. Aconfirmation box will be displayed. If you wish to confirm your vote, click on 'Yes', else to change your vote, click on 'No' and accordingly modify your vote.

#### Guidelines for Institutional shareholders:

Institutional shareholders (i.e. other than Individuals, HUF, NRI etc.) and Custodians are required to log on the e-voting system at <u>https://instavote.linkintime.co.in</u> and register themselves as 'Custodian / Mutual Fund / Corporate Body'. They are also required to upload a scanned certified true copy of the board resolution /authority letter/power of attorney etc. together with attested specimen signature of the duly authorised representative(s) in PDF format in the 'Custodian / Mutual Fund / Corporate Body' login for the Scrutinizer to verify the same.

Helpdesk for Individual Shareholders holding securities in physical mode/ Institutional shareholders:

Shareholders facing any technical issue in login may contact Link Intime INSTAVOTE helpdesk by sending a request at <u>enotices@linkintime.co.in</u> or contact on: - Tel: 022 – 4918 6000.

# Helpdesk for Individual Shareholders holding securities in demat mode:

Individual Shareholders holding securities in demat mode may contact the respective helpdesk for any technical issues related to login through Depository i.e. NSDL and CDSL.

Login type	Helpdesk details
Individual Shareholders holding securities in demat mode with NSDL	Members facing any technical issue in login can contact NSDL helpdesk by sending a request at evoting@nsdl.co.in or call at toll free no.: 1800 1020 990 and 1800 22 44 30
Individual Shareholders holding securities in demat mode with CDSL	Members facing any technical issue in login can contact CDSL helpdesk by sending a request at helpdesk.evoting@ cdslindia.com or contact at 022- 23058738 or 22-23058542-43.

# NOTES: (contd..)

Login type	Helpdesk details
Individual Shareholders holding securities in Physical mode has forgotten the	If an Individual Shareholders holding securities in Physical mode has forgotten the USER ID [Login ID] or Password or both then the shareholder can use the "Forgot Password" option available on the e-Voting website of Link Intime: <u>https://instavote.linkintime.co.in</u> • Click on'Login' under 'SHARE
password:	<ul> <li>Click on Login under SHARE HOLDER' tab and further Click 'forgot password?'</li> <li>Enter User ID, select Mode and Enter Image Verification code(CAPTCHA). Click on "SUBMIT".</li> </ul>
	In case shareholders is having valid email address, Password will be sent to his / her registered e-mail address. Shareholders can set the password of his/her choice by providing the information about the particulars of the Security Question and Answer, PAN, DOB/DOI, Bank Account Number (last four digits) etc. as mentioned above. The password should contain minimum 8 characters, at least one special character (@!#\$&*), at least one numeral, at least one alphabet and at least one capital letter.
	<u>User ID for Shareholders holding shares</u> in Physical Form (i.e. Share Certificate): Your User ID is Event No + Folio
Individual Shareholders holding securities in demat mode with NSDL/	Number registered with the Company Shareholders who are unable to retrieve User ID/ Password are advised to use Forget User ID and Forget Password option available at abovementioned depository/ depository participants website.
CDSL has forgotten the password:	<ul> <li>It is strongly recommended not to share your password with any other person and take utmost care to keep your password confidential.</li> <li>For shareholders/ members holding shares in physical form, the details can be used only for voting on the resolutions contained in this Notice.</li> <li>During the voting period, shareholders/ members can loginn any number of time till they have voted on the resolution(s) for a particular "Event".</li> </ul>

1. PROCESS AND MANNER FOR ATTENDING THE ANNUAL GENERAL MEETING THROUGH INSTAMEET:

- 1. Open the internet browser and launch the URL: <u>https://</u> instameet.linkintime.co.in
  - Select the **"Company"** and **'Event Date'** and register with your following details:
    - A. Demat Account No. or Folio No: Enter your 16 digit Demat Account No. or Folio No
      - Shareholders/ members holding shares in CDSL demat account shall provide 16 Digit Beneficiary ID

- Shareholders/ members holding shares in NSDL demat account shall provide 8 Character DP ID followed by 8 Digit Client ID
- Shareholders/ members holding shares in **physical form shall provide** Folio Number registered with the Company
- B. PAN: Enter your 10-digit Permanent Account Number (PAN) (Members who have not updated their PAN with the Depository Participant (DP)/ Company shall use the sequence number provided to you, if applicable.
- C. Mobile No.: Enter your mobile number.
- D. Email ID: Enter your email id, as recorded with your DP/Company.
  - Click "Go to Meeting" (You are now registered for InstaMeet and your attendance is marked for the meeting).

#### 2. INSTRUCTIONS FOR SHAREHOLDERS/ MEMBERS TO SPEAK DURING THE ANNUAL GENERAL MEETING THROUGH INSTAMEET:

- Shareholders who would like to speak during the meeting must register their request mentioning their name, demat account number/folio number, email id, mobile number with the Company at <u>investors@</u> jayantagro.com on or before Friday August 19, 2022.
- 2. Shareholders will get confirmation on first cum first basis depending upon the provision made by the client.
- 3. Shareholders will receive "speaking serial number" once they mark attendance for the meeting.
- 4. Other shareholder may ask questions to the panellist, via active chat-board during the meeting.
- 5. Please remember speaking serial number and start your conversation with panellist by switching on video mode and audio of your device.

Shareholders are requested to speak only when moderator of the meeting/management will announce the name and serial number for speaking.

#### 3. INSTRUCTIONS FOR SHAREHOLDERS/MEMBERS TO VOTE DURING THE ANNUAL GENERAL MEETING THROUGH INSTAMEET:

Once the electronic voting is activated by the scrutinizer/ moderator during the meeting, shareholders/ members who have not exercised their vote through the remote e-voting can cast the vote as under:

- 1. On the Shareholders VC page, click on the link for e-Voting "Cast your vote"
- Enter your 16 digit Demat Account No. / Folio No. and OTP (received on the registered mobile number/ registered email Id) received during registration for InstaMEET and click on 'Submit'.
- After successful login, you will see "Resolution Description" and against the same the option "Favour/ Against" for voting.

# NOTES: (contd..)

- 4. Cast your vote by selecting appropriate option i.e. "Favour/Against" as desired. Enter the number of shares (which represents no. of votes) as on the cut-off date under 'Favour/Against'.
- 5. After selecting the appropriate option i.e. Favour/ Against as desired and you have decided to vote, click on "Save". A confirmation box will be displayed. If you wish to confirm your vote, click on "Confirm", else to change your vote, click on "Back" and accordingly modify your vote.
- 6. Once you confirm your vote on the resolution, you will not be allowed to modify or change your vote subsequently.

Note: Shareholders/ Members, who will be present in the Annual General Meeting through InstaMeet facility and have not casted their vote on the Resolutions through remote e-Voting and are otherwise not barred from doing so, shall be eligible to vote through e-Voting facility during the meeting. Shareholders/ Members who have voted through Remote e-Voting prior to the Annual General Meeting will be eligible to attend/ participate in the Annual General Meeting through InstaMeet. However, they will not be eligible to vote again during the meeting.

Shareholders/ Members are encouraged to join the Meeting through Tablets/ Laptops connected through broadband for better experience.

Shareholders/ Members are required to use Internet with a good speed (preferably 2 MBPS download stream) to avoid any disturbance during the meeting.

Please note that Shareholders/ Members connecting from Mobile Devices or Tablets or through Laptops connecting via Mobile Hotspot may experience Audio/Visual loss due to fluctuation in their network. It is therefore recommended to use stable Wi-FI or LAN connection to mitigate any kind of aforesaid glitches.

In case shareholders/members have any queries regarding login/e-voting, they may send an email to <u>instameet@</u><u>linkintime.co.in</u> or contact on: - Tel: 022-49186175.

#### Guidelines to attend the AGM proceedings of Link Intime India Pvt. Ltd.: InstaMEET

For a smooth experience of viewing the AGM proceedings of Link Intime India Pvt. Ltd. InstaMEET, shareholders/ members who are registered as speakers for the event are requested to download and install the Webex application in advance by following the instructions as under:

Please download and install the Webex application by clicking on the link <u>https://www.webex.com/downloads.</u> <u>html/</u>

٥г

a) If you do not want to download and install the Webex application, you may join the meeting by following the process mentioned as under:

Step 1 Enter your First Name, Last Name and Email ID and click on Join Now.

- 1 (A) If you have already installed the Webex application on your device, join the meeting by clicking on Join Now
- 1 (B) If Webex application is not installed, a new page will appear giving you an option to either Add Webex to chrome or <u>Run a temporary application</u>. Click on <u>Run a temporary application</u>, an exe file will be downloaded. Click on this exe file to run the application and join the meeting by clicking on Join Now

By Order of the Board of Directors For Jayant Agro-Organics Limited

#### Dinesh M. Kapadia

Place: MumbaiCompany Secretary & Compliance OfficerDate: May 30, 2022(Membership No.: F2758)

#### Registered Office:

701, Tower 'A', Peninsula Business Park, Senapati Bapat Marg, Lower Parel (West), Mumbai – 400 013. CIN: L24100MH1992PLC066691 Tel: +91 22 4027 1300 Fax: +91 22 4027 1399 Website: www.jayantagro.com E-mail: investors@jayantagro.com

# EXPLANATORY STATEMENT AS REQUIRED UNDER SECTION 102 OF THE COMPANIES ACT, 2013

The following explanatory statement sets out all material facts relating to Special Business of the accompanying Notice of the 30<sup>th</sup> Annual General Meeting ('AGM'). As an additional information, the Explanatory Statement also contains material facts pertaining to ordinary business mentioned at Item No. 4 of the said Notice.

#### Item No. 4

This Explanatory Statement is in terms of Regulation 36(5) of the Securities and Exchange Board of India (Listing Obligations and Disclosure Requirements) Regulations, 2015 ('SEBI Listing Regulations'), though statutorily not required in terms of Section 102 of the Act.

The Members at the 25th Annual General Meeting of the Company had appointed M/s. Vatsaraj & Co, Chartered Accountants (Firm's Registration no. 111327W) as the Statutory Auditors of the Company to hold office from the conclusion of that meeting till the conclusion of the 30th Annual General Meeting to be held for the financial year ended 2021-22. Accordingly, the term of existing Statutory Auditor will be complete at the conclusion of ensuing AGM.

After evaluating and considering various factors such as industry experience, competency of the audit team, efficiency in conduct of audit, independence, etc., the Board of Directors of the Company has, based on the recommendation of the Audit Committee, proposed the appointment of M/s. T.P. Ostwal & Associates LLP, Chartered Accountants (Firm Registration No. 124444W/ W100150) as the Statutory Auditors of the Company for term of consecutive five years commencing from the conclusion of 30th Annual General Meeting till conclusion of the 35th Annual General Meeting to be held in year 2027, at a remuneration as may be mutually agreed between the Board and the Statutory Auditors.

M/s. T.P. Ostwal & Associates LLP, Chartered Accountants (Firm Registration No. 124444W/ W100150), Mumbai have given their consent for appointment to act as Statutory Auditors and have confirmed that if appointed, their appointment will be in accordance with Section 139 read with Section 141 of the Companies Act, 2013.

M/s. Vatsaraj & Co was paid a fee of Rs. 22 Lakhs for the audit of standalone and consolidated financial statements of the Company for the financial year ended March 31, 2022 plus applicable taxes and out-of-pocket expenses. The audit fee proposed to be paid to the M/s. T.P. Ostwal & Associates LLP, Statutory Auditors during Financial Year 2022-23 is Rs. 27 lakhs plus and reimbursement of out-of-pocket expenses incurred for the purpose of audit and applicable taxes. The same may be reviewed and revised in consultation with them by the Board during the tenure to ensure that it is commensurate with the services to be rendered by them. The Board of Directors in consultation with the Audit Committee may alter and vary the terms and conditions of appointment, including remuneration, in such manner and to such extent as may be mutually agreed with the Statutory Auditors. Besides the audit services, the Company would also obtain certifications from the Statutory Auditors under various statutory regulations and certifications required by clients, banks, statutory authorities, audit related services and other permissible non-audit services as required from time to time, for which they will be remunerated separately on mutually agreed terms, as approved by the Board in consultation with the Audit Committee.

The Board, in consultation with the Audit Committee, may alter and vary the terms and conditions of appointment, including remuneration, in such manner and to such extent as may be mutually agreed with the Statutory Auditors.

None of the Directors, Key Managerial Personnel or their respective relatives are, in any way, concerned or interested, financially or otherwise, in the Resolution at Item No. 4 of the accompanying Notice.

Based on the recommendation of the Audit Committee, the Board recommends the Ordinary Resolution set forth at Item No.4 of the Notice for approval of the Members.

#### Item No. 5

On recommendation of Nomination & Remuneration Committee and pursuant to the approval of the Board of Directors on May 30, 2022, Mr. Pankaj M. Mehta (DIN: 0009579581) was appointed as Additional Director (Non-Executive, Independent) of the Company with effect from May 30, 2022 to hold office upto the conclusion of the ensuing AGM. In accordance with the provisions of Section 149 read with Schedule IV to the Act, appointment of Independent Directors requires approval of the members.

Further, in terms of provisions of Sections 149, 150, 152 read with Schedule IV and any other applicable provisions of the Act, Mr. Pankaj M. Mehta, being eligible for appointment as Independent Director. Nomination & Remuneration Committee vide resolution dated May 21, 2022 and Board of Directors vide resolution dated May 30, 2022 recommended for the approval of members, the appointment of Mr. Pankaj M Mehta (DIN: 0009579581) as Independent Director for a term of five (5) consecutive years commencing from the May 30, 2022 upto May 29, 2027.

Pursuant to Ministry of Corporate Affairs notification dated October 22, 2019, Mr. Pankaj M. Mehta (DIN: 0009579581) has successfully registered his name in the databank maintained by the Indian Institute of Corporate Affairs at Manesar (Haryana), in accordance with the requirements of law.

The Company has received from Mr. Pankaj M. Mehta (DIN: 0009579581) (i) a consent in writing to act as a Director pursuant to Rule 8 of the Companies (Appointment and Qualification of Directors) Rules, 2014, (ii) an intimation in Form DIR-8 pursuant to Rule 14 of the Companies (Appointment and Qualification of Directors) Rules, 2014, to the effect that she is not disqualified under the provisions of sub-section (2) of Section 164 of the Act and (iii) a declaration to the effect that he meets the criteria of Independence as provided in sub-section (6) of Section 149

# EXPLANATORY STATEMENT AS REQUIRED UNDER SECTION 102 OF THE COMPANIES ACT, 2013 (contd..)

of the Act and Regulation 16(1)(b) of Securities and Exchange Board of India (Listing Obligations and Disclosure Requirements) Regulations, 2015, as amended from time to time. Further, Mr. Pankaj M. Mehta (DIN: 0009579581) is not debarred from holding of office of Director pursuant to any Securities and Exchange Board of India Order or any other such authority.

In terms of Regulation 25(8) of the SEBI Listing Regulations, Mr. Pankaj M. Mehta has confirmed that he is not aware of any circumstance or situation which exists or may be reasonably anticipated that could impair or impact his ability to discharge his duties.

In the opinion of the Board, Mr. Mehta is a person of integrity, possesses relevant expertise / experience and fulfills the conditions specified in the Act and the SEBI Listing Regulations for appointment as an Independent Director and he is independent of the management. Electronic copy of letter for appointment issued to Mr. Pankaj Mehta is available for inspection.

Given his experience, the Board considers it desirable and in the interest of the Company to have Mr. Mehta on the Board of the Company and accordingly Nomination and Remuneration Committee and the Board recommends the appointment of Mr. Mehta as an Independent Director as proposed in the Resolution set out at Item No. 5 of the accompanying Notice for approval by the Members.

Except for Mr. Pankaj M. Mehta and his relatives, none of the other Directors, Key Managerial Personnel (KMP) or their relatives are in any way concerned or interested, financially or otherwise in the resolution set out at item No 5 of the Notice & Explanatory Statement.

#### Item No. 6

To ensure uninterrupted supply of raw material, the Company incorporated Ihsedu Agrochem Private Limited ("IAPL") as a backward integration company for extraction of oil out of castor seed.

Regulation 23 of the SEBI Listing Regulations, inter alia, states that effective from April 1, 2022, all Material Related Party Transactions ('RPT') shall require prior approval of the shareholders by means of an Ordinary Resolution, even if such transaction(s) are in the ordinary course of business and at an arm's length pricing basis. A transaction with a Related Party shall be considered material, the transaction(s) to be entered into individually or taken together with previous transactions during a financial year, exceeds Rs. 1,000 crore or 10% of the annual consolidated turnover of a listed entity as per the last audited financial statements of the listed entity, whichever is lower.

Regulation 2(1)(zc) of the SEBI Listing Regulations defines related party transaction to mean a transaction involving transfer of resources, services or obligations between a listed entity or any of its subsidiaries on one hand and a related party of the listed entity, regardless of whether a price is charged or not. In view of the afore mentioned regulatory changes the Resolutions No. 6 is placed for approval by the Members.

The Management has provided the Audit Committee with relevant details of the proposed RPTs, including material terms and basis of pricing. The Audit Committee, after reviewing all necessary information, has granted its approval for entering into the below mentioned RPTs. The Audit Committee has noted that the said transaction(s) will be at an arm's length pricing basis and will be in the ordinary course of business.

Details of the proposed RPTs between the Company and IAPL, including the information required to be disclosed in the Explanatory Statement pursuant to the SEBI Circular No. SEBI/HO/CFD/CMD1/CIR/P/2021/662 dated November 22, 2021, are as follows:

Sr. No.	Description	Details of proposed RPTs between the Company and IAPL
1.	the Audit Committee for	provided by the Management to approval of the proposed RPTs.
a)	Name of the Related Party and its relationship with the Company or its subsidiary, including nature of its concern or interest (financial or otherwise).	Ihsedu Agrochem Private Limited ("IAPL") IAPL is a subsidiary of the Company, with the Company and Arkema Asie SAS holding the 75.10 % and 24.90 % in its equity shares capital, respectively.
b)	Type, material terms, monetary value and particulars of the proposed RPTs.	<ul> <li>Nature &amp; Material Term: In terms of the Contract, the Company would avail certain assistance from IAPL for procurement of raw material for the Company.</li> <li>Monetary value: up to ₹1,500 Crores (Rupees One Thousand and Five Hundred Crores) per year</li> <li>Particulars of the contract: Buy/Sell, or Supply of Goods or Material and Rendering or Availing of Services.</li> </ul>
C)	Percentage of the Company's annual consolidated turnover, for the immediately preceding financial year, that is represented by the value of the proposed RPTs.	57.90%
2.	Justification for the proposed RPTs.	To ensure uninterrupted supply of raw material
3.	Arm's length pricing.	Market Price
4.	Name of the director or key managerial personnel who is related	Mr. Abhay V. Udeshi, Mr. Hemant V. Udeshi, Dr. Subhash V. Udeshi, Mr. Varun A. Udeshi, & Mr. Vikram V. Udeshi,

# EXPLANATORY STATEMENT AS REQUIRED UNDER SECTION 102 OF THE COMPANIES ACT, 2013 (contd..)

Sr. No.	Description	Details of proposed RPTs between the Company and IAPL
5.	Nature of relationship	Mr. Abhay V. Udeshi, is common director in both the companies & Mr. Vikram V Udeshi holds position of KMP in both the companies. Mr. Hemant V. Udeshi, Dr. Subhash V. Udeshi and Mr. Varun A. Udeshi, are relatives of Mr. Abhay V. Udeshi.
6.	Any other information that may be relevant.	NIL

None of the Directors / key managerial personnel's (KMP's) and or their relatives except Mr. Abhay V. Udeshi, on being common director and Mr. Hemant V. Udeshi, Dr. Subhash V. Udeshi, Mr. Varun A. Udeshi, relative of director and Mr. Vikram V. Udeshi being Key Managerial Personnel are deemed to be concerned or interested financially our otherwise in the above mentioned resolutions

Based on the recommendation of the Audit Committee, the Board recommends the Ordinary Resolution set forth at Item No. 6 of the Notice for approval by the Members.

The Members may note that in terms of the provisions of the SEBI Listing Regulations, no Related Party shall vote to approve the Ordinary Resolution set forth at Item No. 6 of the Notice, whether the entity is a Related Party to the particular transaction or not.

#### Item No. 7

In accordance with the provisions of Section 148(2) and 148(3) read with The Companies (Cost Records and Audit) Rules, 2014, the Company is required to appoint a Cost Auditor for audit of Chemicals Products manufactured by the Company. Based on the recommendation of the Audit Committee, the Board of Directors have approved the appointment of M/s. Kishore Bhatia & Associates (FRN: 00294), as the Cost Auditor for Cost Audit of organic and speciality chemical products for the Financial Year commencing from April 1, 2022 to March 31, 2023, on a remuneration of ₹2.75 Lakhs (Rupees Two Lakhs and Seventy Five thousand Only) subject to approval of Members. Accordingly, the Members propose this Ordinary Resolution for ratification.

The Board of Directors recommend passing of the Ordinary Resolution at Item Number 7 of the Notice & Explanatory Statement.

None of the Directors, Key Managerial Personnel (KMP) or their relatives are in any way concerned or interested, financially or otherwise in the resolution set out at item no. 7 of the Notice & Explanatory Statement.

#### Item No. 8

The Board of director of the Company at their meeting held on July 31, 2021 and December 10, 2021 approved a Scheme of merger by absorption between the Company and Jayant Finvest Limited and their respective shareholders and creditors.

As per Clause 2.8 of the said Scheme, the upon the coming into effect of the Scheme, 1,81,64,000 fully Paid-up Equity Shares of the Company of Rs.5/- each held by Jayant Finvest Limited (JFL) will get cancelled and the paid up share capital of the Company shall stand reduced to that extent. However, at the same time the same number of equity shares will be allotted to shareholder of JFL, pursuant to the scheme.

Since the merger would result in reduction of equity share capital of the Company, the approval of the equity shareholders by a Special Resolution would be required in terms of Section 66 of the Companies Act, 2013. Hence, resolution for this item is placed before the members for their approval.

The reduction of share capital of the Company shall be effected as an integral part of the Scheme and the orders of the National Company Law Tribunal sanctioning the Scheme shall be deemed to be an Order under Section 232 of the Companies Act, 2013 confirming such reduction of share capital of the Company.

The Board of Directors recommend adoption of the special resolution set out in above as contained in the accompanying Notice.

None of the Directors / key managerial personnel's (KMP's) and or their relatives except Mr. Abhay V. Udeshi and Mr. Vikram V. Udeshi, on being common director / KMP and Mr. Hemant V. Udeshi, Dr. Subhash V. Udeshi, Mr. Varun A. Udeshi, relative of director is deemed to be concerned or interested financially our otherwise in the above mentioned resolutions, except to the extend of their shareholding in both the company.

The Members may note that in terms of the provisions of the SEBI Listing Regulations, no Related Party shall vote to approve the Ordinary Resolution set forth at Item No. 8 of the Notice, whether the entity is a Related Party to the particular transaction or not.

> By Order of the Board of Directors For Jayant Agro-Organics Limited

> > Dinesh M. Kapadia

Place: MumbaiCompany Secretary & Compliance OfficerDate: May 30, 2022(Membership No.: F2758)

Registered Office: 701, Tower 'A', Peninsula Business Park, Senapati Bapat Marg, Lower Parel (West), Mumbai – 400 013. CIN: L24100MH1992PLC066691 Tel: +91 22 4027 1300 Fax: +91 22 4027 1399 Website: www.jayantagro.com E-mail: investors@jayantagro.com STATUTORY REPORTS

## **ANNEXURE TO NOTICE**

#### DETAILS OF DIRECTORS SEEKING APPOINTMENT/ RE-APPOINTMENT AS REQUIRED UNDER REGULATION 36 (3) OF SEBI (LODR) AND CLAUSE 1.2.5 OF SECRETARIAL STANDARDS -2:

Name of Director	Mr. Abhay V. Udeshi (DIN:- 0035598)	Mr. Pankaj M.Mehta (DIN: 09579581)
Date of Birth / Age	18.06.1960 (62 years)	19.01.1960 (61 years)
Date of original appointment on the Board	03.02.2018	30.05.2022
Experience	Close to Four decades of experience in the industry and leads the marketing and sales of castor oil and castor oil based products.	Over 30 years of experience in the field of Business Development (Projects), Research & Development, Industry Affairs & Government Co-ordination
Qualifications	B.E. in Chemical Engineering from MS University of Baroda, Gujarat	<ul> <li>Bachelors' degree in Chemical Engineering from ICT (earlier UDCT), Mumbai</li> <li>Masters' degree in Chemical Engineering from the University of Delaware, USA.</li> </ul>
Terms and conditions of appointment	As per terms and conditions of his appointment duly approved by the members of the Company	Appointment for a period of five (5) consecutive years, as perterms and conditions provided in the Act, SEBI (LODR)
Remuneration last drawn (FY 2021-22)	Rs. 91.35 Lakhs	NIL
Remuneration proposed to be paid	As per terms and conditions of appointment mutually agreed between the Board and Mr. Abhay V. Udeshi	
Directorship in other	1. Enlite Chemical Industries Limited	NIL
Companies	2. Ihsedu Coreagri Services Private Limited	
	3. Ihsedu Itoh Green Chemicals Marketing Private Limited	
	4. Ihsedu Agrochem Private Limited	
	5. Gokulmani Agricom Limited	
	6. Vithal Castor Polyols Private Limited	
	7. The Solvent Extractors Association of India	
	8. Sustainable Castor Association	
	9. Jayant Finvest Ltd	
	10. JaCaCo Private Limited	
	11. Jayant Speciality Products Private Limited	
	12. Basic Chemicals Cosmetics& Dyes Export Promotion Council	
	13. International Castor Oil Association	
Memberships / Chairmanships of Committees of other Companies	Member of Audit Committee of Ihsedu Agrochem Private Limited	NIL
Shareholding in the Company	91,300*	NIL
Relationship with other Directors	Relative of Mr. Hemant V. Udeshi, Dr. Subhash V. Udeshi and Mr. Varun A. Udeshi	None
No. of meetings of the Board attended during the year	5 out of 5 Meetings	NIL

\*Includes shares held by HUF

Place: Mumbai

Date: May 30, 2022

#### Registered Office:

701, Tower 'A', Peninsula Business Park, Senapati Bapat Marg, Lower Parel (West), Mumbai – 400 013. CIN: L24100MH1992PLC066691 | Tel: +91 22 4027 1300 Fax: +91 22 4027 1399 Website: www.jayantagro.com E-mail: investors@jayantagro.com

**DIRECTORS' REPORT** 

Dear Shareholders.

Your Directors are pleased to present the Thirtieth Annual Report for the financial year ended March 31, 2022 along with the Audited Financial Statements and the Auditor s Report thereon.

#### 1. Financial Results:

Particulars	Stand	Standalone		Consolidated	
	2021-22	2020-21	2021-22	2020-21	
Revenue from operations and other income	1,08,907.14	67,777.74	2,59,072.51	1,64,021.89	
Profit/(loss) before Depreciation & Amortisation Expenses, Finance	11,584.25	5,943.83	15,333.83	9,846.28	
Costs and Share of Net Profits/(Loss) of Investments and Tax					
Less: Depreciation, and Amortisation Expenses	934.18	928.65	1,365.09	1,348.74	
Profit/(loss) before Finance cost and Share of Net Profits/(Loss) of Investments and Tax	10,650.07	5,015.18	13968.74	8,497.53	
Less: Finance Cost	294.61	521.42	1,571.48	1,441.42	
Profit/(loss) before Share of Net Profit/(Loss) of Investments and Tax	10,355.46	4,493.76	12,397.26	7,056.12	
Add : Share in Profit and Loss of Joint Venture	-	-	30.46	38.08	
Profit/(loss) before Tax	10,355.46	4,493.76	12,427.72	7,094.20	
Less: Provision for Tax	2,655.27	1,133.64	3188.97	1,830.15	
Profit/(loss) for the year	7,700.19	3,360.12	9,238.75	5,264.05	
Add/(Less) Other Comprehensive Income (OCI)	(11.52)	503.13	18.51	792.42	
Total Comprehensive Income/(loss) for the year	7,688.67	3,863.25	9,257.26	6,056.47	
Less: Total Comprehensive Income for the year attributable to Non Controlling Interest		-	388.08	536.67	
Total Comprehensive Income for the year attributable Owners of the Company	-	-	8,869.18	5,519.80	
Add: Profit brought forward from the previous year including OCI	24,300.55	20,437.30	28,552.35	23,332.54	
Profit available for appropriation, which is appropriated as follows	31,989.21	24,300.54	37,721.53	28,852.34	
Appropriations:					
Interim Dividend	-	-	-	-	
Final Dividend	-	-	-		
Dividend Distribution Tax	300.00	-	300.00		
Closing Balance including OCI	31,689.21	24,300.54	37,421.53	28,852.34	
Earnings per share(EPS) (Face Value of shares ₹5/-)	25.67	11.20	29.53	16.00	

#### 2. Overview of Financial Performance:

The Annual Report also includes the Consolidated Financial Statements of the Company, which include the results of the Company's subsidiaries; viz. Ihsedu Agrochem Private Limited, Ihsedu Itoh Green Chemicals Marketing Private Limited, Ihsedu Coreagri Services Private Limited, Jacaco Private Limited and Jayant Speciality Products Private Limited and its Associate Company, Vithal Castor Polyols Private Limited. The Standalone Financial results for the year show a Total Income of ₹1,08,907.14 Lakhs compared to ₹ 67,777.74 Lakhs and standalone Net Profit / loss after tax of ₹ 7,700.19Lakhs as compared to net profit of ₹ 3,360.12 Lakhs in the previous year and the Consolidated Financial results for the year show Total Income of ₹2,59,072.51 Lakhs compared to ₹ 1,64,021.89 lakhs and Consolidated Net Profit / loss after tax of ₹ 9,238.75 Lakhs compared to net profit ₹ 5264.05 lakhs in the previous year.

#### 3. Dividend & Reserves:

By Order of the Board of Directors

For Jayant Agro-Organics Limited

Company Secretary & Compliance Officer

Dinesh M. Kapadia

(Membership No.: F2758)

The Board of Directors are pleased to recommend dividend of ₹3/- Equity on the paid up equity share capital of the Company, for consideration and approval of the shareholders at the annual general meeting. The equity dividend outgo for the Financial Year 2021-22 will be ₹ 900 Lakhs.

(₹ in Lakhs)

Your directors do not propose to transfer any amount to the General Reserve for the financial year ended March 31, 2022.

Pursuant to Regulation 43A of the Securites and Exchange Board of India (Listing Obligations and Disclosure Requirements) Regulations, 2015 [SEBI Listing Regulations /SEBI LODR)], the Board of Directors of the Company had formulated a Dividend Distribution Policy ('the Policy'). The Policy is available on the Company's website at https://www. jayantagro.com.

#### Change in Nature of Business:

There were no material changes in the nature of business of the Company during the year under review.

#### 5. Credit Rating:

The Company had received Credit Rating from ICRA for its Long Term Debt and Short Term Debt as ICRA A- (Stable) and ICRA A2+

#### 6. State of Company's Affair:

In order to avoid duplication and for the sake of better understanding, the State of Company's Affairs is explained in detail in the section, Management Discussions and Analysis which has been included in this section of the Directors Report.

REPORTS STATUTORY

#### 7. Listing of Shares:

The Company's equity shares are actively traded on BSE Limited (BSE) and the National Stock Exchange of India Limited (NSE). Further, the applicable listing fees for the financial year 2022-23 has been paid to the respective Stock Exchange(s).

#### 8. Scheme of Amalgamation:

On recommendation of Audit Committee and the Independent Directors, the Board of Directors at its Meeting held on July 31, 2021 and December 10, 2021, approved the Scheme of Merger by Absorption between Jayant Finvest Limited ("Transferor Company") and Jayant Agro-Organics Limited ("Transferee Company") and their respective shareholders and creditors under Sections 230 to 232 read with Section 66 and other relevant provisions of the Companies Act, 2013, as may be applicable and Section 2(lB) and other relevant provisions of the Income Tax Act, 1961.

The said Scheme is subject to the necessary statutory and regulatory approvals including the approvals of Hon'ble National Company Law Tribunal (NCLT), the Shareholders and creditors of each of the companies, as the case be.

The Company has received the observation letters from the Stock Exchanges both dated January 7, 2022 conveying their no-objection to the said Scheme. Based on the direction of NCLT wide its Order date June 23, 2022, a Meeting is being called seeking approval of the equity Shareholders of the Company on Saturday, August 27, 2022 at 2.00 p.m. (IST) for the approval of scheme of Merger. Accordingly, the Notice for the said meeting has been dispatched to the shareholders and creditors of the Company.

#### 9. Management's Discussion and Analysis:

# (a) Industry Structure and Developments and impact on the Company and its performance

The exports of castor oil which were at 6.86 Lakhs Metric Tons in 2020-21, stood at 6.62 Lakhs Metric Tons in 2021-22. The estimate of the crop which was about 17.89 Lakhs tons in 2020-21 is estimated at 16.94 Lakhs tons in 2021-22. The carry forward is estimated to be marginal compared to the comfortable surpluses carried forward in the earlier years.

The petroleum prices have been witnessing a spike in the current year. However, the price of castor oil has also been witnessing a sharp increase neutralizing any large benefit economic of substituting petroleum based products. Your company has been working to add new high performance products to its portfolio.

The Chinese economy has been witnessing some stress in the recent period due to Covid waves and other economic woes. China being the largest market for Castor Oil and a largest manufacturer for some of the derivative products is likely to impact demand unless the Chinese economy bounces back in the second half.

The Financial highlights of the Company are as under
--

	Stand	alone	Consolidated		
Particulars	2021-22	2020-21	2021-22	2020-21	
	Ratio	Ratio	Ratio	Ratio	
(i) Debtors Turnover	10.73	7.27	17.14	10.34	
(ii) Inventory	9.62	6.78	9.82	8.94	
Turnover					
(iii) Interest Coverage	36.15	9.62	8.91	5.92	
Ratio					
(iv) Current Ratio	4.03	2.62	2.03	1.76	
(v) Debt Equity Ratio	0.08	0.18	0.32	0.43	
(vi) Operating Profit	9.80	7.42	5.41	5.21	
Margin (%)					
(vii) Net Profit	7.26	5.07	3.57	3.21	
Margin (%)					
(viii)Net Worth	387	313	466	381	
(In ₹ Crores)					

#### (b) Opportunities & Threats

Environment being a major concern, the search for green products is likely to intensify in the future. Castor Oil being a natural, organic, renewable and bio-degradable product is gaining importance as a green product. With improved irrigation, better quality inputs and scientific farming there is a substantial scope to improve yields per hectare of castor seeds. Besides due to its unique chemical structure, it finds myriad applications in virtually every industry be it agriculture, lubricants, paints, inks, surface coatings, pharmaceuticals, food, engineering plastics, cosmetics, perfumeries, electricals, rubber and so on. Your company continues to endeavor to tap these opportunities by focusing on Research & Development and investing in new capacities, new technologies, new applications, and new products.

Although the impact of the covid pandemic is slowly wearing down, the duration and the intensity of the virus and the multiple waves and different mutations are likely to determine the impact on the global economy. The vaccination drive is expected to create a herd immunity resulting in near normalcy soon. A new virus Monkeypox has been detected in different parts of the world including India though it is not on a pandemic scale.

Changes in technology leading to new products or uses being created or substitution or obsolescence of products due to scientific developments has an important bearing on the demand for its products. Your company's products are competing with end products manufactured from crude oil and other vegetable oils. The price behavior of castor oil in relation to them is likely to have a bearing on the growth of the company.

Castor Seeds continue to be a volatile raw material in terms of its price and is prone to speculation. Being a shallow commodity, speculation could lead to extraordinary swing in prices, especially with the wider platform being provided by the listing on National Commodity and Derivatives Exchange (NCDEX). SEBI is keeping an vigilant and watchful eye to ensure an orderly market. Being an agricultural product, it depends on the rainfall and weather conditions prevailing in the area of castor growing States in the country, though it is a sturdy crop. The limited size of the crop makes it

# DIRECTORS' REPORT (contd..)

susceptible to speculation and wild gyration in prices on both sides. The Company is evolving and examining its risks matrix to respond to the price, product and demand risks to mitigate risks arising from these factors. The Company is also cultivating hybrid seeds to improve the productivity of commercial Castor Seeds.

#### (c) Segment

The Company is organized into three business segments – Castor Oil, Derivatives and Power Generation.

#### (d) Outlook

With more than 80% of your Company's production being exported, the state of the world economy, has an important bearing on the demand for castor oil and its products. The measures taken by the major economies to control the spiraling inflations including raising the interest rates will have an effect on the economic outlook for 2022 & 2023. The slow down in China and other major world economies is likely to effect demand.

Under the current scenario, the short term outlook remains cautious. The company is making efforts to ensure continuity of operations and cost controls and is confident of meeting all its obligations and maintaining its operation in the green. The long term outlook remains positive.

Emphasis on green eco-friendly products is likely to lead to increase in innovation of new products and uses of castor oil by the chemical industry.

#### (e) Risks and Concerns

In the current situation with the rising interest rates and slow down the demand is likely to slow down. The company is adjusting in view of the volatile and uncertain demand and operational flexibility. However, the Company's products are used across geographies in a variety of industries, thereby to a great extent, mitigating the long term risks associated with demand for its products on a long-term basis.

The price behavior of raw material depends on the weather pattern in the castor growing regions, the impact of El Nino / La Nina on monsoon in these regions, global demand and inventory, and prices of other oils including Crude Oil and therefore can be volatile as well as unpredictable. The Company is closely watching the development of factors affecting the castor seed prices.

With the business of the Company growing steadily and demand for trained and experienced manpower in excess of the supply, the risk of managing the people is very big. The Company has to retain its existing trained workforce and also attract new talent for its different operations. To improve the performance of the staff at work; various refresher training courses are organized to update their knowledge with the latest technologies and management ideas.

The demand for castor oil and its products is dependent on the overseas markets as more than 80% of the

industries production is exported. The threat of new entrants and competition due to aggressive trading policies adopted by them continue to be of concern.

The Company has focused its efforts on marketing and introducing new products thereby mitigating to a certain extent, the effect of recession / slowdown in the industry.

Unrestricted speculation and high volatility due to trading in commodity exchange could have a negative effect on the growth of the industry

Your Company has been engaged in several legal cases in connection with or incidental to its business operations. These include service, excise and customs cases, etc. filed by and against the Company. These cases are being pursued with due importance and in consultation with legal experts in the respective areas. Your Board believes that the outcome of these cases is unlikely to cause a material adverse effect on the company s profitability or business performance.

Your Company has a contingent liability of Rs. 6.13 Crores as on March 31, 2022. Attention of the shareholders is drawn to the explanations mentioned in note no. 33 of the Notes to Financial statements forming integral part of the balance sheet as on March 31, 2021. In view of the present status and based on legal advice received, your Board of Directors are of the opinion that no provision is required to be made against these contingent liabilities as of now.

#### (f) Forward Looking Statement

This report contains forward looking statements that are based on our current expectations, assumptions, estimates and projections. We have tried, wherever possible to identify such statements by using words such as anticipates, estimates, expects, plans, believes and words of similar substance in connection with any discussion of future performance. Stakeholders are urged to pay careful attention to the risk factors described in this report. One or more of these risks could have an adverse effect on the Company or its group Companies activities, conditions, financial results. Furthermore, other risks not yet identified or considered as not material by the group could have the same adverse effect. All the forward looking statement included in this report are based on information available to us on the date of issue of this report. The Company do not undertake to update the said statements to reflect the future events or circumstances unless required under the statue.

#### (g) Awards and Recognition

The Company and its Subsidiary Company, Ihsedu Agrochem Private Limited were awarded under the Gold Category by the Quality Circle Forum of India & Director, Industrial Safety and Health, Gujarat State for showcasing Strategies to Prevent Workplace Incidents. Further, the Company was also felicitated with award by US-India Importers Council (USIIC) under Large Company category in Chemicals and Agribusiness sector.

- 10. Material changes and commitments affecting the financial position of the company which have occurred between the end of the financial year of the company to which the financial statements relate and the date of the report. The country experienced second wave of Covid-19 pandemic, due to which the business operations of the Company were effected. In the second half of the year under review, the restrictions were withdrawn by the authorities as the situation was normalised. The above restriction does not have any material impact on the functioning of company's operations.
- 11. Highlights of the Performance/Financial Position of each of subsidiaries/associates/joint venture companies as included in the consolidated financial statements

# The Company (including its subsidiaries and associates) operates in three segments:

#### 1. Consolidated Results:

The consolidated turnover of the Company has been ₹2,59,072.51 lakhs against ₹1,64,021.89 Lakhs in the previous year. The EBDITA was ₹15,333.83 lakhs current year and ₹9846.28 lakhs for the previous year.

#### 2. Derivatives:

The turnover of the derivatives has been ₹10,7431.21 Lakhs against ₹65,206.79 Lakhs in the previous year. The EBDITA has increased to ₹11,248.58 lakhs as against ₹5,656.84 lakhs in the previous year.

#### 3. Castor Oil:

The operation of castor oil are mainly carried out in Ihsedu Agrochem Pvt. Ltd and have been discussed thereunder.

#### 4. Power:

The company has installed wind turbines of 2.4 MW and 0.8 MW in Jayant Agro-Organics Ltd and Ihsedu Agrochem Pvt. Ltd. respectively.

The performance of the power segment has been steady with the EBIDTA at ₹228.57 Lakhs

Your directors are pleased to announce that nearly 50% of the electricity at its Ranoli unit and 10% of its power requirement at its crushing plant in Jagana, Palanpur is met by green energy produced from the wind mills.

We would also like to state that almost 100% of the steam requirement is met by using Company s own product De-oiled Cake, making your company environment friendly manufacturer of environmentally friendly products.

#### Subsidiary Companies Ihsedu Agrochem Pvt Ltd (IAPL)

During the year under review, IAPL a material subsidiary of the Company achieved a turnover of ₹2,15,105.88 lakhs as compared to ₹1,07,342.17 lakhs in the previous year. The profit after tax stood at ₹1,504.34 lakhs as against loss of ₹1,842.46 lakhs in the previous year.

#### Ihsedu Coreagri Services Pvt Ltd (ICAS).

During the year under review, ICAS a subsidiary of the Company had profit of ₹0.17 as against profit of ₹0.12 Lakhs in the previous year.

#### Ihsedu Itoh Green Chemicals Marketing Pvt. Ltd (IIGCM)

During the year under review, IIGCM achieved a total revenue of ₹30.50 lakhs as compared to ₹ 29.97 lakhs in the previous year. The profit after tax was ₹ 15.05 lakhs against profit after tax of ₹14.66 lakhs in the previous year.

#### JACACO Private Limited (JACACO)

During the year under review, JACACO Pvt Ltd was yet to commence its business operations. In view of the same, Profit and Loss Account will be prepared upon Commencement of Business.

#### Jayant Speciality Products Private Limited (JSPPL)

During the year under review, JSPPL achieved a total revenue of Nil. The loss is (₹1.12 Lakhs).

#### Associate Company

#### Vithal Castor Polyols Pvt Ltd (VCP):

VCP is an Indo – Japanese Joint Venture Company, and your company owns 50% equity shares. VCP s products directly compete with petroleum-based polyols due to which it is facing challenges in capacity utilization and will result in a longer gestation period for the investment. During the year under review, VCP achieved a turnover of ₹4,490.82 lakhs as compared to ₹2,375.74 lakhs in the previous year. The Profit after tax stood at ₹61.58 lakhs as against profit of ₹ 78.97 lakhs in the previous year.

The Policy on material subsidiary is available on www.jayantagro.com.

In accordance with Section 129(3) of the Companies Act, 2013 ("the Act") the Company has prepared consolidated financial statements of the Company and all its subsidiary and associate companies, which forms part of the Annual Report. A statement containing salient features of the financial statements and other necessary information of the subsidiary companies in the format prescribed under Form AOC-1 is appended as **Annexure I** to this Report.

In accordance with third proviso of Section 136(1) of the Act, the Annual Report of the Company, containing therein its standalone and the consolidated financial statements has been placed on the website of the Company at <u>www.jayantagro.com</u>. Further, as per the fourth proviso of the said Section, the audited accounts of the subsidiary companies are placed on the Company's website and are available for inspection by any member and may write to the Company Secretary for the same.

As stipulated in the provisions of the Act and SEBI Listing Regulations the consolidated financial statements have

## DIRECTORS' REPORT (contd..)

been prepared by the Company in accordance with the applicable Accounting Standards.

#### 12. Research and Development (R & D):

The R & D continues its focus on development of new applications, processes and products based on castor oil. Some of the noteworthy achievements are developments of Castor oil derived Polymer systems for use in insulation, adhesives, construction, water-proofing & similar applications; new esters for use as plasticizers for polymers, cosmetic emollients, chemical intermediates, lubricants and other applications; upgrading castor deoiled cake for new applications in addition to the regular usage as fertiliser and biofuel. These products will replace petroleum based products in these applications. Work is in progress for developing new bio-polymers & chemical intermediates for use in lubricants, plastics, fragrance & flavours, pharmaceuticals & other applications.

# 13. Details in respect of adequacy of internal financial controls with reference to the Financial Statements:

The Company has an Internal Control System, commensurate with the size, scale and complexity of its operations. The management monitors and evaluates the efficacy and adequacy of internal control system in the Company, its compliance with operating systems, accounting procedures and policies at all locations of the Company. Periodical reports on the same are presented to the Audit Committee.

#### 14. Deposits:

The Company has not accepted any deposit from the public falling within the ambit of Section 73 of the Act and the Companies (Acceptance of Deposits) Rules, 2014 and therefore, no amount of principal or interest on deposit was outstanding as on the Balance Sheet date.

# 15. Particulars of loans, guarantees or investments under section 186:

Particulars of loans given, investments made, guarantees given and securities provided by the Company as on March 31, 2022 are given in the notes forming part of the financial statement.

# 16. Particulars of contracts or arrangements with related parties:

All Related Party Transactions that were entered into during the financial year were on arms length basis and in ordinary course of business. There are no materially significant related party transactions made by the Company during the year. All the Related Party Transactions are placed before the Audit Committee and also the Board for approval. A policy on Related Party Transactions is uploaded on the Company's website and can be accessed through the weblink <u>www.jayantagro.com</u>.

Omnibus approvals are granted by the Audit Committee for related party transactions which are of repetitive nature, entered in ordinary course of business and are at arms length basis in accordance with the provisions of the Act read with the rules made thereunder and the Listing Regulations.

Annual Report 2021-2022

The particulars of Contracts and Arrangement with related parties referred to in Section 188(1) of the Act as prescribed in Form AOC-2 is not applicable.

#### 17. Key Managerial Personnel and Directors:

#### a) Changes, in Directors and Key Managerial Personnel ("KMP"):

#### Key Managerial Personnel

In accordance with the provisions of section 203 of the Act, the following are the Key Managerial Persons (KMP) of the Company:

Name of KMP's	Designation
Mr. Abhay V. Udeshi	Chairman & Whole
MI. ADIIdy V. OUESIII	Time Director
Mr. Hemant V. Udeshi	Managing Director
Dr. Subhash V. Udeshi	Whole – Time Director
Mr. Varun A. Udeshi	Whole – Time Director
Mr. Vikram V. Udeshi	Chief Financial Officer
Mr. Dinesh M. Kapadia	Company Secretary

As per the provisions of the Act, Mr. Abhay V. Udeshi retires by rotation at the ensuing Annual General Meeting and being eligible, offers himself for reappointment. The Nomination and Remuneration Committee and the Board recommends his reappointment.

#### b) Cessation / Appointment of Independent Director

During the year under review, Mr. Jayasinh V. Mariwala, Independent Director of the Company has tendered his resignation from the Board with effect from end of businesshours of May 15, 2021 on account of advanced age.

The Board of directors, on recommendation of the Nomination and Remuneration Committee had appointed Mr. Sanjay J. Mariwala (DIN: 01111537) as an "Additional Director (Non-Executive, Independent) of the Company with effect from June 30, 2021. The Members of the Company at their 29<sup>th</sup> Annual General Meeting held on September 13, 2021 have approved the appointment of Mr. Sanjay J. Mariwala as an Independent Director for the period of five years.

Post the closure of financial year, Mr. Deepak Bhimani, Independent Director of the Company tendered his resignation from the Board with effect from end of business hours of May 30, 2022 on account of advanced age. The Board of Directors placed on record its deep appreciation for the invaluable contribution made by Mr. Deepak Bhimani in growth and Corporate Governance of the Company. The Board further wished for his good health and success in all his future endeavours. On the same date, the Board on recommendation of Nomination and Remuneration Committee had appointed Mr. Pankaj M. Mehta (DIN: 09579581) as an "Additional Director (Non-Executive, Independent) of the Company with effect from May 30, 2022 to hold office upto the conclusion of the ensuing AGM. The appointment of Mr. Mehta as Non-Executive, Independent Director is subject to approval of the Shareholders of the Company at the ensuing AGM.

#### c) Declaration of Independence

The Company has received declarations from all the Independent Directors of the Company confirming that they meet the criteria of independence as prescribed under Section 149 of the Act and rules made there under and Regulation 16 and other applicable regulations, if any of the SEBI (LODR), as amended.

Further, the Independent Directors have also submitted their declaration in compliance with the provision of Rule 6(3) of Companies (Appointment and Qualification of Directors) Rules, 2014, as amended, which mandated the inclusion of an Independent Director s name in the data bank of persons offering to become Independent Director of Indian Institute of Corporate Affairs ("IICA") for a period of one year or five years or life time till they continues to hold the office of an independent director.

In the opinion of the Board, all the Independent Directors are persons of possessing attributes of integrity, expertise and experience as required under the applicable laws, rules and regulations.

#### d) Board Evaluation

Pursuant to the provisions of the Act read with the rules made thereunder, Regulation 17(10) of the SEBI (LODR) and the Circular issued by SEBI, the evaluation of the Annual Performance of the Directors/ Board/ Committees was carried out for the FY 2021-22.

The details of the evaluation process are set out in the Corporate Governance Report which forms a part of this report.

#### e) Policy on Directors' Appointment and Remuneration

The Company has devised a Policy for remuneration for the Directors, KMPs and other employees. The policy also includes performance evaluation of the Board which includes criteria for performance evaluation of the Independent Directors, Non-Executive Directors and Executive Directors. Policy is also displayed on the Company s website under the weblink <u>www.jayantagro.</u> <u>com</u>. Salient features of Nomination and Remuneration Policy is appended as **Annexure II** to this Report.

#### f) Familiarisation Program

The details of programs for familiarisation of Directors with the Company are put up on the website of the Company <u>www.jayantagro.com</u>

#### g) Number of meetings of the Board of Directors

During the year the Board of Directors met Five (5) times. The details of the Board Meeting are provided in the Corporate Governance report forming part of this report.

#### 18. Board Committees:

#### i) Audit Committee

As on March 31, 2022, the Audit Committee of the Company comprises of 5 Directors, 4 of which

are Independent Directors. All members of Audit Committee are financially literate. The members of the Audit Committee are as under;

Mr. Jayasinh V. Mariwala*	-	Chairman
Mr. Vijaykumar Bhandari#	-	Chairman
Mr. Deepak V. Bhimani^	-	Member
Mr. Mukesh C. Khagram	-	Member
Mr. Abhay V. Udeshi	-	Member
Mr. Sanjay M. Mariwala <sup>\$</sup>	-	Member

\*Mr. Jaysinh Mariwala has resigned from the directorship w.e.f from May 15, 2021.

# Vijay Kumar Bhandari was appointed as the Chairman of the Audit Committee w.e.f July 31, 2021

\$Mr. Sanjay J. Mariwala was appointed as the member of the committee w.e.f June 30, 2021

^Post the closure of financial year, Mr. Deepak V Bhimani was resigned and ceased to be a director w.e.f May 30, 2022. Mrs. Sucheta N. Shah was inducted as Member of Audit Committee with effect from May 30, 2022

All the recommendations made by the Audit Committee were accepted by the Board.

#### ii) Stakeholder's Relationship Committee

The Stakeholder s Relationship Committee of the Company comprises of 4 Directors, namely;

Mrs. Sucheta N. Shah	- Chairperson
Mr. Abhay V. Udeshi	- Member
Mr. Hemant V. Udeshi	- Member
Dr. Subhash V. Udeshi	- Member

#### iii) Nomination and Remuneration Committee

The Nomination and Remuneration Committee of the Company comprises of 4 Directors; all are Independent Directors.

Mr. Jayasinh V. Mariwala*	-	Chairman
Mr. Sanjay J. Mariwala <sup>\$</sup>	-	Chairman
Mr. Deepak V. Bhimani ^	-	Member
Mr. Mukesh C. Khagram	-	Member
Mr. Vijay Kumar Bhandari#	-	Member

\*Mr. Jayasinh V. Mariwala resigned and ceased to be a director w.e.f May 15, 2021

#Mr. Sanajay J. Mariwala was appointed as Chairman of the Committee w.e.f June 30, 2021

5 Mr. Vijay Kumar Bhandari was appointed as the member of the Committee w.e.f June 30, 2021

^ Mr. Deepak V Bhimani was resigned and ceased to be a director w.e.f May 30, 2022

A detailed write up of the above committees is mentioned in the Corporate Governance section of this report.

#### iv) Risk Management

#### - Risk Management Committee

Pursuant to SEBI (Listing Obligations and Disclosure Requirements) (Second Amendment) Regulations, 2021 (notification dated May 5, 2021), the Board of Directors on June 30, 2021 approved constitution of Risk Management Comittee and the same consists of following Members:

Mr. Sanjay J. Mariwala	- Chairman
Mr. Abhay V. Udeshi	- Member
Mr. Vikram V. Udeshi	- Member

# DIRECTORS' REPORT (contd..)

During the period under review, two meetings of the Risk Management Committee was held on July 30, 2021 and January 24, 2022. The requisite quorum was present for all the meetings.

#### - Risk Management Policy:

The Company has a robust Risk Management framework to identify, evaluate business risks and opportunities. This framework seeks to create transparency, minimize adverse impact on the business objectives and enhance the Company's competitive advantage. Further, pursuant to SEBI amendmentdated May 5, 2021, the Board of Directors have constituted a Risk Management Committee. The risk management policy of the Company is available at web link <u>www.jayantagro.com</u>.

#### 19. Corporate Social Responsibility ("CSR"):

#### - CSR Committee

The CSR Committee of the Company comprises of the following members:

Mr. Deepak V. Bhimani ^	-	Chairman
Mr. Abhay V. Udeshi	-	Member
Mr. Hemant V. Udeshi	-	Member

^Mr. Deepak V Bhimani resigned and ceased to be chairman of the CSR Committee w.e.f May 30, 2022. Mr. Mukesh C. Kahgram was appointed as Chairman of CSR Committee w.e.f May 30, 2022.

#### - CSR Policy

The Board of Directors, based on the recommendations of the Committee, formulated a CSR Policy encompassing the Company's philosophy for describing its responsibility as a corporate citizen, laying down the guidelines and mechanisms for undertaking socially relevant programmes for welfare and sustainable development of the community at large. CSR Policy is available on web link <u>www.jayantagro.com</u>.

CSR spent during the Financial Year 2021-22

The amount required to be spent on CSR activities during the year under review in accordance with the provisions of Section 135 of the Act was ₹ 0.49 crores and the Company had spent ₹ 1.26 crores during the current financial year. During the year under review, the Company continued its activities of rural development and promoting education to farmers by extending the Project Pragati for another 3 years.

The disclosures as per Rule 8 of Companies Corporate Social Responsibility Policy) Rules, 2014 for the financial year 2021-22 are annexed herewith as **Annexure III** to this Report in the prescribed format.

#### 20. Auditors:

#### i) Statutory Auditors

At the 25<sup>th</sup> Annual General Meeting held on August 9, 2017 M/s. Vatsaraj & Co., Chartered Accountants, Mumbai (Firm s Registration no. 111327W) were appointed as Statutory Auditors of the Company to hold office from the conclusion of the 25<sup>th</sup> Annual General

Annual Report 2021-2022

Meeting until the conclusion of the 30<sup>th</sup> Annual General Meeting to be held in year 2022. Accordingly, the term of existing Statutory Auditor will be complete at the conclusion of ensuing AGM.

Accordingly, in place of M/s. Vatsaraj & Co, Chartered Accountants, the Board of Directors at their meeting held on May 30, 2022 on recommendation of Audit committee has appointed of M/s. T.P. Ostwal & Associates LLP, Chartered Accountants (Firm Registration No. 124444W/ W100150), Mumbai as the Statutory Auditor of the Company for a period of 5 (five) years commencing from the conclusion of 30<sup>th</sup> Annual General Meeting till the conclusion of the 35<sup>th</sup> Annual General Meeting to be held in year 2027, subject to approval of shareholders.

M/s. T.P. Ostwal & Associates LLP. have confirmed their eligibility under Section 141 of the Companies Act, 2013 read with the Rules therein. The Board recommends to seek consent of its Members at the ensuing AGM on appointment of M/s. T.P. Ostwal & Associates LLP as Statutory Auditor of the Company for tenure of 5 (five) years, to examine and audit the accounts of the Company during the said period.

#### Auditors Report:

The Report given by M/s. Vatsaraj & Co., Chartered Accountants, Statutory Auditors on the financial statement of the Company for the year 2021-22 is part of the Annual Report. There has been no qualification, reservation or adverse remark or disclaimer in their Report.

#### ii) Cost Auditor

As per the requirements of Section 148 of the Act read with The Companies (Cost Records and Audit) Rules, 2014 as amended, the Audit of the Cost Accounts relating to Chemical products is being carried out every year. The Board of Directors have, based on the recommendation of the Audit Committee, appointed M/s. Kishore Bhatia & Associates (FRN 00294), Cost Accountants, Mumbai to audit the cost accounts of the Company for the financial year 2022-23 from April 1, 2022 to March 31,2023 on a remuneration as may fixed by the Board in consultation with Cost Auditor. As required under the Act, necessary resolution seeking member s ratification for the remuneration payable to M/s. Kishore Bhatia & Associates is included in the Notice convening the 30<sup>th</sup> Annual General Meeting. The Cost Audit Report in respect of Financial Year 2021-22 will be filed within the due date. Cost Audit Report for the Financial Year 2020-21 was filed within the prescribed time limit.

#### iii) Internal Auditor

Pursuant to the provisions of section 138 of the Act read with the rules made thereunder, M/s. T.P. Ostwal & Associates LLP, Mumbai (ICAI Registration No.124444W / W100150), Chartered Accountants, conducted the Internal Audit of the Company for the financial year 2021-22. The Audit Committee at its meeting held on May 30, 2022 recommended to

STATUTORY REPORTS

the Board the appointment of M/s. K. C. Mehta & Co., Chartered Accountants as the Internal Auditor of the Company for financial year 2022-23. The said proposal for appointment of M/s. K. C. Mehta & Co., Chartered Accountants as the Internal Auditor of the Company was approved by the Board of Directors at its meeting held on the same day.

#### iv) Secretarial Auditor

Pursuant to the provisions of Section 204 of the Act read with rules made thereunder and SEBI (LODR) Regulation, 2015, The Board had appointed M/s. V. V. Chakradeo & Co., Company Secretaries (C.P. No. 1705) to conduct Secretarial Audit of the Company and its material subsidiary for the financial year ended March 31, 2022. Further the Company is also required to obtain Secretarial Compliance Report from Practising Company Secretary to certify the compliance of provisions of all the SEBI (LODR).

Accordingly, the Secretarial Audit Report of the Company and its material subsidiary Company, Ihsedu Agrochem Private Limited (IAPL) for the financial year ended March 31, 2022 issued by M/s. V. V. Chakradeo & Co., Company Secretaries forms part of this report and is appended as **Annexure IV**.

The Company and its material subsidiary company, IAPL has obtained the Annual Secretarial Compliance Report from M/s. V. V. Chakradeo & Co., Company Secretaries (C. P. No. 1705). Annual Secretarial Compliance Report of the Company has been submitted to the Stock Exchanges.

The Company has adhered to the applicable Secretarial Standards, i.e. SS-1 and SS-2, relating to Meetings of the Board of Directors and General Meetings, respectively.

The Secretarial Audit Report does not contain any qualification, reservation or adverse remark.

#### 21. Reporting of Frauds by Auditors:

During the year under review, the Statutory Auditors, Cost Auditors and Secretarial Auditor have not reported any instances of frauds committed in the Company by its Officers or Employees to the Audit Committee under section 143(12) of the Act, details of which needs to be mentioned in this Report.

#### 22. Annual Return:

The Annual Return of the Company as on March 31, 2022 in Form MGT - 7 in accordance with Section 92(3) of the Act read with the Companies (Management and Administration) Rules, 2014, is available on the website of the Company at www.jayantagro.com.

#### 23. Conservation of Energy, Technology Absorption, Foreign Exchange Earnings and Outgo:

The particulars of the conservation of energy, technology absorption, foreign exchange earnings and outgo, as required to be disclosed under the Act, is appended as Annexure V to this Report.

# 24. Details of establishment of Vigil Mechanism for directors and employees:

Pursuant to the provisions of section 177(9) & (10) of the Act and as required under SEBI (LODR), the Company has established a vigil mechanism for directors and employees to report genuine concerns. The details of the Whistle Blower Policy are available in the Corporate Governance report annexed to this report. The Whistle Blower Policy is also uploaded on the website of the Company.

#### 25. Particulars of Employees

The Company has 382 Employees as on March 31, 2022. In accordance with the provisions of Section 197(12) of the Act read with rules made thereunder, a statement containing the disclosures pertaining to remuneration and other details as required under the Act and the above Rules are provided in the Annual Report. The disclosures as specified under Rule 5(1) of the Companies (Appointment and Remuneration of Managerial Personnel) Rules, 2014, have been appended to this Report as **Annexure VI**.

As per the provisions of Section 136(1) of the Act, the reports and accounts are being sent to all the Members of the Company. Details as required pursuant to Rule 5(2) and Rule 5(3) of the Companies (Appointment and Remuneration of Managerial Personnel) Rules, 2014 as amended are available for inspection by any Member and may write to the Company Secretary for the same, up to the date of the 30<sup>th</sup> AGM. Any Member interested in obtaining such information may write to the Company Secretary at <u>investors@jayantagro.com</u> and the same will be furnished on such request.

#### 26. Corporate Governance Report:

As per Regulation 34 read with Schedule V of SEBI Listing Regulations, a separate section on Corporate Governance practices followed by the Company together with a Certificate from Company's Statutory Auditor, M/s. Vatsaraj & Co., Chartered Accountants, Mumbai and Certificate from Practising Company Secretary, M/s. V V. Chakradeo & Co., confirming compliance forms an integral part of this report.

#### 27. Business Responsibility & Sustainability Report:

SEBI, vide its circular dated May 10, 2021, made Business Responsibility & Sustainability Report mandatory for the top 1,000 listed companies (by market capitalization) from FY 2022-2023, while disclosure is voluntary for FY 2021-2022. The Committee on Business Responsibility Reporting constituted by the Ministry of Corporate Affairs encourages companies to report their performance for FY 2021-2022 to be better prepared to adopt this framework from the next FY. Your Company has adopted the BRSR voluntarily for FY 2021-2022.

As per Regulation 34 read with Schedule V of SEBI Listing Regulations, Business Responsibility & Sustainability Report describing the initiatives taken by the Company from environmental, social and governance perspective, forms an integral part of this report.

#### 28. Directors' Responsibility Statement:

Based on the framework of Internal Financial Controls and compliance systems established and maintained by the

## DIRECTORS' REPORT (contd..)

Company, the work performed by the Internal, Statutory, Cost and Secretarial Auditors including Audit of Internal Financial Controls over financial reporting by the Statutory Auditors and the reviews performed by Management and the relevant Board Committees, including the Audit Committee, the Board is of the opinion that the Company's Internal Financial Controls were adequate and effective during the reporting period.

Accordingly, pursuant to Section 134(3)(c) and 134(5) of the Act, the Board of Directors, to the best of their knowledge and ability, confirm that:

- (a) In the preparation of the annual accounts for the financial year ended March 31, 2022, the applicable accounting standards have been followed along with proper explanation relating to material departures;
- (b) The Directors have selected such accounting policies and applied them consistently and made judgments and estimates that are reasonable and prudent so as to give a true and fair view of the state of affairs of the company as on March 31, 2022 and of the profit of the company for the year ended on that date;
- (c) The Directors have taken proper and sufficient care for the maintenance of adequate accounting records in accordance with the provisions of this Act for safeguarding the assets of the company and for preventing and detecting fraud and other irregularities;
- (d) The Directors have prepared the annual accounts on a going concern basis;
- (e) The Directors had laid down internal financial controls (as required by explanation to section 134 (5)(e) of the Act) be followed by the company and that such internal financial controls are adequate and are operating effectively; and
- (f) The Directors have devised proper systems to ensure compliance with the provisions of all applicable laws and that such systems were adequate and operating effectively.
- 29. Details of significant and material orders passed by the regulators or courts or tribunals impacting the going concern status and company s operations in future As on date of the report, there has been no significant and material orders passed by the regulators or courts or tribunals impacting the going concern status and company s operations in future.

#### 30. Transfer of Unpaid/Unclaimed Dividend Amounts to IEPF:

Pursuant to provision of Section 124 and 125 of the Act, the unclaimed / unpaid Equity Share Dividend for F Y 2013-14 amounting to ₹325,910/-which remained unclaimed for the period of seven years has been transferred by the Company to the Investor Education and Protection Fund (IEPF) established by the Central Government. Details of Investor Education and Protection Fund provided on Company s website under the weblink www.jayantagro.com.

31. Transfer of Shares to Investor Education and Protection Fund:

In Accordance with the Investor Education and Protection Fund (IEPF) Authority (Accounting, Audit, Transfer and Refund) Rules, 2016, as amended, During the year under review, the Company had transferred 1,949 equity shares of face value of ₹5 each fully paid up to Investor Education and Protection Fund Account in respect of which dividend remained unclaimed/ unpaid for a period of seven consecutive years.

#### 32. Unclaimed Dividend:

The Company is required to transfer the amount of dividend remaining unclaimed for a period of seven years from the date of transfer to the unpaid divided account to the Investor Education and Protection Fund (IEPF). The shareholders are requested to claim the dividend from the Company before transfer to IEPF. The unclaimed dividend amount, as on March 31, 2022 are as under:-

Year	Dividend A/c No.	Amount	Due date for transfer to Investor Education & Protection Fund.
2014-2015	Equity	1,14,630.00	30.10.2022
2015-2016	Equity	4,59,896.25	26-10-2023
2016-2017	Equity (1 <sup>st</sup> Interim)	1,51,411.25	29-08-2023
	Equity (2 <sup>nd</sup> Interim)	1,40,473.75	24-11-2023
2016-2017	Equity (3 <sup>rd</sup> Interim)	5,57,845.00	12-03-2024
2016-2017	Equity (Final)	1,65,892.50	14-09-2024
2017-2018	Equity (1 <sup>st</sup> Interim)	1,98,238.30	03-12-2025
2017-2018	Equity (Final)	3,41,124.75	02-09-2025
2018-2019	Equity	438,922.00	01-09-2026
2020-2021	Equity	2,15,456.00	19-10-2028
	Total	27,83,889.80	

#### 33. Industrial Relations:

The Relations between the Employees and the Management have remained cordial, during the year.

#### 34. Environment, Health and Safety:

Your Company has declared the Environment, Health and Safety days and continued their commitments towards Environment, Health and Safety. The Committee formed for the purpose of Environment, Health and Safety have continued to educate and motivate the employees on various aspects Environment, Health and Safety through training program and seminars.

During the year following safety program were held on the dates mentioned therein.

- Fire Safety week: 14<sup>th</sup> April 20<sup>th</sup> April
- Safety week: 4<sup>th</sup> March 10<sup>th</sup> March
- Environment Day: 5<sup>th</sup> June

The Company is a member of Effluent Channel Projects, for disposal of Effluent Water and also of Nandesari Environment Control Ltd., for disposal of solid waste. The Company is continuously monitoring its waste to ensure adherence to pollution control norms. The Factories are ISO 45001:2018 certified.

#### 35. Insurance:

The properties and insurable interest of your Company like Building, Plant and Machinery, Stocks, etc. are properly insured. STATUTORY REPORTS

#### 36. Disclosures under Sexual Harassment of Women at Workplace (Prevention, Prohibition & Redressal) Act 2013:

The Company has in place a Code on Prevention of Sexual Harassment Policy in line with the requirements of the Sexual Harassment of Women at Workplace (Prevention, Prohibition and Redressal) Act, 2013. The Company has set up an Internal Complaints Committee to redress complaints received regarding sexual harassment. Your Directors further state that during the year under review, there were no cases filed pursuant to the Sexual Harassment of Women at Workplace (Prevention, Prohibition and Redressal) Act, 2013.

#### 37. Other Disclosures:

- The Company has not issued equity shares with differential rights as to dividend, voting or otherwise;
- The Company has not issued any sweat equity shares to its directors or employees
- No application has been made under the Insolvency and Bankruptcy Code; hence the requirement to disclose the details of application made or any proceeding pending under the Insolvency and Bankruptcy Code, 2016 (31 of 2016) during the year along with their status as at the end of the financial year is not applicable; and

• The requirement to disclose the details of difference between amount of the valuation done at the time of onetime settlement and the valuation done while taking loan from the Banks or Financial Institutions along with the reasons thereof, is not applicable

#### 38. Acknowledgement:

Your Directors wish to place on record their sincere appreciation for the whole hearted support extended by the Bankers, Authorities of Government such as Ministry of Commerce and State Government of Gujarat, Gujarat State Electricity Board, Gujarat Pollution Control Board, Gujarat Industrial Development Corporation, Gujarat Alkalies & Chemicals Ltd., and Ranoli & Dhanora Panchayat. Also, we would like to thank our employees for their hard work and shareholders for their continued faith and support.

For and on behalf of the Board of Directors

Place: Mumbai. Date: May 30, 2022

Abhav V. Udeshi Chairman

Proposed Dividend Profit after taxation 1504.34 (1.12) 15.05 0.17 Provision for taxation t 528.50 (010) 5.29 2,032.84 Profit before taxation 20.34 (1.12) 0.07 2,15,133.46 Turnover 30.50 0.49 tments 0.06 salient features of the financial statement of subsidiaries/associate companies/joint ventures 21,505.29 Total Liabilities 0.24 0.24 0.12 0.31 10,267.50 32,505.15 238.04 Total Assets 15.98 50.24 8.99 Reserves & surplus 112.73 10.75 (1.12) Share capital 732.35 125.00 5.00 50.00 10.00 Reporting currency and Exchange 5 rate as on the last date of the c relevant Financial year in the case of foreign Subsidiaries. Reporting period for the F subsidiary concerned, if different from the holding company's reporting period Private Limited Ihsedu Coreagri Services Private Limited Jacaco Private Limited Jayant Speciality Products Private Limited lhsedu Agrochem Private Limited Part "A": Subsidiaries Statement containing s St. Name of Company u Itoh Green cals Marketing £ ъ. Š <u>.</u>

k

4.

% of shareholding

75.10

60

100

100

100

(₹ in Lakhs)

# **ANNEXURE** |

# AOC -

(Pursuant to first proviso to sub-section (3) of section 129 read with rule 5 of Companies (Accounts) Rules, 2014)

Part "B": A Statement	ssociates an pursuant to	Part "B": Associates and Joint Ventures Statement pursuant to Section 129 (3) o	ures (3) of the Corr	1 panies Act, 20	13 relate	Part B : Associates and Joint Ventures Statement pursuant to Section 129 (3) of the Companies Act, 2013 related to Associate Companies and Joint Ventures	nd Joint Ventures			(₹ in Lakhs)
Sr. Name of	of	Latest	Shares of As:	Shares of Associate/Joint Ventures	entures	Description of how there	Reason why the	Networth attributable Profit / (Loss) for the year % of	Profit / (Loss) fo	r the year % of
NO. Company	any	audited	held by the co	audited held by the company on the year end	year end	is significant influence	associate/joint	to Shareholding as per	shareholding	olding
		Balance	No.	Amount of % of	% of	Investments	venture is not	latest audited Balance Considered in Not Considered	Considered in N	ot Considered
		Sheet Date		Investment Holding	Holding		consolidated	Sheet	Consolidation in Consolidation	Consolidation
1. Vithal Castor	Castor	31.03.2022	31.03.2022 18,000,000	900.006	50	The Company holds 50%	T	1,886.30	50	50
Polyol	Polyols Private					of the Voting rights in				
Limited	p					VCPL				

For and on behalf of the Board of Directors

# **Place:** Mumbai, **Date:** May 30, 2022

STATUTORY REPORTS

**Abhay V. Udeshi** Chairman

## **ANNEXURE II**

# Salient Features of Nomination and Remuneration Policy

The terms of reference for the Committee interalia include the following alongwith detailed terms of reference as mentioned in the policy:

- (i) recommending to the Board qualifications, positive attributes and criteria for independence of a director;
- (ii) recommending to the Board a policy relating to the remuneration of the Directors, Key Managerial Personnel and Senior Management;
- (iii) formulating a criteria for evaluation of independent Directors and the Board and carrying out evaluation of every Director s performance;
- (iv) devising a policy on Board diversity;
- (v) identifying persons qualified to become Directors and be appointed as Senior Management in accordance with the criteria laid down, and recommending to the Board their appointment and removal;

- (vi) The nomination and remuneration committee shall meet at least once in a year; and
- (vii) The guorum for a meeting of the nomination and remuneration committee shall be either two members or one third of the members of the committee, whichever is greater, including at least one independent director in attendance.

Therefore, in furtherance to the aforementioned terms of reference, the Committee has formulated the Nomination and Remuneration Policy in accordance with Section 178 of the Act. The policy has been placed on the website of the Company viz. www.jayantagro.com.

For and on behalf of the Board of Directors

Place: Mumbai, Date: May 30, 2022

Abhay V. Udeshi Chairman

#### **ANNEXURE III** Annual Report on CSR Activities

#### 1. A brief outline of the Company's CSR Policy:

The CSR Policy of the Company was approved by the Board of Directors at the Meeting of the Company and has been uploaded on the website of the Company. Broadly the Company has proposed to undertake activities relating to rural development and providing vocational education for the livelihood of the backward class of the society and undertaking such other activities within the purview of the section 135 read with schedule VII of the Act. The Policy of the Company is available on the web link www.jayantagro.com. A write up on the CSR activities and endeavors has been mentioned in the Report on Corporate Governance forming a part of the Board Report.

#### 2. Composition of CSR Committee: During the year under review, one CSR Committee Meeting was held on May 08, 2021

Sr.	Name of Director	Designation / Nature of Directorship	Number of CSR Committee Meetings
No			attended during the year
1	Mr. Deepak V. Bhimani ^	Chairman	1 of 1
2	Mr. Abhay V. Udeshi	Member	1 of 1
3	Mr. Hemant V. Udeshi	Member	1 of 1

^Post the completion of the financial year, Mr. Deepak V Bhimani was resigned and ceased to be chairman of the CSR Committee w.e.f May 30, 2022. Mr. Mukesh C. Kahgram was appointed as Chairman of CSR Committee w.e.f May 30, 2022.

#### 3. Provide the web-link where Composition of CSR committee, CSR Policy and CSR projects approved by the board are disclosed on the website of the company: www.jayantagro.com

- 4. Provide the details of Impact assessment of CSR projects carried out in pursuance of sub-rule (3) of rule 8 of the Companies (Corporate Social Responsibility Policy) Rules, 2014, if applicable (attach the report): Not applicable
- 5. Details of the amount available for set off in pursuance of sub-rule (3) of rule 7 of the Companies (Corporate Social Responsibility Policy) Rules, 2014 and amount required for set off for the financial year, if any:

Sr. Financial Year	Amount available for set-off from	Amount required to be setoff for the
No.	preceding financial years (₹ Crores)	financial year, if any (₹ Crores)
1 2020-2021	0.10	0.10

# **ANNEXURE III** (contd..) Annual Report on CSR Activities

. Average net profit of the company as per sect	ion 135(5):		(₹ is Crs)
Particulars	F Y 2018 – 19	F Y 2019 - 20	F Y 2020-21
Net Profit	72.27*	(44.00)	44.94
3 years average profit			24.40
2 % of average profit			0.49

\* after adjusting for dividend distributed by subsidiary company

- 7. (a) Two percent of average net profit of the company as per section 135(5): ₹0.49 Crores
  - (b) Surplus arising out of the CSR projects or programmes or activities of the previous financial years: NIL
  - (c) Amount required to be set off for the financial year, if any: ₹0.10 Crores

(d) Total CSR obligation for the financial year (7a+7b-7c): ₹0.39 Crores

#### 8. (a) CSR amount spent or unspent for the financial year:

Total Amount Spent for the			Amount Unspent (in ₹	)	
Financial Year (₹ in Crores)		sferred to Unspent per section 135(6)		to any fund specifie cond proviso to section	
(( III clotes)	Amount	Date of transfer	Name of the Fund	Amount	Date of transfer
1.26 Crores			NOT APPLICABLE		

#### 8. (b) Details of CSR amount spent against Ongoing Project for the financial year:

		···· · ·				·						
(1)	(2)	(3)	(4)	(	5)	(6)	(7)	(8)	(9)	(10)		(11)
Sr.	Name of the	Item from	Local area	Locatio	n of the	Project	Amount	Amount	Amount transferred	Mode of	Mode of Im	plementation
No.	Project.	the list of	(Yes/No).	рго	ject.	duration.	allocated for	spent in	to Unspent CSR	Implementa	-Through I	mplementing
		activities in					theproject (₹	the current	Account for the	tion - Direct	Ag	jency
		Schedule VII					in Crores)	financial	project as per	(Yes/No).		
		to the Act.						Year (₹in	Section 135(6) (in₹).			
								Crores)				
				State.	District.						Name*	CSR
												Registration number.
1.	Training and	Clause (ii)	Yes	Gujarat	Banas-	3 years	2.02	0.91	NA	No	Solidaridad	CSR00003501
	Educating	of Schedule			kantha						Regional	
	Farmers and	VII (Skill									Expertise	
	providing feeds										Centre	
	for better	& Vocational										
	harvest of crop	Education)										

\*Details of implementing agency: On May 2, 2016, the companies, Jayant Agro-Organics Limited, Arkema and BASF as well as the NGO Solidaridad signed a contract to foster sustainability in the castor oil. Under the name "Sustainable Castor Initiative– Pragati" (Hindi for "progress"), the four project members aim to improve the livelihood of castor farmers and contracted workers by supporting them to optimize yield and reduce environmental impact.

#### 8. (c) Details of CSR amount spent against other than ongoing projects for the financial year:

(1)	(2)	(3)	(4)	(5)		(6)	(7)		(8)
Sr.	Name of the	Item fromthe list of	Local	Location	of the	Amount	Mode of	Mode of im	plementation
No.	Project	activities inschedule VII	area	ргоје	ct.	spent	implementati	- Through i	mplementing
		to theAct.	(Yes/			for the	on - Direct	ag	ency.
			No).	State.	District.	project	(Yes/No).	Name	CSR
						(₹ in			registration
						Crores).			number.
1.	Model Farm	Clause (ii) of Schedule	Yes	Gujarat	Multiple	0.05	No	Solvent	CSR00008668
	Project	VII (Skill Development &			Districts	crores		Extractors	
		Vocational Education)						Association	
2.	Community	Clause (x) of Schedule	Yes	Gujarat	Multiple	0.085	No	Not A	pplicable
	Assistance	VII (rural development			Districts	Crores			
	– rural	projects )							
	development								
	projects								
3.	Community	Clause (i) of Schedule VII	Yes	Maharashtra	Multiple	0.22	No	Not A	pplicable
	assistance	of the Act, (promoting		&	Districts	сгогез			
	-Promoting	health care including		Gujarat					
	health care	preventive health care)							

STATUTORY REPORTS

# ANNEXURE III (contd..) Annual Report on CSR Activities

- 8. (d) Amount spent on Administrative Overheads: NIL
- 8. (e) Amount spent on Impact Assessment (if applicable): Not applicable
- 8. (f) Total amount spent for the financial year (8b+8c+8d+8e): ₹1.26 Crores

#### 8. (g) Excess amount for set off, if any:

Sr.	Particular	Amount (₹ in Crore)
No.		
(i)	Two percent of average net profit of the company as per section 135(5)	₹0.49 Crores
(ii)	Total amount spent for the Financial Year	₹1.36 Crores
	Excess amount spent for the financial year [(ii)-(i)]	₹0.87 Crores
(iv)	Surplus arising out of the CSR projects or programmes or activities of the previous financial	Nil
	years, if any	
(v)	Amount available for set off in succeeding financial years[(iii)-(iv)]	₹0.87 Crores

#### 9. (a) Details of Unspent CSR Amount for the preceeding three financial years: Not applicable

-					-	-		
5	Sr.	Preceding	Amount	Amount	Amount trans	sferred to any fund	specified under	Amount
1	No.	Financial	transferred	spentin the	Schedule	VII as per section 1	35(6), if any.	remaining to
		Year.	toUnspent	reporting	Nameof the	Amount (in ₹).	Date of transfer.	be spent in
			CSRAccount	Financial	Fund			succeeding
			undersection	Year(in ₹).				financial years.
			135 (6)(in ₹)					(in ₹)
					NOT APPL	ICABLE		

#### 9. (b) Details of Unspent CSR Amount for the preceeding three financial years: Not applicable

·					2	<b>2</b>		
(1)	(2)	(3)	(4)	(5)	(6)	(7)	(8)	(9)
Sr.	Project	Name	Financial	Project	Total amount	Amount spent on	Cumulative amount	Status of the
No	ID.	ofthe Project.	Year in which the project was commenced.		allocated for theproject (in ₹).		spentat the end of reporting Financial Year. (in ₹)	project - Completed /Ongoing.
					NOT APPLI			

# 10 In case of creation or acquisition of capital asset, furnish the details relating to the asset so created or acquired through CSR spent in the financial year (asset wise details):

Sr.	Particulars	Details
No.		
1.	Date of creation or acquisition of the capital asset(s)	NIL
2.	Amount of CSR spent for creation or acquisition of capital asset	NIL
3.	Details of the entity or public authority or beneficiary under whose name such capital asset is registered, their address etc.	Not applicable
4.	Provide details of the capital asset(s) created or acquired (including complete address and location of the capital asset)	Not applicable

11. Specify the reason(s), if the company has failed to spend two per cent of the average net profit as per section 135(5): Not Applicable

Hemant V. Udeshi

Managing Director

Deepak V. Bhimani Chairman of CSR Committee

Place: Mumbai Date: May 30,2022

# **ANNEXURE IV**

#### FORM NO. MR-3

SECRETARIAL AUDIT REPORT For the Financial year ended March 31, 2022 (Pursuant to section 204 (1) of the companies Act, 2013 and Rule no. 9 of the Companies (Appointment and Remuneration of Managerial Personnel rules, 2014)

To, The Members, Jayant Agro - Organics Limited, Mumbai.

I have conducted the secretarial audit of the compliance of applicable statutory provisions and the adherence to good corporate practices by Jayant Agro-Organics Limited (hereinafter called the Company). Secretarial audit was conducted in a manner that provided me in a reasonable basis for evaluating the corporate conducts/statutory compliances and expressing my opinion thereon.

Due to COVID 19 and lockdown it was not possible to check all documents physically so based on my verification of the Company's scanned documents, books, papers, minute books, forms and returns filed and other records maintained by the Company and also the information provided by the Company, its officers, agents and authorised representatives during the conduct of secretarial audit; I hereby report that in my opinion the Company has during the audit period covering the financial year ended on 31st March, 2022 (Audit Period) complied with the statutory provisions listed hereunder and also that the company has proper board-processes and compliance mechanism in place to the extent in the manner and subject to the reporting made hereinafter:

I have examined the books papers, minute books, forms and returns filed and other records maintained by the Company for the financial year ended on 31st March 2022 according to the provisions of:

- i) The Companies Act, 2013 (Act) and the rules thereunder;
- ii) Foreign Exchange Management Act, 1999 and the rules and regulations made thereunder to the extent of Foreign Direct Investment.
- iii) The Securities Contracts (Regulation) Act, 1956 ('SCRA') and the rules made there under;
- iv) The Depositories Act, 2018 and the Regulations and Byelaws framed there under;
- v) The following Regulations and Guidelines prescribed under the Securities and Exchange Board of India Act, 1992 ('SEBI Act'):-
  - (a) Securities and Exchange Board of India (Listing Obligations and Disclosure Requirements) Regulations, 2015;
  - (b) The Securities and Exchange Board of India (Substantial Acquisition of Shares and Takeovers) Regulations, 2011;
  - (c) The Securities and Exchange Board of India (Prohibition of Insider Trading) Regulations, 2015;

- (d) The Securities and Exchange Board of India (Issue of Capital and Disclosure Requirements) Regulations, 2018
- (e) The Securities and Exchange Board of India (Registrars to an Issue and Share Transfer Agents) Regulations, 1993 regarding the Companies Act and dealing with client;
- vi) All applicable Labour Laws
- vii) Factory's Act 1948
- viii) The Maharashtra Shop & Establishment Act, 2017
- ix) Environment Protection Act, 1986 and other environmental laws
- x) Hazardous Wastes (Management and Handling) Rules, 1989 and Amendment Rules, 2003
- xi) Indian Contract Act,1872
- xii) Income Tax Act,1961 and Indirect Tax Laws
- I have also examined compliance with the applicable clauses of the following:
- (i) Secretarial Standards issued by The Institute of Company Secretaries of India;
- (ii) Listing Agreements entered into by the Company with BSE Ltd. and the National Stock Exchange of India Ltd. and The Securities and Exchange Board of India (Listing Obligations and Disclosure Requirements) Regulations, 2015.

#### I further report that:

- a) The board of directors of the company is duly constituted with proper balance of executive directors, non-executive directors and independent directors. The changes in composition of the board of directors that took place during the period under review were carried out in compliance with the provisions of the Act.
- b) Adequate notice is given to all directors to schedule the board meeting and agenda and detailed notes on agenda were sent in advance and system exists for seeking and obtaining further information and clarifications on the agenda items before the meeting and for the meaningful participation at the meeting.
- c) Majority decision is carried through while the dissenting member's views are captured and recorded as part of the minutes.

I further report that there are adequate systems and processes in the company commensurate with the size and operations of the company to monitor and ensure compliance with applicable laws, rules, regulations and guidelines.

For V. V. Chakradeo & CO.

STATUTORY REPORTS

Place: Mumbai Date: May 30, 2022 UDIN: F003382D000435101

V. V. Chakradeo COP: 1705 FCS: 3382

# **ANNEXURE A**

To. The Members. Jayant Agro - Organics Limited, Mumbai

My report of even date is to be read along with this letter:

- 1. Maintenance of secretarial record is responsibility of the management of the Company. My responsibility is to express an opinion on these secretarial records based on our audit.
- 2. I have followed the audit practices and processes as were appropriate to obtain reasonable assurance about correctness of the contents of the secretarial record. The verification was done on test basis to ensure that the correct facts are reflected in secretarial records. I believe that the practices and processes, I followed provide a reasonable basis for our opinion.
- 3. I have not verified the correctness and appropriateness of financial records and books of accounts of the Company.

# FORM NO. MR-3 SECRETARIAL AUDIT REPORT

For the Financial year ended 31<sup>st</sup> March 2022 (Pursuant to section 204 (1) of the companies Act, 2013 and rule No. 9 of the Companies (Appointment and Remuneration of managerial Personnel rules, 2014)

## Τo,

The Members, Ihsedu Agrochem Private Limited, Mumbai.

I have conducted the secretarial audit of the compliance of applicable statutory provisions and the adherence to good corporate practices by Jayant Agro-Organics Limited (hereinafter called the Company). Secretarial audit was conducted in a manner that provided me in a reasonable basis for evaluating the corporate conducts/statutory compliances and expressing my opinion thereon.

Due to COVID 19 and lockdown it was not possible to check all documents physically so based on my verification of the Company's scanned documents, books, papers, minute books, forms and returns filed and other records maintained by the Company and also the information provided by the Company, its officers, agents and authorised representatives during the conduct of secretarial audit; I hereby report that in my opinion the Company has during the audit period covering the financial year ended on 31st March, 2022 (Audit Period) complied with the statutory provisions listed hereunder and also that the company has proper board-processes and compliance mechanism in place to the extent in the manner and subject to the reporting made hereinafter.

I have examined the books papers, minute books, forms and returns filed and other records maintained by the Company for the financial year ended on 31st March 2022 according to the provisions of:

- a) The Companies Act, 2013 (Act) and the rules thereunder;
- b) Foreign Exchange Management Act, 1999 and the rules and regulations made thereunder to the extent of Foreign Direct Investment;
- c) All applicable Labour Laws;

- 4. Wherever required. I obtained management representation about the compliance of laws, rules, regulations, norms and standards and happening of events.
- 5. The compliance of the provisions of the Corporate and other laws, rules, regulations, norms and standards is the responsibility of the management. My examination was limited to the verification of procedure on test basis.
- 6. The secretarial audit report is neither an assurance as to the future viability of the Company nor of the efficiency or effectiveness with which the management has conducted the affairs of the Company.
- 7. I have reported in my audit report, only those noncompliances, especially in respect of filing of applicable forms/ documents, which in my opinion are material and having major bearing on the financials of the Company.

#### For V. V. Chakradeo& CO.

Place: Mumbai	V. V. Chakradeo
Date: May 30, 2022	COP: 1705 FCS: 3382

- d) Factory's Act 1948;
- e) The Maharashtra Shop & Establishment Act, 2017;
- f) Environment Protection Act, 1986 and other environmental laws:
- g) Hazardous Wastes (Management and Handling) Rules, 1989 and Amendment Rules. 2003:
- h) Indian Contract Act, 1872;

i) Income Tax Act, 1961 and Indirect Tax Laws.

I have also examined compliance with the applicable clauses of the followina:

(i) Secretarial Standards issued by The Institute of Company Secretaries of India.

#### I further report that:

- a) The board of directors of the company is duly constituted with proper balance of executive directors, non-executive directors and independent directors. The changes in composition of the board of directors that took place during the period under review were carried out in compliance with the provisions of the Act.
- b) Adequate notice is given to all directors to schedule the board meeting and agenda and detailed notes on agenda were sent in advance and system exists for seeking and obtaining further information and clarifications on the agenda items before the meeting and for the meaningful participation at the meeting.
- c) Majority decision is carried through while the dissenting member's views are captured and recorded as part of the minutes.

I further report that there are adequate systems and processes in the company commensurate with the size and operations of the company to monitor and ensure compliance with applicable laws, rules, regulations and guidelines.

#### For V. V. Chakradeo & CO.

Place: Mumbai Date: May 10, 2022 UDIN: F003382D000299777

V. V. Chakradeo COP: 1705 FCS: 3382

To, The Members, Ihsedu Agrochem Private Limited, Mumbai

My report of even date is to be read along with this letter:

- 1. Maintenance of secretarial record is responsibility of the management of the Company. My responsibility is to express an opinion on these secretarial records based on my audit.
- 2. 2.1 have followed the audit practices and processes as were appropriate to obtain reasonable assurance about correctness of the contents of the secretarial record. The verification was done on test basis to ensure that the correct facts are reflected in secretarial records. I believe that the practices and processes, I followed provide a reasonable basis for my opinion.
- 3. I have not verified the correctness and appropriateness of financial records and books of accounts of the Company.

## **ANNEXURE V**

#### A. Conservation of Energy

In line with company s commitment towards conservation of energy, all plants continued with their endeavour to make more efficient use of energy through improved operational and maintenance practices.

The Company is continuously putting efforts to improve Energy Management by way of monitoring energy related parameters on regular basis. The Company is committed to transform energy conservation into a strategic business goal fully along with the sustainable development of Energy Management System. To achieve the above objectives the following measures are undertaken by the Company:

- (a) In Energy audit suggested points are implemented.
- (b) Power factor is maintained near unity (at optimum level) and few power capacitors are replaced with efficient power capacitor. APFC also installed and commissioned.
- (c) Energy efficient LED Lights are installed by replacing conventional lights at plant, street light & office area, etc.
- (d) Electric Motors are replaced with EFF for better efficiency and Energy saving.
- (e) Air lines are modified to reduce consumption of Air and reduction in power consumption of air compressor.
- (f) Old cooling towers were replaced with new Energy efficient Cooling Tower
- (g) Auto drains traps installed on receivers
- (h) Hot water tanks insulation strengthens to minimize radiation loss.
- (i) Windmill are efficiently operative to generate clean DOWEL
- (j) The thermal energy is generated by using eco-friendly Castor De-Oiled Cake.
- (k) Optimum use of high capacity boiler with advanced PLC for catering steam from single source.

42

- 4. Wherever required, I obtained management representation about the compliance of laws, rules, regulations, norms and standards and happening of events.
- 5. The compliance of the provisions of the Corporate and other laws, rules, regulations, norms and standards is the responsibility of the management. My examination was limited to the verification of procedure on test basis.
- 6. The secretarial audit report is neither an assurance as to the future viability of the Company nor of the efficiency or effectiveness with which the management has conducted the affairs of the Company.
- 7. I have reported in my audit report, only those non compliances, especially in respect of filing of applicable forms/ documents, which in my opinion are material and having major bearing on the financials of the Company.

For V. V. Chakradeo& CO.

Place: Mumbai Date: May 10, 2022

V. V. Chakradeo COP: 1705 FCS: 3382

- (l) All heating and cooling system insulation are structured to minimise heat/radiations loss.
- (m) The Company in its ordinary course of operations undertakes expenses which are in the nature of capital as well as operational on energy conservation equipments.
- B. Technology Absorption, Adoption and Innovation and Research & Development (R&D):

Research and technology helps create superior value by harnessing internal research and development skills and competencies and creates innovations in emerging technology domains related to the Company s businesses. Research and technology focuses on

- (i) new products, processes and product development to support existing business, create breakthrough technologies for new businesses and upgradation of the quality to maintain leadership position in Castor industry.
- (ii) Benefits derived as a result of the above efforts: -
  - New Product introduced for export and local markets
  - Cost reduction in existing process.
  - Improvements in quality of various products

(iii) Expenditure on R&D: Provided in the notes to accounts

C. Foreign Exchange Earning and Outgo: Details of Foreign Exchange used and earned are provided in Notes on Financial Statements.

For and on behalf of the Board of Directors

Place: Mumbai Date: May 30, 2022 Abhay V. Udeshi Chairman

## **ANNEXURE VI**

Disclosure under section 197 (12) and Rule 5 (1) of the Companies (Appointment and Remuneration of Managerial Personnel) Rules, 2014

(i) the ratio of the remuneration of each director\* to the median remuneration of the employees of the company for the financial year & the percentage increase in remuneration of each director, Chief Financial Officer, Chief Executive Officer, Company Secretary or Manager in the financial year;

Sr.	Director	Remuneration	% Increase	Median Remuneration	Ratio
No.		(₹ In Lakhs)	/ Decrease	(₹ In Lakhs)	
1	Mr. Abhay. V. Udeshi, Chairman & Whole – time Director	91.35	17%	6.32	14.46
2	Mr. Hemant V. Udeshi, Managing Director	86.70	20%	6.32	13.72
3	Dr. Subhash V. Udeshi, Whole-time Director	88.91	18%	6.32	14.07
4	Mr. Varun A. Udeshi, Whole-time Director	80.73	-25%	6.32	12.78
4	Mr. Vikram V. Udeshi, Chief Financial Officer	91.61	15%	6.32	14.50
5	Mr. Dinesh M Kapadia, Company Secretary	34.55	4%	6.32	5.47

\*Since the Independent Director are not paid remuneration apart from sitting fees for attending the meetings of the Company, details of only executive directors are incorporated.

ii	The percentage increase in the median remuneration of employees in the	8%
	financial year	
iii	The number of permanent employees on the rolls of company	382

iv	Average percentile increase already made in the salaries of employees	Average salaries increased of employees
	other than the managerial personnel in the last financial year and	in the financial year was 10% and average
	comparison with the percentile increase in the managerial remuneration	remuneration increase of managerial
	and justification thereof	personnel was 4.2%

v It is hereby affirmed that the remuneration paid during the year is as per the Remuneration Policy of the Company

For and on behalf of the Board of Directors

Place: Mumbai. Date: May 30, 2022 Abhay V. Udeshi Chairman

### **CORPORATE GOVERNANCE REPORT**

#### 1. Company's Philosophy:

Jayant Agro-Organics Limited's business objective and that of its management and employees is to conduct the business operations in such a way as to create the value that can be sustained over the long terms for customers, stakeholders, employees, business partners. The Company is conscious of the fact that the success of an organization is a reflection of professionalism, conduct and ethical values of its management and employees. In addition to compliance with the regulatory requirements, the Company endeavors to ensure that high-end standards of ethics and responsible conduct are met throughout organization.

#### 2. Board of Directors:

i) The majority of the Directors on the Board are Non-Executive & Independent Director. The composition of the Board is in conformity with SEBI (Listing

other companies are given below:

Sr.	Name of	DIN	Category (Executive	No. of Board	Last	No. of	Meml	per of
No	Director		/ Non – Executive /	Meetings	AGM	Directorship	Committe	e in other
			Independent)	attended	Attended	(s) held in	Public Compan	
				during the	(Yes/No.)	other Public	Chairman	Member
				year 2021-	26.09.2020	Companies	chairman	member
				2022				
1.	Mr. Abhay V. Udeshi #	00355598	Promoter Group – Executive Director	5	Yes	8		1
2.	Mr. Hemant V. Udeshi #	00529329	Promoter – Executive Director	5	Yes	1		
3.	Dr. Subhash V. Udeshi #	00355658	Promoter Group – Executive Director	5	Yes	3		
4.	Mr. Varun A. Udeshi##	02210711	Promoter Group – Executive Director	5	Yes	-		
5.	Mr. Jayasinh V. Mariwala*	00182835	Independent & Non – Executive Director	1	Not Applicable	3		
6.	Mr. Sanjay J. Mariwala**	01111537	Independent & Non – Executive Director	1	Yes	9		
7.	Mr. Vijay Kumar Bhandari	00052716	Independent & Non – Executive Director	5	Yes	6	4	6
8.	Mr. Mukesh C. Khagram	00437042	Independent & Non – Executive Director	5	Yes	2	1	2
9.	Mr. Deepak V. Bhimani***	00276661	Independent & Non – Executive Director	5	Yes			
10.	Mrs. Sucheta N Shah	00322403	Independent & Non – Executive Director	5	Yes	4	1	2

#### v) Names of listed entities where the above mentioned persons are Directors:

	Name of person appointed as director of Name of the listed entity the listed entity		Category of Directorship
1	Mr. Vijay Kumar Bhandari	HSIL Limited	Independent & Non – Executive Director Independent & Non – Executive Director
2	Mrs. Sucheta N. Shah		Nominee Director Independent & Non – Executive Director

None of the Non-Executive & Independent Director has any material pecuniary relationship or transactions with the Company except to the extent of their Shareholding. Necessary information as mentioned in SEBI Listing Regulations, has been from time to time presented before the Board for their consideration.

Obligations and Disclosure Requirements) Regulations 2015 [SEBI Listing Regulations / SEBI LODR].

- ii) None of the Director on the Board hold directorship / serve as Independent Director in more than seven (7) listed companies. Further, none of the Director is a Member of more than ten (10) Committees or Chairman of more than five (5) Committees, across all the listed companies in which he/she is a Director. Necessary disclosures regarding Committee positions and Directorships in other public companies as at March 31, 2022 have been made by the Directors.
- iii) None of the Director who is serving as a Wholetime Director in any listed Company is serving as an Independent Director in more than three (3) listed companies.

iv) The names and categories of the Directors on the Board, their attendance at Board Meeting, Annual General Meeting held during the year and the number of Directorships and Committee Chairmanships / Memberships held by them in

> \*\* Appointed with effect from July 31,2021. \*\*\* Resigned with effect from May 30, 2022

> > REPORTS STATUTORY

vi) Skills / Expertise / Competencies of the Board of Directors

The following is the list of core skills / expertise / competencies identified by the Board of Directors as required in the context of the Company's business and the said skills are available with Board Members:

- a) Knowledge on Company's businesses (Castor Based Derivatives / Oleo Chemicals), policies and culture (including the Mission, Vision and Values) major risks / threats and potential opportunities and knowledge of the industry in which the Company operates;
- b) Behavioral skills attributes and competencies to use their knowledge and skills to contribute effectively to the growth of the Company;
- c) Business Strategy, Sales & Marketing, Corporate Governance, Forex Management, Administration, Decision Making;
- d) Financial and Management skills;
- e) Technical / Professional skills and specialized knowledge in relation to Company's business;

The below list summarizes the key skills, expertise and competence that the Board thinks necessary for proper functioning in the context of the Company's business and industry as against the Directors possessing the same:

				Ski	ls, expertise a	and competenc	e		
Name of Directors	Specialized Knowledge about Company's business	Behavioral skills	Business Strategy		Corporate Governance	Forex Management	Administration & Decision Making	Financial & Management skills	Technical / Professional skills
Mr. Abhay V. Udeshi	~	~	~	✓	~	~	~	~	✓
Mr. Hemant V. Udeshi	~	~	~	~	~	~	~	~	~
Dr. Subhash V. Udeshi	~	~	~	~	~	~	~	~	✓
Mr. Varun A. Udeshi	~	~	~	~	~	~	~	~	✓
Mr. Sanjay J. Mariwala*	~	~	~	-	~	~	-	~	✓
Mr. Vijay Kumar Bhandari	~	~	~	_	~	~	_	~	✓
Mr. Mukesh C. Khagram	~	~	~	-	~	~	-	~	✓
Mr. Deepak V. Bhimani**	~	~	~	_	~	~	_	~	✓
Mrs. Sucheta N Shah	~	~	~	_	~	1	_	1	✓

\* Appointed with effect from June 30, 2021.

\*\* Resigned with effect from May 30, 2022

In the opinion of Board, the Independent Directors of the Company fulfill the conditions specified in SEBI Listing Regulations and Companies Act, 2013 ("the Act") and are independent of the management.

As for the year ended March 31, 2022 company has 5 Independent Directors on the Board of the Company

#### 3. Board Meetings

The information as set out in Regulation 17 read with part A of Schedule II of SEBI Listing Regulations was provided to the Board and the Board Committees to the extent it is applicable and relevant. During the year under review, five (5) Board Meetings were held on May 15, 2021, July 31, 2021, October 30, 2021, December 10, 2021 and February 12, 2022.

During the under review, the Board of Directors had also approved circular resolutions on June 30, 2021.

#### 4. Familiarization of Director:

The Company through its Nomination and Remuneration Committee has put in place a formal procedure for appointment of Director whereby a letter of appointment is given to the Director to inter alia explain the role, duties, functions and responsibilities of the Director so appointed. Additionally, as per the provisions of the Act and SEBI Listing

# CORPORATE GOVERNANCE REPORT (contd..)

Regulations all Directors are familiarized with the business operations, organization structure, functioning of various departments, internal control processes and other relevant information. Further, on an ongoing basis as a part of Agenda of Board / Committee Meetings, presentations are regularly made to the Independent Directors on various matters interalia covering the Company's and its subsidiaries/associates businesses and operations, industry and regulatory updates, strategy, finance, risk management framework, role, rights, responsibilities of the Independent Directors under various statutes and other relevant matters. The detailed familiarization program is posted on the Company's website www.jayantagro.com.

#### 5. Insider Trading Code

The Company has adopted an 'Company Code to Regulate, Monitor and Report Trading by Directors, Promoters, Designated Employees and Specified Connected Persons of the Company and Material Subsidiaries of the Company ("the Code") in accordance with the SEBI (Prohibition of Insider Trading) Regulations, 2015 (The PIT Regulations). The Code is applicable to Promoters, Member of Promoter's Group, all Directors and such Designated Employees who are expected to have access to unpublished price sensitive information relating to the Company. The Company Secretary is the Compliance Officer for monitoring adherence to the said PIT Regulations. The Company has also formulated 'The Code of Practices and Procedures for Fair Disclosure of Unpublished Price Sensitive Information (UPSI)' in compliance with the PIT Regulations. This Code is displayed on the Company's website viz. www.jayantagro.com. The Company has also formulated "Policy on Inquiry" in case of leak of UPSI.

#### 6. Committees of the Board

#### A. Audit Committee:

The Audit Committee is constituted in line with the provisions of Regulation 18 of SEBI Listing Regulations, read with Section 177 of the Act. Mr. Vijay Kumar Bhandari is the Chairman of the Committee. Mr. Abhay V. Udeshi, Mr. Mukesh C. Khagram, Mr. Deepak V. Bhimani and Mr. Sanjay J. Mariwala are the other members of the Committee.

Post the closure of the financial year, Mr. Deepak V. Bhimani has resigned from the directorship of the Company and accordingly cease to be Member of the Audit Committee with effect from May 30, 2022. Mrs. Sucheta N. Shah was inducted as member of Audit Committee with effect from May 30, 2022.

Five (5) Audit Committee Meetings were held on May 15, 2021, July 31, 2021, October 30, 2021, December

10, 2021 and February 12, 2022. The Composition and the attendance of Audit Committee is as under:

Sr No.	Name of Director	Designation	No. of Meeting Attended
1.	Mr. Jayasinh V. Mariwala#	Chairman	1of 1
2.	Mr. Vijay Kumar Bhandari##	Chairman	5 of 5
3.	Mr. Abhay V. Udeshi	Member	5 of 5
4.	Mr. Mukesh C. Khagram	Member	5 of 5
5.	Mr.Deepak V. Bhimani <sup>###</sup>	Member	5 of 5
6.	Mr. Sanjay J. Mariwala####	Member	2 of 5

# Resigned w.e.f May 15,2021

\*\*\* Appointed as Chairman of the Audit Committee w.e.f July 31,2021 \*\*\*\* Resigned with effect from May 30,2022

\*\*\*\*\* Appointed as the member of the audit committee w.e.f June 30, 2021.

The Chief Financial Officer, Statutory Auditor and Internal Auditor are regular invitees to the meetings of the Audit Committee. The Company Secretary acts as Secretary to the Committee.

The Board of Directors notes the minutes of the Audit Committee Meetings at the Board Meetings.

The terms of reference of the Audit Committee covers all matters as specified under SEBI Listing Regulations, and also as required under Section 177 and other applicable provisions of the Act. All the Committee members are financially literate. The Chairman of the Audit Committee, Mr. Vijay Kumar Bhandari was present at the 29th AGM of the Company held on September 13, 2021.

#### B. Nomination and Remuneration Committee:

The Nomination and Remuneration Committee of the Company is constituted in line with the provisions of Regulation 19 of the SEBI Listing Regulations read with Section 178 of the Act. Mr. Jayasinh V Mariwala, Chairman of the Committee has resigned w.e.f May 15, 2021. Mr. Mukesh C. Khagram and Mr. Deepak V. Bhimani are the other members of the Committee. During the year under review, Mr. Vijay Kumar Bhandari and Mr. Sanjay J. Mariwala were appointed as member and chairman of the committee w.e.f. June 30, 2021. The terms of reference include the matter specified under SEBI Listing Regulations and also as required under Section 178 and other applicable provisions of the Act.

The Committee is, inter alia, authorized to identify persons who are qualified to become Directors and who may be appointed in Senior Management, evaluation of Directors performance, formulating criteria for determining qualifications, positive attributes and independence of a director and recommending policy relating to the remuneration for the Directors, Key Managerial Personnel and other employees. During the year, two meetings of the Committee were held on May 15, 2021 and October 16, 2021. The details of attendance of the members of the Nomination and Remuneration Committee are as follows:

Sr. No.	Name of Director	Designation	No. of Meeting Attended
1.	Mr. Jayasinh V. Mariwala#	Chairman	1 of 2
2.	Mr. Sanjay J Mariwala ##	Chairman	1 of 2
3.	Mr. Mukesh C. Khagram	Member	2 of 2
4.	Mr. Deepak V. Bhimani <sup>###</sup>	Member	2 of 2
5.	Mr. Vijay Kumar Bhandari####	Member	1 of 2

# Resigned w.e.f May 15, 2021

## Appointed as Chairman of the Committee w.e.f. June 30, 2021 ###Resigned with effect from May 30, 2022

#### Appointed as the member of the committee w.e.f. June 30, 2021

#### **Remuneration Policy**

The remuneration policy of the Company includes appointment of Director, Key Managerial Personnel and Senior Management and review of their remuneration on a timely basis. As required in terms of the said policy, the Board of Directors of the Company carry out performance evaluation on a yearly basis to assess the performance of Executive, Non-Executive and Independent Directors, its committees and board as a whole.

The criteria of making payments to Non-Executive directors is governed as per Nomination & Remuneration policy of the Company.

#### Details of remuneration to Directors

(I) Details of Remuneration to Executive Director

Sr. No.	Executive Directors	Salary	Perquisites, Commission and Bonus	Company's Contribu- tion to Funds	Total
1	Mr. Abhay V. Udeshi Chairman & Whole- Time Director	83.81	2.00	5.54	91.35
2	Mr. Hemant V. Udeshi Managing Director	79.16	2.00	5.54	86.70
3	Dr. Subhash V. Udeshi Whole – Time Director	81.37	2.00	5.54	88.91
4	Mr. Varun A. Udeshi Whole – Time Director	75.57	-	5.16	80.73
Tota	al	319.91	6.00	21.78	347.69

The appointment is subject to termination by 6 months' notice, in writing, on either side or as agreed mutually. Tenure of appointment is 5 years for Mr. Abhay V. Udeshi, Dr. Subhash V. Udeshi, Mr. Hemant V. Udeshi and Mr. Varun A. Udeshi from the date of appointment. No severance fee payable to any Executive Director, including Managing Director.

The Company does not have any Scheme for grant of Stock Options to its Directors or Employees, at present.

(II) Non-Executive Directors were paid Sitting fees of Rs. 22,000/- plus Rs. 3000/- fees per meeting for attending the meeting of Board / Committee as approved by the Board which was within the limit as prescribed under the Act, the details of which are:

	Remune	ration during 2021-2022
Sr. No.	Name of the Director	Amount (₹ in Lakhs)
1.	Mr. Jayasinh V. Mariwala#	₹ 0.66
2.	Mr. Vijaykumar Bhandari	₹ 3.08
3.	Mr. Mukesh C Khagram	₹ 3.30
4.	Mr. Deepak V. Bhimani##	₹ 3.52
5.	Mrs. Sucheta N Shah	₹1.98
6.	Mr. Sanjay J. Mariwala###	₹1.32

# Resigned w.e.f May 15, 2021

##Resigned w.e.f May 30, 2022
###Appointed w.e.f. on June 30.2021

Except for the sitting fees payable to Non-Executive Independent Directors, there is no other pecuniary or business relationship between Non-Executive Independent Directors and the Company.

#### (III) Disclosure of shareholding of Non-Executive Directors:

	5	
Sr. No.	Name of the Director	Shares held on 31-03- 2022 (own or held by/ for other persons on beneficial basis)
1.	Mr. Jayasinh V. Mariwala	Nil
2.	Mr. Vijay Kumar Bhandari	Nil
3.	Mr. Mukesh C. Khagram	Nil
4.	Mr. Deepak V. Bhimani	Nil
5.	Mrs. Sucheta N Shah	Nil
6.	Mr. Sanjay J. Mariwala	Nil

#### Performance Evaluation

The Board of Directors has carried out an annual evaluation of its own performance, Board Committees, and Executive, Non-Executive and Independent director pursuant to the provisions of the Act and the corporate governance requirements as prescribed by the SEBI Listing Regulations.

The performance of the board was evaluated by seeking inputs from all the directors on the basis of criteria such as the Board composition and structure, effectiveness of board processes, information and functioning, etc. as provided by the Guidance Note on Board Evaluation issued by the SEBI.

The performance of the Committees was evaluated by the board after seeking inputs from the committee members on the basis of criteria such as the composition of committees, effectiveness of committee meetings, etc. The Board and the Nomination and Remuneration Committee (NRC) reviewed the performance of individual director on the basis of criteria such as the

# CORPORATE GOVERNANCE REPORT (contd..)

contribution of the individual director to the board and committee meetings like preparedness on the issues to be discussed, meaningful and constructive contribution and inputs in meetings, etc. The Board and NRC further reviewed the performance of the Board as a whole and its various Committees.

In a separate meeting of Independent Directors, performance of non-independent directors and the board as a whole was evaluated. The outcome of the evaluation exercise was discussed and deliberated at the respective meetings of the Board of Directors and Committees of the Board. The Board of Directors also expressed their satisfaction towards the process followed by the Company for evaluating the performance of the Directors, Board and its Committees.

#### C. Stakeholders Relationship Committee:

The Stakeholder's Relationship Committee is constituted in line with the provisions of Regulation 20 of SEBI Listing Regulations read with Section 178 of the Act and rules made thereunder. Mrs. Sucheta N Shah is the Chairperson of the Committee. Mr. Abhay V. Udeshi, Mr. Hemant V. Udeshi & Dr. Subhash V. Udeshi are the other members of the Committee. During the year under review, one (1) Stakeholder Relationship Committee was held on July 30, 2021. The Composition and the attendance are as under:

Sr. No.	Name of the Director	Designation	No. of Meeting Attended
1.	Mrs. Sucheta N. Shah	Chairperson	1 of 1
2.	Mr. Abhay V. Udeshi	Member	1 of 1
3.	Mr. Hemant V. Udeshi	Member	1 of 1
4.	Dr. Subhash V. Udeshi	Member	1 of 1

Mr. Dinesh M Kapadia, Company Secretary, is also the Compliance Officer of the Company

# Details of complaints received in 2021-2022 from Shareholders:

(1) Opening balance	NIL
(2) Received during the year	2
(3) Resolved during the year	2
(4) Closing balance	NIL

#### D. Risk Management Committee:

Pursuant to SEBI (Listing Obligations and Disclosure Requirements) (Second Amendment) Regulations, 2021 (notification dated May 5, 2021) top 1000 Companies as per Market Capitalisation of immediate previous year are required to constitute Risk Management Committee (RMC). Accordingly, the Board of Directors vide circular resolution dated June 30, 2021 approved the constitution of RMC. Mr. Sanjay J. Mariwala was appointed as the Chairperson of the Committee. Mr. Abhay V. Udeshi, Mr. Vikram V. Udeshi were appointed as members of the Committee. During the year under review, two (2) Risk Management Committee Meetings were held on July 21, 2021 & January 24, 2022.The Composition and the attendance is as under:

Sr. No.	Name of the Director	Designation	No. of Meeting Attended
1.	Mr. Sanjay J. Mariwala	Chairman	2 of 2
2.	Mr. Abhay V. Udeshi	Member	2 of 2
3.	Mr. Vikram V. Udeshi	Member	2 OF 2

#### E. Corporate Social Responsibility (CSR)

As a part of Company's initiative under the "Corporate Social Responsibility" (CSR) drive, the Company has undertaken projects in areas of rural development, promoting health care and education and providing vocational education for the livelihood of the backward class of the society, community assistance during "COVID-19 Pandemic". These projects are in accordance with Schedule VII of the Act and the Company's CSR policy.

In the view of the above, the Company has constituted a CSR Committee in line with the provisions of Section 135 of the Act.

The broad terms of reference of CSR Committee are as follows:

- Formulate and recommend to the Board, a CSR Policy indicating the activities to be undertaken by the Company as specified in Schedule VII of the Act;
- Recommend the amount of expenditure to be incurred on the activities referred to above;
- Monitor CSR Policy of the Company from time to time.

The CSR Committee comprises of 3 directors namely, Mr. Deepak V. Bhimani, Mr. Abhay V. Udeshi and Mr. Hemant V. Udeshi. Mr. Deepak V. Bhimani is the Chairman of the Committee. The CSR Committee meeting was held on May 08, 2021. The Committee reviewed and recommended to the Board, the CSR activities undertaken by the Company during the year under review. The details of the CSR initiatives of the Company are available in the CSR Report annexed along with this Report. The CSR Policy has been placed on the website of the Company and can be accessed through the following link: www.jayantagro.com.

Post the closure of the financial year, Mr. Deepak V. Bhimani has resigned from the Directorship of the Company and ceases to be Chairman of the CSR Committee with effect from May 30, 2022. Mr. Mukesh C. Khagram was inducted as Chairman of CSR Committee with effect from May 30, 2022.

The Sustainable Castor Initiative - Project Pragati (Hindi for "Progress"), a project initiated since year 2016 by Your Company along with BASF SE and Arkema France as well as NGO Solidaridad, reached towards end of Phase II of the Project. The Project has continued to train the farmers of Good Agricultural Practices, Health and Safety and Environment Awareness. The key highlights during the year are as under

- More than 5800 castor farmers certified in SuCCESS code
- Conducted Capacity Building Training sessions with the Farmers
- Training sessions with external subject experts for Phase II lead farmers
- Learning session on SuCCESS Auditors' Online Training Programme conducted with auditors from empaneled bodies
- Pilot audit of 1000+ farmers conducted by a thirdparty agency
- Distribution of PPE kit to the farmers
- Added new villages in the districts of Sabarkantha and Banaskantha

The Sustainable Castor Association – Section 8 Company founded by your Company along with Arkema, BASF and Solidaridad is custodian of the Sustainability Code titled SuCCESS (Sustainable Castor Caring for Environment and Social Standards) now has memberships from Companies across the globe. The Association has now also empanelled external auditors to audit contributors in the Castor value chain i.e. from farmers to downstream users.

In addition to the "Pragati" initiative, During the year under review your Company was also involved in several projects involving the welfare of farmers, including one by The Solvent Extractors Association of India (SEA), SEA Castor Model farms entails synergies against declining productivity, resource wastages. It has developed unique, evidence based and wellbalanced approach towards resource utilization. In doing so, the Project also seeks to address country priorities for designing and/or implementing strategies to adopt climate resilient agricultural practices, based on inherent linkages between resource depletion and its impacts on adaptive capacities of rural populations. In addition to SEA project, the Company, also made contribution towards community assistance programs, healthcare assistance programs and supported programs during the COVID-19 pandemic.

Your company through, "Kalyan Foundation", a trust with whom the company is associated along with its subsidiary, Ihsedu Agrochem Pvt. Ltd, in conjunction with progressive farmers are continuing with the project of developing model farms for the education and development of the castor industry wherein the farms are able to achieve a yield of over 6 tons per hectare which is more than 3 times the average yields. It is both the vision and the mission of the company to carry this productivity potential developed by agricultural universities to translate productivity for farmers on the field by providing extension services at the ground level. This projects & initiatives will contribute towards fulfilling the vision of our Prime Minister of doubling the farmer's income.

#### 7. Independent Directors Meeting:

Schedule IV to the Act and provisions of SEBI Listing Regulations inter alia, prescribes that the Independent Directors of the Company shall hold at least one meeting in a year, without the attendance of the Non – Independent Directors and members of the Management.

During the year, a meeting of Independent Directors was held on July 31, 2021, December 10, 2021 and February 12, 2022. The Independent Directors reviewed the performance of the non-independent directors (including the Chairman of the Board) and the Board as a whole and assessed the quality, quantity and timeliness of flow of information between the Company, Management and the Board that is necessary for the Board to effectively and reasonably perform their duties.

#### 8. Details of General Body Meetings for the Last Three Years: (i) Location and time, where last General Meetings held :

(1)					
	Year Location D		Date / Time	Special Resolutions Passed	
	2020-2021 (29 <sup>th</sup> AGM) Through Video-Conference / Other Audio Visual Means. 13. Deemed venue was 701, Tower 'A', Peninsula Business 11.		13.09.2021	5	
	2019-2020 (28 <sup>th</sup> AGM)	Park, Senapati Bapat Marg, Lower Parel (West), Mumbai - 400013	26.09.2020 11.00 a.m.	2	
	2018-2019 (27 <sup>th</sup> AGM)	Royal Banquets (Formerly known as M. C. Ghia Hall), Bhogilal Hargovindas Bldg., 4th floor,18/20, K. Dubash Marg, Mumbai 400001		7	

# CORPORATE GOVERNANCE REPORT (contd..)

(ii) No Special Resolution was passed through Postal Ballot during financial year 2021-22. Further, no Special Resolution is proposed to be passed through Postal Ballot as on the date of this Report.

#### 9. Disclosures:

#### (A) Related Party Transactions:

There are no materially significant related party transactions i.e. transactions of the Company of material nature, with its Promoters, Directors or Management, their subsidiaries or relatives etc., that may have potential conflict with the interest of the Company at large.

However, the details of transactions with related parties are made in Notes to the Accounts.

The Company has formulated the Related Party Transaction Policy which is disclosed on its website viz. <u>www.jayantagro.com</u>.

(B) The Company has complied with all requirements specified under the Act and SEBI Listing Regulations as well as other guidelines as prescribed by SEBI. There were no strictures/penalties imposed by any Statutory Authority during last three years.

#### (C) CEO /CFO Certification:

A certification from the CEO and CFO in terms of provisions of SEBI Listing Regulations was presented before the Board at the Board Meeting held on May 30, 2022 to approve the Audited Annual Accounts for the year ended March 31, 2022.

#### (D) Subsidiary Companies:

The Audit Committee reviews the Consolidated Financial Statements of the Company and the investments made by its subsidiary companies. The Board is regularly made aware of the developments and the progress of its subsidiary companies.

The Company has five subsidiary Companies out of which one (1) is material unlisted subsidiary company. The Company has formulated a policy for determining 'material subsidiaries' which is disclosed on its website viz. <u>www.jayantagro.com</u>.

#### (E) Whistle Blower Policy:

The Company has formulated Whistle Blower Policy for vigil mechanism as defined under Act & Regulation 22 of SEBI Listing Regulations for directors and employees to report unethical behavior, fraud or violation of the code of conduct of the Company. The policy provides adequate safeguards against victimization of director(s) /employee(s) who avail of the mechanism and also provide for direct access to the Chairman of the Audit Committee. During the year under review, no employee was denied access to the Audit Committee. During the year under review, there was no instance of whistle blower reported.

#### (F) Commodity Price & Risk Hedging Activities:

Since the basic raw material of the Company is Castor Seed and being a commodity, the Company is exposed to the risk of price fluctuation of raw material as well as finished goods. The Company manages the Commodity risks through forward booking and inventory management. The Company maintains its reputation for quality, product differentiation and service to mitigate the impact of price risk on finished goods. The details of commodity price risk is further provided in the notes to accounts forming part of this Annual Report.

#### (G) Foreign Exchange Risks:

As nearly 80% of the produce of the Company as well as its subsidiary is exported, the management of the Company closely monitors the Foreign Exchange fluctuation. The Company has set various parameter in its foreign exchange management policy to adverse risk associated with foreign exchange. A report is presented before the Board of Directors on quarterly basis showing the foreign exchange exposure taken by the Company. The details of Foreign Exchange risk are further provided in the notes to accounts forming part of this Annual Report.

(H) The Company has adhered to all mandatory requirements of Corporate Governance as required under SEBI Listing Regulations and has duly made the disclosure of the Compliance as per the requirement of SEBI Listing Regulations. The Board of Directors have also adopted some of the non – mandatory Corporate Governance under SEBI Listing Regulations.

#### (I) Details of utilization of funds:

There were no instances of raising funds through preferential allotment or qualified institutions placement as specified under Regulation 37(7A) of SEBI Listing Regulations

 (J) Disclosures in relation to the Sexual Harassment of Women at Workplace (Prevention, Prohibition and Redressal) Act, 2013:

Number of Complaints filed during the year	Number of Complaints disposed of during the financial year	Number of Complaints pending as on end of the financial year
	NIL	

- (K) In terms of amendment to SEBI Listing Regulations the Board of Directors confirms that during the year, it has accepted all the recommendations received from its mandatory committees.
- (L) During the financial year 2021-22, the total fees for all services paid by the Company, its associates and subsidiaries on a consolidated basis to the statutory Auditor, M/s. Vatsaraj & Co., Chartered Accountants and all entities of M/s. Vatsaraj & Co., forms part of notes to the financial statements.

(M) A certificate from M/s V. V. Chakradeo & Co., Company Secretaries, as to the directors of the Company not being debarred or disqualified is annexed along with this report.

#### 10. Means of Communication:

Quarterly / Half Yearly results being put on the Company's Website, and also released in the News Papers, viz: Business Standard (English), all editions and Sakal (Marathi). The Company's Website: <u>www.jayantagro.com</u>

#### 11. General Shareholder Information:

· ·		
(1)	Annual General Meeting Date and Time, Venue	30 <sup>th</sup> Annual General Meeting is scheduled on <b>Saturday, August 27, 2022 at 11.00</b> <b>a.m.</b> through VC/OAVM
(2)	Financial Calendar (Tentative) Financial Year: From April 1, 2022 to March 31, 2023	Financial Reporting for the quarter ended June 30, 2022 – will be in and around mid of August, 2022 September 30, 2022 – will be in and around mid of November, 2022 December 31, 2022– will be in and around mid of February, 2023 March 31, 2023 (Results for year-end) - will be in and around mid of May, 2023 end Annual General Meeting for the year ended on March 31, 2023 – Before September, 2023
(3)	Book Closure date	Saturday, July 23, 2022 to Thursday, July 28, 2022
(4)	Record date	Friday, July 22, 2022
(5)	Dividend payment date	Dividend will paid within 30 days from the date of declaration.
(6)	Registered Office and address for correspondence.	701, Tower "A", Peninsula Business Park, Senapati Bapat Marg, Lower Parel (West) Mumbai – 400 013.
(7)	Listing on Stock Exchanges Note: Listing fees and custody charges for the year 2022-2023 have been paid.	Mumbai 400 001.
		National Stock Exchange of India Ltd.(NSE) <b>Script Code JAYAGROGN EQ,</b> Exchange Plaza, 5 <sup>th</sup> Floor, Plot No C/1, G Block Bandra-Kurla Complex, Bandra (East), Mumbai 400 051
(8)	Demat ISIN Number in NSDL and CDSL	ISIN No. INE785A01026
(9)	Corporate Identification No (CIN)	L24100MH1992PLC066691

#### 12. Share Transfer System:

All the share related work is being undertaken by our Registrar & Transfer Agent ("RTA"), Link Intime India Private Limited, Mumbai. The Stakeholder Relationship Committee approves the share transfer, transmission, split and consolidation, amongst others, of shares. The share transfers are registered and returned within a period of 15 days or within such period as per guidelines issued by SEBI from time to time, from the date of receipt if relevant documents are completed in all respects. The Shareholders' / Investors' Grievances are also taken up by our RTA.

**Demat:** Trading in shares has been compulsory in dematerialized form by all Investors with effect from July

24, 2000. As on March 31, 2022, 94.95% of Equity Share Capital of your Company has been dematerialized.

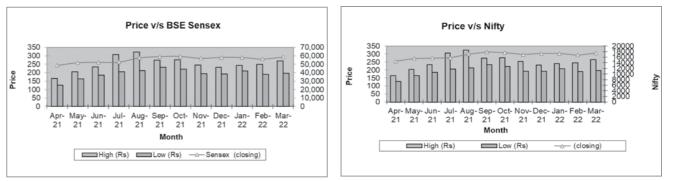
#### 13. Reconciliation of Share Capital Audit Report

As stipulated by SEBI, Secretarial Audit to reconcile the total admitted capital with National Securities Depository Limited (NSDL) and Central Depository Services (India) Limited (CDSL) and the total issued and listed capital is carried out on quarterly basis. The report thereon is submitted to the Stock Exchanges where the Company's shares are listed. The auditor confirms that the total listed and paid up capital is in agreement with the aggregate of the total number of shares in dematerialized form (held with NSDL and CDSL) and total number of shares in physical form.

# CORPORATE GOVERNANCE REPORT (contd..)

#### 14. Stock Market Data from April 1, 2021 to March 31, 2022:

		BSE Limited		The National Stock Exchange of India Limited		ndia Limited
Month		. (7)	Sensex		L ( <del></del> )	NIFTY
	High (₹)	Low (₹)	(closing)	High (₹)	Low (₹)	(closing)
Арг-21	165.1	125.5	48,782	165.00	128.08	14894.1
May-21	205	163.9	51,937	204.00	164.09	15582.8
Jun-21	234	185.6	52,483	234.00	185.65	15869.25
Jul-21	306.8	205.85	52,587	307.01	205.09	15924.09
Aug-21	322.9	212.6	57,552	323.08	212.02	17132.20
Sep-21	274.35	232.65	59,126	274.07	232.06	17855.10
Oct-21	276.3	220.1	59,307	276.25	221.07	18477.05
Nov-21	245.05	194.25	57,065	254.08	193.05	18109.45
Dec-21	232.35	191.35	58,254	232.00	192.10	17516.85
Jan-22	244	209.3	58,014	239.95	209.05	18308.10
Feb-22	250.25	189.45	56,247	245.00	190.00	17605.85
Mar-22	268.5	196.8	58,569	265.00	197.65	17498.25



#### 15. Distribution of Shareholdings as on March 31, 2022:

Sr. No.	Shares Range	Number of Shareholders	% of Total Shareholders	Total Shares For The Range	% of Issued Capital
1	1 to 500	12264	86.63	12,54,797	4.18
2	501 to 1000	896	6.33	7,09,795	2.4
3	1001 to 2000	440	3.11	6,76,629	2.26
4	2001 to 3000	159	1.12	3,97,007	1.32
5	3001 to 4000	94	0.66	3,40,261	1.13
6	4001 to 5000	65	0.46	3,01,909	1.00
7	5001 to 10000	107	0.76	7,87,636	2.63
8	10001 and above	132	0.93	2,55,31,966	85.10
	Total	14157	100	3,00,00,000	100

#### 16. Registrar & Share Transfer Agents:

Link Intime India Pvt Limited C-101, 247 Park, 1<sup>st</sup> Floor, L.B.S. Marg, Vikhroli (West), Mumbai – 400 083 Tel No : +91 22 49186000 Fax: +91 22 49186060 E-mail id: <u>rnt.helpdesk@linkintime.co.in</u> Website: www.linkintime.co.in

17. As required under clause 5A of the erstwhile listing agreement, the Company has already sent three reminders to the shareholders whose shares were lying unclaimed/ undelivered with the Company. The Company has received a number of requests to claim these share certificates which are released after a thorough due diligence. The Company has opened the "Unclaimed Suspense Account" with Edelweiss Broking Limited.

#### 18. Categories of Shareholdings as on March 31, 2022

Category	No. of Shares	% of
	Held	Shares held
Promoter	1,99,31,990	66.44
Mutual Funds / Nationalised Bank	8,000	0.03
Non Resident Indians	4,74,061	1.59
Overseas Corporate Bodies	12,00,000	4.00
Public	69,05,213	23.12
TOTAL:	3,00,00,000	100

# 19. Details on use of public funds obtained in the last three years:

No funds have been raised from public in the last three years.

#### 20. Outstanding GDRs / ADRs / Warrant etc.:

The Company did not issue any GDRs / ADRs / warrants during the year.

#### 21. Plant location:

Plot Nos. 601,602,	ISCPL Division. Plot No.
624-627 & 603, Behind	296 – 300, Near GIPCL &
G.A.C.L., Ranoli	Hettich, Dhanora,
PO:- Petrochemicals	PO :- Petrochemicals,
Dist. Vadodara 391 346.	Dist. Vadodara, 391 346,
Gujarat.	Gujarat

#### 22. Address for Correspondence:

Regd. Office

701, Tower A, Peninsula Business Park, Senapati Bapat Marg, Lower Parel (W), Mumbai: - 400 013. Tel: - 022 - 40271300; Fax: - 022 - 40271399 Website:- <u>www.jayantagro.com</u> Email:- investors@jayantagro.com

- 23. The Credit Rating of the Company from ICRA for its Long Term Debt and Short Term Debt is ICRA A- (Stable) and ICRA A2+
- 24. The Company has complied with Corporate Governance requirements specified in Regulation 17 to 27 and clauses (b) to (i) of sub-regulation (2) of Regulation 46 of the SEBI Listing Regulations.
- 25. Disclosure of accounting treatment different from accounting standards:

There has been no deviation in accounting treatment.

#### 26. Code of Conduct for Board Members and Senior Management<sup>\*</sup>

The Board of Directors have laid down the Code of Conduct for all the Board Members and members of the senior management. The Code is also placed on the Company's website - <u>www.jayantagro.com</u>. A certificate from the Managing Director, affirming compliance of the said Code by all the Board Members and members of the senior management to whom the Code is applicable, is annexed separately to this report. Further, the Directors and the Senior Management of the Company has submitted disclosure to the Board that they do not have any material financial and commercial transactions that may have a potential conflict with the interest of the Company at large.

#### 27. Auditor's Certificate on Corporate Governance:

As required by Schedule V of the SEBI Listing Regulations the Auditors Certificate on Corporate Governance is annexed to the report.

For and on behalf of the Board of Directors

Place: Mumbai	
Date: May 30, 2022	

Abhay V. Udeshi Chairman

## DECLARATION BY THE MANAGING DIRECTOR (CEO) UNDER SEBI (LISTING OBLIGATIONS AND DISCLOSURE REQUIREMENTS) REGULATIONS, 2015

P

To,

The Members of Jayant Agro-Organics Limited

I, Hemant Vithaldas Udeshi, Managing Director of Jayant Agro-Organics Limited declare that to the best of my knowledge and belief, all the Members of the Board and senior management personnel of the Company have affirmed their respective compliance with the applicable Code of Conduct for the year ended March 31, 2022.

Place: Mumbai	
Date: May 30, 2022	

#### Hemant V. Udeshi Managing Director

# **CERTIFICATE RELATING TO NON - DISQUALIFICATION OF DIRECTORS**

The Members of Jayant Agro-Organics Limited

Based on my verification of the books, papers, minute books, forms and returns filed and other records maintained by M/s Jayant Agro-Organics Limited, having its Registered office at 701, Tower A, Peninsula Business Park, Senapati Bapat Marg, Lower Parel (W), Mumbai: 400 013 and also the information provided by the Company, its officers.

I hereby report that during the Financial Year ended on March 31, 2022, in my opinion and to the best of my information, none of the Directors on the Board of the Company as stated below have been debarred or disgualified from being appointed or continuing as director of Company by the Board/Ministry of Corporate Affairs or any such Statutory authority as prescribed under SEBI (Listing Obligations and Disclosure Requirements) Regulations, 2015.

Sr. No.	Name of Director	DIN
1	Mr. Abhay V. Udeshi	00355598
2	Mr. Hemant V. Udeshi	00529329
3	Dr. Subhash V. Udeshi	00355658
4	Mr. Varun A. Udeshi	02210711
5	Mr. Sanjay J. Mariwala	01111537
6	Mr. Deepak V. Bhimani	00276661
7	Mr. Vijay Kumar Bhandari	00052716
8	Mr. Mukesh C. Khagram	00437042
9	Mrs. Sucheta N. Shah	00322403

This Certificate has been issued to the Company to make disclosure in its Corporate Governance Report of the financial year ended March 31, 2022.

Place: Mumbai Date: May 30, 2022 UDIN: F003382D000434670

V. V. Chakradeo COP: 1705 FCS: 3382

For V V Chakradeo & CO.

## INDEPENDENT AUDITOR'S CERTIFICATE ON COMPLIANCE WITH THE CONDITIONS OF CORPORATE GOVERNANCE AS PER PROVISIONS OF CHAPTER IV OF SECURITIES AND EXCHANGE BOARD OF INDIA (LISTING OBLIGATIONS AND DISCLOSURE **REQUIREMENTS) REGULATIONS, 2015 (AS AMENDED).**

То

The Members of Javant Agro-Organics Limited 701. Tower "A". Peninsula Business Park. Senapati Bapat Marg, Lower Parel (West) Mumbai – 400013, India

1) We have examined the compliance of conditions of Corporate Governance by Jayant Agro-Organics Limited ("the Company"), for the year ended March 31, 2022, as stipulated in regulations 17 to 27, clauses (b) to (i) of regulation 46(2) and paragraphs C, D and E of Schedule V of the Securities Exchange Board of India (Listing Obligations and Disclosure Requirements) Regulations, 2015 as amended from time to time ("Listing Regulations") pursuant to the Listing Agreement of the Company with Stock Exchanges.

#### Management's Responsibility

2) The compliance of conditions of Corporate Governance as stipulated under the listing regulations is the responsibility of the Company's Management including the preparation and maintenance of all the relevant records and documents. This responsibility includes the design, implementation and maintenance of internal control and procedures to ensure the compliance with the conditions of Corporate Governance stipulated in the Listing Regulations.

#### Auditor's Responsibility

- 3) Our examination was limited to procedures and implementation thereof, adopted by the Company for ensuring the compliance of the conditions of the Corporate Governance. It is neither an audit nor an expression of opinion on the financial statements of the Company.
- 4) Pursuant to the requirements of the Listing Regulations, it is our responsibility to provide a reasonable assurance whether the Company has complied with the conditions of Corporate Governance as stipulated in Listing Regulations for the year ended March 31, 2022.
- 5) We conducted our examination of the above corporate governance compliance by the Company in accordance with the Guidance Note on Reports or Certificates for Special Purposes (Revised 2016) and Guidance Note on Certification

of Corporate Governance both issued by the Institute of the Chartered Accountants of India (the "ICAI"), in so far as applicable for the purpose of this certificate. The Guidance Note requires that we comply with the ethical requirements of the Code of Ethics issued by the ICAI.

6) We have complied with the relevant applicable requirements of the Standard on quality control (SQC) 1, Quality Control for Firms that perform audits and reviews of historical financial information and other assurance and related services engagements.

#### Opinion

- 7) In our opinion and to the best of our information and according to the explanations given to us, we certify that the Company has complied with the conditions of Corporate Governance as stipulated in the above-mentioned Listing Regulations.
- 8) We state that such compliance is neither an assurance as to the future viability of the Company nor the efficiency or effectiveness with which the management has conducted the affairs of the Company.

#### Other matters and Restriction on Use

9) The certificate is addressed and provided to the Members of the Company solely for the purpose of enabling the Company to comply with the requirement of the Listing Regulations and should not be used by any other person or for any other purpose. Accordingly, we do not accept or assume any liability or any duty of care for any other purpose or to any other person to whom this certificate is shown or into whose hands it may come without our prior consent in writing.

> For Vatsaraj & Co. Chartered Accountants FRN: 111327W

CA Mayur Kisnadwala Partner M. No.: 033994 UDIN: 22033994AJXYJD1471

Date: May 30, 2022 Place: Mumbai

#### SECTION A: GENERAL DISCLOSURES

I.	Details of	the	listed	entity	
----	------------	-----	--------	--------	--

0000	ins of the used energy	
1	Corporate Identity Number (CIN) of the Listed	L24100MH1992PLC066691
	Entity	
2	Name of the Listed Entity	Jayant Agro-Organics Limited
3	Year of incorporation	1992
4	Registered office address	Tower A, 701, Peninsula Business Park, Senapati Bapat Marg,
		Lower Parel (W), Mumbai:- 400 013
5	Corporate address	Same as above
6	E-mail	info@jayanagro.com
7	Telephone	022-40271300
8	Website	www.jayantagro.com
9	Financial year for which reporting is being done	2021-22
10	Name of the Stock Exchange(s) where shares	BSE Limited and National Stock Exchange of India Limited
	are listed	
11	Paid-up Capital	Rs. 15 Crores
12	Name and contact details (telephone, email	Mr. Abhay V. Udeshi Chairman & Whole-Time Director
	address) of the person who may be contacted in	Ph: 022-40271300 E-Mail: <u>cs@jayantagro.com</u>
	case of any queries on the BRSR report	
13	Reporting boundary - Are the disclosures under	Consolidated
	this report made on a standalone basis (i.e. only	
	for the entity) or on a consolidated basis (i.e. for	
	the entity and all the entities which form a part	
	of its consolidated financial statements, taken	

#### II. Products/services 14. Details of business activities (accounting for 90% of the turnover):

	Description of Main Activity	Description of Business Activity	% Turnover of the entity
1	Manufacturing	The Company & its Subsidiary are Manufacturers of Castor Oil and its Derivatives	100%

#### 15. Products/Services sold by the entity (accounting for 90% of the entity's Turnover):

S N	r. Product/Service lo.	NIC Code	% of total Turnover contributed
1	. Castor Oil	1515	58.38%
2	. Derivatives of Castor Oil	20119	41.49%

#### III. Operations

together).

16. Number of locations where plants and/or operations/offices of the entity are situated:

Location	Number of Plants	Number of Offices	Total
National	5	2	7
International	-	-	-

#### 17. Markets served by the entity:

#### a. Number of locations

Locations	Number
National (No. of States)	PAN India
International (No. Of Countries)	The Company sells its products in more than 70 countries

#### b. What is the contribution of exports as a percentage of the total turnover of the entity? The contribution of export is ~85% of the total turnover

#### c. A brief on types of customers

Primarily the Company's products cater to Industries as their raw material for producing industrial & consumer products. The Company's product application range includes textiles, paints, plastic, rubber, cosmetics, lubricants, electronics, furnishing, food and so on. Accordingly, the Customers of the Company are manufacturer of such products.

## **BUSINESS RESPONSIBILITY & SUSTAINABILITY REPORT**

IV. Employees

а.

#### 18. Details as at the end of Financial Year: 2021-22

Emp	loyees and workers (includin	g differently abl	ed):			
Sr.	Particulars	Total (A)	M	Male		nale
No.			No. (B)	% (B/A)	No. (C)	% (C/A)
EMPLOYEES						
1	Permanent (D)	296	278	93.91	18	6.08
2	Other than permanent (E)	10	9	90.00	1	10
3	Total Employees (D+E)	306	287	93.80	19	6.21
WO	RKERS					
4	Permanent (F)	341	341	100	0	0
5	Other than permanent (G)	704	703	99.86	1	0.14
6	Total Workers (F+G)	1045	1044	99.90	1	0.09

#### b. Differently abled Employees and workers:

Sr.	Particulars	Total (A)	Male		Female	
No.			No. (B)	% (B/A)	No. (C)	% (C/A)
DIF	ERENTLY ABLED EMPLOYEES					°
1	Permanent (D)	2	2	100	0	0
2	Other than permanent (E)	0	0	0	0	0
3	Total differently abled	2	2	100	0	0
	Employees (D+E)					
DIFI	ERENTLY ABLED WORKERS					
4	Permanent (F)	0	0	0	0	0
5	Other than permanent (G)	0	0	0	0	0
6	Total differently abled Workers (F+G)	0	0	0	0	0

#### 19. Participation/Inclusion/Representation of Women

	Total (A)	No. and percentage of females		
		No. (B)	% (B/A)	
Board of Directors	9	1	11.1%	
Key Management Personnel	2	0	0%	

#### 20. Turnover rate for permanent employees and workers (Disclose trends for the past 3 years)

•	1.2	· · ·	5 ,
	FY 2021-22 (Turnover rate in current FY)	FY 2020-21 (Turnover rate in previous FY)	FY 2019-20 (Turnover rate in the year prior to the previous FY)
Permanent Employees &Workers	5.5%*	4.8%*	5.4%*

\*Considering the first year of reporting, data for male and female employees and workers have not been collected separately for current and previous years. However, same will be collected and published from next financial year.

#### V. Holding, Subsidiary and Associate Companies.

21. a. Names of holding / subsidiary / associate companies / joint ventures

Sr. No.	Name of the holding / subsidiary /associate / companies / joint ventures (A)	Indicate whether holding / Subsidiary / Associate / Joint Venture	% of shares held by listed entity	Does the entity indicated at column A, participate in the Business Responsibility initiatives of the listed entity? (Yes/No)
1	Ihsedu Agrochem Private Limited	Subsidiary	75.1	Yes
2	Ihsedu Itoh Green Chemicals Marketing Pvt Ltd	Subsidiary	60	No
3	Ihsedu Coreagri Services Pvt. Ltd	Subsidiary	100	No
4	JACACO Pvt Ltd	Subsidiary	100	No
5	Jayant Speciality Products Pvt. Ltd	Subsidiary	100	No
6	Vithal Castor Polyols Private Limited	Joint Venture	50	Yes

STATUTORY REPORTS

#### VI CSR Details

22. (i) Whether CSR is applicable as per section 135 of Companies Act, 2013: (Yes/No) – Yes
(ii) Turnover (in Rs.) – Rs. 1,08,907 Lakhs
(iii) Net worth (in Rs.) –Rs. 38,665 Lakhs

#### VII. Transparency and Disclosures Compliances

23. Complaints/Grievances on any of the principles (Principles 1 to 9) under the National Guidelines on Responsible Business Conduct:

Stakeholder group from	Grievance Redressal Mechanism in Place (Yes/No)	-	FY 2021-2022 Current Financial Year			FY 2020 -2021 Previous Financial Year		
whom complaint is received	(If Yes, then provide web- link for grievance redressal policy)	Number of complaints filed during the year	Number of complaints pending resolution at close of the year	Remarks	Number of complaints filed during the year	Number of complaints pending resolution at close of the year	Remarks	
Shareholders	Yes for all stakeholders. Link:	2	0	-	0	0	-	
Employees and Workers	https://www.jayantagro.com/	0	0	-	0	0	-	
Customers		0	0	-	0	0	-	
Value Chain Partners		0	0	-	0	0	-	

#### 24. Overview of the entity's material responsible business conduct issues

Please indicate material responsible business conduct and sustainability issues pertaining to environmental and social matters that present a risk or an opportunity to your business, rationale for identifying the same, approach to adapt or mitigate the risk along-with its financial implications, as per the following format

r. Material Iss Io. Identified	ue Indicate whether risk or opportunity (R/O)	Rationale for identifying the risk / opportunity	In case of risk, approach to adapt or mitigate	Financial implications of the risk or opportunity (Indicate positive or negative implications)
Timely Availability Raw Materi		The basic raw material of the Company is Castor Seeds which is an Agro product. The timely cultivation of Castor by the Farmers is very critical for the Company. In addition, timely rainfall and adequate supply of water are also equally important for cultivation of the Castor Crop.	several steps to ensure availability of the raw material. The Company along with Agricultural University engages with Farmers to help them undertake Good	Negative
Fair Trade Practices	0	The Company through various Government bodies, Trade and Industry Association makes representation to ensure fair trade practices		Positive
Competent Human Resource Availability	R	With the business of the Company is growing steadily and demand for trained and experienced manpower is in excess of the supply, the risk of managing the people is very big. The Company has to retain its existing trained workforce and also attract new talent for its different operations	performance of the staff at work; various refresher training courses are organized to update their knowledge with the latest technologies and	Negative

## **BUSINESS RESPONSIBILITY & SUSTAINABILITY REPORT**

Sr. No.	Material Issue Identified	Indicate whether risk or opportunity (R/O)	Rationale for identifying the risk / opportunity	In case of risk, approach to adapt or mitigate	Financial implications of the risk or opportunity (Indicate positive or negative implications)
4	Regulatory Changes	R	Frequent and Complex regulatory changes can have a bearing on the business of the Company		
5	Technology and Innovation	0	Changes in technology leading to new products uses being created or substitution or obsolescence of products due to scientific developments has an important bearing on the demand for its products.The Company has a dedicated R & D center focusing on Castor and development of new applications, processes and products based on castor oil. The products developed by the Company has potential to replace petroleum based products. The Company is also working for developing new bio-polymers & chemical intermediates for use in lubricants, plastics, fragrance & flavours, pharmaceuticals & other applications		Positive
6	Energy Utilisation	0	Utilising efficient and clean energy. The Company uses de-oiled cake for its steam generation and has also installed 4 Windmills across the group supplying clean and green energy. Further the Company has also arrangements for purchasing green energy thereby moving towards clean and green energy and working on replacing dependency on Fossil Fuel	-	Positive
7	Eco Friendly Products	0	Environment being a major concern, the search for green products is likely to intensify in the future. Castor Oil being a natural, organic, renewable and bio-degradable product is gaining importance as a green product.	-	Positive
8	Sustainable Procurement	0	In order to contribute to overall well being of stakeholders, it is an immediate and emergent need to observe sustainablity in the entire value chain. The Company alongwith like minded Industry players have initiated Project Pragati to foster Sustainablity in the Castor Industry. Further, the Company is also a Founding Member of Sustainable Castor Association, which overlooks the implementation of Sustainable Business Practices in the Castor Industry		Positive

Sr. No.	Material Issue Identified	Indicate whether risk or opportunity (R/O)	Rationale for identifying the risk / opportunity	In case of risk, approach to adapt or mitigate	Financial implications of the risk or opportunity (Indicate positive or negative implications)
9	Preservation of Enviornment	0	The Company imparts training to farmers on preserving soil fertility, using quality inputs, effective water utilisation and overall farming practices. Further, Water utilised in plant is treated as per statutory norms and discharged through designated agency	-	Positive

#### SECTION B: MANAGEMENT AND PROCESS DISCLOSURES

The National Guidelines for Responsible Business Conduct (NGRBC) as prescribed by the Ministry of Corporate Affairs advocates nine principles referred as P1-P9 as given below:

- P1 Businesses should conduct and govern themselves with integrity in a manner that is ethical, transparent and accountable
- P2 Businesses should provide goods and services in a manner that is sustainable and safe
- P3 Businesses should respect and promote the well-being of all employees, including those in their value chains
- P4 Businesses should respect the interests of and be responsive towards all its stakeholders
- P5 Businesses should respect and promote human rights
- P6 Businesses should respect, protect and make efforts to restore the environment
- P7 Businesses when engaging in influencing public and regulatory policy, should do so in a manner that is responsible and transparent
- P8 Businesses should promote inclusive growth and equitable development
- P9 Businesses should engage with and provide value to their consumers in a responsible manner

Disclosure Questions	P1	P2	P3	P4	P5	P6	P7	P8	P9
Policy and management processes			· · · · · ·		-				
<ol> <li>a. Whether your entity's policy/policies cover each principle and its core elements of the NGRBCs. (Yes/ No)</li> </ol>	Yes	Yes	Yes	Yes	Yes	Yes	No*	Yes	Yes
b. Has the policy been approved by the Board? (Yes/ No)	Yes	Yes	Yes	Yes	Yes	Yes	Not Applicable	Yes	Yes
c. Web Link of the Policies, if available	Statutory Policies as required by applicable legislations have been put up on the Website on the link: <u>https://www.jayantagro.com/</u> and other internal policies are maintained and circulated internally by respective Department Owners & respective stakeholders.								
2. Whether the entity has translated the policy into procedures. (Yes / No)	Yes	Yes	Yes	Yes	Yes	Yes	Not Applicable	Yes	Yes
3. Do the enlisted policies extend to your value chain partners? (Yes/No)	Yes	Yes	Yes	Yes	Yes	Yes	No	Yes	Yes
4. Name of the national and international codes/ certifications/labels/ standards (e.g. Forest Stewardship Council, Fairtrade, Rainforest Alliance, Trustea) standards (e.g. SA 8000, OHSAS, ISO, BIS) adopted by your entity and mapped to each principle.	The Company facilities are certified on International Standards like ISO 9001:2015 (Quality Management System), ISO 14001:2015 (Environment Management System), ISO 45001:2018 (Occupational Health and Safety Management System).								

5. Specific commitments, goals and targets set by the entity with defined timelines, if any.

The Company and its Management Philosophy The Management Philosophy is – "Nurture Nature & Nature will Nurture You. The Management of the Company has translated this values in the Company and worked on its ince inception of the Company. Working with this motivation, the Company has laid down various short and long term goals and targets directioned towards sustainable growth of the Company and value creation for the Stakeholders. The Company along with Chemical Gaints Arkema France and BASF SE along with Implementing Partner Solidaridad have initiated Project Pragati, (Progess in Hindi) – a Sustainability Code driven backward integration project to support farmers to undertake good agricultural practices and undertaking Sustainable Agriculture by following the said code resulting in improvement in social and economic situation of Farmers and contracted workers. To ensure a systematic implementation of the Project, the Company along with its Partners have also incorporated a Section 8 (Not for Profit) Company – Sustainable Castor Association. Along with said project, the Company as well

# **BUSINESS RESPONSIBILITY & SUSTAINABILITY REPORT**

as its Subsidiary Company have tied up with Agricultural University to undertaken projects of developing Model Farms for the Farmer to show case good agricultural practices and provide training on various stages of farming. These projects are ongoing of several years and capacities are being added year after year.

**Company's Internal Processes :-** For better efficiency in manufacturing and product processes, the Company keeps on upgrading its systems as per operational needs. The Company is committed in contributing its bit in reducing CO2 and support in climate change initiatives. In addition to generation of green captive energy from Wind and eco friendly de-oiled cake, the Company also purchases green energy thereby reducing carbon footprint in its manufacturing process.

**Company's Efforts with its Customers :-** On the Customer front, being an export oriented Company, Ensuring best of the Customer satisfaction is primary goal of the Company. In addition to that the Company also reaches out to its Customers and industry players to promote the Sustainability programs and seek their support by joining / collaborating this initiatives.

6. Performance of the entity against the specific commitments, goals and targets along-with reasons in case the same are not met.

As stated above, the Company along with its project partners are steadly making relevant awareness program across the supply chain and spreading the concept of Sustainability for ensuring maximum participation of the Industry Players.

On the Internal Processes the Company is continuously working on scaling up programs to unleash maximum potential of the resources and improve its processes by undertaking greater challenges thereby ensuring efficieincies and value creation for stakeholders.

On Customer side, the Company ensures that it is able to meet to its Customer expectations. Retaining the existing Customer as well as adding new customers in its portfolio is an important area which is carefully handled and managed by the Company.

In addition to the above, from the forthcoming year the reporting on the above points shall be covered in more detailed manner.

#### Governance, leadership and oversight

# 7. Statement by director responsible for the business responsibility report, highlighting ESG related challenges, targets and achievements

As humans, after the scientific revolution, we have been adding knowledge at an astounding pace. This growth in knowledge has enabled us to thwart hunger, explore and exploit resources, mechanize production, increase our life span and increase the standard of living of the people. Undoubtedly, Knowledge is Power, but "With Great Power comes Greater Responsibility". The question many scientists have raised is, "Are we producing and consuming irresponsibly?". Are we borrowing the earth's resources from the future generation, destroying the basic resources like air, water, forests, other species of plants and animals? Is the development achieved by exploiting people and restricted to a minority?

The relevant question therefore is, "Should we cut our production and consumption or is there a way to produce and consume in a manner which meets the requirements and aspirations of the current generation without compromising on the future of the coming generations?". In an attempt to make a contribution to resolve the dichotomy raised by this question, your company along with Arkema, a Global Leader in Specialty Chemicals and Advanced Materials; BASF, the World's Leading Chemical Company and Solidaridad, an International Civil Society Organization studied and implemented, Project Pragati, a project on growing castor sustainably. The partners of the "Pragati Project", have formed a Section 8 Company, "Sustainable Castor Association", to host the first Castor Code on Sustainability and to share it with Castor Community, widely promoting the drive of sustainability. ompany believes in living in harmony with nature. The Company's product castor oil is of bio origin renewable, non-food, non-feed and eco friendly. The Company has focused on use of renewable energy. Nearly all its fuel requirement is coming from renewable sources and the company has installed windmills and cogeneration plants to reduce its dependence on fossil fuels for its power requirements. It is estimated that these initiatives have resulted in a decrease of over 30,000 tCO2 e/annum. The Company is now creating more focused frameworks in improving the ESG (Environment, Social and Governance) awareness leading to formal and comprehensive adaptation of policies across the organisation.

8. Details of the highest authority res implementation and oversight of the Responsibility policy (ies).		Mr. Abhay V. UdeshiChairman & Whole-time Director DIN 00355598
<ol> <li>Does the entity have a specified Committee of the Board / Director responsible for decision making on sustainability related issues? (Yes/No). If yes, provide details.</li> </ol>	responsible for g members of Com Mr. Sanjay J. Mari Mr. Abhay V. Ude	ment Committee overviews Sustainability related issues and is iving recommendations to the Board for decision making. The mittee are as follows: wala -Chairperson (DIN :- 01111537) shi-Member (DIN :- 00355598) eshi-Member (DIN :- NA)

#### 10. Details of Review of NGRBCs by the Company

Subject for Review	Indicate whether review was undertaken	Frequency (Annually (A) / Half yearly							
	by Director / Committee of the Board / Any	(HY) / Quarterly (Q) / Monthly (M)							
	other Committee	Any other – please specify)							
	P1 P2 P3 P4 P5 P6 P7 P8 P9	P1 P2 P3 P4 P5 P6 P7 P8 P9							
Performance against above policies and follow up action	The Board of Directors reviews the areas under above principles on recommendation by respective Committees	Q A Q Q Q Q Q Q Q							
Compliance with statutory requirements of relevance to the principles, and, rectification of any non-compliances	Statutory Compliance Certificate on applicable laws is provided by the Managing Director to the Board of Directors	Q Q Q Q Q Q Q Q Q							

#### 11. Has the entity carried out independent assessment/ evaluation of the working of its policies by an external agency? (Yes/No). If yes, provide name of the agency.

		5 5						
P1	P2	P3	P4	P5	P6	P7	P8	P9
Yes, Statutory Auditors, Internal Auditors and Secretarial Auditor of the Company	Yes, Control Union	Yes ISO 45001:2018 (Bureau veritas), OHSAS	Yes, Statutory Auditors,	Yes, EcoVadis	Yes ISO 14001:2015 (Bureau veritas)	Yes, Eco Vadis	Yes, Statutory Auditors	Yes ISO (Bureau veritas)

#### 12. If answer to question (1) above is "No" i.e. not all Principles are covered by a policy, reasons to be stated:

Questions	P1	P2	P3	P4	P5	P6	P7	P8	P9
The entity does not consider the Principles material to its business (Yes/No)	Not Applicable								
The entity is not at a stage where it is in a position to formulate and implement the policies on specified principles (Yes/No)	formulate and implement the Not Applicable								
The entity does not have the financial or/ human and technical resources available for the task (Yes/No)									
It is planned to be done in the next financial year (Yes/No)	Not Applicable								
Any other reason (please specify)	*For P7, The Company does not have a separate policy on "policy advocacy". For engaging in influencing public and regulatory policy, JAOL connects with several industry associations and/or directly engage with the statutory authorities on regulatory policies. There are specified officials in the Company who are authorized to communicate with the industrial bodies and managing government affairs.								

# **BUSINESS RESPONSIBILITY & SUSTAINABILITY REPORT**

SECTION C PRINCIPLE-WISE PERFORMANCE DISCLOSURE Principle 1: Businesses should conduct and govern themselves with integrity, and in a manner that is Ethical, Transparent and Accountable

#### ESSENTIAL INDICATORS

Segment Total number of training and a w a r e n e s s		Topics / principles covered under the training and its impact	%age of persons in respective category covered by the awareness programmes
	programmes held		F 3
Board of Directors	4	Matters inter-alia covering the Company's and its subsidiaries/associates businesses and	
Key Managerial Personnel	4	operations, industry and regulatory updates including principles laid down in BRSR, strategy, finance, risk management framework, role, rights, responsibilities of the Independent Directors under various statutes and other relevant matters.	100
Employees including Workers other than BoD and KMPs	221	Session have been conducted covering Values-based capability building programme, Code of conduct for employees, Well-being (both financial and physical) and Safety related sessions., Session on Code of Conduct to Regulate, Monitor, and Report Trading by Designated Person	

Segment	Total number of training and a w a r e n e s s programmes held	Topics / principles covered under the training and its impact	%age of persons in respective category covered by the awareness programmes
Board of Directors	4	Matters inter-alia covering the Company's and its subsidiaries/associates businesses and	
Key Managerial Personnel	4	operations, industry and regulatory updates including principles laid down in BRSR, strategy, finance, risk management framework, role, rights, responsibilities of the Independent Directors under various statutes and other relevant matters.	100
Employees including Workers other than BoD and KMPs	221	Session have been conducted covering Values-based capability building programme, Code of conduct for employees, Well-being (both financial and physical) and Safety related sessions., Session on Code of Conduct to Regulate, Monitor, and Report Trading by Designated Person	of relevant employees and workers

The data on number of trainings is not available separately for Employees (Other than BoD & KMPs) and Workers. The same will be published separately from next Financial Year.

- 2. Details of fines / penalties /punishment/ award/ compounding fees/ settlement amount paid in proceedings (by the (Listing Obligations and Disclosure Obligations) Regulations, 2015 and as disclosed on the entity's website): Nil
- 3. Of the instances disclosed in Question 2 above, details of the Appeal/ Revision preferred in cases where monetary or nonmonetary action has been appealed. Not Applicable
- link to the policy.

Yes. JAOL enlists its Anti Bribery and Anti Corruption commitments under its Business Ethics Code. The code reflects onto the Management intent and organization's commitment for ensuring highest cultural & ethical standards while conducting transparent and fair business practices. The Company has implemented and enforced effective systems to detect, counter and prevent bribery and other corrupt business practices.

- 5. Number of Directors / KMPs /employees / workers against whom disciplinary action was taken by any law enforcement agency for the charges of bribery / corruption. Nil
- 6. Details of complaints with regard to conflict of interest: Nil
- 7. Provide details of any corrective action taken or underway on issues related to fines / penalties / action taken by regulators/ law enforcement agencies/ judicial institutions, on cases of corruption and conflicts of interest Not Applicable

entity or by directors / KMPs) with regulators/ law enforcement agencies/ judicial institutions, in the financial year, in the following format (Note: the entity shall make disclosures on the basis of materiality as specified in Regulation 30 of SEBI

4. Does the entity have an anti-corruption or anti-bribery policy? If yes, provide details in brief and if available, provide a web-

#### LEADERSHIP INDICATORS

- 1. Awareness programmes conducted for value chain partners on any of the Principles during the financial year: The Company through Implementation Agency has imparted various awareness programs / training to Farmers on undertaking Good Agricultural Practices
- 2. Does the entity have processes in place to avoid / manage conflict of interests involving members of the Board? (Yes/No) If Yes, provide details of the same.

Yes, the Company has a Code of Conduct for Board of Directors and Senior Management personnel which provides clear guidelines for avoiding and disclosing actual or potential conflict of interest with the Company. The Company receives an annual declaration from its Board of Directors and senior management personnel on the entities they are interested in, and ensures requisite approvals as required under the applicable laws are taken prior to entering into transactions with each entities.

#### Principle 2: Businesses should provide goods and services in a manner that is sustainable and safe. ESSENTIAL INDICATORS

1. Percentage of R&D and capital expenditure (capex) investments in specific technologies to improve the environmental and social impacts of product and processes to total R&D and capex investments made by the entity, respectively

	Current Financial Year	Previous Financial Year	Details of improvements in environmental and social impacts
R&D	4.03 Crores	3.12 Crores	The R& D focuses on development of new applications, processes and products based on castor oil. The emphasis has been to replace some of the Petroleum derived products with Green Bio-based alternatives. The processes are developed so as to improve or at least maintain the Environment. All of these developments indirectly benefit the farmers as demand for the castor seeds grown on their farms increases and also the growing of castor plants facilitates Carbon dioxide reduction by its absorption
Capex	0.04 Crores	0	On Infrastructural developments

#### 2. a. Does the entity have procedures in place for sustainable sourcing? (Yes/No)

Yes, JAOL has Sustainable Procurement Policy drafted in line with Sustainable Castor Code for ensuring sustainable sourcing. The Code comprises of various models of sustainable sourcing. The Company has also initiated Project Pragati for sourcing Sustainable Castor Beans and to supply Sustainable material to the globe.

b. If yes, what percentage of inputs were sourced sustainably?

~10% of the total purchase.

3. Describe the processes in place to safely reclaim your products for reusing, recycling and disposing at the end of life, for (a) Plastics (including packaging) (b) E-waste (c) Hazardous waste and (d) other waste.

Not Applicable. The Company manufactures 2 products: (a) Castor Oil and (b) Castor Oil Derivative. Both the products are exported and used as raw material for other industries. The same cannot be collected back for reuse / recycle etc. Also, no packaging waste is generated.

4. Whether Extended Producer Responsibility (EPR) is applicable to the entity's activities (Yes / No). If yes, whether the waste collection plan is in line with the Extended Producer Responsibility (EPR) plan submitted to Pollution Control Boards? If not, provide steps taken to address the same.

EPR is not Applicable to JAOL.

#### LEADERSHIP INDICATORS

1. Has the entity conducted Life Cycle Perspective / Assessments (LCA) for any of its products (for manufacturing industry) or for its services (for service industry)? If yes, provide details in the following format?

NIC Code	Name of Product / Service	% of total Turnover contributed	Boundary for which the Life Cycle Perspective / Assessment was conducted	Whether conducted by independent external agency(Yes / No)	Results communicated in public domain (Yes / No)If yes, provide the web-link
1515	Castor Oil	58.38%	In line with ISO	Yes	No
20119	Derivatives of Castor Oil	41.49%	14001:2015 requirements	Yes	No

# **BUSINESS RESPONSIBILITY & SUSTAINABILITY REPORT**

- 2. If there are any significant social or environmental concerns and/or risks arising from production or disposal of your describe the same along-with action taken to mitigate the same: Since the products of the Company are from renewable source and agro based, there are no significant social or environmental concerns and/or risks arising from production or disposal of the same. The production process is also carried out in eco-friendly manner. The non-significant risks, however, are captured through risk assessment process and mitigation measures are accordingly taken.
- 3. Of the products and packaging reclaimed at end of life of products, amount (in metric tonnes) reused, recycled, and safely disposed, as per the following format: Not Applicable
- 4. Reclaimed products and their packaging materials (as percentage of products sold) for each product category. Not Applicable

#### Principle 3: Businesses should respect and promote the well-being of all employees, including those in their value chains. ESSENTIAL INDICATORS

4 -				
I. a.	Details of measures for the well-being of employe			
	Catagory	9/ of		

Category		% of employees covered by										
	Total Health Insurance			Accident In	Accident Insurance		Maternity Benefits		Benefits	Day Care Facilities		
	(A)	Number (B)	% (B/A)	Number (C)	% (C/A)	Number (D)	% (D/A)	Number (E)	% (E/A)	Number (F)	% (F/A)	
Permanen	t Emp	loyees		<u></u>								
Male	278	278	100	278	100	0	0	0	0	0	0	
Female	18	18	100	18	100	18	100	0	0	18	100	
Total	296	296	100	296	100	18	100	0	0	18	6.08	
Other tha	n Perm	nanent Emp	loyees							·		
Male	9	0	0	0	0	0	0	0	0	0	0	
Female	1	0	0	0	0	0	0	0	0	0	0	
Total	10	0	0	0	0	0	0	0	0	0	0	

#### b. Details of measures for the well-being of workers:

Category		% of workers covered by										
	Total	Health Ins	urance	Accident Insurance		Maternity Benefits		Paternity Benefits		Day Care Facilities		
	(A)	Number (B)	% (B/A)	Number (C)	% (C/A)	Number (D)	% (D/A)	Number (E)	% (E/A)	Number (F)	% (F/A)	
Permaner	Permanent Workers											
Male	341	341	100	341	100	0	0	0	0	0	0	
Female	0	0	0	0	0	0	0	0	0	0	0	
Total	341	341	100	341	100	0	0	0	0	0	0	
Other tha	n Pern	nanent Work	ers		<u>.</u>	· · · · · · · · · · · · · · · · · · ·	^					
Male	703	703	100	703	100	0	0	0	0	0	0	
Female	1	0	0	0	0	0	0	0	0	0	0	
Total	704	0	0	0	0	0	0	0	0	0	0	

2. Details of retirement benefits, for Current FY and Previous Financial Year.

Benefits	FY 2021-	22 Current Fi	nancial Year	FY 2020-21 Previous Financial Year			
	No. of	No. of	Deducted and	No. of	No. of	Deducted and	
	employees	workers	deposited	employees	workers	deposited	
	covered as	covered as	with the	covered as	covered as	with the	
	a % of total	a % of total	authority	a % of total	a % of total	authority	
	employees	workers	(Y/N/N.A.)	employees	workers	(Y/N/N.A.)	
PF	100%	100%	Y	100%	100%	Yes	
Graduity	100%	100%	Y	100%	100%	Yes	
ESI	0	100%	Y	0	100%	Yes	
Others - Please Specify	None	-	-				

3. Accessibility of workplaces

Are the premises / offices of the entity accessible to differently abled employees and workers, as per the requirements of the Rights of Persons with Disabilities Act, 2016? If not, whether any steps are being taken by the entity in this regard. Yes, The Company continuously improves its processes to make required improvement in premises for providing easy access to differently abled employees & workers.

products / services, as identified in the Life Cycle Perspective / Assessments (LCA) or through any other means, briefly

STATUTORY REPORTS

4. Does the entity have an equal opportunity policy as per the Rights of Persons with Disabilities Act, 2016? If so, provide a web-link to the policy.

Providing Equal Opportunity is Integral Part of Company Policy. The Company is committed to provide equal employment opportunities without any discrimination on the grounds of age, color, origin, nationality, disability, religion, race, caste, gender, sex and sexual orientation. We believe that Diversity and Inclusivity (D&I) at workplace is an instrument for economic growth, sustainable competitive advantage and societal progress. The Policy is maintained and communicated internally.

#### 5. Return to work and Retention rates of permanent employees and workers that took parental leave.

Gender	Permanent	Permanent employees		t workers
	Return to work rate	Retention rate	Return to work rate	Retention rate
Male	100	100	100	100
Female	100	100	100	100
Total	100	100	100	100

#### 6. Is there a mechanism available to receive and redress grievances for the following categories of employees and worker? If yes, give details of the mechanism in brief.

yes, give details							
	Yes / No(If yes, then give details of the mechanism in brief)						
Workers, Employees & Other than Permanent Workers, Employees	Yes. We have Works Committee, Whistle Blower Policy and Vigil Mechanism.						
	<b>Works Committee</b> to promote measures for securing and preserving amity and good relations between the employer and workmen and, to that end, to comment upon matters of their common interest or concern and endeavour to compose any material difference of opinion in respect of such matters.						
	Whistle Blower Policy Objective: To provide a platform to all stakeholders to voice genuine concerns about any breach of the Code of Conduct or company's guidelines or values. The platform shall ensure that all complaints are heard, recorded and registered with the ethics committee for further action with transparency and confidentiality so that it improves confidence in the organisation and also acts as a deterrent against deviations from guidelines, values and the DNA.						
	Yes. We have Whistle Blower Committee for the entire Company:						
	Whistle Blower Guideline Objective: To provide a platform to all stakeholders to voice genuine concerns about any breach of the Code of Conduct or company's guidelines or values. The platform shall ensure that all complaints are heard, recorded and registered with the ethics committee for further action with transparency and confidentiality so that it improves confidence in the organisation and also acts as a deterrent against deviations from guidelines, values and the DNA.						

#### 7. Membership of employees and worker in association(s) or Unions recognized by the listed entity: Nil

#### 8. Details of training given to employees and workers

Category		FY 2021-22Current FY						FY 2020-21Previous Financial Year			
	Total(A) On Health and			On Skill		Total(D)	On Health and On Skill				
		Safety measures		upgradation			Safety measures upgrada		upgradation		
		No.(B)	% (B/A)	No. (C)	% (C/A)		No.(E)	% (E/D)	No. (F) % (F/D)		
	·	·	·	EMPLC	YEES		·				
Male	287		*			275					
Female	19	1				22	*				
Total	306	1				297	1				
				WOR	KERS						
Male	341			*		329	*				
Female	0					0			k		
Total	341	]				329					

\*The Company provides regular trainings on Health & Safety & Skill upgradation to all its employees. The Company aims to provide highest quality training and minimising workplace accidents, without focussing upon the number of hours spent in the training. The Company has initiated generation of reports as per the specified format from the current financial year. This data will be available from financial year 2022-23 onwards.

# **BUSINESS RESPONSIBILITY & SUSTAINABILITY REPORT**

9. Details of performance and career development reviews of employees and worker:

			1 2				
Category	FY 2	2021-22(Current	FY)	FY 2020-21(Previous FY)			
	Total(A)	No. (B)	% (B/A)	Total(C)	No. (D)	% (D/C)	
			Employees	<u>.</u>			
Male	287	287	100	275	275	100	
Female	19	19	100	22	22	100	
Total	306	306	100	297	297	100	
	· · · · · · · · · · · · · · · · · · ·	-	Workers	<u>.</u>			
Male	341	341	100	329	329	100	
Female	0	0	0	0	0	0	
Total	341	341	100	329	329	100	

10. Health and safety management system:

- a. Whether an occupational health and safety management system has been implemented by the entity? (Yes/ No). If yes, the coverage such system? System)
- the entity?

Safety Officers are designated at each sites of the Company. As a part of Internal management system, the Safety Officer carry out trainings of employees on a timely basis covering various health and safety norms to be observed and its reporting in the event of any safety or work related hazards.

- and Board Committees of the Company
- Yes, Employees are covered in line with HR Policy of the Company.
- 11. Details of safety related incidents, in the following format: Nil

Safety Incident/Number	Category	FY 2021-22 Current Financial Year	FY 2020-21 Previous Financial Year
Lost Time Injury Frequency Rate (LTIFR)	Employee	0	0
(per one million-person hours worked)	Workers	0	0
Total recordable work-related injuries	Employee	0	0
	Workers	0	0
No. of fatalities	Employee	0	0
	Workers	0	0
High consequence work-related injury or ill-health	Employee	0	0
(excluding fatalities)	Workers	0	0

Describe the measures taken by the entity to ensure a safe and healthy work place. The Company is aware about its occupational, health & safety (OHS) risks and impacts and it ensures overall physical and also carries Health and Safety week at all its facilities as an awarness campaign

Yes, the plants and the Head Office of JAOL are certified for ISO 45001:2018 (Occupational Health & Safety Management

#### b. What are the processes used to identify work-related hazards and assess risks on a routine and non-routine basis by

c. Whether you have processes for workers to report the work-related hazards and to remove themselves from such risks. (Y/N)The Company has in place management committee comprising worker representative and mangement representative to take care of Health and Safety related issues of Employees. Such safety reports are studied and proper investigation is carried out and thereafter Mitigation plan and controls are provided to eliminate the identified hazards and risks for future. Such reports along with corrective actions are also placed before the management as well as Directors

# d. Do the employees/ worker of the entity have access to non-occupational medical and healthcare services? (Yes/ No)

	٠	
۰.		

mental wellbeing of its employees. The health and safety management system is based on ISO 45001, the International Standard for Occupational Health and Safety. It is integral to its success and growth aspirations as spelled out in its OHS Policy. The Company is committed to provide safe workplaces focusing on preventing injuries, illnesses, and continuously strives to eliminate hazards and reduce OHS risks. Safety Officers are designated at each sites of the Company. As a part of Internal management system, the Safety Officer carry out trainings of employees on a timely basis covering various safety & Health norms to be observed and its reporting in the event of any safety or work related hazards. Annually, the Company

REPORTS

**STATUTORY** 

## 14. Assessments for the year:

	% of your plants and offices that were assessed (by entity or statutory authorities or third parties)
Health and safety practices	100%
Working Conditions	100%

15. Provide details of any corrective action taken or underway to address safety-related incidents (if any) and on significant risks / concerns arising from assessments of health & safety practices and working conditions.

There have been no safety related incidents in the organization in past 2 years. Also, basis the risk assessment conducted by the departments, no significant risk was identified. For non-significant risks controls have been established. Also, an established mechanism is in place to identify, report and manage any incidents / risks if occurred. For any incident a root cause analysis is done by the team which is monitored and reviewed by the quality & safety team. Corrective measures in various forms based on the root cause is taken. The corrective action is shared in the form of horizontal deployment with the manufacturing location for assessment and implementation.

## LEADERSHIP INDICATORS

- 1. Does the entity extend any life insurance or any compensatory package in the event of death of (A) Employees (Y/N) Yes (B) Workers (Y/N) Yes
- 2. Provide the measures undertaken by the entity to ensure that statutory dues have been deducted and deposited by the value chain partners.

The Company collects relevant payment proofs from value chain partners and after due satisfaction processes the value chain partner payment. In case of any deviation or irregularities, the Company follows up with value chain partners to regularize and confirm the compliance before processing payments.

- 3. Provide the number of employees / workers having suffered high consequence work-related injury / ill-health / fatalities (as reported in Q11 of Essential Indicators above), who have been rehabilitated and placed in suitable employment or whose family members have been placed in suitable employment: Nil
- 4. Does the entity provide transition assistance programs to facilitate continued employability and the management of career endings resulting from retirement or termination of employment? (Yes/ No)Yes

#### 5. Details on assessment of value chain partners:

	% of value chain partners (by value of business done with such partners) that were assessed
Health and safety practices	The assessment has not been conducted currently, but the same is in
Working conditions	process of which the details will be publishedin next Financial Year

6. Provide details of any corrective actions taken or underway to address significant risks / concerns arising from assessments of health and safety practices and working conditions of value chain partners. Not Applicable

## Principle 4: Businesses should respect the interests of and be responsive to all its stakeholders. ESSENTIAL INDICATORS

#### 1. Describe the processes for identifying key stakeholder groups of the entity.

At Jayant Agro, stakeholders play an integral role in our journey and we recognise the need to partner with them and understand their concerns to deliver the best of the outcome for the Company. The Company aims to understand the requirement of its stakeholders and attempt to respond to them through various initiatives and programmes. The stakeholders involves identifying key internal and external stakeholders followed by analysing the impact of each stakeholder groups on the business and vice versa. Based on the exercise carried out, the Company prioritise key stakeholders to understand their expectations and concerns. Through regular interactions with stakeholders across various channels, The Company has been able to strengthen its relationships and enhance its organisational strategy. The Company has identified the key stakeholders group and each stakeholder continues to contribute in their own way in creating a shared value.

## **BUSINESS RESPONSIBILITY & SUSTAINABILITY REPORT**

Stakeholder Group	Whether identified as Vulnerable & Marginalized Group (Yes/ No)	Channels of communication (Email, SMS, Newspaper, Pamphlets, Advertisement, Community Meetings, Notice Board, Website), Other	Frequency of engagement (Annually/ Half yearly/ Quarterly / others – please specify)	Purpose and scope of engagemen including key topics and concern raised during such engagement
Employees & Workers	No	In Person, Video Meetings, SMS etc	On-Going(On ad hoc basis)	Compensation structure, providing a safety culture and inculcating healthy and safe work practices and work conditions among employees Ongoing desire for more flexible working hours, Improving Diversity and Inclusion, Incidents and grievance redressel
Farmers	Yes	In Person/ Community Meeting, SMS, Pamphlets etc.	Monthly	Adoption of Good Agricultural Practices, Prohibition of Child & Forceo Labours, Safe Storage of Pesticedes and Harmful Chemicals, measures to improve social and economic situation of the farmers etc.
Transport & Logistics	No	In Person / Community Meeting, SMS, Emails etc.	On-Going(On ad hoc basis)	Logistics / Frieght local as well as Overseas situation, Measures to adopt Environment, social and economic friendly business solutions Adoption of efficient and better business processes etc.
Customers	No	In Person / Community Meeting, Emails, SMS, Etc	On-Going(On ad hoc basis)	Feedback of Products, Updates, requirement for improvement if any Complaints
Shareholders & Investors	No	In Person / Community Meeting, Emails, SMS, Etc	Annually	Financial Performance of the Company and other Matters regarding Company ESG Performance

#### LEADERSHIP INDICATORS

- 1. Provide the processes for consultation between stakeholders and the Board on economic, environmental, and social topics or if consultation is delegated, how is feedback from such consultations provided to the Board. the Company.
- 2. Whether stakeholder consultation is used to support the identification and management of environmental, and social incorporated into policies and activities of the entity. has during the year also adopted GRI reporting across its sites for enchanced disclosure of ESG systems
- 3. Provide details of instances of engagement with, and actions taken to, address the concerns of vulnerable/ marginalized stakeholder groups.

The Company, has carried out engagement with farmers for improving their social and economic situation details of which are already elaborated in this report

The Management of the Company on a timely basis has consultation with the stakeholders on each areas of its business operations, like operations, logistics, treasury & finance, legal & secretarial and so on and based on the feedback appraises the Board of Directors and improvises its working wherever required for Internal Stakeholders and Board of Directors , the Company shares details of various ESG initiatives undertaken by the Company at meetings, trainings of the Company. For External shareholders, the Company conducts awareness training sessions to appraise external stakeholders of initiatives of

# topics (Yes / No). If so, provide details of instances as to how the inputs received from stakeholders on these topics were

Yes, there are several instances where company has received recommendations from stakeholders and Company has incorporated suggestions. One of the instance was in the area of reporting health and safety reportings. The company had accepted the recommendation and has implemented a series of measures to improve the safety reportings. The Company

## Principle 5: Businesses should respect and promote human rights.

ESSENTIAL INDICATORS

1. Employees and workers who have been provided training on human rights issues and policy(ies) of the entity, in the following format:

Category	FY 2021-22 Current Financial Year			FY 2020-21 Previous Financial Year			
	Total (A) No. of employees / workers covered (B)		% (B / A)	Total (C)	No. of employees / workers covered (D)	% (D / C)	
Employees & Worker							
Permanent	637	637	100	0	0	0	
Other than permanent	714	714	100	0	0	0	
Total Employees	1351	1351	100	0	0	0	

2. Details of minimum wages paid to employees and workers, in the following format: The Company is providing more than the statutorily required minimum wages to its employees and workers. Nil

3. Details of remuneration/salary/wages, in the following format:

	Male		Female	
	Number	Median remuneration / salary/ wages	Number	Median remuneration / salary / wages
Board of Directors (BoD)	8		1	
Key Managerial Personnel	2	Rs. 6.31 Lakhs	0	Rs. 6.31 Lakhs
Employees & Workers other than BoD and KMP	357	KS. U.ST LAKIIS	19	KS. 0.31 Lakiis

4. Do you have a focal point (Individual/ Committee) responsible for addressing human rights impacts or issues caused or contributed to by the business? (Yes/No)

Yes. The Management Committee addresses all human rights related impacts or issues

5. Describe the internal mechanisms in place to redress grievances related to human rights issues.

There is a Management Committee (represented by worker representative and management representative) to redress all types of grievances at the workplace. Any grievances are routed to Human Resource (HR) function and in certain cases to the Management of the Company. Necessary action is taken in line with underlying polices and regulations applicable to the workplace. The closure is intimated to the aggrieved person.

6. Number of Complaints on the following made by employees and workers:

	FY 2021-22Current Financial Year			FY 2020-21Previous Financial Year		
	Filed during the year	Pending resolution at the end of year	Remarks	Filed during the year	Pending resolution at the end of year	Remarks
Sexual Harassment	0	0	-	0	0	-
Discrimination at workplace	0	0	-	0	0	-
Child Labor	0	0	-	0	0	-
Forced Labour/ Involuntary Labour	0	0	-	0	0	-
Wages	0	0	-	0	0	-
Other human rights related issues	6	0	-	1	0	-

#### 7. Mechanisms to prevent adverse consequences to the complainant in discrimination and harassment cases.

The Company has implemented Prohibition of Sexual Harrasment (POSH) Policy to address discrimination and harrassment at Workplace. Pursuant to the policy, an Internal Compliants Committee is constituted to take care of discrimination and harassment cases. Additionally, the identity of the complainant is kept confidential throughout the investigation of a particular matter. The Presiding officer of the Internal Complaints Committee ("ICC") is Senior Person of the Company. Presiding officers have the experience as well perspective from Company's context on the course of action required in sexual harassment cases. The decision on the action to be taken against the employee in POSH case is in consultation with the External ICC member. Overall, the ICC ensures that Principle of Natural Justice is followed in the entire process. Whistle blower policy provides for the following protection: Whistle blower complaint is a protected disclosure and the Complainant can choose to remain anonymous. The investigating officer has to protect the identity of the whistle blower. The whistle blower is protected against any adverse action not limited to harassment, unfair termination of employment, demotion, suspension and biased behavior on account of whistle blower

## **BUSINESS RESPONSIBILITY & SUSTAINABILITY REPORT**

8. Do human rights requirements form part of your business agreements and contracts? (Yes/No) compliance to guidelines.

## 9. Assessments for the year

	% of your plants and offices that were assessed (by entity or statutory authorities or third parties)
Child labour	
Forced/involuntary labour	
Sexual harassment	100
Discrimination at workplace	
Wages	
Others – Please Specify	

10. Provide details of any corrective actions taken or underway to address significant risks / concerns arising from the assessments at Question 9 above. None

#### LEADERSHIP INDICATORS

- 1. Details of a business process being modified / introduced as a result of addressing human rights grievances/complaints. Not Applicable
- 2. Details of the scope and coverage of any Human rights due-diligence conducted. Rights due diligence will be addressed appropriately.
- 3. Is the premise/office of the entity accessible to differently abled visitors, as per the requirements of the Rights of Persons with Disabilities Act, 2016? Yes
- 4. Details on assessment of value chain partners:

	%
Child labour	Т
Forced/involuntary labour	
Sexual harassment	eva
Discrimination at workplace	
Wages	
Others- Please Specify	

5. Provide details of any corrective actions taken or underway to address significant risks / concerns arising from the assessments at Question 4 above.

As assessments have not been initiated, hence no corrective actions currently been taken.

## Principle 6: Businesses should respect and make efforts to protect and restore the environment. ESSENTIAL INDICATORS

1. Details of total energy consumption and energy intensity: Parameter (Cur

Energy consumption (GJ) Note: Indicate if any independent assessment / evaluation/assurance has been carried out by an external agency? (Y/N) If yes, name of the external agency. No

Yes, the Company has relevant clauses on human rights compliance and instructions in all its external contracts. In addition, internal control mechanisms exist to ensure human rights due diligence. All contracts are monitored constantly for

The Company is committed to protecting and respecting Human Rights and remedying rights violations in case they are identified; for example, issues relating to human trafficking, forced labour, child labour, freedom of association, right to collective bargaining, equal remuneration and discrimination. Providing equal employment opportunity, ensuring distributive, procedural, and interactional fairness, creating a harassment-free, safe environment and respecting fundamental rights are some of the ways in which we ensure the same. As an equal opportunity employer, we do not discriminate on the basis of race, colour, religion, sex, national origin, gender identity, gender expression, sexual orientation or disability status. Human

## of value chain partners (by value of business done with such partners) that were assessed

The premises/office locations of the value chain partners have not been assessed. The Company has started the valuation of this process, however, detailed assesment and reporting system is under progress

FY 2021-22	FY 2020-21
rrent Financial Year)	(Previous Financial Year)
11,43,639	9,87,180

- 2. Does the entity have any sites / facilities identified as designated consumers (DCs) under the Performance, Achieve and Trade (PAT) Scheme of the Government of India? (Y/N) If yes, disclose whether targets set under the PAT scheme have been achieved. In case targets have not been achieved, provide the remedial action taken, if any No
- 3. Provide details of the following disclosures related to water:

Parameter	FY 2021-22	
Water withdrawal by source (in kilolitres		
(i) Surface water	2,05,111	
(ii) Groundwater	1,34,441	
(iii) Third party water	0	
(iv) Seawater / desalinated water	0	
(v) Others	17,818	
Total volume of water withdrawal (in Liters)	3,57,370	
(i + ii + iii + iv + v)		

Note: Indicate if any independent assessment/ evaluation/assurance has been carried out by an external agency? (Y/N) If yes, name of the external agency No

4. Has the entity implemented a mechanism for Zero Liquid Discharge? If yes, provide details of its coverage and implementation No.However, the company has adopted mechanism to ensure prudent water utilisation and discharging through authorised and secured channel after its treatment as per norms

## 5. Please provide details of air emissions by the entity:

Parameter	Please specify unit	FY 21-22
NOx	Kg/ day	174.233
Sox	Kg./ day	518.15
Particulate matter (PM)	PPM	87.28
Volatile organic compounds (VOC)	ppm	8.5
Hazardous air pollutants (HAP)		0
Others – please specify		0

Note: Indicate if any independent assessment/ evaluation/assurance has been carried out by an external agency? (Y/N) If yes, name of the external agency. No

- 6. Provide details of greenhouse gas emissions (Scope 1 and Scope 2 emissions) & its intensity, in the following format: Nil The emissions have not been computed for FY 2021-22. Same will be computed and published in next Financial Year.
- 7. Does the entity have any project related to reducing Green House Gas emission? If Yes, then provide details. No
- 8. Provide details related to waste management by the entity, in the following format: Nil Considering the first year of reporting, the quantity of waste has not been calculated. However, same will be measured and published in next financial year.
- 9. Briefly describe the waste management practices adopted in your establishments. Describe the strategy adopted by your company to reduce usage of hazardous and toxic chemicals in your products and processes and the practices adopted to manage such wastes.

JAOL facilties has efficient production processes and systems in place, that prevents or minimize wastage. From the main raw material i.e. castor seeds, residue is generated. The Company, processes this wastage and forms fertilizers and pellets for energy generation. It also exports the same. The solid waste generated through office operations is disposed to authorized vendors. JAOL believes in creating value from waste, thereby significantly reducing waste from going to landfill. Reduce, Reuse and Recycle plays a very important role in its waste management practices.

- 10. If the entity has operations/offices in/around ecologically sensitive areas (such as national parks, wildlife sanctuaries, biosphere reserves, wetlands, biodiversity hotspots, forests, coastal regulation zones etc.) where environmental approvals / clearances are required, please specify details in the following format: Not applicable
- 11. Details of environmental impact assessments of projects undertaken by the entity based on applicable laws, in the current financial year: Not applicable

## **BUSINESS RESPONSIBILITY & SUSTAINABILITY REPORT**

12. Is the entity compliant with the applicable environmental law/ regulations/ guidelines in India; such as the Water rules thereunder (Y/N). If not, provide details of all such non-compliances, in the following format: Not applicable

Principle 7: Businesses, when engaging in influencing public and regulatory policy, should do so in a manner that is responsible and transparent.

## ESSENTIAL INDICATORS

- 1. a. Number of affiliations with trade and industry chambers / associations. Eight (08)
  - entity is a member of / affiliated to.
    - Sr. Name of the trade and industry chambers /
    - No. associations 1 Confederation of Indian Industry (CII)
    - 2 Basic Chemicals, Cosmetics & Dyes Export
    - Promotion Council (CHEMEXIL)
    - 3 The Solvent Extractor's Association of India (SEA)
  - 4 Indian Chemical Council (ICC)
  - 5 Indian Speciality Chemical Manufacturer's
  - Association (ISCMA) 6 Federation of Indian Export Organizations (FIEO)
  - 7 International Castor Oil Association (ICOA)
  - 8 Sustainable Castor Association (SCA)
- 2. Provide details of corrective action taken or underway on any issues related to anti-competitive conduct by the entity, based on adverse orders from regulatory authorities. Not Applicable

## LEADERSHIP INDICATORS

1. Details of public policy positions advocated by the entity: Not Applicable

Principle 8: Businesses should promote inclusive growth and equitable development ESSENTIAL INDICATORS

1. Details of Social Impact Assessments (SIA) of projects undertaken by the entity based on applicable laws, in the current financial year. None

Not Applicable. Currently the organization has not undertaken Social Impact Assessment projects.

- 2. Provide information on project(s) for which ongoing Rehabilitation and Resettlement (R&R) is being undertaken by your entity, in the following format: Not Applicable
- 3. Describe the mechanisms to receive and redress grievances of the community. In plants, there is complaint register. The Company also follow formal channel and informal channels through CSR teams, processes in place to receive and address grievances of the Community / stakeholders of the Project
- 4. Percentage of input material (inputs to total inputs by value) sourced from suppliers

	FY 2021-22 Current Financial Year	FY 2020-21 Previous Financial Year
Directly sourced from MSMEs/ small producers	~95%	~95%
Sourced directly from within the district and neighbouring districts	~95%	~95%

LEADERSHIP INDICATORS

- 1. Provide details of actions taken to mitigate any negative social impacts identified in the Social Impact Assessments (Reference: Question 1 of Essential Indicators above): Not Applicable
- 2. Provide the following information on CSR projects undertaken by your entity in designated aspirational districts as identified by government bodies: Not Applicable

(Prevention and Control of Pollution) Act, Air (Prevention and Control of Pollution) Act, Environment protection act and

b. List the top 10 trade and industry chambers / associations (determined based on the total members of such body) the

Reach of trade and industry chambers / associations (State / National)
National
International
International

external stakeholder groups and many more to report grievances. Under Project Pragati, the Implementing Body SREC has

STATUTORY REPORTS

- 3. (a) Do you have a preferential procurement policy where you give preference to purchase from suppliers comprising marginalized /vulnerable groups? (Yes/No) Yes
  - (b) From which marginalized /vulnerable groups do you procure? Farmers
  - (c) What percentage of total procurement (by value) does it constitute? 95%
- 4. Details of the benefits derived and shared from the intellectual properties owned or acquired by your entity (in the current financial year), based on traditional knowledge:

		-		
Sr.	Intellectual Property based	Owned/ Acquired	Benefit shared	Basis of calculating benefit share
No.	on traditional knowledge	(Yes/No)	(Yes / No)	
1		Yes	Yes	Increase of Yield of Crop and upliftment in Social
2	]	Yes	Yes	and Economical standard of Farmers

5. Details of corrective actions taken or underway, based on any adverse order in intellectual property related disputes wherein usage of traditional knowledge is involved. Not applicable

## 6. Details of beneficiaries of CSR Projects:

Sr.	CSR Project	No. of persons benefitted from CSR Projects	% of beneficiaries from vulnerable and
No.			marginalized groups
1	Project Pragati	More than 5800 farmers	Data not available in percentage. However data of
			beneficiaries are maintained in company records

## Principle 9: Businesses should engage with and provide value to their consumers in a responsible manner. ESSENTIAL INDICATORS

1. Describe the mechanisms in place to receive and respond to consumer complaints and feedback.

The Company treats customer complaints with utmost importance and believe that it needs to be agile, transparent and solution-oriented to resolve them efficiently and satisfactorily. The Company ensures to keep the customer informed throughout the entire process of complaint resolution and focus on resolving customer complaints which includes calling the customer, connecting with the customer, and providing the final resolution to the customer. The Company also maintains multiple points of communication with the customer, that is through SMS/Email/WhatsApp, to keep the customer informed of all actions taken on the complaint. Unique situations give rise to unique solutions. During the pandemic, the Company accepted the challenge of managing an unprecedented set of circumstances and explored the possibility of managing customer complaints remotely, if any.

2. Turnover of products and / services as a percentage of turnover from all products/service that carry information about:

	As a percentage to total turnover
Environmental and social parameters relevant to the product	
Safe and responsible usage	100%
Recycling and/or safe disposal	

- 3. Number of consumer complaints in respect of the following: Not applicable
- 4. Details of instances of product recalls on account of safety issues: Not applicable
- 5. Does the entity have a framework/ policy on cyber security and risks related to data privacy? (Yes/No) If available, provide a web-link of the policy.

Yes. The same is available internally within the company.

Provide details of any corrective actions taken or underway on issues relating to advertising, and delivery of essential services; cyber security and data privacy of customers; re-occurrence of instances of product recalls; penalty / action taken by regulatory authorities on safety of products / services.

Since there are no complaints, there was no need for any corrective action. However, Company always strive to ensure the best quality products are delivered to the customers and ensure all feedback from stakeholders in considered in the business processes.

## **BUSINESS RESPONSIBILITY & SUSTAINABILITY REPORT**

LEADERSHIP INDICATORS

- 1. Channels / platforms where information on products and services of the entity can be accessed (provide web link, if available). https://www.jayantagro.com
- 2. Steps taken to inform and educate consumers about safe and responsible usage of products and/or services. mentioned on the Product Packaging as per the prevailing Laws/ Guideline issued by the Government
- 3. Mechanisms in place to inform consumers of any risk of disruption/discontinuation of essential services. the Stock Exchanges
- whole? (Yes/No)

Yes as majority of Company products are exported the display product information are in line with requirement of respective laws of land. Further, as the Products are mainly caters to Industrial Consumers, most of Company's products undergo an exhaustive tests/ verfication/ audits/ certifications. Upon Satisfaction of Consumer, the Products are approved for Manufacturing. Additionally, the Company's products also undergo quality & process change to meet specific requirement of its customers (Pre/Post Order). The Company also conducts customer survey on an ongoing basis. The company does regular customer satisfaction survey.

- 5. Provide the following information relating to data breaches:
  - a. Number of instances of data breaches along-with impact: None
  - b. Percentage of data breaches involving personally identifiable information of customers: -None

The Company's Products primarily acts as Raw Material for Other Industry Users. The Usage and Safety Instructions are

The Company has a functional webiste which is regularly updated. The webiste with News / Information having impact on the Business Operations. Additionally, being a Public Listed Company, such news/ information are also hosted on the website of

## 4. Does the entity display product information on the product over and above what is mandated as per local laws? (Yes/No/ Not Applicable) If yes, provide details in brief. Did your entity carry out any survey with regard to consumer satisfaction relating to the major products / services of the entity, significant locations of operation of the entity or the entity as a

## **INDEPENDENT AUDITOR'S REPORT**

To the Members of Jayant Agro-Organics Limited

Report on the Audit of the Standalone Ind AS Financial Statements

#### Opinion

We have audited the accompanying Standalone Ind AS financial statements of Jayant Agro-Organics Limited ("the Company"), which comprise the Balance Sheet as at 31st March 2022, the Statement of Profit and Loss (including the statement of Other Comprehensive Income), the Statement of Changes in Equity and the Statement of Cash Flows for the year then ended. and notes to the financial statements, including a summary of significant accounting policies and other explanatory information (hereinafter referred to as "the Standalone Ind AS financial statements").

In our opinion and to the best of our information and according to the explanations given to us, the aforesaid Standalone Ind AS financial statements give the information required by the Companies Act, 2013, as amended ("the Act") in the manner so required and give a true and fair view in conformity with the accounting principles generally accepted in India, of the state of affairs of the Company as at March 31, 2022, and its Profit including other comprehensive income, changes in equity and its cash flows for the year ended on that date.

## **Basis for Opinion**

We conducted our audit in accordance with the Standards on Auditing (SAs) specified under section 143(10) of the Act. Our responsibilities under those Standards are further described in the Auditor's Responsibilities for the Audit of the Financial Statements section of our report. We are independent of the Company in accordance with the Code of Ethics issued by the Institute of Chartered Accountants of India together with the ethical requirements that are relevant to our audit of the Standalone Ind AS financial statements under the provisions of the Act and the Rules thereunder, and we have fulfilled our other ethical responsibilities in accordance with these requirements and the Code of Ethics. We believe that the audit evidence we have obtained is sufficient and appropriate to provide a basis for our audit opinion on the Standalone Financial Statements.

## Key Audit Matters

Key audit matters are those matters that, in our professional judgment, were of most significance in our audit of the Standalone Ind AS financial statements of the current period. These matters were addressed in the context of our audit of the Standalone Ind AS financial statements as a whole. and in forming our opinion thereon, and we do not provide a separate opinion on these matters. We have determined the matters described below to be the key audit matters to be communicated in our report.

y Audit matters	How our audit addressed the key audit matter
Revenue from sale of products:-	Principal Audit Procedures

## **INDEPENDENT AUDITOR'S REPORT** (contd..)

## 2 Financial Instruments – Hedge Accounting

The company uses derivative financial instruments - As a part of our audit, among other things we assessed the the methods of calculation employed on the basis of market

forward contracts to hedge against foreign currency contractual and financial parameters and evaluated the accounting risks arising from their ordinary business activities. treatment, including the effects on equity and profit or loss, of the Management's hedging policy is documented in hedging relationships. We also evaluated the Company's internal corresponding internal guidelines and serves as the control system with regard to derivative financial instruments, basis for these transactions. Currency risk arises primarily including the internal activities to monitor compliance with the from sales and transactions denominated in foreign hedging policy. In addition, for the purpose of auditing the fair currencies. The means of limiting this risk is by entering value measurement of financial instruments, we also assessed into currency forwards. Derivatives are measured at fair value as of the balance  $\left| \mathsf{data.} \right|$  n addition to evaluating the internal control system, we sheet date. Insofar the financial instruments used by  $\left| \left. \mathsf{obtained} \right. \mathsf{bank} \left. \mathsf{confirmations} \right. \mathsf{for the hedging} \left. \mathsf{instruments} \right. \mathsf{in order}$ the Company are effective hedges of future cash flows to assess completeness. With regard to the expected cash flows in the context of hedging pursuant to the requirements | and the assessment of the effectiveness of hedges, we essentially of IND AS 109, the effective portion of the changes in conducted a retrospective assessment of past hedging levels. In fair value is recognized in other comprehensive income doing so, we were able to satisfy ourselves that the estimates over the duration of the hedging relationships until the  $\left| \begin{smallmatrix} \mathsf{and} \mathsf{assumptions} \mathsf{made} \mathsf{by} \mathsf{management} \mathsf{were} \mathsf{substantiated} \mathsf{and} \end{smallmatrix} \right|$ maturity of the hedged cash flows (cash flows hedges). | sufficiently documented.

These matters were of particular importance for our audit due to the high complexity and number of transactions.

The Company's disclosures on hedge accounting are contained in Note No 3.9 and Note No. 42.

## Information other than the Financial Statements and Auditors' Report thereon

The Company's Management and Board of Directors are responsible for the other information. The other information comprises the information included in the Annual Report, but does not include the Standalone Financial Statements and our auditors' report thereon. Our opinion on the Standalone Financial Statements does not cover the other information and we do not express any form of assurance conclusion thereon. In connection with our audit of the Standalone Financial Statements, our responsibility is to read the other information and, in doing so, consider whether such other information is materially inconsistent with the financial statements or our knowledge obtained during the course of audit or otherwise appears to be materially misstated. If, based on the work we have performed, we conclude that there is a material misstatement of this other information, we are required to report that fact. We have nothing to report in this regard.

## Responsibility of Management for the Standalone Financial Statements

The Company's Management and Board of Directors is responsible for the matters stated in section 134(5) of the Act with respect to the preparation of these standalone Ind AS financial statements that give a true and fair view of the financial position, financial performance, changes in equity and cash flows of the Company in accordance with the accounting principles generally accepted in India, including the Indian Accounting Standards specified under section 133 of the Act read with the Companies (Indian Accounting Standards) Rules, 2015, as amended. This responsibility also includes

## Principal Audit Procedures

maintenance of adequate accounting records in accordance with the provisions of the Act for safeguarding of the assets of the Company and for preventing and detecting frauds and other irregularities; selection and application of appropriate accounting policies; making judgments and estimates that are reasonable and prudent; and design, implementation and maintenance of adequate internal financial controls, that were operating effectively for ensuring the accuracy and completeness of the accounting records, relevant to the preparation and presentation of the standalone financial statement that give a true and fair view and are free from material misstatement, whether due to fraud or error.

In preparing the standalone financial statements, the Management and Board of Directors are responsible for assessing the Company's ability to continue as a going concern, disclosing, as applicable, matters related to going concern and using the going concern basis of accounting unless management either intends to liquidate the Company or to cease operations, or has no realistic alternative but to do so.

Those Board of Directors are also responsible for overseeing the company's financial reporting process.

## Auditor's Responsibilities for the Audit of the Standalone **Financial Statements**

Our objectives are to obtain reasonable assurance about whether the Standalone Ind AS financial statements as a whole are free from material misstatement, whether due to fraud or error, and to issue an auditor's report that includes our opinion. Reasonable assurance is a high level of assurance,

## INDEPENDENT AUDITOR'S REPORT (contd..)

but is not a guarantee that an audit conducted in accordance with SAs will always detect a material misstatement when it exists. Misstatements can arise from fraud or error and are considered material if, individually or in the aggregate, they could reasonably be expected to influence the economic decisions of users taken on the basis of these standalone financial statements.

# As part of an audit in accordance with SAs, we exercise professional judgment and maintain professional skepticism throughout the audit. We also:

- Identify and assess the risks of material misstatement of the financial statements, whether due to fraud or error, design and perform audit procedures responsive to those risks, and obtain audit evidence that is sufficient and appropriate to provide a basis for our opinion. The risk of not detecting a material misstatement resulting from fraud is higher than for one resulting from error, as fraud may involve collusion, forgery, intentional omissions, misrepresentations, or the override of internal control.
- Obtain an understanding of internal control relevant to the audit in order to design audit procedures that are appropriate in the circumstances. Under section 143(3)(i) of the Act, we are also responsible for expressing our opinion on whether the company has adequate internal financial controls with reference to financial statements in place and the operating effectiveness of such controls.
- Evaluate the appropriateness of accounting policies used and the reasonableness of accounting estimates and related disclosures made by Management and Board of Directors.
- Conclude on the appropriateness of the Management and Board of Directors use of the going concern basis of accounting in preparation of financial statements and, based on the audit evidence obtained, whether a material uncertainty exists related to events or conditions that may cast significant doubt on the Company's ability to continue as a going concern. If we conclude that a material uncertainty exists, we are required to draw attention in our auditor's report to the related disclosures in the financial statements or, if such disclosures are inadequate, to modify our opinion. Our conclusions are based on the audit evidence obtained up to the date of our auditor's report. However, future events or conditions may cause the Company to cease to continue as a going concern.
- Evaluate the overall presentation, structure and content of the financial statements, including the disclosures, and whether the financial statements represent the underlying transactions and events in a manner that achieves fair presentation.

We communicate with those charged with governance regarding, among other matters, the planned scope and timing of the audit and significant audit findings, including any significant deficiencies in internal control that we identify during our audit.

We also provide those charged with governance with a statement that we have complied with relevant ethical requirements regarding independence, and to communicate with them all relationships and other matters that may reasonably be thought to bear on our independence, and where applicable, related safeguards.

## Report on Other Legal and Regulatory Requirements

As required by the Companies (Auditor's Report) Order, 2020 ("the Order"), issued by the Central Government of India in terms of sub-section (11) of section 143 of the Companies Act, 2013, we give in the "Annexure A" of this report, a statement on the matters specified in paragraphs 3 and 4 of the Order, to the extent applicable.

## As required by Section 143(3) of the Act, we report that:

- (a) We have sought and obtained all the information and explanations which to the best of our knowledge and belief were necessary for the purposes of our audit of the aforesaid Ind AS financial statement;
- (b) In our opinion, proper books of account as required by law have been kept by the Company so far as it appears from our examination of those books;
- (c) The Standalone Balance Sheet, the Standalone Statement of Profit and Loss including Other Comprehensive Income, the Statement of Changes in Equity and the statement of Cash Flow dealt with by this Report are in agreement with the books of account;
- (d) In our opinion, the aforesaid Standalone Ind AS financial statements comply with the Indian Accounting Standards specified under Section 133 of the Act;
- (e) On the basis of the written representations received from the directors as on 31st March, 2022 taken on record by the Board of Directors, none of the directors is disqualified as on 31st March, 2022 from being appointed as a director in terms of Section 164 (2) of the Act.
- (f) With respect to the adequacy of the internal financial controls over financial reporting of the Company with reference to these Standalone Financial Statements and the operating effectiveness of such controls, refer to our separate Report in "Annexure B" to this report;
- (g) With respect to the other matters to be included in the Auditor's Report in accordance with the requirement section 197(16) of the Act, as amended:
  In our opinion and to the best of our information and according to the explanations given to us, the remunerations paid by the Company to its directors during the year is in accordance with the provisions of section 197 of the Act.
- (h) With respect to the other matters to be included in the Auditor's Report in accordance with Rule 11 of the Companies (Audit and Auditors) Rules, 2014, as amended, in our opinion and to the best of our information and according to the explanations given to us:

# **INDEPENDENT AUDITOR'S REPORT** (contd..)

- i. The Company has disclosed the impact of pending litigations as at March 31, 2022 on its financial position in its Ind AS standalone financial statements to the extent determinable/ascertainable. – Refer Note 34 to the Ind AS financial statements.
- ii. The Company did not have any long-term contracts including derivative contracts for which there were any material foreseeable losses.
- iii. There has been no delay in transferring amount, required to be transferred to the Investor Education & Protection Fund- Refer Note no. 48 to the Ind AS Financial Statement.
- iv. (a) The management has represented that, to the best of its knowledge and belief, no funds have been advanced or loaned or invested (either from borrowed funds or share premium or any other sources or kinds of funds) by the Company to or in any other persons or entities, including foreign entities ("Intermediaries"), with the understanding, whether recorded in writing or otherwise, that the Intermediary shall, whether , directly or indirectly lend or invest in other persons or entities identified in any manner whatsoever by or on behalf of the Company or ("Ultimate Beneficiaries") or provide any guarantee, security or the like to or on behalf of the ultimate Beneficiaries.

## **ANNEXURE A**

Annexure A to the Independent Auditors' Report on Standalone Ind AS financial statements of Jayant Agro-Organics Limited as on 31<sup>st</sup> March 2022, referred to in paragraph 1 under "Report on Other Legal and Regulatory requirement" section of our report of even date, we report the following:

- (i) (a) (A) The Company has generally maintained proper records showing full particulars, including quantitative details and situations of Property, plant and equipment.
   (B) The Company has maintained proper records showing full particulars of Intangible Assets.
  - (b) According to the information and explanations given to us and on the basis of our examination of the records of the Company, the Company has a regular programme of physical verification of its Property, plant and equipment by which all Property, plant and equipment are verified in a phased manner over a period of three years. In accordance with this programme, certain Property, plant and equipment were verified during the year. In our opinion, this periodicity of physical verification is reasonable having regard to the size of the Company and the nature of its assets. No material discrepancies were noticed on such verification.

- (b) The management has represented, that, to the best of its knowledge and belief, no funds have been received by the Company from any persons or entities, including foreign entities ("Funding Parties"), with the understanding, whether recorded in writing or otherwise, that the Company shall. Whether, directly or indirectly, lend or invest in other persons or entities identified in any manner whatsoever by or on behalf of the Funding party ("ultimate Beneficiaries") or provide any guarantee, security or the like on behalf of the Ultimate Beneficiaries.
- (c) Based on such audit procedures as considered reasonable and appropriate in the circumstances, nothing has come to our notice that has caused us to believe that the representations under sub-clause iv(a) and iv (b) contain any material mis-statement.
- v. The dividend declared or paid during the year by the Company is in compliance with Section 123 of the Act.

For Vatsaraj & Co. Chartered Accountants FRN: 111327W

Place: Mumbai Date: May 30, 2022 CA Mayur Kisnadwala Partner M. No.: 033994 UDIN: 22033994AXXXV7828

- (c) According to the information and explanations given to us and on the basis of our examination of the records of the Company, the title deeds of immovable properties (other than immovable properties where the Company is the lessee and the lease agreements are duly executed in favour of the lessee) disclosed in the standalone financial statements are held in the name of the Company.
- (d) According to the information and explanations given to us and on the basis of our examination of the records of the Company, the Company has not revalued its Property, plant and equipment (including Right-of-use assets) or Intangible assets or both during the year.
- (e) According to the information and explanations given to us and on the basis of our examination of the records of the Company, there are no proceedings initiated or pending against the Company for holding any benami property under the Prohibition of Benami Property Transactions Act, 1988 and rules made thereunder.
- (ii) (a) Physical verification of inventory has been conducted at reasonable intervals by the management. In our opinion, the frequency of such verification is reasonable and procedures and coverage as followed

# ANNEXURE A (contd..)

by management were appropriate. The discrepancies noticed on verification between the physical stocks and the book records were not 10% or more in the aggregate for each class of inventories.

- (b) The Company has been sanctioned working capital limits in excess of five crore rupees, in aggregate, from banks on the basis of security of current assets; according to the information and explanations given to us and on the basis of our examination of the records, the quarterly returns and statements comprising stock and creditors statements, book debt statements and other stipulated financial information filed by the Company with such bank are not having material difference with the unaudited books of account of the Company, of the respective quarters and those differences are of explainable items and in nature. (Refer Note 51(c.) to the standalone financial statements)
- (iii) According to the information and explanations given to us and on the basis of our examination of the records of the Company, the Company has not provided security or granted advances in the nature of loans, secured or unsecured to companies, firms, limited liability partnership or any other parties during the year. The Company has made investments and provided guarantees in Companies, in respect of which the requisite information is as below. The Company has not made any investments, provided guarantees or loans to firms, limited liability partnership or any other parties.
  - (a) Based on the audit procedures carried on by us and as per the information and explanations given to us the Company has provided loans or stood guarantee to any other entity as below: (₹ in Lakes)

Particulars	Guarantees	Security	Loans	Advance in nature of loans
Aggregate amount granted during the year				
Subsidiaries	2,500.00	-	-	-
Joint Ventures/ Associates/Others	-	-	-	-
Balance outstanding as at balance sheet date				
<ul> <li>Subsidiaries</li> </ul>	41,900.00	-	-	-
Joint Ventures/ Associates/Others	-	-	-	-

- (b) According to the information and explanations given to us and based on the audit procedures conducted by us, we are of the opinion that the investments made, Guarantee provided are, prima facie, not prejudicial to the interest of the Company.
- (c-f) According to the information and explanations given to us and on the basis of our examination of records of the Company, the Company has not provided any loans or security, granted any advances in the nature of loans, secured or unsecured, to Companies, firms, limited liability partnership or any other parties during the year. Accordingly, clause 3(iii) (c.) to (f) of the Order is not applicable.

- (iv) In our opinion and according to information and explanation provided to us, the Company has complied with the provision of section 185 and 186 of the Act in respect of grant loans, making investments and providing guarantees and securities, as applicable.
- (v) The Company has not accepted any deposits or amounts which are deemed to be deposits from the public. Accordingly, clause 3(v) of the Order is not applicable.
- (vi) We have broadly reviewed the books of accounts maintained by the company pursuant to the Rules made by the Central Government for the maintenance of cost records under sub section (1) of section 148 of the Companies Act in respect to company's products/services and are of the opinion that, prima facie, the prescribed accounts and records have been made and maintained. However, we have not made a detailed examination of the cost records.

(vii) In respect of statutory dues:

- (a) The Company is generally regular in depositing with appropriate authorities undisputed statutory dues including Provident Fund, Employees' State Insurance, Income-tax, Sales-tax, Goods and Service tax, Duty of Custom, Duty of Excise, Value Added tax, Cess and other Statutory dues applicable to it.
- (b) According to the information and explanation given to us and according to the records of the Company as examined by us, no undisputed amounts payable in respect of Provident fund, Employees' State Insurance, Income tax, Sales-tax, Goods and Services tax, Duty of Custom, Duty of Excise, Value Added tax, Cess and Other material statutory dues were outstanding, as at March 31, 2022, for a period of more than six months from the date on which they become payable except for quantum of Stamp duty of ₹56.00 Lakhs
- (c) According to the information and explanation given to us and based on the records of the Company examined by us, dues of Value Added Tax outstanding as on March 31, 2022 which have not been deposited on account of any dispute are tabulated below:-

Name of	Nature of	Amount	Period to which	Forum where dispute
Statute	Dues	(₹ in Lakhs)	it Relates	is pending
Finance	Service Tax	95.53	April 2006 to	Commissioner,
Act, 1994			May 2011	Vadodara-I
	Service Tax	2.59	April 2008 to	Remanded back to
			Dec 2008	Adjudicating Authority
	Service Tax	3.45	Jan 2009 to	1
			March 2009	
	Service Tax	0.69	April 2011 to	CESTAT, Ahmedabad
			Dec 2014	
	Service Tax	1.21	Jan 2015 to	Superintendent,
			June 2017	Vadodara-I
Income	Income Tax	510.04	AY 2014-15,	National e-Assessment
Tax Act			2017-18 &	Centre
1961			2018-19	

(viii)According to the information and explanations given to us and on the basis of our examination of

## ANNEXURE A (contd..)

the records of the Company, the Company has not surrendered or disclosed any transactions, previously unrecorded as income in the books of account, in the tax assessments under the Income-tax Act, 1961 as income during the year.

- (ix) (a) According to the information and explanations given to us and on the basis of our examination of the records of the Company, the Company has not defaulted in repayment of loans or other borrowings or in the payment of interest thereon to any lender during the year.
  - (b) According to the information and explanations given to us and on the basis of our examination of the records of the Company, the Company has not been declared a wilful defaulter by any bank or financial institution or government or government authority.
  - (c) In our opinion and according to the information and explanations given to us by the management, term loans were applied for the purpose for which the loans were obtained.
  - (d) According to the information and explanations given to us, and the procedures performed by us, and on an overall examination of the financial statements of the company, we report that no funds raised on short-term basis have been used for long-term purposes by the company.
  - (e) According to the information and explanations given to us and on an overall examination of the financial statements of the Company, we report that the Company has not taken any funds from any entity or person on account of or to meet the obligations of its subsidiaries or joint venture as defined under Companies Act, 2013.
  - (f) According to the information and explanations given to us and procedures performed by us, we report that the Company has not raised loans during the year on the pledge of securities held in its subsidiaries, joint ventures or associate companies (as defined under Companies Act, 2013).
- (x) (a) The Company has not raised any moneys by way of initial public offer or further public offer (including debt instruments). Accordingly, clause 3(x)(a) of the Order is not applicable.
  - (b) According to the information and explanations given to us and on the basis of our examination of the records of the Company, the Company has not made any preferential allotment or private placement of shares or fully or partly convertible debentures during the year. Accordingly, clause 3(x)(b) of the Order is not applicable.

- (xi) (a) Based on examination of the books and records of the Company and according to the information and explanations given to us, considering the principles of materiality outlined in Standards on Auditing, we report that no fraud by the Company or on the Company has been noticed or reported during the course of the audit.
  - (b) According to the information and explanations given to us, no report under sub-section (12) of Section 143 of the Companies Act, 2013 has been filed by the auditors in Form ADT-4 as prescribed under Rule 13 of Companies (Audit and Auditors) Rules, 2014 with the Central Government.
  - (c) As represented by the management, there have been no instances of whistle blower complaints during the year under review.
- (xii) According to the information and explanations given to us, the Company is not a Nidhi Company. Accordingly, clause 3(xii) of the Order is not applicable.
- (xiii) In our opinion and according to the information and explanations given to us, the transactions with related parties are in compliance with Sections 177 and 188 of the Companies Act, 2013, where applicable, and the details of the related party transactions have been disclosed in the financial statements as required by the applicable Indian Accounting Standards.
- (xiv)(a) Based on information and explanations provided to us and our audit procedures, in our opinion, the Company has an internal audit system commensurate with the size and nature of its business.
  - (b) We have considered the internal audit reports of the Company issued till date for the period under audit.
- (xv) In our opinion and according to the information and explanations given to us, the Company has not entered into any non-cash transactions with its directors or persons connected to its directors and hence, provisions of Section 192 of the Companies Act, 2013 are not applicable to the Company.
- (xvi)(a) The Company is not required to be registered under Section 45-IA of the Reserve Bank of India Act, 1934. Accordingly, clause 3(xvi)(a) of the Order is not applicable
  - (b) The Company is not required to be registered under Section 45-IA of the Reserve Bank of India Act, 1934. Accordingly, clause 3(xvi)(b) of the Order is not applicable.

## ANNEXURE A (contd..)

- (c) The Company is not a Core Investment Company (CIC) as defined in the regulations made by the Reserve Bank of India. Accordingly, clause 3(xvi) (c) of the Order is not applicable.
- (d) According to the information and explanations provided to us during the course of audit, the Group does not have any CIC. Accordingly, the requirements of clause 3(xvi)(d) are not applicable.
- (xvii)The Company has not incurred cash losses in the current and in the immediately preceding financial year.
- (xviii) There has been no resignation of the statutory auditors during the year. Accordingly, clause 3(xviii) of the Order is not applicable
- (xix)According to the information and explanations given to us and on the basis of the financial ratios, ageing and expected dates of realisation of financial assets and payment of financial liabilities, other information accompanying the financial statements, our knowledge of the Board of Directors and management plans and based on our examination of the evidence supporting the assumptions, nothing has come to our attention, which causes us to believe that any material uncertainty exists as on the date of the audit report that the Company is not capable of

meeting its liabilities existing at the date of balance sheet as and when they fall due within a period of one year from the balance sheet date. We, however, state that this is not an assurance as to the future viability of the Company. We further state that our reporting is based on the facts up to the date of the audit report and we neither give any guarantee nor any assurance that all liabilities falling due within a period of one year from the balance sheet date, will get discharged by the Company as and when they fall due.

(xx) In our opinion and according to the information and explanations given to us, there is no unspent amount under sub-section (5) of Section 135 of the Companies Act, 2013 pursuant to any project. Accordingly, clauses 3(xx)(a) and 3(xx)(b) of the Order are not applicable.

Place: Mumbai

Date: May 30, 2022

For Vatsaraj & Co. Chartered Accountants FRN: 111327W

CA Mayur Kisnadwala Partner M. No.: 033994 UDIN: 22033994AXXXV7828

## **ANNEXURE B**

To Independent Auditors' Report on the Standalone Ind AS Financial Statement of Javant Agro-Organics Limited, Report on the Internal Financial Controls under Clause (i) of Sub-section 3 of Section 143 of the Act, referred to in paragraph 2(f) under "Report on Other Legal and Regulatory requirement" section of our report of even date.

We have audited the internal financial controls over financial reporting of Jayant Agro-Organics Limited ("the Company") as of 31st March, 2022 in conjunction with our audit of the Standalone Ind AS financial statements of the Company for the year ended on that date.

Management's Responsibility for Internal Financial Controls The Company's management is responsible for establishing and maintaining internal financial controls based on the internal control over financial reporting criteria established by the Company considering the essential components of internal control stated in the Guidance Note on Audit of Internal Financial Controls over Financial Reporting issued by the Institute of Chartered Accountants of India ('ICAI').

These responsibilities include the design, implementation and maintenance of adequate internal financial controls that were operating effectively for ensuring the orderly and efficient conduct of its business, including adherence to company's policies, the safeguarding of its assets, the prevention and detection of frauds and errors, the accuracy and completeness of the accounting records, and the timely preparation of reliable financial information, as required under the Act.

## Auditors' Responsibility

Our responsibility is to express an opinion on the Company's internal financial controls over financial reporting based on our audit. We conducted our audit in accordance with the Guidance Note on Audit of Internal Financial Controls over Financial Reporting (the "Guidance Note") and the Standards on Auditing, issued by ICAI and deemed to be prescribed under section 143(10) of the Act, to the extent applicable to an audit of internal financial controls, both applicable to an audit of Internal Financial Controls and, both issued by the Institute of Chartered Accountants of India. Those Standards and the Guidance Note require that we comply with ethical requirements and plan and perform the audit to obtain reasonable assurance about whether adequate internal financial controls over financial reporting was established and maintained and if such controls operated effectively in all material respects.

Our audit involves performing procedures to obtain audit evidence about the adequacy of the internal financial controls system over financial reporting and their operating effectiveness. Our audit of internal financial controls over financial reporting included obtaining an understanding of internal financial controls over financial reporting, assessing the risk that a material weakness exists, and testing and evaluating the design and operating effectiveness of internal control based on the assessed risk. The procedures selected depend on the auditor's judgment, including the assessment of the risks of material misstatement of the financial statements, whether due to fraud or error.

We believe that the audit evidence we have obtained is sufficient and appropriate to provide a basis for our audit opinion on the

Company's internal financial controls system over financial reportina.

Meaning of Internal Financial Controls over Financial Reporting A company's internal financial control over financial reporting is a process designed to provide reasonable assurance regarding the reliability of financial reporting and the preparation of financial statements for external purposes in accordance with generally accepted accounting principles. A company's internal financial control over financial reporting includes those policies and procedures that

- 1) Pertain to the maintenance of records that, in reasonable detail, accurately and fairly reflect the transactions and dispositions of the assets of the company;
- 2) Provide reasonable assurance that transactions are recorded as necessary to permit preparation of financial statements in accordance with generally accepted accounting principles, and that receipts and expenditures of the company are being made only in accordance with authorizations of management and directors of the company; and
- Provide reasonable assurance regarding prevention or timely 3) detection of unauthorized acquisition, use, or disposition of the company's assets that could have a material effect on the financial statements.

## Inherent Limitations of Internal Financial Controls over Financial Reporting

Because of the inherent limitations of internal financial controls over financial reporting, including the possibility of collusion or improper management override of controls, material misstatements due to error or fraud may occur and not be detected. Also, projections of any evaluation of the internal financial controls over financial reporting to future periods are subject to the risk that the internal financial control over financial reporting may become inadequate because of changes in conditions, or that the degree of compliance with the policies or procedures may deteriorate.

## Opinion

In our opinion, the Company has, in all material respects, an adequate internal financial controls system over financial reporting with reference to these Standalone Financial Statements and such internal financial controls over financial reporting were operating effectively as at 31<sup>st</sup> March, 2022, based on the internal control over financial reporting criteria established by the Company considering the essential components of internal control stated in the Guidance Note on Audit of Internal Financial Controls Over Financial Reporting issued by the Institute of Chartered Accountants of India.

> For Vatsaraj & Co. Chartered Accountants FRN: 111327W

CA Mayur Kisnadwala Partner Membership. No.: 033994 UDIN: 22033994AXXXV7828

Place: Mumbai Date: May 30, 2022 FINANCIA

(STANDALONE)

STATEMENTS

## **BALANCE SHEET AS AT MARCH 31, 2022**

Particulars	Note No.	March 31, 2022	March 31, 2021
ASSETS			
Non-Current Assets			
Property, plant and equipment	5	16,961.02	16,041.97
Right to Use of Asset	5	37.47	23.19
Intangible assets	5	57.17	0.69
Capital work-in-progress	6	1,088.22	1,897.18
	0	1,000.22	1,007.10
Financial assets			
Investments	7	1,601.15	1,541.15
Loans	8	6.95	6.06
Other financial assets	9	641.99	491.96
ncome tax assets (net)	10	870.98	882.71
Other non-current assets	11	49.41	24.64
Current Assets			
nventories	12	11,576.15	10,481.84
Financial Assets	12	11,570.15	10,401.04
Trade Receivables	13	10 570 12	9,202.87
		10,578.12	
Cash and Cash Equivalents	14	1,492.23	230.78
Loans	8	8.17	5.04
Other financial assets	9	192.03	239.23
Other Current Assets	11	2,835.40	915.09
	TOTAL	47,939.30	41,984.38
EQUITY AND LIABILITIES			
Equity			
Equity Share Capital	15	1,500.00	1,500.00
Other Equity	16	37,165.14	29,776.47
Liabilities			
Non-Current Liabilities			
Financial Liabilities			
Borrowings	17	267.40	727.05
Lease Rent Liability		21.90	
Other Financial Liabilities	20	14.35	14.32
Provisions	23	260.54	323.14
Deferred Tax Liabilities (net)	18	2,094.22	1,605.86
Current Liabilities			
Financial Liabilities			
Borrowings	17	2,862.93	4,827.84
Lease Rent Liability		20.32	25.72
Trade Payables	19	20.32	25.12
(i) Total Outstanding Dues of Micro Enterprises and Small Enterprises	15	572.32	300.68
(ii) Total Outstanding Dues of Creditors other than micro Enterprises and Small Enterprises		1,990.31	1,779.64
	20	505.00	262.0
Other Financial Liabilities	20	585.03	362.04
Other Current Liabilities	21	223.14	184.66
Current tax liabilities (net)	22	160.47	340.11
Provisions	23	201.23	216.86
	TOTAL	47,939.30	41,984.38
Significant Accounting Policies			
Notes on Financial Statements	1 to 53		

As per our Report of even date

For Vatsaraj & Co. Chartered Accountants (Registration No: 111327W)

CA Mayur Kisnadwala (Partner) Membership No. 033994

Place: Mumbai Date: May 30, 2022 Abhay V. Udeshi Chairman (DIN No. 00355598)

Vikram V. Udeshi Chief Financial Officer

For and on behalf of the Board of Directors

Hemant V. Udeshi Managing Director (DIN No. 00529329)

Dinesh M. Kapadia Company Secretary

## STATEMENT OF PROFIT AND LOSS FOR THE YEAR ENDED MARCH 31, 2022

Particulars		Note No.	March 31, 2022	(₹ in Lakhs March 31, 202 <sup>-</sup>	
INCOME		Hote Ho.	March 51, 2022	March 51, 202	
Revenue from Operations		24	1,08,687.41	67,581.84	
Other Income		24	219.73	195.9	
Total Income		25	1,08,907.14	67,777.7	
			1,00,007.14	01,111.1	
EXPENSES					
Cost of Materials Consumed		26	75,704.55	46,554.4	
Purchases of Stock-in-Trade			4,209.54	2,230.5	
Changes in Inventories of Finished Goods,		27	(2,505.62)	(756.40	
Work-in-Process and Stock-in-Trade					
Employee Benefits Expense		28	3,271.49	2,844.5	
Finance Costs		29	294.61	521.4	
Depreciation and Amortization Expense		5	934.18	928.6	
Other Expenses		30	16,642.92	10,960.7	
Total Expenses			98,551.68	63,283.9	
Profit / (loss) Before Tax			10,355.46	4,493.7	
			10,555110	1,12011	
Less: Tax Expense:					
Current Tax			2,205.00	582.0	
Add: Short/(Excess) Provision of Earlier Years			(18.80)		
Deferred Tax			469.08	551.6	
Profit/(Loss) for the Year			7,700.19	3,360.1	
Other Comprehensive Income / (Loss) (OCI)					
A. Items that will not be reclassified to profit or loss					
Remeasurement of the net defined benefit (liability)	/asset		76.64	35.5	
Income tax relating to items that will not be reclassifi			(19.29)	(8.94	
B. Items that will be reclassified to profit or loss			(		
Fair value changes on cash flow hedges			(68.86)	476.5	
Income tax relating to items that will be reclassified	to profit or loss		-		
Total Other Comprehensive Income / (Loss) (OCI)			(11.52)	503.1	
Total Comprehensive Income/(Loss) for the Year			7,688.67	3,863.2	
Earnings per Equity Share of Face Value of ₹5/- each					
Basic and Diluted EPS (in ₹)		39	25.67	11.2	
Significant Accounting Policies		4 4 50			
Notes on Financial Statements		1 to 53			
s per our Report of even date					
or Vatsaraj & Co.	For and on behalf	of the Boar	d of Directors		
hartered Accountants					
Registration No: 111327W)					
A Mayur Kisnadwala	Abhay V. Udeshi		Hemant V. U	deshi	
Partner)	Chairman		Managing Di		
Aembership No. 033994	(DIN No. 00355598	3)	(DIN No. 005		
		-			
Place: Mumbai	Vikram V. Udeshi		Dinesh M. Ka	Kapadia	

Place: Mumbai Date: May 30, 2022

Vikram V. Udeshi Chief Financial Officer

Dinesh M. Kapadia Company Secretary

## **CASH FLOW STATEMENT FOR THE YEAR ENDED MARCH 31, 2022**

Раг	ticulars	March 31, 2022	(₹ in Lakhs) March 31, 2021
A .	Cash Flow from Operating Activities		
	Net <b>Profit/(Loss)</b> Before Tax	10,355.46	4,493.76
	Adjustments for :		.,
	Depreciation & Amortisation Expense	934.18	928.65
	Provision for Doubtful Debts	-	1,958.43
	IND AS Adjustments	3.67	
	Loss/(Profit) on Sale of Investments	(1.86)	-
	Loss/(Profit) on Sale of Assets	(2.17)	(1.89)
	Interest Received	(8.90)	(31.63)
	Dividend Received	(0.25)	(0.25)
	Interest Paid	294.61	521.42
	Operating Profit/(Loss) before Working Capital Changes	11,574.73	7,868.48
		11,574.75	7,000.40
	Adjusted for :	(4.00.4.00)	(, , , , , , , )
	(Increase)/Decrease In Inventories	(1,094.32)	(1,421.48)
	(Increase)/Decrease In Trade Receivables	(1,375.25)	(2,292.06)
	(Increase)/Decrease In Current Loan	(3.14)	(1.10)
	(Increase)/Decrease In Non Current Loan	(0.89)	1.36
	(Increase)/Decrease In Other Current Financials Assets	34.32	361.08
	(Increase)/Decrease In Other Non Current Financials Assets	(150.03)	94.18
	(Increase)/Decrease In Other Current Assets	(1,921.10)	701.26
	(Increase)/Decrease In Other Non Current Assets	(24.77)	211.80
	Increase/(Decrease) In Trade Payables	482.31	(47.05)
	Increase/(Decrease) In Other Financial Liabilities	167.78	(820.79)
	Increase/(Decrease) In Other Non Current Financial Liabilities	0.03	4.61
	Increase/(Decrease) In Non Current Provision	14.04	10.52
	Increase/(Decrease) In Current Provision	(15.63)	3.33
	Increase/(Decrease) In Other Current Liabilities	38.48	24.23
	Cash Generated from Operation	7,726.57	4,698.35
	Less: Taxes Paid	(2,354.11)	(280.83)
	Net Cash from Operating Activities	5,372.46	4,417.52
	Cash Flow from Investing Activities		
	Purchase of Fixed Assets	(1,064.35)	(549.09)
	Sale of Fixed Assets	5.00	3.35
	Purchase of Investment	(60.00)	-
	Sales of Investment	1.86	-
	Dividend Received	0.25	0.25
	Interest Received	8.90	31.63
	Net Cash from /(used in) Investing Activities	(1,108.34)	(513.85)
	Cash Flow from Financing Activities		
	Borrowings	(2,424.56)	(3,704.78)
	Dividend Paid	(300.00)	(3,704.70)
	Lease Rent Liability	16.50	(46.37)
	Interest Paid	(294.61)	(40.37)
	Net Cash from/(used in) Financing Activities	(3,002.67)	(4,272.56)
	Net Cash Hom/(used in) Financing Activities Net Increase/(Decrease) in Cash Equivalents		(4,272.56) (368.89)
		1,261.46	(308.89)
	Cash & Cash equivalent		
	At the beginning of the year	230.78	599.67
	At the end of the year (Refer Note No. 14)	1,492.23	230.78

Note:

The above cash Flow Statement has been prepared under the "Indriect method" as set out in the Ind As-7 on Statement of Cash Flow as notified under Companies (Accounts) Rules, 2015.
The previous year's figures have been regrouped/reclassified wherever necessary, to make the comparable.

Abhay V. Udeshi

As per our Report of even date

For Vatsaraj & Co. Chartered Accountants (Registration No: 111327W)

CA Mayur Kisnadwala (Partner) Membership No. 033994

Place: Mumbai

Date: May 30, 2022

Chairman (DIN No. 00355598) Vikram V. Udeshi

Chief Financial Officer

For and on behalf of the Board of Directors

Hemant V. Udeshi Managing Director (DIN No. 00529329)

Dinesh M. Kapadia Company Secretary

STATEMENT OF CHANGES IN EQUITY FOR THE	THE YEAR	YEAR ENDED MARCH 31, 2022	RCH 31, 2	:022			(₹ in Lakhs)
				Other Equity			Total equity
	Equity Share		Reserves & Surplus	Surplus		Other	attributable to
Particulars	Capital	Retained earnings	Capital Reserve	Securities Premium	General Reserve	Comprehensive income	equity holders of the Company
Balance as of April 1, 2020 Changes in Equity Share Capital due to prior period errors	1,500.00	21,061.22	629.25 -	1,835.88	3,010.79 -	(623.94)	27,413.21
Changes in accounting policy or prior period errors Restated Balance at the beginning of the current reporting date	- 1,500.00	21,061.22	- 629.25	- 1,835.88	3,010.79	- (623.94)	27,413.21
Change in equity share capital during the year Remeasurement of the net defined benefit liability/asset, net of	1 1	1 1	1 1	1 1	1 1	- 26.57	- 26.57
tax errect Fair value changes on cash flow hedges	I	·	1	1		476.57	476.57
Dividends Profit for the year		3,360.12		1 1			3,360.12
Balance as of April 1, 2021	1,500.00	24,421.35	629.25	1,835.88	3,010.79	(120.80)	31,276.47
Changes in Equity Share Capital due to prior period errors Changes in accounting policy or prior period errors	1 1	1 1	1 1	1 1	1 1	1 1	1 1
Restated Balance at the beginning of the current reporting date	1,500.00	24,421.35	629.25	1,835.88	3,010.79	(120.80)	31,276.47
Change in equity share capital during the year Remeasurement of the net defined benefit liability/asset, net of						- 57.35	- 57.35
tax entect Fair value changes on cash flow hedges	I					(68.86)	(68.86)
Dividends	I	(300.00)	I	I		I	(300.00)
Balance as of March 31, 2022	1,500.00	31,821.53	629.25	1,835.88	3,010.79	(132.32)	38,665.14
Significant Accounting Policies Notes on Financial Statements	1 to 53						
As per our Report of even date							
<b>For Vatsaraj</b> & <b>Co.</b> Chartered Accountants (Registration No: 111327W)	For and on beh	For and on behalf of the Board of Directors	f Directors				
<b>CA Mayur Kisnadwala</b> (Partner) Membership No. 033994	<b>Abhay V. Udeshi</b> Chairman (DIN No. 00355598)	i 598)		Hemant V. Udeshi Managing Director (DIN No. 00529329)	J <b>deshi</b> irector 529329)		
Place: Mumbai Date: May 30, 2022	<b>Vikram V. Udeshi</b> Chief Financial Officer	hi Officer		<b>Dinesh M. Kapadia</b> Company Secretary	<b>(apadia</b> ecretary		
FINANCIAL STATEMENTS (STANDALONE)							

## 1 Corporate Information

Jayant Agro-Organics Limited was incorporated on May 7, 1992 under Companies Act, 1956 having CIN L24100MH1992PLC066691. The Company is mainly engaged in manufacturing and trading of castor oil and its derivatives such as oleo chemicals.

2 Significant Accounting Policies and Key Accounting Estimates and Judgements

## 2.1 Basis of preparation of Financial Statements

## a) Compliance with Ind AS

These financial statements are prepared in accordance with Indian Accounting Standards ('Ind AS') notified under Section 133 of the Companies Act, 2013, read together with the Companies (Indian Accounting Standards) Rules, 2015.

## b) Historical Cost Convention

These financial statements have been prepared and presented under the historical cost convention, on the accrual basis of accounting except for :

- Certain Financial Assets and Liabilities (including derivative instruments) that are measured at fair value
- Defined Benefits Plans Plan assets measured at fair value

## 2.2 Current / Non-Current Classification

For the purpose of current/non-current classification of assets and liabilities, the Company has ascertained its normal operating cycle as twelve months and certain criteria set out in the Schedule III to the Act. This is based on the nature of services and the time between the acquisition of assets or inventories for processing and their realization in cash and cash equivalents.

## 3 Summary of Significant Accounting Policies

## 3.1 Operating Cycle

An operating cycle is the time between the acquisition of goods for processing and their realisation in cash or cash equivalents. The Company has ascertained the operating cycle as twelve months for the purpose of current or noncurrent classification of assets and liabilities.

## 3.2 Functional and Presentation Currency

The Standalone Financial Statements are presented in Indian Rupees (INR), which is also the Company's functional currency. All amounts have been roundedoff to the nearest Lakhs, unless otherwise indicated.

## 3.3 Fair Value Measurement of Financial Instruments

Fair value is the price that would be received to sell an asset or paid to transfer a liability in an orderly transaction between market participants at the measurement date, regardless of whether that price is directly observable or estimated using another valuation technique.

The fair value of an asset or a liability is measured using the assumptions that market participants would use when pricing the asset or liability, assuming that market participants act in their economic best interest.

A fair value measurement of a non-financial asset takes into account a market participant's ability to generate economic benefits by using the asset in its highest and best use or by selling it to another market participant that would use the asset in its highest and best use.

The Company uses valuation techniques that are appropriate in the circumstances and for which sufficient data are available to measure fair value, maximising the use of relevant observable inputs and minimising the use of unobservable inputs.

All assets and liabilities for which fair value is measured or disclosed in the financial statements are categorised within the fair value hierarchy, described as follows, based on the lowest level input that is significant to the fair value measurement as a whole:

- Level 1 Quoted (unadjusted) market prices in active markets for identical assets or liabilities.
- Level 2 Inputs other than the quoted prices included within Level 1 that are observable for the assets or liablity, either directly or indirectly; and
- Level 3 Inputs based on unobservable market data.

## .4 Foreign Currency Translation Initial Recognition:

On initial recognition, transactions in foreign currencies entered into by the Company are recorded in the functional currency (i.e. Indian Rupees), by applying to the foreign currency amount, the spot exchange rate between the functional currency and the foreign currency at the date of the transaction. Exchange differences arising on foreign exchange transactions settled during the year are recognized in the Statement of Profit and Loss.

# Measurement of foreign currency items at reporting date:

Foreign currency monetary items of the Company are translated at the closing exchange rates. Nonmonetary items that are measured at historical cost in a foreign currency, are translated using the exchange rate at the date of the transaction. Nonmonetary items that are measured at fair value in a foreign currency, are translated using the exchange

## NOTES ON STANDALONE FINANCIAL STATEMENTS FOR THE YEAR ENDED MARCH 31, 2022 (contd..)

rates at the date when the fair value is measured. When any non-monetary foreign currency item is recognised in Other Comprehensive Income, gain or loss on exchange fluctuation is also recorded in Other Comprehensive Income.

Exchange differences arising out of these translations are recognized in the Statement of Profit and Loss.

## 3.5 Property, plant and equipment (PPE)

On adoption of Ind AS, the Company retained the carrying value for all of its property, plant and equipment as recognised in the financial statements as at the date of transition to Ind AS's, measured as per the previous GAAP and used that as its deemed cost as permitted by Ind AS 101 -'First-time Adoption of Indian Accounting Standards'.

## Measurement and Recognition:

PPE are initially recognised at cost. The initial cost of PPE comprises its purchase price, including nonrefundable duties and taxes net of any trade discounts and rebates. The cost of PPE includes interest on borrowings (borrowing cost) directly attributable to acquisition, construction or production of qualifying assets subsequent to initial recognition, PPE are stated at cost less accumulated depreciation (other than freehold land, which are stated at cost) and impairment losses, if any.

Subsequent costs are included in the asset's carrying amount or recognised as a separate asset, as appropriate, only when it is probable that future economic benefits associated with the item will flow to the Company and the cost of the item can be measured reliably. The carrying amount of any component accounted for as a separate asset is derecognised when replaced. All other repairs and maintenance are charged to profit or loss during the reporting period in which they are incurred.

Assets held under finance leases are depreciated over their expected useful lives on the same basis as owned assets. However, when there is no reasonable certainty that ownership will be obtained by the end of the lease term, assets are depreciated over the shorter of the lease term and useful lives.

## Depreciation:

Depreciation is recognised so as to write off the cost of assets (other than freehold land and capital work in progress) less their residual values over the useful lives, using the straight- line method ("SLM"). The Company depreciates its property, plant and equipment (PPE) over the useful life in the manner prescribed in Schedule II to the Act. Management believes that useful life of assets are same as those prescribed in Schedule II to the Act, except for plant and equipment's wherein based on technical evaluation, useful life has been estimated to be different from that prescribed in Schedule II of the Act.

Leasehold land is amortised over the period of lease. Leasehold improvements are amortised over the period of lease or estimated useful life, whichever is lower.

# Useful life considered for calculation of depreciation for various assets class are as follows-:

Type / Category of Asset	Useful life
Buildings including factory buildings	10-60 years
General Plant and Machinery	5-43 years
Electrical Installations and Equipments	10 years
Furniture and Fixtures	10 years
Office Equipments	3-5 years
Vehicles	8 years
Computer and Data Processing Units	3 years
Laboratory Equipments	10 years
Leasehold improvements	shorter of lease period or estimated useful life

The carrying values of property, plant and equipment are reviewed for impairment when events or changes in circumstances indicate that the carrying value may not be recoverable.

The residual values, useful life and depreciation method are reviewed at each financial year-end to ensure that the amount, method and period of depreciation are consistent with previous estimates and the expected pattern of consumption of the future economic benefits embodied in the items of property, plant and equipment.

## Derecognition:

An item of property, plant and equipment is derecognised upon disposal or when no future economic benefits are expected to arise from the continued use of the asset. Any gain or loss arising on disposal or retirement of an item of property, plant and equipment is determined as the difference between sales proceeds and the carrying amount of the asset and is recognised in Statement of Profit and Loss. Fully depreciated assets still in use are retained in financial statements.

## 3.6 Intangible Assets

Measurement and Recognition:

Intangible assets are measured on initial recognition at cost and subsequently are carried at cost less accumulated amortisation and accumulated impairment losses, if any.

#### Amortisation:

The Company amortises intangible assets with a finite useful life using the straight-line method over the following range of useful lives:

Asset	Useful life
Product registrations	4 years
Licenses and commercial rights	4 years
Computer software	3-8 years

The estimated useful life is reviewed annually by the management.

#### Derecognition:

The carrying amount of an intangible asset is derecognized on disposal or when no future economic benefits are expected from its use or disposal. The gain or loss arising from the Derecognition of an intangible asset is measured as the difference between the net disposal proceeds and the carrying amount of the intangible asset and is recognized in the Statement of Profit or Loss when the asset is derecognized.

# 3.7 Capital work-in-progress, intangible assets under development and Capital Advances

Capital work-in-progress/intangible assets under development are carried at cost, comprising direct cost, related incidental expenses and attributable borrowing cost. Advances given towards acquisition of Property, Plant and Equipment/ Intangible assets outstanding at each Balance Sheet date are disclosed under Other Non-Current Assets.

#### 3.8 Non-derivative financial instruments

#### i) Financial Assets

## A) Initial Recognition and Measurement

Financial assets and liabilities are recognised when the Company becomes a party to the contractual provisions of the instrument. Financial assets and liabilities are initially measured at fair value. Transaction costs that are directly attributable to the acquisition or issue of financial assets and financial liabilities (other than financial assets and financial liabilities at fair value through profit or loss) are added to or deducted from the fair value measured on initial recognition of financial asset or financial liability.

#### Cash and cash equivalents

The Company considers all highly liquid financial instruments, which are readily convertible into known amounts of cash that are subject to an insignificant risk of change in value and having original maturities of three months or less from the date of purchase, to be cash equivalents. Cash and cash equivalents consist of balances with banks which are unrestricted for withdrawal and usage.

# B) Subsequent Measurement:Financial assets at amortised cost

Financial assets are subsequently measured at amortised cost if these financial assets are held within a business whose objective is to hold these assets in order to collect contractual cash flows and the contractual terms of the financial asset give rise on specified dates to cash flows that are solely payments of principal and interest on the principal amount outstanding.

# Financial assets at fair value through other comprehensive income (FVTOCI)

Financial assets are measured at fair value through other comprehensive income if these financial assets are held within a business whose objective is achieved by both collecting contractual cash flows that give rise on specified dates to solely payments of principal and interest on the principal amount outstanding and by selling financial assets. The Company has made an irrevocable election to present subsequent changes in the fair value of equity investments not held for trading in Other Comprehensive Income.

# Financial assets at fair value through profit or loss (FVTPL)

A financial asset which is not classified in any of the above categories are measured at FVTPL.

The company has accounted for its investments in subsidiaries, associates and joint ventures at cost.

## ii) Financial liabilities

## A) Initial Recognition and Measurement

All financial liabilities are recognised at fair value and in case of loans net of directly attributable cost. Fees or recurring nature are directly recognised in statement of Profit & Loss.

## B) Subsequent Measurement

Financial liabilities are carried at amortized cost using the effective interest method. For trade and other payables maturing within one year from the balance sheet date, the carrying amounts approximate fair value due to the short maturity of these instruments.

## NOTES ON STANDALONE FINANCIAL STATEMENTS FOR THE YEAR ENDED MARCH 31, 2022 (contd..)

#### Equity instruments

An equity instrument is a contract that evidences residual interest in the assets of the Company after deducting all of its liabilities. Equity instruments recognised by the Company are measured at the proceeds received net off direct issue cost.

## Derecognition

## Financial Assets

The Company derecognises a financial asset when the contractual rights to the cash flows from the financial asset expire, or it transfers the rights to receive the contractual cash flows in a transaction in which substantially all of the risks and rewards of ownership of the financial asset are transferred or in which the Company neither transfers nor retains substantially all of the risks and rewards of ownership and does not retain control of the financial asset.

If the Company enters into transactions whereby it transfers assets recognised on its balance sheet, but retains either all or substantially all of the risks and rewards of the transferred assets, the transferred assets are not derecognised.

## **Financial Liabilities**

The Company derecognises a financial liability when its contractual obligations are discharged or cancelled, or expire.

The Company also derecognises a financial liability when its terms are modified and the cash flows under the modified terms are substantially different. In this case, a new financial liability based on the modified terms is recognised at fair value. The difference between the carrying amount of the financial liability extinguished and the new financial liability with modified terms is recognised in Standalone Statement of Profit and Loss.

## Off setting of financial instruments

Financial assets and financial liabilities are off set and the net amount is reported in financial statements if there is a currently enforceable legal right to off set the recognised amounts and there is an intention to settle on a net basis, to realise the assets and settle the liabilities simultaneously.

#### Impairment

The Company recognises loss allowances for expected credit losses on:

financial assets measured at amortised cost; and

 financial assets measured at FVOCI – debt investments.

At each reporting date, the Company assesses whether financial assets carried at amortised cost are credit-impaired. A financial asset is 'credit impaired' when one or more events that have a detrimental impact on the estimated future cash flows of the financial asset have occurred.

In accordance with Ind AS 109 – Financial Instruments, the Company follows 'simplified approach' for recognition of impairment loss allowance on trade receivables. The application of simplified approach does not require the Company to track changes in credit risk. Rather, it recognises impairment loss allowance based on lifetime expected credit loss at each reporting date, right from its initial recognition.

The gross carrying amount of a financial asset is written off (either partially or in full) to the extent that there is no realistic prospect of recovery. This is generally the case when the Company determines that the debtor does not have assets or sources of income that could generate sufficient cash flows to repay the amounts subject to the write-off. However, financial assets that are written off could still be subject to enforcement activities in order to comply with the Company's procedures for recovery of amounts due.

# 3.9 Derivative financial instruments and Hedge Accounting

The Company enters into derivative financial contracts in the nature of forward currency contracts with external parties to to mitigate the risk of changes in exchange rates.Such derivative financial instruments are initially recognised at fair value on the date on which a derivative contract is entered into and are also subsequently measured at fair value.. The Company formally establishes a hedge relationship between such forward currency contracts ('hedging instrument') and recognized financial liabilities ('hedged item') through a formal documentation at the inception of the hedge relationship in line with the Company's Risk Management objective and strategy.

The hedge relationship so designated is accounted for in accordance with the accounting principles prescribed for a fair value hedge under Ind AS 109-'Financial Instruments'.

## Recognition and measurement of fair value hedge:

Any gains or losses arising from changes in the fair value of derivatives are taken directly to Statement

of Profit and Loss, except for the effective portion of cash flow hedge which is recognised in Other Comprehensive Income and later to Statement of Profit and Loss when the hedged item affects profit or loss or is treated as basis adjustment if a hedged forecast transaction subsequently results in the recognition of a Non-Financial Assets or Non-Financial liability. Hedging instrument is recognized as a financial asset in the Balance Sheet if its fair value as at reporting date is positive as compared to carrying value and as a financial liability if its fair value as at reporting date is negative as compared to carrying value.

The company designates derivative financial contracts as hedging instrument to mitigate the risk of movement in foreign exchange rates for foreign exchange exposure on highly probable future cash flows attributable to a recognised as an asset or liability.

When a derivative is designated as a cash flow hedging instrument, the effective portion of changes in the fair value of the derivative is recognised in the cash flow hedging reserve being part of Other Comprehensive Income. Any ineffective portion of changes in the fair value of the derivative is recognised immediately in the Statement of Profit and Loss. If the hedging relationship no longer meets the criteria for hedge accounting, then hedge accounting is discontinued prospectively. If the hedging instrument expires or is sold, terminated or exercised, the cumulative gain or loss on the hedging instrument recognised in cash flow hedging reserve till the period the hedge was effective remains in cash flow hedging reserve until the underlying transaction occurs. The cumulative gain or loss previously recognised in the cash flow hedging reserve is transferred to the Statement of Profit and Loss upon the occurrence of the underlying transaction. If the forecasted transaction is no longer expected to occur, then the amount accumulated in cash flow hedging reserve is reclassified in the Statement of Profit and Loss.

Hedged item (recognized financial liability) is initially recognized at fair value on the date of entering into contractual obligation and is subsequently measured at amortized cost. The hedging gain or loss on the hedged item is adjusted to the carrying value of the hedged item as per the effective interest method and the corresponding effect is recognized in the Statement of Profit and Loss.

## Derecognition:

On Derecognition of the hedged item, the unamortized fair value of the hedging instrument adjusted to the hedged item, is recognized in the Statement of Profit and Loss.

## 3.10 Impairment

Assets that have an indefinite useful life, for example goodwill, are not subject to amortization and are tested for impairment annually and whenever there is an indication that the asset may be impaired.

Assets that are subject to depreciation and amortization and assets representing investments in subsidiary and associate companies are reviewed for impairment, whenever events or changes in circumstances indicate that carrying amount may not be recoverable. Such circumstances include, though are not limited to, significant or sustained decline in revenues or earnings and material adverse changes in the economic environment.

An impairment loss is recognized whenever the carrying amount of an asset or its cash generating unit (CGU) exceeds its recoverable amount. The recoverable amount of an asset is the greater of its fair value less cost to sell and value in use. To calculate value in use, the estimated future cash flows are discounted to their present value using a pre-tax discount rate that reflects current market rates and the risk specific to the asset. For an asset that does not generate largely independent cash inflows, the recoverable amount is determined for the CGU to which the asset belongs. Fair value less cost to sell is the best estimate of the amount obtainable from the sale of an asset in an arm's length transaction between knowledgeable, willing parties, less the cost of disposal.

Impairment losses, if any, are recognized in the Statement of Profit and Loss and included in depreciation and amortization expense. Impairment losses are reversed in the Statement of Profit and Loss only to the extent that the asset's carrying amount does not exceed the carrying amount that would have been determined if no impairment loss had previously been recognized.

#### 3.11 Inventories

Raw materials, work-in-progress, finished goods, packing materials, stores, spares, components, consumables and stock-in-trade are carried at the lower of cost and net realizable value, except in case of by-products which are valued at NRV. However, materials and other items held for use in production are not written down below cost if the finished goods in which they will be incorporated are expected to be sold at or above cost. The comparison of cost and net realizable value is made on an item-by item basis.

In determining the cost of raw materials, packing materials, stock-in-trade, stores, spares, components and consumables, weighted average cost method is used. Cost of inventory comprises all costs of

## NOTES ON STANDALONE FINANCIAL STATEMENTS FOR THE YEAR ENDED MARCH 31, 2022 (contd..)

purchase, duties, taxes (other than those subsequently recoverable from tax authorities) and all other costs incurred in bringing the inventory to their present location and condition.

Cost of finished goods and work-in-progress includes the cost of raw materials, packing materials, an appropriate share of fixed and variable production overheads, unrecoverable taxes and other costs incurred in bringing the inventories to their present location and condition. Fixed production overheads are allocated on the basis of normal capacity of production facilities.

## 3.12 Revenue recognition

Revenue is measured at the fair value of the consideration received or receivable. Revenue is reduced for estimated customer returns, rebates and other similar allowances. No element of financing is deemed present as the sales are made with credit terms in line with market practice.

#### 3.13.1 Sale of goods

Revenue from the sale of goods is recognised when the goods are delivered and titles have passed, at which time all the following conditions are satisfied:

- the Company has transferred to the buyer the significant risks and rewards of ownership of the goods;
- the Company retains neither continuing managerial involvement to the degree usually associated with ownership nor effective control over the goods sold;
- the amount of revenue can be measured reliably;
- it is probable that the economic benefits associated with the transaction will flow to the Company; and the costs incurred or to be incurred in respect of the transaction can be measured reliably.

## 3.13.2 Rendering of services

Income recognition for services takes place as and when the services are performed.

## 3.13.3 Interest Income

Interest income from financial assets is recognized when it is probable that economic benefits will flow to the Company and the amount of income can be measured reliably. Interest income is accrued on a time basis, by reference to the principal outstanding and at the effective interest rate applicable, which is the rate that exactly discounts estimated future cash receipts through the expected life of the financial assets to that asset's net carrying amount on initial recognition.

## 3.13.4 Dividend

Dividend income from investments is recognised when the shareholder's right to receive payment has been established and it is probable that the economic benefits will flow to the Company and the amount of income can be measured reliably.

## 3.13.5 Insurance claims

Insurance claims are accounted for on the basis of claims admitted / expected to be admitted and to the extent that there is no uncertainty in receiving the claims.

## 3.13 Research and development expenses

Research expenditure is charged to the Statement of Profit and Loss. Development costs of products are also charged to the Statement of Profit and Loss unless a product's technical feasibility has been established, in which case such expenditure is capitalised. Tangible assets used in research and development are capitalised.

## 3.14 Leases

Leases are classified as finance leases whenever the terms of lease transfer substantially all the risks and rewards of ownership to the lessee. Leases where a significant portion of the risks and rewards of ownership are retained by the lessor are classified as operating leases.

## (i) Operating Lease:

Operating lease payments are recognized as an expense in the Statement of Profit and Loss on a straight-line basis over the lease term except where another systematic basis is more representative of the time pattern in which economic benefits from leased assets are consumed. The aggregate benefit of incentives (excluding inflationary increases where rentals are structured solely to increase in line with the expected general inflation to compensate for the lessor's inflationary cost increases, such increases are recognised in the year in which the benefits accrue) provided by the lessor is recognized as a reduction of rental expense over the lease term on a straight-line basis.

## (ii) Finance Lease:

Assets held under finance leases are initially recognized as assets of the Company at their fair value at the inception of the lease or, if lower, at the present value of the minimum lease payments. The corresponding liability to the lessor is included in the Balance Sheet as a finance lease obligation. Assets held under finance leases are depreciated over their expected useful lives on the same basis as owned assets or, where shorter, the term of the relevant lease. Lease payments are apportioned between finance expenses and reduction of the

lease obligation so as to achieve a constant rate of interest on the remaining balance of the liability. Finance expenses are recognized immediately in Statement of Profit and Loss, unless they are directly attributable to qualifying assets, in which case they are capitalized in accordance with the Company's general policy on borrowing costs. Contingent rentals are recognized as expenses in the periods in which they are incurred.

## 3.15 Non-current assets held for sale

Non-current assets and disposal groups are classified as held for sale if their carrying amount will be recovered principally through a sale transaction rather than through continuing use. This condition is regarded as met only when the asset (or disposal group) is available for immediate sale in its present condition subject only to terms that are usual and customary for sales of such asset (or disposal group) and its sale is highly probable. Management must be committed to the sale, which should be expected to qualify for recognition as a completed sale within one year from the date of classification.

When the Company is committed to a sale plan involving disposal of an investment, the investment that will be disposed of is classified as held for sale when the criteria described above are met.

Non-current assets (and disposal groups) classified as held for sale are measured at the lower of their carrying amount and fair value less costs to sell. Noncurrent assets are not depreciated or amortized.

## 3.16 Employee Benefit Expenses

Employee benefits consist of contribution to provident fund, superannuation fund, gratuity fund, compensated absences and supplemental pay.

## Post-employment benefit plans Defined Contribution plans

A defined contribution plan is a post-employment benefit plan under which the Company pays specified contributions to a separate entity. The Company makes specified monthly contributions towards Provident Fund, Superannuation Fund and Pension Scheme. The Company's contribution is recognised as an expense in the Statement of Profit and Loss during the period in which the employee renders the related service.

## Defined benefit plans

The liability in respect of defined benefit plans and other post-employment benefits is calculated using the Projected Unit Credit Method and spread over the period during which the benefit is expected to be derived from employees' services. Company has taken a policy from Life Insurance Corporation of India ("LIC") to meet its gratuity obligations and contributes annual premium to the fund maintained by LIC. Company has made appropriate provision for payment of gratuity to those employees which are not covered under the gratuity scheme so managed by LIC.

The present value of the said obligation is determined by discounting the estimated future cash outflows, using market yields of government bonds that have tenure approximating the tenures of the related liability.

The interest income / (expense) are calculated by applying the discount rate to the net defined benefit liability or asset. The net interest income / (expense) on the net defined benefit liability or asset is recognised in the Statement of Profit and Loss.

Remeasurement gains and losses arising from experience adjustments and changes in actuarial assumptions are recognised in the period in which they occur, directly in other comprehensive income. They are included in retained earnings in the Statement of Changes in Equity and in the Balance Sheet.

Changes in the present value of the defined benefit obligation resulting from plan amendments or curtailments are recognised immediately in Statement of Profit and Loss as past service cost.

## Short term employee benefit

The undiscounted amount of short term employee benefits expected to be paid in exchange for the services rendered by employees are recognised as an expense during the period when the employees render the services.

## 3.17 Finance cost

Borrowing costs are interest and ancillary costs incurred in connection with the arrangement of borrowings. General and specific borrowing costs attributable to acquisition and construction of any qualifying asset (one that takes a substantial period of time to get ready for its designated use or sale) are capitalised until such time as the assets are substantially ready for their intended use or sale, and included as part of the cost of that asset. Interest income earned on the temporary investment of specific borrowings pending their expenditure on qualifying assets is deducted from the borrowing costs eligible for capitalisation. All the other borrowing costs are recognised in the Statement of Profit and Loss within Finance costs of the period in which they are incurred.

## NOTES ON STANDALONE FINANCIAL STATEMENTS FOR THE YEAR ENDED MARCH 31, 2022 (contd..)

## 3.18 Segment reporting

Operating segments are defined as components of an enterprise for which discrete financial information is available that is evaluated regularly by the chief operating decision maker, in deciding how to allocate resources and assessing performance. The Company's chief operating decision maker is the Managing Director & CEO. Segment revenue, segment expenses, segment assets and segment liabilities have been identified to segments on the basis of their relationship to the operating activities of the segment. Inter segment revenue is accounted on the basis of transactions which are primarily determined based on market / fair value factors. Revenue, expenses, assets and liabilities which relate to the Company as a whole and are not allocable to segments on a reasonable basis have been included under "unallocated revenue / expenses / assets / liabilities".

## 3.19 Income Tax

Income tax expense comprises current tax expense and the net change in the deferred tax asset or liability during the year. Current and deferred taxes are recognised in Statement of Profit and Loss, except when they relate to items that are recognised in other comprehensive income or directly in equity, in which case, the current and deferred tax are also recognised in other comprehensive income or directly in equity, respectively.

## Current tax

Current tax is measured at the amount of tax expected to be payable on the taxable income for the year as determined in accordance with the provisions of the Income Tax Act, 1961.

Current tax assets and current tax liabilities are off set when there is a legally enforceable right to set off the recognized amounts and there is an intention to settle the asset and the liability on a net basis.

## Deferred tax

Deferred income tax is recognised using the Balance Sheet approach. Deferred income tax assets and liabilities are recognised for deductible and taxable temporary differences arising between the tax base of assets and liabilities and their carrying amount, except when the deferred income tax arises from the initial recognition of an asset or liability in a transaction that is not a business combination and affects neither accounting nor taxable profit or loss at the time of the transaction.

Deferred tax assets are recognised only to the extent that it is probable that either future taxable profits or reversal of deferred tax liabilities will be available, against which the deductible temporary differences and the carry forward of unused tax credits and unused tax losses can be utilised.

The carrying amount of a deferred tax asset shall be reviewed at the end of each reporting date and reduced to the extent that it is no longer probable that sufficient taxable profit will be available to allow all or part of the deferred income tax asset to be utilised.

Deferred tax assets and liabilities are measured using the tax rates and tax laws that have been enacted or substantively enacted by the end of the reporting period and are expected to apply when the related deferred tax asset is realised or the deferred tax liability is settled.

Deferred tax assets and liabilities are off set when there is a legally enforceable right to off set current tax assets and liabilities and when the deferred tax balances relate to the same taxation authority.

#### 3.20 Provisions and Contingencies

Provisions are recognized, when there is a present legal or constructive obligation as a result of past events, where it is probable that there will be outflow of resources to settle the obligation and when a reliable estimate of the amount of the obligation can be made. Where a provision is measured using the cash flows estimated to settle the present obligation, its carrying amount is the present value of those cash flows. Where the effect is material, the provision is discounted to net present value using an appropriate current market-based pre-tax discount rate and the unwinding of the discount is included in finance costs.

Contingent liabilities are recognised only when there is a possible obligation arising from past events, due to occurrence or non-occurrence of one or more uncertain future events, not wholly within the control of the Company, or where any present obligation cannot be measured in terms of future outflow of resources, or where a reliable estimate of the obligation cannot be made. Obligations are assessed on an ongoing basis and only those having a largely probable outflow of resources are provided for.

## 3.21 Earnings Per Share (EPS)

Basic EPS is computed by dividing the profit or loss attributable to the equity shareholders of the Company by the weighted average number of ordinary shares outstanding during the year. Diluted EPS is computed by adjusting the profit or loss attributable to the ordinary equity shareholders and the weighted average number of ordinary equity shares, for the effects of all dilutive potential ordinary shares.

#### Critical accounting judgements and key sources of 4 estimation uncertainty

The preparation of the financial statements in conformity with the Ind AS requires management to make judgements, estimates and assumptions that affect the application of accounting policies and the reported amounts of assets, liabilities and disclosures as at date of the financial statements and the reported amounts of the revenues and expenses for the years presented. The estimates and associated assumptions are based on historical experience and other factors that are considered to be relevant. Actual results may differ from these estimates under different assumptions and conditions.

The estimates and underlying assumptions are reviewed on an ongoing basis. Revisions to accounting estimates are recognized in the period in which the estimate is revised if the revision affects only that period, or in the period of the revision and future periods if the revision affects both current and future periods.

#### 4.1 Critical Judgements

In the process of applying the Company's accounting policies, management has made the following judgements, which have the most significant effect on the amounts recognized in the financial statements:

#### Discount rate used to determine the carrying amount 4.2 of the Company's defined benefit obligation

In determining the appropriate discount rate for plans operated in India, the management considers the interest rates of government bonds in currencies consistent with the currencies of the post-employment benefit obligation.

#### 4.3 Contingencies and commitments

In the normal course of business, contingent liabilities may arise from litigations and other claims against the Company. Where the potential liabilities have a low probability of crystallizing or are very difficult to quantify reliably, we treat them as contingent liabilities. Such liabilities are disclosed in the notes but are not provided for in the financial statements. Although there can be no assurance regarding the final outcome of the legal proceedings, we do not expect them to have a materially adverse impact on our financial position or profitability.

#### 4.4 Key sources of estimation uncertainty

The key assumptions concerning the future, and other key sources of estimation uncertainty at the end of the reporting period, that have a significant risk of causing a material adjustment to the carrying amounts of assets and liabilities within the next financial year are discussed below:

## Useful lives of property, plant and equipment

As described in Note No. 3, the Company reviews the estimated useful lives and residual values of property, plant and equipment at the end of each reporting period. During the current financial year, the management determined that there were no changes to the useful lives and residual values of the property, plant and equipment.

#### 4.6 Allowances for doubtful debts

4.5

The Company makes allowances for doubtful debts based on an assessment of the recoverability of trade and other receivables. The identification of doubtful debts requires use of judgement and estimates. Where the expectation is different from the original estimate, such difference will impact the carrying value of the trade and other receivables and doubtful debts expenses in the period in which such estimate has been changed.

#### 4.7 Allowances for inventories

Management reviews the inventory age listing on a periodic basis. This review involves comparison of the carrying value of the aged inventory items with the respective net realizable value. The purpose is to ascertain whether an allowance is required to be made in the financial statements for any obsolete and slowmoving items. Management is satisfied that adequate allowance for obsolete and slow-moving inventories has been made in the financial statements.

#### Liability for sales return 4.8

In making judgment for liability for sales return, the management considered the detailed criteria for the recognition of revenue from the sale of goods set out in Ind AS 18 and in particular, whether the Company had transferred to the buyer the significant risk and rewards of ownership of the goods. Following the detailed quantification of the Company's liability towards sales return, the management is satisfied that significant risk and rewards have been transferred and that recognition of the revenue in the current year is appropriate, in conjunction with the recognition of an appropriate liability for sales return.

Accruals for estimated product returns, which are based on historical experience of actual sales returns and adjustment on account of current market scenario is considered by Company to be reliable estimate of future sales returns.

Note 5: Property, plant and equipment	equipment											<u> </u>	(₹ in Lakhs)
			Pro	Property, Plant and Equipments	d Equipments							0:0 1 1 1 1 0	
Cost or Deemed Cost	Land - Freehold	Land - Leasehold	Building	Plant and Machinery	Office Equipments	Computers	Furniture and Fixtures	Vehicles	Total	Intangible Asset	Total	Night to Use of Asset	Total
Balance as at April 1, 2020	811.03	898.47	4,812.29	12,385.19			284.28		19,729.43	555.98	555.98	113.32	113.32
Additions	1	'	6.35	354.14	2.90	12.11	0.37	82.70	458.56	1	'	'	
Disposals / Adjustments	ı	1	'		'	1	'		7.80	1	1	'	
Balance as at March 31, 2021	811.03	898.47	4,818.64	12,739.33	200.73	79.08	284.66	348.25	20,180.19	555.98	555.98	113.32	113.32
Additions	36.69	ı	105.43	1,588.73	3.90		1.85	84.47	1,838.21	I	I	35.11	35.11
Disposals / Adjustments	'	'	1		'	'	'	23.83	23.83		'	11.00	11.00

plant Note

# NOTES ON STANDALONE FINANCIAL STATEMENTS FOR THE YEAR ENDED MARCH 31, 2022 (contd..)

20         811.03         849.72         4,251.73         10,14           -         -         -         6.35         35           -         -         -         6.35         35           -         -         -         6.35         35           -         -         -         -         6.35         35           ion         -         -         9.96         139.97         63           2021         811.03         839.76         4,118.11         9,86           2021         36.69         -         105.43         1,58	.73 10,141.51 .35 354.14  .97 635.49	72.46 2.90		FIXTURES	Vehicles	Total	Intangible Asset	Total	kignc co Use of Asset	Total
Adjustments     -     -     6.35     35       an / Amortisation     -     -     -     -       on Disposal of Assets     -     9.96     139.97     63       at March 31, 2021     811.03     839.76     4,118.11     9,86       36.69     -     105.43     1,58	35	2.90	28.98	146.28	163.98	16,465.70	3.44	3.44	68.25	68.25
Adjustments         -         -         -         -         -         63           an / Amortisation         -         9.96         139.97         63         63           on Disposal of Assets         -         9.96         139.17         63           at March 31, 2021         811.03         839.76         4,118.11         9,86           36.69         -         105.43         1,58	63	' 7 7 7	12.11	0.37	82.70	458.56	1	'	'	ı
nn / Amortisation         -         9.96         139.97         63           on Disposal of Assets         -         -         -         -         -         63           at March 31, 2021         811.03         839.76         4,118.11         9,86           36.69         -         105.43         1,58	63	7707	1	1	7.80	7.80	'		'	
on Disposal of Assets		10.14	11.38	32.53	33.37	880.83	2.75	2.75	45.06	45.06
at March 31, 2021 811.03 839.76 4,118.11 36.69 - 105.43	1	1		1	6.34	6.34	1	I	'	
36.69 - 105.43 *	.11 9,860.16	57.22	29.71	114.12	211.85	16,041.97	0.69	0.69	23.19	23.19
	.43 1,588.73	3.90	17.14	1.85	84.47	1,838.21	1	I	35.11	35.11
Disposals / Adjustments	•	I	•	I	23.83	23.83	ı	I	11.00	11.00
Depreciation / Amortisation - 9.96 138.00 66	.00 662.86	17.37	13.54	32.26	42.34	916.33	0.69	0.69	17.16	17.16
Eliminated on Disposal of Assets	•	I	1	I	21.00	21.00	1	1	7.33	7.33
Balance as at March 31, 2022 847.72 829.80 4,085.54 10,78	.54 10,786.04	43.75	33.31	83.70	251.16	16,961.02			37.47	37.47

90.13 90.13 7.33 7.33

90.13 17.16 7.33

**555.29** 0.69

**555.29** 0.69

3,263.74 880.83 6.34 **4,138.22** 916.33 21.00

109.37 33.37 6.34 1**36.40** 42.34 21.00

1**70.53** 32.26

**49.37** 13.54

1**43.52** 17.37

2,879.17 662.86

7**00.53** 138.00

**58.71** 9.96

preciation / Amortisation minated on Disposal of Asset ance as at March 31, 2021

Balance as at April 1, 2020 Depreciation / Amortisatior

/ Amortisation Disposal of Ass March 31, 2022

45.06 45.06

Total

Total

Intangible Asset

Total

Vehicles

Furniture and

Computers

Office Equipments

Plant and Machinery

Building

Land -Leasehold

Land -Freehold

Accumulated Depreciation/ Amortisation

Fixtures 138.00 32.53

37.99 11.38

125.37 18.14

2,243.68 635.49

560.56 139.97

48.75 9.96

Right to Use of Asset 45.06

2.75

2.75

552.

552.

#### Leadership through Innovation

Note 6: Capital Work-in-Progress		(₹ in Lakhs)
Particulars	March 31, 2022	March 31, 2021
Capital Work-in-Progress	1,088.22	1,897.18
	1,088.22	1,897.18

\* Note : The assets capitalised under Capital Work-in-Progress are expected to be completed in FY 22-23.

As on March 31, 2022					(₹ in Lakhs)
Capital Work in Progress		Amount in CWI	P for a period of		Total
	< 1 Year	1-2 years	2-3 years	> 3 Years	
Projects in Progress	572.22	30.86	236.08	249.06	1,088.22
Projects temporarily suspended	-	-	-	-	-

As on March 31, 2021					(₹ in Lakhs)
Capital Work in Progress		Amount in CWIF	o for a period of		Total
	< 1 Year	1-2 years	2-3 years	> 3 Years	
Projects in Progress	55.29	1,789.89	52.01	-	1,897.18
Projects temporarily suspended	-		-	-	-

Note 7: Investments					(₹ in Lakhs)
Particulars	Face	March 3	1, 2022	March 3	1, 2021
	Value	No. of shares	Amount	No. of shares	Amount
Non - Current					
Unquoted (Fully paid)					
Investment measured at cost					
Investment in Subsidiary Companies					
Ihsedu Agrochem Private Limited	10	55,00,000	550.00	55,00,000	550.00
Ihsedu Coreagri Services Private Limited	10	50,000	5.00	50,000	5.00
Ihsedu Itoh Green Chemicals Marketing Private Limited	10	7,50,000	75.00	7,50,000	75.00
Jacaco Private Limited	10	5,00,000	50.00		-
JayantSpecialityProductsPrivateLimited	10	1,00,000	10.00		-
			690.00		630.00
Investment in Joint Venture					
Vithal Castor Polyols Private Limited	5	1,80,00,000	900.00	1,80,00,000	900.00
			900.00	-	900.00
Others - Investment carried at Cost					
Enviro Infrastructure Company Limited	10	75,000	7.50	75,000	7.50
Ahmedabad Commodity Exchange Limited	10	-	-	1,21,600	11.53
The Bombay Commodity Association Limited	10	500	0.05	500	0.05
Narmada Clean Tech Limited	10	36,000	3.60	36,000	3.60
Less:Provision for Diminution in the Value			-		(11.53)
			11.15		11.15
Total Unquoted Investments			1,601.15		1,541.15

## NOTES ON STANDALONE FINANCIAL STATEMENTS FOR THE YEAR ENDED MARCH 31, 2022 (contd..)

Note 8: Loans	
Particulars	
Non - Current	
(Unsecured, Considered Good)	
Loan to Employees	
Current	
(Unsecured, Considered Good)	
Loan to Employees	
Note 9: Other financial assets	
Particulars	
Nen Current	

## Non - Current Security Deposits Earmarked balances with Bank for Unclaimed Dividend Fixed Deposit with Banks (Margin Money)

#### Current

Accrued Interest on Fixed Deposit Export Benefits Receivable Mark to Market Gain on Forward Contracts

## Note 9.1: Fixed Deposit of ₹ in Lakhs 60.61 (PY ₹ in Lakhs 57.34) under lien with banks for bank gurantee issued to creditors.

Note 10: Income tax assets (net)	
Particulars	

Income tax assets

#### Note 11: Other assets

Particulars Non - Current (Unsecured, Considered Good) Capital Advances VAT and Other Taxes Recoverable

(Unsecured Considered doubtful) Capital Advances Less: Provision for doubtful advances

## Current

(Unsecured, Considered Good) Advances other than Capital Advance Advance to Suppliers Security Deposits

## Others

GST, VAT and Other Taxes Recoverable Prepaid Expenses

	021
March 31, 2022 March 31, 2	I
6.95	5.06
6.95	5.06
8.17	5.04
8.17	5.04

March 31, 2022	March 31, 2021
March 51, 2022	March 51, 2021
553.54	405.20
27.84	29.42
60.61	57.34
641.99	491.96
0.53	0.42
191.51	99.66
-	139.15
192.03	239.23

March 31, 2022	March 31, 2021
870.98	882.71
870.98	882.71

March 31, 2022	March 31, 2021
45.16	11.25
4.25	13.39
-	25.44
-	(25.44)
49.41	24.64
42.41	24.04
1,685.15	164.18
· -	11.10
1,058.43	634.56
91.82	105.24
2,835.40	915.09
2,033.40	515.05

Note 12: Inventories		(₹ in Lakhs)
Particulars	March 31, 2022	March 31, 2021
Raw Materials	2,638.51	4,633.59
Chemicals	806.78	418.68
Work in Process	605.15	787.30
Finished Goods	6,898.18	4,210.41
Packing Material	165.69	162.08
Stores and Spares	461.85	269.77
	11,576.15	10,481.84

## Note 13: Trade Receivables

Particulars	March 31, 2022	March 31, 2021
Unsecured		
Considered Good	10,578.12	9,202.87
Credit Impaired	-	1,958.43
Less: Impairment allowances for credit losses	-	(1,958.43)
	10,578.12	9,202.87

Particulars	Outstanding for following periods from due date of payment					Total
	< 6 Months	6 month - 1 year	1-2 years	2-3 years	> 3 Years	
Undisputed Trade receivables – considered good	10,578.12	-	-	-	-	10,578.12
Undisputed Trade receivables – which have significant increase in credit risk	-	-	-	-	-	-
Undisputed Trade Receivables – Credit impaired	-	-	-	-	-	-
Disputed Trade Receivables considered good	-	-	-	-	-	-
Disputed Trade receivables – which have significant increase in credit risk	-	-	-	-	-	-
Disputed Trade Receivables – Credit impaired	-	-	-	-	-	-
Total Trade Receivable	10,578.12	-	-	-	-	10.578.12

As on March 31, 2021					(₹ in Lakhs)	
Particulars	Outstanding for following periods from due date of payment				Total	
	< 6 Months	6 month - 1	1-2 years	2-3	> 3 Years	
		year		years		
Undisputed Trade receivables – considered good	9,201.39	0.76	0.73	-	-	9,202.87
Undisputed Trade receivables – which have significant increase in credit risk	-	-	-	-	-	-
Undisputed Trade Receivables – Credit impaired	-	-	-	-	-	-
Disputed Trade Receivables considered good	-	-	-	-	-	-
Disputed Trade receivables – which have significant increase in credit risk	-	-	-	-	-	-
Disputed Trade Receivables – Credit impaired	-	-	1,958.43	-	-	1,958.43
Less: Impairment allowances for credit losses	-	-	(1,958.43)	-	-	(1,958.43)
Total Trade Receivable	9,201.39	0.76	0.73	-	-	9,202.87

Note 14: Cash and Cash Equivalents		(₹ in Lakhs)
Particulars	March 31, 202	2 March 31, 2021
Cash and Cash Equivalents		
Balance with Banks		
in Current Accounts	1,491.2	3 228.98
Cash on hand	0.9	5 1.80
	1,492.2	3 230.78

## NOTES ON STANDALONE FINANCIAL STATEMENTS FOR THE YEAR ENDED MARCH 31, 2022 (contd..)

(a) Authorized/Issued/Subscribed and Paid Up		(₹ in Lakhs
Particulars	March 31, 2022	March 31, 202
Authorized		
79,000,000 Equity Shares of ₹5/- each	3,950.00	3,950.0
6,000,000 Redeemable Preference Shares of ₹5/- each	300.00	300.00
	4,250.00	4,250.0
Issued, Subscribed and Paid up		
30,000,000 (P.Y. 30,000,000) Equity Shares of ₹5/- each fully paid up	1,500.00	1,500.0
	1,500.00	1,500.00
(b) Reconciliation of outstanding number of shares		
	No. of	/ <b>=</b> := 1 = 1/h :
Particulars	Shares held	(₹ in Lakhs
Shares outstanding at the April 01, 2021	3,00,00,000	1,500.0
Movements	-	
Shares outstanding at the March 31, 2022	3,00,00,000	1,500.0
The Company has issued and allotted 1,50,00,000 equity shares to the el (i.e. August 2, 2017) as bonus equity shares by capitalizing reserves on Aug (c) Details of shareholders holding more than 5 % shares	ligible holders of equity shares or gust 3, 2017.	
The Company has issued and allotted 1,50,00,000 equity shares to the el (i.e. August 2, 2017) as bonus equity shares by capitalizing reserves on Aug	ligible holders of equity shares or	
The Company has issued and allotted 1,50,00,000 equity shares to the el (i.e. August 2, 2017) as bonus equity shares by capitalizing reserves on Aug (c) Details of shareholders holding more than 5 % shares	ligible holders of equity shares of gust 3, 2017. No. of	n the record dat
The Company has issued and allotted 1,50,00,000 equity shares to the el (i.e. August 2, 2017) as bonus equity shares by capitalizing reserves on Aug (c) Details of shareholders holding more than 5 % shares Name of Shareholders	ligible holders of equity shares of gust 3, 2017. No. of	n the record date
The Company has issued and allotted 1,50,00,000 equity shares to the el (i.e. August 2, 2017) as bonus equity shares by capitalizing reserves on Aug (c) Details of shareholders holding more than 5 % shares Name of Shareholders Jayant Finvest Limited	ligible holders of equity shares of gust 3, 2017. No. of Shares held	n the record dat % of Holding 60.55
The Company has issued and allotted 1,50,00,000 equity shares to the el (i.e. August 2, 2017) as bonus equity shares by capitalizing reserves on Aug (c) Details of shareholders holding more than 5 % shares Name of Shareholders Jayant Finvest Limited As at April 01, 2021	ligible holders of equity shares of gust 3, 2017. No. of Shares held 1,81,64,000 1,81,64,000 ompany has one class of equity sha per share held. The dividend propo g Annual General Meeting, except ole to receive the remaining asset	w of Holding 60.55% 60.55% ares having a fac- bsed by the Board
<ul> <li>The Company has issued and allotted 1,50,00,000 equity shares to the el (i.e. August 2, 2017) as bonus equity shares by capitalizing reserves on Aug</li> <li>(c) Details of shareholders holding more than 5 % shares</li> <li>Name of Shareholders</li> <li>Jayant Finvest Limited</li> <li>As at April 01, 2021</li> <li>As at March 31, 2022</li> <li>(d) Rights, preferences and restrictions attached to equity shares: The covalue of ₹ 5/- each per share. Each shareholder is eligible for one vote pof Directors is subject to the approval of the shareholders in the ensuing dividend. In the event of liquidation, the equity shareholders are eligible</li> </ul>	ligible holders of equity shares of gust 3, 2017. No. of Shares held 1,81,64,000 1,81,64,000 ompany has one class of equity sha per share held. The dividend propo g Annual General Meeting, except ole to receive the remaining asset	w of Holding 60.55% 60.55% ares having a fac- bsed by the Board
<ul> <li>The Company has issued and allotted 1,50,00,000 equity shares to the el (i.e. August 2, 2017) as bonus equity shares by capitalizing reserves on Aug</li> <li>(c) Details of shareholders holding more than 5 % shares</li> <li>Name of Shareholders</li> <li>Jayant Finvest Limited</li> <li>As at April 01, 2021</li> <li>As at March 31, 2022</li> <li>(d) Rights, preferences and restrictions attached to equity shares: The convalue of ₹ 5/- each per share. Each shareholder is eligible for one vote per of Directors is subject to the approval of the shareholders in the ensuing dividend. In the event of liquidation, the equity shareholders are eligible after distribution of all preferential amounts, in proportion to their shareholder is hareholder in the ensuing after distribution of all preferential amounts, in proportion to their shareholder is hareholder in the ensuing after distribution of all preferential amounts.</li> </ul>	ligible holders of equity shares of gust 3, 2017. No. of Shares held 1,81,64,000 1,81,64,000 ompany has one class of equity sha per share held. The dividend propo g Annual General Meeting, except ole to receive the remaining asset	w of Holding 60.559 60.559 ares having a fac osed by the Boar in case of interir s of the Compan
<ul> <li>The Company has issued and allotted 1,50,00,000 equity shares to the el (i.e. August 2, 2017) as bonus equity shares by capitalizing reserves on Aug</li> <li>(c) Details of shareholders holding more than 5 % shares</li> <li>Name of Shareholders</li> <li>Jayant Finvest Limited</li> <li>As at April 01, 2021</li> <li>As at March 31, 2022</li> <li>(d) Rights, preferences and restrictions attached to equity shares: The convalue of ₹ 5/- each per share. Each shareholder is eligible for one vote per of Directors is subject to the approval of the shareholders in the ensuing dividend. In the event of liquidation, the equity shareholders are eligible after distribution of all preferential amounts, in proportion to their share</li> <li>(e) Equity Shares held by holding company</li> </ul>	ligible holders of equity shares of gust 3, 2017. No. of Shares held 1,81,64,000 1,81,64,000 ompany has one class of equity sha ber share held. The dividend propo g Annual General Meeting, except ble to receive the remaining asset areholding. No. of	% of Holding 60.55% 60.55% ares having a factors bares of interin
<ul> <li>The Company has issued and allotted 1,50,00,000 equity shares to the el (i.e. August 2, 2017) as bonus equity shares by capitalizing reserves on Aug</li> <li>(c) Details of shareholders holding more than 5 % shares</li> <li>Name of Shareholders</li> <li>Jayant Finvest Limited</li> <li>As at April 01, 2021</li> <li>As at March 31, 2022</li> <li>(d) Rights, preferences and restrictions attached to equity shares: The convalue of ₹ 5/- each per share. Each shareholder is eligible for one vote per of Directors is subject to the approval of the shareholders in the ensuing dividend. In the event of liquidation, the equity shareholders are eligible after distribution of all preferential amounts, in proportion to their share</li> <li>(e) Equity Shares held by holding company</li> <li>Particulars</li> </ul>	ligible holders of equity shares of gust 3, 2017. No. of Shares held 1,81,64,000 1,81,64,000 ompany has one class of equity sha ber share held. The dividend propo g Annual General Meeting, except ble to receive the remaining asset areholding. No. of	w of Holding 60.559 60.559 ares having a fac osed by the Boar in case of interir s of the Compan

(f) Disclosure of Shareholding of Promoters

Name of Promoter	March 31	2022	March 31	% change	
	No. of Shares	% of total Shares	No. of Shares	% of total Shares	during the year
Jayant Finvest Limited .	1,81,64,000	60.547%	1,81,64,000	60.547%	
Enlite Chemical Industries Ltd .	2,20,000	0.733%	2,20,000	0.733%	
Aruna Jayraj Udeshi	2,95,392	0.985%	2,95,392	0.985%	
Mulraj Gokuldas Udeshi	1,13,448	0.378%	1,13,448	0.378%	
Hitesh Jayraj Udeshi	92,400	0.308%	92,400	0.308%	
Malti Mulraj Udeshi	80,000	0.267%	80,000	0.267%	
Mulraj Gokuldas Udeshi HUF	80,000	0.267%	80,000	0.267%	
Vithaldas Gokaldas Udeshi HUF	73,200	0.244%	73,200	0.244%	
Bharat M Udeshi	70,000	0.233%	70,000	0.233%	
Abhay Vithaldas Udeshi HUF	65,600	0.219%	65,600	0.219%	
Pushpa Vijaysinh Udeshi	64,000	0.213%	64,000	0.213%	
Dhruv V Udeshi	52,000	0.173%	52,000	0.173%	
Sudhir Vijaysinh Udeshi	52,000	0.173%	52,000	0.173%	
Hemant Vithaldas Udeshi HUF	51,000	0.170%	51,000	0.170%	

Priyanka Subhash Udeshi

Khushboo Sandeep Udeshi

Sandeep Sudhir Udeshi

Sanjhali Potdar

## NOTES ON STANDALONE FINANCIAL STATEMENTS FOR THE YEAR ENDED MARCH 31, 2022 (contd..)

Equity Share held by promoters at th Name of Promoter	March 31	, 2022	March 31, 2021		
	No. of Shares	% of total Shares	No. of Shares	% of total Shares	
Jayraj Gokuldas Udeshi HUF	50,800	0.169%	50,800	0.169%	
Subhash Vithaldas Udeshi HUF	50,000	0.167%	50,000	0.167%	
Dhruti Subhash Udeshi	45,800	0.153%	45,800	0.153%	
Hemant Vithaldas Udeshi	45,200	0.151%	45,200	0.151%	
Sudhir Vijaysinh Udeshi HUF	44,000	0.147%	44,000	0.147%	
Lajwanti Hemant Udeshi	39,000	0.130%	39,000	0.130%	
Trupti Abhay Udeshi	35,400	0.118%	35,400	0.118%	
Subhash Vithaldas Udeshi	35,000	0.117%	35,000	0.117%	
Abhay Vithaldas Udeshi	25,700	0.086%	25,700	0.086%	
Vikram V Udeshi	24,800	0.083%	24,800	0.083%	
Neeta V Udeshi	20,000	0.067%	10,000	0.033%	
Bijal V Udeshi	13,400	0.045%	13,400	0.045%	
Dhayvat Hemant Udeshi	7,600	0.025%	7,600	0.025%	
Varun Abhay Udeshi	7,600	0.025%	7,600	0.025%	
Yatin V Udeshi	4,000	0.013%	4,000	0.013%	
Aditi Subhash Udeshi	2,600	0.009%	2,600	0.009%	
Jyotika Abhay Udeshi	2,600	0.009%	2,600	0.009%	

2,600

1,400

1,000

450

0.009%

0.005%

0.003%

0.002%

2,600

1,400

450

0.009%

0.005%

0.000%

0.002%

% change during the year

0.034%

0.003%

Note 16: Other Equity		(₹ in Lakhs)
Particulars	March 31, 2022	March 31, 2021
Capital Reserves (refer Note 16.1 below)	629.25	629.25
Securities Premium Account (refer Note 16.2 below)	1,835.88	1,835.88
General Reserve (refer Note 16.3 below)	3,010.79	3,010.79
Retained Earnings		
Balance as at the beginning of the year	24,421.35	21,061.22
Add: Net Profit/(Loss) for the current year	7,700.19	3,360.12
Less: Final Dividend	300.00	-
Balance at the end of the year	31,821.53	24,421.35
Reserve for Other Comprehensive Income	(100.00)	((22.2.0.1)
Balance as at the beginning of the year	(120.80)	(623.94)
Add/(Less): During the year	(11.52)	503.13
Balance at the end of the year	(132.32)	(120.80)
	37,165.14	29,776.47

Note 16.1: Capital Reserve was partially created in FY 2009-10 for forfeiture of Share warrants and partially in FY 2011-12 on account of amalgamation of a Company.

Note 16.2: Amount received on issue of shares in excess of the par value has been classified as security premium account.

Note 16.3: General Reserve is created from time to time by way of transfer of profits from retained earnings for appropriation purpose. General Reserve is created by transfer of one component of equity to another and hence not an item of Other Comprehensive Income.

## NOTES ON STANDALONE FINANCIAL STATEMENTS FOR THE YEAR ENDED MARCH 31, 2022 (contd..)

Note 17: Borrowing	S			(₹ in Lakhs)
Particulars			March 31, 2022	March 31, 2021
Secured				
Non-Current				
Term Loans				
From Banks (refer N	ote 17.1 below)		267.40	727.05
			267.40	727.05
Current				
Working Capital Loa	ns			
From Banks (refer N	ote 17.2 below)		2,422.43	3,687.68
Current Maturities o	n Long-Term Debt		440.50	1,140.16
			2,862.93	4,827.84
March 31, 2022 Particulars	repayment of Long Term Secured Loans Nature of Security		Terms of repayme	ent
Secured Term Loan from Bank	Loan is secured against mortgage of office premises.	Repayable in 48 monthly installment s from 7 <sup>th</sup> August, 2019. Last installment due 2024. Rate of interest 8.00% p.a. as at yea Amount of Loan: ₹ 9.20 crores		lment due in Jul
Secured Term Loan from Bank	Primary Security - Current assets of the company including stock receivables and other current assets. Collateral Security - All movable and immovable fixed asset	<ul> <li>Repayable in 18 monthly installment starting</li> <li>28<sup>th</sup> February, 2021. Last installment due</li> <li>2022. Rate of interest 7.15% p.a. as at year</li> </ul>		ment due in Jul
March 24, 2024				
March 31, 2021	Nature of Constitut		<b>T</b>	- L
Particulars Secured Term Loan from Bank	Nature of Security Loan is secured against mortgage of office premises.	from 7 <sup>th</sup> Augu 2024. Rate of	Terms of repayme 48 monthly inst st, 2019. Last instal interest 9.55% p. an: ₹ 9.20 crores	allment starting
Secured Term Loan from Bank	Loan is secured against mortgage of office premises.			ment due in Jul
Secured Term Loan from Bank	Primary Security - Current assets of the company including stock receivables and other current assets. Collateral Security - All movable and immovable fixed asset	28 <sup>th</sup> February, 2022. Rate of	8 monthly installm 2021. Last install interest 7.15% p. an: ₹ 12.00 crores	ment due in Jul

Note 17.2: Working capital loan are secured in consortium by joint deed of hypothecation, pari passu basis on raw material, work in process, finished goods, spares and receivables and personal guarantee of the directors. Further, collaterally secured by equitable mortgage of all present and future immovable properties comprising inter alia machinery, equipment, plant and spares.

Note 18: Deferred Tax			(₹ in Lakhs)
Particulars		March 31, 2022	March 31, 2021
Deferred Tax Liability			
Difference of net block claimed as per Income Tax Act over net block as per the books of accounts		2,229.74	2,241.11
	(a)	2,229.74	2,241.11
Deferred Tax Assets			
Expenses allowable on actual payment basis		116.23	126.98
Difference on account of Provision for Doubtful Debts		-	499.34
Remeasurement benefit of the defined benefit plans through OCI		19.29	8.94
	(b)	135.52	635.26
Deferred Tax Liability (Net)	Total (a-b)	2,094.22	1,605.86

## Note 19: Trade Payables

Particulars	March 31, 2022	March 31, 2021
Total Outstanding Dues of Micro Enterprises and Small Enterprises (refer Note 38)	572.32	300.68
Total Outstanding Dues of Creditors other than Micro Enterprises and Small Enterprises	1,990.31	1,779.64
	2,562.62	2,080.32

As on March 31, 2022					(₹ in Lakhs)
Particulars	Outstanding	for following perio	ods from due date	of payment	Total
	< 1 Year	1-2 years	2-3 years	> 3 Years	
MSME	566.79	-	5.52	-	572.32
Others	1,981.74	5.46	-	3.11	1,990.31
Disputed dues - MSME	-	-	-	-	-
Disputed dues - Others	-	-	-	-	-
Total	2,548.53	5.46	5.52	3.11	2,562.62

As on March 31, 2021					(₹ in Lakhs)
Particulars	Outstanding	Outstanding for following periods from due date of payment			Total
	< 1 Year	1-2 years	2-3 years	> 3 Years	
MSME	295.15	5.52	-	-	300.68
Others	1,672.14	35.12	45.73	26.65	1,779.64
Disputed dues - MSME	-	-	-	-	-
Disputed dues - Others	-	-	-	-	-
Total	1,967.29	40.64	45.73	26.65	2,080.32

Note 20: Other Financial Liabilities		(₹ in Lakhs)
Particulars	March 31, 2022	March 31, 2021
Non - Current		
Security Deposit	14.35	14.32
	14.35	14.32
Current		
Interest Accrued but not Due on Borrowings	2.89	16.23
Unclaimed Dividend	27.84	29.42
Creditors for Capital Goods	131.94	-
Forward Contract Payable	71.54	-
Other Payable	350.81	316.39
	585.03	362.04

## NOTES ON STANDALONE FINANCIAL STATEMENTS FOR THE YEAR ENDED MARCH 31, 2022 (contd..)

Note 21: Other Liabilities		(₹ in Lakhs
Particulars	March 31, 2022	March 31, 202
Advances from Customers	68.07	83.2
Statutory Dues	155.07	101.4
	223.14	184.6
Note 22: Current tax liabilities (net)		
Particulars	March 31, 2022	March 31, 202
Provision for Income Tax	160.47	340.1
	160.47	340.1
Note 23: Provisions		
Particulars	March 31, 2022	March 31, 202
Non-Current		
Provision for Employee Benefits		
Gratuity	_	29.8
Compensated Absences	260.54	293.3
	260.54	323.1
Current		
Provision for Employee Benefits		
Bonus	120.75	110.4
Gratuity	9.60	72.1
Compensated Absences	70.88	34.2
	201.23	216.8
	·	
Note 24: Revenue from Operations Particulars	March 31, 2022	March 31, 202
Sale of Products	1,06,100.41	66,289.3
Power Generation Income	227.62	164.3
Other Operating Income	227.02	101.5
Export incentives	1,472.21	523.0
Service Income	3.17	2.3
Gain/(Loss) on Foreign Exchange Fluctuation	884.00	602.7
	1,08,687.41	67,581.8
Note 25: Other Income Particulars	March 31, 2022	March 31, 202
Interest Income on Bank Deposit Carried at Amortised Cost	3.00	3.3
Interest Income on Security Deposit carried at Fair Value	5.00	0.0
Interest Income on Loan to employee carried at Fair Value	1.72	1.0
Interest Income on Others	4.18	27.2
Dividend Income	0.25	0.2
	0.20	0.2
Other Non-Operating Income Insurance Claim Received	2.07	3.2
Rent Received	2.87	_
	145.72	144.0 14.9
Miscallanoous Incomo		
Miscellaneous Income Reversal of Provision	32.19 25.44	14.9

Note 25: Other Income (contd..)

Particulars	March 31, 2022	March 31, 2021
Other Gains and Losses		
Gain on Sale of Investments	1.86	-
Gain on Sale of Fixed Assets	2.51	1.89
	219.73	195.90

#### Note 26: Cost of Materials Consumed

Particulars	March 31, 2022	March 31, 2021
Raw Materials		
Inventory at the beginning of the year	4,633.59	4,060.45
Add: Purchases	62,147.10	41,160.50
	66,780.69	45,220.95
Less: Inventory at the end of the year	(2,638.51)	(4,633.59)
Cost of Raw Materials consumed	64,142.19	40,587.36
Chemicals		
Inventory at the beginning of the year	382.75	322.76
Add: Purchases	11,204.98	5,486.56
	11,587.74	5,809.32
Less: Inventory at the end of the year	(791.70)	(382.75)
Cost of Chemicals consumed	10,796.04	5,426.56
Primary Packing Materials		
Inventory at the beginning of the year	134.65	112.43
Add: Purchases	771.57	562.77
	906.22	675.20
Less: Inventory at the end of the year	(139.90)	(134.65)
Cost of Primary Packing Material consumed	766.33	540.55
	75,704.55	46,554.47

## Note 27: Changes in Inventories of Finished Goods, Work-in-Process and Stock-in-Trade

Particulars	March 31, 2022	March 31, 2021
Opening Stock		
Work in Process	787.30	569.28
Finished Goods	4,210.41	3,672.03
	4,997.71	4,241.31
Closing Stock		
Work in Process	605.15	787.30
Finished Goods	6,898.18	4,210.41
	7,503.33	4,997.71
(Increase) / Decrease in Stock	(2,505.62)	(756.40)

## NOTES ON STANDALONE FINANCIAL STATEMENTS FOR THE YEAR ENDED MARCH 31, 2022 (contd..)

## Note 28: Employee Benefits Expense

Particulars
Salaries and Incentives
Contributions to Provident Fund and Other Funds
Staff Welfare Expenses

	3,271.49	2,844.53
Note 29: Finance Costs		
Particulars	March 31, 2022	March 31, 2021
Interest Expense		
To Banks	199.37	433.01
To Others	1.96	0.95
To Others -for Lease Rent	8.20	4.63
Other Borrowing Cost		
Processing Fees	85.08	82.83
· · · · · · · · · · · · · · · · · · ·	294.61	521.42
Note 30: Other Expenses		
Particulars	March 31, 2022	March 31, 2021
Consumption of Stores and Spares	657.59	420.21
Consumption of Packing Materials	536.16	418.28
Power and Fuel	4,994.13	1,819.44
Rent, Rates and Taxes	143.87	103.56
Job Work Charges	7.71	1,388.52
Storage Charges	0.01	1.72
Repairs & Maintenance		
Building	28.79	52.53
Machinery	549.43	426.73
Others	88.52	49.60
Insurance	99.99	68.96
Freight, Coolie and Cartage	7,399.79	2,709.24
Brokerage on Sales	208.16	145.44
Brokerage on Purchases	0.55	14.60
Research and Development Expenses	148.86	104.56
Loss on Foreign Exchange Fluctuation	256.93	124.15
Corporate Social Responsibility Expenses (Refer Note 45)	55.56	71.07
Impairment Allowances for Doubtful Trade Receivable/Advance(net)	-	1,958.43
Other Operating Expenses	1,438.58	1,058.04
Auditors Remuneration		
Audit Fees	22.00	22.00
Other Matters	6.30	3.65
	16,642.92	10,960.74

	(₹ in Lakhs)
March 31, 2022	March 31, 2021
2,921.61	2,514.62
270.37	249.19
79.51	80.72
3,271.49	2,844.53

## Note 31: Fair Value Measurement

	Financia	l instruments	by category
--	----------	---------------	-------------

Financial instruments by category (₹ in Lakhs)								
Particulars		March 31, 2022			March 31, 2021			
	FVTPL	FVOCI	Amortised cost	FVTPL	FVOCI	Amortised cost		
Financial assets								
Investments								
- in Subsidiary	-	-	690.00	-	-	630.00		
- in Joint Venture	-	-	900.00	-	-	900.00		
- in Equity Instruments #	11.15	-	-	11.15	-	-		
Trade Receivables	-	-	10,578.12	-	-	9,202.87		
Cash & Cash Equivalents	-	-	1,492.23	-	-	230.78		
Loans	15.12	-	-	11.10	-	-		
Other Financial Assets	-	-	834.02	126.27	12.88	592.04		
Total financial assets	26.27	-	14,494.38	148.52	12.88	11,555.69		
<b>Financial liabilities</b>								
Borrowings	-	-	3,130.33	-	-	5,554.89		
Trade Payables	-	1.20	2,561.42	-	(0.42)	2,080.74		
Other financial liabilities	16.34	55.20	570.06	-	-	402.08		
Total financial liabilities	16.34	56.41	6,261.81	-	(0.42)	8,037.71		

Note: "These are for operation purposes and the Company expects its refund on exit. The Company estimates that the fair value of these investments are not materially different as compared to its cost.

#### (i) Fair value hierarchy

This section explains the judgements and estimates made in determining the fair values of the financial instruments that are measured at amortised cost and for which fair values are disclosed in the financial statements. To provide an indication about the reliability of the inputs used in determining fair value, the company has classified its financial instruments into the three levels prescribed under the accounting standard. An explanation of each level follows underneath the table.

					(₹ in Lakhs)
Assets and liabilities for which fair values are disclosed as at March 31, 2022	Carrying Amount	Level 1	Level 2	Level 3	Total
Financial assets					
Investments					
- in Subsidiary	690.00	-	-	-	690.00
- in Joint Venture	900.00	-	-	-	900.00
- in Equity Instruments #	11.15	-	-	-	11.15
Trade Receivables	10,578.12	-	-	-	10,578.12
Cash & Cash Equivalents	1,492.23	-	-	-	1,492.23
Loans	-	-	-	15.12	15.12
Other Financial Assets	834.02	-	-	-	834.02
Total financial assets	14,505.53	-	-	15.12	14,520.65
Financial liabilities					
Borrowings	3,130.33	-	-	-	3,130.33
Trade Payables	2,561.42	1.20	-	-	2,562.62
Other financial liabilities	570.06	71.54	-	-	641.60
Total financial liabilities	6,261.81	72.75	-	-	6,334.56

Note: "These are for operation purposes and the Company expects its refund on exit. The Company estimates that the fair value of these investments are not materially different as compared to its cost.

## NOTES ON STANDALONE FINANCIAL STATEMENTS FOR THE YEAR ENDED MARCH 31, 2022 (contd..)

Note 31: Fair Value Measurement (Contd)					(₹ in Lakhs)
Assets and liabilities for which fair values are disclosed as at March 31, 2021	Carrying Amount	Level 1	Level 2	Level 3	Total
Financial assets					
Investments					
- in Subsidiary	630.00	-	-	-	630.00
- in Joint Venture	900.00	-	-	-	900.00
- in Equity Instruments#	11.15	-	-	-	11.15
Trade Receivables	9,202.87	-	-	-	9,202.87
Cash & Cash Equivalents	230.78	-	-	-	230.78
Loans	-	-	-	11.10	11.10
Other Financial Assets	592.04	139.15	-	-	731.19
Total financial assets	11,566.84	139.15	-	11.10	11,717.09
Financial liabilities					
Borrowings	5,554.89	-	-	-	5,554.89
Trade Payables	2,080.74	(0.42)	-	-	2,080.32
Other financial liabilities	402.08	-	-	-	402.08
Total financial liabilities	8,037.71	(0.42)	-	-	8,037.29

# These are for operation purposes and the Company expects its refund on exit. The Company estimates that the fair value of these investments are not materially different as compared to its cost.

The financial instruments are categorised into three levels based on the inputs used to arrive at fair value measurments as described below:

Level 1: Quoted prices (unadjusted) in active markets for identical assets or liabilites.

Level 2: Inputs other than the quoted prices included within Level 1 that are observable for the assets or liablity, either directly or indirectly; and

Level 3: Inputs based on unobservable market data.

(ii) Valuation Methodology

All financial instruments are initially recognised and subsequently re-measured at fair value as described below:

The fair value of investment in Government Securities is measured at quoted price.

Commodity derivative contracts are valued using available information in markets and quotations from exchange.

other data that are available.

The fair value of the remaining financial instruments is determined using discounted cash flow analysis.

All foreign currency denominated assets and liabilities are translated using exchange rate at reporting date.

- The fair value of Forward Foreign Exchange contracts is determined using forward exchange rates at the balance sheet date.
- The fair value of level 3 instruments is valued using inputs based on information about market participants assumptions and

## Note 32: Financial risk management

The Company's business activities expose it to a variety of financial risks, namely liquidity risk, market risks and credit risk. The Company has the overall responsibility for the establishment and oversight of the Company's risk management framework. The Company's risk management policies are established to identify and analyse the risks faced by the Company, to set appropriate risk limits and controls and to monitor risks and adherence to limits. Risk management policies and systems are reviewed regularly to reflect changes in market conditions and the Company's activities.

The Risk Management policy of the Company provides assurance that the Company's financial risk activities are governed by appropriate policies and procedures and that financial risks are identified, measured and managed in accordance with the Company's policies and risk objectives. The Finance department activities are designed to:

- protect the Company's financial results and position from financial risks;
- maintain market risks within acceptable parameters, while optimising returns; and
- protect the Company's financial investments, while maximising returns.

#### Liquidity Risk

## Maturities of financial liabilities

The following table shows the maturity analysis of the Company's financial liabilities based on contractually agreed undiscounted cash flows as at the Balance sheet date:

				(₹ In Lakns)
March 31, 2022	Less than 1 year	1-3 Years	3-5 Years	Total
Borrowings	2,862.93	267.40	-	3,130.33
Trade payables	2,562.62	-	-	2,562.62
Other liabilities	605.35	36.25	-	641.60

March 31, 2021	Less than 1 year	1-3 Years	3-5 Years	Total
Borrowings	4,827.84	669.87	57.18	5,554.89
Trade payables	2,080.32	-	-	2,080.32
Other liabilities	387.77	14.32	-	402.08

#### A) Management of market risk

#### Interest Risk

Company's borrowing is in the form of working capital loans which are linked to MCLR of the lending banks. Any change in the MCLR can have a positive or negative impact on the companies profit to the extent the benefit or cost is not absorbed in the selling price of the products.

## Interest Rate Sensitivity Analysis

A change of 1% in interest rates would have following Impact on profit before tax		(₹ in Lakhs)
Particulars	March 31, 2022	March 31, 2021
1% increase would decrease the profit before tax by	1.99	4.33
1% decrease would Increase the profit before tax by	(1.99)	(4.33)

#### Commodity Risk

The prices of agricultural commodities are subject to vide fluctuations due to unpredictable factors such as weather, government policies, change in global demand and farmers sowing pattern.

The castor seed crop is shallow in nature and much smaller crop in size, therefore there is an inherent risk associated with the vide fluctuation in castor seed prices, the main raw material of the company.

The company has in place Risk Management Policy which is reviewed from time to time to cap the potential losses arising from such risks. In accordance with the risk management policy, the Company enters into various transactions using futures and other over the counter instruments available to hedge its commodity exposure.

## NOTES ON STANDALONE FINANCIAL STATEMENTS FOR THE YEAR ENDED MARCH 31, 2022 (contd..)

## Note 32: Financial risk management (contd..)

## B) Management of credit risk

Credit risk is the risk of financial loss to the Company if a customer or counter-party fails to meet its contractual obligations. The Company is exposed to credit risk from loans and deposits with banks and others, as well as credit exposure to customers.

## Trade receivable

Credit risks related to receivables resulting from the sale of inventory property is managed by screening the customer profile and also by sales to high credit rating counterparties therefore, substantially eliminating the Company's credit risk in this respect.

## Other financial assets

(Finlakha)

Credit risk from balances with banks and financial institutions is managed in accordance with the Company's policy. Investments of surplus funds are made only with approved counterparties and within credit limits assigned to each counterparties. Counterparty credit limits are reviewed on periodic basis, and updated the same as and when required as per the credit profile of the customer. The limits are set to minimise the concentration of risks and therefore mitigate financial loss through potential counterparty failure.

## C) Foreign Currency Risk management

The Company undertakes transactions denominated in foreign currencies; consequently, exposures to exchange rate fluctuations arise. Exchange rate exposures are managed within approved policy parameters utilising forward foreign exchange contracts.

The carrying amounts of the Company's foreign currency dominated monetary assets and monetary liabilities at the end of the reporting period are as follows:

Particulars	Liabilities (For	eign Currency)	Assets (Foreign Currency)		
	March 31, 2022	March 31, 2021	March 31, 2022	March 31, 2021	
In US Dollars (USD)	11,19,394	1,83,648	1,13,88,778	1,04,08,642	
In Euro (EUR)	-	-	17,393	1,77,138	

Particulars	Liabilities	(₹ in Lakhs)	Assets (₹ in Lakhs)		
Particulars	March 31, 2022	March 31, 2021	March 31, 2022	March 31, 2021	
In US Dollars (USD)	848.42	134.99	8,631.84	7,609.70	
In Euro (EUR)	-	-	14.65	151.90	

## Foreign Currency Sensitivity Analysis

The Company is mainly exposed to the currency : USD, EUR.

The following table details the Company's sensitivity to a 5% increase and decrease in the INR against the relevant foreign currencies. 5% is the sensitivity rate used when reporting foreign currency risk internally to key managerial personnel and represents management's assessment of the reasonably possible change in foreign exchange rates. This is mainly attributable to the exposure outstanding on receivables and payables in the Company at the end of the reporting period. The sensitivity analysis includes only outstanding foreign currency denominated monetary items and adjusts their translation at the period end for a 5% charge in foreign currency rate. A positive number below indicates an increase in the profit or equity where the INR strengthens 5% against the relevant currency. For a 5% weakening of the INR against the relevant currency, there would be a comparable impact on the profit or equity, and the balances below would be negative.

## Impact on profit or loss and total equity

## Particulars

Increase in exchange rate by 5%

Decrease in exchange rate by 5%

The Company, in accordance with its risk management policies and procedures, enters into foreign currency forward contracts to manage its exposure in foreign exchange rate variations. The counter party is generally a bank. These contracts are for a period between one day and four years. The above sensitivity does not include the impact of foreign currency forward contracts which largely mitigate the risk.

	(₹ in Lakhs)
Foreign Curr	ency Impact
March 31, 2022	March 31, 2021
389.90	381.33
(389.90)	(381.33)

## Note 32: Financial risk management (contd..)

#### **Derivative Instruments:**

The Company uses foreign currency forward contracts to hedge its risks associated with foreign currency fluctuations relating to accounts receivable, accounts payable and future sales order. The use of foreign currency forward contracts is governed by the Company's strategy approved by the Board of Directors, which provide principles on the use of such forward contracts consistent with the Company's Risk Management Policy. The Company does not use forward contracts for speculative purposes.

The following forward exchange contracts are outstanding as at balance sheet date :

Payable			Receivable/Future Sales Order			
Particulars	No. of Contracts	Amount (₹ in Lakhs)	Foreign Currency (USD) in million	No. of Contracts	Amount (₹ in Lakhs)	Foreign Currency (USD) in million
March 31, 2022	-	-	-	164	29,526.61	38.48
March 31, 2021	-	-	-	167	28,958.05	38.43

The line item in the Balance Sheet that includes the above hedging instruments are "Other financial assets and Other financial liabilities".

#### D) Capital Management

The Company considers that capital includes net debt and equity attributable to the equity holders.

The primary objective of the Company's capital management is to ensure that it maintains a strong credit rating and healthy credit ratios in order to support its business and maximise shareholders value.

The Company manages its capital structure and makes adjustments to it, in light of changes in economic conditions. To maintain or adjust the capital structure, the Company may adjust the dividend payment to shareholders, return capital to shareholders or issue new shares.

No changes were made in the objectives, policies or processes for managing capital during the years ended March 31, 2022 and March 31, 2021.

The Company monitors capital using a gearing ratio which is total capital divided by Net debt. The Company includes within Net debt, interest bearing loans and borrowings, trade and other payables, less cash and cash equivalents excluding discontinued operations.

#### The gearing ratios were as follows:

		(₹ IN Lakns)
Particulars	March 31, 2022	March 31, 2021
Gross Debts	3,130.33	5,554.89
Cash and Marketable Securities	1,492.23	230.78
Net Debt (net off cash and bank balances) (A)	1,638.10	5,324.11
Total Equity (As per Balance sheet) (B)	38,665.14	31,276.47
Net debt to equity ratio (A/B)	0.08	0.18

# NOTES ON STANDALONE FINANCIAL STATEMENTS FOR THE YEAR ENDED MARCH 31, 2022 (contd..)

#### Note 33: Outstanding Forward Contracts

Forward Contracts of ₹ in Lakhs 29,526.61/- (USD 38.48 Million) (PY ₹ in Lakhs 28,958.04/- (USD 38.43 Million)) are outstanding as on March 31, 2022.

Note 34: Contingent Liabilities

## Particulars

Claims not acknowledged by the company Service Tax Income Tax

#### Counter Guarantee given to banks

Guarantees given on behalf of Subsidiary (refer Note 34.1 below Bank Guarantee issued to MGVCL Bank Guarantee issued to Supplier

Note 34.1: The borrowings of the subsidiary company are primarily secured against the fixed assets of the subsidiary in case of term loan and current assets in case of working capital loans. The company being the holding company has provided corporate guarantee over and above the security provided by the subsidiary.

## Note 35: Dividend

#### Particulars

Dividend on equity shares paid during the year

Final dividend for the FY 2020-21 [₹ 1 (Previous year ₹NIL) per Proposed Dividend (events after the reporting period): The Board of Directors have recommended dividend of ₹ 3 (Prev paid up equity share of ₹ 5 each for the financial year 2021-22.

#### Note 36: Expenditure on Research and Development

Particulars

(= :- | - | - | - )

## Revenue Expenditure Capital Expenditure other than Building

#### Note 37: Capital Commitment

Estimated amount of contracts remaining to be executed on capital account amounted to ₹ in Lakhs 511.73/-, advance paid of ₹ in Lakhs 15.62/- (P.Y. ₹ in Lakhs 46.15).

#### Note 38: Disclosure under the Micro, Small and Medium Enterprises Development Act (MSMED), 2006 March 31, 2021 Particulars March 31, 2022 (i) Principal amount and the interest due thereon remaining unpaid to each supplier at the end of each accounting year (but within due date as per the MSMED Act) 295.15 Principal amount due to micro and small enterprise 566.55 Interest due on above 5.76 (ii) Interest paid by the Company in terms of Section 16 of the Micro, Small and Medium 16.71 Enterprises Development Act 2006, along-with the amount of the payment made to the supplier beyond the appointed day during the period (iii) Interest due and payable for the period of delay in making payment (which have been 0.24 paid but beyond the appointed day during the period) but without adding interest specified under the Micro, Small and Medium Enterprises Act, 2006 5.76

- (iv) The amount of interest accrued and remaining unpaid at the end of each accounting year
- (v) Interest remaining due and payable even in the succeeding years, until such date when the interest dues as above are actually paid to the small enterprises

Dues to Micro and Small Enterprises have been determined to the extent such parties have been identified on the basis of information collected by the Management. This has been relied upon by the auditors.

		(₹ in Lakhs)
	March 31, 2022	March 31, 2021
	103.47	103.47
	510.04	192.95
w)	41,900.00	39,400.00
	225.28	210.00
	16.90	55.00

	March 31, 2022	March 31, 2021
equity share of ₹5 each]	300.00	-
evious year ₹ 1) per fully	900.00	300.00

March 31, 2022	March 31, 2021
402.63	311.79
4.45	-
407.08	311.79

ш (STANDALON STATEMENTS FINANCIAL

5.52

5.52

Note 39: Earning Per Share		
Particulars	March 31, 2022	March 31, 2021
Weighted Average Number of Shares for Earning Per Share computation		
For Basic Earning Per Share of ₹5/- each	3,00,00,000	3,00,00,000
For Diluted Earning Per Share of ₹5/- each	3,00,00,000	3,00,00,000
Net Profit/(Loss) Available for Equity Shareholders ₹ in Lakhs	7,700.19	3,360.12
Earning Per Share (Weighted Average)		
Basic Earnings Per Share ₹	25.67	11.20
Diluted Earnings Per Share ₹	25.67	11.20

## Note 40: Employee Benefit Obligation

The Company has recognised, in the Statement of Profit and Loss the following amount as contribution made under defined contribution plans.

		(₹ in Lakhs)
Particulars	March 31, 2022	March 31, 2021
Provident Fund	176.47	157.94

## Gratuity:

The Company operates a gratuity plan covering qualifying employees. The benefit payable is the greater of the amount calculated as per the Payment of Gratuity Act or the Company scheme applicable to the employee. The benefit vests upon completion of the five years of continuous service and once vested is payable to employee on retirement or on termination of employment. The Company makes annual contribution to the gratuity scheme administered by the Life Insurance Corporation of India through its Gratuity Trust Fund.

## Reconciliation of opening and closing balances of Present Value Obligation

Particulars	March 31, 2022	March 31, 2021
Present Value Obligation at beginning of the year	994.86	907.73
Interest Cost	59.59	55.08
Current Service Cost	72.17	69.94
Past Service Cost	-	-
Benefits Paid	(27.20)	(31.34)
Actuarial (Gain)/Loss	(32.24)	(6.54)
Present Value Obligation at the end of the year	1,067.17	994.86

#### Reconciliation of opening and closing balances of fair value of Plan Assets

Particulars	March 31, 2022	March 31, 2021
Fair Value of Plan Assets at beginning of year	892.87	771.59
Adjustment to Opening Fair Value of Plan Assets	-	-
Interest Income	99.73	77.51
Employer Contribution	92.18	75.11
Benefits Paid	(27.20)	(31.34)
Fair Value of Plan Assets at year end	1,057.57	892.87

## Reconciliation of Net Defined Benefit Liability

Particulars	March 31, 2022	March 31, 2021
Net Opening provision in books of accounts	101.99	136.13
Adjustment to the fund	-	-
Employer Benefit Expenses	76.43	76.47
Amounts recognized in Other Comprehensive Income	(76.64)	(35.50)
	101.78	177.10
Benefits paid by company	-	-
Contributions to plan assets	(92.18)	(75.11)
Net asset / (liability) recognised in Balance Sheet	9.60	101.99

## NOTES ON STANDALONE FINANCIAL STATEMENTS FOR THE YEAR ENDED MARCH 31, 2022 (contd..)

Note 40: Employee Benefit Obligation (contd)			
Expenses recognised during the year			(₹ in Lakhs)
Particulars	March 31	, 2022	March 31, 2021
Current Service Cost		72.17	69.94
Interest Cost		4.25	6.53
Past Service Cost		-	-
Expenses recognised in the statement of Profit and Loss		76.43	76.47
Amounts to be recognised in Balance Sheet			
Particulars	March 31	, 2022	March 31, 2021
Present Value Obligation at the end of the year	1,0	)67.17	994.86
Fair Value of Plan Assets at year end	1,0	)57.57	892.87
Net Asset/(Liability) recognised in the balance sheet		(9.60)	(101.99)
Other Comprehensive Income (OCI)			
Particulars	March 31	, 2022	March 31, 2021
Actuarial (Gain) / Loss recognised for the year	(	32.24)	(6.54)
Return on plan assets excluding net interest	()	44.39)	(28.96)
Total actuarial (Gain) / Loss recognised in OCI	(	76.64)	(35.50)
Assumptions and definitions:			
Particulars	March 31	, 2022	March 31, 2021
Discounting rate	6.95%	%	6.45%
Rate of increase in compensation level	7.009	6	7.00%

#### Withdrawal rate

The estimates of rate of escalation in salary considered in actuarial valuation, take into account inflation, seniority, promotion and other relevant factors including supply and demand in the employment market. The above information is certified by the actuary.

The Expected Rate of Return on Plan Assets is determined considering several applicable factors, mainly the composition of Plan Assets held, assessed risks, historical results of return on Plan Assets and the Company's policy for Plan Assets Management.

#### Sensitivity Analysis

Significant Actuarial Assumptions for the determination of the defined benefit obligation are discount trade, expected salary increase and employee turnover. The sensitivity analysis below, have been determined based on reasonably possible changes of the assumptions occurring at end of the reporting period, while holding all other assumptions constant. The result of Sensitivity analysis is given below:

				(₹ in Lakhs)
	March 31, 2022		March 31, 2021	
Particulars	Increase	Decrease	Increase	Decrease
Discount rate Sensitivity (delta effect of +/- 1%)	982.35	1,166.73	906.73	1,098.85
Salary growth rate Sensitivity (delta effect of +/- 1%)	1,165.50	981.82	1,096.85	906.75
Withdrawal rate (W.R.) Sensitivity (delta effect of +/- 10%)	1,067.27	1,067.07	994.27	995.37

March 31, 2022	March 31, 2021
6.95%	6.45%
7.00%	7.00%
3.00% p.a at	3.00% p.a at
younger ages	younger ages
reducing to	reducing to
1.00% p.a% at	1.00% p.a% at
older ages	older ages

## Note 41: Related Party Disclosures

(As identified by the Management) Related party disclosures as required by Indian Accounting Standard 24, "Related Parties Disclosures".

- I. Related Parties and Nature of their Relationship
  - i. Ultimate Holding Entity Udeshi Trust
  - ii Holding Company Jayant Finvest Limited

iii. Subsidiary companies (where control exists)	Principal Place of	Percentage of Shareholding		
	Business	March 31, 2022	March 31, 2021	
Ihsedu Agrochem Private Limited	India	75.10%	75.10%	
Ihsedu Coreagri Services Private Limited	India	100%	100%	
Jacaco Private Limited	India	100%	-	
Jayant Speciality Products Private Limited	India	100%	-	
Ihsedu Itoh Green Chemicals Marketing Private Limited	India	60%	60%	

iv. Joint Venture	Principal Place of	Percentage of Shareholding	
IV. John Vehlure	Business	March 31, 2022	March 31, 2021
Vithal Castor Polyols Private Limited	India	50%	50%

v. Entities Controlled by Directors and Relatives Enlite Chemical Industries Limited Gokulmani Agricom Limited Akhandanand Engineering & Trading Company

## vi. Key Management Personnel

Mr. Abhay V. Udeshi	Chairman
Mr. Hemant V. Udeshi	Managing Director
Dr. Subhash V. Udeshi	Whole-time Director
Mr. Varun A. Udeshi	Whole-time Director
Mr. Vikram V. Udeshi	Chief Financial Officer
Mr. Dinesh M. Kapadia	Company Secretary

## vii. Relative of Key Management Personnel

Mr. Sudhir V. Udeshi Mr. Dhayvat H. Udeshi Mr. Sandeep S. Udeshi Mr. Mulraj G. Udeshi

## NOTES ON STANDALONE FINANCIAL STATEMENTS FOR THE YEAR ENDED MARCH 31, 2022 (contd..)

## Note 41: Related Party Disclosures (contd..)

II. Details of Transactions with	I Related Parci	esterented to IN I		Controlled by	Koy	(₹ in Lakhs)
Particulars	Holding company	Subsidiary company	Joint Venture	Directors & Relatives	Key Management Personnel	Others/ Relatives
Purchase of Goods						
Ihsedu Agrochem Private	-	64,828.91	-	-	-	-
Limited	(-)	(8,573.88)	(-)	(-)	(-)	(-)
Vithal Castor Polyols Private	-	-	2,879.13	-	-	-
Limited	(-)	(-)	(1,120.16)	(-)	(-)	(-)
Job Work Charges Paid						
Ihsedu Agrochem Private Limited	- (-)	5.09 (1,384.90)	- (-)	- (-)	- (-)	- (-)
Storage Charges Paid						· · ·
Gokulmani Agricom Limited	-	-	-	24.00	-	-
5	(-)	(-)	(-)	(24.00)	(-)	(-)
Dividend Paid						
Jayant Finvest Limited	181.64	-	-	-	-	-
-	(-)	(-)	(-)	(-)	(-)	(-)
Marketing Fees Paid						
Ihsedu Itoh Green Chemicals	-	12.68	-	-	-	-
Marketing Private Limited	(-)	(12.55)	(-)	(-)	(-)	(-)
Sale of Goods						
Ihsedu Agrochem Private	-	24.87	-	-	-	-
Limited	(-)	(1,079.91)	(-)	(-)	(-)	(-)
Vithal Castor Polyols Private	-	-	1,874.44	-	-	-
Limited	(-)	(-)	(596.18)	(-)	(-)	(-)
Investment in Share Capital						
Jacaco Private Limited	-	50.00	-	-	-	-
	(-)	(-)	(-)	(-)	(-)	(-)
Jayant Speciality Products	-	10.00	-	-	-	-
Private Limited	(-)	(-)	(-)	(-)	(-)	(-)
Remuneration						· · ·
Managing Director	-	-	-	-	86.70	-
5 5	(-)	(-)	(-)	(-)	(62.09)	(-)
Whole-time Director	-	-	-	-	261.00	-
	(-)	(-)	(-)	(-)	(228.87)	(-)
Key Management Personnel	-	-	-	-	123.53	-
(other than directors)	(-)	(-)	(-)	(-)	(97.16)	(-)
Relative of Key Management	-	-	-	-	-	140.02
Personnel	(-)	(-)	(-)	(-)	(-)	(96.28)
Rent paid						
Akhandanand Engineering &	-	-	-	63.36	-	-
Trading Company	(-)	(-)	(-)	(63.36)	(-)	(-)
Reimbursement of						
expenses (Received)						
Ihsedu Agrochem Private	-	148.97	-	-	-	-
Limited	(-)	(176.43)	(-)	(-)	(-)	(-)
Ihsedu Itoh Green Chemicals	-	9.57	-	-	-	-
Marketing Private Limited	(-)	(9.47)	(-)	(-)	(-)	(-)
Jayant Finvest Limited	0.04	-	-	-	-	-
	(0.07)	(-)	(-)	(-)	(-)	(-)
Vithal Castor Polyols Private	-	-	2.34	-	-	-
Limited	(-)	(-)	(2.08)	(-)	(-)	(-)

## Note 41: Related Party Disclosures (contd..)

Particulars	Related Parties referred to in item Holding Subsidiary company company		Joint Venture	Controlled by Directors & Relatives	Key Management Personnel	(₹ in Lakh Others/ Relatives
Rent (Received)						
Jacaco Private Limited	-	1.71	-	-	-	-
	(-)	(-)	(-)	(-)	(-)	(-)
hsedu Agrochem Private	-	108.00	-	-	-	-
_imited	(-)	(108.00)	(-)	(-)	(-)	(-)
Administrative Expenses (Received)						
Vithal Castor Polyols Private	-	-	36.00	-	-	-
_imited	(-)	(-)	(36.00)	(-)	(-)	(-)
Balance Outstanding at the Year End						
) Other Receivable						
hsedu Agrochem Private	-	1,538.42	-	-	-	-
Limited	(-)	(-)	(-)	(-)	(-)	(-)
i) Trade Payable						
Akhandanand Engineering &	-	-	-	2.14	-	-
Frading Company	(-)	(-)	(-)	(4.57)	(-)	(-)
Gokulmani Agricom Limited	-	-	-	1.86	-	-
	(-)	(-)	(-)	(1.64)	(-)	(-)
Vithal Castor Polyols Private	-	-	79.33	-	-	-
_imited	(-)	(-)	(144.30)	(-)	(-)	(-)
ii) Deposits						
/ithal Castor Polyols Private	-	-	487.59	-	-	-
imited	(-)	(-)	(300.24)	(-)	(-)	(-)
Akhandanand Engineering &	-	-	-	22.00	-	-
Frading Company	(-)	(-)	(-)	(70.00)	(-)	(-)

Note: Figures in the bracket are in respect of the previous year.

## Terms and conditions of transactions with related parties

- a) The sale and purchase from related parties are made on terms equivalent to those that prevail in arm's length transactions. Outstanding balances at the year end are unsecured and interest free and settlement occurs in cash and cash equivalents. For the year ended March 31, 2022 the company has not recorded any impairment of receivables relating to amounts owed by related parties. This assessment is undertaken each financial year through examining the financial position of the related party and the market in which the related party operates.
- b) The company has entered into job work agreement with the subsidiary company for crushing of castor seed on the terms equivalent at the arms length price.

Compensation of Key Management Personnel		(₹ in Lakhs)
Particulars	March 31, 2022	March 31, 2021
Short - term employee benefit	471.23	388.12
Post employment gratuity and medical benefits	-	-
Other long term benefits	-	-
Termination benefits	-	-
Share based payment transaction	-	-
	471.23	388.12

## NOTES ON STANDALONE FINANCIAL STATEMENTS FOR THE YEAR ENDED MARCH 31, 2022 (contd..)

#### Note 42: Foreign Currency Exposure

			March 31, 202	2		March 31, 202	1
Particulars	Foreign Currency	Exchange Rate	Amount in Foreign Currency	(₹ in Lakhs)	Exchange Rate	Amount in Foreign Currency	(₹ in Lakhs)
I. Assets							
Receivables (trade & other)	USD	75.79	1,13,88,778	8,631.84	73.11	1,04,08,642	7,609.70
	EUR	84.22	17,393	14.65	85.75	1,77,138	151.90
Total Receivables (A)	USD	75.79	1,13,88,778	8,631.84	73.11	1,04,08,642	7,609.70
	EUR	84.22	17,393	14.65	85.75	1,77,138	151.90
Hedges by derivative contracts (B)	USD	75.79	1,13,84,715	8,628.76	73.11	1,03,98,220	7,602.14
	EUR	-	-	-	-	-	-
Unhedged receivables (C=A-B)	USD	75.78	4,063	3.08	72.53	10,422	7.56
	EUR	84.22	17,393	14.65	85.75	1,77,138	151.90
II. Liabilities							
Payables (trade & other)	USD	75.79	11,19,394	848.42	73.50	1,83,648	134.99
	EUR	-	-	-	-	-	-
Total Payables (D)	USD	75.79	11,19,394	848.42	73.50	1,83,648	134.99
	EUR	-	-	-	-	-	-
Hedges by derivative contracts (E)	-	-	-	-	-	-	-
Unhedged Payables (F=D-E)	USD	75.79	11,19,394	848.42	73.50	1,83,648	134.99
	EUR	-	-	-	-	-	-
III. Contingent Liabilities and Commitments							
Contingent Liabilities		-	-	-	-	-	-
Commitments		-	-	-	-	-	-
Total (G)		-	-	-		-	-
Hedges by derivative contracts (H)		-	-	-	-	-	-
Unhedged Payables (I=G-H)		-	-	-	-	-	-
Total unhedged FC	USD	75.79	11,23,457	851.50	73.45	1,94,070	142.55
Exposures (J=C+F+I)	EUR	84.22	17,393	14.65	85.75	1,77,138	151.90

Note 43: Disclosure as per Regulation 53(F) of SEBI (Listing Obligation and Disclosure Requirements) Regulations There was no loans and advances in the nature of loans given to subsidiaries, associates and firms or companies in which directors are interested.

Note 44: Disclosure as per Section 186 of the Companies Act, 2013 (i) There was no loans and advances in the nature of loans given to subsidiaries, associates and firms or companies in which directors are interested.

(ii) The guarantees issued by the Company in accordance with Section 186 of the Companies Act, 2013 read with rules issued thereunder is given in the below table:

#### Name of the party

Ihsedu Agrochem Private Limited

		(₹ in Lakhs)
Relationship	March 31, 2022	March 31, 2021
Subsidiary	41,900.00	39,400.00
Company		

Note 45	: Corporate Social Responsibility Expenses		(₹ in Lakhs)
Particul	ars	March 31, 2022	March 31, 2021
a) Amou	int required to be spent by the Company during the year	48.81	61.20
b) Amou	unt spent during the year on-		
Sr. No.	Particulars	March 31, 2022	March 31, 2021
(i)	Construction/acquisition of asset	-	-
(ii)	On purpose other than (i) above		
	Community Assistance	9.50	-
	Health Care	21.00	-
	Rural Development & Promoting Education	25.06	71.07
c) (Shorl	tfall)/Excess at the end of year:	6.76	9.88
d) Total	previous year shortfall	NA	NA
e) Reaso	on for shortfall	NA	NA
f) Natur	e of CSR activities	Education, Com	ent & Promoting nunity Assistance alth Care
g) Detai	ls of related party transactions in relation to CSR	NA	NA
		55.56	71.07

## Note 46: Subscription to Share Warrant

During the year 2014-15, pursuant to Joint Venture Agreement, the company has subscribed to 36,000,000 share warrants of ₹5 each issued by Vithal Castor Polyols Pvt. Ltd. a joint venture of the company. These warrants entitles company to subscribe 36,000,000 equity shares of ₹5 each fully paid upon payment at any time after the period of 7 years but on or before 20 years from the date of issue of warrants made by the said associated enterprise.

#### Note 47: Long Term Derivative Contracts

The Company does not have any long term contracts or derivatives contract, which require provision of any foreseeable losses.

#### Note 48: Investor Education and Protection Fund

The Company has transferred the unpaid or unclaimed dividends, which was required to be transferred, of ₹ in lakhs 2.70/- (P.Y. ₹ in Lakhs 2.51/-) to Investor Education and Protection Fund established by Central Government.

#### Note 49: Interest Income

Interest income include an amount of ₹ in Lakhs NIL/- (P.Y. ₹ in Lakhs 27.20/-) received from Department of Commercial Tax in Gujarat as interest on VAT refunds.

## Note 50: Segment Reporting

The company has identified Castor Oil based derivative business as its only primary reportable segment in accordance with the requirement of Ind AS 108, 'Operating Segments'. Accordingly, no separate segment information has been provided.

## NOTES ON STANDALONE FINANCIAL STATEMENTS FOR THE YEAR ENDED MARCH 31, 2022 (contd..)

## Note 51: Additional Regulatory Information

	Particulars	March 31, 2022	March 31, 2021	% Variance
a.1	Current ratio (no of times)	4.03	2.62	53.82%
	Total Current Assets/ Total Current Liabilities			
a.2	Debt-Equity ratio (no of times)	0.08	0.18	-54.42%
а.З	Total Debt (Long term borrowings + Short term borrowings (including Current maturities of long term borrowings)) / Equity Debt Service Coverage ratio (no of times)	22.52	7.67	193.46%
a.4	Earning available for debt service (after tax and before depreciation and interest / Debt Service Return on Equity ratio (%)	22.02%	11.45%	92.30%
	Profit/ (Loss) for the year/ Average Equity			
a.5	Inventory turnover ratio (no of times)	9.62	6.78	41.80%
	Net Sales / Average Inventory			
a.6	Trade Receivables turnover ratio (no of times)	10.73	7.27	47.49%
	Net Credit Sales / Average Trade Receivables			
a.7	Trade payables turnover ratio (no of times)	35.08	24.69	42.06%
	Net Credit Purchases / Average Trade payables			
a.8	Net capital turnover ratio (no of times)	5.29	5.08	3.99%
	Net Sales / Average Working Capital			
a.9	Net profit ratio (%)	7.26%	5.07%	43.18%
	Net Profit after taxes / Revenue From Operation			
a.10	Return on Capital employed (no of times)	24.46	13.91	75.83%
	Earnings before Interest & Taxes / Capital Employed	22.4.44	4 6 2 2 2	101.000
a.11	Return on Investments (%) Earning before taxes (EBT) / Net Worth	33.11%	16.39%	101.98%
a.1	Current ratio has improved on account of increase in value of invento capital borrowing.	ories, trade receiv	ables and reduction	on in working
a.2	Debt equity ratio has improved due to increase in equity on account	of current year's	profit and reducti	on in debt.
a.3	Debt service coverage ratio has improved due to increase in current	year's profit.		
a.4	Return on Equity ratio has improved due to increase in current year's	-		
a.5	Inventory turnover ratio has increased due to faster churning of inve		e in turnover	
a.6	Trade Receivables turnover ratio has increase due to increase in turn	-		
a.7	Trade Payable turnover ratio has increase due to faster churning of in		ease in curnover.	
a.9	Net Profit ratio has improved due to increase in current year's profit.			
a.10	Increase is primarily on account of increase in profit in the current ye			
a.11	Increase is primarily on account of increase in profit in the current ye	аг.		
b	The Company does not have any Benami property, where any pro- Company for holding any Benami property.	ceeding has beer	initiated or pend	ding against the
с	The Company has been sanctioned working capital limits in excess financial institutions, on the basis of security of current assets. For the debtors statement to the bank on monthly basis as also the Quarterly not material and is less than 1% of amount of stock and debtors, whi	e said facility, the / Information Stat	Company has subr ements. The avera	nitted Stock and age difference is
d	The Company is not declared as willful defaulter by any bank or fin Act, 2013) or consortium thereof or other lender in accordance wit Reserve Bank of India.			
е	The Company does not have any transactions with struck-off compar	nies.		
f	The Company does not have any charges or satisfaction which is yel (ROC) beyond the statutory period.	t to be registered	with the Registra	ar of Companies

Note 51: Additional Regulatory Information (contd..)

- g The Company does not have any transactions which is not recorded in the books of accounts but has been surrendered or disclosed as income during the year in the tax assessments under the Income Tax Act, 1961 (such as, search or survey or any other relevant provisions of the Income Tax Act, 1961).
- h The Company has not traded or invested in Crypto currency or Virtual Currency during the financial year.
- i The Company has compiled with the number of layers prescribed under clause (87) of section 2 of the Companies Act 2013 read with Companies (Restrictions on number of Layers) Rules, 2017.
- j The company has not advanced or loaned or invested funds to any other person(s) or entity(is), including foreign entities(intermediaries), with the understanding that the intermediary shall directly or indirectly lend or invest in other persons or entities identified in any manner whatsoever by or on behalf of the Company (Ultimate Beneficiaries), or Provide any guarantee, security or the like to or on behalf of the Ultimate Beneficiaries.
- k The Company has not received any funds from any person(s) or entity(ies), including foreign entities (Funding Party) with the understanding (whether recorded in writing or otherwise) that the Company shall directly or indirectly lend or invest in other persons or entities identified in any manner whatsoever by or on behalf of the Funding Party (Ultimate beneficiaries), or Provide any guarantee, security or the like to or on behalf of the Ultimate Beneficiaries.
- l Information with regard to other matters specified in Schedule III to the Act is either Nil or not applicable to the Company for the year.

## Note 52: Approval of Financial Statements

The financial statements are approved for issue by the Audit Committee at its meeting held on May 30, 2022 and by the Board of Directors on May 30, 2022.

## Note 53: Previous Year Figures

Previous year figures have been regrouped/reclassified wherever necessary to correspond with the current year's classification.

For Vatsaraj & Co. Chartered Accountants (Registration No: 111327W)

**CA Mayur Kisnadwala** (Partner) Membership No. 033994

Place: Mumbai Date: May 30, 2022 Abhay V. Udeshi Chairman (DIN No. 00355598)

For and on behalf of the Board of Directors

Vikram V. Udeshi Chief Financial Officer Hemant V. Udeshi Managing Director (DIN No. 00529329)

Dinesh M. Kapadia Company Secretary

## **INDEPENDENT AUDITOR'S REPORT**

To the Members of Jayant Agro-Organics Limited

Report on the Audit of the Consolidated Ind AS Financial Statements

#### Opinion

We have audited the accompanying Consolidated Ind AS financial statements of Jayant Agro-Organics Limited ("hereinafter referred to as "the Holding Company") and its subsidiaries (the Holding Company and its subsidiaries together referred to as "the Group"), and its joint venture, which comprise the Consolidated Balance Sheet as at March 31, 2022, the Consolidated Statement of Profit and Loss (including other comprehensive Income), the Consolidated Cash Flow Statement and the Consolidated Statement of Changes in Equity for the year then ended, and notes to the Consolidated Ind AS financial statements, including a summary of the significant accounting policies and other explanatory information, (hereinafter referred to as "the Consolidated Ind AS financial statements").

In our opinion and to the best of our information and according to the explanations given to us and based on the consideration of reports of the other auditors on separate financial statements and on the other financial information of the subsidiaries and joint venture referred to below in the Other Matters paragraph, the aforesaid consolidated Ind AS financial statements give the information required by the Companies Act 2013, as amended ("the Act") in the manner so required and give a true and fair view in conformity with the accounting principles generally accepted in India, of the consolidated state of affairs of the Group, and its joint venture as at March 31, 2022 and their consolidated profit including consolidated total comprehensive income, their consolidated cash flows and consolidated statement of changes in equity for the year ended on that date.

#### **Basis for Opinion**

We conducted our audit of the Consolidated Ind AS financial statements in accordance with the Standards on Auditing (SAs)

specified under section 143(10) of the Act. Our responsibilities under those Standards are further described in the 'Auditor's Responsibilities for the Audit of the Consolidated Financial Statements' section of our report. We are independent of the Group, and its joint venture in accordance with the Code of Ethics issued by the Institute of Chartered Accountants of India together with the ethical requirements that are relevant to our audit of the financial statements under the provision of the Act and the Rules thereunder, and we have fulfilled our other ethical responsibilities in accordance with these requirements and the code of Ethics. We believe that the audit evidence we have obtained is sufficient and appropriate to provide a basis for our audit opinion on the Consolidated Ind AS financial statements.

## Key Audit Matters

Key audit matters are those matters that, in our professional judgment, were of most significance in our audit of the consolidated Ind AS financial statements of the current period. These matters were addressed in the context of our audit of the consolidated Ind AS financial statements as a whole, and in forming our opinion thereon, and we do not provide a separate opinion on these matters.

We have determined the matters described below to be the key audit matters to be communicated in our report. We have fulfilled the responsibilities described in the Auditors' responsibilities for the audit of the Consolidated Financial Statements section of our report, including in relation to these matters. Accordingly, our audit included the performance of procedures designed to respond to our assessment of the risks of material misstatement of the Consolidated Financial Statements. The results of audit procedures performed by us and by other auditors of components not audited by us, as reported by them in their audit reports furnished to us by the management, including those procedures performed to address the matters below, provide the basis for our audit opinion on the accompanying Consolidated Financial Statements.

## **INDEPENDENT AUDITOR'S REPORT** (contd..)

Jdit matters	How our audit addressed the key audit matter	
Revenue from sale of products:	Principal Audit Procedures	
The Company recognises revenues when controls of the goods are transferred to the customer at an amount that	Following procedures have been performed to address this key audit matter:	
to be entitled in exchange for those goods. The terms of sales arrangements, including the timing of transfer of control, delivery specifications including incoterms in case of exports, create complexity and judgement in	<ul> <li>and its compliance in terms of Ind AS 115 'Revenue from contracts with customers'.</li> <li>Assessed the design and tested the operating effectiveness of internal controls related to revenue recognition.</li> <li>Performed sample test of individual sales transaction and traced to sales invoices, sales orders and other related documents. Further, in respect of the samples tested on checked that the revenue has been recognised as per the</li> </ul>	
Financial Instruments – Hedge Accounting	Principal Audit Procedures	
The company uses derivative financial instruments – forward contracts to hedge against foreign currency risks arising from their ordinary business activities. Management's hedging policy is documented in corresponding internal guidelines and serves as the basis for these transactions. Currency risk arises primarily from sales and transactions denominated in foreign currencies. The means of limiting this risk is by entering into currency forwards. Derivatives are measured at fair value as of the balance sheet date. Insofar the financial instruments used by the Company are effective hedges of future cash flows in the context of hedging pursuant to the requirements of IND AS 109, the effective portion of the changes in fair value is recognized in other comprehensive income over the duration of the hedging relationships until the maturity of the hedged cash flows (cash flows hedges). These matters were of particular importance for our audit due to the high complexity and number of transactions. The Company's disclosures on hedge accounting are	the contractual and financial parameters and evaluated the accounting treatment, including the effects on equity and profit or loss, of the hedging relationships. We also evaluated the Company's internal control system with regard to derivative financial instruments, including the internal activities to monitor compliance with the hedging policy. In addition, for the purpose of auditing the fair value measurement of financial instruments, we also assessed the methods of calculation employed on the basis of market data. In addition to evaluating the internal control system, we obtained bank confirmations for the hedging instruments in order to assess completeness. With regard to the expected cash flows and the assessment of the effectiveness of hedges, we essentially conducted a retrospective assessment of past hedging levels. In doing so, we were able to satisfy ourselves that the estimates and assumptions made by management were substantiated and sufficiently documented.	
	The Company recognises revenues when controls of the goods are transferred to the customer at an amount that reflects the consideration to which the Company expects to be entitled in exchange for those goods. The terms of sales arrangements, including the timing of transfer of control, delivery specifications including incoterms in case of exports, create complexity and judgement in determining timing of sales revenues. The risk is, therefore, that revenue may not be recognised in the correct period in accordance with Ind AS 115. Accordingly, due to the risk associated with revenue recognition, it was determined to be a key audit matter in our audit of the Consolidated Ind AS financial statements.	

## Other Information

The Holding Company's Board of Directors is responsible for the preparation of the other information. The other information comprises the information included in the Annual Report, but does not include the consolidated financial statements and our auditor's report thereon.

Our opinion on the consolidated financial statements does not cover the other information and we do not express any form of assurance conclusion thereon.

In connection with our audit of the consolidated financial statements, our responsibility is to read the other information and, in doing so, consider whether such other information is materially inconsistent with the consolidated financial statements or our knowledge obtained during the course of our audit or otherwise appears to be materially misstated. If, based on the work we have performed, we conclude that there is a material misstatement of this other information, we are required to report that fact. We have nothing to report in this regard.

## **INDEPENDENT AUDITOR'S REPORT** (contd..)

## Management's Responsibility for the Consolidated Ind AS Financial Statements

The Holding Company's Board of Directors is responsible for the preparation and presentation of these consolidated Ind AS financial statements in terms of the requirements the Act that give a true and fair view of the consolidated financial position, consolidated financial performance including other comprehensive income, consolidated cash flows and consolidated statement of changes in equity of the Group including its joint venture in accordance with the accounting principles generally accepted in India, including the Indian Accounting Standards (Ind AS) specified under section 133 of the Act read with the Companies (Indian Accounting Standards) Rules, 2015, as amended.

The Holding Company Board of Directors, and the respective Board of Directors of the companies included in the Group, and of its joint venture are responsible for maintenance of adequate accounting records in accordance with the provisions of the Act for safeguarding the assets of the Group and of its joint venture and for preventing and detecting frauds and other irregularities; the selection and application of appropriate accounting policies; making judgments and estimates that are reasonable and prudent; and the design, implementation and maintenance of adequate internal financial controls, that were operating effectively for ensuring the accuracy and completeness of the accounting records, relevant to the preparation and presentation of the consolidated Ind AS financial statements that give a true and fair view and are free from material misstatement, whether due to fraud or error, which have been used for the purpose of preparation of the consolidated Ind AS financial statements by the Directors of the Holding Company, as aforesaid.

In preparing the Consolidated financial statements, the respective Board of Directors of the Companies included in the Group and of its Joint Venture are responsible for assessing the ability of the Group and its of its Joint Venture to continue as a going concern, disclosing, as applicable, matters related to going concern and using the going concern basis of accounting unless management either intends to liquidate the Group or to cease operations, or has no realistic alternative but to do so.

The respective Board of Directors of the Companies included in the Group and of its Joint Venture are also responsible for overseeing the financial reporting process of the Group and its Joint Venture.

# Auditor's Responsibilities for the Audit of the Consolidated Financial Statements

Our objectives are to obtain reasonable assurance about whether the Consolidated Ind AS financial statements as a whole are free from material misstatement, whether due to fraud or error, and to issue an auditor's report that includes our opinion. Reasonable assurance is a high level of assurance, but is not a guarantee that an audit conducted in accordance with SAs will always detect a material misstatement when it exists. Misstatements can arise from fraud or error and are considered material if, individually or in the aggregate, they could reasonably be expected to influence the economic decisions of users taken on the basis of these consolidated financial statements.

As part of an audit in accordance with SAs, we exercise professional judgment and maintain professional skepticism throughout the audit. We also:

- Identify and assess the risks of material misstatement of the consolidated financial statements, whether due to fraud or error, design and perform audit procedures responsive to those risks, and obtain audit evidence that is sufficient and appropriate to provide a basis for our opinion. The risk of not detecting a material misstatement resulting from fraud is higher than for one resulting from error, as fraud may involve collusion, forgery, intentional omissions, misrepresentations, or the override of internal control.
- Obtain an understanding of internal control relevant to the audit in order to design audit procedures that are appropriate in the circumstances. Under section 143(3)(i) of the Act, we are also responsible for expressing our opinion on whether the company has adequate internal financial controls system in place and the operating effectiveness of such controls.
- Evaluate the appropriateness of accounting policies used and the reasonableness of accounting estimates and related disclosures made by management.
- Conclude on the appropriateness of management's use of the going concern basis of accounting and, based on the audit evidence obtained, whether a material uncertainty exists related to events or conditions that may cast significant doubt on the ability of the Group and its joint venture to continue as a going concern. If we conclude that a material uncertainty exists, we are required to draw attention in our auditor's report to the related disclosures in the financial statements or, if such disclosures are inadequate, to modify our opinion. Our conclusions are based on the audit evidence obtained up to the date of our auditor's report. However, future events or conditions may cause the Group and its Joint Venture to cease to continue as a going concern.
- Evaluate the overall presentation, structure and content of the Consolidated financial statements, including the disclosures, and whether the consolidated financial statements represent the underlying transactions and events in a manner that achieves fair presentation.
- Obtain sufficient appropriate audit evidence regarding the financial information of the entities or the business activities with the Group and its Joint Venture to express an opinion on the consolidated financial statement. We are Responsible for the direction, supervision and performance of the audit of the financial statement of such entities included in the consolidated financial statement of which we are the independent auditor. For the other entities included in the financial statement, which have been audited by the other auditors, such other auditors remain

## INDEPENDENT AUDITOR'S REPORT (contd..)

responsible for the direction, supervision and performance of the audits carried out by them. We remain solely responsible for our audit opinion.

We communicate with those charged with governance of the Holding Company and such other entities included in the consolidated financial statements of which we are the independent auditors regarding, among other matters, the planned scope and timing of the audit and significant audit findings, including any significant deficiencies in internal control that we identify during our audit.

We also provide those charged with governance with a statement that we have complied with relevant ethical requirements regarding independence, and to communicate with them all relationships and other matters that may reasonably be thought to bear on our independence, and where applicable, related safeguards.

From the matters communicated with those charged with governance, we determine those matters that were of most significance in the audit of the consolidated financial statements of the current period and are therefore the key audit matters. We describe these matters in our auditor's report unless law or regulation precludes public disclosure about the matter or when, in extremely rare circumstances, we determine that a matter should not be communicated in our report because the adverse consequences of doing so would reasonably be expected to outweigh the public interest benefits of such communication.

## Other Matters

We did not audit the financial statements and other financial information, in respect of 3 subsidiaries whose financial information reflects total assets of ₹75.22 Lacs as at March 31, 2022, and total revenues of ₹0.49 Lacs, total profit/(loss) after tax (net) of ₹(0.96) lacs, total comprehensive income of ₹(0.96) lacs, and net cash inflows of ₹25.95 lacs for the year ended on that date and financial statements of the 1 joint venture which reflect Group's share of net profit of ₹30.79 lacs and Group's share of total comprehensive income of ₹30.46 lacs for the year ended on that date. These Ind AS financial statements and other financial information have been audited by other auditors, which financial statements, other financial information and auditor's reports have been furnished to us by the management. Our opinion on the Consolidated financial statements, in so far as it relates to the amounts and disclosures included in respect of these subsidiaries and joint venture, and our report in terms of section 143(3) of the Act, in so far as it relates to the aforesaid subsidiaries and joint venture, is based solely on the report(s) of such auditors.

Our opinion is not modified in respect of this matter.

## Report on Other Legal and Regulatory Requirements

 As required by the Companies (Auditor's Report) Order, 2020 ("the Order") issued by the Central Government of India in terms of Section 143(11) of the Act, we give in the "Annexure A" a statement on the matters specified in paragraphs 3 and 4 of the Order, to the extent applicable.

- 2. As required by Section 143(3) of the Act, based on our audit and on the consideration of reports of the other auditors on separate Ind AS financial statements and the other financial information of subsidiaries and joint venture as noted in the 'Other Matters' paragraph, we report to the extent applicable, that
- a) We/the other auditors whose reports we have relied upon have sought and obtained all the information and explanations which to the best of our knowledge and belief were necessary for the purposes of our audit of the aforesaid consolidated Ind AS financial statements;
- b) In our opinion, proper books of account as required by law relating to preparation of the aforesaid consolidated Ind AS financial statements have been kept so far as it appears from our examination of those books and the reports of the other auditors;
- c) The Consolidated Balance Sheet, the Consolidated Statement of Profit and Loss (including Other Comprehensive Income), the Consolidated Cash Flow Statement and Consolidated Statement of Changes in Equity dealt with by this Report are in agreement with the books of account maintained for the purpose of preparation of the consolidated Ind AS financial statements;
- d) In our opinion, the aforesaid Consolidated Ind AS financial statements comply with the Indian Accounting Standards specified under Section 133 of the Act, read with Companies (Indian Accounting Standards) Rules, 2015, as amended.
- e) On the basis of the written representations received from the directors of the Holding Company as on March 31, 2022 taken on record by the Board of Directors of the Holding Company, and the reports of the statutory auditors of its subsidiaries and joint venture, none of the directors of the Group's Companies and its joint venture is disqualified as on March 31, 2022 from being appointed as a director in terms of Section 164 (2) of the Act;
- f) With respect to the adequacy and the operating effectiveness of the internal financial controls over financial reporting with reference to these Consolidated financial statements of the Holding Company and its subsidiaries and joint venture incorporated in India, refer to our separate report in "Annexure B"; and
- 3. With respect to the other matters to be included in the Auditors' Report in accordance with Rule 11 of the Companies (Audit and Auditors) Rules, 2014, in our opinion and to the best of our knowledge and belief and according to the information and explanations given to us and based on the consideration of reports of the other auditors on separate Ind AS financial statements, as applicable, and also the other financial information of the subsidiaries and joint venture as noted in the 'Other Matters' paragraph:

# **INDEPENDENT AUDITOR'S REPORT** (contd..)

- i. The consolidated Ind AS financial statements disclose the impact of pending litigations as at 31 March 2022 on the consolidated financial position of the Group, and joint venture to the extent determinable/ascertainable. Refer Note 34 to the consolidated financial Statement
- ii. The Group does not have any long term contracts including derivatives contracts for which there were any material foreseeable losses.
- iii. There has been no delay in transferring amount, required to be transferred to the Investor Education & Protection Fund by the Holding Company, its subsidiaries and Joint Venture during the year ended March 31, 2022
- iv. (a) The management has represented that, to the best of its knowledge and belief, no funds have been advanced or loaned or invested (either from borrowed funds or share premium or any other sources or kind of funds) by the Holding Company or its subsidiary companies incorporated in India to or in any other persons or entities, including foreign entities ("Intermediaries"), with the understanding, whether recorded in writing or otherwise, that the Intermediary shall:
  - directly or indirectly lend or invest in other persons or entities identified in any manner whatsoever ("Ultimate Beneficiaries") by or on behalf of the Holding Company or its subsidiary companies incorporated in India or
  - Provide any guarantee, security or the like to or on behalf of the Ultimate Beneficiaries.
  - (b) The management has represented, that, to the best of its knowledge and belief, no funds have been received by the Holding Company or its subsidiary companies incorporated in India from any persons or entities, including foreign entities ("Funding Parties"), with the understanding, whether recorded in writing or otherwise, that the Holding Company or its subsidiary companies incorporated in India shall:
    - directly or indirectly, lend or invest in other persons or entities identified in any manner

whatsoever ("Ultimate Beneficiaries") by or on behalf of the Funding Parties or

- provide any guarantee, security or the like from or on behalf of the Ultimate Beneficiaries
- (c) Based on such audit procedures as considered reasonable and appropriate in the circumstances, nothing has come to our notice that has caused us to believe that the representations under sub clause (iv)(a) and (iv)(b) contain any material mis-statement.
- v. The dividend declared or paid during the year by the Holding Company is in compliance with Section 123 of the Act. The subsidiary companies and joint venture company incorporated in India have neither declared nor paid any dividend during the year.
- 4. With respect to the matter to be included in the Auditors' report under Section 197(16) of the Act:

In our opinion and according to the information and explanation given to us and based on the reports of the statutory auditors of such subsidiary companies and joint venture company incorporated in India which were not audited by us, the remuneration paid during the current year by the Holding Company and its subsidiaries and joint venture company which are incorporated in India to its directors is in accordance with the provisions of Section 197 of the Act. The remuneration paid to any director by the Holding Company and its subsidiaries and joint venture company which are incorporated in India, is not in excess of the limit laid down under Section 197 of the Act. The Ministry of Corporate Affairs has not prescribed other details under Section 197(16) of the Act which are required to be commented upon by us.

> For Vatsaraj & Co. Chartered Accountants FRN: 111327W

CA Mayur Kisnadwala Partner Membership. No.: 033994 UDIN: 22033994AJXXZZ9494

Place: Mumbai Date: May 30, 2022

## **ANNEXURE A**

TO INDEPENDENT AUDITORS' REPORT ON THE CONSOLIDATED IND AS FINANCIAL STATEMENT OF JAYANT AGRO-ORGANICS LIMITED

Referred to in paragraph 1 under "Report on Other Legal and Regulatory requirement" section of our report of even date.

According to the information and explanations given to us, following companies incorporated in India and included in the Consolidated financial statements, have certain remarks included in their reports under Companies (Auditor's Report) Order, 2020 ("CARO"), which have been reproduced as per the requirements of the Guidance Note on CARO:

Sr. No	Name of the entities	CIN	Holding Company / Subsidiary / Joint Venture	Clause number of the CARO report which is unfavorable or qualified or adverse
1	Ihsedu Agrochem Private Limited	U11200MH2000PTC124048	Subsidiary	ii(a)
2	Jayant Speciality Products Private limited	U24299MH2021PTC362853	Subsidiary	xvii
3	Ihsedu Itoh Green Chemicals Marketing Private Limited	U24100MH2010PTC204838	Subsidiary	iii(a), (c ) and (f)

## **ANNEXURE B**

TO INDEPENDENT AUDITORS' REPORT ON THE CONSOLIDATED IND AS FINANCIAL STATEMENT OF JAYANT AGRO-ORGANICS LIMITED

Referred to in paragraph 2(f) under "Report on Other Legal and Regulatory requirement" section of our report of even date

Report on the Internal Financial Controls with reference to the aforesaid consolidated financial statement under Clause (i) of Sub-section 3 of Section 143 of the Companies Act 2013.

## Opinion

- 1 In conjunction with our audit of the Consolidated Ind AS financial statements of Jayant Agro-Organics Limited as of and for the year ended 31 March 2022, we have audited the internal financial controls with reference to the consolidated statements of Jayant Agro-Organics Limited ("the Holding Company") and its subsidiaries and Joint Venture (collectively referred to as "the Group") which are companies incorporated in India as of March 31, 2022.
- 2. In our opinion and to the best of our information and according to the explanations given to us and based on consideration of the reports of the other auditors, as referred to in the Other matters paragraph below, the Holding Company, its subsidiaries, its joint venture, have, maintained in all material respects, adequate internal financial controls over financial reporting with reference to these Consolidated financial statements and such internal financial controls over financial reporting with reference to these Consolidated financial statements were operating effectively as at March 31, 2022, based on the internal control over financial reporting criteria established by the Holding Company considering the essential components of internal control stated in the Guidance Note on Audit of Internal Financial Controls Over Financial Reporting issued by the Institute of Chartered Accountants of India.

## Management's Responsibility for Internal Financial Controls

3. The respective Board of Directors of the Holding Company, its subsidiary companies and Joint Venture Company which are companies incorporated in India, are responsible for establishing and maintaining internal financial controls with reference to consolidated financial statements based on the criteria established by the Holding Company considering the essential components of internal control stated in the Guidance Note. These responsibilities include the design, implementation and maintenance of adequate internal financial controls that were operating effectively for ensuring the orderly and efficient conduct of its business, including adherence to the respective company's policies, the safeguarding of its assets, the prevention and detection of frauds and errors, the accuracy and completeness of the accounting records, and the timely preparation of reliable financial information, as required under the Companies Act, 2013.

#### Auditors' Responsibility

4. Our responsibility is to express an opinion on the Company's internal financial controls with reference to consolidated financial statements of the Holding Company, its subsidiary companies and its Joint Venture which are incorporated in India as aforesaid based on our audit. We conducted our audit in accordance with the Guidance Note and the Standards on Auditing, issued by ICAI and deemed to be prescribed under section 143(10) of the Act to the extent applicable to an audit of internal financial controls, both issued by the ICAI. Those Standards and the Guidance Note require that we comply with ethical requirements and plan and perform the audit to obtain reasonable assurance about whether adequate internal financial controls with reference to consolidated financial statements were established and maintained and if such controls operated effectively in all material respects.

## ANNEXURE A (contd..)

- 5. Our audit involves performing procedures to obtain audit evidence about the adequacy of the internal financial controls with reference to consolidated financial statements and their operating effectiveness. Our audit of internal financial controls with reference to consolidated financial statements included obtaining an understanding of internal financial controls with reference to consolidated financial statements, assessing the risk that a material weakness exists, and testing and evaluating the design and operating effectiveness of internal control based on the assessed risk. The procedures selected depend on the auditor's judgment, including the assessment of the risks of material misstatement of the consolidated Ind AS financial statements, whether due to fraud or error.
- 6. We believe that the audit evidence we have obtained and the audit evidence obtained by the other auditors in terms of their reports referred to in the other Matters paragraph below, is sufficient and appropriate to provide a basis for our audit opinion on the Company's internal financial controls with reference to consolidated financial statements of the Holding company and its subsidiary companies as aforesaid.

## Meaning of Internal Financial Controls with reference to Consolidated Financial Statement

- 7. A company's internal financial controls with reference to Consolidated Financial Statement is a process designed to provide reasonable assurance regarding the reliability of financial reporting and the preparation of consolidated Ind AS financial statements for external purposes in accordance with generally accepted accounting principles. A company's internal financial control with reference to Consolidated Financial Statement includes those policies and procedures that
  - Pertain to the maintenance of records that, in reasonable detail, accurately and fairly reflect the transactions and dispositions of the assets of the company;
  - ii. Provide reasonable assurance that transactions are recorded as necessary to permit preparation of Consolidated Ind AS financial statements in accordance with generally accepted accounting principles, and

that receipts and expenditures of the company are being made only in accordance with authorizations of management and directors of the company; and

Provide reasonable assurance regarding prevention or timely detection of unauthorized acquisition, use, or disposition of the company's assets that could have a material effect on the Consolidated Ind AS financial statements.

# Inherent Limitations of Internal Financial Controls with reference to Consolidated Financial Statement

Because of the inherent limitations of internal financial controls with reference to Consolidated Financial Statement, including the possibility of collusion or improper management override of controls, material misstatements due to error or fraud may occur and not be detected. Also, projections of any evaluation of the internal financial controls over financial reporting to future periods are subject to the risk that the internal financial control with reference to Consolidated Financial Statement to future periods are subject to the risk that the internal financial controls with reference to consolidated financial statements may become inadequate because of changes in conditions, or that the degree of compliance with the policies or procedures may deteriorate.

## Other Matter

8. Our aforesaid reports under section 143(3)(i) of the Act on the adequacy and operating effectiveness of the internal financial controls with reference to these consolidated financial statements of the Holding Company, in so far as it relates to separate financial statements of 3 subsidiary and 1 joint venture, which is a company incorporated in India, is based on the corresponding reports of the auditors of such subsidiary and joint venture.

> For Vatsaraj & Co. Chartered Accountants FRN: 111327W

Place: Mumbai Date: May 30, 2022 CA Mayur Kisnadwala Partner Membership. No.: 033994 UDIN: 22033994AJXXZZ9494

## CONSOLIDATED BALANCE SHEET AS AT MARCH 31, 2022

Particulars	Note No.	March 31, 2022	March 31, 2021
ASSETS	11010110.		110101131,2021
Non-Current Assets			
Property, plant and equipment	5	22,589.00	21,383.62
Right to Use of Asset	5	165.36	273.90
Intangible assets	5	105.50	0.69
		1 222 62	
Capital work-in-progress	6	1,223.62	1,923.21
Financial assets			
Investments	7	1,096.95	1,066.49
Loans	8	8.01	7.48
Other financial assets	9	668.33	512.56
Income tax assets (net)	10	1,052.02	1,009.10
Other non-current assets	11	278.87	279.18
Current Assets			
Inventories	12	31,164.32	21,572.83
Financial Assets	12	51,104.52	21,572.05
Trade Receivables	13	14 465 02	15 740 57
	-	14,465.82	15,740.57
Cash and Cash Equivalents	14	1,870.37	646.10
Loans	8	9.41	6.53
Other financial assets	9	246.95	295.70
Other Current Assets	11	3,650.69	3,041.46
	TOTAL	78,489.71	67,759.42
EQUITY AND LIABILITIES			
Equity			
Equity Share Capital	15	1,500.00	1,500.00
Other Equity	16	45,136.90	36,567.71
Minority Interest		2,834.06	2,445.98
Liabilities		2,00	2, 1 1012 0
Non-Current Liabilities			
Financial Liabilities		0.67.40	
Borrowings	17	267.40	727.05
Lease Rent Liability		21.90	150.82
Other Financial Liabilities	20	14.35	14.32
Provisions	23	449.75	513.77
Deferred Tax Liabilities (net)	18	2,883.90	2,403.77
Current Liabilities			
Financial Liabilities			
Borrowings	17	14,427.12	15,517.59
Lease Rent Liability		177.47	158.44
Trade Payables	19		150.11
(i) Total Outstanding Dues of Micro Enterprises and Small Enterprises		2,650.89	2,166.86
(ii) Total Outstanding Dues of Micro Enterprises and Small Enterprises (ii) Total Outstanding Dues of Creditors other than micro		6,366.12	
		0,300.12	4,043.23
Enterprises and Small Enterprises	20	770.25	
Other Financial Liabilities	20	770.25	559.26
Other Current Liabilities	21	514.96	331.42
Current Tax Liabilities (net)	22	160.47	340.19
Provisions	23	314.17	319.02
	TOTAL	78,489.71	67,759.42
Significant Accounting Policies			
Notes on Financial Statements	1 to 55		

As per our Report of even date

For Vatsaraj & Co. Chartered Accountants (Registration No: 111327W)

CA Mayur Kisnadwala (Partner)

Membership No. 033994

Place: Mumbai Date: May 30, 2022 Abhay V. Udeshi Chairman (DIN No. 00355598)

For and on behalf of the Board of Directors

Vikram V. Udeshi Chief Financial Officer Hemant V. Udeshi Managing Director (DIN No. 00529329)

Dinesh M. Kapadia Company Secretary

## CONSOLIDATED STATEMENT OF PROFIT AND LOSS FOR THE YEAR ENDED MARCH 31, 2022

Note No.	March 31, 2022	March 31, 2021
24	2,58,934.41	1,63,885.32
25	138.10	136.56
	2,59,072.51	1,64,021.89
26	1 86 362 44	1,14,955.49
20		20,716.4
27		(1,759.32
		4,098.4
		1,441.4
		1,348.7
50		16,164.5 <b>1,56,965.7</b>
		7,056.12
		38.0
	12,427.72	7,094.2
	2,745.31	824.2
	(18.91)	(13.63
	462.58	1,019.5
	9,238.75	5,264.0
	C0.75	59.5
	(17.56)	(15.00
	(33.69)	747.8
	-	
	18.51	792.4
	9,257.26	6,056.4
	8 858 15	4,799.4
		464.6
		5,264.0
	5,250.15	5,204.0
	11.03	720.3
		72.0
		792.4
	8.869.18	5,519.8
		536.6
	9,257.26	6,056.4
		,
39	29.53	16.0
1 to 55		
1 00 55		
of the Boar	d of Directors	
	25 26 27 28 29 5 30 30 39 1 to 55	24         2,58,934.41           25         1,86,362.44           36,539.02         27           26         1,86,362.44           36,539.02         27           26         1,86,362.44           36,539.02         27           26         1,86,362.44           36,539.02         27           26         1,86,362.44           36,539.02         27           (6,549.78)         4,738.22           29         1,571.48           5         1,365.09           30         22,648.78           2,745.31         12,397.26           30.46         30.46           12,397.26         30.46           30.46         12,427.72           69.75         (17.56)           (33.69)         -           -         18.51           9,257.26         8,858.15           380.60         9,238.75           11.03         7.48           18.51         8,869.18           388.08         9,257.26           39         29.53

CA Mayur Kisnadwala (Partner) Membership No. 033994

Place: Mumbai Date: May 30, 2022 Chairman

Vikram V. Udeshi Chief Financial Officer

Abhay V. Udeshi (DIN No. 00355598) Hemant V. Udeshi Managing Director (DIN No. 00529329)

Dinesh M. Kapadia Company Secretary

## CONSOLIDATED CASH FLOW STATEMENT FOR THE YEAR ENDED MARCH 31, 2022

articu	Ilars	March 31, 2022	(₹ in Lakhs) March 31, 2021
	ash Flow from Operating Activities		101111111112021
	et <b>Profit/(Loss)</b> Before Tax	12,427.72	7,094.20
	djustments for :	12,721.12	1,004.20
~	Depreciation & Amortisation Expense	1,365.09	1,348.74
	Gain on Fair Valuation of Investments	(30.46)	(38.08)
	Provision for Doubtful Debts	(50.40)	1,958.43
	IND AS Adjustments	3.67	1,000.42
	Loss/(Profit) on Sale of Investments	(1.86)	
	Loss/(Profit) on Sale of Assets	(1.86)	(0.40
	Interest Received	(15.25)	(38.07
	Dividend Received	(0.25)	(0.25
	Interest Paid		
~		1,571.48	1,441.42
	perating Profit/(Loss) before Working Capital Changes	15,317.96	11,765.98
Ad	djusted for :		
	(Increase)/Decrease In Inventories	(9,591.49)	(6,497.60
	(Increase)/Decrease In Trade Receivables	1,274.75	(1,865.27
	(Increase)/Decrease In Current Loan	(2.89)	0.76
	(Increase)/Decrease In Non Current Loan	(0.53)	3.90
	(Increase)/Decrease In Other Current Financials Assets	52.73	309.72
	(Increase)/Decrease In Other Non Current Financials Assets	(155.77)	94.24
	(Increase)/Decrease In Other Current Assets	(617.04)	(5.36
	(Increase)/Decrease In Other Non Current Assets	0.31	172.04
	Increase/(Decrease) In Trade Payables	2,806.92	1,814.3
	Increase/(Decrease) In Other Financial Liabilities	181.13	(1,296.64
	Increase/(Decrease) In Other Non Current Financial Liabilities	0.03	4.6
	Increase/(Decrease) In Non Current Provision	5.73	2.86
	Increase/(Decrease) In Current Provision	(4.85)	(8.36
	Increase/(Decrease) In Other Current Liabilities	183.54	29.48
	Cash Generated from Operation	9,450.55	4,524.6
	Less: Taxes Paid	(2,949.02)	(512.01
	Net Cash from Operating Activities	6,501.52	4,012.6
Ca	ash Flow from Investing Activities		
	Purchase of Fixed Assets	(1,768.14)	(637.77
	Sale of Fixed Assets	5.00	12.9
	Sale of Investment	1.86	
	Dividend Received	0.25	0.2
	Interest Received	15.25	38.0
N	et Cash from /(used in) Investing Activities	(1,745.78)	(586.50
	ash Flow from Financing Activities	(1)	(00000
C	Borrowings	(1 550 12)	(1 052 40
	-	(1,550.12)	(1,952.46
	Dividend Paid	(300.00)	(474.00
	Lease Rent Liability	(109.88)	(171.08
	Interest Paid	(1,571.48)	(1,441.42
	et Cash from/(used in) Financing Activities	(3,531.48)	(3,564.96
	et Increase/(Decrease) in Cash Equivalents	1,224.27	(138.80
Ca	ash & Cash equivalent		
	At the beginning of the year	646.10	784.9
	At the end of the year (Refer Note No. 14)	1,870.37	646.1

 Note:

 1
 The above cash Flow Statement has been prepared under the "Indriect method" as set out in the Ind As-7 on Statement of Cash Flow as notified under Companies (Accounts) Rules, 2015.

 2
 The previous year's figures have been regrouped/reclassified wherever necessary, to make the comparable.

As per our Report of even date

(Registration No: 111327W)

Annual Report 2021-2022 For Vatsaraj & Co. Chartered Accountants CA Mayur Kisnadwala

(Partner) Membership No. 033994 Place: Mumbai

Date: May 30, 2022

Abhay V. Udeshi Chairman (DIN No. 00355598) Vikram V. Udeshi

Chief Financial Officer

Managing Director (DIN No. 00529329)

For and on behalf of the Board of Directors

Dinesh M. Kapadia Company Secretary

Hemant V. Udeshi

STATEMENT OF CONSOLIDATED CHANGES IN EQUITY FOR THE YEAR ENDED MARCH 31, 2022	S IN EQUITY	FOR THE	<b>YEAR EN</b>	DED MARC	CH 31, 202	22	(₹ in Lakhc)
				Other Equity			Total equity
	Equity Share		Reserves & Surplus	Surplus		Other	attributable to
	Capital	Retained earnings	Capital Reserve	Securities Premium	General Reserve	Comprehensive income	equity holders of the Company
Balance as of April 1, 2020 Channes in Equity Share Canital due to prior period errors	1,500.00	24,225.74	629.25	3,932.45	3,153.67	(893.19)	32,547.91
changes in Equity share capitat que to prior period en ors Changes in accounting policy or prior period errors	1 1	1 1					
Restated Balance at the beginning of the current reporting date	1,500.00	24,225.74	629.25	3,932.45	3,153.67	(893.19)	32,547.91
Change in equity share capital during the year Remeasurement of the net defined benefit liability/asset, net of			1 1			- 40.10	40.10
ear enect Fair value changes on cash flow hedges			1	ı		680.29	680.29
Dividends Profit for the year		4,799.42	1 1				- 4,799.42
Balance as of April 1, 2021	1,500.00	29,025.15	629.25	3,932.45	3,153.67	(172.81)	38,067.71
Changes in Equity Share Capital due to prior period errors Changes in accounting policy or prior period errors	1 1	1 1		1 1		1 1	
Restated Balance at the beginning of the current reporting date	1,500.00	29,025.15	629.25	3,932.45	3,153.67	(172.81)	38,067.71
Remeasurement of the net defined benefit liability/asset, net of	I	I	I	I	I	53.48	53.48
Fair value changes on cash flow hedges			ı	ı	ı	(42.45)	(42.45)
Dividends Profit/(Loss) for the year		(300.00) 8,858.15	1 1	1 1	1 1		(300.00) 8,858.15
Balance as of March 31, 2022	1,500.00	37,583.30	629.25	3,932.45	3,153.67	(161.77)	(46,636.90)
Significant Accounting Policies Notes on Financial Statements	1 to 55						
As per our Report of even date							
For Vatsaraj & Co. Chartered Accountants (Registration No: 111327W)	For and on beh	For and on behalf of the Board of Directors	of Directors				
<b>CA Mayur Kisnadwala</b> (Partner) Membership No. 033994	Abhay V. Udeshi Chairman (DIN No. 00355598)	hi 5598)		Hemant V. Udeshi Managing Director (DIN No. 00529329)	J <b>deshi</b> irector 529329)		
Place: Mumbai Date: May 30, 2022	<b>Vikram V. Udeshi</b> Chief Financial Officer	<b>shi</b> Officer		<b>Dinesh M. Kapadia</b> Company Secretary	k <b>apadia</b> ecretary		
FINANCIAL STATEMENTS (CONSOLIDATED)							

## NOTES ON CONSOLIDATED FINANCIAL STATEMENTS FOR THE YEAR ENDED MARCH 31, 2022

## 1 Corporate Information

Jayant Agro - Organics Limited was incorporated on May 7, 1992 under Companies Act, 1956 having CIN L24100MH1992PLC066691. The Company is mainly engaged in manufacturing and trading of castor oil and its derivatives such as oleo chemicals.

2 Significant Accounting Policies and Key Accounting Estimates and Judgements

## 2.1 Basis of preparation of Financial Statements

The consolidated financial statements have been prepared on the historical cost basis except for the following assets and liabilities which have been measured at fair value amount:

- Certain financial assets and liabilities (including derivative instruments)
- Defined benefit plan's (Plan Assets)

The consolidated financial statements of the Group have been prepared to comply with the Indian Accounting standards ('Ind AS'), including the rules notified under the relevant provisions of the Companies Act, 2013.

The Company's consolidated financial statements are presented in Indian Rupees (INR), which is also the Company's functional currency. All amounts have been rounded-off to the nearest Lakhs, unless otherwise indicated.

## 2.2 Principles of Consolidation

The consolidated financial statements relate to Jayant Agro-Organics Limited, ('the Company') and its subsidiary companies and joint ventures. The consolidated financial statements have been prepared on the following basis:

- (a) The financial statements of the Company and its subsidiaries are combined on a line by line basis by adding together like items of assets, liabilities, equity, incomes, expenses and cash flows, after fully eliminating intra-group balances and intra-group transactions.
- (b) Profits or losses resulting from intra-group transactions that are recognised in assets, such as inventory and property, plant & equipment, are eliminated in full.
- (c) In case of foreign subsidiaries, revenue items are consolidated at the average rate prevailing during the year. All assets and liabilities are converted at rates prevailing at the end of the year. Any exchange difference arising on consolidation is recognised in the Foreign Currency Translation Reserve.

- (d) Offset (eliminate) the carrying amount of the parent's investment in each subsidiary and the parent's portion of equity of each subsidiary.
- (e) The difference between the proceeds from disposal of investment in subsidiaries and the carrying amount of its assets less liabilities as on the date of disposal is recognised in the Consolidated Statement of Profit and Loss, being the profit or loss on disposal of investment in subsidiary.
- (f) Non Controlling Interest's share of profit / loss of consolidated subsidiaries for the year is identified and adjusted against the income of the group in order to arrive at the net income attributable to shareholders of the Company.
- (g) Non Controlling Interest's share of net assets of consolidated subsidiaries is identified and presented in the Consolidated Balance Sheet separate from liabilities and the equity of the Company's shareholders.
- (h) Investment in Associates and Joint Ventures has been accounted under the equity method as per Ind AS 28 - Investments in Associates and Joint Ventures.
- (i) The Company accounts for its share of post acquisition changes in net assets of associates and joint ventures, after eliminating unrealised profits and losses resulting from transactions between the Company and its associates to the extent of its share, through its Consolidated Statement of Profit and Loss, to the extent such change is attributable to the associates' Statement of Profit and Loss and through its reserves for the balance based on available information.

## Other Significant Accounting Policies

## 3.1 Current / Non-Current Classification

For the purpose of current/non-current classification of assets and liabilities, the Company has ascertained its normal operating cycle as twelve months and certain criteria set out in the Schedule III to the Act. This is based on the nature of services and the time between the acquisition of assets or inventories for processing and their realization in cash and cash equivalents.

## 3.2 Operating Cycle

An operating cycle is the time between the acquisition of goods for processing and their realisation in cash or cash equivalents. The Company has ascertained the operating cycle as twelve months for the purpose of current or non-current classification of assets and liabilities.

## NOTES ON CONSOLIDATED FINANCIAL STATEMENTS FOR THE YEAR ENDED MARCH 31, 2022 (contd..)

3.3 Fair Value Measurement of Financial Instruments Fair value is the price that would be received to sell an asset or paid to transfer a liability in an orderly transaction between market participants at the measurement date, regardless of whether that price is directly observable or estimated using another valuation technique.

> The fair value of an asset or a liability is measured using the assumptions that market participants would use when pricing the asset or liability, assuming that market participants act in their economic best interest.

> A fair value measurement of a non-financial asset takes into account a market participant's ability to generate economic benefits by using the asset in its highest and best use or by selling it to another market participant that would use the asset in its highest and best use.

> The Company uses valuation techniques that are appropriate in the circumstances and for which sufficient data are available to measure fair value, maximising the use of relevant observable inputs and minimising the use of unobservable inputs.

> All assets and liabilities for which fair value is measured or disclosed in the financial statements are categorised within the fair value hierarchy, described as follows, based on the lowest level input that is significant to the fair value measurement as a whole:

- Level 1 Quoted (unadjusted) market prices in active markets for identical assets or liabilities.
- Level 2 Inputs other than the quoted prices included within Level 1 that are observable for the assets or liablity, either directly or indirectly; and
- Level 3 Inputs based on unobservable market data.

## 3.4 Foreign Currency Translation Initial Recognition:

On initial recognition, transactions in foreign currencies entered into by the Company are recorded in the functional currency (i.e. Indian Rupees), by applying to the foreign currency amount, the spot exchange rate between the functional currency and the foreign currency at the date of the transaction. Exchange differences arising on foreign exchange transactions settled during the year are recognized in the Statement of Profit and Loss.

# Measurement of foreign currency items at reporting date:

Foreign currency monetary items of the Company are translated at the closing exchange rates. Nonmonetary items that are measured at historical cost in a foreign currency, are translated using the exchange rate at the date of the transaction. Nonmonetary items that are measured at fair value in a foreign currency, are translated using the exchange rates at the date when the fair value is measured. When any non-monetary foreign currency item is recognised in Other Comprehensive Income, gain or loss on exchange fluctuation is also recorded in Other Comprehensive Income.

Exchange differences arising out of these translations are recognized in the Statement of Profit and Loss.

#### 3.5 Property, plant and equipment (PPE)

On adoption of Ind AS, the Company retained the carrying value for all of its property, plant and equipment as recognised in the financial statements as at the date of transition to Ind AS's, measured as per the previous GAAP and used that as its deemed cost as permitted by Ind AS 101- 'First-time Adoption of Indian Accounting Standards'.

#### Measurement and Recognition:

PPE are initially recognised at cost. The initial cost of PPE comprises its purchase price, including nonrefundable duties and taxes net of any trade discounts and rebates. The cost of PPE includes interest on borrowings (borrowing cost) directly attributable to acquisition, construction or production of qualifying assets subsequent to initial recognition, PPE are stated at cost less accumulated depreciation (other than freehold land, which are stated at cost) and impairment losses, if any.

Subsequent costs are included in the asset's carrying amount or recognised as a separate asset, as appropriate, only when it is probable that future economic benefits associated with the item will flow to the Company and the cost of the item can be measured reliably. The carrying amount of any component accounted for as a separate asset is derecognised when replaced. All other repairs and maintenance are charged to profit or loss during the reporting period in which they are incurred.

Assets held under finance leases are depreciated over their expected useful lives on the same basis as owned assets. However, when there is no reasonable certainty that ownership will be obtained by the end of the lease term, assets are depreciated over the shorter of the lease term and useful lives.

## Depreciation:

Depreciation is recognised so as to write off the cost of assets (other than freehold land and capital work in progress) less their residual values over the useful lives, using the straight- line method ("SLM"). The Company depreciates its property, plant and equipment (PPE) over the useful life in the manner prescribed in

Schedule II to the Act. Management believes that useful life of assets are same as those prescribed in Schedule II to the Act, except for plant and equipment's wherein based on technical evaluation, useful life has been estimated to be different from that prescribed in Schedule II of the Act.

Leasehold land is amortised over the period of lease. Leasehold improvements are amortised over the period of lease or estimated useful life, whichever is lower.

# Useful life considered for calculation of depreciation for various assets class are as follows-:

Type / Category of Asset	Useful life
Buildings including factory buildings	10-60 years
General Plant and Machinery	15-43 years
Electrical Installations and Equipments	10 years
Furniture and Fixtures	10 years
Office Equipments	3-5 years
Vehicles	8 years
Computer and Data Processing Units	3 years
Laboratory Equipments	10 years
Leasehold improvements	shorter of lease period or estimated useful life

The carrying values of property, plant and equipment are reviewed for impairment when events or changes in circumstances indicate that the carrying value may not be recoverable.

The residual values, useful life and depreciation method are reviewed at each financial year-end to ensure that the amount, method and period of depreciation are consistent with previous estimates and the expected pattern of consumption of the future economic benefits embodied in the items of property, plant and equipment.

## Derecognition:

An item of property, plant and equipment is derecognised upon disposal or when no future economic benefits are expected to arise from the continued use of the asset. Any gain or loss arising on disposal or retirement of an item of property, plant and equipment is determined as the difference between sales proceeds and the carrying amount of the asset and is recognised in Statement of Profit or Loss. Fully depreciated assets still in use are retained in financial statements.

## 3.6 Intangible Assets

#### Measurement and Recognition:

Intangible assets are measured on initial recognition at cost and subsequently are carried at cost less accumulated amortisation and accumulated impairment losses, if any.

## Amortisation:

The Company amortises intangible assets with a finite useful life using the straight-line method over the following range of useful lives:

Asset	Useful life
Product registrations	4 years
Licenses and commercial rights	4 years
Computer software	3-8 years
The estimated useful life is reviewed a	annually by the

The estimated useful life is reviewed annually by the management.

## Derecognition:

The carrying amount of an intangible asset is derecognized on disposal or when no future economic benefits are expected from its use or disposal. The gain or loss arising from the Derecognition of an intangible asset is measured as the difference between the net disposal proceeds and the carrying amount of the intangible asset and is recognized in the Statement of Profit or Loss when the asset is derecognized.

# 3.7 Capital work-in-progress, intangible assets under development and Capital Advances

Capital work-in-progress/intangible assets under development are carried at cost, comprising direct cost, related incidental expenses and attributable borrowing cost. Advances given towards acquisition of Property, Plant and Equipment/ Intangible assets outstanding at each Balance Sheet date are disclosed under Other Non-Current Assets.

## 3.8 Non-derivative financial instruments

## i) Financial Assets

## A) Initial Recognition and Measurement

Financial assets and liabilities are recognised when the Company becomes a party to the contractual provisions of the instrument. Financial assets and liabilities are initially measured at fair value. Transaction costs that are directly attributable to the acquisition or issue of financial assets and financial liabilities (other than financial assets and financial liabilities at fair value through profit or loss) are added to or deducted from the fair value measured on initial recognition of financial asset or financial liability.

## Cash and cash equivalents

The Company considers all highly liquid financial instruments, which are readily convertible into known amounts of cash that are subject to an insignificant risk of change in value and having original maturities of three months

## NOTES ON CONSOLIDATED FINANCIAL STATEMENTS FOR THE YEAR ENDED MARCH 31, 2022 (contd..)

or less from the date of purchase, to be cash equivalents. Cash and cash equivalents consist of balances with banks which are unrestricted for withdrawal and usage.

# B) Subsequent Measurement:Financial assets at amortised cost

Financial assets are subsequently measured at amortised cost if these financial assets are held within a business whose objective is to hold these assets in order to collect contractual cash flows and the contractual terms of the financial asset give rise on specified dates to cash flows that are solely payments of principal and interest on the principal amount outstanding.

# Financial assets at fair value through other comprehensive income (FVTOCI)

Financial assets are measured at fair value through other comprehensive income if these financial assets are held within a business whose objective is achieved by both collecting contractual cash flows that give rise on specified dates to solely payments of principal and interest on the principal amount outstanding and by selling financial assets. The Company has made an irrevocable election to present subsequent changes in the fair value of equity investments not held for trading in Other Comprehensive Income.

# Financial assets at fair value through profit or loss (FVTPL)

A financial asset which is not classified in any of the above categories are measured at FVTPL.

The company has accounted for its investments in subsidiaries, associates and joint ventures at cost.

## ii) Financial liabilities

## A) Initial Recognition and Measurement

All financial liabilities are recognised at fair value and in case of loans net of directly attributable cost. Fees or recurring nature are directly recognised in statement of Profit & Loss.

#### B) Subsequent Measurement

Financial liabilities are carried at amortized cost using the effective interest method. For trade and other payables maturing within one year from the balance sheet date, the carrying amounts approximate fair value due to the short maturity of these instruments.

## Equity instruments

An equity instrument is a contract that evidences residual interest in the assets of the Company after deducting all of its liabilities. Equity instruments recognised by the Company are measured at the proceeds received net off direct issue cost.

## Derecognition Financial Assets

The Company derecognises a financial asset when the contractual rights to the cash flows from the financial asset expire, or it transfers the rights to receive the contractual cash flows in a transaction in which substantially all of the risks and rewards of ownership of the financial asset are transferred or in which the Company neither transfers nor retains substantially all of the risks and rewards of ownership and does not retain control of the financial asset.

If the Company enters into transactions whereby it transfers assets recognised on its balance sheet, but retains either all or substantially all of the risks and rewards of the transferred assets, the transferred assets are not derecognised.

#### **Financial Liabilities**

The Company derecognises a financial liability when its contractual obligations are discharged or cancelled, or expire.

The Company also derecognises a financial liability when its terms are modified and the cash flows under the modified terms are substantially different. In this case, a new financial liability based on the modified terms is recognised at fair value. The difference between the carrying amount of the financial liability extinguished and the new financial liability with modified terms is recognised in Consolidated Statement of Profit and Loss.

## Off setting of financial instruments

Financial assets and financial liabilities are off set and the net amount is reported in financial statements if there is a currently enforceable legal right to off set the recognised amounts and there is an intention to settle on a net basis, to realise the assets and settle the liabilities simultaneously.

Impairment The Company recognises loss allowances for expected credit losses on:

financial assets measured at amortised cost; and

financial assets measured at FVOCI – debt investments.

At each reporting date, the Company assesses whether financial assets carried at amortised cost are credit-impaired. A financial asset is 'credit impaired' when one or more events that have a detrimental impact on the estimated future cash flows of the financial asset have occurred.

In accordance with Ind AS 109 – Financial Instruments, the Company follows 'simplified approach' for recognition of impairment loss allowance on trade receivables. The application of simplified approach does not require the Company to track changes in credit risk. Rather, it recognises impairment loss allowance based on lifetime expected credit loss at each reporting date, right from its initial recognition.

The gross carrying amount of a financial asset is written off (either partially or in full) to the extent that there is no realistic prospect of recovery. This is generally the case when the Company determines that the debtor does not have assets or sources of income that could generate sufficient cash flows to repay the amounts subject to the write-off. However, financial assets that are written off could still be subject to enforcement activities in order to comply with the Company's procedures for recovery of amounts due.

# 3.9 Derivative financial instruments and Hedge Accounting

The Company enters into derivative financial contracts in the nature of forward currency contracts with external parties to mitigate the risk of changes in exchange rates.Such derivative financial instruments are initially recognised at fair value on the date on which a derivative contract is entered into and are also subsequently measured at fair value.. The Company formally establishes a hedge relationship between such forward currency contracts ('hedging instrument') and recognized financial liabilities ('hedged item') through a formal documentation at the inception of the hedge relationship in line with the Company's Risk Management objective and strategy.

The hedge relationship so designated is accounted for in accordance with the accounting principles prescribed for a fair value hedge under Ind AS 109-'Financial Instruments'.

Recognition and measurement of fair value hedge:

Any gains or losses arising from changes in the fair value of derivatives are taken directly to Statement

of Profit and Loss, except for the effective portion of cash flow hedge which is recognised in Other Comprehensive Income and later to Statement of Profit and Loss when the hedged item affects profit or loss or is treated as basis adjustment if a hedged forecast transaction subsequently results in the recognition of a Non-Financial Assets or Non-Financial liability. Hedging instrument is recognized as a financial asset in the Balance Sheet if its fair value as at reporting date is positive as compared to carrying value and as a financial liability if its fair value as at reporting date is negative as compared to carrying value.

The company designates derivative financial contracts as hedging instrument to mitigate the risk of movement in foreign exchange rates for foreign exchange exposure on highly probable future cash flows attributable to a recognised as an asset or liability.

When a derivative is designated as a cash flow hedging instrument, the effective portion of changes in the fair value of the derivative is recognised in the cash flow hedging reserve being part of Other Comprehensive Income. Any ineffective portion of changes in the fair value of the derivative is recognised immediately in the Statement of Profit and Loss. If the hedging relationship no longer meets the criteria for hedge accounting, then hedge accounting is discontinued prospectively. If the hedging instrument expires or is sold, terminated or exercised, the cumulative gain or loss on the hedging instrument recognised in cash flow hedging reserve till the period the hedge was effective remains in cash flow hedging reserve until the underlying transaction occurs. The cumulative gain or loss previously recognised in the cash flow hedging reserve is transferred to the Statement of Profit and Loss upon the occurrence of the underlying transaction. If the forecasted transaction is no longer expected to occur, then the amount accumulated in cash flow hedging reserve is reclassified in the Statement of Profit and Loss.

Hedged item (recognized financial liability) is initially recognized at fair value on the date of entering into contractual obligation and is subsequently measured at amortized cost. The hedging gain or loss on the hedged item is adjusted to the carrying value of the hedged item as per the effective interest method and the corresponding effect is recognized in the Statement of Profit and Loss.

## Derecognition:

On Derecognition of the hedged item, the unamortized fair value of the hedging instrument adjusted to the hedged item, is recognized in the Statement of Profit and Loss.

## NOTES ON CONSOLIDATED FINANCIAL STATEMENTS FOR THE YEAR ENDED MARCH 31, 2022 (contd..)

## 3.10 Impairment

Assets that have an indefinite useful life, for example goodwill, are not subject to amortization and are tested for impairment annually and whenever there is an indication that the asset may be impaired.

Assets that are subject to depreciation and amortization and assets representing investments in subsidiary and associate companies are reviewed for impairment, whenever events or changes in circumstances indicate that carrying amount may not be recoverable. Such circumstances include, though are not limited to, significant or sustained decline in revenues or earnings and material adverse changes in the economic environment.

An impairment loss is recognized whenever the carrying amount of an asset or its cash generating unit (CGU) exceeds its recoverable amount. The recoverable amount of an asset is the greater of its fair value less cost to sell and value in use. To calculate value in use, the estimated future cash flows are discounted to their present value using a pre-tax discount rate that reflects current market rates and the risk specific to the asset. For an asset that does not generate largely independent cash inflows, the recoverable amount is determined for the CGU to which the asset belongs. Fair value less cost to sell is the best estimate of the amount obtainable from the sale of an asset in an arm's length transaction between knowledgeable, willing parties, less the cost of disposal.

Impairment losses, if any, are recognized in the Statement of Profit and Loss and included in depreciation and amortization expense. Impairment losses are reversed in the Statement of Profit and Loss only to the extent that the asset's carrying amount does not exceed the carrying amount that would have been determined if no impairment loss had previously been recognized.

## 3.11 Inventories

Raw materials, work-in-progress, finished goods, packing materials, stores, spares, components, consumables and stock-in-trade are carried at the lower of cost and net realizable value, except in case of by-products which are valued at NRV. However, materials and other items held for use in production are not written down below cost if the finished goods in which they will be incorporated are expected to be sold at or above cost. The comparison of cost and net realizable value is made on an item-by item basis.

In determining the cost of raw materials, packing materials, stock-in-trade, stores, spares, components and consumables, weighted average cost method is used. Cost of inventory comprises all costs of purchase, duties, taxes (other than those subsequently recoverable from tax authorities) and all other costs incurred in bringing the inventory to their present location and condition.

Cost of finished goods and work-in-progress includes the cost of raw materials, packing materials, an appropriate share of fixed and variable production overheads, unrecoverable taxes and other costs incurred in bringing the inventories to their present location and condition. Fixed production overheads are allocated on the basis of normal capacity of production facilities.

## 3.12 Revenue recognition

Revenue is measured at the fair value of the consideration received or receivable. Revenue is reduced for estimated customer returns, rebates and other similar allowances. No element of financing is deemed present as the sales are made with credit terms in line with market practice.

## 3.12.1 Sale of goods

Revenue from the sale of goods is recognised when the goods are delivered and titles have passed, at which time all the following conditions are satisfied:

- the Company has transferred to the buyer the significant risks and rewards of ownership of the goods;
- the Company retains neither continuing managerial involvement to the degree usually associated with ownership nor effective control over the goods sold;
- the amount of revenue can be measured reliably;
- it is probable that the economic benefits associated with the transaction will flow to the Company; and the costs incurred or to be incurred in respect of the transaction can be measured reliably.

## 3.12.2 Rendering of services

Income recognition for services takes place as and when the services are performed.

## 3.12.3 Interest Income

Interest income from financial assets is recognized when it is probable that economic benefits will flow to the Company and the amount of income can be measured reliably. Interest income is accrued on a time basis, by reference to the principal outstanding and at the effective interest rate applicable, which is the rate that exactly discounts estimated future cash receipts through the expected life of the financial assets to that asset's net carrying amount on initial recognition.

### 3.12.4 Dividend

Dividend income from investments is recognised when the shareholder's right to receive payment has been established and it is probable that the economic benefits will flow to the Company and the amount of income can be measured reliably.

### 3.12.5 Insurance claims

Insurance claims are accounted for on the basis of claims admitted / expected to be admitted and to the extent that there is no uncertainty in receiving the claims.

### 3.13 Research and development expenses

Research expenditure is charged to the Statement of Profit and Loss. Development costs of products are also charged to the Statement of Profit and Loss unless a product's technical feasibility has been established, in which case such expenditure is capitalised. Tangible assets used in research and development are capitalised.

### 3.14 Leases

Leases are classified as finance leases whenever the terms of lease transfer substantially all the risks and rewards of ownership to the lessee. Leases where a significant portion of the risks and rewards of ownership are retained by the lessor are classified as operating leases.

### (i) Operating Lease:

Operating lease payments are recognized as an expense in the Statement of Profit and Loss on a straight-line basis over the lease term except where another systematic basis is more representative of the time pattern in which economic benefits from leased assets are consumed. The aggregate benefit of incentives (excluding inflationary increases where rentals are structured solely to increase in line with the expected general inflation to compensate for the lessor's inflationary cost increases, such increases are recognised in the year in which the benefits accrue) provided by the lessor is recognized as a reduction of rental expense over the lease term on a straight-line basis.

### (ii) Finance Lease:

Assets held under finance leases are initially recognized as assets of the Company at their fair value at the inception of the lease or, if lower, at the present value of the minimum lease payments. The corresponding liability to the lessor is included in the Balance Sheet as a finance lease obligation.

Assets held under finance leases are depreciated over their expected useful lives on the same basis as owned assets or, where shorter, the term of the relevant lease. Lease payments are apportioned between finance expenses and reduction of the lease obligation so as to achieve a constant rate of interest on the remaining balance of the liability. Finance expenses are recognized immediately in Statement of Profit or Loss, unless they are directly attributable to qualifying assets, in which case they are capitalized in accordance with the Company's general policy on borrowing costs. Contingent rentals are recognized as expenses in the periods in which they are incurred.

### 3.15 Non-current assets held for sale

Non-current assets and disposal groups are classified as held for sale if their carrying amount will be recovered principally through a sale transaction rather than through continuing use. This condition is regarded as met only when the asset (or disposal group) is available for immediate sale in its present condition subject only to terms that are usual and customary for sales of such asset (or disposal group) and its sale is highly probable. Management must be committed to the sale, which should be expected to qualify for recognition as a completed sale within one year from the date of classification.

When the Company is committed to a sale plan involving disposal of an investment, the investment that will be disposed of is classified as held for sale when the criteria described above are met.

Non-current assets (and disposal groups) classified as held for sale are measured at the lower of their carrying amount and fair value less costs to sell. Noncurrent assets are not depreciated or amortized.

### 3.16 Employee Benefit Expenses

Employee benefits consist of contribution to provident fund, superannuation fund, gratuity fund, compensated absences and supplemental pay.

### Post-employment benefit plans Defined Contribution plans

A defined contribution plan is a post-employment benefit plan under which the Company pays specified contributions to a separate entity. The Company makes specified monthly contributions towards Provident Fund, Superannuation Fund and Pension Scheme. The Company's contribution is recognised as an expense in the Statement of Profit and Loss during the period in which the employee renders the related service.

### Defined benefit plans

The liability in respect of defined benefit plans and other post-employment benefits is calculated using the Projected Unit Credit Method and spread over the period during which the benefit is expected to be derived from employees' services.

### NOTES ON CONSOLIDATED FINANCIAL STATEMENTS FOR THE YEAR ENDED MARCH 31, 2022 (contd..)

Company has taken a policy from Life Insurance Corporation of India ("LIC") to meet its gratuity obligations and contributes annual premium to the fund maintained by LIC. Company has made appropriate provision for payment of gratuity to those employees which are not covered under the gratuity scheme so managed by LIC.

The present value of the said obligation is determined by discounting the estimated future cash outflows, using market yields of government bonds that have tenure approximating the tenures of the related liability.

The interest income / (expense) are calculated by applying the discount rate to the net defined benefit liability or asset. The net interest income / (expense) on the net defined benefit liability or asset is recognised in the Statement of Profit and Loss.

Remeasurement gains and losses arising from experience adjustments and changes in actuarial assumptions are recognised in the period in which they occur, directly in other comprehensive income. They are included in retained earnings in the Statement of Changes in Equity and in the Balance Sheet.

Changes in the present value of the defined benefit obligation resulting from plan amendments or curtailments are recognised immediately in Statement of Profit or Loss as past service cost.

### Short term employee benefit

The undiscounted amount of short term employee benefits expected to be paid in exchange for the services rendered by employees are recognised as an expense during the period when the employees render the services

### 3.17 Finance cost

Borrowing costs are interest and ancillary costs incurred in connection with the arrangement of borrowings. General and specific borrowing costs attributable to acquisition and construction of any qualifying asset (one that takes a substantial period of time to get ready for its designated use or sale) are capitalised until such time as the assets are substantially ready for their intended use or sale, and included as part of the cost of that asset. Interest income earned on the temporary investment of specific borrowings pending their expenditure on qualifying assets is deducted from the borrowing costs eligible for capitalisation. All the other borrowing costs are recognised in the Statement of Profit and Loss within Finance costs of the period in which they are incurred.

### 3.18 Segment reporting

Operating segments are defined as components of an enterprise for which discrete financial information is available that is evaluated regularly by the chief operating decision maker, in deciding how to allocate resources and assessing performance. The Company's chief operating decision maker is the Managing Director & CEO. Segment revenue, segment expenses, segment assets and segment liabilities have been identified to segments on the basis of their relationship to the operating activities of the segment. Inter segment revenue is accounted on the basis of transactions which are primarily determined based on market / fair value factors. Revenue, expenses, assets and liabilities which relate to the Company as a whole and are not allocable to segments on a reasonable basis have been included under "unallocated revenue / expenses / assets / liabilities".

### 3.19 Income Tax

Income tax expense comprises current tax expense and the net change in the deferred tax asset or liability during the year. Current and deferred taxes are recognised in Statement of Profit and Loss, except when they relate to items that are recognised in other comprehensive income or directly in equity, in which case, the current and deferred tax are also recognised in other comprehensive income or directly in equity, respectively.

### Current tax

Current tax is measured at the amount of tax expected to be payable on the taxable income for the year as determined in accordance with the provisions of the Income Tax Act, 1961.

Current tax assets and current tax liabilities are off set when there is a legally enforceable right to set off the recognized amounts and there is an intention to settle the asset and the liability on a net basis.

### Deferred tax

Deferred income tax is recognised using the Balance Sheet approach. Deferred income tax assets and liabilities are recognised for deductible and taxable temporary differences arising between the tax base of assets and liabilities and their carrying amount, except when the deferred income tax arises from the initial recognition of an asset or liability in a transaction that is not a business combination and affects neither accounting nor taxable profit or loss at the time of the transaction.

Deferred tax assets are recognised only to the extent that it is probable that either future taxable profits or reversal of deferred tax liabilities will be available,

against which the deductible temporary differences, 4 and the carry forward of unused tax credits and unused tax losses can be utilised.

The carrying amount of a deferred tax asset shall be reviewed at the end of each reporting date and reduced to the extent that it is no longer probable that sufficient taxable profit will be available to allow all or part of the deferred income tax asset to be utilised.

Deferred tax assets and liabilities are measured using the tax rates and tax laws that have been enacted or substantively enacted by the end of the reporting period and are expected to apply when the related deferred tax asset is realised or the deferred tax liability is settled.

Deferred tax assets and liabilities are off set when there is a legally enforceable right to off set current tax assets and liabilities and when the deferred tax balances relate to the same taxation authority.

### 3.20 Provisions and Contingencies

Provisions are recognized, when there is a present legal or constructive obligation as a result of past events, where it is probable that there will be outflow of resources to settle the obligation and when a reliable estimate of the amount of the obligation can be made. Where a provision is measured using the cash flows estimated to settle the present obligation, its carrying amount is the present value of those cash flows. Where the effect is material, the provision is discounted to net present value using an appropriate current market-based pre-tax discount rate and the unwinding of the discount is included in finance costs.

Contingent liabilities are recognised only when there is a possible obligation arising from past events, due to occurrence or non-occurrence of one or more uncertain future events, not wholly within the control of the Company, or where any present obligation cannot be measured in terms of future outflow of resources, or where a reliable estimate of the obligation cannot be made. Obligations are assessed on an ongoing basis and only those having a largely probable outflow of resources are provided for.

### 3.21 Earnings Per Share (EPS)

Basic EPS is computed by dividing the profit or loss attributable to the equity shareholders of the Company by the weighted average number of ordinary shares outstanding during the year. Diluted EPS is computed by adjusting the profit or loss attributable to the ordinary equity shareholders and the weighted average number of ordinary equity shares, for the effects of all dilutive potential ordinary shares.

# Critical accounting judgements and key sources of estimation uncertainty

The preparation of the financial statements in conformity with the Ind AS requires management to make judgements, estimates and assumptions that affect the application of accounting policies and the reported amounts of assets, liabilities and disclosures as at date of the financial statements and the reported amounts of the revenues and expenses for the years presented. The estimates and associated assumptions are based on historical experience and other factors that are considered to be relevant. Actual results may differ from these estimates under different assumptions and conditions.

The estimates and underlying assumptions are reviewed on an ongoing basis. Revisions to accounting estimates are recognized in the period in which the estimate is revised if the revision affects only that period, or in the period of the revision and future periods if the revision affects both current and future periods.

### 4.1 Critical Judgements

In the process of applying the Company's accounting policies, management has made the following judgements, which have the most significant effect on the amounts recognized in the financial statements:

# 4.2 Discount rate used to determine the carrying amount of the Company's defined benefit obligation

In determining the appropriate discount rate for plans operated in India, the management considers the interest rates of government bonds in currencies consistent with the currencies of the post-employment benefit obligation.

### 4.3 Contingencies and commitments

In the normal course of business, contingent liabilities may arise from litigations and other claims against the Company. Where the potential liabilities have a low probability of crystallizing or are very difficult to quantify reliably, we treat them as contingent liabilities. Such liabilities are disclosed in the notes but are not provided for in the financial statements. Although there can be no assurance regarding the final outcome of the legal proceedings, we do not expect them to have a materially adverse impact on our financial position or profitability.

### 4.4 Key sources of estimation uncertainty

The key assumptions concerning the future, and other key sources of estimation uncertainty at the end of the reporting period, that have a significant risk of causing a material adjustment to the carrying amounts of assets and liabilities within the next financial year are discussed below:

### NOTES ON CONSOLIDATED FINANCIAL STATEMENTS FOR THE YEAR ENDED MARCH 31, 2022 (contd..)

### 4.5 Useful lives of property, plant and equipment

As described in Note No. 3, the Company reviews the estimated useful lives and residual values of property, plant and equipment at the end of each reporting period. During the current financial year, the management determined that there were no changes to the useful lives and residual values of the property, plant and equipment.

### 4.6 Allowances for doubtful debts

The Company makes allowances for doubtful debts based on an assessment of the recoverability of trade and other receivables. The identification of doubtful debts requires use of judgement and estimates. Where the expectation is different from the original estimate, such difference will impact the carrying value of the trade and other receivables and doubtful debts expenses in the period in which such estimate has been changed.

### 4.7 Allowances for inventories

Management reviews the inventory age listing on a periodic basis. This review involves comparison of the carrying value of the aged inventory items with the respective net realizable value. The purpose is to ascertain whether an allowance is required to be made in the financial statements for any obsolete and slowmoving items. Management is satisfied that adequate allowance for obsolete and slow-moving inventories has been made in the financial statements.

142

### 4.8 Liability for sales return

In making judgment for liability for sales return, the management considered the detailed criteria for the recognition of revenue from the sale of goods set out in Ind AS 18 and in particular, whether the Company had transferred to the buyer the significant risk and rewards of ownership of the goods. Following the detailed quantification of the Company's liability towards sales return, the management is satisfied that significant risk and rewards have been transferred and that recognition of the revenue in the current year is appropriate, in conjunction with the recognition of an appropriate liability for sales return.

Accruals for estimated product returns, which are based on historical experience of actual sales returns and adjustment on account of current market scenario is considered by Company to be reliable estimate of future sales returns.

# Note 5: Property, plant and equipment

												-	
			Pro	Property, Plant and Equipments	d Equipments							Binht to	
Cost or Deemed Cost	Land - Freehold	Land - Leasehold	Building	Plant and Machinery	Office Equipments	Computers	Furniture and Fixtures	Vehicles	Total	Intangible Asset	Total	Use of Asset	Total
Balance as at April 1, 2020	1,080.74	898.47	5,867.83	17,565.31	244.11	77.12	312.42	438.09	26,484.10	555.98	555.98	614.75	614.75
Additions	1	I	10.48	395.77	2.90	16.80	0.37	94.89	521.22	I	ı	I	ı
Disposals / Adjustments	1	1	1	-	I	I	1	34.60	34.60	1	ı	1	'
Balance as at March 31, 2021	1,080.74	898.47	5,878.31	17,961.08	247.01	93.93	312.80	498.38	26,970.71	555.98	555.98	614.75	614.75
Additions	36.69	1	413.15	1,832.63	5.09	26.09	1.85	106.98	2,422.47	I	'	45.26	45.26
Disposals / Adjustments	'	'	'		I	1	'	23.83	23.83	•	'	11.00	11.00
Balance as at March 31, 2022	1,117.43	898.47	6,291.46	19,793.71	252.10	120.02	314.65	581.53	29,369.36	555.98	555.98	649.01	649.01
Accumulated Depreciation/ Amortisation	Land - Freehold	Land - Leasehold	Building	Plant and Machinery	Office Equipments	Computers	Furniture and Fixtures	Vehicles	Total	Intangible Asset	Total	Right to Use of Asset	Total
Balance as at April 1, 2020	1	48.75	766.93	3,087.33	148.42	45.53	156.40	180.21	4,433.58	552.54	552.54	170.42	170.42
Depreciation / Amortisation	1	9.96	183.97	857.83	23.82	13.00	33.59	53.40	1,175.57	2.75	2.75	170.42	170.42
Eliminated on Disposal of Assets	1	'	'	-	I	1	'	22.06	22.06	'		1	,
Balance as at March 31, 2021	I	58.71	950.90	3,945.16	172.24	58.53	189.99	211.55	5,587.09	555.29	555.29	340.84	340.84
Depreciation / Amortisation	1	9.96	180.38	891.47	22.58	17.40	33.32	59.16	1,214.27	0.69	0.69	150.13	150.13
Eliminated on Disposal of Assets	1	1	•		1	1	'	21.00	21.00		1	7.33	7.33
Balance as at March 31, 2022	•	68.67	1,131.28	4,836.63	194.82	75.93	223.31	249.71	6,780.35	555.98	555.98	483.64	483.64
			,							,			
Carrying Amount	Land - Freehold	Land - Leasehold	Building	Plant and Machinery	Office Equipments	Computers	Furniture and Fixtures	Vehicles	Total	Intangible Asset	Total	Right to Use of Asset	Total
Balance as at April 1, 2020	1,080.74	849.72	5,100.90	14,477.97	95.69	31.59	156.02	257.88	22,050.52	3.44	3.44	444.32	444.32
Additions	'	ı	10.48	395.77	2.90	16.80	0.37	94.89	521.22	ı	I	I	,
Disposals / Adjustments	I	ı	,		I	I	ı	34.60	34.60	I		I	ı
Depreciation / Amortisation	1	9.96	183.97	857.83	23.82	13.00	33.59	53.40	1,175.57	2.75	2.75	170.42	170.42
Eliminated on Disposal of Assets	1	'	'		1	1	'	22.06	22.06	•	1	1	
Balance as at March 31, 2021	1,080.74	839.76	4,927.41	14,015.91	74.77	35.40	122.81	286.83	21,383.62	0.69	0.69	273.90	273.90
Additions	36.69	ı	413.15	1,832.63	5.09	26.09	1.85	106.98	2,422.47	I		45.26	45.26
Disposals / Adjustments	1	'	I		1	I	'	23.83	23.83	I	I	11.00	11.00
Depreciation / Amortisation	1	9.96	180.38	891.47	22.58	17.40	33.32	59.16	1,214.27	0.69	0.69	150.13	150.13
Eliminated on Disposal of Assets	-	'	'	'	-	'	'	21.00	21.00	-	·	7.33	7.33
Balance as at March 31, 2022	1,117.43	829.80	5,160.19	14,957.08	57.27	44.08	91.33	331.82	22,589.00	•	•	165.36	165.36

Carrying Amount	Land - Freehold	Land - Leasehold	Building	Plant and Machinery	Office Equipments	Computers	Furniture and Fixtures	Vehicles	Total	Intangible Asset	Total	Right to Use of Asset	Total
Balance as at April 1, 2020	1,080.74	849.72	5,100.90	14,477.97			156.02	257.88	22,050.52	3.44	3.44	444.32	444.32
Additions	I	'	10.48	395.77	2.90	16.80	0.37	94.89	521.22	'	I	'	,
Disposals / Adjustments	'	'	,		I	I	I	34.60	34.60	1		'	,
Depreciation / Amortisation	'	9.96	183.97	857.83	23.82	13.00	33.59	53.40	1,175.57	2.75	2.75	170.42	170.42
Eliminated on Disposal of Assets	'	'	'	'	I	I	I	22.06	22.06	'		'	,
Balance as at March 31, 2021	1,080.74	839.76	4,927.41	14,015.91	74.77	35.40	122.81	286.83	21,383.62	0.69	0.69	273.90	273.90
Additions	36.69	'	413.15	1,832.63	5.09	26.09	1.85	106.98	2,422.47	'		45.26	45.26
Disposals / Adjustments	'	'	'		I	1	I	23.83	23.83	'	•	11.00	11.00
Depreciation / Amortisation	'	9.96	180.38	891.47	22.58	17.40	33.32	59.16	1,214.27	0.69	0.69	150.13	150.13
Eliminated on Disposal of Assets	'	'	'	'	'	'	I	21.00	21.00	I		7.33	7.33
Balance as at March 31, 2022	1,117.43	829.80	5,160.19	14,957.08	57.27	44.08	91.33	331.82	22,589.00			165.36	165.36

# Jayant Agro-Organics Ltd.

(₹ in Lakhs)

### NOTES ON CONSOLIDATED FINANCIAL STATEMENTS FOR THE YEAR ENDED MARCH 31, 2022 (contd..)

### Note 6: Capital Work-in-Progress

### Particulars

Capital Work-in-Progress

Pre Operative Expenditure (Pending Capitalisation)

\* Note : The assets capitalised under Capital Work-in-Progress are expected to be completed in FY 22-23.

As on March 31, 2022					(₹ in Lakhs)
Capital Work in Progress		Amount in CWIF	for a period of		Total
	< 1 Year	1-2 years	2-3 years	> 3 Years	
Projects in Progress	690.07	30.86	236.08	266.61	1,223.62
Projects temporarily suspended	-	-	-	-	-

As on March 31, 2021					(₹ in Lakhs)
Capital Work in Progress		Amount in CWIF	o for a period of		Total
	< 1 Year	1-2 years	2-3 years	> 3 Years	
Projects in Progress	81.31	1,789.89	52.01	-	1,923.21
Projects temporarily suspended	-	-	-	-	-

### Note 7: Investments

Note 7: Investments					(₹ in Lakhs)
Particulars	Face	March 3	31, 2022	March 31	, 2021
Faiticulais	Value	No. of shares	Amount	No. of shares	Amount
Non - Current					
Unquoted (Fully paid)					
Investment measured at cost					
Investment in Joint Venture					
Vithal Castor Polyols Private Limited	5	1,80,00,000	1,085.74	1,80,00,000	1,055.28
		(A)	1,085.74		1,055.28
Others -Investment in equity instrument at fair value through Other Comprehensive income (FVTOCI)					
Enviro Infrastructure Company Limited	10	75,000	7.50	75,000	7.50
Ahmedabad Commodity Exchange Limited	10	-	-	1,21,600	11.53
The Bombay Commodity Association Limited	10	500	0.05	500	0.05
Narmada Clean Tech Limited	10	36,000	3.60	36,000	3.60
Less: Provision for Diminution in the Value			-		(11.53)
		(B)	11.15		11.15
Investment carried at Fair Value through Profit and Loss Account (FVTPL)	5000	1	0.05	1	0.05
National Savings Certificate	500	2	0.01	2	0.01
National Savings Certificate		(C)	0.06		0.06
Total Unquoted Investments		(A+B+C)	1,096.95		1,066.49

	(₹ in Lakhs)
March 31, 2022	March 31, 2021
1,220.49	1,923.21
3.13	-
1,223.62	1,923.21

FINANCIAL STATEMENTS (CONSOLIDATED)

(Finlakha)

Note 8: Loans		(₹ in Lakhs)
Particulars	March 31, 2022	March 31, 2021
(Unsecured, Considered Good)		
Loan to Employees	8.01	7.48
	8.01	7.48
Current		
(Unsecured, Considered Good)		
Loan to Employees	9.41	6.53
	9.41	6.53

### Note 9: Other financial assets

Particulars	March 31, 2022	March 31, 2021
Non - Current		
Security Deposits	556.31	407.96
Accrued Interest on Fixed Deposit	0.21	0.24
Earmarked balances with Bank for Unclaimed Dividend	27.84	29.42
Fixed Deposit with Banks	83.97	74.93
	668.33	512.56
Current		
Accrued Interest on Fixed Deposit	0.58	0.47
Export Benefits Receivable	246.37	117.41
Mark to Market Gain on Forward Contracts	-	177.83
	246.95	295.70

Note 9.1: Fixed Deposit of ₹ in Lakhs 75.81 (PY ₹ in Lakhs 72.54) under lien with banks for bank gurantee issued to creditors.

### Note 10: Income tax assets (net)

Particulars	March 31, 2022	March 31, 2021
Current tax asset	1,052.02	1,009.10
	1,052.02	1,009.10

### Note 11: Other assets

Particulars	March 31, 2022	March 31, 2021
Non - Current		
Capital Advances (Unsecured, Considered Good)	45.16	11.25
VAT and Other Taxes Recoverable	181.52	217.90
Prepaid Expense	0.77	1.25
(Unsecured Considered doubtful)		
Capital Advances	51.42	74.22
Less: Provision for doubtful advances		(25.44)
	278.87	279.18
Current		
(Unsecured, Considered Good)		
Advances other than Capital Advance		
Advance to Suppliers	474.98	256.68
Security Deposits		11.10
Others		
GST, VAT and Other Taxes Recoverable	3,028.78	2,591.91
Prepaid Expenses	146.93	
	3,650.69	3,041.46

### NOTES ON CONSOLIDATED FINANCIAL STATEMENTS FOR THE YEAR ENDED MARCH 31, 2022 (contd..)

Note 12: Inventories		(₹ in Lakhs)
Particulars	March 31, 2022	March 31, 2021
Raw Materials	12,278.29	9,820.55
Chemicals	864.05	463.79
Work in Process	605.15	787.30
Finished Goods	16,624.23	9,892.30
Packing Material	205.40	226.80
Stores and Spares	587.20	382.08
	31,164.32	21,572.83
Note 13: Trade Receivables		
Particulars	March 31, 2022	March 31, 2021
(Unsecured, Considered Good)		
Trade Receivables	14,465.82	15,740.57
Credit Impaired	-	1,958.43
Less: Impairment allowances for credit losses	-	(1,958.43)
	14,465.82	15,740.57

### As on March 31, 2022

Particulars	Outstanding	for following	periods from	due date	of payment	Total
	< 6 Months	6 month - 1	1-2 years	2-3	> 3 Years	
		year		years		
Undisputed Trade receivables – considered good	14,465.68	-	0.13	-	-	14,465.82
Undisputed Trade receivables – which have significant increase in credit risk	-	-	-	-	-	-
Undisputed Trade Receivables – Credit impaired	-	-	-	-	-	-
Disputed Trade Receivables considered good	-	-	-	-	-	-
Disputed Trade receivables – which have significant increase in credit risk	-	-	-	-	-	-
Disputed Trade Receivables – Credit impaired	-	-	-	-	-	-
Total Trade Receivable	14,465.68	-	0.13	-	-	14,465.82

### As on March 31, 2021

Particulars	Outstanding	for following	periods from	due date	of payment	Total
	< 6 Months	6 month - 1	1-2 years	2-3	> 3 Years	
		year		years		
Undisputed Trade receivables – considered good	15,733.75	5.18	1.63	-	-	15,740.57
Undisputed Trade receivables – which have significant increase in credit risk	-	-	-	-	-	-
Undisputed Trade Receivables – Credit impaired	-	-	-	-	-	-
Disputed Trade Receivables considered good	-	-	-	-	-	-
Disputed Trade receivables – which have significant increase in credit risk	-	-	-	-	-	-
Disputed Trade Receivables – Credit impaired	-	-	1,958.43	-	-	1,958.43
Less: Impairment allowances for credit losses	-	-	(1,958.43)	-	-	(1,958.43)
Total Trade Receivable	15,733.75	5.18	1.63	-	-	15,740.57

### (₹ in Lakhs)

### (₹ in Lakhs)

Note 14: Cash and Cash Equivalents		(₹ in Lakhs)	
Particulars	March 31, 2022	March 31, 2021	
Cash and Cash Equivalents			
Balance with Banks			
in Current Accounts	1,854.66	629.62	
Cash on hand	1.76	2.53	
Other Bank Balance			
Fixed Deposit with Banks	13.94	13.96	
	1,870.37	646.10	

### Note 15: Equity Share Capital

### (a) Authorized/Issued/Subscribed and Paid Up

Particulars	March 31, 2022	March 31, 2021
Authorized		
79,000,000 Equity Shares of ₹5/- each	3,950.00	3,950.00
6,000,000 Redeemable Preference Shares of ₹5/- each	300.00	300.00
	4,250.00	4,250.00
Issued, Subscribed and Paid up		
30,000,000 (P.Y. 30,000,000) Equity Shares of ₹5/- each fully paid up	1,500.00	1,500.00
	1,500.00	1,500.00

### (b) Reconciliation of outstanding number of shares

Particulars	No. of Shares held	(₹ in Lakhs)
Shares outstanding at the April 01, 2021	3,00,00,000	1,500.00
Movements	-	-
Shares outstanding at the March 31, 2022	3,00,00,000	1,500.00

\*The Company has issued and allotted 1,50,00,000 equity shares to the eligible holders of equity shares on the record date (i.e., August 2, 2017) as bonus equity shares by capitalizing reserves on August 3, 2017.

### (c) Details of shareholders holding more than 5 % shares

Name of Shareholders	No. of Shares held	% of Holding
Jayant Finvest Limited		
As at April 01, 2021	1,81,64,000	60.55%
As at March 31, 2022	1,81,64,000	60.55%

(d) Rights, preferences and restrictions attached to equity shares: The company has one class of equity shares having a face value of ₹ 5/- each per share. Each shareholder is eligible for one vote per share held. The dividend proposed by the Board of Directors is subject to the approval of the shareholders in the ensuing Annual General Meeting, except in case of interim dividend. In the event of liquidation, the equity shareholders are eligible to receive the remaining assets of the Company after distribution of all preferential amounts, in proportion to their shareholding.

### (e) Equity Shares held by holding company

Particulars	No. of Shares held	(₹ in Lakhs)
Jayant Finvest Limited		
As at April 01, 2021	1,81,64,000	908.20
As at March 31, 2022	1,81,64,000	908.20

### NOTES ON CONSOLIDATED FINANCIAL STATEMENTS FOR THE YEAR ENDED MARCH 31, 2022 (contd..)

### (f) Disclosure of Shareholding of Promoters

Name of Promoter	March 31	, 2022	March 31, 2021		% change
	No. of Shares	% of total Shares	No. of Shares	% of total Shares	during the year
Jayant Finvest Limited .	1,81,64,000	60.547%	1,81,64,000	60.547%	
Enlite Chemical Industries Ltd .	2,20,000	0.733%	2,20,000	0.733%	
Aruna Jayraj Udeshi	2,95,392	0.985%	2,95,392	0.985%	
Mulraj Gokuldas Udeshi	1,13,448	0.378%	1,13,448	0.378%	
Hitesh Jayraj Udeshi	92,400	0.308%	92,400	0.308%	
Malti Mulraj Udeshi	80,000	0.267%	80,000	0.267%	
Mulraj Gokuldas Udeshi HUF	80,000	0.267%	80,000	0.267%	
Vithaldas Gokaldas Udeshi HUF	73,200	0.244%	73,200	0.244%	
Bharat M Udeshi	70,000	0.233%	70,000	0.233%	
Abhay Vithaldas Udeshi HUF	65,600	0.219%	65,600	0.219%	
Pushpa Vijaysinh Udeshi	64,000	0.213%	64,000	0.213%	
Dhruv V Udeshi	52,000	0.173%	52,000	0.173%	
Sudhir Vijaysinh Udeshi	52,000	0.173%	52,000	0.173%	
Hemant Vithaldas Udeshi HUF	51,000	0.170%	51,000	0.170%	
Jayraj Gokuldas Udeshi HUF	50,800	0.169%	50,800	0.169%	
Subhash Vithaldas Udeshi HUF	50,000	0.167%	50,000	0.167%	
Dhruti Subhash Udeshi	45,800	0.153%	45,800	0.153%	
Hemant Vithaldas Udeshi	45,200	0.151%	45,200	0.151%	
Sudhir Vijaysinh Udeshi HUF	44,000	0.147%	44,000	0.147%	
Lajwanti Hemant Udeshi	39,000	0.130%	39,000	0.130%	
Trupti Abhay Udeshi	35,400	0.118%	35,400	0.118%	
Subhash Vithaldas Udeshi	35,000	0.117%	35,000	0.117%	
Abhay Vithaldas Udeshi	25,700	0.086%	25,700	0.086%	
Vikram V Udeshi	24,800	0.083%	24,800	0.083%	
Neeta V Udeshi	20,000	0.067%	10,000	0.033%	0.034
Bijal V Udeshi	13,400	0.045%	13,400	0.045%	0100
Dhayvat Hemant Udeshi	7,600	0.025%	7,600	0.025%	
Varun Abhay Udeshi	7,600	0.025%	7,600	0.025%	
Yatin V Udeshi	4,000	0.013%	4,000	0.013%	
Aditi Subhash Udeshi	2,600	0.009%	2,600	0.009%	
Jyotika Abhay Udeshi	2,600	0.009%	2,600	0.009%	
Priyanka Subhash Udeshi	2,600	0.009%	2,600	0.009%	
Sandeep Sudhir Udeshi	1,400	0.005%	1,400	0.005%	
Khushboo Sandeep Udeshi	1,000	0.003%		0.000%	0.003
Sanjhali Potdar	450	0.002%	450	0.002%	0.00.

### Note 16: Other Equity

### Particulars

Capital Reserves (refer Note 16.1 below) Securities Premium Account (refer Note 16.2 below) General Reserve (refer Note 16.3 below)

### **Retained Earning**

Balance as at the beginning of the year Add: Net Profit/(Loss) for the current year Less: Final Dividend Balance at the end of the year

Reserve for Other Comprehensive Income Balance as at the beginning of the year Add/(Less): During the year Balance at the end of the year

(₹	in L	.akhs)
1	24	2024

(( III EGI(II))		
March 31, 2022	March 31, 2021	
629.25	629.25	
3,932.45	3,932.45	
3,153.67	3,153.67	
29,025.15	24,225.74	
8,858.15	4,799.42	
300.00	-	
37,583.30	29,025.15	
(172.81)	(893.19)	
11.03	720.39	
(161.77)	(172.81)	
45,136.90	36,567.71	

Note 16.1: Capital Reserve was partially created in FY 2009-10 for forfeiture of Share warrants and partially in FY 2011-12 on account of amalgamation of a Company.

Note 16.2: Amount received on issue of shares in excess of the par value has been classified as security premium account.

Note 16.3: General Reserve is created from time to time by way of transfer of profits from retained earnings for appropriation purpose. General Reserve is created by transfer of one component of equity to another and hence not an item of Other Comprehensive Income.

Note 17: Borrowings		(₹ in Lakhs)
Particulars	March 31, 2022	March 31, 2021
Non-Current		
Secured		
Term Loans		
From Banks (refer Note 17.1 below)	267.40	727.05
	267.40	727.05
Current		
Secured		
Working Capital Loans		
From Banks (refer Note 17.2 below)	13,986.62	14,377.43
Current Maturities on Long-Term Debt	440.50	1,140.16
	14,427.12	15,517.59

### Note 17.1: Terms of repayment of Long Term Secured Loans

March 31, 2022

Particulars	Nature of Security	Terms of repayment
Secured Term Loan from Bank	Loan is secured against mortgage of office premises.	Repayable in 48 monthly installment starting from 7th August, 2019. Last installment due in July 2024. Rate of interest 8.00% p.a. as at year end. Amount of Loan: ₹ 9.20 crores
Secured Term Loan from Bank	Primary Security - Current assets of the company including stock receivables and other current assets. Collateral Security - All movable and immovable fixed asset	Repayable in 18 monthly installment starting from 28th February, 2021. Last installment due in July 2022. Rate of interest 7.15% p.a. as at year end. Amount of Loan: ₹ 12.00 crores

March 31, 2021

Particulars	Nature of Security	Terms of repayment
Secured Term Loan from Bank	Loan is secured against mortgage of office premises.	Repayable in 48 monthly installment starting from 7th August, 2019. Last installment due in July 2024. Rate of interest 9.55% p.a. as at year end. Amount of Loan: ₹ 9.20 crores
Secured Term Loan	Loan is secured against mortgage of office premises.	Repayable in 60 monthly installment starting from
from Bank		7th July, 2017. Last installment due in July 2021. Rate of interest 9.60% p.a. as at year end.
		Amount of Loan: ₹ 18.00 crores
Secured Term Loan	Primary Security - Current assets of the company	Repayable in 18 monthly installment starting from
from Bank	including stock receivables and other current assets.	28th February, 2021. Last installment due in July 2022. Rate of interest 7.15% p.a. as at year end.
	Collateral Security - All movable and immovable	
	fixed asset	Amount of Loan: ₹ 12.00 crores

# NOTES ON CONSOLIDATED FINANCIAL STATEMENTS FOR THE YEAR ENDED MARCH 31, 2022 (contd..)

Note 17.2: Working capital loan are secured in consortium by joint deed of hypothecation, pari passu basis on raw material, work in process, finished goods, spares and receivables and personal guarantee of the directors. Further, collaterally secured by equitable mortgage of all present and future immovable properties comprising inter alia machinery, equipment, plant and spares.

### Note 18: Deferred Tax

### Particulars

### Deferred Tax Liability

"Difference of net block claimed as per Income Tax Act over net block as per the books of accounts"

### Deferred Tax Assets

Expenses allowable on actual payment basis Difference on account of Provision for Doubtful Debts Remeasurement benefit of the defined benefit plans through O

### Deferred Tax Liability (Net)

### Note 19: Trade Payables

### Particulars

Total Outstanding Dues of Micro Enterprises and Small Enterpris Total Outstanding Dues of Creditors other than Micro Enterprise

Particulars	Outstanding for following periods from due date of payment				Total
	< 1 Year	1-2 years	2-3 years	> 3 Years	
MSME	2,643.05	2.31	5.52	-	2,650.89
Others	6,357.44	5.57	-	3.11	6,366.12
Disputed dues - MSME	-	-	-	-	-
Disputed dues - Others	-	-	-	-	-
Total	9,000.49	7.89	5.52	3.11	9,017.01

### As on March 31, 2021

A3 011 March 31, 2021					
Particulars	Outstanding for following periods from due date of payment				Total
	< 1 Year	1-2 years	2-3 years	> 3 Years	
MSME	2,160.94	5.92	-	-	2,166.86
Others	3,922.46	48.39	45.73	26.65	4,043.23
Disputed dues - MSME	-	-	-	-	-
Disputed dues - Others	-	-	-	-	-
Total	6,083.40	54.32	45.73	26.65	6,210.09

### Note 20: Other Financial Liabilities

Particulars

Non - Current Security Deposit

### Current

Interest Accrued but not Due on Borrowings Unclaimed Dividend Forward Contract Payable Creditors for Capital Goods Other Payable

	(₹ in Lakhs)		
	March 31, 2022	March 31, 2021	
	3,095.47	3,112.72	
(a)	3,095.47	3,112.72	
	163.18	171.11	
	-	499.34	
DCI	48.39	38.50	
(b)	211.57	708.95	
Total (a-b)	2,883.90	2,403.77	

### (₹ in Lakhs)

	March 31, 2022	March 31, 2021
ises (refer Note 38)	2,650.89	2,166.86
ses and Small Enterprises	6,366.12	4,043.23
	9,017.01	6,210.09

### (₹ in Lakhs)

	(₹ in Lakhs)	
March 31, 2022	March 31, 2021	
14.35	14.32	
14.35	14.32	
27.80	38.97	
27.84	29.42	
68.37	-	
164.51	14.79	
481.73	476.08	
770.25	559.26	

Note 21: Other Current Liabilities		(₹ in Lakhs)
Particulars	March 31, 2022	March 31, 2021
Advances from Customers	286.46	181.67
Statutory Dues	228.50	149.75
	514.96	331.42

### Note 22: Current tax liabilities (net)

Particulars	March 31, 2022	March 31, 2021
Provision for Income Tax	160.47	340.19
	160.47	340.19

### Note 23: Provisions

Particulars	March 31, 2022	March 31, 2021
Non-Current		
Provision for Employee Benefits		
Gratuity	116.88	152.89
Compensated Absences	332.86	360.87
	449.75	513.77
Current		
Provision for Employee Benefits		
Bonus	174.85	158.78
Gratuity	46.30	104.55
Compensated Absences	93.02	55.69
	314.17	319.02

### Note 24: Revenue from Operations

Particulars	March 31, 2022	March 31, 2021
Sale of Products	2,54,178.35	1,61,300.87
Power Generation Income	312.86	239.73
Other Operating Income		
Export Benefits	2,650.12	649.74
Service Income	3.17	14.92
Gain/(Loss) on Foreign Exchange Fluctuation	1,789.91	1,680.06
	2,58,934.41	1,63,885.32

### Note 25: Other Income

Particulars	March 31, 2022	March 31, 2021
Interest Income		
Interest Income on Bank Deposit Carried at Amortised Cost	4.52	4.91
Interest Income on Security Deposit carried at Fair Value	-	0.05
Interest Income on Loan to employee carried at Fair Value	2.01	1.58
Interest Income on Others	8.73	31.53
Dividend Income		
Dividend received	0.25	0.25
Other Non-Operating Income		
Insurance Claim Received	10.79	47.09
Rent Received	36.01	35.84
Miscellaneous Income	45.99	14.91
Reversal of Provision	25.44	-

### NOTES ON CONSOLIDATED FINANCIAL STATEMENTS FOR THE YEAR ENDED MARCH 31, 2022 (contd..)

Particulars	March 31, 2022	March 31,
Other Gains and Losses		
Gain on Sale of Investments	1.86	
Gain on Sale of Fixed Assets	2.51	
	138.10	13
Note 26: Cost of Materials Consumed		
Particulars	March 31, 2022	March 31,
Raw Materials		
Inventory at the beginning of the year	9,820.55	5,17
Add: Purchases	1,75,478.55	1,12,17
	1,85,299.10	1,17,34
Less: Inventory at the end of the year	(12,278.29)	(9,82
Cost of Raw Materials consumed	1,73,020.81	1,07,52
Chemicals		
Inventory at the beginning of the year	427.87	36
Add: Purchases	12,110.00	6,22
	12,537.87	6,59
Less: Inventory at the end of the year	(848.97)	(42
Cost of Chemicals consumed	11,688.91	6,16
Primary Packing Materials		
Inventory at the beginning of the year	192.19	15
Add: Purchases	1,633.61	1,29
	1,825.80	1,45
Less: Inventory at the end of the year	(173.08)	(19
Cost of Primary Packing Material consumed	1,652.72	1,26
	1,86,362.44	1,14,95
Note 27: Changes in Inventories of Finished Goods, Work-in-Proces		
Particulars	March 31, 2022	March 31,
Opening Stock		_
Work in Process	787.30	56
Finished Goods	9,892.30	8,35
	10,679.60	8,92
Closing Stock		
Work in Process	605.15	78
Finished Goods	16,624.23	9,89
(Increase) / Decrease in Stock	17,229.38 (6,549.78)	10,67 (1,75
	(0,549.18)	(1,75
Note 28: Employee Benefits Expense		
Particulars	March 31, 2022	March 31,
Salaries and Incentives	4,238.04	3,63
Contributions to Provident Fund and Other Funds	394.40	36
Staff Welfare Expenses	105.77	10
	4,738.22	4,09

Note 29: Finance Costs		(₹ in Lakhs)
Particulars	March 31, 2022 N	1arch 31, 2021
Interest Expense		
Interest Expense on Borrowings	1,261.95	1,246.14
Interest Expense - Others	114.79	2.06
Interest on lease liability	31.29	27.71
Other Borrowing Cost		
Processing Fees	163.45	165.50
	1,571.48	1,441.42

### Note 30: Other Expenses

Particulars	March 31, 2022	March 31, 2021
Consumption of Stores and Spares	923.87	689.43
Consumption of Packing Materials	589.59	470.24
Power and Fuel	3,363.62	2,802.57
Rent, Rates and Taxes	155.89	112.15
Job Work Charges	2.62	3.62
Repairs & Maintenance		
Building	33.09	62.58
Machinery	735.42	601.32
Others	114.51	75.77
Insurance	198.75	164.36
Freight, Coolie and Cartage	12,932.13	6,656.28
Storage Charges	293.42	257.41
Brokerage on Sales	262.04	198.42
Brokerage on Purchases	106.87	82.56
Research and Development Expenses	148.86	104.56
Loss on Foreign Exchange Fluctuation	716.90	344.81
Corporate Social Responsibility Expenses (Refer Note 47)	64.81	101.95
Impairment Allowances for Doubtful Trade Receivable/Advance(net)	-	1,958.43
Other Operating Expenses	1,964.29	1,438.71
Auditors Remuneration		
Statutory Audit Fees	32.45	32.34
Other matters	9.65	7.00
	22,648.78	16,164.50

### NOTES ON CONSOLIDATED FINANCIAL STATEMENTS FOR THE YEAR ENDED MARCH 31, 2022 (contd..)

### Note 31: Fair Value Measurement

Financial instruments by category

Financial instruments by cate	egory					(₹ in Lakhs)
Particulars	March 31, 2022			March 31, 2021		
Particulars	FVTPL	FVOCI	Amortised cost	FVTPL	FVOCI	Amortised cost
Financial assets						
Investments						
- in Joint Venture	-	-	1,085.74	-	-	1,055.28
- in Equity Instruments #	11.15	-	-	11.15	-	-
- in Others	0.06	-	-	0.06	-	-
Trade Receivables	-	-	14,465.82	-	-	15,740.57
Cash & Cash Equivalents	-	-	1,870.37	-	-	646.10
Loans	17.43	-	-	14.01	-	-
Other Financial Assets	-	3.18	912.10	126.27	51.55	630.44
Total financial assets	28.64	3.18	18,334.02	151.49	51.55	18,072.39
Financial liabilities						
Borrowings	-	-	14,694.53	-	-	16,244.64
Trade Payables	-	1.20	9,015.81	-	(0.42)	6,210.52
Other financial liabilities	16.34	55.20	912.42	-	-	882.83
Total financial liabilities	16.34	56.41	24,622.76	-	(0.42)	23,337.98

Note: #Note: These are for operation purposes and the Company expects its refund on exit. The Company estimates that the fair value of these investments are not materially different as compared to its cost.

### (i) Fair value hierarchy

This section explains the judgements and estimates made in determining the fair values of the financial instruments that are measured at amortised cost and for which fair values are disclosed in the financial statements. To provide an indication about the reliability of the inputs used in determining fair value, the company has classified its financial instruments into the three levels prescribed under the accounting standard. An explanation of each level follows underneath the table.

					(R III Lakiis)
Assets and liabilities for which fair values are disclosed as at March 31, 2022	Carrying Amount	Level 1	Level 2	Level 3	Total
Financial assets					
Investments					
- in Joint Venture	1,085.74	-	-	-	1,085.74
- in Equity Instruments #	11.15	-	-	-	11.15
- in Others	-	-	-	0.06	0.06
Trade Receivables	14,465.82	-	-	-	14,465.82
Cash & Cash Equivalents	1,870.37	-	-	-	1,870.37
Loans	-	-	-	17.43	17.43
Other Financial Assets	912.10	3.18	-	-	915.28
Total financial assets	18,345.17	3.18	-	17.49	18,365.84
Financial liabilities					
Borrowings	14,694.53	-	-	-	14,694.53
Trade Payables	9,015.81	1.20	-	-	9,017.01
Other financial liabilities	912.42	71.54	-	-	983.97
Total financial liabilities	24,622.76	72.75	-	-	24,695.51

Note: #Note: These are for operation purposes and the Company expects its refund on exit. The Company estimates that the fair value of these investments are not materially different as compared to its cost.

(Finlakha)

### (₹ in Lakhs)

Note 31: Fair Value Measurement (Contd)					(₹ in Lakhs)
Assets and liabilities for which fair values are disclosed as at March 31, 2021	Carrying Amount	Level 1	Level 2	Level 3	Total
Financial assets					
Investments					
- in Joint Venture	1,055.28	-	-	-	1,055.28
- in Equity Instruments#	11.15	-	-	-	11.15
- in Others	-	-	-	0.06	0.06
Trade Receivables	15,740.57	-	-	-	15,740.57
Cash & Cash Equivalents	646.10	-	-	-	646.10
Loans	-	-	-	14.01	14.01
Other Financial Assets	630.44	-	-	177.83	808.26
Total financial assets	18,083.54	-	-	191.89	18,275.43
Financial liabilities					
Borrowings	16,244.64	-	-	-	16,244.64
Trade Payables	6,210.52	(0.42)	-	-	6,210.09
Other financial liabilities	882.83	-	-	-	882.83
Total financial liabilities	23,337.98	(0.42)	-	-	23,337.56

# These are for operation purposes and the Company expects its refund on exit. The Company estimates that the fair value of these investments are not materially different as compared to its cost.

The financial instruments are categorised into three levels based on the inputs used to arrive at fair value measurments as described below:

Level 1: Quoted prices (unadjusted) in active markets for identical assets or liabilites.

Level 2: Inputs other than the quoted prices included within Level 1 that are observable for the assets or liablity, either directly or indirectly; and

Level 3: Inputs based on unobservable market data.

### (ii) Valuation Methodology

All financial instruments are initially recognised and subsequently re-measured at fair value as described below: The fair value of investment in Government Securities is measured at quoted price.

The fair value of investment in Government Securities is measured at quoted price.

The fair value of Forward Foreign Exchange contracts is determined using forward exchange rates at the balance sheet date.

Commodity derivative contracts are valued using available information in markets and quotations from exchange.

The fair value of level 3 instruments is valued using inputs based on information about market participants assumptions and other data that are available.

The fair value of the remaining financial instruments is determined using discounted cash flow analysis.

All foreign currency denominated assets and liabilities are translated using exchange rate at reporting date.

## NOTES ON CONSOLIDATED FINANCIAL STATEMENTS FOR THE YEAR ENDED MARCH 31, 2022 (contd..)

### Note 32: Financial risk management

The Company's business activities expose it to a variety of financial risks, namely liquidity risk, market risks and credit risk. The Company has the overall responsibility for the establishment and oversight of the Company's risk management framework. The Company's risk management policies are established to identify and analyse the risks faced by the Company, to set appropriate risk limits and controls and to monitor risks and adherence to limits. Risk management policies and systems are reviewed regularly to reflect changes in market conditions and the Company's activities.

The Risk Management policy of the Company provides assurance that the Company's financial risk activities are governed by appropriate policies and procedures and that financial risks are identified, measured and managed in accordance with the Company's policies and risk objectives. The Finance department activities are designed to:

- protect the Company's financial results and position from financial risks;
- maintain market risks within acceptable parameters, while optimising returns; and
- protect the Company's financial investments, while maximising returns.

### Liquidity Risk

### Maturities of financial liabilities

The following table shows the maturity analysis of the Company's financial liabilities based on contractually agreed undiscounted cash flows as at the Balance sheet date:

				(₹ in Lakhs)
March 31, 2022	Less than 1 year	1-3 Years	3-5 Years	Total
Borrowings	14,427.12	267.40	-	14,694.53
Trade payables	9,017.01	-	-	9,017.01
Other liabilities	933.36	36.25	-	969.62

March 31, 2021	Less than 1 year	1-3 Years	3-5 Years	Total
Borrowings	15,517.59	669.87	57.18	16,244.64
Trade payables	6,210.09	-	-	6,210.09
Other liabilities	703.37	165.14	-	868.51

### A) Management of market risk

### A1 - Interest Risk

Company's borrowing is in the form of working capital loans which are linked to MCLR of the lending banks. Any change in the MCLR can have a positive or negative impact on the companies profit to the extent the benefit or cost is not absorbed in the selling price of the products.

### Interest Rate Sensitivity Analysis

A change of 1% in interest rates would have following Impac Particulars

1% increase would decrease the profit before tax by

1% decrease would Increase the profit before tax by

### A2 - Commodity Risk

The prices of agricultural commodities are subject to vide fluctuations due to unpredictable factors such as weather, government policies, change in global demand and farmers sowing pattern.

The castor seed crop is shallow in nature and much smaller crop in size, therefore there is an inherent risk associated with the vide fluctuation in castor seed prices, the main raw material of the company.

The company has in place Risk Management Policy which is reviewed from time to time to cap the potential losses arising from such risks.

ct on profit before tax		(₹ in Lakhs)
	March 31, 2022	March 31, 2021
	13.75	12.47
	(13.75)	(12.47)

### Note 32: Financial risk management (contd..)

### B) Management of credit risk

Credit risk is the risk of financial loss to the Company if a customer or counter-party fails to meet its contractual obligations. The group is exposed to credit risk from loans and deposits with banks and others, as well as credit exposure to customers.

### Trade receivable

Credit risks related to receivables resulting from the sale of inventory property is managed by screening the customer profile and also by sales to high credit rating counterparties therefore, substantially eliminating the Company's credit risk in this respect.

### Other financial assets

Credit risk from balances with banks and financial institutions is managed in accordance with the Company's policy. Investments of surplus funds are made only with approved counterparties and within credit limits assigned to each counterparties. Counterparty credit limits are reviewed on periodic basis, and updated the same as and when required as per the credit profile of the customer. The limits are set to minimise the concentration of risks and therefore mitigate financial loss through potential counterparty failure.

### C) Foreign Currency Risk management

The Company undertakes transactions denominated in foreign currencies; consequently, exposures to exchange rate fluctuations arise. Exchange rate exposures are managed within approved policy parameters utilising forward foreign exchange contracts.

The carrying amounts of the Company's foreign currency dominated monetary assets and monetary liabilities at the end of the reporting period are as follows:

Particulars	Liabilities (For	eign Currency)	Assets (Forei	gn Currency)
Particulars	March 31, 2022 March 31, 2021		March 31, 2022	March 31, 2021
In US Dollars (USD)	48,82,202	2,59,420	1,56,48,382	1,92,92,504
In Euro (EUR)	-	-	17,393	2,31,404

Particulars	Liabilities (	₹ in Lakhs)	Assets (₹	in Lakhs)
Particulars	March 31, 2022 March 31, 2021		March 31, 2022	March 31, 2021
In US Dollars (USD)	3,697.97	191.28	11,860.30	14,104.62
In Euro (EUR)	-	-	14.65	197.63

Foreign Currency Sensitivity Analysis

The Company is mainly exposed to the currency : USD, EUR.

The following table details the Company's sensitivity to a 5% increase and decrease in the INR against the relevant foreign currencies. 5% is the sensitivity rate used when reporting foreign currency risk internally to key managerial personnel and represents management's assessment of the reasonably possible change in foreign exchange rates. This is mainly attributable to the exposure outstanding on receivables and payables in the Company at the end of the reporting period. The sensitivity analysis includes only outstanding foreign currency denominated monetary items and adjusts their translation at the period end for a 5% change in foreign currency rate. A positive number below indicates an increase in the profit or equity where the INR strengthens 5% against the relevant currency. For a 5% weakening of the INR against the relevant currency, there would be a comparable impact on the profit or equity, and the balances below would be negative.

Impact on profit or loss and total equity	(₹ in Lakhs)
Particulars	Foreign Currency Impact
Particulars	March 31, 2022 March 31, 2021
Increase in exchange rate by 5%	408.85 705.55
Decrease in exchange rate by 5%	(408.85) (705.55)

The Company, in accordance with its risk management policies and procedures, enters into foreign currency forward contracts to manage its exposure in foreign exchange rate variations. The counter party is generally a bank. These contracts are for a period between one day and four years. The above sensitivity does not include the impact of foreign currency forward contracts which largely mitigate the risk.

## NOTES ON CONSOLIDATED FINANCIAL STATEMENTS FOR THE YEAR ENDED MARCH 31, 2022 (contd..)

### Note 32: Financial risk management (contd..)

### Derivative Instruments:

The Company uses foreign currency forward contracts to hedge its risks associated with foreign currency fluctuations relating to accounts receivable, accounts payable and future sales order. The use of foreign currency forward contracts is governed by the Company's strategy approved by the Board of Directors, which provide principles on the use of such forward contracts consistent with the Company's Risk Management Policy. The Company does not use forward contracts for speculative purposes.

The following forward exchange contracts are outstanding as at balance sheet date :

	Payable			Receivable/Future Sales Order		
Particulars	No. of Contracts	Amount in (₹ in Lakhs)	Foreign Currency (USD) in million	No. of Contracts	Amount in (₹ in Lakhs)	Foreign Currency (USD) in million
March 31, 2022	-	-	-	242	43,803.29	57.12
March 31, 2021	-	-	-	251	42,059.48	56.04

The line item in the Balance Sheet that includes the above hedging instruments are "Other financial assets and other financial liabilities".

### D) Capital Management

The Company considers that capital includes net debt and equity attributable to the equity holders.

The primary objective of the Company's capital management is to ensure that it maintains a strong credit rating and healthy credit ratios in order to support its business and maximise shareholders value.

The Company manages its capital structure and makes adjustments to it, in light of changes in economic conditions. To maintain or adjust the capital structure, the Company may adjust the dividend payment to shareholders, return capital to shareholders or issue new shares.

No changes were made in the objectives, policies or processes for managing capital during the years ended March 31, 2022 and March 31, 2021.

The Company monitors capital using a gearing ratio which is total capital divided by Net debt. The Company includes within Net debt, interest bearing loans and borrowings, trade and other payables, less cash and cash equivalents excluding discontinued operations.

### The gearing ratios were as follows:

Particulars
Gross Debts
Cash and Marketable Securities
Net Debt (net off cash and bank balances) (A)
Total Equity (As per Balance sheet) (B)
Net debt to equity ratio (A/B)

### Note 33: Outstanding Forward Contracts

Forward Contracts of ₹ in Lakhs 43,803.29/- (USD 57.12 Million) (PY ₹ in Lakhs 42,059.48/- (USD 56.04 Million)) are outstanding as on March 31, 2022.

(₹ in Lakhs)		
March 31, 2022	March 31, 2021	
14,694.53	16,244.64	
1,870.37	646.10	
12,824.16	15,598.54	
46,636.90	38,067.71	
0.32	0.43	

Note 34: Contingent Liabilities		(₹ in Lakhs)
Particulars	March 31, 2022	March 31, 2021
Claims not acknowledged by the company		
Service Tax	103.47	103.47
Income Tax	510.04	192.95
Gujarat Value Added Tax Act, 2003	167.84	167.84
Counter Guarantee given to banks		
Bank Guarantee issued to MGVCL	225.28	210.00
Bank Guarantee issued to UGVCL	152.09	152.09
Bank Guarantee issued to Supplier	16.90	55.00
Guarantees given on behalf of Subsidiary (refer Note 34.1 below)	41,900.00	39,400.00
Other Money for which the Company is Contingently Liable		
Liability in respect of Bills Discounted with Banks	5,932.41	1,663.28

Note 34.1: The borrowings of the subsidiary company are primarily secured against the fixed assets of the subsidiary in case of term loan and current assets in case of working capital loans. The company being the holding company has provided corporate guarantee over and above the security provided by the subsidiary.

Note 35: Dividend		(₹ in Lakhs)
Particulars	March 31, 2022	March 31, 2021
Dividend on equity shares paid during the year		
Final dividend for the FY 2020-21 [₹1 (Previous year ₹ NIL) per equity share of ₹5 each]	300.00	-
Proposed Dividend (events after the reporting period):		
The Board of Directors have recommended dividend of ₹3 per fully paid up equity share of ₹5 each for the financial year 2021-22.	900.00	300.00

Note 36: Expenditure on Research and Development		(₹ in Lakhs)
Particulars	March 31, 2022	March 31, 2021
Revenue Expenditure	402.63	311.79
Capital Expenditure other than Building	4.45	-
	407.08	311.79

### Note 37: Capital Commitment

Estimated amount of contracts remaining to be executed on capital account amounted to ₹in Lakhs 629.63/- (P.Y. ₹ in Lakhs 97.53/-), advance paid of ₹ in Lakhs 59.84/- (P.Y. ₹ in Lakhs 94.93/-).

Note 38: Disclosure under the Micro, Small and Medium Enterprises Development Act (MSMED), 2006		(₹ in Lakhs)
Particulars	March 31, 2022	March 31, 2021
(i) Principal amount and the interest due thereon remaining unpaid to each supplier at the end of each accounting year (but within due date as per the MSMED Act)		
Principal amount due to micro and small enterprise	2,642.81	2,159.03
Interest due on above	8.08	7.84
(ii) Interest paid by the Company in terms of Section 16 of the Micro, Small and Medium Enterprises Development Act 2006, along-with the amount of the payment made to the supplier beyond the appointed day during the period	-	16.71
(iii) Interest due and payable for the period of delay in making payment (which have been paid but beyond the appointed day during the period) but without adding interest specified under the Micro, Small and Medium Enterprises Act, 2006	0.24	0.40
(iv) The amount of interest accrued and remaining unpaid at the end of each accounting year	8.08	7.44
(v) Interest remaining due and payable even in the succeeding years, until such date when the interest dues as above are actually paid to the small enterprises	2.31	2.31

Dues to Micro and Small Enterprises have been determined to the extent such parties have been identified on the basis of information collected by the Management. This has been relied upon by the auditors.

### NOTES ON CONSOLIDATED FINANCIAL STATEMENTS FOR THE YEAR ENDED MARCH 31, 2022 (contd..)

Particulars	March 31, 2022	March 31, 2021
Weighted Average Number of Shares for Earning Per Share computation		
For Basic Earning Per Share of ₹5/- each	3,00,00,000	3,00,00,000
For Diluted Earning Per Share of ₹5/- each	3,00,00,000	3,00,00,000
Net Profit/(Loss) Available for Equity Shareholders ₹ in Lakhs	8,858.15	4,799.4
Earning Per Share (Weighted Average)		
Basic Earnings Per Share ₹	29.53	16.0
Diluted Earnings Per Share ₹	29.53	16.0

### Note 40: Employee Benefit Obligation

The Company has recognised, in the Statement of Profit and Loss the following amount as contribution made under defined contribution plans.

		(₹ in Lakhs)
Particulars	March 31, 2022	March 31, 2021
Provident Fund	256.77	226.80

### Gratuity:

The Company operates a gratuity plan covering qualifying employees. The benefit payable is the greater of the amount calculated as per the Payment of Gratuity Act or the Company scheme applicable to the employee. The benefit vests upon completion of the five years of continuous service and once vested is payable to employee on retirement or on termination of employment. The Company makes annual contribution to the gratuity scheme administered by the Life Insurance Corporation of India through its Gratuity Trust Fund.

Reconciliation of opening and closing balances of Present Value Obligation Particulars

Present Value Obligation at beginning of the period
Interest Cost
Current Service Cost
Past Service Cost
Benefits Paid
Actuarial (Gain)/Loss
Present Value Obligation at the end of the year

### Reconciliation of opening and closing balances of fair value of Plan Assets

### Particulars

Fair Value of Plan Assets at beginning of year Return on Plan Assets Interest Income **Employer** Contribution **Benefits** Paid Fair Value of Plan Assets at year end

March 31, 2022	March 31, 2021
1,363.12	1,282.62
80.46	75.40
104.55	101.89
-	-
(37.65)	(70.12)
(12.66)	(26.68)
1,497.82	1,363.12

March 31, 2022	March 31, 2021
1,069.69	948.45
12.70	3.94
111.62	85.99
142.29	101.42
(37.65)	(70.12)
1,298.65	1,069.69

### Note 40: Employee Benefit Obligation (contd..)

Reconciliation of Net Defined Benefit Liability (₹ in		(₹ in Lakhs)
Particulars	March 31, 2022	March 31, 2021
Net Opening provision in books of accounts	257.45	334.17
Adjustment to the fund	-	-
Employer Benefit Expenses	117.78	120.26
Amounts recognized in Other Comprehensive Income	(69.75)	(59.58)
	305.48	394.85
Benefits paid by company	-	(35.98)
Contributions to plan assets	(142.29)	(101.42)
Net asset / (liability) recognised in Balance Sheet	163.18	257.45

### Expenses recognised during the year

Particulars	March 31, 2022	March 31, 2021
Current Service Cost	104.55	101.89
Interest Cost	13.23	18.36
Expenses recognised in the statement of Profit and Loss	117.78	120.26

### Amounts to be recognised in Balance Sheet

Particulars	March 31, 2022	March 31, 2021
Present Value Obligation at the end of the year	1,497.82	1,363.12
Return on Plan Assets	1,298.65	1,069.69
Net Asset/(Liability) recognised in the balance sheet	(199.17)	(293.43)

### Other Comprehensive Income (OCI)

Particulars	March 31, 2022	March 31, 2021
Actuarial (Gain)/Loss recognised for the year	(32.24)	(6.54)
Return on plan assets excluding net interest	(44.39)	(28.96)
Due to Change in Financial Assumptions	-	1.77
Due to Experience Adjustments	19.59	(21.90)
Return on Plan Assets	(12.70)	(3.94)
Total actuarial (Gain)/Loss recognised in OCI	(69.75)	(59.58)

### Assumptions and definitions:

Particulars	March 31, 202	2 March 31, 2021
Discounting rate	6.95%	6.45%
Rate of increase in compensation level	7.00%	7.00%
	3.00% p.a at	3.00% p.a at
	younger ages	younger ages
Withdrawal rate	reducing to	reducing to
	1.00% p.a% a	1.00% p.a% at
	older ages	older ages

The estimates of rate of escalation in salary considered in actuarial valuation, take into account inflation, seniority, promotion and other relevant factors including supply and demand in the employment market. The above information is certified by the actuary.

The Expected Rate of Return on Plan Assets is determined considering several applicable factors, mainly the composition of Plan Assets held, assessed risks, historical results of return on Plan Assets and the Company's policy for Plan Assets Management.

### Note 40: Employee Benefit Obligation (contd..)

### Sensitivity Analysis

Significant Actuarial Assumptions for the determination of the defined benefit obligation are discount trade, expected salary increase and employee turnover. The sensitivity analysis below, have been determined based on reasonably possible changes of the assumptions occurring at end of the reporting period, while holding all other assumptions constant. The result of Sensitivity analysis is given below:

### NOTES ON CONSOLIDATED FINANCIAL STATEMENTS FOR THE YEAR ENDED MARCH 31, 2022 (contd..)

Particulars	March 3	31, 2022	March 3	1, 2021
Particulars	Increase	Decrease	Increase	Decrease
Change in discounting rate (delta effect of +/- 1%)"	1,393.50	1,618.65	1,242.44	1,506.02
Change in rate of salary increase (delta effect of +/- 1%)"	1,617.18	1,393.01	1,503.40	1,242.35
Withdrawal rate (W.R.) Sensitivity (delta effect of +/- 10%)"	1,497.61	1,498.03	1,362.23	1,363.76

### Note 41: Joint Venture Disclosure

The Joint Ventures details as on March 31, 2022 and its proportionate share in the Assets, Liabilities, Income and Expenditure with respect to its interest in this jointly controlled entity is:

Particulars	Country of Incorporation	Percentage of Holding	March 31, 2022	March 31, 2021
Vithal Castor Polyols Private Limited	India	50%		
Share of Company in Joint Venture				
Income (including OCI and taxes)			2,207.29	1,184.98
Expenditure			2,176.84	1,146.90
Assets			2,292.03	2,184.96
Liabilities			405.72	329.11
Contingent Liabilities			272.70	235.08
Capital Commitments			4.11	15.42

### Note 42: Related Party Disclosures

(As identified by the Management)

Netacca party disclosures as required by indian Accounting Stall

I. Related Parties and Nature of their Relationship

i. Ultimate Holding Entity Udeshi Trust

ii. Holding Company Jayant Finvest Limited

### iii. Joint Venture

Vithal Castor Polyols Private Limited

 iv. Entities Associated with Subsidiary Company Arkema Asie SAS Arkema France Casda Biomaterials Co. Limited

162

### (₹ in Lakhs)

### (₹ in Lakhs)

Related party disclosures as required by Indian Accounting Standard 24, "Related Parties Disclosures".

Principal Place of	Percentage of	Shareholding
Business	March 31, 2022	March 31, 2021
India	50%	50%

Note 42: Related Party Disclosures (contd..)

- v. Entities Controlled by Directors and Relatives Enlite Chemical Industries Limited Gokulmani Agricom Limited Kalyan Foundation Akhandanand Engineering & Trading Company
- vi. Key Management Personnel

ector (in Subsidiary)
osidiary)
tor (in Subsidiary)
Officer
etary
etary (in Subsidiary)

### vii. Relative of Key Management Personnel

Mr. Sudhir V. Udeshi Mr. Dhayvat H. Udeshi

### II Details of transactions with related parties referred to in items above

Particulars	Holding Company	Associated with Subsidiary Company	Joint Venturer	Controlled by Directors & Relatives	Key Management Personnel	Others/ Relatives
Sale of Goods						
Arkema France	-	39,875.30	-	-	-	-
	(-)	(25,395.41)	(-)	(-)	(-)	(-)
Vithal Castor Polyols Private	-	-	1,982.33	-	-	-
Limited	(-)	(-)	(634.17)	(-)	(-)	(-)
Casda Biomaterials Co.	-	19,815.15	-	-	-	-
Limited	(-)	(10,911.93)	(-)	(-)	(-)	(-)
Purchase of Goods						
Vithal Castor Polyols Private	-	-	2,879.13	-	-	-
Limited	(-)	(-)	(1,120.16)	(-)	(-)	(-)
Arkema France	-	1,030.08	-	-	-	-
	(-)	(-)	(-)	(-)	(-)	(-)
Storage Charges Paid						
Gokulmani Agricom Limited	-	-	-	24.00	-	-
5	(-)	(-)	(-)	(24.00)	(-)	(-)
Administrative Expenses received:						
Vithal Castor Polyols Private	-	-	36.00	-	-	-
Limited	(-)	(-)	(36.00)	(-)	(-)	(-)
Reimbursement of						
Expenses Received:						
Vithal Castor Polyols Private	-	-	2.34	-	-	-
Limited	(-)	(-)	(2.08)	(-)	(-)	(-)
Reimbursement of Expenses Paid:						
Jayant Finvest Ltd.	0.03		_			
Jayani Filivesi Liu.	(0.03)	(-)	(-)	(-)	(-)	(-)
Dividend Paid	(0.07)	(7)		(-)	(7)	(7)
Jayant Finvest Ltd.	181.64	_	_	_		_
Jayani FIIIVest Ltu.	(-)	(-)	(-)	(-)	(-)	(-)

# NOTES ON CONSOLIDATED FINANCIAL STATEMENTS FOR THE YEAR ENDED MARCH 31, 2022 (contd..)

Note 42: Related Party Disclosures (contd..)

II. Details of transactions with		Associated			Kerr	(₹ in Lakh
Particulars	Holding Company	with Subsidiary Company	Joint Venturer	Controlled by Directors & Relatives	Key Management Personnel	Others/ Relatives
Remuneration						
Managing Director	-	-	-	-	86.70	-
	(-)	(-)	(-)	(-)	(62.09)	(-)
Whole-time Director	-	-	-	-	516.56	-
	(-)	(-)	(-)	(-)	(456.43)	(-)
Key Management Personnel	-	-	-	-	147.98	-
(other than directors)	(-)	(-)	(-)	(-)	(115.67)	(-)
Relative of Key Management	-	-	-	-	-	140.02
Personnel	(-)	(-)	(-)	(-)	(-)	(96.28)
Rent paid						
Udeshi Trust	-	-	-	158.60	-	-
	(-)	(-)	(-)	(150.20)	(-)	(-)
Akhandanand Engineering &	-	-	-	63.36	-	-
Trading Company	(-)	(-)	(-)	(63.36)	(-)	(-)
CSR Expenses	()			(		
Kalyan Foundation	-	_	_	3.00	-	-
alyan oundation	(-)	(-)	(-)	(-)	(-)	(-)
Balance Outstanding at the year end						
) Trade Receivable						
Vithal Castor Polyols	-	-	7.08	-	-	-
Private Limited	(-)	(-)	(-)	(-)	(-)	(-)
Casda Biomaterials Co.	-	2,952.41	-	-	-	-
Limited	(-)	(1,802.60)	(-)	(-)	(-)	(-)
i) Trade Payable						
Udeshi Trust	-	_	_	2.56	_	-
odesin nase	(-)	(-)	(-)	(10.06)	(-)	(-)
Akhandanand	-	-	-	2.14	-	-
Engineering & Trading Company	(-)	(-)	(-)	(4.57)	(-)	(-)
Vithal Castor Polyols	-	-	79.33	-	-	-
Private Limited	(-)	(-)	(144.30)	(-)	(-)	(-)
Gokulmani Agricom	-	-	-	1.86	-	-
Limited	(-)	(-)	(-)	(1.64)	(-)	(-)
Arkema France	-	40.49	-	-	-	-
, alterna France	(-)	(-)	(-)	(-)	(-)	(-)
ii) Deposit						\ /
Vithal Castor Polyols	-	_	487.59	-	_	-
Private Limited	(-)	(-)	(300.24)	(-)	(-)	(-)
Akhandanand	(-)		(300.24)	22.00		()
Engineering & Trading	(-)	(-)	(-)	(70.00)	(-)	(-)
	()	(7)		(10.00)		(-)

Note: Figures in the bracket are in respect of the previous year.

### Terms and conditions of transactions with related parties

- a) The sale and purchase from related parties are made on terms equivalent to those that prevail in arm's length transactions. by related parties. This assessment is undertaken each financial year through examining the financial position of the related party and the market in which the related party operates.
- b) The company has entered into job work agreement with the subsidiary company for crushing of castor seed on the terms equivalent at the arms length price.

Outstanding balances at the year end are unsecured and interest free and settlement occurs in cash and cash equivalents. For the year ended March 31, 2022 the company has not recorded any impairment of receivables relating to amounts owed

Note 42: Related Party Disclosures (contd..)

Compensation of Key Management Personnel		(₹ in Lakhs)
Particulars	March 31, 2022	March 31, 2021
Short - term employee benefit	751.25	634.18
Post employment gratuity and medical benefits	-	-
Other long term benefits	-	-
Termination benefits	-	-
Share based payment transaction	-	-
	751.25	634.18

### Note 43: Segment Information

The business segment has been considered as the primary segment. The Company is organized into three business segments namely Castor Oil, Derivatives and Power Generation. These business segments have been identified considering the customers, the differing Risks and Returns and the Internal Financial Reporting System. Segment revenue, results, assets and liabilities have been accounted for on the basis of their relationship to the operating activities of the segment and the amounts allocated on a reasonable basis. The accounting principles consistently used in the preparation of the financial statements are also consistently applied to record income and expenditure in individual segments. These are as set out in the significant accounting policies. Income and direct expenses in relation to segments are categorized based on items that are individually identifiable to that segment, while the remainders of the costs are categorized in relation to the associated turnover of the segment.

Certain expenses such as depreciation, which form a significant component of total expenses, are not specifically allocable to specific segments as the underlying services are used interchangeably. The Company believes that it is not practical to provide segment disclosures relating to those costs and expenses, and accordingly these expenses are separately disclosed as "unallocated" and directly charged against total income. Fixed assets used in the Company's business or liabilities contracted have been identified to the reportable segments.

Note 43: Segment Information (contd)           March 31, 2022           Particulars         March 31, 2021           Particulars         Castor Oil         Derivatives Power Generation         Unallocable         Total           REVENUE         March 31, 2021         March 31, 2022           REVENUE         Note Sales/Income from Operation         15,336,337         24,293,30         312,87         40,042,54         Reverticion         March 31, 2021           REVENUE         Narch 31, 2021         Castor Oil         March 31, 2021           REVENUE         Note relation         1,35,753.96         83,137.91         312,87         - 2,18,891.87         90,057,67         33,07.3         - 1           Export         1,51,190.33         1,07,431.21         312,87         - 2,558,934.41         98,438.81         65,206.79         239,73         - 1           Coall         Ester Oil         Derivatives Power Generation         Unallocable         701           Lotal         1,07,4	NOTES ON CONSOLIDATED FINANCIAL STATEM	ATED FIN	ANCIAL	<b>STATEMENT</b>	S FOR TH	E YEAR E	ENDED N	<b>1ARCH 3</b>	IENTS FOR THE YEAR ENDED MARCH 31, 2022 (contd)	cd)	
Andrich 31, 202         March 31, 202         March 31, 2021         March 31, 2021           castor Oil         Derivatives         Power Generation         Unallocable         Unallocable           e from Operation         15,436.37         24,293.30         312.87         40,042.54         8,381.13         11,522.24         239.73           1,5,153.96         83,137.91         312.87         40,042.54         8,381.13         11,522.24         239.73         -           1,5,153.96         83,137.91         312.87         2,18,891.87         90,057.67         53,684.55         -         -           1,5,1,190.33         1,07,431.21         312.87         2,58,934.41         98,438.81         65,206.79         239.73         -         -           Sociate Expenses         3,334.22         10,459.08         159.94         0.25         13,953.49         3,495.87         4,872.88         90.71         -           Sociate Expenses         3,334.22         10,459.08         159.53.49         3,495.87         4,872.88         90.71         -           Sociate Expenses         3,334.22         10,459.08         15,953.49         3,495.87         4,872.88         90.71         -           Sociate Expenses         3,335.81 <t< td=""><td>Note 43: Segment Information (cor</td><td>ntd)</td><td></td><td></td><td></td><td></td><td></td><td></td><td></td><td></td><td>(₹ in Lakhs)</td></t<>	Note 43: Segment Information (cor	ntd)									(₹ in Lakhs)
Castor Oil         Derivatives         Nower Generation         Unallocable         Total         Castor Oil         Derivatives         Power Generation         Unallocable           e from Operation         15,436.37         24,293.30         312.87         40,042.54         8,381.13         11,522.24         239.73         -           1,55,753.96         83,137.91         312.87         2,18,891.87         90,057.67         53,684.55         -         -         -           1,55,753.96         83,137.91         312.87         312.87         90,057.67         53,684.55         -         -         -         -           1,55,153.96         83,137.91         312.87         312.87         90,057.67         53,684.55         239.73         -         -           0.05         1,55,190.33         1,07,431.21         312.87         90,057.67         53,684.55         239.73         -         -           0.05         1,51,190.33         1,07,431.21         312.87         90,057.67         53,684.55         239.73         -         -           0.014         1,51,190.33         1,07,431.21         312.87         96,435.89         90,71         -         -           0.14         1,51.48         0,253.49	Darkining.			March 31, 2022					March 31, 2021		
e from Operation         15,436.37         24,293.30         312.87         -         2,18,891.87         9,0057.67         53,684.55         -         -         -         -         -         -         -         2,18,891.87         90,057.67         53,684.55         -         -         -         -         -         -         -         -         2,18,891.87         90,057.67         53,684.55         -         -         -         -         -         -         -         -         -         -         -         -         -         -         -         2,18,891.87         90,057.67         53,684.55         -         -         -         -         -         -         -         2,18,891.87         90,057.67         53,684.55         -		Castor Oil	Derivatives	Power Generation	Unallocable	Total	Castor Oil	Derivatives	Power Generation	Unallocable	Total
15,436.37       24,293.30       312.87       -       40,042.54       8,381.13       11,522.24       239.73       -         1,35,753.96       83,137.91       -       2,18,891.87       90,057.67       53,684.55       -       -       -         1,35,753.96       83,137.91       -       2,18,891.87       90,057.67       53,684.55       -       -       -         1,35,73.96       83,137.91       312.87       90,057.67       53,684.55       - <t< td=""><td>REVENUE Nat Salas/Income from Operation</td><td></td><td></td><td></td><td></td><td></td><td></td><td></td><td></td><td></td><td></td></t<>	REVENUE Nat Salas/Income from Operation										
1,35,753.96         83,137.91         -         2,18,891.87         90,057.67         53,684.55         -         2,58,934.41         98,438.81         65,206.79         239.73         -	Local			312.87	I	40,042.54	8,381.13	11,522.24			20,143.11
1,51,190.33       1,07,431.21       312.87       2,58,934.41       98,438.81       65,206.79       239.73       -         onate Expenses       3,334.22       10,459.08       159.94       0.25       13,953.49       3,495.87       4,872.88       90.71       -         onate Expenses       3,334.22       10,459.08       159.94       0.25       13,953.49       3,495.87       4,872.88       90.71       -         and Expenses       1,571.48       1,571.48       1,571.48       -	Export	1,35,753.96		'	1	2,18,891.87	90,057.67	53,684.55	1	1	1,43,742.22
orate Expenses         3,334.22         10,459.08         159.94         0.25         13,953.49         3,495.87         4,872.88         90.71           Orate Expenses         3,334.22         10,459.08         159.94         0.25         13,953.49         3,495.87         4,872.88         90.71           After Lax         -	Total Revenue	1,51,190.33	1,07,431.21	312.87	1	2,58,934.41	98,438.81	65,206.79	239.73	1	1,63,885.32
3,334.22         10,459.08         159.94         0.25         13,953.49         3,495.87         4,872.88         90.71           Orate Expenses         13,953.49         3,495.87         4,872.88         90.71           Interval         13,953.49         3,495.87         4,872.88         90.71           Interval         13,953.49         13,953.49         1,571.48         1,571.48         1,571.48           Interval         15,25         1,571.48         1,522.5         2,726.39         1,522.6	RESULT										
Denses	Segment Result	3,334.22		159.94			3,495.87	4,872.88		I	8,459.46
	Unallocated Corporate Expenses					I					ı
	Operating Profit					13,953.49					8,459.46
C7 6	Finance Cost					1,571.48					1,441.42
2 <sup>7</sup> 6	Interest Income					15.25					38.08
6	Income Tax					2,726.39					810.59
	Deferred Tax					462.58					1,019.56
	Net Profit/(Loss) after tax					9,208.29					5,225.97

			March 31, 2022					March 31, 2021		
ral ticutal s	Castor Oil	Castor Oil Derivatives Power Gen	<b>Power Generation</b>	eration Unallocable	Total	Castor Oil	Castor Oil Derivatives	Power Generation Unallocable	Unallocable	Total
OTHER INFORMATION										
Segment Assets	32,314.95	42,822.55	604.31	2,747.90	78,489.71	26,010.63	37,763.92	672.88	2,822.99	67,270.43
Total Assets	32,314.95	42,822.55	604.31	2,747.90	78,489.71	26,010.63	37,763.92	672.88	2,822.99	67,270.43
Segment Liabilities	19,607.11	8,915.60		3,330.11	31,852.82	16,788.91	9,138.51		3,275.30	29,202.72
Total Liabilities	19,607.11	8,915.60	•	3,330.11	31,852.82	16,788.91	9,138.51	1	3,275.30	29,202.72
Capital Expenditure	584.26	1,838.21		'	2,422.47	62.66	458.56		'	521.22
Total Capital Expenditure	584.26	1,838.21	I	1	2,422.47	62.66	458.56	1	I	521.22
Depreciation	507.02	789.50	68.57	1	1,365.09	496.21	783.96	68.57	'	1,348.74
Total Depreciation	507.02	789.50	68.57	I	1,365.09	496.21	783.96	68.57	I	1,348.74

Leadership through Innovation

### Note 44: Foreign Currency Exposure

			March 31, 20	)22		March 31, 202	1
Particulars	Foreign Currency	Exchange Rate	Amount in Foreign Currency	(₹ in Lakhs)	Exchange Rate	Amount in Foreign Currency	(₹ in Lakhs)
I. Assets							
Receivables (trade & other)	USD	75.79	1,56,48,382	11,860.30	73.11	1,92,92,503	14,104.62
	EUR	84.22	17,393	14.65	85.41	2,31,404	197.63
Total Receivables (A)	USD	75.79	1,56,48,382	11,860.30	73.11	1,92,92,503	14,104.62
	EUR	84.22	17,393	14.65	85.41	2,31,404	197.63
Hedges by derivative contracts (B)	USD	75.79	1,56,43,829	11,856.85	73.11	1,92,69,807	14,088.16
	EUR	-	-	-	-	-	-
Unhedged receivables (C=A-B)	USD	75.77	4,553	3.45	72.53	22,696	16.46
	EUR	84.22	17,393	14.65	85.41	2,31,404	197.63
II. Liabilities							
Payables (trade & other)	USD	75.74	48,82,202	3,697.97	73.73	2,59,420	191.28
	EUR	-	-	-	-	-	-
Total Payables (D)	USD	75.74	48,82,202	3,697.97	73.73	2,59,420	191.28
	EUR	-	-	-	-	-	-
Hedges by derivative contracts (E)	-	-	-	-	-	-	-
Unhedged Payables (F=D-E)	USD	75.74	48,82,202	3,697.97	73.73	2,59,420	191.28
	EUR	-	-	-	-	-	-
III. Contingent Liabilities and Commitments							
Contingent Liabilities		-	-	-	-	-	-
Commitments		-	-	-	-	-	-
Total (G)		-	-	-		-	-
Hedges by derivative contracts (H)		-	-	-	-	-	-
Unhedged Payables (I=G-H)		-	-	-	-	-	-
Total unhedged FC	USD	75.74	48,86,755	3,701.42	73.64	2,82,116	207.74
Exposures (J=C+F+I)	EUR	84.22	17,393	14.65	85.41	2,31,404	197.63

Note 45: Disclosure as per Regulation 53(F) of SEBI (Listing Obligation and Disclosure Requirements) Regulations There was no loans and advances in the nature of loans given to subsidiaries, associates and firms or companies in which directors are interested.

### Note 46: Disclosure as per Section 186 of the Companies Act, 2013

(i) There was no loans and advances in the nature of loans given to subsidiaries, associates and firms or companies in which directors are interested.

(ii) The guarantees issued by the Company in accordance with Section 186 of the Companies Act, 2013 read with rules issued thereunder is given in the below table:

			(₹ in Lakhs)
Name of the party	Relationship	March 31, 2022	March 31, 2021
Ihsedu Agrochem Private Limited	Subsidiary	41,900.00	39,400.00
	Company		

### NOTES ON CONSOLIDATED FINANCIAL STATEMENTS FOR THE YEAR ENDED MARCH 31, 2022 (contd..)

Note 47	: Corporate Social Responsibility Expenses	(₹ in Lakhs)	
Particul	ars	March 31, 2022	March 31, 2021
a) Gross	amount required to be spent by the Company during the year	65.23	75.51
b) Amou	unt of expenditure incurred on:		
Sr. No.	Particulars Paid	March 31, 2022	March 31, 2021
(i)	Construction/acquisition of asset	-	-
(ii)	On purpose other than (i) above		
	Community Assistance	9.50	-
	Health Care	21.00	-
	Rural Development & Promoting Education	41.49	101.95
c)	Shortfall)/Excess at the end of year:	(6.76)	(26.44)
d)	Total previous year shortfall	NA	NA
e)	Reason for shortfall	NA	NA
F)	Nature of CSR activities	Rural Developme	ent & Promoting
		Education, Comm	
		and Hea	lth Care
g)	Details of related party transactions in relation to CSR (refer Note No. 42)	3.00	-

### Note 48: Subscription to Share Warrant

During the year 2014-15, pursuant to Joint Venture Agreement, the company has subscribed to 36,000,000 share warrants of ₹5 each issued by Vithal Castor Polyols Pvt. Ltd. a joint venture of the company. These warrants entitles company to subscribe 36,000,000 equity shares of ₹5 each fully paid upon payment at any time after the period of 7 years but on or before 20 years from the date of issue of warrants made by the said associated enterprise.

### Note 49: Long Term Derivative Contracts

The Company does not have any long term contracts or derivatives contract, which require provision of any foreseeable losses.

### Note 50: Investor Education and Protection Fund

The Company has transferred the unpaid or unclaimed dividends, which was required to be transferred, of ₹ in lakhs 2.70/-(P.Y. ₹ in Lakhs 2.51/-) to Investor Education and Protection Fund established by Central Government.

### Note 51: Interest Income

Interest income include an amount of ₹ in lakhs 4.55/- (P.Y. ₹ in lakhs 27.20/-) received from Department of Commercial Tax in Gujarat as interest on VAT refunds.

### Note 52: Approval of Financial Statements

The financial statements are approved for issue by the Audit Committee at its meeting held on May 30, 2022 and by the Board of Directors on May 30, 2022.

### Note 53: Additional Regulatory Information

а	Ratios			
	Particulars	March 31, 2022	March 31, 2021	% Variance
a.1	Current ratio (no of times)	2.03	1.76	14.92%
	Total Current Assets/ Total Current Liabilities			
a.2	Debt-Equity ratio (no of times)	0.32	0.43	-26.16%
a.3	Total Debt (Long term borrowings + Short term borrowings (including Current maturities of long term borrowings)) / Equity Debt Service Coverage ratio (no of times)	6.73	4.81	39.90%
a.4	Earning available for debt service (after tax and before depreciation and interest / Debt Service Return on Equity ratio (%)	24.27%	16.17%	50.06%
	Profit/ (Loss) for the year/ Average Equity			
a.5	Inventory turnover ratio (no of times)	9.82	8.94	9.80%
	Net Sales / Average Inventory			
a.6	Trade Receivables turnover ratio (no of times)	17.14	10.34	65.79%
	Net Credit Sales / Average Trade Receivables			
a.7	Trade payables turnover ratio (no of times)	29.89	27.25	9.70%
	Net Credit Purchases / Average Trade payables			
a.8	Net capital turnover ratio (no of times)	9.95	9.17	8.47%
	Net Sales / Average Working Capital			
a.9	Net profit ratio (%)	3.57%	3.21%	11.08%
	Net Profit after taxes / Revenue From Operation			
a.10	Return on Capital employed (no of times)	0.37	0.26	42.31%
	Earnings before Interest & Taxes / Capital Employed			
a.11	Return on Investments (%)	32.65%	21.80%	49.78%
	Earning before taxes (EBT) / Net Worth			

Debt equity ratio has improved due to increase in equity on account of current year's profit and reduction in debt. a.2

Debt service coverage ratio has improved due to increase in current year's profit. a.3

Return on Equity ratio has improved due to increase in current year's profit. a.4

Trade Receivables turnover ratio has increase due to increase in turnover. a.6

Increase is primarily on account of increase in profit in the current year. a.10

Increase is primarily on account of increase in profit in the current year. a.11

- The Company does not have any Benami property, where any proceeding has been initiated or pending against the b Company for holding any Benami property.
- The Company has been sanctioned working capital limits in excess of five crore rupees, in aggregate, from banks or C financial institutions, on the basis of security of current assets. For the said facility, the Company has submitted Stock and debtors statement to the bank on monthly basis as also the Quarterly Information Statements. The average difference is not material and is less than 1% of amount of stock and debtors, which is on account of valuation, provisions, etc.
- The Company is not declared as willful defaulter by any bank or financial institution (as defined under the Companies d Act, 2013) or consortium thereof or other lender in accordance with the guidelines on willful defaulters issued by the Reserve Bank of India.
- The Company does not have any transactions with struck-off companies. ρ
- The Company does not have any charges or satisfaction which is yet to be registered with the Registrar of Companies (ROC) beyond the statutory period.

# NOTES ON CONSOLIDATED FINANCIAL STATEMENTS FOR THE YEAR ENDED MARCH 31, 2022 (contd..)

### Note 53: Additional Regulatory Information (Contd.)

g	The Company does not have any transactions which is not recorded in the bo or disclosed as income during the year in the tax assessments under the Inco survey or any other relevant provisions of the Income Tax Act, 1961).			
h	The Company has not traded or invested in Crypto currency or Virtual Curren	cy during the financia	al year.	
i	The Company has compiled with the number of layers prescribed under claus 2013 read with Companies (Restrictions on number of Layers) Rules, 2017.	e (87) of section 2 of	the Companies Act	
j	The company has not advanced or loaned or invested funds to any other personantities (intermediaries), with the understanding that the intermediary shall d persons or entities identified in any manner whatsoever by or on behalf of the Provide any guarantee, security or the like to or on behalf of the Ultimate Be	irectly or indirectly le e Company (Ultimate	nd or invest in other	
k	k The Company has not received any funds from any person(s) or entity(ies), including foreign entities (Funding Party) with the understanding (whether recorded in writing or otherwise) that the Company shall directly or indirectly lend or invest in other persons or entities identified in any manner whatsoever by or on behalf of the Funding Party (Ultimate beneficiaries), or Provide any guarantee, security or the like to or on behalf of the Ultimate Beneficiaries.			
l Information with regard to other matters specified in Schedule III to the Act is either Nil or not applicable to the Company for the year.				
	e 54: Addittional information as required under schedule III to the Companies sidiaries / Joint Ventures	Act, 2013 of enterpri	ses consolidated as	
Ente	rprise Consolidated as Subsidiary in accordance with Indian Accounting Standa ements	ard 110 - Consolidate	d Financial	
Ente State		ard 110 - Consolidate Country of Incorporation	d Financial Proportion of Ownership Interest	
Ente State Nan	ements	Country of	Proportion of	
Ente State Nan	ements ne of the Enterprise	Country of Incorporation	Proportion of Ownership Interest	
Ente State Nan Ihse Ihse	ements ne of the Enterprise du Agrochem Private Limited	Country of Incorporation India	Proportion of Ownership Interest 75.10%	
Ente State Nan Ihse Jaca	ements ne of the Enterprise du Agrochem Private Limited du Itoh Green Chemicals Marketing Private Limited	Country of Incorporation India India	Proportion of Ownership Interest 75.10% 60.00%	

Signinficant Enterprise Consodilated as Joint Venture in accordance with Indian Accounting Standard 28 - Investment in Associates and Joint Venture

### Name of the Enterprise

Vithal Castor Polyols Private Limited

Country of Incorporation	Proportion of Ownership Interest
India	50.00%

Additional information as required under Schedule III to the Companies Act,		2013, of enterprises consolidated as Subsidiaries / Joint Ventures.	s consolidated a	s Subsidiaries / J	oint Ventures.			(₹ in Lakhs)
				March 31, 2022	1, 2022			
	Net Assets i minus tol	Net Assets i.e. total assets minus total liabilities	Share in p	Share in profit / (loss)	Share in Other Inco	Share in Other Comprehensive Income		Share in Total Comprehensive Income
Name of the Entities	As % of consolidated	(₹ in Lakhs)	As % of consolidated	(₹ in Lakhs)	As % of consolidated	(₹ in Lakhs)	As % of consolidated	(₹ in Lakhs)
A Decod	net assets		proric/( toss)		proric/( loss)		prortc/( toss)	
A. Parenc Jayant Agro-Organics Limited B. Subsidiaries	83.08	38,665.14	86.82	7,700.19	(104.39)	(11.52)	86.58	7,688.67
Ihsedu Agrochem Private Limited	16.57	7,710.89	12.74	1,129.76	204.39	22.55	12.98	1,152.31
Ihsedu Itoh Green Chemicals Marketing Private Limited	0.15	67.64		9.03	1	ı		9.03
Ihsedu Coreagri Services Private Limited	0.02	10.75	0.00	0.17	ı	1	0.00	0.17
Jacaco Private Limited	1	'	1	'	1	1	1	
Jayani Speciality Products Privace Limiced C. Inint Ventures	ı		I	,	I	I	I	
Vithal Castor Polyols Private Limited	0.19	86.30	0.34	30.46	I	I	0.34	30.46
	100.00	46,540.72	100.00	8,869.60	100.00	11.03	100.00	8,880.63
				March 31, 2021	1, 2021			
Nisson of the Patitization	Net Assets i minus tol	Net Assets i.e. total assets minus total liabilities	Share in p	Share in profit / (loss)	Share in Other Inco	Share in Other Comprehensive Income		Share in Total Comprehensive Income
Name of the Entitles	As % of		As % of		As % of		As % of	
	consolidated net assets	(₹ in Lakhs)	consolidated profit/( loss)	(₹ in Lakhs)	consolidated profit/( loss)	(₹ in Lakhs)	consolidated profit/( loss)	(₹ in Lakhs)
A. Parent								
Jayant Agro-Organics Limited B. Subsidiaries	82.39	31,276.47	70.14	3,360.12	69.84	503.13	70.10	3,863.26
Ihsedu Agrochem Private Limited	17.28	6,558.59	28.88	1,383.68	30.16	217.25	29.05	1,600.94
Ihsedu Itoh Green Chemicals Marketing Private Limited	0.15	58.61	0.18	8.79	'	'	0.16	8.79
Ihsedu Coreagri Services Private Limited	0.03	10.58	0.00	0.12	1	1	0.00	0.12
C. Joint Ventures Withal Castor Polvols Private Limited	л - С 1	55 R5	0 79	38.08	'		0 69	38.08
	100.00	37,960.09	10	4,790.80	100.00	720.39	100.00	5,511.19

**Note No. 55: Previous year Figures** Previous year figures have been regrouped/reclassified wherever necessary to correspond with the current year's classification.

For and on behalf of the Board of Directors

38.08 **4,790.80** 

For Vatsaraj & Co. Chartered Accountants (Registration No: 111327W)

**CA Mayur Kisnadwala** (Partner) Membership No. 033994

Place: Mumbai Date: May 30, 2022

Abhay V. Udeshi Chairman (DIN No. 00355598)

**Vikram V. Udeshi** Chief Financial Officer

Hemant V. Udeshi Managing Director (DIN No. 00529329)

Dinesh M. Kapadia Company Secretary

Jayant Agro-Organics Ltd.

# **Awards and Accolades**



Award from US-India Importers Council (USIIC)



JAOL and IAPL awarded by Quality Circle Forum of India (QCFI)

			2	
		Ì		
82 EOD OD	00.000.00	72,500.00	62,500.00	<b>5</b> 2,500.00


March 2022

to

April 2003

**Market Yard Price** 

Average Castor See





### www.jayantagro.com

701, Tower "A", Peninsula Business Park, Senapati Bapat Marg, Lower Parel (West), Mumbai - 400 013. Tel: +91-22-4027 1300 | Fax:+91-22-4027 1399 Email: info@jayantagro.com