



November 9, 2022

BSE Limited,	National Stock Exchange of India Limited,
P J Towers,	Exchange Plaza, Bandra Kurla Complex,
Dalal Street,	Bandra (East),
Mumbai – 400 001.	Mumbai 400051.

BSE Scrip Code : 524735

NSE Symbol : HIKAL

Dear Sir/ Madam,

Subject: Results Presentation of the Company for the quarter and half-year ended September 30, 2022

With reference to the subject, we are enclosing a copy of the Results presentation on the Unaudited Standalone and Consolidated Financial Results of the Company for the quarter and half-year ended September 30, 2022.

This is for your information and records.

Thank you,

Yours sincerely, for HIKAL LIMITED,

Rajasekhar Reddy Company Secretary

Encl: As above.

Hikal Ltd.

Admin. Office: Great Eastern Chambers, 6th Floor, Sector 11, CBD Belapur, Navi Mumbai - 400 614, India. Tel. + 91-22-3097 3100. Fax: + 91 · 22-2757 4277 Regd. Office: 717, Maker Chambers -5, Nariman Point, Mumbai - 400 021, India. Tel. + 91 · 22-3926 7100, +91-22 6277 0477. Fax: + 91-22-2283 3913 www.hikal.com info@hikal.com CIN: L24200MH1988PTC048028

HĨKAL

Results Presentation - Q2 FY23

Safe Harbor



This presentation and the accompanying slides (the "Presentation"), which have been prepared by Hikal Limited (the "Company"), have been prepared solely for information purposes and do not constitute any offer, recommendation or invitation to purchase or subscribe for any securities, and shall not form the basis or be relied on in connection with any contract or binding commitment whatsoever. No offering of securities of the Company will be made except by means of a statutory offering document containing detailed information about the Company.

This Presentation has been prepared by the Company based on information and data which the Company considers reliable, but the Company makes no representation or warranty, express or implied, whatsoever, and no reliance shall be placed on, the truth, accuracy, completeness, fairness and reasonableness of the contents of this Presentation. This Presentation may not be all inclusive and may not contain all of the information that you may consider material. Any liability in respect of the contents of, or any omission from, this Presentation is expressly excluded.

Certain matters discussed in this Presentation may contain statements regarding the Company's market opportunity and business prospects that are individually and collectively forward-looking statements. Such forward-looking statements are not guarantees of future performance and are subject to known and unknown risks, uncertainties and assumptions that are difficult to predict. These risks and uncertainties include, but are not limited to, the performance of the Indian economy and of the economies of various international markets, the performance of the industry in India and world-wide, competition, the company's ability to successfully implement its strategy, the Company's future levels of growth and expansion, technological implementation, changes and advancements, changes in revenue, income or cash flows, the Company's market preferences and its exposure to market risks, as well as other risks. The Company's actual results, levels of activity, performance or achievements could differ materially and adversely from results expressed in or implied by this Presentation. The Company assumes no obligation to update any forward-looking information contained in this Presentation. Any forward-looking statements and projections made by third parties included in this Presentation are not adopted by the Company and the Company is not responsible for such third party statements and projections.

Executive Chairman's Message





Jai Hiremath

"Hikal has recorded a steady performance in Q2 in line with earlier guidance of a sequential recovery as we continue to move towards resuming our strong growth trajectory. In Q2, we achieved the highest-ever quarterly revenue in the history of Hikal, backed by strong demand in our Crop Protection business. We continue to keep an eye on the macro-economic environment, any potential for supply chain disruption, rising energy costs and the ongoing geopolitical unrest.


The Crop Protection business, with Rs 269 Crores revenues in Q2 FY23, witnessed a strong growth of 42% on a YoY basis on the back of robust demand from customers in both own products and CDMO segments. We expect this momentum to continue in the next few quarters. We have received several new enquires from global innovator companies which are at various stages of execution. The commissioning of the new Crop Protection multipurpose facility at Panoli, Gujarat will be in Q4 FY23.

The Pharma division business revenue stood at INR 290 Cr registering a 4% growth on a YoY basis. Soft demand, as well as pricing pressures in the end market, continue to be a concern. We have commercialized two NCE advanced intermediate with large potential for global innovator companies. Cost improvement programs, softening of raw material prices and optimal product mix will improve margins going forward. Our new Animal Health multipurpose facility is expected to come on stream by the first half of next calendar year.

Our efforts to develop alternate suppliers to reduce dependence on a single geography or vendor is on track and will help us in being a partner of choice to our global customers. To mitigate the increase in energy costs, we are further implementing renewable energy projects which will help reduce costs and lower our carbon footprint significantly.

We are continuing our strategic transformation journey, 'Pinnacle Program'. Ongoing initiatives will help to reach our bold aspiration of driving profitable as well as sustainable growth. Significant progress is being made in building capabilities in terms of resources as well as infrastructure.

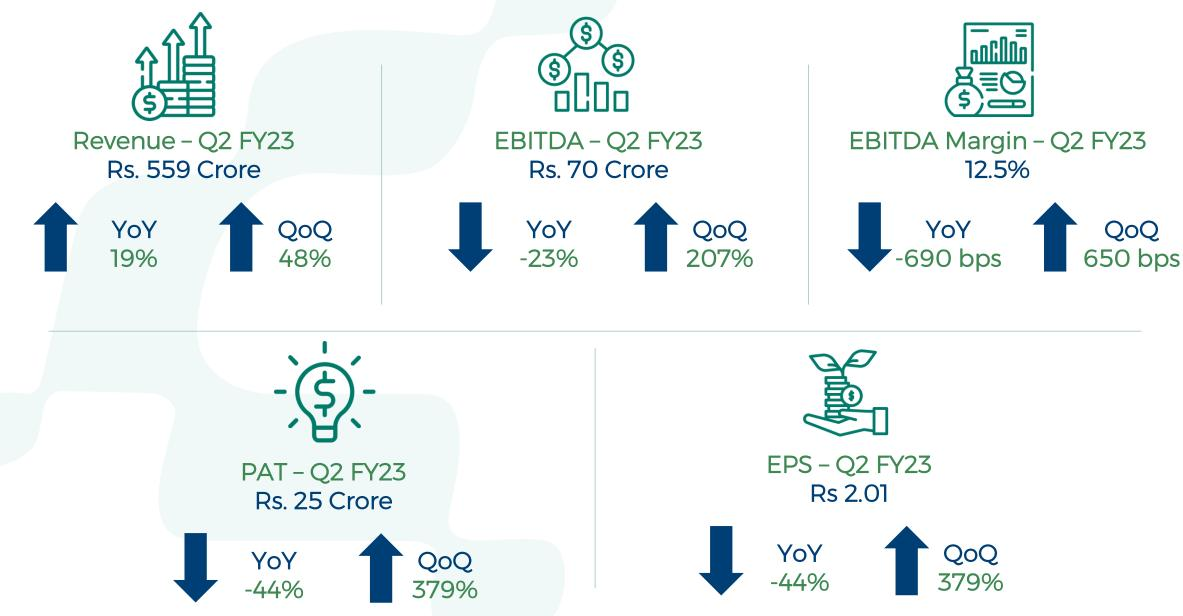
We expect to see a positive momentum in both businesses in the medium to long term."



Quarterly Financials Highlights

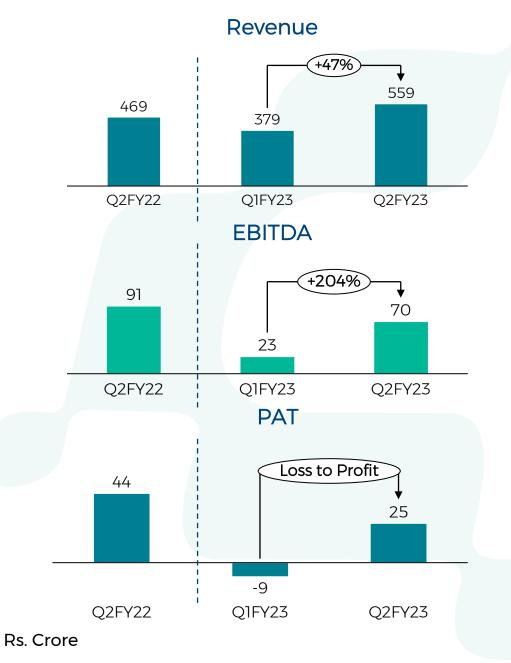
Gradual Recovery in Q2 - expect to see continuous improvement in revenues and margins





Quarterly Performance Highlights





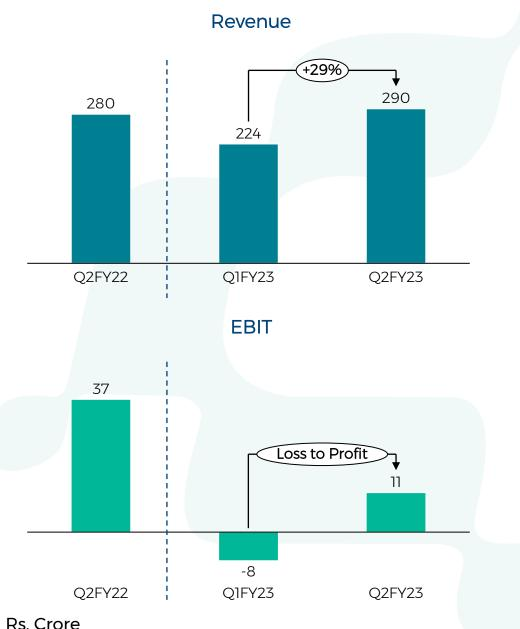
Performance Highlights

- Revenue recorded an increase of 19% YoY and stood at Rs. 559 Cr
 - Crop Protection business has demonstrated strong rebound on account of industry tailwinds
 - Sequential recovery in revenue and margin for Pharma business in upcoming quarters on back of improved demand outlook
- EBITDA increased to Rs. 70 Crore
 - Margins under pressure due to higher raw material and energy costs
- PAT was Rs. 25 Crore
 - Increase of Finance cost due to interest rate hikes
 - Increased depreciation on account of capex capitalization
- Hikal's long term credit rating is maintained at A+ by ICRA

6

Quarterly Performance Highlights - Pharmaceuticals





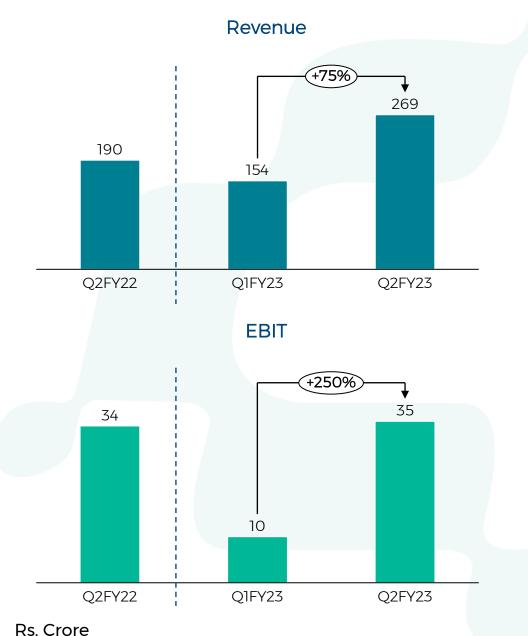
Pharmaceuticals - Performance Highlights

- Revenue recorded an increase of 4% YoY and stood at INR 290 Cr
 - Demand slowdown as well as inflation pressures in the end market continue
- EBIT stood at Rs. 11 Cr
 - Significant increase in input costs
 - The pricing pressures on some of the key raw materials are easing up now and it should reflect in improved profitability in coming quarters
- Business excellence initiatives and optimization of product mix are helping absorb some of the impact of increased input costs
- Commercialized two new advanced intermediates for a global innovator company
- Construction of new multipurpose plant for animal health vertical is on-track at Panoli, Gujarat. We expect to commission it in the first half next calendar year.

7

Quarterly Performance Highlights - Crop Protection



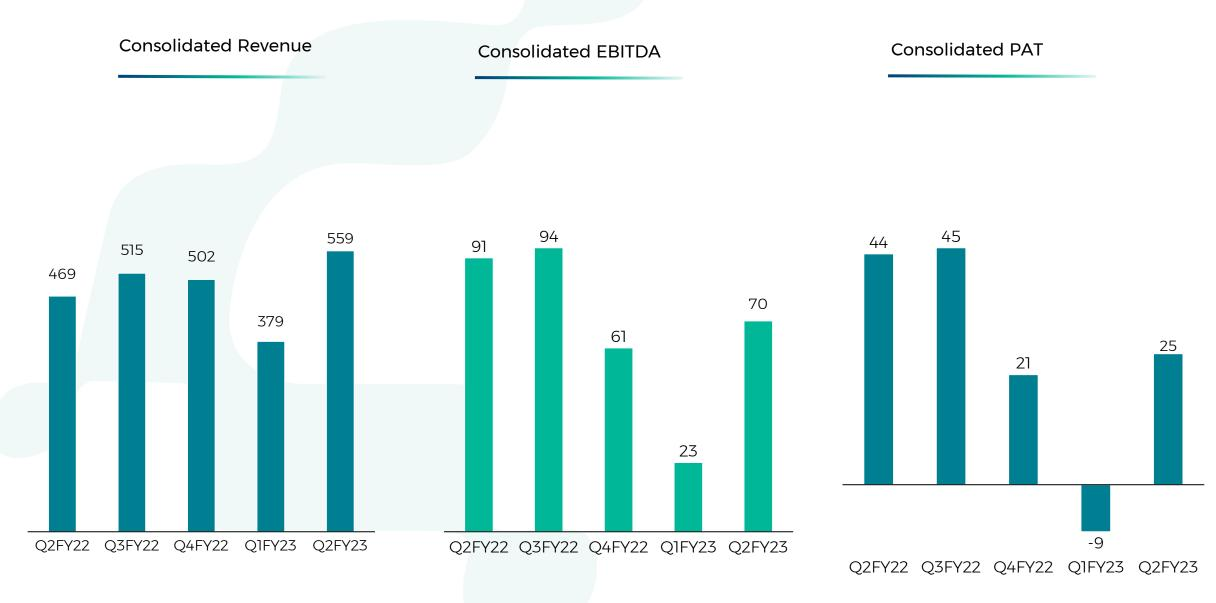


Crop Protection - Performance Highlights

- Revenue recorded an increase of 42% YoY
 - Robust demand from customers in both own products and CDMO segments
- EBIT stood at Rs. 35 Crore
 - Higher input costs of raw materials, solvents and energy
- All plants operational at optimal capacity utilization
- Higher demand forecast from existing global innovator companies
- Construction of new multipurpose plant is on-track at Panoli. Expected to commission in Q4 FY23

Quarterly Financial Highlights

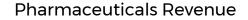


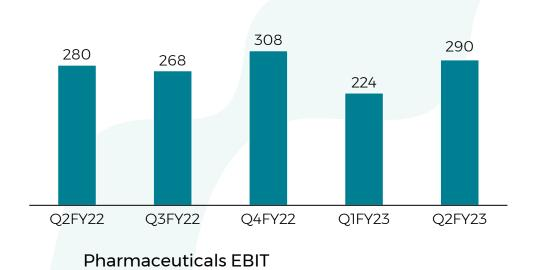


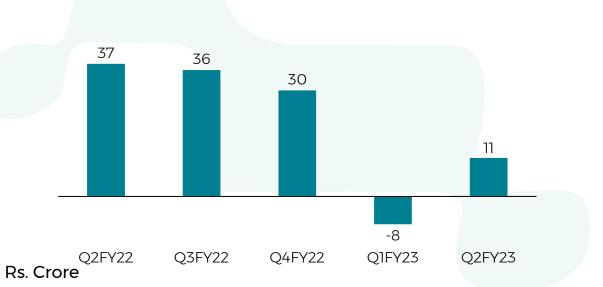
Rs. Crore

Quarterly Segmental Highlights

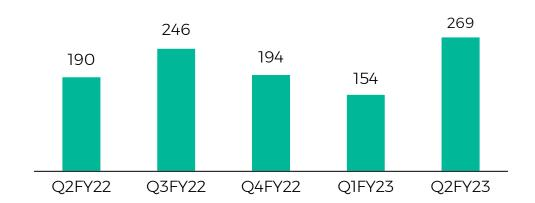




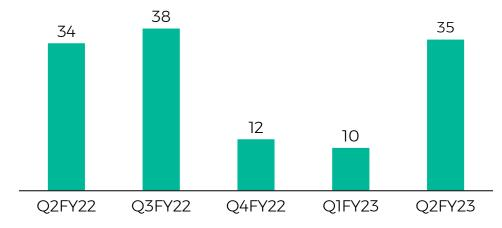




Crop Protection Revenue



Crop Protection EBIT



Consolidated Profit & Loss - Q2 FY23



Particulars (Rs. Crore)	Q2 FY23	Q2 FY22	Y-0-Y	Q1 FY23	Q-o-Q
Net Sales	559	469	19 %	379	48 %
Expenditure	489	378		356	
EBITDA	70	91	- 23 %	23	208 %
Margin	12.5 %	19.4 %		6.0 %	
Other Income	1	1		3	
Depreciation	27	24		27	
Finance Costs	11	8		11	
PBT	33	60	- 45 %	(12)	NA
Tax	8	16		(3)	
Net Profit	25	44	-44%	(9)	NA
Margin	4.4%	9.4 %		- 2.4 %	

11

Consolidated Balance Sheet




Assets (Rs. Crore)	Sep-22	Mar-22
Total Non Current Assets	1,333	1,249
Property, Plant and Equipment	878	815
Capital work in Progress	306	285
Right to Use Assets	63	64
Other Intangible Assets	-	1
Intangible Assets Under Development	10	10
Financial Assets		
Investments	1	1
Loans	-	-
Other	17	15
Income Tax Assets (Net)	12	2
Other Non Current Assets	46	57
Total Current Assets	986	964
Inventories	334	329
Financial Assets		
Current Investment	-	10
Trade Receivables	489	438
Cash & Cash Equivalents	15	11
Bank Balances	36	38
Loans	-	-
Other	15	17
Other Current Assets	97	120
TOTAL ASSETS	2,319	2,213

Equities & Liabilities (Rs. Crore)	Sep-22	Mar-22
Shareholders Fund	1,080	1,068
Share Capital	25	25
Other Equity	1,055	1,043
Total Non Current Liabilities	427	376
Financial Liabilities		
Borrowings	338	287
Lease Liability	-	-
Provisions	25	24
Deferred Tax Liabilities (net)	36	36
Other non current liabilities	28	29
Total Current Liabilities	812	769
Financial Liabilities		
Borrowings	438	388
Lease Liability	-	-
Trade Payables	292	249
Other Financial Liabilities	39	68
Other Current Liabilities	27	48
Provisions	3	3
Current Tax Liabilities (Net)	12	12
TOTAL EQUITY & LIABILITIES	2,319	2,213



Particulars (Rs. Crore)	Half Year ended 30-Sep-22 Half Year ended 30-Sep-21		
Profit before tax	21	128	
Adjustments	70	67	
Operating Profit Before Working Capital Changes	91	195	
Change in operating assets and liabilities	2	28	
Cash generated from operations	93	223	
Income taxes paid	15	44	
Net cash inflow from operating activities (A)	78	179	
Net cash inflow/(outflow) from investing activities (B)	(138)	(156)	
Net cash outflow from financing activities (C)	63	(19)	
Net increase/(decrease) in cash and cash equivalents (A+B+C)	3	4	
Cash and cash equivalents at the beginning of the year	12	8	

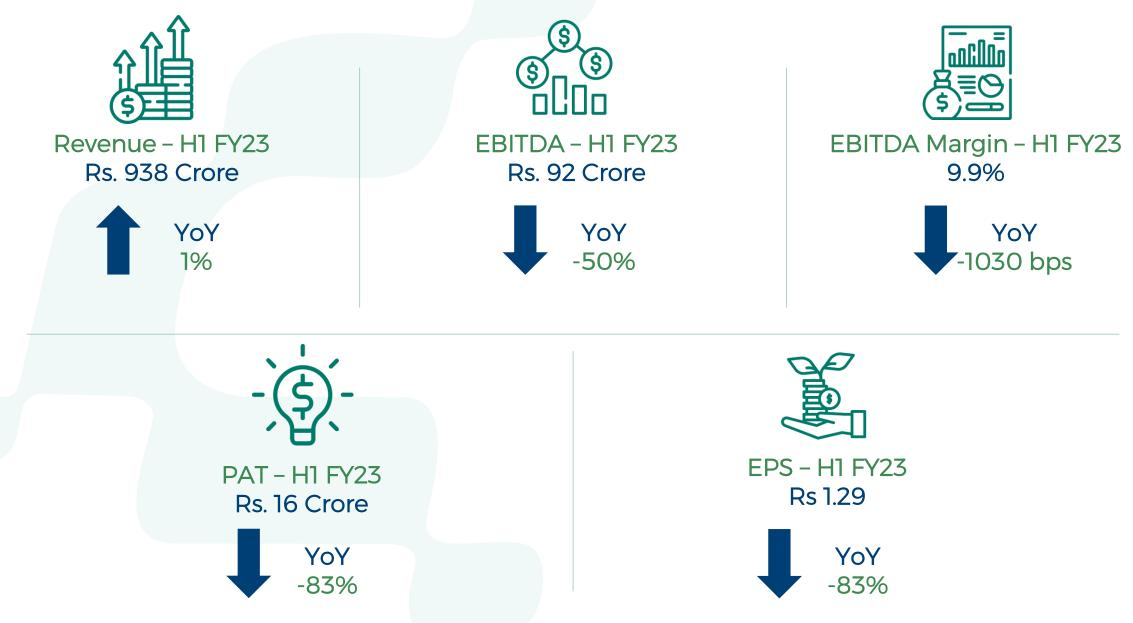
Cash and cash equivalents at the end of the year 15 15	Cash and ca	sh equivalents at the end of the year	15	11
--	-------------	---------------------------------------	----	----



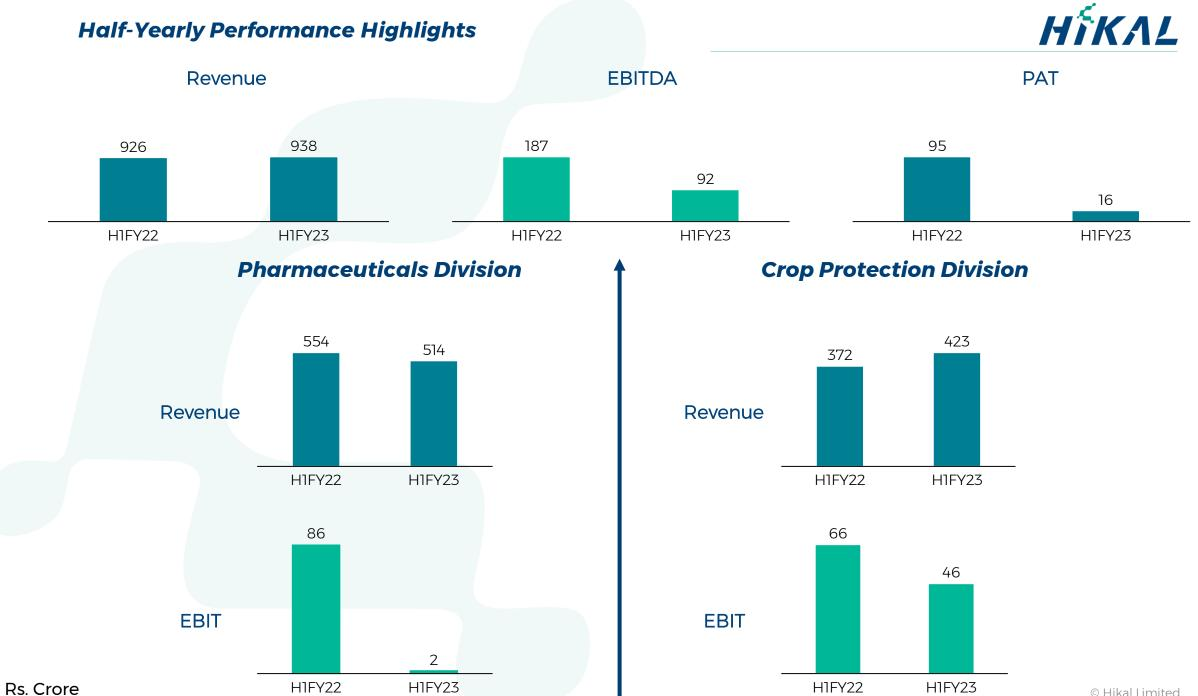
Half-Yearly Financials Highlights

Financial Highlights - Half-Yearly





Half-Yearly Performance Highlights

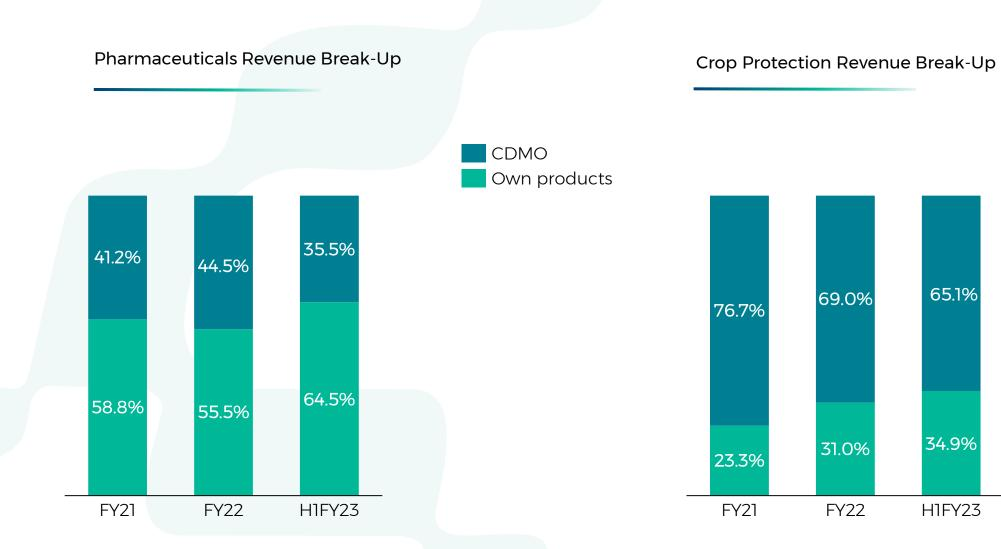



© Hikal Limited

16





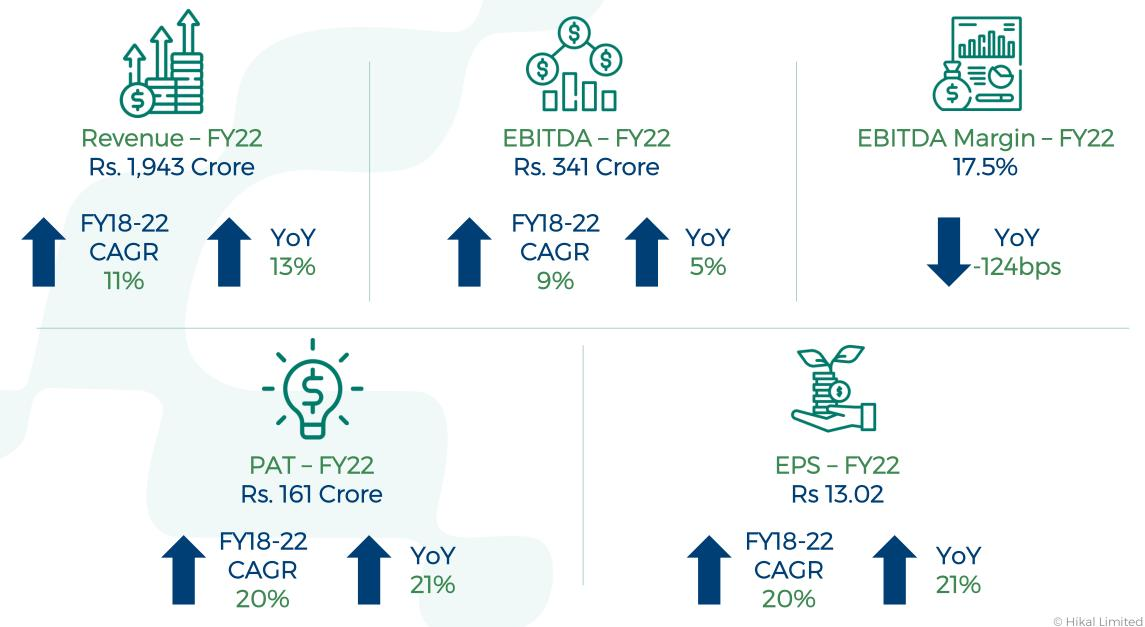




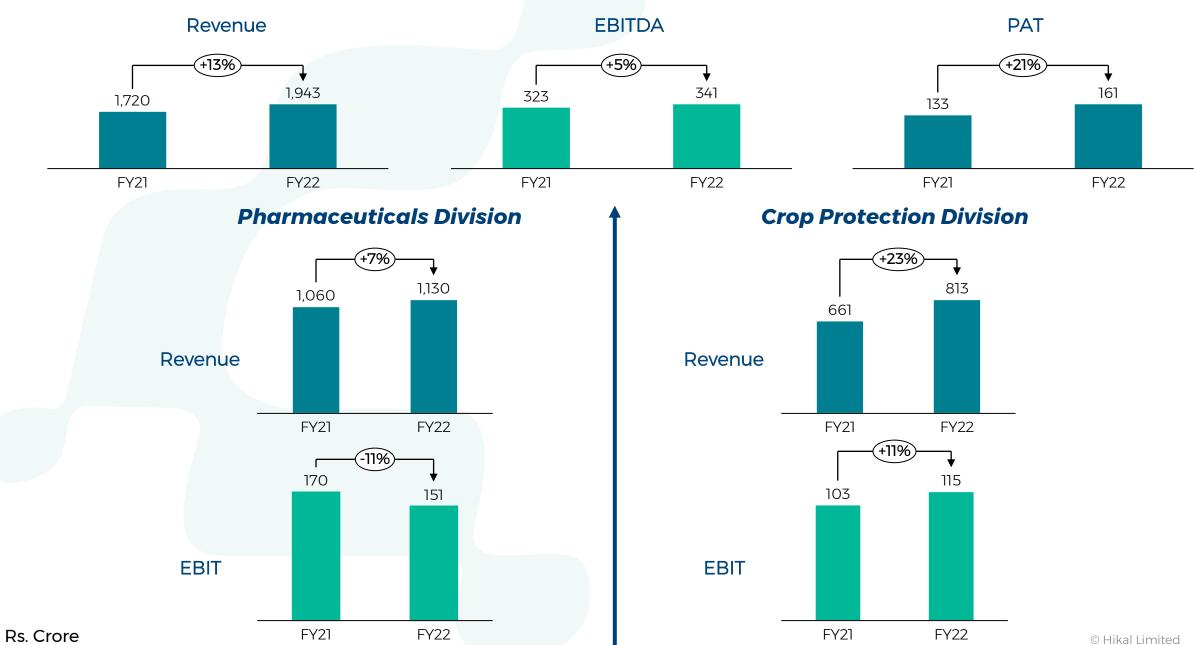
Annual Financials Highlights

Financial Highlights - Annual





Annual Performance Highlights

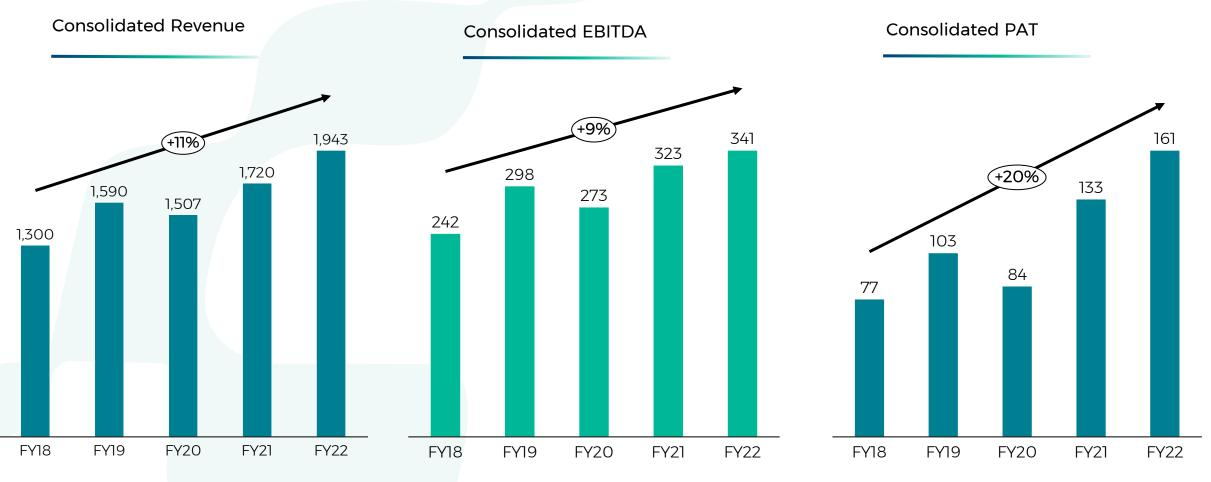


mited 20

ΗἶΚΛΙ

Yearly Financial Highlights

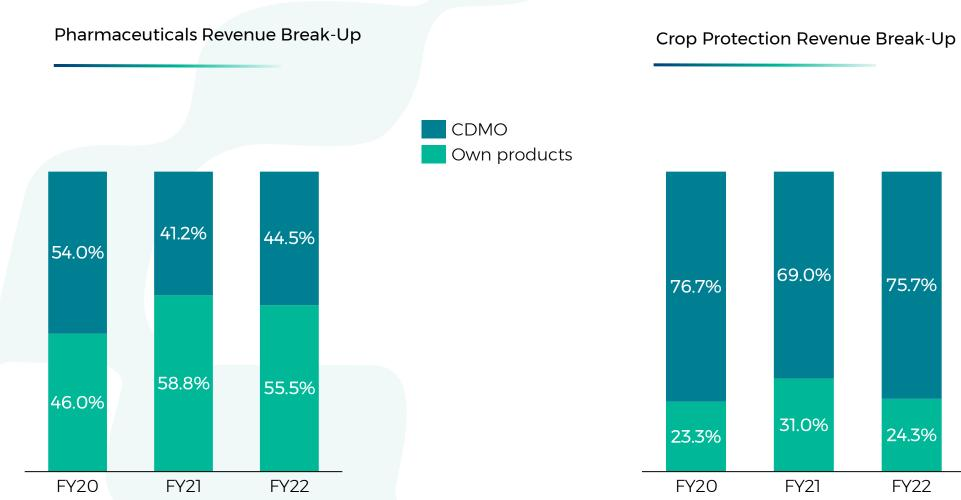




Rs. Crore

Sales Break-Up

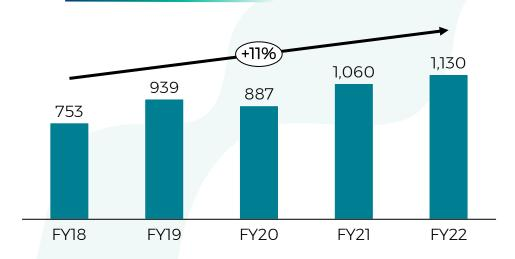




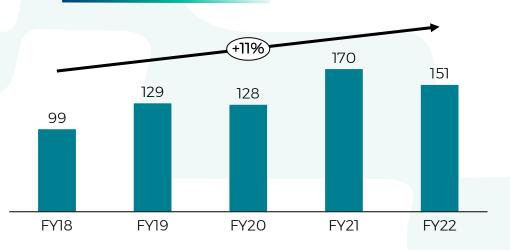
Yearly Segmental Highlights



Pharmaceuticals Revenue



Pharmaceuticals EBIT



Crop Protection Revenue



Crop Protection EBIT



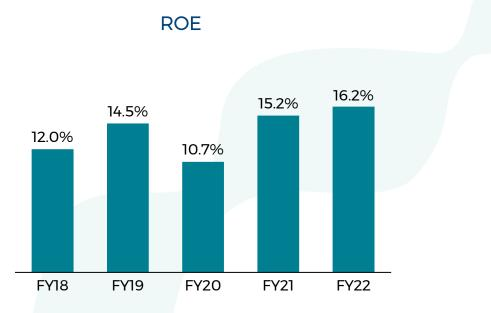
Rs. Crore

Consolidated Profit & Loss - Full Year

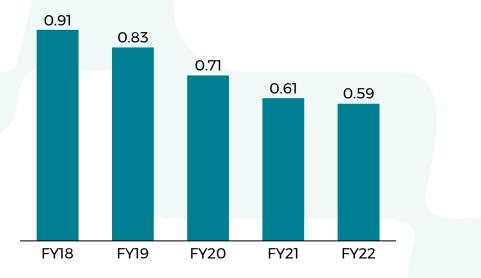


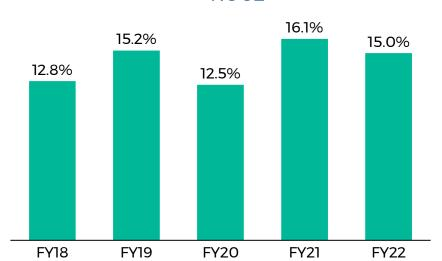
Particulars (Rs. Crore)	FY22	FY21	Y-o-Y
Net Sales	1,943	1,720	13%
Expenditure	1,602	1,397	
EBITDA	341	323	3%
Margin	17.5%	18.8 %	
Other Income	5	5	
Depreciation	96	85	
Finance Costs	31	36	
Exceptional Item	-	-	
PBT	219	206	6 %
Тах	58	73	
Net Profit	161	133	21 %
Margin	8.3 %	7.7%	

Ratio Analysis

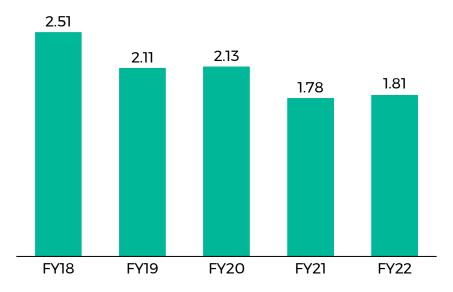


Net Debt / Equity





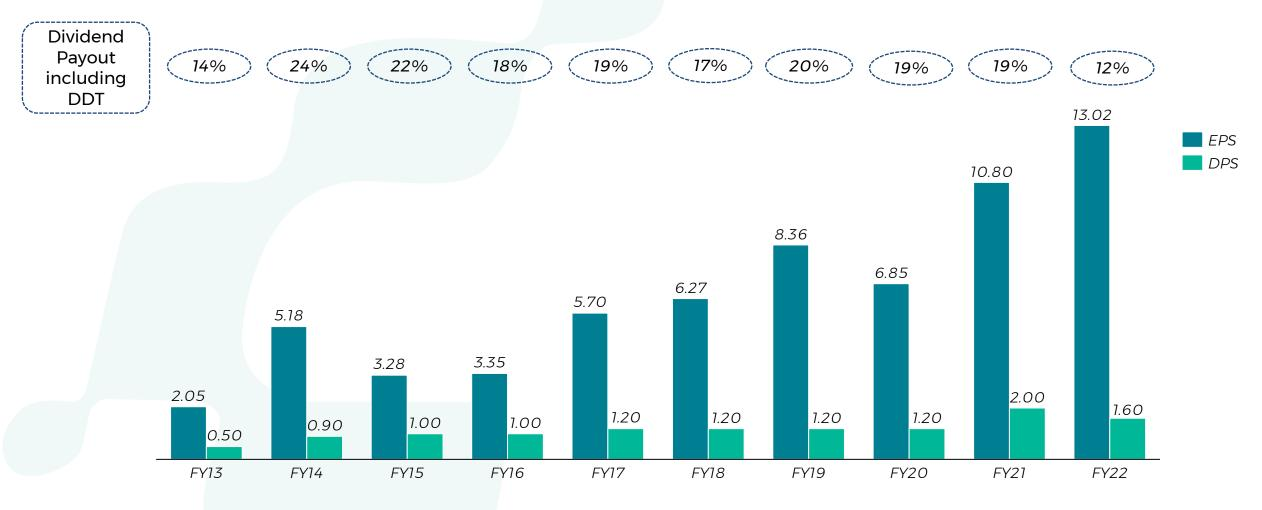
Net Debt / EBITDA



ΗἶΚΛΙ

Annual Dividend Payout





The above dividend is based on Face Value of Rs. 2 per share



ΗἶΚΛΙ

Company:

Hikal Limited CIN: L24200MH1988PTC048028

Mr. Kuldeep Jain

Kuldeep_jain@hikal.com

www.hikal.com

$SGA \stackrel{Strategic \ Growth \ Advisors}{}$

Investor Relations Advisors :

Strategic Growth Advisors Pvt. Ltd. CIN: U74140MH2010PTC204285

Mr. Jigar Kavaiya / Mr. Aakash Mehta +91-9920602034 / +91-9819178243 jigar.kavaiya@sgapl.net / aakash.mehta@sgapl.net

www.sgapl.net

