

21 October 2022

The Manager, Listing **BSE** Limited Phiroze Jeejeebhoy Towers, Dalal Street, Mumbai - 400 001

The Manager, Listing National Stock Exchange of India Ltd Exchange Plaza, Plot No. c/1, G-Block, Bandra-Kurla Complex, Mumbai – 400 051

Dear Sirs,

#### Sub: Presentation for Investor(s)/Analyst(s) call

Please find enclosed a copy of the presentation proposed to be made at the Investor/Analyst call to be held today at 8:30 am (IST) in connection with the results of the Company for the quarter ended 30 September 2022.

The presentation is also being hosted on the website of the Company at www.mphasis.com.

We request you to kindly take the above on record as required under the SEBI (Listing Obligations and Disclosure Requirements) Regulations, 2015.

Yours faithfully,

For Mphasis Limited

Subramanian Narayan Senior Vice President and Company Secretary


Encl: As above

DS



www.mphasis.com

**Mphasis Limited** Registered Office: Bagmane World Technology Centre, Marathahalli Outer Ring Road, Doddanakundi Village, Mahadevapura, Bangalore 560 048, India CIN: L30007KA1992PLC025294



# Leading at the speed of Clients

# Mphasis Earnings Q2 FY 2023

Nitin Rakesh

**CEO & Managing Director** 

Manish Dugar

CFO





Certain statements mentioned in this presentation concerning our future growth prospects are forward looking statements (the "Forward Statements") and are based on reasonable expectations of the management, which involves a number of risks, and uncertainties that could cause actual results to differ materially from those in such Forward Statements. The risks and uncertainties relating to these Forward Statements include, but are not limited to, risks and uncertainties regarding fluctuations in our earnings, fluctuations in foreign exchange rates, revenue and profits, our ability to generate and manage growth, intense competition in IT services, wage increases in India, our ability to attract and retain highly skilled professionals, time and cost overruns on fixed-price and fixed-time frame contracts, restrictions on immigration, industry segment concentration, our ability to manage our international operations, our revenues being highly dependent on clients in the United States of America, reduced demand for technology in our key focus areas, disruptions in telecommunication networks or system failures, our ability to successfully complete and integrate potential acquisitions, liability for damages on our service contracts, withdrawal of fiscal governmental incentives, political instability, adverse impact of global pandemics (including COVID-19 impact), war, legal restrictions on raising capital or acquiring companies, unauthorized use of our intellectual property(ies) and general economic conditions affecting our businesses and industry. We may, from time to time, make additional written and oral Forward Statements. We do not undertake to update any Forward Statements that may be made from time to time by us or on our behalf, unless required under the law.

## Current Client Outlook for 2023









Top priorities: Leveraging data & analytics for decision making and 'Migration to Cloud'



65% customers believe Vendor Consolidation is high priority

Source: Bain ITeS Survey (N=21, NA – 12 & EU – 9, Sept 2-8, 2022)

CAGR

224

224 222

225 225

- 4.4%

235 237 229

250

240

## **Our Track Record Tells the Story**

Q2'23 overall revenue grew 16.8% YoY in CC<sup>#</sup> Direct business grew 19.2% YoY in CC<sup>#</sup>

#### Accelerated growth with larger scale in Direct 440^ YoY # → 13.4% 18.5% 31.6% 19.2% 413 354 CAGR<sup>#</sup> 20.5% × 268 225 200 Q2'19 Q2'20 Q2'21 Q2'22 Q2'23

431 436

414

385

363

342

334

327

CQGR

292<sup>297</sup>

CAGR

276 283

264 <sup>269</sup>

252

242

231

+3.2%

+13.3%

305

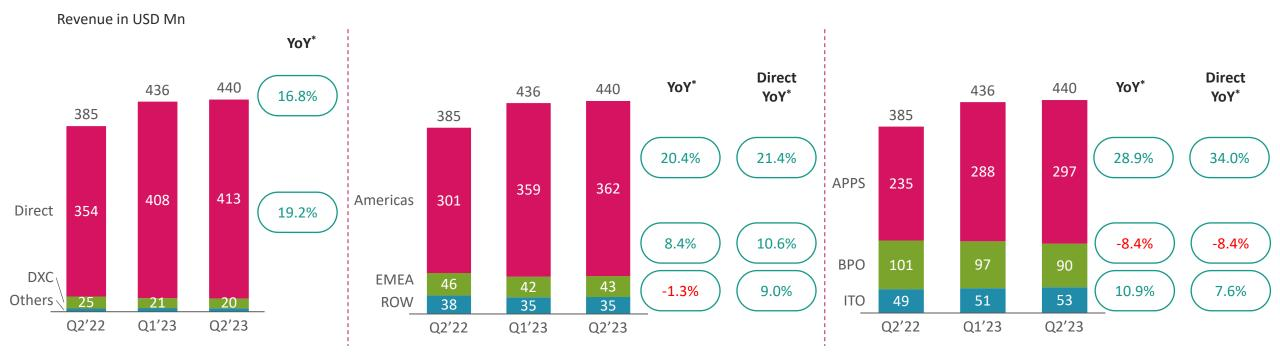
318 320

Direct Business revenues in USD \$M at average USD/INR rate

**Ancludes adverse cross-currency impact of \$3.6 Mn QoQ and \$9.8 Mn Yoy** for the respective periods *Revenue in USD \$M at average USD/INR rate for the respective periods* © Mphasis 2022 Proprietary and confidential information I 10/21/2022 # Constant Currency

4



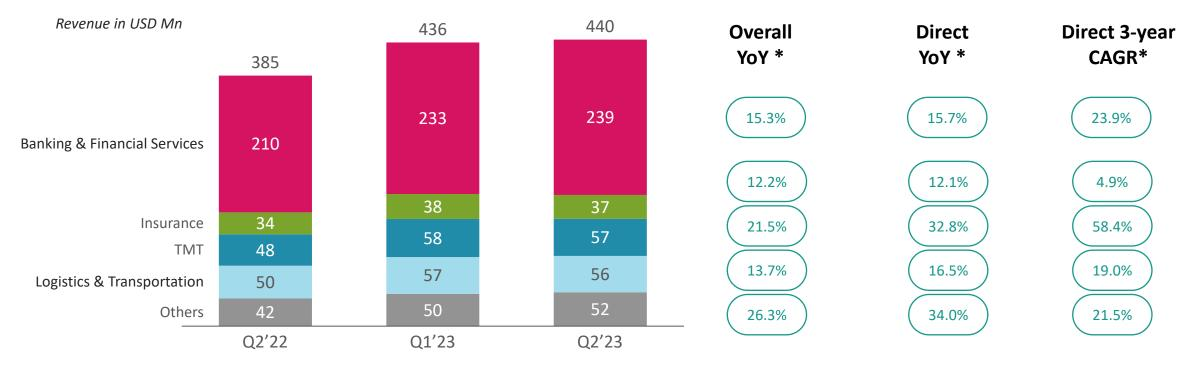


#### Direct performance in Q2'23

- YoY growth of 19.2% in CC
- Accelerated growth in focus segments: Americas (21.4%) and Applications (34%) YoY in CC

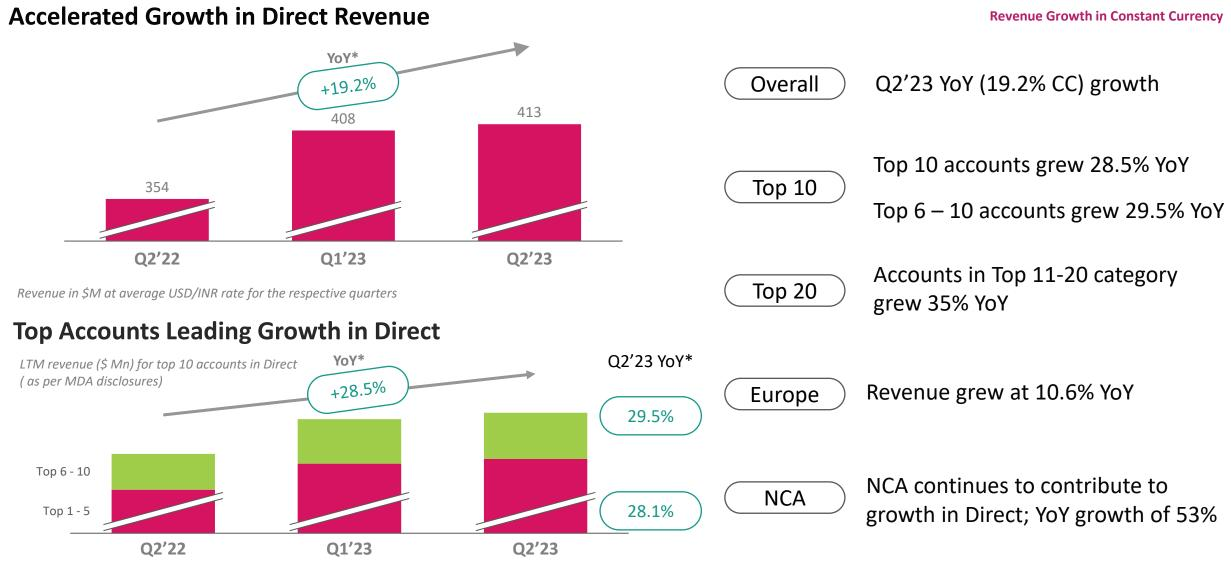
\* *Revenue growth in constant currency* 





- BFS : Consistent track record of double-digit YoY growth despite mortgage slowdown
- With our tech-led positioning, we are replicating our performance in BFS in other verticals
  - TMT : YoY growth of 33% in Direct despite quarterly weakness;
  - Others (including Healthcare): YoY growth of 34% in Direct; manifestation of NCA strategy working well

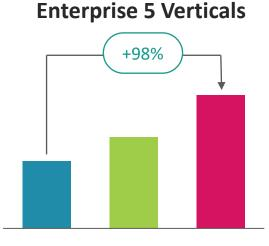
### Constituents of Direct Growth Progressing Well; Key Clients Lead Growth



\* Revenue growth in constant currency

© Mphasis 2022 Proprietary and confidential information I 10/21/2022

### New Client Acquisition: Doubled Revenues in Two Years





LTM Q2'21 LTM Q2'22 LTM Q2'23

Built 3 \$100M Verticals\*



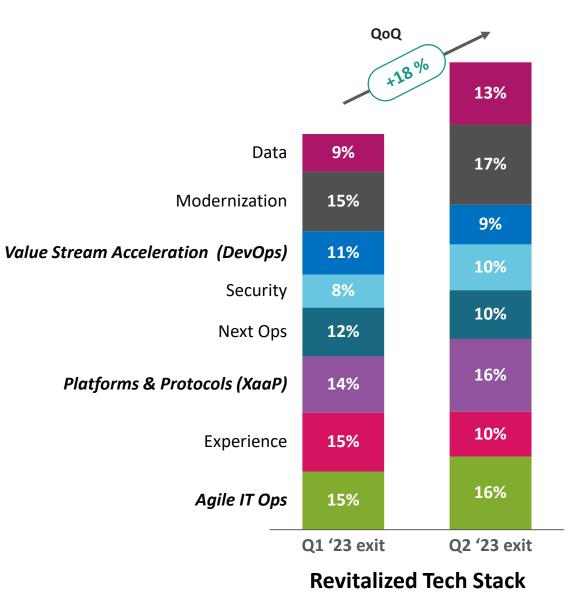


\*on quarterly annualized basis

© Mphasis 2022 Proprietary and confidential information I 10/21/2022

L

### Pipeline Continues to Stay Strong with Renewed Tribes Stack



• Focus on composability to bring in scale, speed and domain

P = 8.0 mm

= 5/6 × H

 $= 2.5 \times 1$ 

h = 3.2 mm = 0.4 × P = 1/3 × H

> 2 × P - 0.2 mm = 15.8 mm

5.0 mm

1.7 mm

H = 9.6 mm = 1.2 × P

= 3 × h

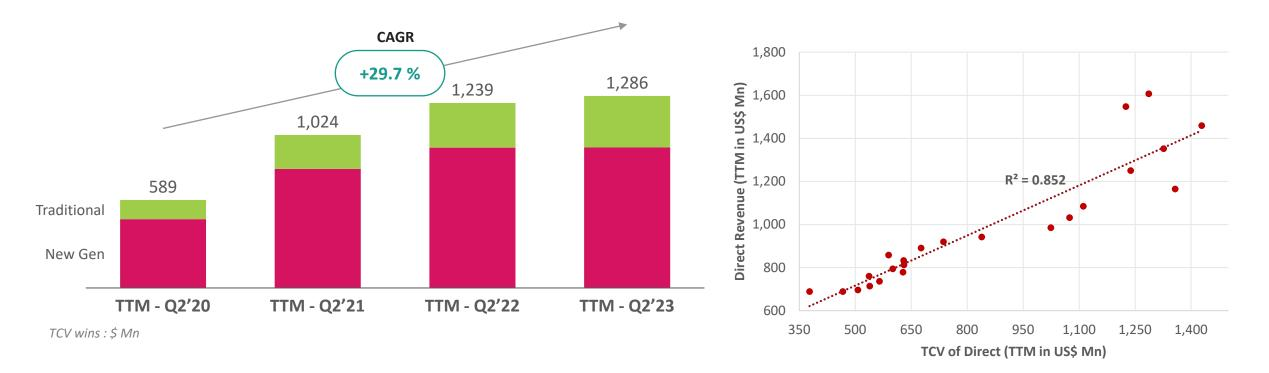
P - 0.2 mm = 7.8 mm

- Archetype mode of selling
  - Building reusable components
  - Repeatability & Scale
  - Solution to delivery framework
  - Quicker estimation & risk models
  - Transformation program office
- Shortening response time increases deal velocity keeping pipeline robust despite large win closures



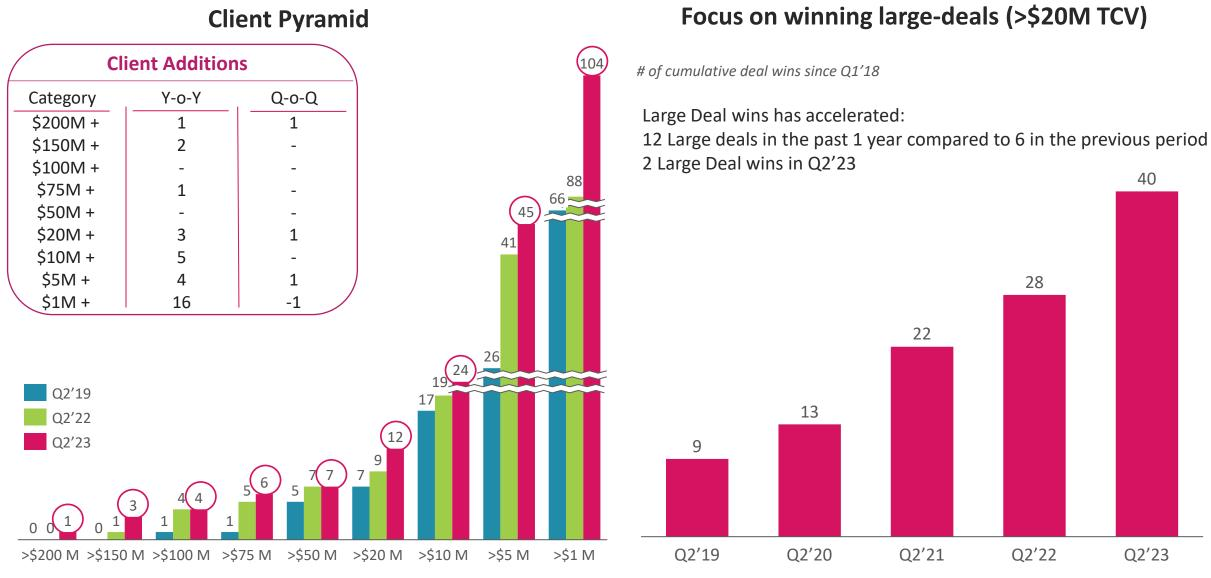
**Direct TCV Wins** 

#### **Direct: Revenue vs TCV – Strong Correlation**



- TCV wins of \$302M for Q2'23; Consistently maintaining run-rate of \$300MN TCV wins per Quarter
- ~81% of Q2'23 deal wins in New Gen areas

### **Improving Client Mining and Large-deal Metrics: Direct**



Note: All metrics based on LTM revenues

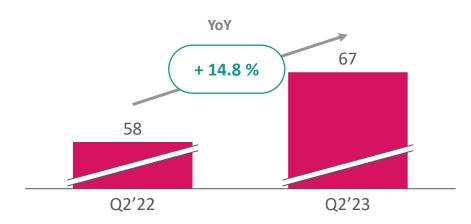
© Mphasis 2022 Proprietary and confidential information I 10/21/2022

### **Strong Performance in All Financial Metrics**

#### **Revenue Growth**



**Operating Profit Growth** 

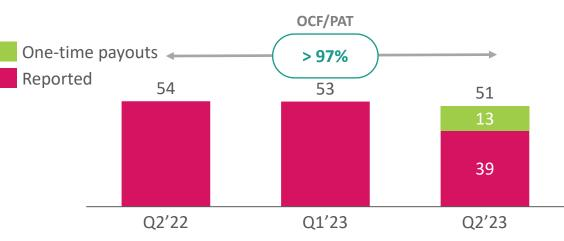


Gross Revenue in \$M at average USD/INR rate for respective periods

**EPS Growth** YoY + 22.0% 22.2 21.4 18.2 Q2'22 Q1'23 Q2'23

#### EBIT in \$M at average USD/INR rate for respective periods

#### **Consistent Operating Cash Flow Generation**

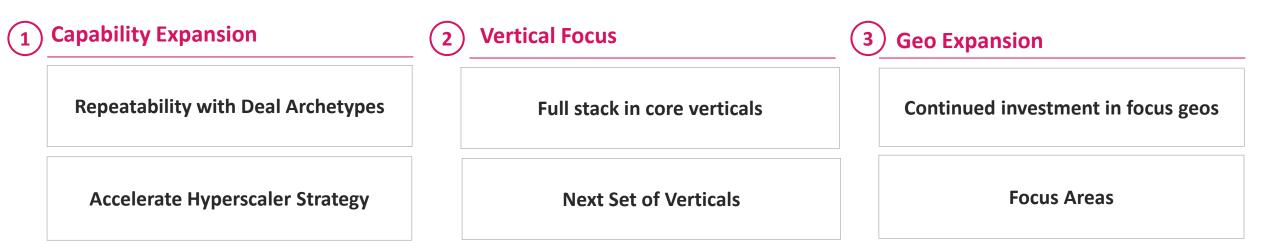


Net Operating Cash flow as per MDA disclosures; Converted at average USD/INR for respective periods

#### Basic EPS in INR for respective periods

© Mphasis 2022 Proprietary and confidential information I 10/21/2022

### The 4 Pillars of our Growth Strategy



#### 4) Account Specific Playbook: A pillar added to weather the current macro environment


Leading the Client- Proactive Deal Motion	Act 'NOW' to gain wallet share
Shift from Run to Change	Protect the Core
Cost Take out Motions	

# In Summary ...

- Direct growth is 19.2% in Q2'23; growth impacted by mortgage slowdown and furlough
- **Multiple KPIs moving in the right direction** with our tribe-based propositions paying off:
  - Track record in winning large deals sustained with two large deals in Q2'23 (US\$110 mn)
  - Continued share gains with key clients; Strong Top-5/Top-10/Top-20 client LTM growth, Diversification of growth with client mining metrics across revenue buckets consistently strengthening with strong NCA growth
  - Majority of our pipeline is tribe-driven and is up 18% QoQ
- **Capacity build-up (***using the pyramid***)** aligns with demand visibility and in line with our strategy of supply side transformation; Q2'23 exit utilization is ~400 bps higher than Q2'23 average
- Growth-accretive margin stance ensures predictable margin performance in the stated band while providing room to make essential investments and managing supply headwinds
- Convergence of headwinds such as macro economic / political factors in the post pandemic era induces uncertainty



- Continued growth focus in uncertain macro
  - Good operating metrics in Q2 (Application centric growth)
  - Continuing market-share gains with clients across tiers and verticals
  - Select pockets of weakness; supported by continued strong pipeline across broad set of clients
  - Expansion of the addressable market with competency build-up (including M&A) and market expansion
  - Account centric growth strategy continues to yield desired results
- Target operating (EBIT) margin band of 15.25-17% through all four quarters of FY23
  - Continue to invest in consolidating positions in select growth accounts





Link to financial data for the past three years: https://www.mphasis.com/home/corporate/investors.html



© Mphasis Proprietary and confidential information I October 21, 2022 © Mphasis 2022 Proprietary and confidential information I 10/21/2022

#### Awards & Recognitions: Q2 2023



© Mphasis 2022 Proprietary and confidentia PEAK Matrix®Assessment 2022