

Ref No: PSPPROJECT/SE/12/21-22

June 18, 2021

Corporate Relations Department BSE Limited Floor 25, P.J. Towers, Dalal Street, Mumbai- 400 001 Scrip code: 540544

Listing Department
National Stock Exchange of India Limited
Exchange Plaza, Bandra Kurla Complex,
Bandra (East), Mumbai – 400 051
Scrip Symbol: PSPPROJECT

Dear Sir/Madam,

Subject: Investor Presentation for the quarter and year ended March 31, 2021

Pursuant to Regulation 30 of the SEBI (Listing Obligations and Disclosure Requirements) Regulations, 2015, please find enclosed herewith the Investor Presentation for the quarter and year ended March 31, 2021.

Kindly take the same on your record.

Thanking You,

For PSP Projects Limited

Mittali Christachary

Company Secretary and Compliance officer

Encl: As above.



Safe Harbor Statement

This document does not constitute or form part of and should not be construed as an offer to sell or issue or the solicitation of an offer to buy or acquire securities of the Company or any of its subsidiaries or its joint ventures or affiliates in any jurisdiction or as an inducement to enter into investment activity. No part of this document, nor the fact of its distribution, should form the basis of, or be relied on in connection with, any contract or commitment or investment decision whatsoever. This document is not financial, legal, tax or other product advice.

This document has been prepared by the Company based on information available to them for use at a non-deal road show presentation by the Company for selected recipients for information purposes only and does not constitute a recommendation regarding any securities of the Company or any of its subsidiaries or its joint ventures or affiliates. The information has not been independently verified. No representation, warranty, guarantee or undertaking (express or implied) is made as to, and no reliance should be placed on, the accuracy, completeness or correctness of any information, including any estimates, targets and opinions, contained herein, and no liability whatsoever is accepted as to any errors, omissions or misstatements contained herein and, accordingly, none of the Company, its advisors and representative and any of its or their affiliates, officers, directors, employees or agents, and anyone acting on behalf of such persons accepts any responsibility or liability whatsoever, in negligence or otherwise, arising directly or indirectly from this document or its contents or otherwise arising in connection therewith.

The Company may alter, modify or otherwise change in any manner the contents of this document, without obligation to notify any persons of such change or changes.

This document contains certain supplemental measures of performance and liquidity that are not required by or presented in accordance with Indian Accounting Standards or Indian GAAP, and should not be considered an alternative to profit, operating revenue or any other performance measures derived in accordance with Indian Accounting Standards or Indian GAAP or an alternative to cash flow from operations as a measure of liquidity of the Company.

The statements contained in this document speak only as at the date as of which they are made, and the Company expressly disclaims any obligation or undertaking to supplement, amend or disseminate any updates or revisions to any statements contained herein to reflect any change in events, conditions or circumstances on which any such statements are based. By preparing this presentation, none of the Company, its management, and their respective advisers undertakes any obligation to provide the recipient with access to any additional information or to update this presentation or any additional information or to correct any inaccuracies in any such information which may become apparent.

This presentation is not an offer of securities for sale in the United States. Securities may not be offered or sold in the United States absent registration or an exemption from registration.

This presentation contains forward-looking statements based on the currently held beliefs and assumptions of the management of the Company, which are expressed in good faith and, in their opinion, reasonable. Forward-looking statements involve known and unknown risks, uncertainties and other factors, which may cause the actual results, financial condition, performance, or achievements of the Company or industry results, to differ materially from the results, financial condition, performance or achievements expressed or implied by such forward-looking statements. Given these risks, uncertainties and other factors, recipients of this document are cautioned not to place undue reliance on these forward-looking statements.

By accessing this presentation, you accept that this disclaimer and any claims arising out of the use of the information from this presentation shall be governed by the laws of India and only the courts in Ahmedabad, Gujarat, India and no other courts, shall have jurisdiction over the same.



PSP Projects Limited | A Snapshot

- Incorporated in August 2008, PSP Projects Limited is a construction company offering a diversified range of construction and allied services
- One-Stop-Shop solution providing planning and design to construction and post-construction solutions
- Proven track record in delivering on-time and quality projects across diverse industry segments and projects
- Leveraging technology and best industry practices
- Focus on industrial, institutional and high profile government projects
- Long-standing relationships with customers who have provided repeat business
- Promoter has over 22 years of experience in the industry
- Consolidated Financials: FY21 (Rs. Lakhs) | Revenue: INR 1,24,086; EBITDA: INR 13,252; PAT: INR 8,104.



13

Years of existence

166

Projects completed*

42

Projects under execution*

4,12,097

(Rs. Lakhs) Order book*







Our Journey at a Glance

2008 August

Incorporation

2009 April

Acquired business of BPC Projects

2009 December

Awarded project to construct Medical College & Hospital for Leading Medical Socitey, Ahmedabad

2010 May

Awarded project for work for Beautification of riverfront

2011 January

Awarded order to construct 72 Meter High Hospital, Ahmedabad

2011 December

Awarded project for construction of CM's office

2011

SAP Implementation

2014 March

Started design & build project for Affordable Housing in Ahmedabad

2014

P.S.Patel (CMD) profiled In "Business Game Changers -Shoonya Se Shikhar" Book

2017 January

Participated in Vibrant Gujarat Global Trade Show 2017

2017 May

PSP Projects Listed on NSE & BSE

2017 October

Awarded a large project by leading Diamond association in Surat

2018 October

"Top Challengers" Award -Construction World Global Awards 2018

2018 December

Most Respected
Entrepreneur
Award
(Construction) to
Shri P.S. Patel by
Hurun Report
India

2019 September

Fastest Growing Construction & Engineering company by CREDAI during CREDAI's Gujarat Growth Ambassadors Summit, 2019

2019 October

"Company of the year - Real Estate" by ZEE Business at Dare to Dream Awards

2019 October


"Second Fastest
Growing
Construction
Company in Small
Category" & "Top
Challengers" Awards
- Construction World
Global Awards 2019

2020 October

"Second Fastest
Growing
Construction
Company in Small
Category" & "Top
Challengers" Awards
- Construction World
Global Awards 2020



PROMINENT PROJECTS COMPLETED IN FY21



Zydus Hospital Sitapur (EPC Project)



PROMINENT PROJECTS COMPLETED IN FY21





Medical College & Hospital at Dahod (EPC Project)





R&D and Research Centers in Gujarat



PROMINENT PROJECTS COMPLETED IN FY21






Beautification of Ahmedabad C.G. Road



PROMINENT PROJECTS - SMART CITY



Prestige Fintech

IBIS Hotel by Brigade

BSE Brokers Forum

World Trade Center

Brigade International Finance Center

The Signature by Hiranandani



PROMINENT PROJECTS



COMMERCIAL BUILDING AT GIFT CITY



ZYDUS CORPORATE HOUSE AT AHMEDABAD



PUNISKA HEALTHCARE PLANT



BANGALORE MILK UNION DAIRY PLANT AT KANAKPURA, KARNATAKA



GRAND MERCURY HOTEL AT GIFT CITY FOR BRIGADE GROUP



MEDICAL COLLEGE AND HOSPITAL FOR DHARAMSINGH DESAI UNIVERSITY (DDU)



PROMINENT PROJECTS







RIVER FRONT DEVELOPMENT



HOSPITAL PROJECT



BRIGADE INTERNATIONAL FINANCIAL CENTRE AT GIFT CITY



ZYDUS HOSPITALS



DAIRY PROJECT



AFFORDABLE HOUSING PROJECT



GOVERNMENT PROJECT



PRECAST FACTORY







- Factory Building Work Completed
- Machinery Installed Automation Testing Work in process
- Supporting Building and GD work in process





Our Key Strengths



Track Record of Successful Project Execution



Robust Order Book and Growing Pre-qualification Credentials



Long-standing Relationships with Customers, providing Repeat Business



One-stop-shop Solution from Planning to Design to Construction to Fit Out



Backed by Investments in Hard and Soft Infrastructure



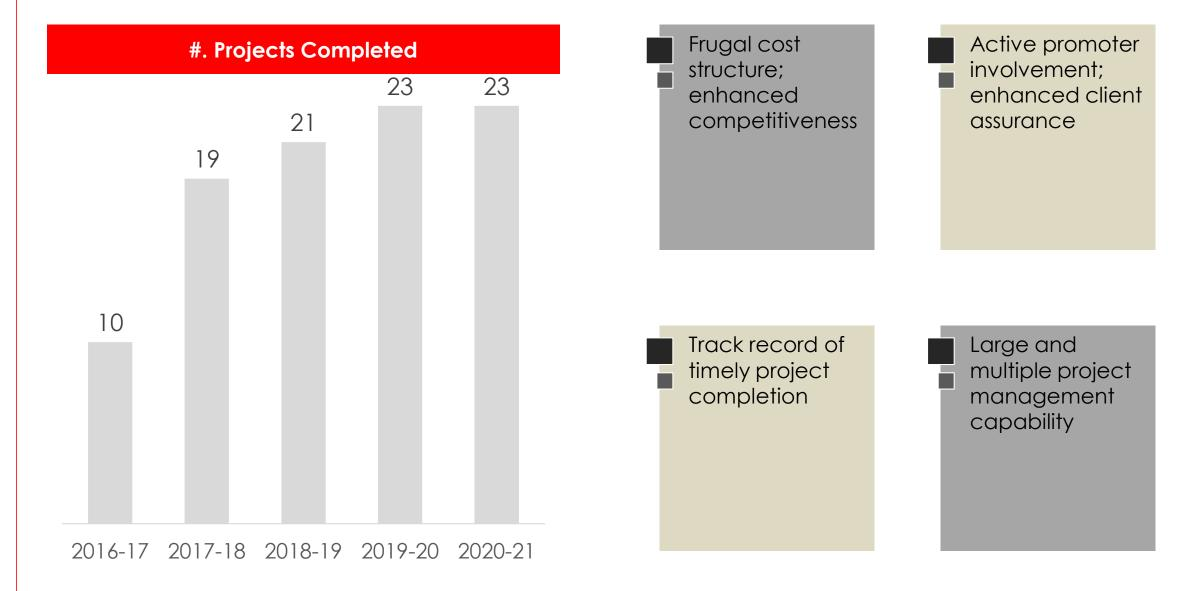
Promoter with Several Decades of Experience, Supported by Experienced Professionals



Robust Financial Performance and Financial Strength



Strong Track Record of Successful Project Execution (1/2)





Strong Track Record of Successful Project Execution (2/2)



Industrial Projects

Construction of industrial buildings for Pharmaceutical, Food Processing, Engineering as well as other manufacturing facilities

Constructed industrial facilities for Pharmaceuticals Cos., Tyre Co. Dairy Cos., Engineering Co., etc.

> Number of Projects Completed - 59



Institutional Projects

Construction of buildings for Hospitals and Healthcare services, Educational Institutes, Malls, Hospitality services and Corporate Offices

Constructed several Hospitals across Gujarat, Commercial Projects at GIFT City, Educational & Hostel building for Leading Education Institutes; etc.

> Number of Projects Completed - 68



Government Projects

Focus only on prestigious government projects

Executed projects including CM's Office, Riverfront Development project, Renovation of Vidhansabha Building

Number of Projects Completed - 22



Government Residential Projects

Execution of prestigious government affordable residential projects

Design-build of affordable high-rise residential buildings cum commercial under the Mukhya Mantri GRUH Yojana

> Number of Projects Completed - 3



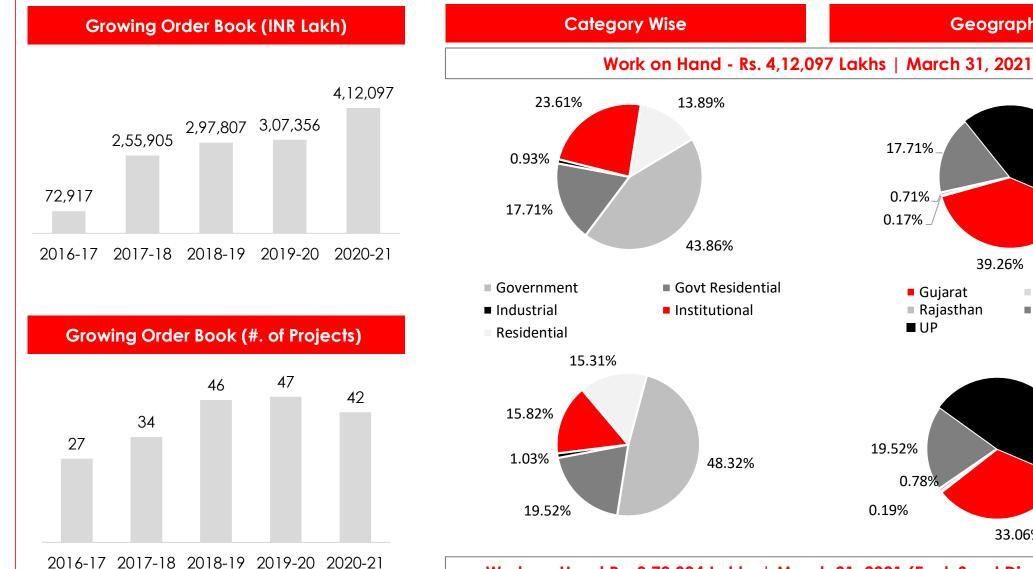
Residential Projects

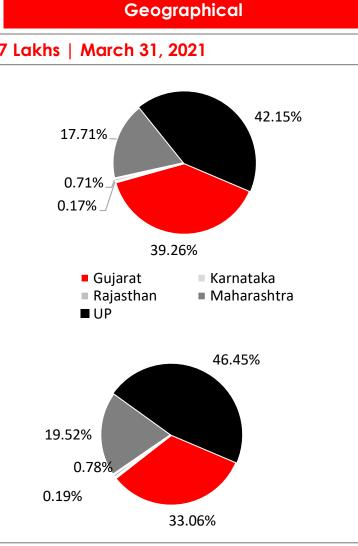
Construction of buildings for Group Housing and Townships Construction of Independent Residences for select private customers

> Number of Projects Completed - 14



Robust Order Book and Growing Pre-Qualification Credentials





Work on Hand Rs. 3,73,934 Lakhs | March 31, 2021 (Excl. Surat Diamond Bourse)

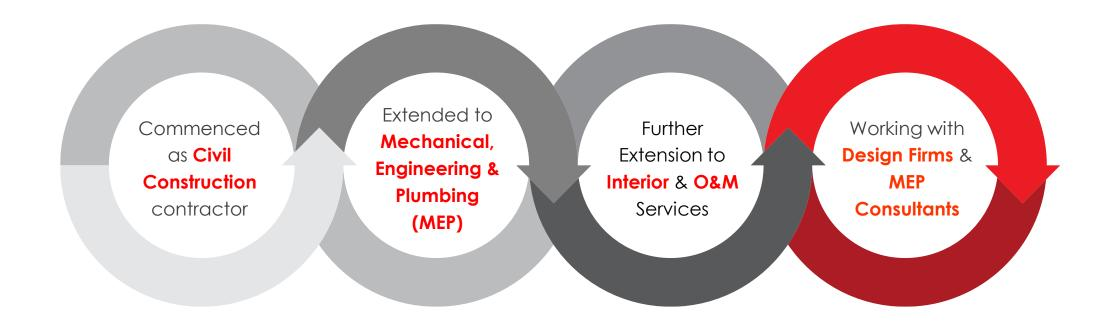


Clientele with High Quality Business

Work on Hand as on March 31, 2021 - (Major Projects) [Rs. in Lakhs]						
DESCRIPTION OF PROJECT	LOCATION	NAME OF THE CLIENT	CONTRACT VALUE	OUTSTANDING CONTRACT VALUE		
MEDICAL COLLEGES & HOSPITALS AT 7 LOCATIONS	UTTAR PRADESH	PUBLIC WORKS DEPARTMENT	1,49,134	149,134		
EWS HOUSING PROJECT	MAHARASTRA	MUNICIPAL CORPORATION	60,140	60,140		
RESIDENTIAL PROJECT	GUJARAT	PRIVATE DEVELOPER	49,768	49,768		
SURAT DIAMOND BOURSE MAIN CONTRACT WORKS	GUJARAT	SDB DIAMOND BOURSE	1,77,500	38,163		
DEVELOPMENT OF SHRI KASHI VISHWANATH DHAM	UTTAR PRADESH	PUBLIC WORKS DEPARTMENT	33,900	24,563		
IIM AHMEDABAD	GUJARAT	INDIAN INSTITUTE OF MANAGEMENT	32,822	21,636		
AFFORDABLE HOUSING PROJECT	MAHARASTRA	MUNICIPAL CORPORATION	15,755	12,846		
A HIGH-RISE AND A LOW-RISE BUILDING AT S.G. HIGHWAY	GUJARAT	A PRIVATE DEVELOPER	10,109	9,826		
RESIDENTIAL COMPLEX AT DAHEJ	GUJARAT	PHARMA COMPANY	8,258	6,798		
PHOENIX MALL	GUJARAT	SGH REALTY LLP	13,909	5,493		
MULTI-TENANTED OFFICE	GUJARAT	DALAL STREET COMMERCIAL COOPERATIVE SOCIETY LTD.	13,465	5,361		
REHAB & RESCUE (R&R) PROJECT	GUJARAT	PRIVATE COMPANY	8,010	5,331		



One-Stop-Shop Solution



Providing Complete Solution – Design to Construction to Fit Out



Promoter & Key Managerial Personnel with Several Decades of Experience



Prahaladbhai Shivrambhai Patel

Chairman, Managing
Director & CEO

First Generation Entrepreneur and has experience of over 22 years in the Construction Industry

Holds bachelor's degree in civil engineering

Featured in book "Business Game Changer: Shoonya Se Shikhar" by Prakash Biyani and Kamlesh Maheshwari

Received "The Dena Bank Hercules Award" by Gujarat Innovation Society for Innovation and Quality in India's Construction and Infrastructure Sector

Awarded "Most Respected Entrepreneur Award - (Construction)" by Hurun Report India



Mahesh PatelSenior Vice President - Operations

He has been with the company since inception Holds a diploma in civil engineering



Maulik PatelVice President - Procurement

Associated with company since company's establishment Attended the course for bachelor's degree in commerce



Ably Supported by Experienced Professionals (2/2)



Pooja Patel is the Executive Director of our company

Bachelor's degree in civil engineering from Gujarat Technological University and post-graduate diploma in financial management from Ahmedabad Management Association

Actively involved in the execution of the projects for past 5 years and is presently looking after the Surat Diamond Bourse Project

Represented our company at the Indian Concrete Institute Chapter-1, Ahmedabad



Sagar Patel is the Executive Director of our company.

Bachelor's degree in civil engineering from Gujarat Technological University.

He is actively involved in functional areas including project planning, tendering, contracts, and execution.



Hetal Patel is the Chief Financial Officer of our company

Member of the Institute of Chartered Accountants of India and holds a masters degree in commerce from Gujarat University

Also a certified internal auditor from the Institute of Internal Auditors

Experience in accounts and finance

With our company for past 7 years



Viplav Shah has holds the position as Vice President - Planning.

Diploma in Construction
Technology from School of
Building Science &
Technology (Currently CEPT
University) and
Management Education
Program from IIM
Ahmedabad.

He brings 23 years of experience in the construction field.



Mittali Christachary is the Company Secretary and Compliance Officer of our company

Associate member of the Institute of company Secretaries of India (ICSI)

Holds a bachelor's degree in commerce and a bachelor's degree in law from Gujarat University

5 years of experience in all Company Secretarial functions and Compliances



Ably Supported by Experienced Professionals (2/2)



Ramjibhai Parmar is the General Manger - Tender of our company
Diploma in civil engineering
Associated with our company for over 8 Years



Pratik Thakkar is General Manager - Business Development of our company

Attended the course for bachelor's degree in commerce and diploma in marketing management

Experience in Business Development

Associated with our company for past 6 years



Dhananjay Mori is ManagerHuman Resources at our company

Hold a bachelor's degree in commerce from Saurastra University and a master's degree in human resource management from Gujarat Vidyapith

11 years of experience in human resource function



Sanjay Kumar Rai is the Senior SAP/IT Manager at our company

Attended the course for bachelor's degree in science from Ch. Charan Singh University (Meerut) and completed honours diploma in computer from NIIT

Experience in IT and SAP support across Packing, Chemical, Textile, Steel and Automobile industry

Working with our company October 2018



Pushpesh Singh is Manager
– Contracts of our company
Bachelor's degree in civil
engineering from Gujarat
University

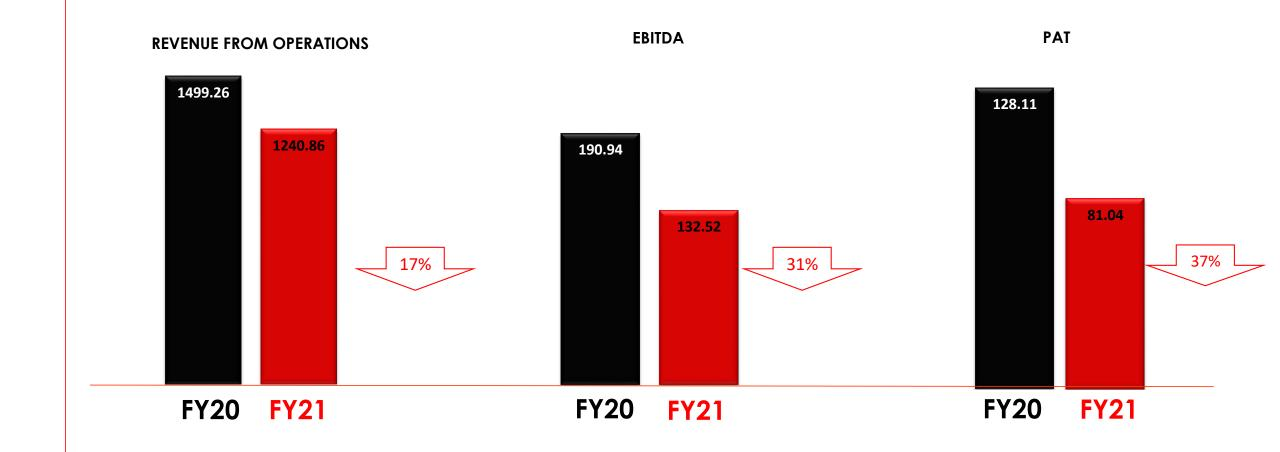
11 years of experience in construction industry

8 years of experience with Larsen & Toubro



Financial Snapshot (Consolidated)

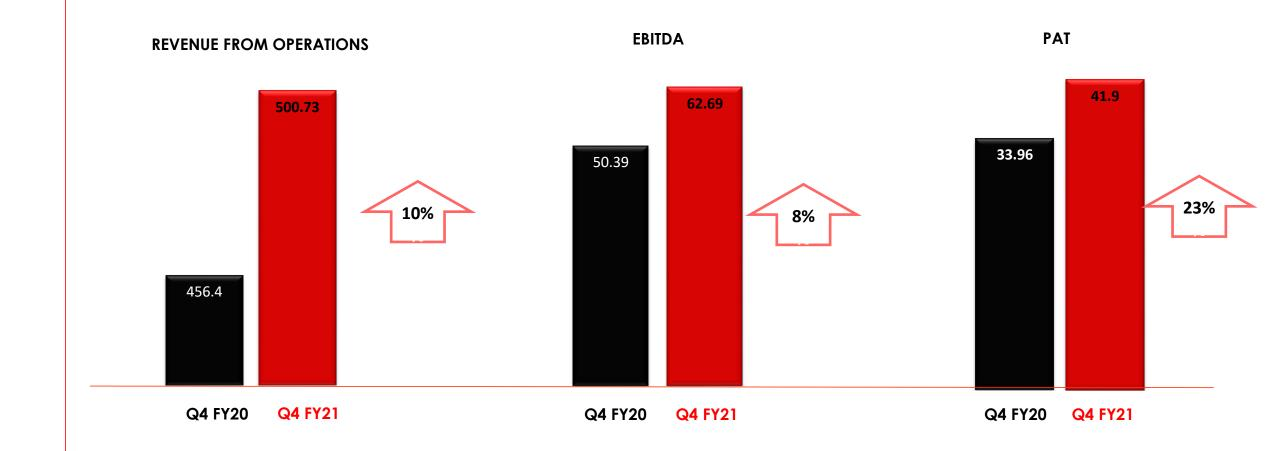
RESULT SUMMARY FY21 (RS. CR.)





Financial Snapshot (Consolidated)

RESULT SUMMARY Q4 FY21 (RS. CR.)



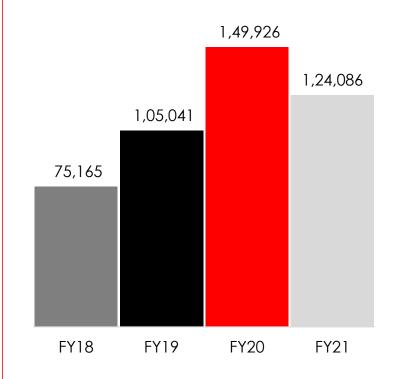
Revenue from Operations -Operating Cost

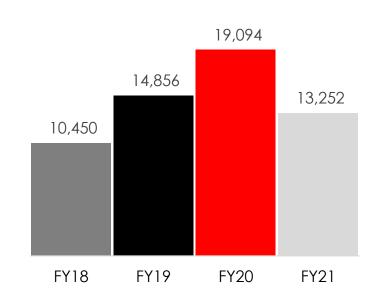


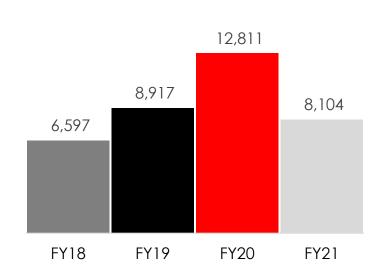
Business Robustness in Numbers (Consolidated)

Revenue from Operations (Rs. Lakhs)
#CAGR: 18.19%

EBITDA (Rs. Lakhs) #CAGR: 8..24% PAT (Rs. Lakhs) #CAGR: 7.10%



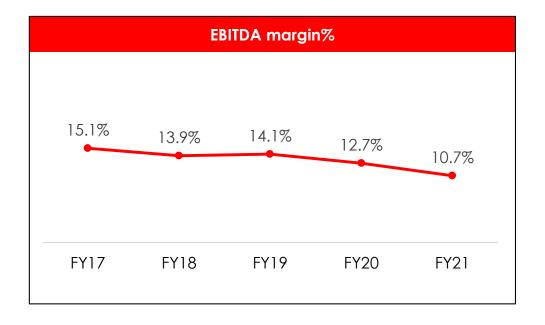




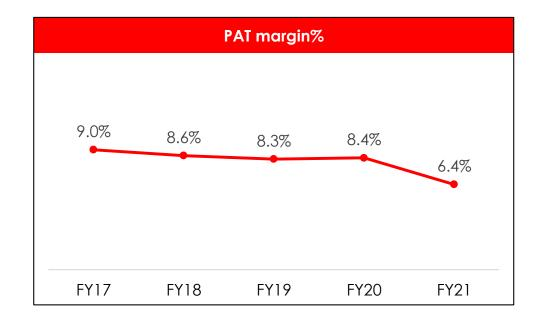
Revenue from Operations - Operating Cost



Business Robustness in Numbers (Consolidated)

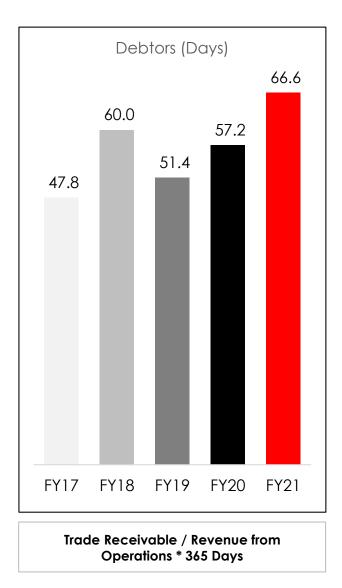


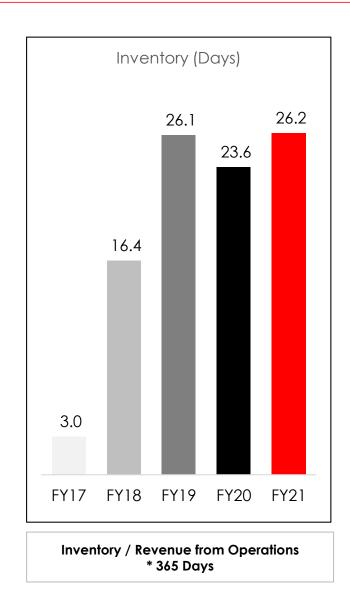
EBITDA / Revenue from Operations

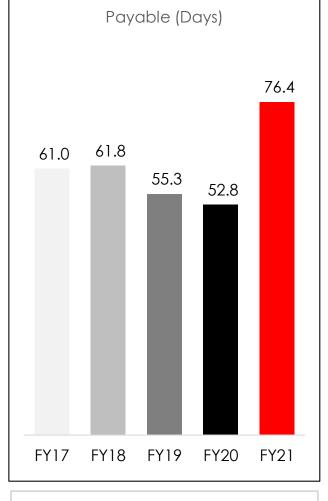


Profit After Tax / Total Revenue

Business Robustness in Numbers (Consolidated)







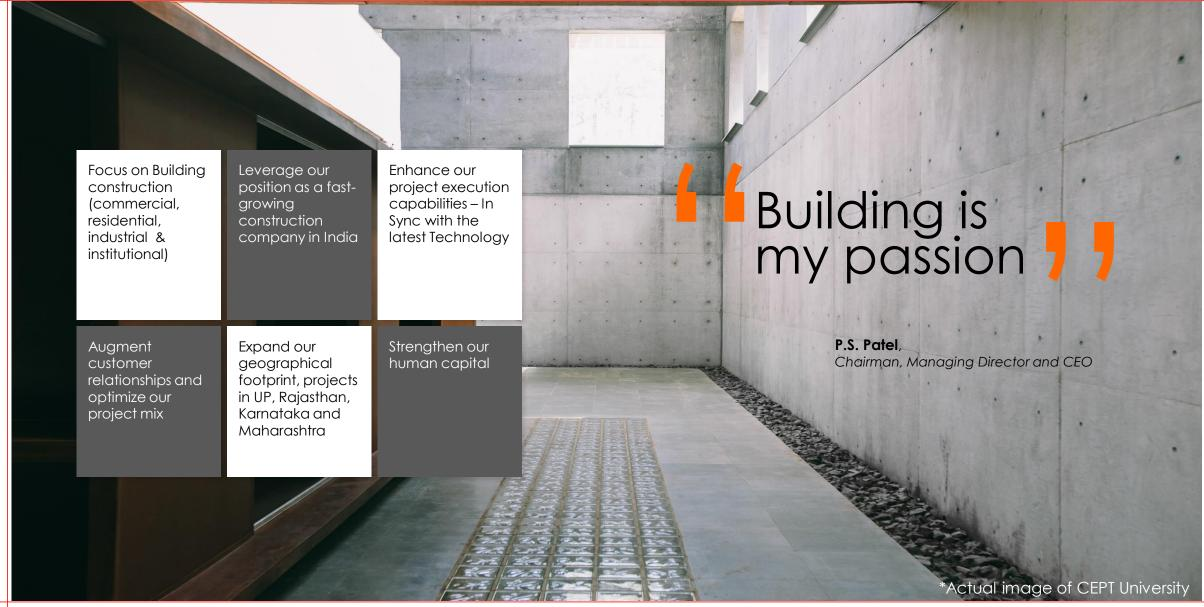
Trade Payables / Revenue from Operations * 365 Days



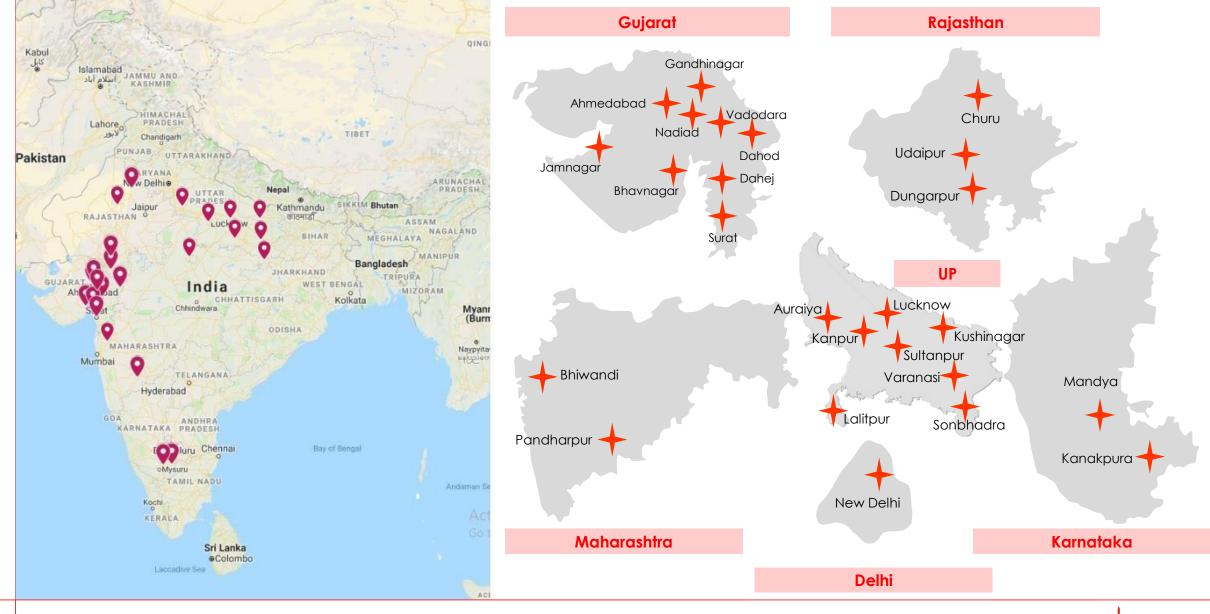




Key Strategies



Growing Geographical Foot Print – Locations for Current & Past Projects



Awards and Recognition (1/3)



EXCELLENT CONTRACTOR OF THE YEAR 2015-16



OF THE YEAR" TO OUR PROJECT GHB NARANPURA - 2016



QUALITY MARK AWARD 2017



PROJECT - "THE SIGNATURE BY
HIRANANDANI"



THE MOST ADMIRED

MULTIDISCIPLINARY CONSTRUCTION

COMPANY OF THE YEAR (GUJARAT)

2015-16



CONSTRUCTION WORLD'S TOP
CHALLENGERS OF 2017-18



CSR EXCELLENCE FOR
"OUTSTANDING CONTRIBUTION"



JURY AWARD BY "GUJARAT CONTRACTOR ASSOCIATION"



Awards and Recognition (2/3)



SPECIAL COMMENDATION FOR
BUILDING HIGH QUALITY AND
INNOVATIVE INFRASTRUCTURE" BY
"CNBC BAJAR"



FASTEST GROWING
CONSTRUCTION & ENGINEERING
COMPANY BY CREDAL GUJARAT



FLICITATION TO OUR PROJECT
GUJARAT VIDHANSABHA AS "IGBC
NEW BUILDING - GOLD" 2019



"COMPANY OF THE YEAR CONSTRUCTION" BY ZEE BUSINESS
"DARE TO DREAM AWARDS"



SECOND FASTEST GROWING
CONSTRUCTION COMPANY AND "TOP
CHALLENGERS AWARDS" 2019



ICI-ULTRATECH OUTSTANDING
STRUCTURE AWARDS 2020 (STATE) IN
THE CATEGORY – COMMERCIAL
AWARDED TO OUR PROJECT ""ONE42"



ICI-ULTRATECH OUTSTANDING STRUCTURE
AWARDS 2020 (REGIONAL) IN THE CATEGORY
- INSTITUTIONAL AWARDED TO OUR PROJECT LILAVATI LIBRARY AT CEPT"



ICI-ULTRATECH OUTSTANDING STRUCTURE
AWARDS 2020 (REGIONAL) IN THE
CATEGORY - MASS HOUSING AWARDED
TO OUR PROJECT "GHB NARANPURA"



Awards and Recognition – Mr. P.S.Patel (3/3)



HERCULES AWARD 2017 BY GUJARAT INNOVATION SOCIETY (GIS)



MOST RESPECTED ENTERPRENURE AWARD (CONSTRUCTION) TO BY HURUN REPORT INDIA 2018, Dec 13th



2019



THE ACE ACHIEVERS AWARD BY TV9 GUJARATI 2019



PATIDAR UDHYOG RATNA AWARD BY SARDARDHAM 2020



TIMES INSPIRING ENTERPRENURE AWARD FOR THE FASTEST GROWING CONSTRUCTION COMPANY OF THE YEAR 2020





Annual Financial Performance (Standalone) – Profit & Loss Statement

FY21 Audited Standalone Financial Results for the Quarter and Year ended March 31, 2021

(Rs. In Lakhs)

Particulars	Q4 FY21	Q3 FY21	Q4 FY20	Q-o-Q	Y-o-Y	FY 21	FY 20	Y-o-Y
Revenue from Operations	50,072.64	39,015.86	45,639.70	28%	10%	1,24,086.24	1,49,925.77	-17%
Cost of materials consumed including WIP	15,252.17	14,010.00	15,575.92			39,576.77	53,505.34	
Construction Expenses	26,751.32	18,476.36	23,017.90			64,442.68	70,042.26	
Employee benefits expense	1,421.79	1,369.25	1,582.04			5,089.37	5,944.04	
Other expenses	441.12	467.46	412.00			1,496.09	1,336.50	
Total Operating Expenses	43,866.40	34,323.07	40,587.86	28%	8%	1,10,604.91	1,30,828.14	-15%
EBITDA	6,206.24	4,692.79	5,051.84	32%	23%	13,481.33	19,097.63	-29%
EBITDA Margin (%)	12.39%	12.03%	11.07%			10.86%	12.74%	
Other Income	381.54	379.90	741.03			1,692.09	2,477.53	
Finance costs	455.26	301.39	417.02			1,469.12	1,463.80	
Depreciation	676.21	643.92	761.64			2,563.76	2,669.17	
Profit Before Tax and Exceptional Item	5,456.31	4,127.38	4,614.21	32%	18%	11,140.54	17,442.19	-36%
Exceptional Gain/(Loss)(net of tax)	-	(274.11)	-			(274.11)	_	
Profit Before Tax and after Exceptional Item	5,456.31	3,853.27	4,614.21	42%	18%	10,866.43	17,442.19	-38%
Tax Expense	1,387.72	1,061.44	1,187.61			2,787.39	4,516.16	
Other comprehensive income	18.99	(3.26)	(11.58)			9.22	(13.14)	
Profit After Tax	4,087.58	2,788.57	3,415.02	47%	20%	8,088.26	12,912.89	-37%
PAT Margin (%)	8.10%	7.08%	7.36%			6.43%	8.47%	
EPS (INR)	11.30	7.75	9.52			22.44	35.91	



Annual Financial Performance (Standalone) – Statement of Assets & Liabilities

Particulars	As at March 31, 2021 (Audited)	As at March 31, 2020 (Audited)
ASSETS		
(1) Non current Assets		
(a) Property, Plant and Equipment	11,494.34	10,645.34
(b) Capital Work-In-Progress	4,164.72	-
(c) Other Intangible Assets	124.34	143.66
(d) Financial Assets		
(i) Investments	78.37	442.37
(ii) Loans	2,574.55	2,751.59
(iii) Other Financial Assets	9,922.36	11,916.56
(e) Deferred Tax Asset (Net)	919.04	578.99
(f) Other Non Current Assets	646.72	251.35
Total Non-Current Assets	29,924.44	26,729.86
(2) Current Assets		
(a) Inventories	8,920.91	9,683.35
(b) Financial Assets		
(i) Trade receivables	22,203.74	22,400.00
(ii) Cash and cash equivalents	11,533.18	4,121.16
(iii) Bank Balances other than (ii) above	11,342.34	15,552.17
(iv) Loans	854.50	1,191.04
(v) Other Financial Assets	10,722.39	12,843.37
(c) Other Current Assets	3,536.57	3,407.33
Total Current Assets	69,113.63	69,198.42
Total Assets	99,038.07	95,928.28

Particulars	As at March 31, 2021 (Audited)	As at March 31, 2020 (Audited)
EQUITY AND LIABILITIES		
(1) Equity		
(a) Equity Share Capital	3,600.00	3,600.00
(b) Other Equity	50,199.27	42,111.01
Total Equity	53,799.27	45,711.01
LIABILITIES		
(2) Non-Current liabilities		
(a) Financial Liabilities		
(i) Borrowings	278.33	403.69
(b) Provisions	79.05	39.81
Total Non-Current Liabilities	357.38	443.50
(3) Current Liabilities		
(a) Financial Liabilities		
(i) Borrowings	6,804.88	6,822.30
(ii) Trade Payables		
- Total outstanding dues of micro		
enterprises and small enterprises	1,014.65	757.37
- Total outstanding dues of creditors other		
than micro enterprises and small		
enterprises	24,973.75	20,871.50
(iii) Other Financial Liabilities	2,838.25	2,053.75
(b) Other Current Liabilities	8,457.11	19,113.98
(c) Provisions	99.94	69.66
(d) Current Tax Liabilities (Net)	692.84	85.21
Total Current Liabilities	44,881.42	49,773.77
Total Liabilities	45,238.80	50,217.27
Total Equity and Liabilities	99,038.07	95,928.28



Annual Financial Performance (Consolidated) – Profit & Loss Statement

FY21 Audited Consolidated Financial Results for the Quarter and Year ended March 31, 2021

(Rs. In Lakhs)

Particulars	Q4 FY 21	Q3 FY 21	Q4 FY 20	Q-o-Q	Y-o-Y	FY 21	FY 20	Y-o-Y
Revenue from Operations	50,072.64	39,015.86	45,639.70	28%	10%	1,24,086.24	1,49,925.93	-17%
Cost of materials consumed including WIP	15,252.17	14,010.00	15,575.92			39,576.77	53,505.34	
Construction Expenses	26,751.32	18,476.36	23,017.41			64,442.86	70,044.68	
Employee benefits expense	1,421.79	1,369.25	1,583.43			5,089.71	5,948.66	
Other expenses	378.53	659.92	424.00			1,725.17	1,333.34	
Total Operating Expenses	43,803.81	34,515.53	40,600.76	27%	8%	1,10,834.51	1,30,832.02	-15%
EBITDA	6,268.83	4,500.33	5,038.94	39%	24%	13,251.73	19,093.91	-31%
EBITDA Margin (%)	12.52%	11.53%	11.04%			10.68%	12.74%	
Other Income	363.42	374.81	748.48			1,665.78	2,416.63	
Finance costs	459.88	292.21	427.37			1,500.79	1,505.58	
Depreciation	676.21	643.92	761.71			2,563.76	2,669.55	
Profit Before Tax	5,496.16	3,939.01	4,598.34	40%	20%	10,852.96	17,335.41	-37%
Tax Expense	1,322.58	1,068.35	1,189.17			2,758.33	4,504.49	
Other comprehensive income	16.30	(2.55)	(13.27)			9.78	(20.17)	
Profit After Tax	4,189.88	2,868.11	3,395.90	46%	23%	8,104.41	12,810.75	-37%
PAT Margin (%)	8.31%	7.28%	7.32%			6.44%	8.41%	
EPS (INR)	11.60	8.11	9.48			22.65	35.69	



Annual Financial Performance (Consolidated) – Statement of Assets & Liabilities

Particulars	As at March 31, 2021	As at March 31, 2020
ASSETS		
(1) Non current Assets		
(a) Property, Plant and Equipment	11,494.34	10,645.34
(b) Capital Work-In-Progress	4,164.72	-
(c) Other Intangible Assets	124.34	143.66
(d) Financial Assets		
(i) Investments	66.68	65.68
(ii) Loans	2,472.98	2,668.28
(iii) Other Financial Assets	9,922.54	11,916.74
(e) Deferred Tax Asset (Net)	973.14	696.40
(f) Other Non Current Assets	646.72	251.35
Total Non-Current Assets	29,865.46	26,387.45
(2) Current Assets		
(a) Inventories	8,920.91	9,683.35
(b) Financial Assets		
(i) Trade receivables	22,653.74	23,517.51
(ii) Cash and cash equivalents	11,560.36	4,132.33
(iii) Bank Balances other than (ii) above	11,342.34	15,552.17
(iv) Loans	554.50	691.04
(v) Other Financial Assets	10,698.57	12,828.44
(c) Other Current Assets	3,536.69	3,407.33
(d) Current Tax Assets (Net)	-	94.87
Total Current Assets	69,267.11	69,907.04
Total Assets	99,132.57	96,294.49

Particulars	As at March 31, 2021	As at March 31, 2020
EQUITY AND LIABILITIES		
(1) Equity		
(a) Equity Share Capital	3,600.00	3,600.00
(b) Other Equity	49,989.95	41,818.16
Equity attributable to owners of Holding Company	53,589.95	45,418.16
Non-Controlling Interests	-	68.68
Total Equity	53,589.95	45,486.84
LIABILITIES		
(2) Non-Current liabilities		
(a) Financial Liabilities		
(i) Borrowings	278.33	403.69
(b) Provisions	79.05	39.81
Total Non-Current Liabilities	357.38	443.50
(3) Current Liabilities		
(a) Financial Liabilities		
(i) Borrowings	7,095.33	7,321.32
(ii) Trade Payables		
- Total outstanding dues of micro enterprises		
and small enterprises	1,014.65	757.37
- Total outstanding dues of creditors other than		
micro enterprises and small enterprises	24,973.76	20,923.29
(iii) Other Financial Liabilities	2,838.50	2,056.46
(b) Other Current Liabilities	8,465.02	19,115.70
(c) Provisions	105.14	104.80
(d) Current Tax Liabilities (Net)	692.84	85.21
Total Current Liabilities	45,185.24	50,364.15
Total Liabilities	45,542.62	50,807.65
Total Equity and Liabilities	99,132.57	96,294.49





Thank You

PSP Projects Limited

'PSP House',
Opp. Celesta Courtyard,
Opp. Lane of Vikramnagar Colony,
Iscon-Ambli Road,
Ahmedabad - 380058

