

# Tourism Finance Corporation of India Ltd.

#### H1FY23 INVESTOR PRESENTATION







#### Safe Harbor



This presentation has been prepared by **Tourism Finance Corporation of India Limited** (the "Company") solely for your information. By accessing this presentation, you are agreeing to be bound by the trailing restrictions.

This presentation does not constitute or form part of any offer or invitation or inducement to sell or issue, or any solicitation of any offer or recommendation to purchase or subscribe for, any securities of the Company, nor shall it or any part of it or the fact of its distribution form the basis of, or be relied on in connection with, any contract or commitment thereof. In particular, this presentation is not intended to be a prospectus or offer document under the applicable laws of any jurisdiction, including India. No representation or warranty, express or implied, is made as to, and no reliance should be placed on, the fairness, accuracy, completeness or correctness of the information or opinions contained in this presentation. Such information and opinions are in all events not current after the date of this presentation. There is no obligation to update, modify or amend this communication or to otherwise notify the recipient if information, opinion, projection, forecast or estimate set forth herein, changes or subsequently becomes inaccurate.

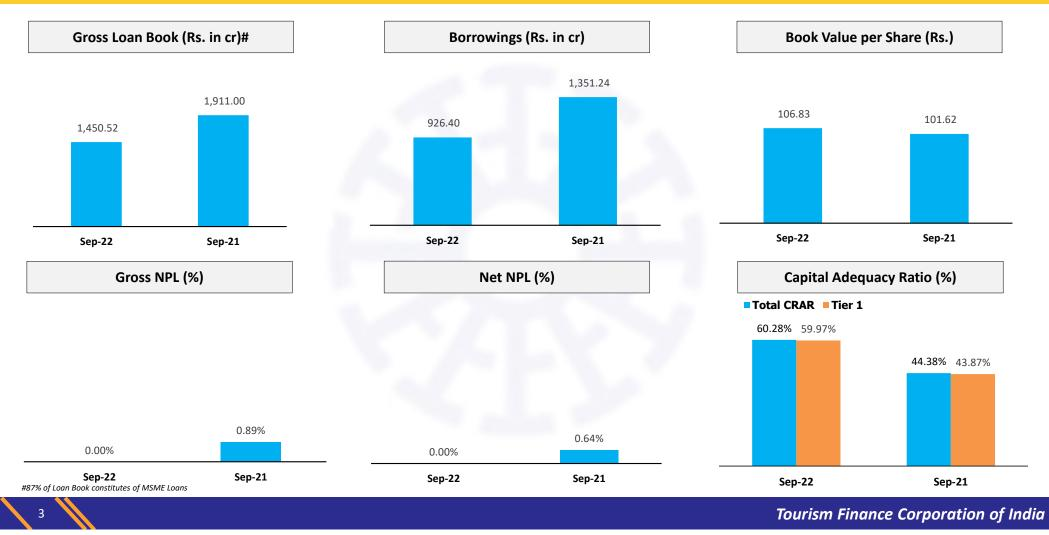
Certain statements contained in this presentation that are not statements of historical fact constitute "forward-looking statements." You can generally identify forward-looking statements by terminology such as "aim", "anticipate", "believe", "continue", "could", "estimate", "expect", "intend", "may", "objective", "goal", "plan", "potential", "project", "pursue", "shall", "should", "will", "would", or other words or phrases of similar import. These forward-looking statements involve known and unknown risks, uncertainties, assumptions and other factors that may cause the Company's actual results, performance or achievements to be materially different from any future results, performance or achievements expressed or implied by such forward-looking statements or other projections. Important factors that could cause actual results, performance or achievements to differ materially include, among others: (a) our ability to successfully implement our strategy, (b) our growth and expansion plans, (c) changes in regulatory norms applicable to the Company, (d) technological changes, (e) investment income, (f) cash flow projections, and (g) other risks.

This presentation is for general information purposes only, without regard to any specific objectives, financial situations or informational needs of any particular person. The Company may alter, modify or otherwise change in any manner the content of this presentation, without obligation to notify any person of such change or changes.



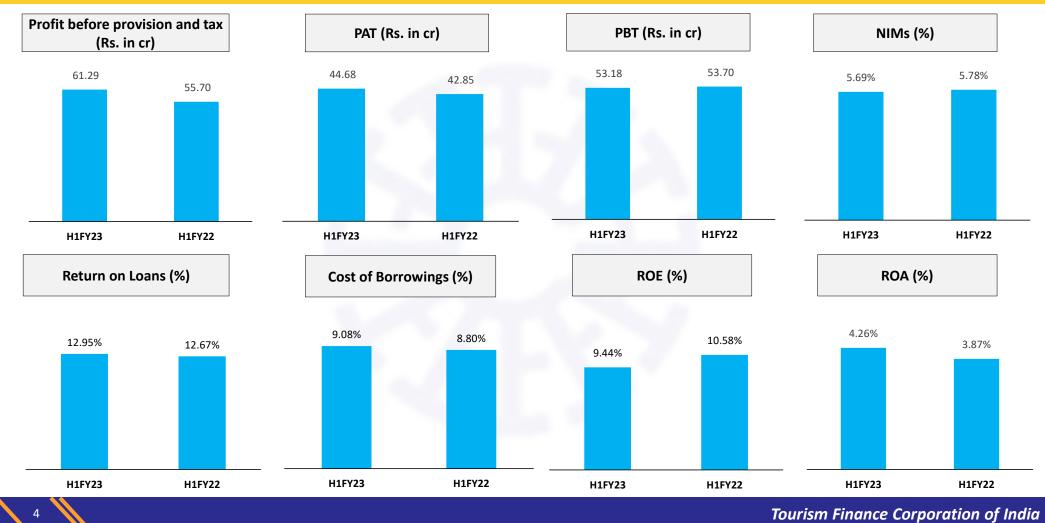
### H1FY23 – Financial Highlights





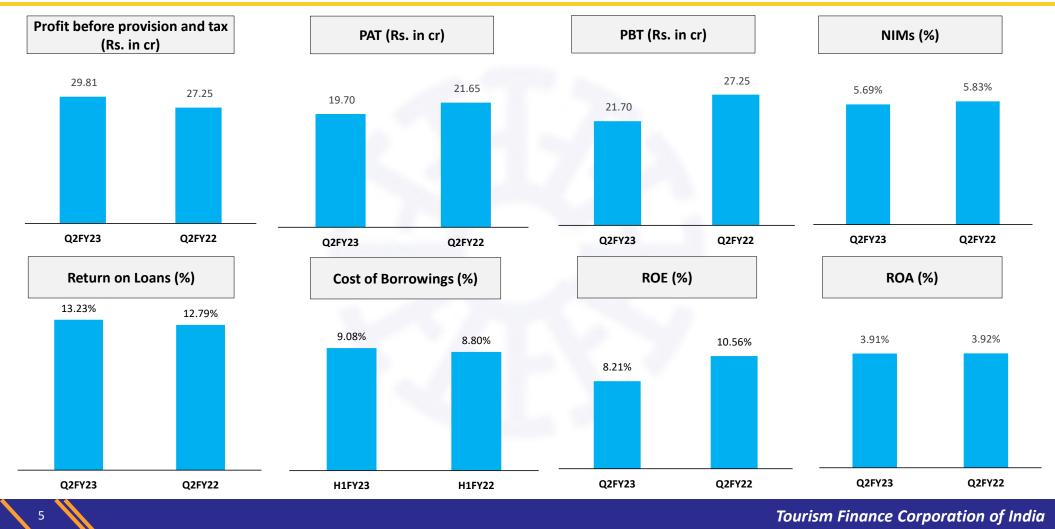


#### H1FY23 – Financial Highlights



### Q2FY23 – Financial Highlights







### Profit & Loss Statement – Q2FY23 and H1FY23

Particulars (Rs. Crs.)	Q2FY23	Q2FY22	H1FY23	H1FY22
Income				
Interest Income	51.10	64.27	108.00	127.81
Interest Expense	22.43	32.04	48.37	63.85
Net Interest Income	28.67	32.23	59.63	63.96
Other Income	6.58	1.45	12.49	3.83
Net Total Income	35.25	33.68	72.12	67.79
Expenditure				
Employee Expenses	2.79	3.59	5.73	7.56
Depreciation and Amortization expense	0.47	0.33	0.90	0.61
Other Expenses	2.18	2.51	4.20	3.92
Total Expenditure	5.44	6.43	10.83	12.09
Pre Provision and pre fair value diminution operating profit	29.81	27.25	61.29	55.70
Provisions and diminution in fair value	8.11	-	8.11	2.00
Profit Before Tax	21.70	27.25	53.18	53.70
Тах	2.00	5.60	8.50	10.85
Profit After Tax	19.70	21.65	44.68	42.85
Other Comprehensive Income	3.16	-	3.16	-
Total Comprehensive Income (PAT + OCI)	22.86	21.65	47.84	42.85

Tourism Finance Corporation of India

6

#### Balance Sheet for H1FY23

Particulars (Rs. in Cr.)	Sep-22	Sep-21	
Assets			
Financial Assets	1,902.57	2,190.58	
Cash & Cash Equivalents	80.58	104.89	
Bank balance other than cash & cash equivalents	11.40	27.09	
Receivables	1.44	0.17	
Loans & Advances			
Gross Loans & Advances	1450.52	1911.00	
Loan to Employees (Net)	0.18	0.18	
Less: Unamortised upfront fee	1.97	2.99	
Less: Impairment Loss/ ECL	16.95	31.12	
Net Loans & Advances	1431.78	1877.07	
Investments	360.77	161.40	
Other Financial Assets	16.60	19.96	
Non - Financial Assets	41.02	43.10	
Current Tax Assets (Net)	15.99	17.59	
Deferred Tax Assets (Net)	7.74	7.17	
Property Plant & Equipment and Right to Use Assets	15.77	17.35	
Intangible Assets under Development and Other Intangible Assets	0.46	0.40	
Other non-financial assets	1.06	0.59	
Assets classified as held for sale	5.31	5.31	
Total Assets	1,948.90	2,238.99	

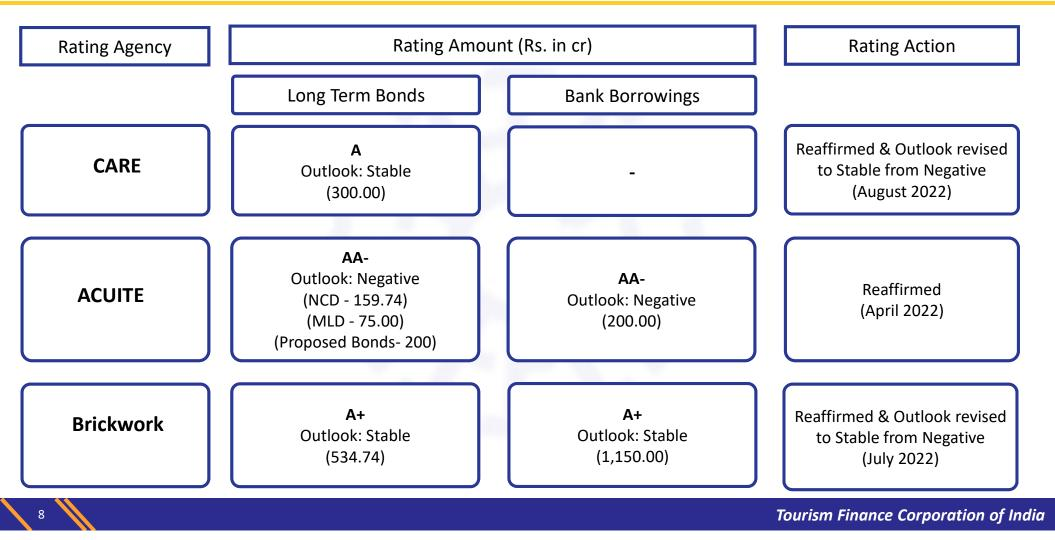
Particulars (Rs. in Cr.)	Sep-22	Sep-21	
Liabilities			
Financial Liabilities	972.93	1,409.17	
Trade Payable	-	0.26	
Secured/Unsecured Debentures	422.77	689.98	
Bank Borrowings	497.47	656.44	
Other financial Liabilities	52.69	62.49	
Non - Financial Liabilities	2.38	2.00	
Provisions	0.80	1.48	
Other non-financial liabilities	1.58	0.52	
Equity	973.59	827.82	
Equity Share Capital	90.37	80.72	
Reserves & Surplus	883.22	747.10	
Total Liabilities	1,948.90	2,238.99	





### Credit Rating Reaffirmed





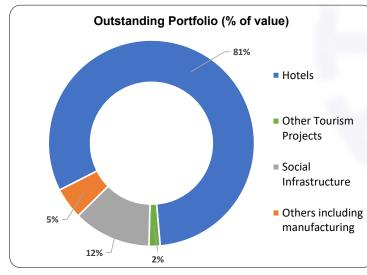


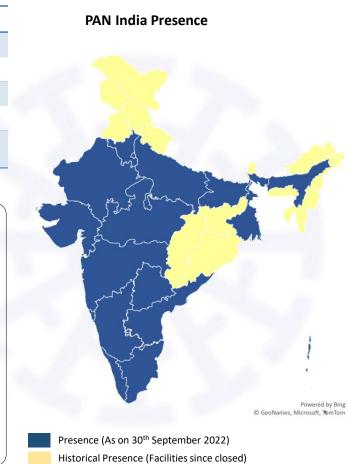


# PAN India presence with Track Record of over 30 Years

#### **Multiple Project Sanctions**

Particulars	Projects	Rs. Crs.
Cumulative Sanctioned	919	12676
Cumulative Disbursement	557	8134
Cumulative Closed	498	6575
Cumulative Write-offs	10	108
Outstanding Projects as on date	49	1451





State/Cities	# Projects
Uttar Pradesh	9
Maharashtra	5
Gujarat	5
Rajasthan	5
Madhya Pradesh	3
Haryana	3
Tamil Nadu	3
Karnataka	3
Andhra Pradesh	2
Goa	2
West Bengal	2
Delhi	1
Telangana	1
Kerala	1
Andaman & Nicobar	1
Assam	1
UT of Chandigarh	1
Bihar	1
Total	49

Note: Map not to scale. All data, information, and maps are provided "as is" without warranty or any representation of accuracy, timeliness or completeness



Tourism Finance Corporation of India

10





## Track record of Consistent Performance



### **Financial Performance Summary**

Rs. cr.	2017-18	2018-19	2019-20	2020-21	2021-22	Sep-22
	(Audited)	(Audited)	(Audited)	(Audited)	(Audited)	(Unaudited)
Gross Interest Income	186.18	210.56	240.23	247.61	247.89	108.00
Net Interest Income	80.49	107.25	119.51	117.5	127.85	59.63
Profit before tax	106.98	113.64	97.45	99.86	107.9	53.18
Profit after tax	77.48	86.25	81.02	80.75	85.32	44.68
Equity share capital	80.71	80.71	80.71	80.71	90.37	90.37
Reserves and surplus	587.35	648.97	665.76	703.73	838.30	875.03
Tangible Net worth	668.07	729.68	746.47	784.44	928.67	965.40
Total Borrowings	1306.26	1326.64	1451.24	1363.60	1278.74	926.40
Earnings per share(Rs.)	9.33	10.69	10.04	10.00	10.01	4.94
Book Value(Rs.)	82.77	90.4	92.48	97.18	102.76	106.83
Debt: Equity Ratio	1.96:1	1.82:1	1.94:1	1.74:1	1.38:1	0.96:1
CRAR(%)	39.9	39.01	37.54	39.87	54.59	60.28
Gross NPLs	33.3	87.14	44.82	69.48	13.54	-
Gross NPLs(%)	2.15	5.14	2.5	3.51	0.74	-
Net NPLs	1.22	47.62	28.9	56.13	6.77	-
Net NPLs(%)	0.08	2.81	1.61	2.84	0.37	-
Loan Book	1,550.16	1,693.82	1,793.54	1,976.64	1,834.35	1450.52
Return on Loans & Advances(%)	12.18	11.81	12.73	12.34	12.6	12.95%
Cost of Borrowings(%)	8.96	9.15	9.24	9.05	8.8	9.08%
NIM(%)	5.37	5.21	5.51	5.31	5.77	5.69%

12

Tourism Finance Corporation of India





# Eminent Board & Experienced Management Team

#### **Eminent Board of Directors**





S. Ravi

Non- Executive Chairman of the Board



Koppara Sajeeve Thomas

Director



G D Mundra Director



S C Sekhar Independent Director



Bapi Munshi Independent Director



Thankom T Mathew Independent Director



Anoop Bali Whole Time Director & CFO



#### Key Managerial Personnel...





Mr. Anoop Bali Whole Time Director & CFO

- Masters in Business Administration.
- Has over 32 years of experience in Credit appraisal, Monitoring & Recovery, NPA/Stressed Asset Management, Legal Matters, Risk Management, Accounts & Finance, Treasury and Resource Management, Corporate Advisory, etc.
- Has expertise in development of varied hospitality projects, branding and financial structuring.
- Eminent speaker at various tourism forums and has played key role in tourism planning with several State Governments/ Ministry of Tourism, Govt of India.



#### **Experienced Team of Professionals**





#### Mrs. Charu Singh, President

- Has over 2 decades of experience in project finance, appraisals & corporate finance functions with focus on tourism, urban infrastructure & manufacturing sectors
- Joined TFCI in 1997 and has contributed across multiple domains viz. credit appraisals, project monitoring & follow-up, credit risk management, NPA resolution and various consultancy assignments
- Holds an MBA (Finance) degree and is a qualified Cost Accountant (ICMAI). She is also an Certified Associate of Indian Institute of Bankers (CAIIB)



#### Mr. Debashish Dutta, Senior Vice President

- Has over 15 years of experience across Debt Syndication, Resource Mobilization, Business Development, managing Financial Institutions and Public Relations
- Holds a MBA degree and BE in Computer Technology



#### Mr. Rajiv Singh, Vice President

- Has over 2 decades of experience with listed companies, public financial institution in Company Secretary functions, Accounts Finance, Resource Mobilisation, Banking operations, Risk Management, Treasury, RBI Compliances etc.
- An associate member of Institute of Company Secretaries of India(ICSI) Institute of Cost Accountants of India(ICMAI) and holds Bachelor of Law Degree(LLB) from Delhi University He is also a Certified Associate of Indian Institute of Bankers (CAIIB)



#### Mr. Sanjay Ahuja, Vice President and Company Secretary

- Having over 28 years of experience in corporate laws and governance related matters
- Fellow Member of the Institute of Company Secretaries of India, member of Institute of Cost Accountants of India and is a Law Graduate
- Joined TFCI in 1995 and has contributed across multiple domains viz Corporate Laws compliances, Human Resource, Administration, Risk Management, treasury and resource raising etc.



### Thank You





Mr. Sanjay Ahuja, Company Secretary Email id: <u>complianceofficer@tfciltd.com</u> Website : <u>www.tfciltd.com</u>

