

3-160, Panasapadu, Kakinada 533 005 Andhra Pradesh . India off +91 884 2383902 - 4 (3 lines) fax +91 884 2383905 - 6 kkd@apexfrozenfoods.com

CIN: L15490AP2012PLC080067

Date: 12.02.2021

To The General Manager, Department of Corporate Services, Bombay Stock Exchange Limited, PhirozeJeejeebhoy Towers, Dalal Street, Mumbai- 400001.

Scrip Code: 540692

To The General Manager, Listing Department, National Stock Exchange of India Limited Exchange Plaza, Plot No C/1, G Block, Bandra Kurla Complex, Bankdra (East), Mumbai - 400 051.

Scrip Symbol: APEX

Dear Sir's,

Investor Presentation - Q3/9M FY21- Reg.

Disclosure of information pursuant to Regulation 30 read with Part A of Schedule III of the SEBI (Listing Obligations and Disclosure Requirements) Regulations, 2015.

In compliance with Regulation 30 read with Part A of Schedule III of the SEBI (Listing Obligations and Disclosure Requirements) Regulations, 2015 and the Company's Code of Practices and Procedure for Fair Disclosure of Unpublished Price Sensitive Information, kindly find enclosed copy of the Q3/9M FY21 Investor Presentation of the Company.

Please take the same on your records.

Thanking you

Yours faithfully, for Apex Frozen Foods Limited

S.Sarojini,

8. Rove PY

Company Secretary & Compliance officer

Encl:a/a





Apex Frozen Foods

Result Presentation

Q3/9M FY21

Safe Harbour



This presentation and the accompanying slides (the "Presentation"), which have been prepared by Apex Frozen Foods Ltd (the "Company") solely for information purposes and do not constitute any offer, recommendation or invitation to purchase or subscribe for any securities and shall not form the basis or be relied on in connection with any contract or binding commitment whatsoever. No offering of securities of the Company will be made except by means of a statutory offering document containing detailed information about the Company.

This Presentation has been prepared by the Company based on information and data which the Company considers reliable, but the Company makes no representation or warranty, express or implied, whatsoever, and no reliance shall be placed on, the truth, accuracy, completeness, fairness and reasonableness of the contents of this Presentation. This Presentation may not be all inclusive and may not contain all of the information that you may consider material. Any liability in respect of the contents of, or any omission from, this Presentation is expressly excluded. All product names, logos, and brands are property of their respective owners. All company, product and service names used in this presentation are for identification purposes only. Use of these names, logos, and brands does not imply endorsement.

Certain matters discussed in this Presentation may contain statements regarding the Company's market opportunity and business prospects that are individually and collectively forward-looking statements. Such forward-looking statements are not guaranteeing of future performance and are subject to known and unknown risks, uncertainties and assumptions that are difficult to predict. These risks and uncertainties include, but are not limited to, the performance of the Indian economy and of the economies of various international markets, the performance of the industry in India and world-wide, competition, the company's ability to successfully implement its strategy, the Company's future levels of growth and expansion, technological implementation, changes and advancements, changes in revenue, income or cash flows, the Company's market preferences and its exposure to market risks, as well as other risks. The Company's actual results, levels of activity, performance or achievements could differ materially and adversely from results expressed in or implied by this Presentation. The Company assumes no obligation to update any forward-looking information contained in this Presentation. Any forward-looking statements and projections made by third parties included in this Presentation are not adopted by the Company and the Company is not responsible for such third-party statements and projections





Key Business Updates – Q3/9M FY21

Key Business Updates



Shrimp Sales (MT)

- Shrimp sales in Q3FY21 were impacted largely due to:
 - Covid-19 led demand slowdown in Out-of-Home food consumption
 - Shipping-container shortage

Financial Performance

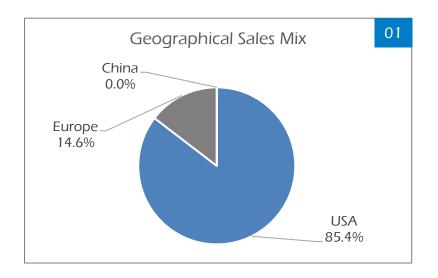
- The impact on revenue was in-line with that of shrimp volumes sold; However, a higher share of Ready-to-Eat products improved the average realization (\$ per kg) by ~8% y-o-y and ~3% q-o-q
- Profitability was impacted by higher unabsorbed fixed costs on account of lower utilization of the recently expanded capacity (net increase of ~14,000 MT)

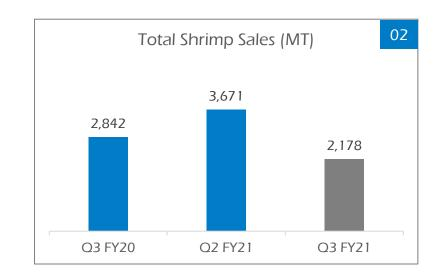
Other Updates

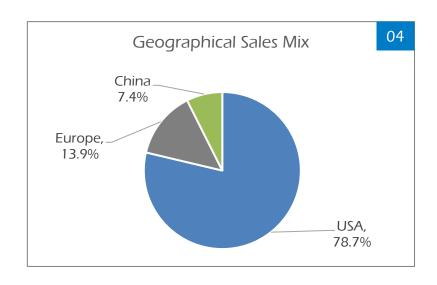
- Hatchery expansion: The Unit-II of Ongole hatchery is likely to be completed by end of FY21
- In-line with its business strategy, the Company is nearing the completion of consolidation of in-house farming operations

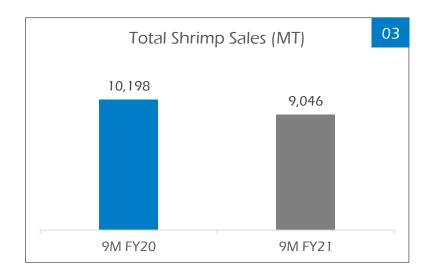
Operational Highlights











Income Statement Highlights



Standalone (Rs mn)	Q3 FY21	Q3 FY20	Y-o-Y %	Q2 FY21	Q-o-Q %	9M FY21	9M FY20	Y-o-Y %
Net revenue	1,561	1,952		2,622		6,366	6,864	
Other income	11	43		16		53	137	
Total Income	1,572	1,995	-21.2	2,638	-40.4	6,419	7,001	-8.3
Raw material	1,097	1,359		1,739		4,320	4,824	
Employee expenses	73	109		119		296	340	
Other expenses	283	241		338		1,030	964	
EBITDA	119	286	-58.5	441	-73.1	772	873	-11.6
EBITDA margin	7.6%	14.4%	-	16.7%	-	12.0%	12.5%	-
Depreciation & amortisation	47	37		67		170	98	
Finance cost	40	31		35		115	88	
Profit Before Tax	32	219	-85.5	339	-90.6	487	688	-29.1
Tax expenses	9	6		87		128	173	
Profit After Tax	23	212	-89.4	252	-91.1	359	515	-30.2
PAT margin	1.4%	10.7%	-	9.6%	-	5.6%	7.4%	-
Other comprehensive income	1	-20		1		-5	7	
Total Comprehensive Income	24	193		253		355	522	
Diluted EPS (Rs)	0.72	6.80	-89.4	8.06	-91.1	11.49	16.47	-30.2





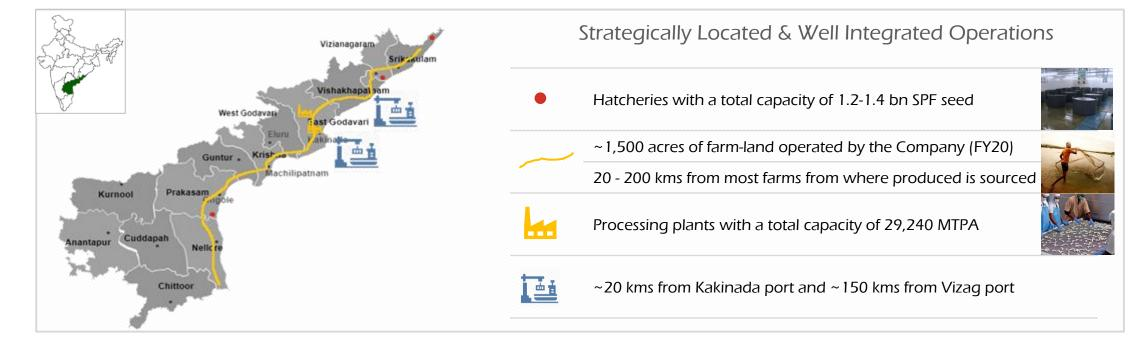
Company At a Glance

One of the Leading Exporters of Processed Shrimp in India



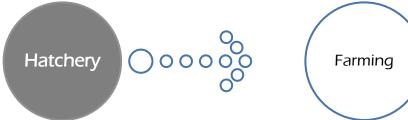
- Commenced business operations in 1995, Apex Frozen Foods has grown to become one of the leading shrimp processors in India
- Diversified customer base of Food Companies, Retail Chains, Restaurants, Club Stores and Distributors across the key markets
- Well integrated operations with presence across the value chain Hatchery,
 Farming, Processing and Exporting of Shrimp






Hatchery | Stepping-stone for Ensuring Quality Produce









Process: Production of Specific Pathogen Free (SPF) shrimp seed | Typical cycle of 40 – 50 days







Phase – II (Ongole)

Currently under construction

Likely completion in current fiscal

Location: North of Vizag

Commenced: Year 2016

Location: Srikakulam

Commenced: Year 2019

Location: Ongole Commenced: Year 2019



Combined breeding capacity of ~1.2 to 1.4 bn Specific Pathogen Free seed for Captive + Outside Sales

Farming | Critical Cushion for Consistent Supply

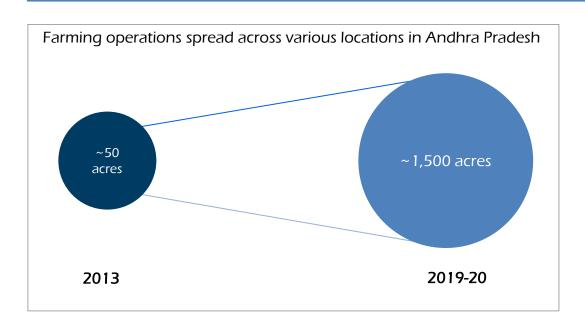








Process: Cultivation of shrimp, which are reared in ponds in a bio-secured environment | Typical cycle of 90 - 120 days



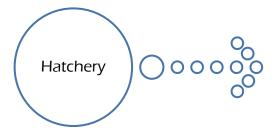




Caters to a part of the in-house raw material requirement; the balance is purchased directly from farmers across the states of Andhra Pradesh, Orissa, Bengal, Gujarat

Processing | Doubling of Capacity and Expanding the Product Line...









Process: Washing, Weighing, Beheading, Grading, Peeling, De-veining, Cooking and Freezing



Kakinada Plant:

Capacity: 9,240 MTPA Cold Storage: 1,000 MT

G. Ragampeta Plant:Capacity: 20,000 MTPA
Cold Storage: 2,500 MT







100% of the finished product (Frozen Shrimp) is exported primarily to markets like the USA, EU and China

...Moving up the Value Chain with 'Ready-to-Eat' Product Offerings





Head On, Whole
Headless, Shell-on,

Easy Peel



Peeled Product

Peeled, Deveined, Tail-on
Peeled Un-deveined, Tail-on
Peeled, Deveined, Tail-off
Peeled, Un-deveined
Peeled and Deveined



Specialty Product

Butterfly Shrimp
Skewered Shrimp
Seasoned Shrimp



Ready to Eat

Cooked Peeled & De-veined Tail-on

Cooked in Shell

Shrimp Rings

Dusted and Breaded


Par-fried Shrimp

Of the 20,000 MTPA capacity at the new plant, 5,000 MTPA is towards Ready-to-Eat (new product line)

Key Factors to Consider for the Sector









Demand Slowdown

Being an export-oriented sector, any slowdown in consumption in key markets like the USA, EU and South East Asia will have an adverse impact on India's shrimp exports

Disease Related

Highly susceptible to outbreak of diseases, which can have a detrimental effect on the availability of raw material (shrimp)

Volatile Pricing

Global imbalances in demandsupply can impact pricing. Exchange rate fluctuations can amplify the volatility

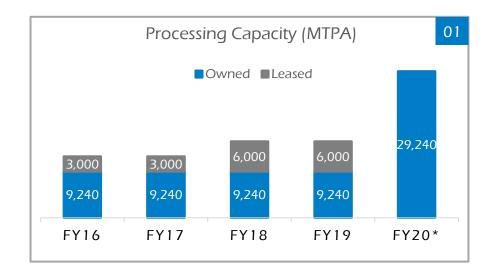


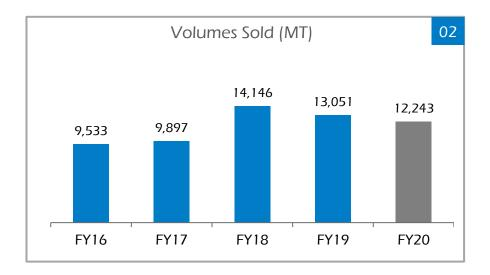


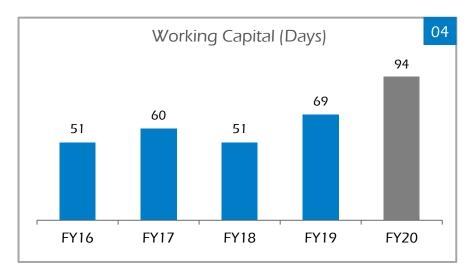
Annexures

Operational Highlights – Yearly Trend









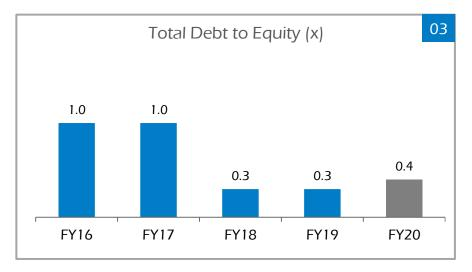


Figure 01: *Discontinued operations at the leased facility and commenced operations at the new processing plant in G. Ragampeta Figure 04: Working capital days increased due to enhanced Hatchery operations since FY19 and inventory build-up towards end of FY20 led by the Covid-19 pandemic

Income Statement – Yearly Trend



Profit & Loss (Rs mn)	FY16	FY17	FY18	FY19	FY20
Net revenue	6,035	6,987	9,986	8,747	8,271
Other income	47	106	199	215	190
Total income	6,083	7,093	10,185	8,962	8,461
Raw material	4,510	5,317	7,031	5,810	5,735
Employee expenses	233	249	389	482	437
Other expenses	884	977	1,466	1,559	1,228
EBITDA	455	549	1,299	1,111	1,060
EBITDA margin (%)	7.5%	7.7%	12.8%	12.4%	12.5%
Depreciation	49	63	87	109	146
Finance cost	104	112	87	65	106
Profit Before Tax	302	374	1,126	937	808
Tax	105	123	335	329	201
Profit After Tax	197	251	791	608	606
PAT margin (%)	3.2%	3.5%	7.8%	6.8%	7.2%

Balance Sheet – Yearly Trend

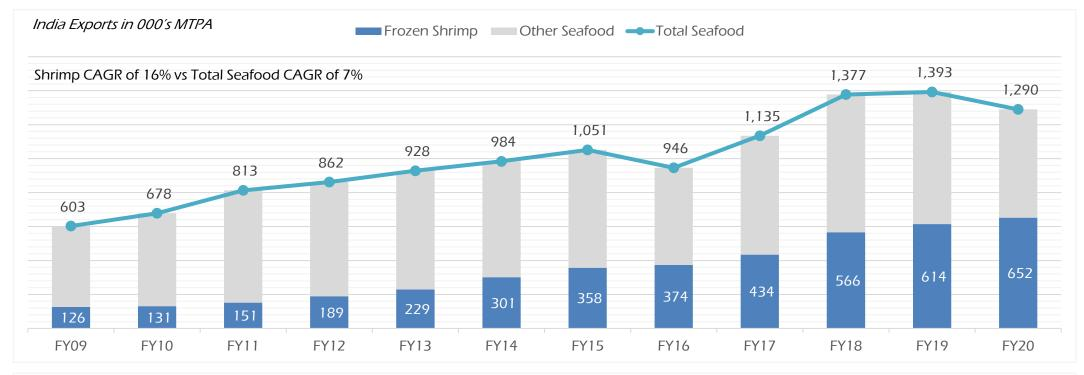


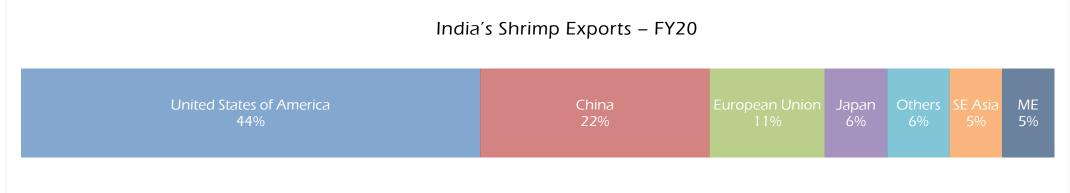
Liabilities (Rs mn)	Mar-18	Mar-19	Mar-20
Shareholder's Funds	3,023	3,551	3,959
Share capital	313	313	313
Reserves & surplus	2,710	3,238	3,646
Non-current liabilities	101	94	243
Long term borrowings	83	71	241
Other non-current liabilities	18	23	3
Current liabilities	1,187	1,453	2,063
Short term borrowings	722	958	1,197
Trade payables	266	315	453
Other current liabilities	107	51	313
Short term provisions	91	129	99
Total Liabilities	4,311	5,098	6,265

Assets (Rs mn)	Mar-18	Mar-19	Mar-20
Non-current assets	1,408	2,456	2,913
Net block	1,111	1,147	2,802
Capital work-in-progress	209	1,163	28
Other non-current assets	54	114	49
Deferred tax asset	35	33	34
Current Assets	2,902	2,641	3,352
Inventories	1,016	1,063	1,840
Trade receivables	674	935	791
Cash & cash equivalents	644	67	72
Other financial assets	184	218	162
Other current assets	384	358	486
Total Assets	4,311	5,098	6,265

India's Seafood Exports Driven by Surging Shrimp Exports ...



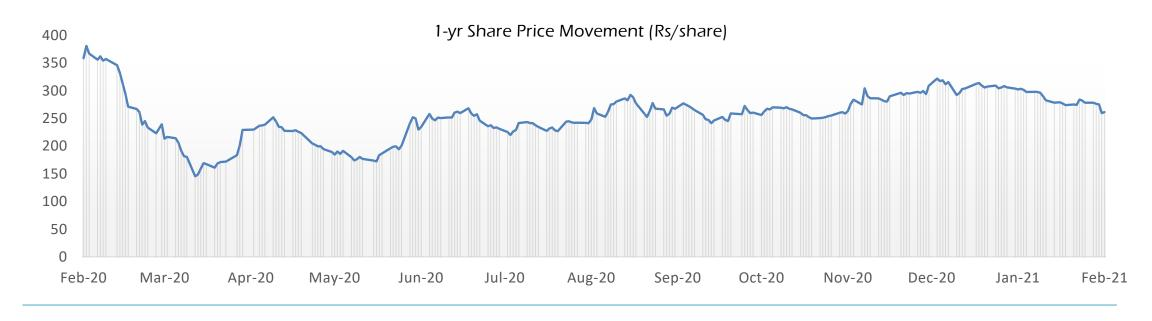




Source: MPEDA

Share Capital Information

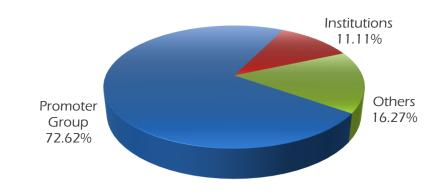




Other data (as on 12-Feb-21)

NSE / BSE code	APEX / 540692
CMP (Rs)	260.35
Market Cap (Rs mn)	8,136
# Shares (mn)	31.25
Face Value (Rs)	10.00
Sector	Aquaculture
Location	Kakinada, AP

Shareholding Pattern (as on Dec-20)



Source: BSE





Apex Frozen Foods
CIN: L15490AP2012PLC080067
Mr Subhramanya Chowdary, ED
ir@apexfrozenfoods.com



Investor Relations

Pooja Sharma / Sheetal Keswani pooja.sharma@stellar-ir.com sheetal@stellar-ir.com