

Gujarat Alkalies and Chemicals Limited

P.O. Ranoli - 391 350 (Promoted by Govt. of Gujarat)

Phone: +91-265-2232681, 3061200 Fax: +91-265-2232130 Website: www.gacl.com CIN NO: L24110GJ1973PLC002247

Ref.: SEC/SE/2021/

26th August, 2021

The General Manager Corporate Relations Department BSE Ltd.

1st Floor, New Trading Ring Phiroze Jeejeebhoy Towers Dalal Street

MUMBAI : 400 001

Company Code No.: 530001

The General Manager
Listing Department
National Stock Exchange of India Ltd.
"Exchange Plaza", C-1, Block 'G'
Bandra-Kurla Complex
Bandra (East)
MUMBAI: 400 051

Company Code No.: GUJALKALI

Dear Sir/Madam.

Reg.: 48th Annual Report of the Company for the Financial Year 2020-21 together with the Notice of 48th Annual General Meeting of the Company scheduled to be held on 23rd September, 2021.

We submit herewith the 48th Annual Report of the Company for the Financial Year 2020-21 together with the Notice of 48th Annual General Meeting of the Company scheduled to be held on Thursday, the 23rd September, 2021 at 11.00 a.m. through Video Conference (VC) / Other Audio Visual Means (OAVM).

The said Annual Report together with the Notice is also available on the Website of the Company at www.gacl.com

A copy of 48th Annual Report is being emailed to all the Shareholders of the Company whose e-mail ids are registered with the Company or R&T Agent or DPs.

This is for your information and record.

Thanking you,

Yours faithfully, For GUJARAT ALKALIES AND CHEMICALS LIMITED

fer (SSBHATT)

Mashim

COMPANY SECRETARY & CGM (LEGAL & CC)

Encl.: As above



Dahej Comples: P.O. Dahej - 392130. Tal. Vagra, Dist. Bharuch (Gujarat) INDIA Phone: +91-2641-256315/ 6 /7. Fax: +91-2641-256220.

ALWAYS STRIVING FOR ALL-ROUND GROWTH





48th Annual Report 2020-21

Gujarat Alkalies and Chemicals Limited
An ISO Certified Company (Promoted by Govt. of Gujarat)

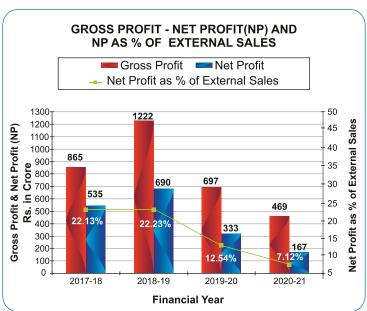


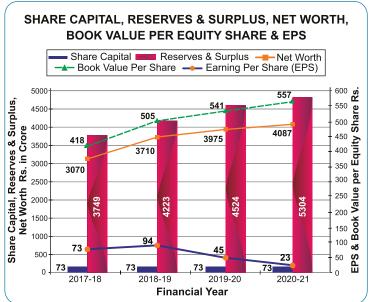
	MAIN PRODUCTS AND THEIR USERS							
SR.	PRODUCTS	PRODUC	CTION (MT)	INCREASE / (DECREASE)	POTENTIAL END USERS			
NO.	PRODUCTS	2020-21	2019-20	%	TOTENTIAL END COEKS			
1.	Caustic Soda Lye	4,17,312	4,36,445	(4.38)	Soaps and Detergents, Rayon, Textiles, Pulp and			
2.	Caustic Soda Flakes / Prills	1,36,978	1,41,350	(3.09)	Paper, Chemicals.			
3.	Potassium Hydroxide	35,959	30,615	17.46				
4.	Potassium Carbonate	11,620	8,782	32.32				
5.	Caustic Potash Flakes	19,992	16,983	17.72				
6.	Chlorine Gas / Liquid	3,92,464	4,06,039	(3.34)	Plastics (including PVC), Chlorinated Paraffins, Pesticides and other chemicals, Hydrochloric Acid, Chloromethanes and Water Treatment.			
7.	Hydrochloric Acid (30%)	2,99,100	3,24,769	(7.90)	Chemicals, Fertilizers, Water Treatment and Phosphoric Acid.			
8.	Chloromethanes	58,100	58,020	0.14	Solvent, Flurocarbon refrigerants, Pharmaceuticals, Aerosol Propellants.			
9.	Phosphoric Acid (85%)	25,054	27,700	(9.55)	Phosphate salts and phosphating of metals, Pharmaceuticals, Sugar refining and Fine Chemicals.			
10.	Hydrogen Peroxide (100%)	49,336	55,819	(11.61)	Textiles, Pulp and Paper, Chemicals, Pharmaceuticals, Pesticides, Dyes and Effluent Treatment.			
11.	Aluminium Chloride	44,419	37,417	18.71	Pesticides and Pharmaceuticals, Aromatic Chemicals, Reforming Hydrocarbons, Electrolysis Production of Aluminium.			
12.	Poly Aluminium Chloride (18%)	59,661	66,198	(9.87)	Water Treatment, Separation of slurry, Sizing in Paper Industry, Decolorisation & Decontamination of Dyes in Textile Industry and Sewage Water Treatment.			
13.	Chlorinated Paraffin Wax	4,662	5,370	(13.18)	Secondary Plasticiser in PVC compounding for Pipes, Hoses, Cables, etc., Additive in Lubricating Oils and Paints.			
14.	Chlorotoluene Products	14,094	10,010	40.80	As general solvent for inks, paints, lacquers and epoxyresin, medication solution as preservative and photography industries, Vat Dyes, Pharmaceuticals.			
15.	Stable Bleaching Powder	19,705	17,107	15.19	Bleaching agent in paper, textiles and soap industry, Household Bleaching / cleaning applications, Waste water Treatment and Sewage disposal, Oxidizing Agent and Disinfecting Agent.			
16.	Sodium Chlorate	17,917	19,200	(6.68)	Bleaching agent in paper industry & water treatment industry			
17.	Anhydrous Sodium Sulphate	1,096	1,019	7.56	Detergent Industry, Pulp & Paper Processing, Food Industry, Textile Industry, Glass Industry, Pharma Industry			
	TOTAL (1) to (17)	16,07,469	16,62,843	(3.33)				

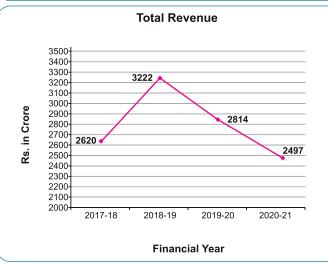


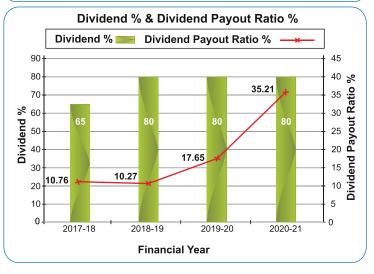
Financial Highlights (on Standalone basis)

- Net External Sales of Rs.2,344.49 Crores during the year 2020-21 as against Rs.2,654.20 Crores in the previous year.
- EBITDA has decreased by 36.24% to Rs.425.62 Crores during the year 2020-21 from Rs.667.49 Crores in previous year.
- > Profit before tax (PBT) has decreased by 52.04% to Rs.235.80 Crores during the year 2020-21 from Rs.491.62 Crores in previous year.
- > Profit after tax (PAT) has decreased by 49.87% to Rs.166.85 Crores during the year 2020-21 from Rs.332.84 Crores in previous year.











All-round development through expansion

GACL has undertaken various projects including adding a new product as well as expanding the current product lines. Some of them are 10,000 TPA of Hydrazine Hydrate Plant, 105,000 TPA Chloromethanes Plant, 33,870 TPA Food Grade Phosphoric Acid Plant, expanding Caustic Soda production capacity at Dahej from 2,59,050 TPA to 4,32,300 TPA, 65 MW Coal based Power Plant and 2,66,000 TPA Caustic Soda Plant integrated with a 130 MW Coal based Power Plant of GACL-NALCO Alkalies & Chemicals Pvt. Ltd. (GNAL), a Joint Venture with M/s. National Aluminium Company Ltd. (NALCO) at Dahej.



All-round growth fuelling through renewable energy



Energy is the driving force for any organization. In order to fuel progress responsibly, GACL has invested in renewable sources of energy. GACL was the first state promoted enterprise to adopt renewable wind energy to fuel its progress. The company has invested in Wind Power and Solar Power. The current total installed Wind Power capacity is 171.45 MW and Solar Power capacity is 35 MW. An additional 0.732 MW floating Solar Power Plant has also been established at the Dahej plant during current year. The floating solar power plant produces clean energy and prevents the evaporation of water. Today, the total renewable energy capacity of GACL stands at 207.182 MW. More than 25% of the energy requirements of GACL are met with renewable energy sources.

Gujarat Alkalies and Chemicals Limited Gact



BOARD OF DIRECTORS (AS ON 10.08.2021)

Shri Anil Mukim, IAS..... Chairman

Shri Pankaj Joshi, IAS..... Director

Shri M K Das, IASDirector

Shri Tapan Ray, IAS (Retd.)..... Independent Director (from 30.12.2020)

Shri Rajiv Lochan Jain.....Independent Director

Smt. Vasuben Trivedi.....Independent Director

Shri S B Dangayach....Independent Director

Shri Rohitbhai J Patel....Independent Director (upto 10.11.2020)

Shri P K Gera, IAS (Retd.)...Managing Director (upto 30.11.2020)

Shri Milind Torawane, *IAS...Managing Director* (from 01.12.2020)

CHIEF FINANCIAL OFFICER

Shri Vinayak Kudtarkar

COMPANY SECRETARY

Messrs K C Mehta & Co...

Chartered Accountants

Shri Sanjay S. Bhatt

AUDITORS

Vadodara

COST AUDITORS

Messrs R K Patel & Co., Cost Accountants in Practice Vadodara

SECRETARIAL AUDITORS

Messrs Samdani Shah & Kabra Company Secretaries in Practice Vadodara

BANKERS

State Bank of India IDBI Bank Ltd. HDFC Bank Ltd. Central Bank of India AXIS Bank Ltd. UCO Bank Indian Bank

CIN: L24110GJ1973PLC002247

REGISTERED OFFICE:

VADODARA COMPLEX AND COELHO COMPLEX:

P.O.: Ranoli - 391 350 Dist.: Vadodara GUJARAT (INDIA)

Phone: (0265) - 6111000/7119000

DAHEJ COMPLEX - 1:

Village: Dahej - 392 130

Tal.: Vagra, Dist.: Bharuch GUJARAT (INDIA)

Phone: (02641) - 613100

DAHEJ COMPLEX - 2:

Plot No. DII/9, GIDC Dahej, PCPIR, Near GNFC-TDI Plant, Village: Rahiad, Taluka: Vagra,

Dist.: Bharuch

Gujarat-392 130, India.

Company's Website: www.gacl.com

REGISTRAR & SHARE TRANSFER AGENT:

Link Intime India Pvt. Ltd. (Unit: GACL) B-102 & 103, Shangrila Complex, First Floor,

Opp. HDFC Bank, Near Radhakrishna Char Rasta, Akota

Vadodara: 390 020, GUJARAT (INDIA)

Phone: (0265) - 2356573

E-mail: vadodara@linkintime.co.in

48th Annual General Meeting

Date: 23rd September, 2021

Day : Thursday
Time : 11:00 a.m.

Through Video Conference/Other Audio-Visual Means

Registered Office:

P.O.: Ranoli: 391 350, Dist.: Vadodara Gujarat, India

Vision

To continue to be identified and recognized as a dynamic, modern and eco-friendly chemical company with enduring ethics and values.

Mission

- To manage our business responsibly and sensitively, in order to address the needs of our customers and stakeholders.
- To strive for continuous improvement in performance, measuring results precisely and ensuring GACL's growth and profitability through innovations.
- To demand from ourselves and others the highest ethical standards and to ensure products and processes to be of the highest quality.

CONTENTS

Particulars	Page No.	Particulars	Page
Notice			Stand- Co alone lid
AGM through VC/OAVM			alone ilu
Board's Report		10. Other Assets	127
Management Discussion and Analysis.		11. Inventories	128
Product Flow Chart	66	12. Trade Receivables	128
Standalone Financial Highlights of Ten	Years68	13. Cash and Cash Equivalents	130
Corporate Governance Report		14. Other Balances with Banks	131
General Information for Members		15. Share Capital	131
Certificate by Managing Director & CF	O96	16. Other Equity	132
	Stand- Conso- alone lidated	17. Borrowings	133
Independent Auditors' Report	97158	18. Provisions	133
Balance Sheet	104164	19. Deferred Tax Liabilities (Net)	134
Statement of Profit and Loss	106 166	20. Trade Payables	134
Cash Flow Statement	107 167	21. Other Financial Liabilities	135
Notes :		22. Other Current Liabilities	136
01. General Information	110170	23. Revenue from Operations	136
02. Significant Accounting Policies	110 170	24. Other Income	137
03. Property, Plant and Equipment		25. Cost of Materials Consumed	137
and Capital Work-in-Progress	121 182	26. Changes in Inventories of Finished	138
04. Other Intangible Assets and	123184	Goods, Work-in-progress & Stock-in-tra	ade
Intangible Assets under Developmen		27. Employee Benefits Expense	138
05. Investment in Joint Venture	124184 125186	28. Finance Costs	139
06. Other Investments		29. Depreciation and Amortisation Expense	e 139
07. Loans	126187	30. Power, Fuel & Other Utilities	139
08. Other Financial Assets	126 187	31. Other Expenses	140
09. Non-current Tax Assets (Net) & Current Tax Liabilities (Net)	127 188	32-47. Other Notes	141

Gujarat Alkalies and Chemicals Limited GacL



NOTICE

NOTICE IS HEREBY given that the Forty Eighth Annual General Meeting of the Shareholders of GUJARAT ALKALIES AND CHEMICALS LIMITED (GACL) will be held on Thursday, the 23rd September, 2021 at 11:00 a.m. through Video Conferencing ("VC")/Other Audio Visual Means ("OAVM") to transact the following business:

ORDINARY BUSINESS:

- To consider and adopt the (i) Audited Financial Statements of the Company for the Financial Year ended 31st March, 2021 together with the Reports of the Board of Directors and Auditors thereon; (ii) Audited Consolidated Financial Statements of the Company for the Financial Year ended 31st March, 2021 and the Report of Auditors thereon and in this regard, to consider and if thought fit, to pass with or without modification(s), the following resolutions as **Ordinary Resolutions:**
 - "RESOLVED THAT the Audited Financial Statements of the Company for the Financial Year ended 31st March, 2021 together with the Reports of the Board of Directors and Auditors thereon, as circulated to the members, be and are hereby considered and adopted."
 - "RESOLVED THAT the Audited Consolidated Financial Statements of the Company for the Financial Year ended 31st March, 2021 and the Report of Auditors thereon, as circulated to the members, be and are hereby considered and adopted."
- To declare Dividend on Equity Shares for the Financial Year ended 31st March, 2021 and in this regard, to consider and if thought fit, to pass with or without modification(s), the following resolution as an Ordinary Resolution:
 - "RESOLVED THAT as recommended by the Board of Directors of the Company, a dividend at the rate of Rs.8.00 per Equity Share (@80%) of Rs.10/- each fully paid-up, be and is hereby declared for the Financial Year ended 31st March, 2021 and the same be paid out of the profits of the Company."
- To appoint a Director in place of Shri Pankaj Joshi, IAS (DIN 01532892) who retires by rotation at this Annual General Meeting and being eligible, offers himself for reappointment and in this regard, to consider and if thought fit, to pass with or without modification(s), the following resolution as an Ordinary Resolution:
 - "RESOLVED THAT in accordance with the provisions of Section 152 and other applicable provisions of the Companies Act, 2013, Shri Pankaj Joshi, IAS (DIN 01532892), who retires by rotation at this Annual General Meeting, be and is hereby reappointed as a Director of the Company."

SPECIAL BUSINESS:

- To consider and if thought fit, to pass with or without modification(s), the following resolution as an Ordinary Resolution:
 - "RESOLVED THAT pursuant to the provisions of Sections 149, 152, Schedule IV and other applicable provisions of the Companies Act, 2013 and the Rules made thereunder and the applicable provisions of the SEBI (Listing Obligations and Disclosure Requirements) Regulation, 2015 (including any statutory modification(s) and/or re-enactment(s) thereof for the time being in force), Shri Tapan Ray, IAS (Retd.), Director (DIN 00728682) who was appointed as an Independent Director by the Board of Directors of the Company w.e.f. 30th December, 2020 and in respect of whom the Company has received a notice in writing from a Member pursuant to Section 160 of the Companies Act, 2013 proposing the candidature of Shri Tapan Ray, IAS (Retd.) for the office of Independent Director, be and is hereby appointed as an Independent Director of the Company, not liable to retire by rotation, to hold office for a term of five (05) consecutive years effective from 30th December, 2020 i.e. upto 29th December. 2025."
- To consider and if thought fit, to pass with or without modification(s), the following resolution as Ordinary Resolution:
 - "RESOLVED THAT approval of Members for appointment of Shri Milind Torawane, IAS (DIN: 03632394) as a Non Rotational Government Director with effect from 1st December 2020 (i.e. the date on which he took over the charge), pursuant to the Order No. AIS/45.2020/505913/G dated 1st December 2020 of Government of Gujarat, General Administration Department, until further orders, be and is hereby accorded."
 - "RESOLVED FURTHER THAT pursuant to the provisions of Sections 2(78), 196, 197, 203 read with Schedule V and other applicable provisions, if any, of the Companies Act, 2013 and Rules made thereunder (including any statutory modification(s) / re-enactment(s) thereof for the time being in force) and as per the Articles 11 and 14-A of the Articles of Association of the Company, the approval of the Members of the Company be and is hereby accorded to the appointment of Shri Milind Torawane, IAS as Managing Director of the Company vice Shri P K Gera, IAS (Retd.) with effect from 1st December, 2020 (i.e. the date on which he took over the charge), until further orders from the Government of Gujarat, pursuant to the Order No. AIS/45.2020/505913/G dated 1st December 2020 of Government of Gujarat, General Administration

Department, subject to the limit of five (05) years."

"RESOLVED FURTHER THAT the approval of the Members be and is hereby given for payment of remuneration of 5% of Basic Pay as per Sixth Pay Commission as payment of charge allowance / special pay or such other amount and providing of perquisites by the Company to the Managing Director in accordance with the Articles of Association of the Company and to the extent permissible under Schedule V of the Companies Act, 2013 or as may be prescribed / approved by the Central Government, if such approval of Central Government is required and that the Board of Directors of the Company be and is hereby authorised to agree, to any revision / increase, variation, modification or amendment as may be decided from time to time by the Government of Gujarat in the terms and conditions of appointment including payment of remuneration."

"RESOLVED FURTHER THAT the remuneration so fixed by the Government of Gujarat from time to time pursuant to Article 14-A of the Articles of Association of the Company, shall be paid as minimum remuneration subject to the ceiling prescribed under Sections 2(78), 197 and Schedule V of the Companies Act, 2013 to the Managing Director even in the event of absence or inadequacy of profits in any year during his tenure as Managing Director."

"RESOLVED FURTHER THAT Shri Milind Torawane, IAS, Managing Director of the Company, be and is hereby delegated and authorized to exercise substantial powers of management and shall also be responsible for management of day to day affairs of the Company subject to the superintendence, direction and control of the Board of Directors w.e.f. 1st December, 2020 i.e. the date on which he took over the charge as the Managing Director of the Company and authorised to sub-delegate such power as may be deemed fit by him, and that he shall carry out such duties as entrusted and/or delegated / to be delegated to him from time to time by the Board of Directors of the Company since

his taking over the charge as Managing Director of the Company."

"RESOLVED FURTHER THAT the Board of Directors of the Company and/or its delegated authority be and is/are hereby authorized to do all such acts and take all such steps as may be necessary, proper or expedient to give effect to these resolutions."

 To consider and if thought fit, to pass with or without modification(s), the following resolutions as Ordinary Resolution:

"RESOLVED THAT in accordance with the provisions of Section 148 and other applicable provisions of the Companies Act, 2013 read with the Companies (Audit and Auditors) Rules, 2014 (including any statutory modification(s) and/or re-enactment(s) thereof for the time being in force), the remuneration as approved by the Board of Directors and set out in the statement annexed to the Notice, to be paid to M/s. R K Patel & Co., Cost Accountants, Vadodara (Firm Registration No. 14115), the Cost Auditors appointed by the Board of Directors, to conduct the audit of Cost Records of the Company for the Financial Year ending Mach 31, 2022 be and is hereby ratified."

"RESOLVED FURTHER THAT the Board of Directors of the Company be and is hereby authorized to do all acts and take all such steps as may be necessary, proper or expedient to give effect to this resolution."

By Order of the Board for GUJARAT ALKALIES AND CHEMICALS LIMITED

SANJAY S. BHATT

Company Secretary & Chief General Manager (Legal & CC)

Place: Gandhinagar
Date: 10th August, 2021

Gujarat Alkalies and Chemicals Limited Gacu



ANNEXURE TO THE NOTICE OF THE 48TH ANNUAL GENERAL MEETING

STATEMENT AS REQUIRED UNDER SECTION 102(1) OF THE COMPANIES ACT, 2013

The following explanatory statement set out all the material facts relating to Special Business mentioned in the Notice under Item No. 4 to 6:

Item No. 4

As recommended by the Nomination-cum-Remuneration Committee, the Board of Directors has approved to appoint Shri Tapan Ray, IAS (Retd.) (DIN 00728682) as an Independent Director of the Company effective from 30th December, 2020, not liable to retire by rotation for a term of five consecutive years i.e. upto 29th December, 2025, subject to approval of the Members of the Company. Pursuant to Sections 149, 152, Schedule IV and other applicable provisions of the Companies Act, 2013 ("the Act") and the Rules made thereunder, it is proposed to seek approval of the Members for appointment of Shri Tapan Ray, IAS (Retd.) as an Independent Director of the Company for a term of five years effective from 30th December, 2020. He will not be liable to retire by rotation. Pursuant to the provisions of Section 161 of the Act. Shri Tapan Ray, IAS (Retd.) will hold office up to the date of the ensuing Annual General Meeting (AGM) and is eligible to be appointed as an Independent Director of the Company. The Company has received Notice in writing under Section 160 of the Act from a Member proposing candidature of

The Company has received from Shri Tapan Ray, IAS (Retd.) (i) Consent in writing to act as a Director in Form DIR-2 pursuant to Rule 8 of Companies (Appointment & Qualification of Directors) Rules, 2014, (ii) Intimation in Form DIR-8 in terms of Companies (Appointment & Qualification of Directors) Rules, 2014, to the effect that he is not disqualified under Section 164(2) of the Act. (iii) A declaration to the effect that he meets the criteria of independence as provided in Section 149 (6) of the Act and under SEBI (Listing Obligations and Disclosure Requirements) Regulations, 2015 ("SEBI Listing Regulations").

Shri Tapan Ray, IAS (Retd.) for the office of Director.

Shri Tapan Ray, IAS (Retd.) holds degree in Mechanical Engineering from the Indian Institute of Technology, Delhi with a Post Graduate degree in Public Policy from Woodrow Wilson School, Princeton University, USA and a Master of Public Administration degree from Maxwell School, Syracuse University, USA. He also holds Degrees in Law and International Trade. Shri Tapan Ray, IAS (Retd.) has served for thirty-five years as IAS. He held various positions in the Ministries of Defence, Textiles, Power, Science & Technology, Corporate Affairs and Planning in the Government of India. He has served as Principal Secretary, Finance Department, Government of Gujarat.

After retirement, he had been appointed as the Non-Executive Chairman of Central Bank of India and at present, he is Managing Director and Group CEO of Gujarat International Finance Tec-City Company Ltd., Gandhinagar. Brief profile of Shri Tapan Ray, IAS (Retd.) along with other details as required pursuant to Regulations 26 (4) & 36 (3) of SEBI Listing Regulations and Secretarial Standards as applicable is given in the Annexure-I forming part of this Notice.

In the opinion of the Board, Shri Tapan Ray, IAS (Retd.) fulfills the conditions specified in the Companies Act, 2013 and Rules made thereunder and he is independent of the management. Shri Tapan Ray's association would be of immense benefit to the Company and it is desirable to avail the services of Shri Tapan Ray, IAS (Retd.) as an Independent Director.

The Directors have evaluated performance of Shri Tapan Ray, IAS (Retd.) as per the performance evaluation criteria laid down in the policy formulated by Nomination-cum-Remuneration Committee of Directors of the Company. As per the said Performance Evaluation Report, it is recommended to appoint Shri Tapan Ray, IAS (Retd.) as the Independent Director of the Company.

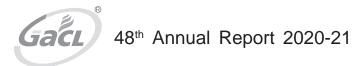
The terms and conditions of appointment of Independent Director applicable to Shri Tapan Ray, IAS (Retd.) are available on the Website of the Company at www.gacl.com. Except Shri Tapan Ray, IAS (Retd.), none of the other Directors / Key Managerial Personnel of the Company and their relatives is/are, in any way, concerned or interested, financially or otherwise, in the aforesaid Resolution No. 4 of the Notice.

The Board recommends the Resolution at Item No. 4 of the Notice for approval by the Members.

Item No. 5

The Government of Gujarat (GoG) in exercise of the powers vested in it under the Articles 11 and 14-A of the Articles of Association of the Company has vide its Order No. AIS/45.2020/505913/G dated 1st December 2020 ("GoG Order") communicated to the Company that Shri Milind Torawane, IAS (DIN 03632394), Secretary to Government, Finance Department (Economic Affairs), GoG would hold the additional charge of the post of Managing Director of the Company, until further Orders, vice Shri P K Gera, IAS (Retd.). Shri Milind Torawane, IAS assumed the charge of Managing Director of the Company w.e.f. 1st December, 2020, until further Orders, by GoG. Thus, he is nominated as Government Director on the Board of the Company with effect from 1st December, 2020.

In pursuance of the provisions of Section 203 of the Companies Act, 2013 ("the Act"), GoG Order and as recommended by the Nomination-cum-Remuneration Committee, the Board of Directors of the Company had in its Meeting held on 8th December, 2020 unanimously appointed Shri Milind Torawane, IAS as Managing Director of the Company with effect from 1st December, 2020, who is also the Managing Director of Gujarat State Investment Limited. He is holding additional charge as Managing



Director of the Company and therefore he does not draw regular remuneration from the Company. As recommended by the Nomination-cum-Remuneration Committee, the Board of Directors of the Company at their Meetings held on 08.12.2020, has noted, approved and confirmed the appointment of Shri Milind Torawane, IAS as Managing Director of the Company on such remuneration, perquisites, terms and conditions as may be conveyed by Government of Gujarat, subject to the approval of Shareholders of the Company. The Company has received Order No. AIS-45-2021-494781-G dated 7th July 2021 of General Administration Gandhinagar, Department, Government of Gujarat, sanctioning Special Pay/Charge Allowance payable at 5% of Basic Pay as per Sixth Pay Commission to Shri Milind Torawane, IAS as Managing Director of the Company for the period from 01.12.2020 to 30.06.2021. Special Pay (charge allowance) of Rs. 22,855/- was paid to him for the period from 01.12.2020 to 30.06.2021 on 13.07.2021. Out of the said charge allowance, Rs.13.060/- was pertaining to the period from 01.12.2020 to 31.03.2021.

The remuneration as may be fixed by the Government of Gujarat from time to time shall be paid as minimum remuneration in the event of absence or inadequacy of profits in any financial year during his tenure as Managing Director subject to the limit prescribed in Schedule V of the Companies Act, 2013.

The Company has received Notice in writing under Section 160 of the Act from a Member proposing candidature of Shri Milind Torawane, IAS for the office of Director. Shri Milind Torawane's continued association would be of immense benefit to the Company and it is desirable to avail the services of Shri Milind Torawane, IAS as Managing Director. The Directors have evaluated performance of Shri Milind Torawane, IAS as per the performance evaluation criteria laid down in the policy formulated by Nomination-cum-Remuneration Committee of Directors of the Company. As per the said Performance Evaluation Report, it is recommended to appoint Shri Milind Torawane, IAS as the Managing Director of the Company.

Shri Milind Torawane is an IAS Officer of 2000 batch. He has done Bachelor of Engineering (Electronic & Tele Communication) and Masters in Public Administration at the Maxwell School of Syracuse University, USA. He is presently Secretary (Economic Affairs), Finance Department, Government of Gujarat. He has held various important positions in Government of Gujarat (GoG) like Municipal Commissioner-Surat Municipal Corporation, Secretary-Housing & Nirmal Gujarat, Additional Chief Executive-Gujarat Urban Development Mission, Managing Director-Diamond Research & Mercantile City Limited, etc. He had also served as the Managing Director of Gujarat Urban Development Company Limited. He is also Managing Director of Gujarat State Investment Ltd. and holds Directorship in various other companies. Brief profile of Shri Milind Torawane, IAS along with other details as required pursuant to Regulations 26

(4) & 36 (3) of SEBI Listing Regulations and Secretarial Standards as applicable is given in the Annexure-I forming part of this Notice. Except Shri Milind Torawane, IAS, none of the other Directors / Key Managerial Personnel of the Company and their relatives is/are, in any way, concerned or interested, financially or otherwise, in the aforesaid Resolution No. 5 of the Notice.

In terms of provisions of Section 196, 197, 203 and other applicable provisions, if any, of the Act read with Schedule V of the Act, the appointment of Shri Milind Torawane, IAS as Managing Director of the Company and payment of remuneration / special pay, if any, is subject to the approval of Shareholders in General Meeting. Accordingly, the Board recommends the Resolution at Item No. 5 of the Notice for approval by the Members.

Item No. 6

The Board of Directors at its Meeting held on 18.05.2021 have, on the recommendation of the Audit Committee at its Meeting held on 17.05.2021 subject to any other approval, approved the reappointment of M/s. R K Patel & Co., Cost Accountants, Vadodara (Firm Registration No. 14115) as Cost Auditors of the Company to conduct the Audit of the Cost Records of the Company for the Financial Year ending March 31, 2022 at the remuneration of Rs.4,95,000/- plus applicable GST.

In accordance with the provisions of Section 148 of the Companies Act, 2013 read with the Companies (Audit and Auditors) Rules, 2014, the remuneration payable to M/s. R K Patel & Co., Cost Auditor, as recommended by the Audit Committee and approved by the Board is required to be ratified by the Members of the Company.

Accordingly, ratification by the Members is sought for the remuneration payable to the Cost Auditor for the Financial Year ending March 31, 2022 by passing Ordinary Resolution as set out at Item No. 6 of the Notice.

None of the Directors / Key Managerial Personnel of the Company and their relatives is/are, in any way, concerned or interested, financially or otherwise, in the Resolution.

The Board recommends the Resolution at Item No. 6 of the Notice for approval by the Members.

By Order of the Board for GUJARAT ALKALIES AND CHEMICALS LIMITED

SANJAY S. BHATT

Company Secretary & Chief General Manager (Legal & CC)

Place: Gandhinagar
Date: 10th August, 2021

Gujarat Alkalies and Chemicals Limited



NOTES:

- 1. In view of the continuing Covid-19 pandemic situation, the Ministry of Corporate Affairs ("MCA") had vide its Circular dated January 13, 2021 read together with Circulars dated April 8, 2020, April 13, 2020 and May 5, 2020 (collectively referred to as "MCA Circulars") permitted convening the Annual General Meeting ("AGM" / "Meeting") through Video Conferencing ("VC") or Other Audio Visual Means ("OAVM"), without the physical presence of the members at a common venue. In accordance with the aforementioned MCA Circulars, provisions of the Companies Act, 2013 ('the Act') and the Securities and Exchange Board of India (Listing Obligations and Disclosure Requirements) Regulations, 2015 ("SEBI Listing Regulations"), the 48th AGM of the Company is being held through VC / OAVM. The deemed venue for the AGM shall be the Registered Office of the Company.
- 2. A Member entitled to attend and vote at the Annual General Meeting ("the meeting") is also entitled to appoint a proxy to attend and vote on a poll instead of himself and a proxy need not be a member of the Company. Since, this AGM is being held pursuant to the MCA Circulars, through VC/OAVM, Physical attendance of Members have been dispensed with. Accordingly, the facility for appointment of proxies by the Members will not be available for AGM and hence the Proxy Form and Attendance Slip are not annexed to this Notice.
 - Institutional / Corporate Members are requested to send a scanned copy (PDF / JPEG format) of the Board Resolution authorizing its representatives to attend and vote at the AGM, pursuant to Section 113 of the Companies Act, 2013, at cosec@gacl.co.in
- 3. In compliance with the MCA Circulars and SEBI's Circulars dated May 12, 2020 & January 15, 2021 (collectively referred to as "SEBI Circulars"), Notice of AGM along with Annual Report 2020-21 is being sent only through electronic mode to those Members whose E-mail addresses are registered with the Company/ Depositories. Members may note that the Notice along with Annual Report 2020-21 has been uploaded on the website of the Company at www.gacl.com and on the websites of the Stock Exchanges at www.bseindia.com and www.nseindia.com and on the website of CDSL at www.evotingindia.com.
- Members attending AGM through VC/OAVM shall be counted for the purpose of reckoning quorum under Section 103 of the Act.
- Since the AGM will be held through VC/OAVM, the route map of the venue of the meeting is not annexed hereto.
- A Statement pursuant to Section 102 (1) of the Companies Act, 2013, in respect of business under

Item Nos. 4 to 6 is annexed to the Notice.

The particulars of qualification, experience and other Directorships etc. of the Directors proposed to be appointed / reappointed are given in the Annexure - I forming part of this Notice.

- 7. The Register of Members and Share Transfer Books of the Company shall remain closed from Friday, the 17th September, 2021 to Thursday, the 23rd September, 2021 (both days inclusive).
- 3. The dividend on equity shares, if declared at the AGM, will be paid on or after Monday, 27th September, 2021 to those shareholders holding shares in physical form and whose names appear on the Register of Members of the Company on 23th September, 2021. In respect of shares held in electronic form, the dividend will be payable to those who are the beneficial owners of shares after close of business hours on the 16th September, 2021 as per details furnished by National Securities Depository Ltd. (NSDL) and Central Depository Services (India) Ltd. (CDSL). Dividend Warrants/Demand Drafts will be dispatched to the registered address of the shareholders who have not updated their bank account details.
- note that their bank details as may be furnished to the Company by respective Depositories will only be considered for remittance of dividend through NECS/ECS or through Dividend Warrants. Beneficial Owners holding Shares in demat form are requested to get in touch with their Depository Participants (DP) to update / correct their NECS/ECS details Bank Code (9 digits) and Bank Account No. (11 to 16 digits) to avoid any rejections and also to give instructions regarding change of address, if any, to their DPs. It is requested to attach a photocopy of a cancelled cheque with your instructions to your DP.
 - (b) The Company has appointed Link Intime India Pvt. Ltd. as Registrar and Share Transfer Agent (R&T Agent). Members are requested to send all future correspondence to the Link Intime India Pvt. Ltd. at B-102 & 103, Shangrila Complex, 1st Floor, Opp. HDFC Bank, Near Radhakrishna Char Rasta, Akota, Vadodara 390 020. Members holding shares in physical mode are requested to notify immediately any change in their addresses, the Bank mandate or Bank details along with photocopy of the cancelled cheque or bank passbook/statement attested by the bank to the R&T Agent of the Company.
 - (c) Shareholders of the Company holding shares in physical mode are requested to register their E-mail address with Registrar and Share Transfer Agent (RTA) of the Company viz. Link Intime India Pvt. Ltd. at https://www.linkintime.co.in/EmailReg/Email_Register.html



48th Annual Report 2020-21

by entering the details of Folio No. / Demat A/c. No., Certificate No. (for Physical Folios only), Shareholder Name, PAN, Mobile No. and E-mail address with OTP Verification or Shareholders may send such details through E-mail at vadodara@ linkintime.co.in. While uploading / sending the said details, self-certified copy of PAN and copy of Aadhar Card or valid Passport are required to be attached for verification purpose.

Shareholders who hold shares in dematerialised form can also register their E-mail address, PAN, Mobile Number etc. with their Depository Participant or with the RTA of the Company on the aforesaid link.

- 10. In addition to the updation of E-mail address of the shareholders of the Company, those shareholders who hold shares in physical mode may also register / update their Bank Account details at the aforesaid link or can send an E-mail, mentioning the Folio No. to the RTA of the Company by attaching copy of their cancelled cheque or bank passbook / statement attested by the bank.
- 11. The Shareholders are advised to encash their dividend warrants within validity period. Thereafter, the payment of unencashed dividend warrants shall be made only after receipt of final list of unclaimed dividend warrants and reconciliation of Dividend Account from Bank. The payment of unclaimed dividend will be made by electronic bank transfer or in case of failure/rejection, by issuing banker's cheque or Demand Draft incorporating the bank accounts details of security holder upon furnishing Indemnity-cum-Request letter by the Shareholder and verification by the Company.

Pursuant to the Finance Act, 2020, dividend income is taxable in the hands of shareholders w.e.f. 1st April, 2020 and Company is required to deduct tax at source on payment of dividend at the prescribed rates. The Shareholders are requested to refer the Finance Act, 2020 and amendments thereof for prescribed rates for various categories of shareholders. Shareholders may submit their forms for non deduction of tax at source (TDS) viz. 15G/15H/10F and other relevant documents with RTA of the Company at https://www.linkintime.co.in/formsreg/submission-of-form-15g-15h.html or Shareholders may send such documents through E-mail at vadodara@linkintime.co.in latest by 10th September, 2021.

12. (a) Pursuant to the provisions of Section 124(5) of the Companies Act, 2013 read with the Investor Education and Protection Fund Authority (Accounting, Audit, Transfer and Refund) Rules, 2016 as amended (hereinafter referred to as "IEPF Rules"), the Company has transferred the unclaimed dividend under Section 124 (5) of the

Act to Investor Education and Protection Fund (IEPF) as detailed below:

	Date of						
Financial Year	Declaration of Dividend	Transferred to Un-paid Dividend A/c.	Transferred to IEP Fund	Amount Transferred (Rs.)			
2012-13	12.09.2013	17.10.2013	17.10.2020	13,93,315.00			

- (b) Attention of the Members is drawn to the provisions of Section 124 (6) of the Act which requires the Company to transfer all Shares in respect of which dividend has not been paid or claimed for seven (07) consecutive years or more to IEPF Authority.
 - In accordance with the aforesaid provision of the Act read with the Investors Education and Protection Fund Authority (Accounting, Audit, Transfer and Refund) Rules, 2016, as amended, the Company has transferred 17,920 shares of 295 Shareholders of the Company in respect of which dividend declared for the Financial Year 2012-13 has remained unclaimed or unpaid for a period of seven (07) consecutive years or more through Corporate Actions to the Demat Account of IEPF Authority.
- (c) The Members who have not encashed dividend warrant(s) for the years 2013-14, 2014-15 2015-16, 2016-17, 2017-18, 2018-19 and 2019-20 are requested to claim payment immediately by writing to the Company's R&T Agent, Link Intime India Pvt. Ltd. at the address given above. After seven years, unclaimed dividend shall be transferred to the Investor Education and Protection Fund. Pursuant to provisions of the Investor Education and Protection Fund Authority (Accounting, Audit, Transfer and Refund) Rules, 2016, as amended, the details of unclaimed dividend amount lying with the Company as on 31.03.2020 has been uploaded on the Company's website (www.gacl.com) and also filed with the Ministry of Corporate Affairs.
- 13. Any person, whose unclaimed dividend or shares have been transferred to the IEPF Authority may claim back the same by making an application in Form IEPF 5 to the IEPF Authority, which is available on Website of IEPF Authority at www.iepf.gov.in.
- 14. As on 31.03.2021, Share Certificates for 1,095 shares of 24 shareholders / allottees (returned undelivered by Post) are lying in Unclaimed Shares Suspense Account with the Stock Holding Corporation of India Ltd. (SHCIL), Vadodara in Demat form. As per SEBI (Listing Obligations and Disclosure Requirements) (Fourth Amendment) Regulations, 2018 and SEBI Circular No. PR No.: 51/2018 dated 3rd December, 2018 transfer of shares in physical mode were allowed up to 31.03.2019 and w.e.f. 01.04.2019, transfer of

Gujarat Alkalies and Chemicals Limited Gacu



shares of Listed Company can only be effected in the dematerialized form.

- 15. Pursuant to the provisions of Section 72 of the Companies Act, 2013, Shareholders are entitled to make nomination in respect of the shares held by them in physical form. Shareholders desirous of making nominations are requested to send their requests in Form SH-13 (which is available on the Company's Website: www.gacl.com) to the R&T Agent, Link Intime India Pvt. Ltd. at the address given above.
- 16. Members who have not registered their E-mail addresses so far are requested to register their e-mail address for receiving all communication including Annual Report, Notices, Circulars, etc. from the Company electronically.
- 17. Members who would like to seek any information on any matter to be placed at AGM with regard to Audited Annual Accounts or any other proposed Resolution(s) during the Meeting or would like to express their views, may register themselves as a speaker by sending their request from their registered E-mail address mentioning their name, DP ID/Client ID/Folio number, PAN, Mobile Number at cosec@gacl.co.in on or before 15th September, 2021. Only those Members who have registered themselves as a speaker will be allowed to express their views/ask questions during the AGM. The Members who do not wish to speak during the AGM but have queries may send their queries in advance on or before 15th September, 2021 mentioning their name, Demat Account Number/Folio Number, e-mail ID, Mobile Number at cosec@gacl.co.in. The Company will reply to these queries suitably.

Inspection of documents:

All documents referred to in this Notice and Statement u/s. 102 of the Act will be available for inspection electronically by the Members of the Company from the date of circulation of this Notice upto the date of the AGM. Members seeking to inspect such documents may send an e-mail to cosec@gacl.co.in.

- 18. The Securities and Exchange Board of India (SEBI) has mandated the submission of Permanent Account Number (PAN) by every participant in securities market. Members holding shares in electronic form are, therefore, requested to submit their PAN to their Depository Participants with whom they are maintaining their demat accounts. Members holding shares in physical form should submit their PAN to the Company / R&T Agent.
- 19. Procedure for Remote E-Voting, Attending the AGM through Video Conference/Other Audio Visual Means (VC/OAVM) and E-Voting facility during the AGM.

A. E-Voting facility:

Pursuant to the provisions of Section 108 of the Companies Act, 2013, read with Rule 20 of the Companies (Management and Administration) Rules, 2014 as amended from time to time and Regulation 44 of the SEBI (Listing Obligations and Disclosure Requirements) Regulations, 2015 read with SEBI Circular on e-Voting facility dated 09.12.2020 and the Circulars issued by the Ministry of Corporate Affairs dated April 08, 2020, April 13, 2020, May 05, 2020 and January 13, 2021, the Company is providing facility for voting by electronic means ("e-Voting") and the business in respect of all Shareholders' Resolutions may be transacted through such e-Voting. The facility is provided to the Shareholders to exercise their rights to vote by electronic means from a place other than the venue of AGM ("remote e-Voting") as well as e-Voting system on the date of AGM through e-Voting services provided by Central Depository Services (India) Limited (CDSL).

The Members who would have already cast their votes by remote e-Voting prior to the AGM date may attend the meeting through VC/OAVM but shall not be entitled to cast their votes again.

- The Company has fixed Thursday, 16th September, 2021 as a cut-off date to record the entitlement of the Shareholders to cast their votes electronically by remote e-Voting as well as by e-Voting system on the date of AGM.
- III. The remote e-Voting period commences on Monday, 20th September, 2021 (09:00 a.m.) and ends on Wednesday, 22nd September, 2021 (05:00 p.m.). During this period, Shareholders of the Company holding shares either in physical form or in dematerialized form as on the cut-off date, i.e. 16th September, 2021 may cast their vote electronically. The e-Voting module shall be disabled by CDSL for voting after 5.00 p.m. on 22nd September, 2021. Once the vote on a resolution is cast by the Member, he/she shall not be allowed to change it subsequently.
- IV. Any person, who become Member of the Company after dispatch of the Notice of the meeting and holding shares as on the cut-off date i.e. Thursday, 16th September, 2021 may obtain USER ID and password by following e-Voting instructions which is part of Notice and the same is also placed in e-Voting Section of CDSL Website i.e. www.cdslindia.com / www.evotingindia.com and Company's Website i.e. www.gacl.com. For further guidance, Members are requested to send their query by E-mail at helpdesk. evoting@cdslindia.com.
- In terms of SEBI Circular No. SEBI/HO/CFD/ CMD/CIR/P/2020/242 dated December 9, 2020 on e-Voting facility provided by Listed Companies, Individual shareholders holding securities in demat mode are allowed to vote through their demat

account maintained with Depositories / Websites of Depositories and Depository Participants. Shareholders are advised to update their mobile number and email ID in their demat accounts in order to access e-Voting facility.

B. PROCEDURE FOR REMOTE E-VOTING AND FOR JOINING AGM THROUGH VC/OAVM – FOR INDIVIDUAL SHAREHOLDERS HOLDING SECURITIES IN DEMAT MODE :

	SECURITIES IN DEMAI MODE :
Type of shareholders	Login Method
A. Individual Shareholders holding securities in Demat mode with CDSL	the following procedure :
	 Users who have opted for CDSL's Easi / Easiest facility, can login through their existing User ID and password. Option will be made available to reach e-Voting page without any further authentication. The URLs for users to login to Easi / Easiest are https://web.cdslindia.com/myeasi/home/login or visit www.cdslindia.com and click on Login icon and select New System Myeasi.
	2) After successful login, the Easi / Easiest user will be able to see the e-Voting option for eligible companies where the e-Voting is in progress as per the information provided by the company. On clicking the e-Voting option, the user will be able to see e-Voting page of the e-Voting service provider for casting of votes during the remote e-Voting period or joining AGM through VC/OAVM and voting during the AGM. Additionally, there are also links provided to access the system of all e-Voting services provider i.e. CDSL/NSDL/KARVY/LINKINTIME, so that user can visit the e-Voting service providers' Website directly.
	 If the user is not registered for Easi/Easiest, option to register is available at https://web.cdslindia.com/myeasi/Registration/EasiRegistration
	b) User may directly access the e-Voting module of CDSL as per the following procedure :
	The user can directly access e-Voting page by providing Demat Account Number and PAN No. from e-Voting link available on www.cdslindia.com home page or click on https://evoting.cdslindia.com/Evoting/EvotingLogin.
	The system will authenticate the user by sending OTP on registered Mobile & Email as recorded in the Demat Account. After successful authentication, user will be able to see the e-Voting option where the e-Voting is in progress and also able to directly access the system of all e-Voting service providers.
B. Individual Shareholders holding securities in demat mode with NSDL	a) Users already registered for NSDL's IDeAS facility may follow the following procedure :
	 If you are already registered for NSDL's IDeAS facility, please visit the e-Services Website of NSDL. Open web browser by typing the following URL: https://eservices.nsdl.com either on a Personal Computer or on a mobile.
	 Once the home page of e-Services is launched, click on the "Beneficial Owner" icon under "Login" which is available under 'IDeAS' section.
	A new screen will open. You will have to enter your User ID and Password.
	4) After successful authentication, you will be able to see e-Voting services. Click on "Access to e-Voting" under e-Voting services and you will be able to see e-Voting page.
	 Click on Company's name "Gujarat Alkalies and Chemicals Limited" or e-Voting service provider's name.
	On clicking any of the links, you will be re-directed to e-Voting service provider's Website for casting your vote during the remote e-Voting period or joining AGM through VC/OAVM & voting during the AGM.

Gujarat Alkalies and Chemicals Limited Gact




	b) Users not registered for NSDL's IDeAS facility may follow the following procedure :
	 Option to register is available at https://eservices.nsdl.com. Select "Register Online for IDeAS Portal" or click at
	https://eservices.nsdl.com/SecureWeb/IdeasDirectReg.jsp
	 After successful registration, please follow steps given under Sr. No. B above to cast your vote.
	c) User may directly access the e-Voting module of NSDL as per the following procedure :
	 Visit the e-Voting Website of NSDL. Open web browser by typing the following URL: https://www.evoting.nsdl.com/ either on a Personal Computer or on a mobile.
	2) Once the home page of e-Voting system is launched, click on the icon "Login" which is available under 'Shareholder/Member' section.
	3) A new screen will open. You will have to enter your User ID (i.e. your sixteen digit demat account number held with NSDL), Password/OTP and a Verification Code as shown on the screen.
	 After successful authentication, you will be redirected to NSDL Depository site wherein you can see e-Voting page.
	5) Click on Company's name "Gujarat Alkalies and Chemicals Limited" or e-Voting service provider's name. On clicking any of the links, you will be re-directed to the e-Voting page of CDSL's Website for casting your vote during the remote e-Voting period or joining AGM through VC/OAVM & voting during the AGM.
C. Individual Shareholders (holding securities in demat mode) login	1) You can also login using the login credentials of your demat account through your Depository Participant registered with NSDL/CDSL for e-Voting facility.
through their Depository Participants	2) After successful login, you will be able to see e-Voting option.
	 Once you click on e-Voting option, you will be redirected to NSDL/CDSL Depository site after successful authentication, wherein, you can see e-Voting features.
	4) Click on Company's name "Gujarat Alkalies and Chemicals Limited" or e-Voting service provider's name and you will be re-directed to the e-Voting service provider Website for casting your vote during the remote e-Voting period or joining AGM through VC/OAVM & voting during the AGM.

Important note: Members who are unable to retrieve User ID / Password are advised to use Forget User ID and Forget Password option available at abovementioned Websites.

Helpdesk details for Individual Shareholders holding Securities in demat mode for any technical issues related to login through Depository(ies) i.e. CDSL and NSDL:

Login type	Helpdesk details
	Members facing any technical issue in login can contact CDSL helpdesk by sending a request at helpdesk.evoting@cdslindia.com or contact at 022-23058738 and 22-23058542-43.
	Members facing any technical issue in login can contact NSDL helpdesk by sending a request at evoting@nsdl.co.in or call at toll free no.: 1800 1020 990 and 1800 22 44 30.



- C. PROCEDURE FOR REMOTE E-VOTING AND FOR JOINING AGM THROUGH VC/OAVM FOR (i) SHAREHOLDERS OTHER THAN INDIVIDUAL SHAREHOLDERS HOLDING SHARES IN DEMAT FORM; AND (ii) PHYSICAL SHAREHOLDERS.
- 1) The Shareholders should log on to the e-Voting Website www.evotingindia.com.
- 2) Click on "Shareholders" module.
- 3) Now, enter your User ID:
- a. For CDSL: 16 digits beneficiary ID,
- b. For NSDL: 8 Character DP ID followed by 8 Digits Client ID,
- c. Members holding shares in Physical Form should enter Folio Number registered with the Company.
- 4) Next enter the Image Verification Code as displayed and Click on Login.
- 5) If you are holding shares in demat form and had logged on to www.evotingindia.com and voted on an earlier e-Voting of any company, then, your existing password is to be used.
- 6) If you are a first-time user, follow the steps given below:

	For Members holding shares in Demat Form other than individual Shareholder and Members holding Shares in Physical Form			
Permanent Account Number (PAN)	Enter your 10 digit alpha-numeric *PAN issued by Income Tax Department (Applicable for both Shareholders holding shares in demat as well as physical form).			
	Members who have not updated their PAN with the Company/Depository Participant are requested to use the 10 Digits Sequence Number. The Sequence Number is communicated by e-mail indicated in the PAN field or contact Company / RTA.			
Dividend Bank Details OR Date of Birth (DOB)	Enter the Dividend Bank Details or Date of Birth (in dd/mm/yyyy format) as recorded in your demat account or in the company records in order to login.			
	If both the details (i.e. Dividend Bank Details and Date of Birth) are not registered with the Company or Depository, please enter the Member ID / Folio No. in the Dividend Bank details field mentioned in instruction (3) hereinabove.			

- 7) After entering these details appropriately, click on "SUBMIT" tab.
- 8) Members holding shares in physical form will then directly reach the Company selection screen. However, Members holding shares in demat form will now reach 'Password Creation' menu wherein they are required to mandatorily enter their login password in the new password field. Kindly note that this password is to be also used by the demat holders for voting for resolutions of any other company on which they are eligible to vote, provided that company opts for e-voting through CDSL platform. It is strongly recommended not to share your password with any other person and take utmost care to keep your password confidential.
- 9) For Members holding shares in physical form, the details can be used only for e-Voting on the Resolutions contained in this Notice.
- Click on the EVSN 210813019 for the relevant company i.e. GUJARAT ALKALIES AND CHEMICALS LIMITED for which you choose to vote.
- 11) On the voting page, you will see "RESOLUTION DESCRIPTION" and against the same the option "YES/NO" for voting. Select the option YES or NO as desired by you. The option "YES" implies that you assent to the Resolution and option "NO" implies that you dissent to the Resolution.
- 12) Click on the "RESOLUTIONS FILE LINK" if you wish to view the entire Resolution details.
- 13) After selecting the resolution, you have decided to vote on, click on "SUBMIT". A confirmation box will be displayed. If you wish to confirm your vote, click on "OK", else to change your vote, click on "CANCEL" and accordingly modify your vote.
- 14) Once you "CONFIRM" your vote on the resolution, you will not be allowed to modify your vote.

Gujarat Alkalies and Chemicals Limited Gacu



- 15) You can also take a print of the votes cast by clicking on "Click here to print" option on the Voting page.
- 16) If a demat account holder has forgotten the login password then Enter the User ID and the image verification code and click on Forgot Password & enter the details as prompted by the system.

17) Additional facility for Non - Individual Shareholders and Custodians - Remote e-Voting only:

- Non-Individual shareholders (i.e. other than Individuals, HUF, NRI etc.) and Custodians are required to log on to www.evotingindia.com and register themselves in the "Corporates" module.
- A scanned copy of the Registration Form bearing the stamp and sign of the entity should be emailed to helpdesk.evoting@cdslindia.com.
- After receiving the login details a Compliance User will be created using the Admn. Login and Password. The Compliance User would be able to link the account(s) for which they wish to vote on.
- The list of accounts linked in the login should be mailed to helpdesk.evoting@cdslindia.com and on approval of the accounts they would be able to cast their vote.
- A scanned copy of the Board Resolution and Power of Attorney (POA) which they have issued in favour of the Custodian, if any, should be uploaded in PDF format in the system for the scrutinizer to verify the same.
- Alternatively, Non Individual shareholders are required to send the relevant Board Resolution / Authority letter etc. together with attested specimen signature of the duly authorized signatory who are authorized to vote, to the Scrutinizer and to the Company at the email address viz : cosec@gacl.co.in, if they have voted from individual tab & not uploaded same in the CDSL e-Voting system for the scrutinizer to verify the same.

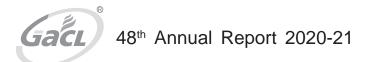
You can also update your mobile number and e-mail ID records with R&T Agent/Company (for physical shares) and with Depository Participants (for Demat Shares) before cut-off date i.e. 16.09.2021, for e-Voting.

In case you have any queries or issues regarding e-Voting, you may refer the Frequently Asked Questions ("FAQs") and e-Voting manual available at www.evotingindia.com under 'Help Section' or write an E-mail to helpdesk.evoting@cdslindia.com or contact Mr. Nitin Kunder (022-23058738) or Mr. Rakesh Dalvi (022-23058542).

All grievances connected with the facility for voting by electronic means may be addressed to Mr. Rakesh Dalvi, Manager, (CDSL) Central Depository Services (India) Limited, A Wing, 25th Floor, Marathon Futurex, Mafatlal Mill Compounds, N M Joshi Marg, Lower Parel (East), Mumbai: 400 013 or you may send an E-mail to helpdesk.evoting@cdslindia.com or call on 022-23058542/43.

D. Instructions for Shareholders for E-Voting during the AGM:

- The procedure for e-Voting on the day of the AGM is same as the instructions mentioned in Points "A", "B" and "C" above for e-Voting.
- Only those Shareholders, who are present in the AGM through VC/OAVM facility and have not casted their vote on the Resolutions through remote e-Voting and are otherwise not barred from doing so, shall be eligible to vote through e-Voting system available in the AGM.
- If any Votes are cast by the Shareholders through the e-Voting available during the AGM and if the same shareholders have not participated in the meeting through VC/OAVM facility, then the votes cast by such shareholders shall be considered invalid as the facility of e-Voting during the meeting is available only to the shareholders participating in the meeting.
- Shareholders who have voted through Remote e-Voting will be eligible to attend the AGM. However, they will not be eligible to vote at the AGM.
- The voting rights of shareholders shall be in proportion to their shares of the paid up equity share capital of the Company as on the cut-off date of 16th September, 2021.
- Mr. Niraj Trivedi, Practicing Company Secretary, 218-219, Saffron Complex, Fatehguni, Vadodara: 390 002 (Gujarat) has been appointed as Scrutinizer to scrutinize the remote e-Voting process as well as the e-Voting system on the date of the AGM.
- The result of the voting will be announced by the Chairman of the meeting within stipulated time as per the Scrutinizer's Report to be submitted to the Chairman. The results of voting will be communicated to the stock exchanges and will be placed on the CDSL's Website (under "Notices - Results section") i.e. www.evotingindia.com; on the Website of the Company i.e. www.gacl.com and also on the notice board of the Company.



Process for those Members whose E-mail IDs / Mobile No. are not registered:

- For Members holding shares in Physical mode please provide necessary details like Folio No., Name of Members by E-mail to vadodara@linkintime.co.in.
- Members holding shares in Demat mode can get their E-mail ID / Mobile No. registered, which is mandatory while e-Voting and joining AGM through VC/OAVM, by contacting their respective Depository Participant or by E-mail to vadodara@linkintime.co.in.

Instructions for Members joining the AGM through VC/OAVM:

- The Members can join the AGM through VC/OAVM mode 15 minutes before and after the scheduled time of the commencement of the Meeting by following the procedure mentioned in the Notice. The facility of participation at the AGM through VC/OAVM will be made available for 1,000 Members on first come first served basis. This will not include large Shareholders (Shareholders holding 2% or more shareholding), Promoters, Institutional Investors, Directors, Key Managerial Personnel, the Chairpersons of the Audit Committee, Nomination and Remuneration Committee and Stakeholders Relationship Committee, Auditors etc. who are allowed to attend the AGM without restriction on account of first come first served basis.
- The link for VC/OAVM to attend AGM will be available where the EVSN of Company will be displayed after successful login as per the instructions mentioned at Sr. No. "A", "B" and "C" above for e-Voting.
- Members are encouraged to join the Meeting through Laptops for better experience.
- Members will be required to allow Camera and use Internet with a good speed to avoid any disturbance during the meeting.
- Please note that Participants Connecting from Mobile Devices or Tablets or through Laptop connecting via Mobile Hotspot may experience Audio/Video loss due to fluctuation in their respective network. It is therefore recommended to use Stable Wi-Fi or LAN Connection to mitigate any kind of aforesaid glitches.

Contact Details

Company **Gujarat Alkalies and Chemicals Limited**

P.O.: Ranoli - 391 350

DIST.: VADODARA (GUJARAT)

Phone: (0265) 6111369, Extn. 453 / 255

E-mail: cosec@gacl.co.in

Link Intime India Private Limited (Unit: GACL) Registrar & Share **Transfer Agent**

B -102 & 103, Shangrila Complex,

1st Floor, Opp. HDFC Bank,

Near Radhakrishna Char Rasta, Akota, VADODARA: 390 020 (GUJARAT)

Phone: (0265) 2356573

E-mail: vadodara@linkintime.co.in

Central Depository Services (India) Limited e-Voting Agency

E-mail: helpdesk.evoting@cdslindia.com

Phone: +91-22-22723333/8588

Scrutinizer Mr. Nirai Trivedi

Practicing Company Secretary 218-219, Saffron Complex,

Fatehguni,

VADODARA: 390 002 (GUJARAT) E-mail: csneerajtrivedi@gmail.com

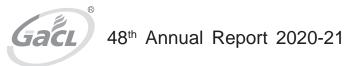
Gujarat Alkalies and Chemicals Limited Gacu



ANNEXURE - I

DETAILS OF DIRECTORS SEEKING APPOINTMENT / REAPPOINTMENT BY THE SHAREHOLDERS OF THE COMPANY AT THE ENSUING ANNUAL GENERAL MEETING IN PURSUANCE OF REGULATION 26 (4) & 36 (3) OF SEBI (LISTING OBLIGATIONS AND DISCLOSURE REQUIREMENTS) REGULATIONS, 2015 AND APPLICABLE **SECRETARIAL STANDARDS**

Name of Director		Shri Pankaj Joshi, IAS		Shri Tapan Ray, IAS (Retd.)		Shri Milind Torawane, IAS
DIN		01532892		00728682		03632394
Date of Birth		19.10.1965		09.09.1957		30.08.1972
Date of first appointment on the Board		27.12.2019		30.12.2020		01.12.2020
No. of Shares held in GACL either by self or any beneficial basis for any other person as on 31.03.2021		NIL		NIL		NIL
Relationship with other Directors / Key Managerial Personnel		No relationship with other Directors / Key Managerial Personnel.		No relationship with other Directors / Key Managerial Personnel.		No relationship with other Directors / Key Managerial Personnel.
Qualifications	_	IAS	_	IAS	-	IAS
	- -	B. Tech in Civil Engineering M. Tech in Water Resource	-	Mechanical Engineer from Indian Institute of Technology, New Delhi	-	Bachelor of Engineering (Electronic & Tele Communication)
	_	Engineering IIT, New Delhi M. Phil in Defence & Strategic Studies	_	Post Graduate in Public Policy from Woodrow Wilson School, Princeton University, USA	-	Masters in Public Administration from Maxwell School of Syracuse University, USA
			_	Master of Public Administration from Maxwell School, Syracuse University, USA		
			-	Degrees in Law and International Trade		
Nature of Expertise in specific functional areas/Experience		Shri Pankaj Joshi is a Senior IAS Officer of 1989 batch. He has held various important positions in the Government of Gujarat in various departments like Land revenue, Personnel and General Administration, Urban Development and Education Department for about 20 years. He has also worked with the Union Government in various Departments like Urban Development, Social Justice and Empowerment, Public Transport etc. for about 6 years. He has wide experience at the senior level in the public administration and policy in various areas. He was Principal Secretary, Energy & Petrochemicals Department, Govt. of Gujarat. Presently, he is Additional Chief Secretary, Finance Department, Government of Gujarat.		Shri Tapan Ray, IAS (Retd.) had served for thirty-five years as IAS. He had held various positions in the Ministries of Defence, Textiles, Power, Science & Technology, Corporate Affairs and Planning in the Government of India. He had served as Principal Secretary, Finance Department, Government of Gujarat. He had vast corporate experience in various Companies of Government of Gujarat and Government of India and was the Managing Director of the Gujarat State Petroleum Corporation Group of Companies for about 05 years. He had extensive knowledge and experience in the field of Finance, Economics, Technology, Law, Capital Markets, Management, Foreign Trade, Public Policy and Administration. He was Additional Secretary, Department of Electronics & IT and held charge at DG National Informatics Centre (NIC), Government of India, before taking over as Secretary, Ministry of Corporate Affairs. He has served on the Board of India (SEBI). After retirement, he has been appointed as the Non-Executive Chairman of Central Bank of India. Currently, working as Managing		Shri Milind Torawane is an IAS Officer of 2000 batch. Presently, he is Secretary (Economic Affairs) to Government, Finance Department, Government of Gujarat. He has held various important positions in Government of Gujarat (GoG) like Municipal Commissioner-Surat Municipal Corporation, Secretary-Housing & Nirmal Gujarat, Additional Chief Executive-Gujarat Urban Development Mission, Managing Director-Diamond Research & Mercantile City Limited, etc. He had also served as the Managing Director of Gujarat Urban Development Company Limited. He is also a Managing Director of Gujarat Urban Development Company Limited. He was awarded the best District Development Officer [District – Narmada, (Rajpipla)] in the year 2004-05. He was also declared the best Collector and District Magistrate in the year 2007-08 and 2009-10 by the Government of Gujarat.



Name of Director		Shri Pankaj Joshi, IAS	Shri Tapan Ray, IAS (Retd.)			Shri Milind Torawane, IAS
				Director and Group CEO of Gujarat International Finance Tec-City Company Ltd., Gandhinagar.		
Names of other Companies in which	1	Gujarat State Fertilizers & Chemicals Ltd.	1	Gujarat State Fertilizers & Chemicals Ltd.	1	Gujarat Mineral Development Corporation Ltd.
Directorship is held	2	, ,	2	GSPC LNG Ltd.	2	Gujarat Gas Ltd.
	3	Ltd. Sardar Sarovar Narmada Nigam Ltd.	3	GIFT SEZ Ltd.	3	Gujarat Industries Power Company Ltd.
	4	Gujarat International Finance Tec-	4 5	GVFL Ltd.	4	GSPC LNG Ltd.
	5	City Company Ltd. Gujarat State Financial Services Ltd.		Gujarat International Finance Tec-City Company Ltd.	5	GACL-NALCO Alkalies & Chemicals Pvt. Ltd.
	6	Gujarat State Petronet Ltd.	6	GIFT Power Company Ltd.	6	Gujarat State Electricity Corporation
	7	Gujarat State Investment Ltd.	7	CMS Info Systems Ltd.	ľ	Ltd.
	8	Gujarat Metro Rail Corporation (GMRC) Ltd.			7 8	Gujarat Urja Vikas Nigam Ltd. Gujarat State Investment Ltd.
	9	Gujarat Narmada Valley Fertilizers			9	Gujarat State Financial Services Ltd.
		& Chemicals Ltd. The Fertiliser Association of India				
Names of the	10	Gujarat Alkalies and Chemicals		Gujarat Alkalies and Chemicals		Gujarat Alkalies and Chemicals Ltd.
Committees of the		Ltd.		Ltd.		
Board of Companies in which Membership/					1	Audit Committee - Member
Chairmanship is held	1		1	Audit Committee - Member	2	Stakeholders' Relationship-cum-
	2	Committee - Member	2	Stakeholders' Relationship-cum- Investors' Grievance Committee		Investors' Grievance Committee - Member
	3	Project Committee - Member Corporate Environment	3	- Member Project Committee - Chairman	3	Corporate Social Responsibility Committee - Member
		Responsibility Committee - Member			4	Project Committee - Member
				Gujarat International Finance Tec- City Company Ltd.	5	Personnel Committee – Member
		Gujarat State Petronet Ltd.		City Company Ltd.	6	Selection Committee – Member
	1	Audit Committee - Member	1	Project Committee – Member	7	Risk Management-cum-Safety Committee – Member
		Gujarat State Investment Ltd.	2	Committee of Directors – Member	8	Corporate Environment Responsibility Committee - Member
				Gujarat State Fertilizers & Chemicals Ltd.		Gujarat Gas Ltd.
	1 2	Audit Committee – Chairman Corporate Social Responsibility				
	_	Committee - Chairman	1	Project Committee - Chairman	1	Audit Committee - Member
			2	Nomination and Remuneration Committee – Member	2	Stakeholders' Relationship Committee – Member
				GSPC LNG Ltd.	3	Risk Management-cum-Safety Committee – Chairman
					4	Project Committee - Chairman
			1	Audit Committee - Chairman		
			2	Nomination and Remuneration Committee – Chairman		Gujarat Mineral Development Corporation Ltd.
			3	Corporate Social Responsibility Committee- Chairman	1	Audit Committee – Member
					l	Nomination and Remuneration Committee – Member
				GVFL Ltd.	3	Stakeholders' Relationship Committee – Member
			1 2	HR Committee – Member Divestment Committee - Member	4	Corporate Social Responsibility
					4	Corporate Social Responsil Committee - Member

For details regarding the number of meetings of the Board / Committees attended by the above Directors during the year and remuneration drawn / sitting fees received, please refer to the Board's Report and the Corporate Governance Report forming part of this Annual Report.

Gujarat Alkalies and Chemicals Limited Gact



BOARD'S REPORT

To The Members,

Your Directors present this 48th Annual Report of the Company on the business and operations of the Company together with Standalone and Consolidated Audited Financial Statements (Ind AS based) for the Financial Year ended 31st March, 2021 and the report of the Auditors thereon.

PERFORMANCE AND FINANCIAL RESULTS

The financial performance of the Company for the year ended 31st March, 2021 is summarized below:

FINANCIAL RESULTS - SUMMARY AND HIGHLIGHTS

(Rs. in Lakhs)

Particulars	Stand	alone	Consol	idated
	2020-21	2019-20	2020-21	2019-20
Revenue from Operations	2,42,948	2,72,459	2,42,948	2,72,459
Other Income	6,746	8,978	6,746	8,978
Profit / (Loss) before Depreciation, Finance Cost and Tax Expense	42,562	66,749	42,562	66,749
Less: Depreciation / Amortisation / Impairment	17,436	16,183	17,436	16,183
Profit / (Loss) before Finance Cost and Tax Expense	25,126	50,566	25,126	50,566
Less: Finance Cost	1,546	1,404	1,546	1,404
Share of Profit / (Loss) of Joint Venture	-	-	(111)	(75)
Profit / (Loss) Before Tax Expense	23,580	49,162	23,469	49,087
Less: Tax Expense (Current & Deferred)	6,895	15,878	6,895	15,878
Profit / (Loss) for the year (1)	16,685	33,284	16,574	33,209
Total Comprehensive Income / (Loss) (2)	67,198	3,879	67,198	3,879
Total (1 + 2)	83,883	37,163	83,772	37,088
Balance of Profit / (Loss) for earlier years	1,46,157	1,37,055	1,45,975	1,36,947
Amount available for Appropriation	1,62,679	1,69,882	1,62,385	1,69,700
Less: Transfer to Reserves	8,343	16,642	8,343	16,642
Less: Dividend paid on Equity Shares	5,875	5,875	5,875	5,875
Less: Dividend Distribution Tax	-	1,208	-	1,208
Balance carried forward	1,48,461	1,46,157	1,48,167	1,45,975
Earning per Share	Rs.22.72	Rs.45.32	Rs.22.57	Rs.45.22
Dividend per Share	Rs.08.00	Rs.08.00	Rs.08.00	Rs.08.00
Book Value per Share	Rs.556.54	Rs.541.31	Rs.556.14	Rs.541.06

RESULTS OF OPERATIONS AND THE STATE OF COMPANY'S AFFAIRS

The highlights of the Company's performance for the year ended 31st March, 2021 are as under:

At Standalone Level

- ➤ The Company has achieved Net External Sales of Rs.2,344.49 Crores during the year 2020-21 as against Rs.2,654.20 Crores in the previous year.
- Total production of all products has decreased by 3.33% to 16,07,469 MT during the year 2020-21 from 16,62,843 MT in previous year.
- Other Operating income has increased by 20.74% to Rs.84.99 Crores during the year 2020-21 from Rs.70.39 Crores in previous year.
- Other income has decreased by 24.87% to Rs.67.45 Crores during the year 2020-21 from Rs.89.78 Crores in previous year.
- ➤ EBITDA has decreased by 36.24% to Rs.425.62 Crores during the year 2020-21 from Rs.667.49 Crores in previous year.
- Profit Before Tax has decreased by 52.04% to Rs.235.80 Crores during the year 2020-21 from Rs.491.62 Crores in previous year.
- Profit After Tax has decreased by 49.87% to Rs.166.85 Crores during the year 2020-21 from Rs.332.84 Crores in previous year.

At Consolidated Level

- EBITDA has decreased by 36.33% to Rs.424.51 Crores during the year 2020-21 from Rs.666.74 Crores in previous year.
- Profit Before Tax has decreased by 52.19% to Rs.234.69 Crores during the year 2020-21 from Rs.490.87 Crores in previous year.
- Profit After Tax has decreased by 50.09% to Rs.165.74 Crores during the year 2020-21 from Rs.332.09 Crores in previous year.

In spite of the stiff competition and unstable market conditions during the year, the Company had achieved the Sales Turnover of Rs.2,344.49 Crores, Profit Before Tax of Rs.235.80 Crores and Profit After Tax of Rs.166.85 Crores. The Company has been consistently striving towards the cost reduction. The Company has been able to maintain the production levels and sell its quality products at very competitive rates.

TRANSFER TO RESERVES

The Company has transferred Rs.8,342.54 Lakhs to the General Reserve Account subject to approval of Annual Accounts by the Shareholders at this Annual General Meeting (hereinafter referred to as "AGM").

DIVIDEND

Your Directors are glad to recommend a Dividend @ Rs.8.00 per share (i.e. 80%) on 7,34,36,928 Equity Shares of Rs.10/- each fully paid up for the year ended 31st March, 2021 (Previous Year – Dividend @ Rs.8.00 per share). Dividend is subject to approval of members at this Annual General Meeting and shall be subject to deduction of TDS as per Income Tax Act.

The dividend recommended is in accordance with the Company's "Dividend Distribution Policy".

MATERIAL CHANGES AND COMMITMENTS Global Pandemic COVID-19

Due to COVID-19 Pandemic, initially from 3rd April, 2020 onwards, the Company resumed partial operation of its various plants at Vadodara and Dahej Complexes in phased manner considering the requirements of various Municipal Corporation and other essential industries after obtaining necessary permissions from the concerned Authorities. The Company continued with plant operations with minimum manpower, exercising precautions of social distancing in compliance with Central and State Government Authorities' Guidelines. Effective from 1st May, 2020, all plants at Vadodara Complex had started operating at full capacity, whereas, plants at Dahej Complex had started operating at full capacity effective from 15th July, 2020.

Due to the ongoing disruption in manufacturing operations and supply chain, the Company's business has been impacted. The Management does not see any risk to Company's ability to continue as a going concern and expects that the Company will be able to meet its liabilities in the foreseeable future, as and when the same would become due.

The Company has undertaken various expansion projects which includes 1,05,000 TPA Chloromethanes Plant, 10,000 TPA Hydrazine Hydrate Plant, 33,870 TPA Phosphoric Acid Plant, Caustic Soda expansion with 65 MW Coal based Power Plant at Dahej Complex and 800 TPD Caustic Soda Plant with 130 MW Coal based Power Plant by its subsidiary and joint venture Company viz., GACL-NALCO Alkalies & Chemicals Private Limited. After the end of Financial Year 2020-21, Covid-19 pandemic continued affecting adversely the implementation of ongoing projects, posing huge challenges. The Company took several proactive steps to mitigate the impact. Overcoming the hurdles, this would, however, result into delay in completion of these projects by about 3 months. All efforts are being made to minimize the delay in completion of these projects. There has been no other material changes and commitments, which affect the financial position of the company which have occurred between the end of the Financial Year 2020-21 and the date of this Report. There has been no change in the nature of business of the Company.

Gujarat Alkalies and Chemicals Limited GacL



ENERGY CONSERVATION, TECHNOLOGY ABSORPTION, FOREIGN EXCHANGE EARNINGS AND OUTGO

Information pertaining to conservation of energy, technology absorption, foreign exchange earnings and outgo as required under Section 134(3)(m) of the Companies Act, 2013 read with Rule 8(3) of the Companies (Accounts) Rules, 2014 is given in the **Annexure - 1** to this report.

SUBSIDIARY, JOINT VENTURE OR ASSOCIATE **COMPANY**

GACL-NALCO Alkalies & Chemicals Pvt. Ltd.

The Company and National Aluminium Company Limited (NALCO), a Government of India Enterprise (a Navratna Company) have jointly incorporated a Joint Venture Company, viz., GACL-NALCO Alkalies & Chemicals Pvt. Ltd. (GNAL) (CIN U24100GJ2015PTC085247) on 4th December, 2015 for setting up 2,66,667 MTPA (100%) Caustic Soda Plant and 130 MW Coal based Power Plant at Dahej, Gujarat.

The Company holds 60% and NALCO holds 40% in GNAL. Accordingly, GNAL is a subsidiary of the Company. Effective from 1st April 2020, GNAL has become material subsidiary company of the Company.

The Managing Director of GACL is the Chairman of GNAL. The Managing Director of GACL does not draw any commission or any remuneration from GNAL except incidental expenses of Rs.2,500/- per day of meeting(s) for attending the meetings of the Board of Directors or Committees thereof.

As per Section 129(3) of the Companies Act, 2013 read with Rule 5 of the Companies (Accounts) Rules, 2014, a separate statement containing the salient features of financial statement of the Joint Venture / Subsidiary Company in Form AOC-1 forms part of the Annual Report.

In accordance with the provisions of Section 136 of the Companies Act, 2013, the Annual Report of the Company, containing Standalone and Consolidated Financial Statements has been placed on the Website of the Company at www.gacl.com. Further, the Audited Financial Statements of GNAL for the year ended 31st March, 2021 are also placed on the Website of the Company at www. gacl.com and also at Website of GNAL at www.gnal.co.in

Interested Shareholders may obtain a physical copy of the audited financial statements of the Subsidiary Company by sending a request to the Company Secretary at the Company's Registered Office.

Vadodara Jal Sanchay Pvt. Ltd.

The Government of Gujarat, vide Gazette Notification dated 28.05.2018, notified the "Policy for Reuse of Treated Waste Water" (TWW). As per the said Policy, Reuse of TWW was mandatory for industries consuming minimum 1 lakh liter per day (100 M3/day) of fresh water for Non-Potable purpose and which are situated within 50 km distance from STP or city limits. Reuse of Treated Waste Water should be minimum 25% of the total fresh water consumption within 1 year, 70% by 2025 and 100% by 2030.

In compliance of the said Policy, the Board of Directors of the Company at its Meeting held on 6th February, 2020 had approved formation of Special Purpose Vehicle / Joint Venture Company comprising of Gujarat State Fertilizers & Chemicals Limited(GSFC), Gujarat Alkalies and Chemicals Limited(GACL), Gujarat Industries Power Company Limited(GIPCL) and Vadodara Municipal Corporation(VMC) as its joint venture partners for establishment of a new secondary treated waste water plant (STP) of 50 MLD capacity in the state of Gujarat. Accordingly, a Special Purpose Vehicle / Joint Venture Company in the name of Vadodara Jal Sanchay Private Limited(VJSPL) was incorporated on 22.07.2020 for establishment of new secondary treated waste water plant (STP) of 50 MLD at Vadodara, Gujarat. The Company (GACL) had subscribed 3.00.000 equity shares of Rs.10/- each (i.e. Rs.30 lakhs) (15%) to the Memorandum of Association (MoA) of VJSPL on 15th July 2020. VJSPL is yet to commence its business operations.

INTERNAL CONTROL SYSTEM AND THEIR ADEQUACY

The Company has in place adequate internal financial controls commensurate with the size and nature of its business. The Company periodically reviews the internal financial controls in the light of new statutes, changes in business models, adoption of new technology solutions and suggestions for improvements received from employees. During the year, such controls were tested and no reportable material weakness in the design or operation was observed.

For all amendments to Accounting Standards and the new standards notified, the Company carries out a detailed analysis and presents the impact on accounting policies, financial results including revised disclosures to the Audit Committee. The approach and changes in policies are also validated with the Statutory Auditors.

The Company has a stated process and periodicity for physical verification of its inventory and fixed assets. All variances are analysed and accounted post necessary approvals.

The Company gets its financial statements reviewed every quarter by its Statutory Auditors. The accounts of GNAL are audited and certified by their Statutory Auditors for consolidation.

None of the auditors of the Company has reported any fraud as specified under second proviso of section 143(12) of the Companies Act, 2013 including any statutory modifications or re-enactments thereof for the time being in force.

CREDIT RATING

Your Company's financial discipline and prudence are reflected in the strong credit rating described by rating agency as per the following particulars:

Instrument	Rating Agency	Rating	Date of Rating
Long Term Bank Facilities	CARE Ratings Limited (CARE)	CARE AA+ (Double A Plus)	CARE Letter No. CARE/ARO/ RL/2020-21/1887 dated 30 th September, 2020
Short Term Bank Facilities	CARE Ratings Limited (CARE)	CARE A1+ (A One Plus)	
Commercial Paper Issue aggregating to Rs.100 Crore	CARE Ratings Limited (CARE)	CARE A1+ (A One Plus)	CARE Letter No. CARE/ARO/ RL/2020-21/1889 dated 30 th September, 2020

During the year under review, CARE reaffirmed the above credit ratings and the same has been informed to the Stock Exchanges (BSE & NSE) vide letter dated 1st October, 2020 and also placed on the Company's Website at www.gacl.com.

RISK MANAGEMENT

The Company has constituted the Risk Management Committee of Directors w.e.f. 11th February, 2016. Shri Rajiv Lochan Jain had been appointed as the Chairman of the said Committee w.e.f. 28th September, 2018. As on 31st March, 2021, below are the Members of the Risk Management Committee:

- 1. Shri Rajiv Lochan Jain, Chairman;
- 2. Shri S B Dangayach; and
- 3. Shri Milind Torawane, IAS.

The Company has also constituted Internal Risk Management Committee comprising of Senior Executives of the Company who are heading respective departments viz. Finance, Manufacturing, Marketing, Purchase, Project, Safety, Information Technology, HR, Secretarial and Legal functions. The Managing Director is the Chairman of the Internal Risk Management Committee. The Internal Risk Management Committee reports to the Managing Director and the risks identified by the said Committee along with proposed mitigation actions are discussed periodically on quarterly basis with the Managing Director.

The Risk Management Committee of Directors was renamed

as "Risk Management-cum-Safety Committee" w.e.f. 10th November, 2016 by the Board. The existing Internal Risk Management Committee of Senior Executives of the Company continues to function. Out of the various risks identified by the Internal Risk Management Committee, the Audit Committee has identified certain critical risks, which are reviewed by the Risk Management-cum-Safety Committee, the Audit Committee and by the Board of Directors periodically. A Report on the steps taken to mitigate those critical risks is also submitted to the Risk Management-cum-Safety Committee, Audit Committee and the Board of Directors.

Pursuant to provisions of Regulations 17 & 21 of SEBI Listing Regulations and Sections 134 & 177 of the Companies Act, 2013 ("the Act") and other applicable provisions, if any, of the SEBI Listing Regulations and the Act, the Board of Directors of the Company have also approved and framed "Risk Management Policy" of the Company.

VIGIL MECHANISM / WHISTLE BLOWER MECHANISM

The Company has formulated a Vigil Mechanism-cum-Whistle Blower Policy ("Policy") as per the requirements of Section 177 of the Companies Act, 2013 and Regulation 22 of the SEBI Listing Regulations. The Policy is applicable to all Directors and Employees of the Company.

As per the Policy, a whistle blower can make protected disclosures to the Chairman of the Audit Committee. During the Financial Year 2020-21, no unethical and/or improper practice or any other wrongful conduct in the Company by any person was reported under the said Policy. The Vigil Mechanism-cum-Whistle Blower Policy may be accessed on the Company's Website at the weblink: https://gacl.com/upload_files/cb476_VIGIL_MECHANISM_CUM_WHISTLE_BLOWER_POLICY.pdf

CORPORATE SOCIAL RESPONSIBILITY

As per the provision of Section 135 read with Schedule VII of the Companies Act, 2013 and the Companies (Corporate Social Responsibility Policy) Rules 2014, the Company has constituted Corporate Social Responsibility (CSR) Committee and formulated Corporate Social Responsibility Policy (CSR Policy). The composition of CSR Committee is given in the Corporate Governance Report.

The CSR Committee has formulated and recommended to the Board, a CSR Policy identifying the activities to be carried out by the Company and the said CSR Policy was approved by the Board of Directors at their Meeting held on 23.07.2014. The Board of Directors at their Meeting held on 26.05.2015 has approved some modifications in the CSR Policy including to undertake CSR activities through GACL Education Society (GES). GES is a Society registered under the Societies Registration Act, 1860 and also under the Bombay Public Trust Act, 1950. GES has also recently filed Form CSR-1 and got the required registration

Gujarat Alkalies and Chemicals Limited GacL



number from MCA in pursuance of recent amendments in the Companies (CSR) Rules, 2014. Further, the Board of Directors at their Meeting held on 09.02.2021, approved the modifications/changes in CSR Policy of the Company pursuant to the amendments made under the Companies (Corporate Social Responsibility Policy) Amendment Rules, 2021, the Companies (Amendment) Act, 2019 and the Companies (Amendment) Act, 2020 with effect from 22nd January 2021. Further, the Board of Directors at their Meeting held on 18.05.2021, modified the said CSR Policy, requiring contribution by the entity/institution/individuals or group, as the case may be, up to certain percentage of total CSR Project cost, in order to bring ownership and discipline to such identified CSR projects.

The details about various activities carried out by the Company under CSR through GES as well as directly by the Company are given in the Management Discussion and Analysis which forms part of Annual Report.

The CSR Policy may be accessed on the Company's Website at the weblink:

https://www.gacl.com/upload_files/987b0_CSR_POLICY.pdf

MCA had issued clarification dated 23.03.2020 on spending of CSR funds for COVID-19. The Company had obtained approval of CSR Committee and of the Board and contributed Rs. 5 Crores on 30.03.2020 and Rs. 5 Crores on 01.04.2020 for "Disaster Management due to Covid-19 Pandemic across the India to Chief Minister's Relief Fund" with special objective in the situation of Disaster Relief for helping COVID-19 affected areas and considered the same as part of CSR. Subsequently, on 10.04.2020, MCA had issued COVID-19 related Frequently Asked Questions (FAQs) on Corporate Social Responsibility (CSR) wherein, it was clarified that "Chief Minister's Relief Fund" or "State Relief Fund" for COVID-19 is not included in Schedule-VII of the Companies Act, 2013 and therefore, any contribution to such funds shall not qualify as admissible CSR expenditure.

The CSR Committee and the Board at their Meetings held on 11.08.2020 and 18.05.2021 noted and approved that the contributions of Rs.5 Crores on 30.03.2020 and Rs.5 Crores on 01.04.2020 made by the Company for Disaster Management of COVID-19 Pandemic to the Chief Minister's Relief Fund were in compliance with the provisions of Section 135 of the Companies Act, 2013 & Rules made thereunder read with Schedule VII of the Companies Act, 2013 and therefore, admissible as CSR expenditure.

Accordingly, the contribution of Rs.5 Crore on 01.04.2020 for Disaster Management of COVID-19 Pandemic to the Chief Minister's Relief fund had been considered as a part of total CSR Expenditure of Rs.15.02 Crore made during the Financial Year. The Company had taken necessary legal opinion on the above.

As per the provisions of Section 135 of the Companies

Act, 2013, the statutory amount (i.e.2% of the average net profits of the last three Financial Years) that was required to be spent by the Company for various CSR activities during the Financial Year 2020-21 was Rs.1475.72 Lakhs. The Company has spent Rs.1501.79 Lakhs towards various CSR activities during the Financial Year 2020-21. In this manner, your Company has met its obligation under Section 135 of the Companies Act, 2013.

The Annual Report on CSR activities for the Financial Year 2020-21 is annexed herewith as Annexure-2.

As per the provisions of Section 135 of the Companies Act, 2013 read with Companies (Corporate Social Responsibility Policy) Rules, 2014 (as amended), the amount of Rs. 99.43 lakhs, being the unspent amount towards various ongoing projects, was transferred by GES to special account i.e. Unspent CSR Account, within 30 days from the close of the financial year 2020-21 i.e. upto 30.04.2021. The Board at its Meeting held on 18.05.2021 noted that GES had transferred amount of Rs.99.43 lakhs to "GES Unspent Corporate Social Responsibility Account 2020-21" opened with State Bank of India, GACL Project Site, Ranoli. The unspent amount of Rs.99.43 lakhs transferred to such account would be utilized for the ongoing projects in next three Financial Years i.e. Financial Years 2021-22 to 2023-24 by GES. The Company/GES would transfer, unspent amount, if any, lying in this account at the end of third Financial Year to a Fund specified in Schedule VII, within 30 days from the completion of third Financial Year.

DIRECTORS AND KEY MANAGERIAL PERSONNEL

Appointment / Reappointment / Cessation of **Directors & Key Managerial Personnel**

The Board of Directors of the Company at its Meeting held on 08.12.2020 noted the sad demise of Shri Rohitbhai J Patel (DIN 00088482), Non-Executive Independent Director of the Company on 10.11.2020 and expressed their deepest condolences on the untimely sad demise of Shri Rohitbhai J Patel, Non-Executive Independent Director of the Company. The Board placed on record a deep appreciation for the valuable services rendered by Shri Rohitbhai J Patel as Non-Executive Independent Director of the Company during his tenure and conveyed deep sympathy, sorrow and condolences to his family members. The Managing Director of the Company had conveyed the condolences, on behalf of the Board of Directors, to the family members of Shri Rohitbhai J Patel.

Further, Shri P K Gera, IAS (DIN 05323992), who was appointed as the Managing Director of the Company w.e.f. 19.02.2016. had retired from Indian Administrative Services on 30.11.2019. The Shareholders of the Company at its 47th Annual General Meeting held on 25th September, 2020 approved the continuation of appointment of Shri P K Gera, IAS (Retd.) as Managing



Director of the Company by Government of Gujarat for one year i.e. 01.12.2019 to 30.11.2020. The term of Shri P K Gera, IAS (Retd.) had got completed on 30.11.2020. He had served the Company as Managing Director for more than 4 years since 19th February, 2016. The Board placed on record its sincere appreciations and paid rich tributes for the valuable services rendered and contribution made by Shri P K Gera, IAS (Retd.) for the growth and development of the Company.

Shri Milind Torawane, IAS (DIN No. 03632394), Secretary to Government, Finance Department (Economic Affairs), GoG was appointed as Managing Director of the Company vice Shri P K Gera, IAS (Retd.) w.e.f. 1st December, 2020, until further orders, vide General Administration Department, Government of Gujarat, Notification No. AIS/45.2020/505913/G dated 1st December 2020.

As recommended by Nomination-cum-Remuneration Committee of Directors, the Board of Directors of the Company had approved the appointment of Shri Milind Torawane, IAS (DIN: 03632394) as a Non Rotational Government Director and Managing Director of the Company with effect from 1st December 2020 (i.e. the date on which he took over the charge), until further orders, subject to the approval of Shareholders at this Annual General Meeting. Your Directors recommend appointment of Shri Milind Torawane, IAS, as a Non Rotational Government Director and Managing Director of the Company w.e.f. 01.12.2020, pursuant to the provisions of the Companies Act, 2013 for your approval.

The Board of Directors of the Company, as recommended by the Nomination-cum-Remuneration Committee of Directors, approved the appointment of Shri Tapan Ray, IAS (Retd.) (DIN 00728682) as Non Executive Independent Director on the Board of Directors of the Company w.e.f. 30.12.2020 not liable to retire by rotation for a term of five consecutive years i.e. upto 29.12.2025, subject to approval of the Shareholders at this Annual General Meeting. Your Directors recommend appointment of Shri Tapan Ray, IAS (Retd.) Independent Director on the Board of Directors of the Company w.e.f. 30.12.2020 for a term of five consecutive years i.e. upto 29.12.2025, pursuant to the provisions of the Companies Act, 2013 for your approval.

Shri Pankaj Joshi, IAS (DIN 01532892), will retire by rotation at this Annual General Meeting and being eligible, has offered himself for re-appointment. Your Directors recommend his re-appointment as Director for your approval.

Brief profiles of Shri Pankaj Joshi, IAS, Shri Tapan Ray, IAS (Retd.) and Shri Milind Torawane, IAS, form part of the Notice of this Annual General Meeting.

Pursuant to provisions of Section 203 of the Companies Act, 2013, Shri Milind Torawane, IAS on his appointment as Managing Director was also appointed as Key Managerial Personnel of the Company effective from 1st December, 2020. Shri Vinayak Kudtarkar, Chief Financial Officer and Shri Sanjay S Bhatt, Company Secretary, are the Key Managerial Personnel of the Company effective from 1st June, 2019 and 14th May, 2014 respectively.

B. Independent Directors

Attributes, Qualifications & Independence of Directors and their Appointment

The Nomination-cum-Remuneration Committee adopted the criteria for determining qualifications, positive attributes and independence of Directors, including Independent Directors, pursuant to the Act and the Rules made thereunder and the SEBI Listing Regulations. The brief particulars of the Directors are provided in the 'Report on Corporate Governance' forming part of this Annual Report.

The Company has received declarations from the Independent Directors confirming that (a) they meet the criteria of Independence as prescribed under Section 149 of the Act and Regulation 16 of the SEBI Listing Regulations; (b) they are not aware of any circumstance or situation, which could impair or impact their ability to discharge duties with an objective independent judgement and without any external influence; and (c) they have registered their names in the Independent Directors' Databank, pursuant to the provisions of the Companies Act, 2013 and Rules made thereunder. Further, in the opinion of the Board, the Independent Directors fulfill the conditions prescribed under the SEBI Listing Regulations and are independent of the management of the Company.

C. Board Evaluation

Pursuant to applicable provisions of the Companies Act, 2013 and the SEBI Listing Regulations, the Board carried out an annual performance evaluation of the Board, its Committees, Individual Directors, Managing Director and Chairperson. The manner in which the evaluation has been carried out has been explained in the Corporate Governance Report.

D. Nomination and Remuneration Policy

The Board has on the recommendation of the Nomination-cum-Remuneration Committee, formulated a Nomination & Remuneration-cum-Board Diversity Policy for selection, appointment of Directors and Senior Management and their remuneration.

Gujarat Alkalies and Chemicals Limited Gacu



Information about the Policy is provided in the Corporate Governance Report and the said Policy may be accessed on the Company's Website at the weblink:

https://gacl.com/upload_files/7e74a_nrbd_policy.pdf

E. Meetings

During the year, six (06) Board Meetings and four (04) Audit Committee Meetings were held. The details of which are given in the Corporate Governance Report. Pursuant to the SEBI Circular No. SEBI/HO/CHD/TMB1/TIR/P/2020/38 dated March 19, 2020 on relaxation from compliance with certain provisions of the SEBI Listing Regulations due to COVID-19 pandemic, there is a relaxation in time gap between two Board / Audit Committee Meetings held during the Quarter ended on 30th June, 2020. The intervening gap between the Meetings held thereafter was within the period prescribed under the Companies Act, 2013 and SEBI Listing Regulations. Further, the composition and terms of reference of Audit Committee and other Committees are given in the Corporate Governance Report.

During the year under review, all recommendations of Audit Committee were accepted by the Board.

AUDITORS

A. Internal Auditors

As per the recommendation of the Audit Committee, the Board of Directors of the Company at its Meeting held on 18th June, 2020 appointed M/s. Parikh Mehta & Associates, Chartered Accountants, Vadodara as Internal Auditors for conducting Internal Audit of the Company for the period from 1st July, 2020 to 30th June, 2025.

The Internal Auditors independently evaluate the internal controls, adherence to and compliance with the procedures, guidelines and statutory requirements. The Audit Committee of Directors periodically reviews the reports of the Internal Auditors and the corrective actions if any, are taken by the Management.

B. Statutory Auditors

M/s. K C Mehta & Co, Chartered Accountants, Vadodara (Firm Regn No. 106237W) were appointed as the Statutory Auditors of the Company for a period of five years i.e. from the conclusion of 46th Annual General Meeting till the conclusion of 51st Annual General Meeting.

As per Companies Amendment Act, 2017, the provision of Section 139(1) of the Companies Act, 2013 with respect to ratification of the appointment of Statutory Auditors by the members at every Annual General Meeting is omitted.

The Auditor's Report to the Members for the year under

review does not contain any qualification, reservation or adverse remark or disclaimer.

C. Cost Auditors

The Board of Directors of the Company at its Meeting held on 18th May, 2021 has reappointed M/s. R K Patel & Co., Cost Accountant in practice, Vadodara (Firm Registration No. 14115) as Cost Auditors for the Financial Year 2021-22 as per the provisions of the Companies Act, 2013 to conduct the audit of Cost Records maintained by the Company at a remuneration of Rs.4,95,000/- plus applicable GST.

As per the provisions of the Companies Act, 2013, your Directors propose the Resolution in the Notice in respect of remuneration payable to the Cost Auditors for the Financial Year 2021-22 for your ratification and approval.

The Company maintains necessary cost records as specified by the Central Government under sub-section (1) of Section 148 of the Companies Act, 2013 read with the Companies (Cost Records and Audit) Rules, 2014.

D. Secretarial Auditors

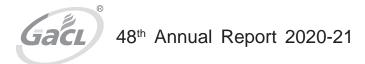
Pursuant to the provisions of Section 204 of the Companies Act, 2013 and the Companies (Appointment and Remuneration of Managerial Personnel) Rules, 2014, the Board of Directors have appointed M/s. Samdani Shah & Kabra, Practicing Company Secretaries to undertake the Secretarial Audit of the Company for the Financial Year 2020-21. The Report of the Secretarial Auditors is annexed herewith as **Annexure - 3**. The Report does not contain any qualification, reservation or adverse remark or disclaimer.

The Company has complied with Regulation 24A of the SEBI Listing Regulations. GNAL has got Secretarial Audit carried out by Practicing Company Secretary. Copy of Secretarial Audit Report of GNAL is annexed at **Annexure-4** and is also available on the website of the Company. The Secretarial Audit Report of GNAL does not contain any qualification, reservation, adverse remark or disclaimer.

As per SEBI Circular No. CIR/CFD/CMD1/27/2019 dated 8th February, 2019 read with Regulation 24A, Annual Secretarial Compliance Report for the year ended on 31st March, 2021 given by M/s. Samdani Shah & Kabra, Practicing Company Secretaries, Secretarial Auditors was submitted to Stock Exchanges (BSE & NSE) within prescribed time limit.

INVESTOR EDUCATION AND PROTECTION FUND (IEPF)

Transfer of Dividend and corresponding Equity Shares to the Investor Education and Protection Fund



During the Financial Year 2020-21, unclaimed dividend for the Financial Year 2012-13 aggregating Rs.13,93,315/had been transferred to Investor Education and Protection Fund (IEPF).

The Company has also transferred Rs.17,47,170/- (Net of Tax) to the bank account of the IEPF towards dividend declared by the Company for the Financial Year 2019-20, for such shares which were transferred to the IEPF earlier. During the Financial Year 2020-21, the Company has also transferred 17,920 Equity Shares to the IEPF in respect of which dividends remained unclaimed for seven consecutive years, pursuant to the provisions of Section 124 of the Companies Act, 2013 read with the Investor Education and Protection Fund Authority (Accounting, Audit, Transfer and Refund) Rules, 2016, as amended.

Shareholders may claim their unclaimed dividend for the years prior to and including the Financial Year 2012-13 and the corresponding shares, if any, from the IEPF Authority by applying in the prescribed Form No. IEPF-5.

This form can be downloaded from the Website of the IEPF Authority at www.iepf.gov.in, the access link of which is also available on the Company's Website at www.gacl.com under the section 'Investors'.

Attention of the Members is drawn that the unclaimed dividend for the Financial Year 2013-14 and the corresponding shares will be due for transfer to the IEPF on 21st September, 2021, for which purpose communication has been sent to all the concerned Shareholders advising them to claim their dividends, failing which the said shares will be transferred to IEPF Authority within 30 days from the said due date. Notices in this regard have also been published in newspapers. Details of such shares are available on the Company's Website under the section 'Investors'.

Details of Nodal Officer

In accordance with Rule 7(2A) of Investor Education and Protection Fund Authority (Accounting, Audit, Transfer and Refund) Rules, 2016, the details of Nodal Officer of the Company, for the purpose of coordination with Investor Education and Protection Fund Authority are as under:

Name: Shri Sanjay S Bhatt

Designation: Company Secretary & CGM (Legal & CC)

Postal Address: PO: Ranoli: 391 350,

Dist.: Vadodara (Gujarat)

Telephone No.: 0265-6111453 Mobile No.: 7069053850

E-mail ID: cosec@gacl.co.in

The Company has also displayed the above details of Nodal Officer at its Website at www.gacl.com

CORPORATE GOVERNANCE

The Company has been following the principles and practices of good Corporate Governance and has ensured compliance of all the requirements stipulated under the SEBI Listing Regulations.

A detailed report on Corporate Governance for the year under review along with Certificate issued by Practicing Company Secretary in terms of provisions of the SEBI Listing Regulations is attached herewith forming part of this Annual Report.

BUSINESS RESPONSIBILITY REPORT

As per the provisions of the SEBI Listing Regulations, the Business Responsibility Report (BRR) containing initiatives taken by the Company from environmental, social and governance perspective is annexed herewith as **Annexure** - 5 as part of this Annual Report.

PARTICULARS OF EMPLOYEES

The information pertaining to remuneration and other details of employees as required pursuant to Section 197 of the Companies Act, 2013 read with Rule 5 of the Companies (Appointment and Remuneration of Managerial Personnel) Rules, 2014, as amended, are provided in the **Annexure**- 6. Further, there was no employee holding 2% or more of the Equity Shares of the Company during the Financial Year 2020-21.

PARTICULARS OF CONTRACTS OR ARRANGEMENTS WITH RELATED PARTIES

The Audit Committee of Directors at its Meeting held on 5th February, 2020 has accorded omnibus approval to execute transactions with related parties up to the value of Rs.1 Crore. During the Financial Year, the transactions entered into by the Company with Related Parties were in the ordinary course of business at arm's length price and/or within the omnibus approval granted by the Audit Committee. The Company has not entered into contracts / arrangements / transactions with Related Parties which could be considered material in accordance with Section 188 of the Act read with the Companies (Meetings of Board and its Powers) Rules, 2014 and the Policy of the Company on Related Party Transactions.

Since, all the contracts / arrangements / transactions with Related Parties during the year were in the ordinary course of business and/or the same were at arm's length as well as under the special omnibus approval route and not being material transaction as defined under the Act / Rules, disclosure in Form AOC-2 under Section 134(3)(h) of the Act read with Rule 8(2) of the Companies (Accounts) Rules, 2014 is not required.

The Policy on Related Party Transactions and Material Subsidiaries Policy as approved by the Board of Directors may be accessed on the Company's Website at the weblinks:

Gujarat Alkalies and Chemicals Limited GacL



https://gacl.com/upload_files/AMENDED_RELATED_PARTY_TRANSACTION_POLICY.pdf and https://gacl.com/upload_files/25c45_policy_on_material_subsidiaries.pdf

Your Directors draw attention of the Members to Note No. 37 to the Financial Statements which sets out Related Party disclosures.

LOANS, GUARANTEES AND INVESTMENTS

Details of Loans, Guarantees and Investments covered under the provisions of Section 186 of the Companies Act, 2013 are given in the Note No. 5,6,7,17,21 & 42(i)(g) of the Notes to the Financial Statements.

INSURANCE

The Company has taken adequate insurance for all its properties. The Company has also taken necessary insurance cover as required under the Public Liability Insurance Act, 1991.

The Company has D & O Liability Insurance Policy which is reviewed in terms of the quantum and risk coverage as per the Regulation 25(10) of the SEBI Listing Regulations.

LISTING REGULATIONS COMPLIANCE

Your Company's Equity Shares are listed on BSE Ltd. (BSE) and National Stock Exchange of India Ltd. (NSE) and their listing fees for the Financial Years 2020-21 and 2021-22 have been paid and the provisions of the SEBI Listing Regulations have been complied with.

ANNUAL RETURN

The Draft Annual Return of the Company as on March 31, 2021 is available on the Company's Website and can be accessed at Weblink:

https://gacl.com/upload_files/e8a61_DRAFT%20Form_MGT_7.pdf

The Annual Return of 2019-20 in prescribed Form No. MGT-7, as required under Section 92(1) of the Companies Act, 2013 read with Rule 11 of the Companies (Management and Administration) Rules, 2014 is placed on the Company's Website at weblink: https://gacl.com/upload_files/aec92_MGT-7%20Website%20Upload.pdf

The same was filed with the Registrar of Companies, Gujarat (ROC) on Ministry of Corporate Affairs (MCA) portal within prescribed time limit.

DIVIDEND DISTRIBUTION POLICY

The Board of Directors of the Company at its Meeting held on 26th May, 2017 has adopted "Dividend Distribution Policy" effective from 26th May, 2017, which is available on the Company's Website at the link https://www.gacl.com/upload_files/a7fec_Dividend_Distribution_Policy.pdf As per the SEBI Listing Regulations, the said "Dividend Distribution Policy" is also required to be disclosed in the Annual Report of the Company, which is annexed herewith as **Annexure – 7.** The dividend recommended by the Board for the year ended 31st March, 2021 is in accordance with

the said Dividend Distribution Policy.

CHANGE IN POSTAL ADDRESS OF THE REGISTERED OFFICE OF THE COMPANY

Pursuant to communication received from Ministry of Communications, Department of Posts, O/o Suprintendent of Post Offices, Vadodara, West Division, Vadodara, the Board of Directors of the Company approved change in postal address of the Registered Office of the Company from "P.O. Petrochemicals-391 346, Dist. Vadodara, Gujarat, India" to "P.O. Ranoli - 391 350, Dist. Vadodara, Gujarat, India.

GENERAL INFORMATION

Your Directors state that no disclosure or reporting is required in respect of the following items since there were no transactions in these matters and/or they are not applicable to the Company during the year under review:

- Details relating to deposits covered under Chapter V of the Act.
- Issue of equity shares with differential rights as to dividend, voting or otherwise.
- Issue of shares (including sweat equity shares) to employees of the Company under ESOS.
- Issue of shares, Issue of debentures, warrants, bonds, other convertible securities or any non-convertible securities.
- No significant or material orders were passed by the Regulators / Courts or Tribunals which would impact the going concern status of the Company and its future operations.
- No fraud has been reported by the Auditors to the Audit Committee or the Board.
- 7. There has been no change in the nature of business of the Company.
- 8. There was no instance of one-time settlement with any Bank or Financial Institution.

Your Directors further state that your Company has constituted a Committee for prevention of Sexual Harassment of Women at Workplace named as "Internal Complaint Committee-cum-Gender Equality Committee" under the provisions of the Sexual Harassment of Women at Workplace (Prevention, Prohibition and Redressal) Act, 2013 (hereinafter referred as "the said Act") to enquire into complaints and recommend appropriate action, wherever required. During the year under review, the Committee had not received any complaint of sexual harassment.

The details of application made by one Operational Creditor under Insolvency and Bankruptcy Code 2016 is given under the Management Discussion and Analysis Section, forming part of this Report.

SECRETARIAL STANDARDS

During the year under review, the Company has complied with the applicable Secretarial Standards issued by the Institute of Company Secretaries of India and approved by the Central Government under Section 118(10) of the Act.

DIRECTORS' RESPONSIBILITY STATEMENT

Your Directors state that:

- a) in the preparation of the Annual Accounts for the Financial Year ended 31st March, 2021, the applicable accounting standards have been followed;
- b) the Directors had selected such accounting policies and applied them consistently and made judgments and estimates that are reasonable and prudent so as to give a true and fair view of the state of affairs of the Company as at 31st March, 2021 and of the profit of the Company for the year ended on that date;
- the Directors had taken proper and sufficient care for the maintenance of adequate accounting records in accordance with the provisions of the Act for safeguarding the assets of the Company and for preventing and detecting fraud and other irregularities;
- the Directors have prepared the annual accounts on a going concern basis;
- the Directors have laid down internal financial controls to be followed by the Company and that such internal financial controls are adequate and are operating effectively; and
- the Directors have devised proper systems to ensure compliance with the provisions of all applicable laws and that such systems are adequate and operating effectively.

MANAGEMENT DISCUSSION AND ANALYSIS

A report on Management Discussion and Analysis forms part of the Board's Report and it deals inter-alia with the Business, Operations & Financial Performance, Research & Development, Expansion & Diversification, Risk Management, Outlook, Safety & Environment, Corporate Social Responsibility, Material Development in Human Resources etc. as stipulated under the SEBI Listing Regulations.

ACKNOWLEDGEMENTS

The Board expresses its gratitude and appreciation to the Government of India, Government of Gujarat, Financial Institutions, Insurance Companies, Banks, other business associates, Promoters, Shareholders and employees of the Company for their continued support. The Directors also gratefully acknowledge all stakeholders of the Company viz.: customers, members, dealers, vendors, banks and other business partners for the excellent support received from them during the year.

The Directors place on record their sincere appreciation to all employees of the Company for their unstinted commitments and continued contribution to the Company.

For and on behalf of the Board

Sd/-(ANIL MUKIM, IAS) CHAIRMAN

Place: Gandhinagar

Date: 10th August, 2021

Gujarat Alkalies and Chemicals Limited GacL



ANNEXURE - 1 to Board's Report

Particulars of Energy Conservation, Technology Absorption and Foreign Exchange Earnings and Outgo required under Section 134(3)(m) of the Companies Act, 2013 read with Rule 8(3) of the Companies (Accounts) Rules, 2014:

A. CONSERVATION OF ENERGY:

(i) Steps taken or impact on conservation of energy: **At Vadodara Complex**

- Remembraning of 352 Nos. 5B+ Generation elements.
- Recoating of 38 Nos. 5B Generation elements.
- 3. Installation of new energy efficient CCU II unit.
- Installation of VFD in MC-I lean brine pump.

At Dahej Complex

- 1. Replacement of an Instrument Air Compressor with Energy Efficient one.
- 2. P1-162 Pump replaced from M/s. Process Pump P6 Model to P4 Model.
- P1-286 Pump replaced from M/s. Antico Make to M/s. Alfa Make Pump.
- HCL Loading Pump replaced from M/s. Fluarolined Make to M/s. Alfa Make Pump.
- 5. P1-405 and P1-410 both Pumps replaced with newer energy efficient model.
- 6. All KCLP-40 Pumps were procured and phase wise replacement is under progress.
- 7. Energy saving by replacement of H5-312 (Range 0.5 Ton to 1 Ton per hour).

(ii) Steps taken by the Company for utilizing alternate sources of energy:

The Company has already installed various Wind Mills having total Wind Power capacity of 171.45 MW. In addition, the Company had also installed 35 MW Solar Power Plant to meet the Solar Renewable Purchase Obligations. The Company has also installed floating solar power plant having capacity of 0.732 MW at the Dahej Plant.

(iii) The Capital Investment on Energy Conservation equipments:

The Company has invested Rs. 2,076 Lakhs as capital investment on Energy conservation equipments during the Financial Year 2020-21. A saving of Rs. 295 Lakhs have been achieved during the Financial Year 2020-21 at Vadodara Complex.

The Company has invested Rs.113.57 Lakhs as capital

investment on Energy conservation equipments during the Financial Year 2020-21. A saving of Rs.91 Lakhs have been achieved during the Financial Year 2020-21 at Dahej Complex.

Further savings would be achieved during current and subsequent Financial Years.

B. TECHNOLOGY ABSORPTION

(i) Major efforts made towards technology absorption

For the production of Caustic Soda in electrolysis process, the Company uses electrolyzer elements (anodes and cathodes) made by ThyssenKrupp, Germany. In an effort to modernize the electrolysis operation, the Company has taken up activities for the replacement of old generation electrolyzer elements (Generation I & II) with the latest new generation VB+ elements both at Vadodara and Dahei Complexes. The Company has installed 1615 new energy efficient VB+ elements at Vadodara Complex and 1180 such elements at Dahej Complex and the same were successfully commissioned in a phased manner in the year 2020.

(ii) The benefits derived like product improvement. cost reduction, product development or import substitute.

The R&D efforts have resulted into the appreciable savings in the areas like refabrication of spent catalyst, new substitute development for metal removal, captive consumption of in-house developed cooling water treatment formulations, cleaning formulations, defoamer, waste minimization and technical support to other departments.

(iii) Information regarding imported technology (imported during last three years)

Details of Technology	Technology Imported	Year of	Status
imported	from	Import	
Replacement of 2795 (1615	German technology	2015-2020	Commissioned in a
+ 1180) Old generation	through their Indian		phased manner by
elements with Energy	subsidiary - M/s.		September, 2020.
Efficient New Generation	Thyssenkrupp Industrial		
VB+ Elements at Caustic	Solutions Pvt. Ltd.		
Soda Plant			



Chloromethanes Plant at	M/s. Shin Etsu Chemical	2015	Commissioned in March,	
Vadodara	Company Ltd., Japan.		2018.	
Hydrogen Peroxide Plant	M/s. Chematur Engg. AB,	2016	Commissioned in	
at Dahej	Sweden		September 2018.	

(iv) Expenditure incurred on Research & Development

Sr. No.	Particulars	Amount (Rs. in Lakhs)
a)	Capital	6.91
b)	Revenue	233.34
	Total (a+b)	240.25

C. FOREIGN EXCHANGE EARNINGS AND OUTGO

1. Activities relating to export, initiatives to increase

exports, Development of New export markets for Products and Services and Export Plan.

The Company has continued to maintain focus and avail of export opportunities based on market conditions. During the year under review, the Company has exported goods worth Rs.33,996.65 Lakhs (FOB Value).

2. Total Foreign Exchange Earned and Used during the Financial Year 2020-21

(Rs. in Lakhs)

Foreign Exchange earned in terms of	Rs.33,996.65
Actual Inflow	
Foreign Exchange outgo in terms of	Rs.29,224.34
Actual Outflows	

Gujarat Alkalies and Chemicals Limited Gacu



ANNEXURE - 2 to Board's Report

ANNUAL REPORT ON CSR ACTIVITIES FOR THE FINANCIAL YEAR 2020-21

1. A brief outline on CSR Policy of the Company:

GACL has always been, as a conscious corporate citizen, serving the community around its business locations ever since its origin and even much before the concept of CSR took legal frame-work through Companies Act, 2013. GACL initiated various community developmental activities in a systematic way.

The CSR Policy of GACL was formed with a noble objective to ensure an increased commitment at all levels in the organization towards CSR, to operate its business in an economically, socially and environmentally sustainable manner, while recognizing the interests of all its stakeholders. GACL has aligned with the vision of the Company, through its CSR initiatives enhanced value creation in the society and in the community in which it operates. The CSR Policy, pursuant to Section 135 of the Companies Act, 2013 read with Schedule VII to the Companies Act, 2013 and the Companies (Corporate Social Responsibility Policy) Rules, 2014 as amended, directs the Company, inter-

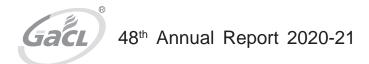
alia, towards conducting CSR initiatives in the core focus areas of promoting education, including special education, enhancing vocational skills especially among differently abled children, promoting health care including preventive health care and sanitation, generating livelihoods for people in rural areas, promoting and preserving traditional art, culture and heritage and conserving water and ensuring environmental sustainability. The CSR Policy of the Company may be accessed on the Company's Website at the Weblink: http://www.gacl.com/upload_files/987b0_CSR_POLICY.pdf.

GACL Education Society (GES) is our CSR arm, through which various CSR initiatives of the Company are implemented. The Company also implements CSR projects directly in line with its CSR Policy.

Detailed projects/programs can be accessed on GES Website http://gacleducationsociety.org

2. The Composition of the Corporate Social Responsibility (CSR) Committee:

Sr. No.	Name of Director	Designation / Nature of Directorship	Number of Meetings of CSR Committee held during the year	Number of Meetings of CSR Committee attended during the year
1	Shri Anil Mukim, IAS	Chairman (Non-Independent Non-Executive Chairman)	03	NIL
2	Shri Pankaj Joshi, IAS	Member (Non-Independent Non-Executive Director)	03	NIL
3	Shri M K Das, IAS	Member (Non-Independent Non-Executive Director)	03	NIL
4	Smt. Vasuben Trivedi	Member (Independent Non-Executive Director)	03	03
5	Shri S B Dangayach	Member (Independent Non-Executive Director)	03	03
6	Shri Milind Torawane, IAS (from 01.12.2020)	Managing Director (Executive and Non-Independent Director)	03	01
7	Shri P K Gera, IAS (Retd.) (upto 30.11.2020)	Managing Director (Executive and Non-Independent Director)	03	02



Provide the Web-link where composition of CSR Committee, CSR Policy and CSR projects approved by the Board are disclosed on the Website of the Company.

CSR Committee:

https://gacl.com/upload_files/8c729_LIST_OF_COMMITTEES_16_06_2021.pdf?nv=2&snv=3

CSR Policy: https://gacl.com/upload_files/987b0_CSR_POLICY.pdf

CSR projects approved by the Board:

https://gacl.com/upload_files/262b6_Website%20CSR%20Projects%20Approved%20by%20the%20Board%202021-22.pdf

- 4. Provide the details of Impact assessment of CSR projects carried out in pursuance of Sub-rule (3) of Rule 8 of the Companies (Corporate Social Responsibility Policy) Rules, 2014, if applicable (attach the report). The Company has been conducting impact assessment of its CSR Projects internally or through an independent agency from time to time. As per sub-rule (3) of Rule 8 of the Companies (Corporate Social Responsibility Policy) Rules, 2014, the Company was not subject to impact assessment in respect of its CSR Projects.
- 5. Details of the amount available for set off in pursuance of Sub-rule (3) of Rule 7 of the Companies (Corporate Social Responsibility Policy) Rules, 2014 and amount required for set off for the Financial Year, if any:

Sr. No.	Financial Year	Amount available for set-off from preceding Financial Years (Rs. in lakhs)*	Amount required to be setoff for the Financi Year, if any (Rs. in lakhs)	
1	2019-20	27.19	Nil	
2	2018-19	174.57	Nil	
3	2017-18	817.98	Nil	
	TOTAL	1,019.74	Nil	

^{*} The Company has spent in excess of the mandatory requirement under the Companies Act, 2013 but the same is not proposed to be set-off.

- 6. Average Net Profit of the Company as per Section 135(5): Rs.73,786.09 Lakhs
- 7. (a) Two percent of average Net Profit of the Company as per Section 135(5): Rs.1,475.72 Lakhs
 - (b) Surplus arising out of the CSR Projects or Programmes or activities of the previous Financial Years:
 - (c) Amount required to be set off for the Financial Year, if any: Rs. 26.07 Lakhs
 - (d) Total CSR obligation for the Financial Year (7a+7b-7c): Rs.1,475.72 Lakhs
- 8 (a) CSR amount spent or unspent for the Financial Year:

Total Amount		Amount Unspent (in Rs.)				
Spent for the Financial Year (in Rs.)	Total Amount transferred to Unspent CSR Account as per Section 135(6) by GACL Education Society (GES)		Amount transferred to any fund specified under Schedule VII as per second proviso to Section 135(5).			
		Amount	Date of transfer	Name of the Fund	Amount	Date of transfer
15,01,78,957/-		98,43,000/-	26/04/2021	NIL		
		1,00,000/-	28/04/2021	NIL		

Gujarat Alkalies and Chemicals Limited



CSR00007015 CSR00000100 Registration Number CSR00001759 CSR00007143 Mode of Implementation – Through Implementing 7 GACL Education Society Baroda Citizens Council Trust, Bharuch Akshar Trust Dhwani Name men-tation - Direct (Yes/No) Mode of 10 ဍ ဍ ဍ ဍ Amount transferred to Unspent CSR Ac-count for the project as per Section 135 (6) (in Rs.) 4,25,000 3,56,875 2,96,828 1,73,175 6 spent in the current financial Year (in Rs.) 13,78,172 3,56,875 1,73,175 4,25,000 ω Amount allocated for the project (in Rs.) 16,75,000 3,46,350 8,50,000 7,13,750 5 Years MoU with Govern-ment of Gujarat Project Duration Years 2 Year 1 Year 9 N Vadodara Vadodara Vadodara Bharuch District Location of the Project Gujarat Gujarat Gujarat Gujarat State Local area (Yes/ No) Yes Yes Yes Yes ucation, including special education and employment enhancing vocation skills especially skills especially among children, women, elderly, and differently skills especially among children, women, elderly, and differently and differently abled and livelihood enhancement projects. abled and liveli-hood enhancement projects. Item from the list of activities in Schedule VII to the Act Cl.(ii) Promoting education, including skills especially among children, ucation, including special education and employment enhancing vocation women, elderly, and differently hood enhancement Cl.(ii) Promoting education, including and employment and employment enhancing vocation CI.(ii) Promoting edwomen, elderly, and differently abled and livelihood enhancement especially children, enhancing vocation A. Education, Special Children Interventions special education CI.(ii) Promoting edspecial education abled and liveli projects. among projects. POCSO Project in 300 Primary Schools of Vadodara a District. house School at HMDC & Opera-tions and Manage-ment of HMDC solar roof top at Akshar trust school for children with hearing impaired Trust School for hearing impaired Zadeshwar, Bha-ruch Management of in-Bus shelter with Construction of Science Lab at Dhwani Name of the Project Š. Š 2 က

(b) Details of CSR amount spent against ongoing projects for the Financial Year:




48th Annual Report 2020-21

Mode of Implementation - Through Implementing Agency	Mode of Implementation - Through Implementing Agency Name Registration Number			CSR00000067	CSR00000067	CSR00007705		CSR00001759	CSR00001759
Mode of Im - Through I Ag	Name	11		Vikas- Centre for Develop- ment	Vikas- Centre for Development	Friends Society		GACL Education Society	GACL Education Society
Mode of Imple- men-	tation – Direct (Yes/No)	10		o Z	O Z	N N		OZ Z	S S
Amount transferred to Unspent	CSR Account for the project as per Section 135 (6) (in Rs.)	6		38,000	666'69	2,00,000		19,563	2,54,000
Amount spent in the current	financial Year (in Rs.)	80		30,21,030	80,66,583	0		7,75,437	8,61,000
Amount allocated for the	project (in Rs.)	7		30,59,030	81,36,582	2,00,000		7,95,000	11,15,000
Project Duration		9		3 Years	3 Years	1 Year		1 Year	1 Year
Location of the Project	District			Bharuch	Bharuch	Vadodara		Vadodara	Vadodara
Local the F	State			Gujarat	Gujarat	Gujarat		Gujarat	Gujarat
Local area (Yes/	ON N	4	su	Yes	Yes	Yes		Yes	Yes
Item from the list of activities in Schedule VII to the Act		3	anitation Intervention	CI.(i) Eradicating hunger, poverty and malnutrition, promoting preventive health care and sanitation and making available safe drinking water.	CI.(i) Eradicating hunger, poverty and malnutrition, promoting preventive health care and sanitation and making available safe drinking water.	CI.(i) Eradicating hunger, poverty and malnutrition, promoting preventive health care and sanitation and making available safe drinking water.	e and Heritage	CI. (v) Protection of National heritage, art and culture in- cluding restoration of building and sites of historical impor- tance and works of art.	CI. (v) Protection of National heritage, art and culture including restoration of building and sites of historical importance and works of art.
Name of the Project		2	B. Health, Nutrition and Sanitation Interventions	Sanitation Mainte- nance Programme	Toilet Construction	Blood Donation Camps & Sunday School Activity Project	C. Promotion of Art culture and Heritage	Vadodara by Foot	Promotion of Vadodara by Foot through advertisement on DD National
Ŗ Š		-	B. He	-	2	w C P C		-	2



	T			1	<u>r</u>	1		
Mode of Implementation - Through Implementing Agency	CSR Registration Number	11		CSR00001759	CSR00002452	CSR00001759	CSR00001759	CSR00001759
Mode of In - Through Ag	Name			GACL Education Society / Directly by	SVADES	GACL Education Society	GACL Education Society	GACL Education Society
Mode of Imple- men-	tation - Direct (Yes/No)	10		o Z	o Z	o Z	o Z	o Z
Amount transferred to Unspent CSR Ac- count for the project as per as per Section 135 (6)		6		39,03,980	1,39,263	9,57,000	4,34,000	7,80,000
Amount spent in the current	financial Year (in Rs.)	80		5,68,51,738	0	0	0	0
Amount allocated for the	project (in Rs.)	7		6,07,55,718	1,39,263	9,57,000	4,34,000	7,80,000
Project Duration		9		1 Year	1 Year	1 Year	1 Year	1 Year
Location of the Project	District	5		Bharuch, Dahod & Vadodara	Vadodara	Kevadiya	Bharuch	Vadodara
Loca the F	State			Gujarat	Gujarat	Gujarat	Gujarat	Gujarat
Local area (Yes/	(ON	4	orities	Yes	Yes	Yes	Yes	Yes
ltem from the list of activities in Schedule VII to the Act			4 Government Author	C. (xii) Disaster Management in- cluding relief, reha- bilitation and recon- struction activities	CI.(ii) Promoting education, including special education and employment enhancing vocation skills especially among children, women, elderly, and differently abed and livelihood enhancement projects.	CI.(i) Eradicating hunger, poverty and malnutrition, promoting preventive health care and sanitation and making available safe drinking water.	CI.(i) Eradicating hunger, poverty and malnutrition, promoting preventive health care and sanitation and making available safe drinking water.	Cl.(ii) Promoting education, including special education and employment enhancing vocation skills especially among children, women, elderly, abled and lifverint projects.
Name of the Project		2	D. Support to Local Areas/ Government Authorities	COVID-19 preventive and supportive activities - CM Relief Fund for Disaster Management	Multi-purpose shed at Government Pri- mary Schools	Installation of Bottle crusher machine, Murals, Vertical gardens at Kevadiya Railway Station	Construction of culvert at Pipaliya village	Embossed tiles chart in 3 Government primary schools
Sr. No.		-	D. Sup	-	0	е	4	ιo



		_	,			
Mode of Implementation - Through Implementing Agency	CSR Registration Number	11	CSR00000633	CSR00001759	CSR0000067	
Mode of In - Through Ag	Name		Gramin Vikas Trust	GACL Education Society	Vikas- Centre for Develop- ment	
Mode of Imple-	tation - Direct (Yes/No)	10	ON N	ON N	N N	
Amount transferred to Unspent	CSK Account for the project as per Section 135 (6) (in Rs.)	6	9,89,471	8,85,000	20,356	99,42,510
Amount spent in the current	rinancial Year (in Rs.)	8	31,88,529	0	34,88,832	7,85,86,371
Amount allocated for the	project (in Rs.)	2	41,78,000	8,85,000	35,09,188	8,85,28,881
Project Duration		9	1 Year	1 Year	3 Years	
Location of the Project	District	5	Dahod & Narmada	Vadodara	Bharuch	
Loca the F	State		Gujarat	Gujarat	Gujarat	
Local area (Yes/	(ON	4	No	Yes	Yes	Total
Item from the list of activities in Schedule VII to the Act		8	CI.(i) Eradicating hunger, poverty and malnutrition, promoting preventive health care and sanitation and making available safe drinking water.	CI. (v) Protection of National heritage, art and culture in- cluding restoration of building and sites of historical impor- tance and works of art.	CI.(iv) Ensuring en vironmental sustainability, ecological balance, protection of flora and fauna, animal welfare, agro forestry, conservation of natural resources and maintaining quality of soil, air and water.	To
Name of the Project		2	Health, Sanitation related projects in Tribal areas.	Award Partnership with Gujarat CSR Authority for pro- motion of CSR activities	Bio-Shield- Plantation	
Sr. No.		1	9	2	8	



(C) Details of CSR amount spent against other than ongoing projects for the Financial Year:

ation	R ation ber		001759		002765	002765	002765	000177	0001759	002765	001759	001759
Mode of Implementation - Through Implementing Agency	CSR Registration Number	8	CSR00001759	_	_ CSR00002765	 	 					
- Throug	Name		GACL Education Society		GSFC University	GSFC University	GSFC University Janpath GACL Education Society	GSFC University Janpath GACL Education Society GACL Education	GSFC University Janpath GACL Education Society GACL Education Society GACL Education Society	GSFC University Janpath GACL Education Society GACL Education Society GACL Education Society GACL Education Society Society Society	GSFC University Janpath Janpath GACL Education Society Society Society	GSFC University Versity Janpath GACL Education Society GACL Education Society GACL Education Society GACL Education Society GACL Education Society GACL Hagadia
Mode of Imple- men- tation - Direct (Yes/No)		7	N _O		o Z	S S	o o o	o o o o	0 2 0 2 0 2 0 2 0 2 0 2 0		0 0	
spent for the project (in	Rs.).	9	93,67,023		72,00,000	72,00,000	72,00,000	72,00,000	72,00,000	72,00,000 1,52,312 5,40,000 20,02,500 54,08,541 6,77,300	72,00,000 1,52,312 5,40,000 5,408,541 6,77,300 6,77,300	72,00,000 1,52,312 5,40,000 20,02,500 6,77,300 6,77,300 98,92,000
nafoi.	District	5	Vadodara & Bharuch		Vadodara	Vadodara Suren- dranagar	Vadodara Suren- dranagar Vadodara	Vadodara Suren- dranagar Vadodara Vadodara and Bha- ruch	Vadodara Suren- dranagar Vadodara and Bha- ruch Vadodara	Vadodara Suren- dranagar Vadodara and Bha- ruch Vadodara	Vadodara Vadodara and Bha- ruch Vadodara Vadodara Vadodara	Vadodara Suren- dranagar Vadodara and Bha- ruch Vadodara Vadodara
the Project	State		Gujarat		Gujarat	Gujarat Gujarat	Gujarat Gujarat Gujarat	Gujarat Gujarat Gujarat	Gujarat Gujarat Gujarat Gujarat	Gujarat Gujarat Gujarat Gujarat	Gujarat Gujarat Gujarat Gujarat Gujarat	Gujarat Gujarat Gujarat Gujarat Gujarat Gujarat
(Yes/	(g)	4	Yes		Yes	Yes	Y es	Y es Y	Y Yes Y Yes	Y es Y es Y es Y es	Y Y S Y Y S Y Y S Y Y S Y Y S Y Y S Y Y S Y Y S Y Y S Y Y S Y Y S Y Y S Y Y S Y Y S Y Y S	Yes Yes Yes Yes Yes
Schedule VII to the Act		3	CI.(ii) Promoting education, including special education and employment enhancing vocation skills especially among children, women, elderly, and differently abled and livelihood enhancement projects.		CI.(ii) Promoting education, including special education and employment enhancing vocation skills especially among children, women, elderly, and differently abled and livelihood enhancement projects.	C.(ii) Promotir education vocation skills women, elder and livelihood CI.(ii) Promotir education vocation skills women, elderl and livelihood	CI.(ii) Promoting ducation wocation skills women, elder and livelihood CI.(ii) Promoting education women, elder and livelihood CI.(ii) Promoting women, elder and livelihood cation skills women, elder women, elder and livelihood and livelihood and livelihood and livelihood	C. (ii) Promoting ducation skills women, elder and livelihood C. (ii) Promoting education vocation skills women, elder and livelihood CI. (ii) Promoting ducation vocation skills women, elder and livelihood CI. (ii) Promoting education skills women, elder and livelihood CI. (ii) Eradica main livelihood CI. (ii) Eradica main livelihood care and san safe drinking	C.(ii) Promoting education vocation skills women, elder and livelihood CI.(ii) Promoting education vocation skills women, elder and livelihood CI.(ii) Promoting women, elder and livelihood CI.(ii) Promoting women, elder and livelihood CI.(ii) Eradica malnutrition, care and san safe drinking.	CO.(CO.)	CO.(CO.)	
		2	Education related projects in Vagra Cand Jambusar Talukas of Bharuch ed District by provision of teaching volunters' transportation/ Smart classroom we development/ Infrastructure Support in an Anganwadis/Schools at Government Primary Schools for ensuring quality	teaching.	_	ion	ion noi	ion health/ ructure gap ti Hospitals support in				
		1	1 Edu and Dist teer dev dev Ang	5	2 Cor hos							



48th Annual Report 2020-21

	Name of the Project	Item from the list of activities in Schedule VII to the Act	Local area (Yes/	Local the F	Location of the Project	Amount spent for the project	Mode of Imple- men-	Mode of In - Through Ag	Mode of Implementation - Through Implementing Agency
			No No	State	District	(in Rs.).	tation - Direct (Yes/No)	Name	CSR Registration Number
	2	е	4		5	9	7		8
Rain Water Ha Agriculture Un	Rain Water Harvesting (RWH) work in Agriculture University Bharuch.	C.(xii) Disaster Management including relief, rehabilitation and reconstruction activities	Yes	Gujarat	Bharuch	5,28,000	S.	GACL Education Society	CSR00001759
RWH in 3 public	RWH in 3 public places in Vadodara City	CI.(xii) Disaster Management including relief, rehabilitation and reconstruction activities	Yes	Gujarat	Vadodara	7,41,500	oN N	Pagdand	CSR00002092
Dahej Police s	Dahej Police station plantation work	C. (iv) ensuring environmental sustainability, ecological balance, protection of flora and fauna, animal welfare, agro forestry, conservation of natural resources and maintaining quality of soil, air and water.	Yes	Gujarat	Bharuch	1,04,000	S S	GACL Education Society	CSR00001759
Borewell support at Vagra Taluka	port at Suva Village-	CI.(i) Eradicating hunger, poverty and malnutrition, promoting preventive health care and sanitation and making available safe drinking water.	Yes	Gujarat	Bharuch	3,94,355	No	GACL Education Society	CSR00001759
Atali cleaning water logging	g of trenches to clear	CI.(i) Eradicating hunger, poverty and malnutrition, promoting preventive health care and sanitation and making available safe drinking water.	Yes	Gujarat	Bharuch	56,640	N _O	GACL Education Society	CSR00001759
Support of T Kaladara, Rak - Vagra Talu	Support of Tree Guards at Vengni, Kaladara, Rahiyad and Akhod Village - Vagra Taluka	CI.(iv) Ensuring environmental sustainability, ecological balance, protection of flora and fauna, animal welfare, agro forestry, conservation of natural resources and maintaining quality of soil, air and water.	Yes	Gujarat	Bharuch	7,87,650	No	GACL Education Society	CSR00001759
Improvement in Quality projects in Tribal Areas	in Quality education ibal Areas	CI.(ii) Promoting education, including special education and employment enhancing vocation skills especially among children, women, elderly, and differently abled and livelihood enhancement projects.	o N	Gujarat	Dahod & Narmada	17,91,378	ON N	GACL Education Society	CSR00001759
High- Mast Tower in Mat Nandida villages of Vagra	ower in Mahegam and ges of Vagra	CI.(iv) Ensuring environmental sustainability, ecological balance, protection of flora and fauna, animal welfare, agro forestry, conservation of natural resources and maintaining quality of soil, air and water.	Yes	Gujarat	Bharuch	5,49,880	No	GACL Education Society	CSR00001759
Support for (home	Construction of old age	CI.(ii) Promoting education, including special education and employment enhancing vocation skills especially among children, women, elderly, and differently abled and livelihood	Yes	Gujarat	Kheda	1,00,000	No	Friends Care Foun- dation	CSR00009187
Drinking wate Others	Drinking water supply to villagers & Others	CI.(i) Eradicating hunger, poverty and malnutrition, promoting preventive health care and sanitation and making available safe drinking water.	Yes	Gujarat	Vadodara	1,05,80,957	Yes		
Other Human	Other Human Development Activities	Various heads eligible under CSR	Yes	Gujarat	Gujarat	9,95,722	No	GACL Education Society	CSR00001759
		Total				5,84,60,111			



: Rs. 31,89,965 (d) Amount spent in Administrative Overheads

(e) Amount spent on Impact Assessment, if applicable : N.A.

Total amount spent for the Financial Year (8b+8c+8d+8e) : Rs.15,01,78,957

(g) Excess amount for set off, if any

Sr. No.	Particular	Amount (Rs. In Lakhs)
(i)	Two percent of average Net Profit of the Company as per section 135(5)	1,475.72
(ii)	Total amount spent for the Financial Year	1,501.79
(iii)	Excess amount spent for the Financial Year [(ii)-(i)]	26.07
(iv)	Surplus arising out of the CSR projects or programmes or activities of the previous Financial Years, if any	NIL
(v)	Amount available for set off in succeeding Financial Years [(iii)-(iv)]	26.07

(a) Details of Unspent CSR amount for the preceding three Financial Years:

Sr. No.	Preceding Financial Year	Amount transferred to Unspent CSR Account under	Amount spent in the reporting Financial Year (in Rs.)	under	ransferred to specified Schedule VII ion 135(6), if	as per	Amount remaining to be spent in succeeding		
		section 135 (6) (in Rs.)		Name of the Fund	Amount (Rs.)	Date of Transfer	Financial Years (in Rs.)		
	Not Applicable								

(b) Details of CSR amount spent in the financial year for ongoing projects of the preceding financial year(s):

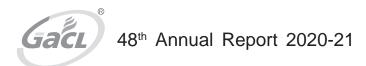
Sr. No.	Project ID	Name of the Project	Financial Year in which the project was com- menced	Project Duration*	Total amount allocated for the project (in Rs.) **	Amount spent on the project in the Reporting Financial Year (in Rs.)	Cumulative amount spent at the end of reporting Financial Year. (in Rs.)	Status of the project - Completed /Ongoing
1.	01	HARSH	2018-19	3 years	3,16,63,431	1,47,99,645	2,50,01,727	Ongoing
2.	02	GSFC University	2019-20	2 years	1,28,00,000	72,00,000	1,28,00,000	Completed
3.	03	POCSO	2019-20	2 years	14,27,500	3,56,875	10,70,625	Ongoing
4.	04	Dhwani Trust	2019-20	2 years	17,00,000	4,25,000	12,75,000	Ongoing
	TOTAL			4,75,90,931	2,27,81,520	4,01,47,352		

^{*}Project Duration is from the year of commencement of project.

10. In case of creation or acquisition of capital asset, furnish the details relating to the asset so created or acquired through CSR spent in the Financial Year (asset-wise details):

Not Applicable

^{**} Represents budget for the Financial Year in which Project was commenced.



- (a) Date of creation or acquisition of the capital asset(s).
- (b) Amount of CSR spent for creation or acquisition of capital asset.
- (c) Details of the entity or public authority or beneficiary under whose name such capital asset is registered, their address etc.
- (d) Provide details of the capital asset(s) created or acquired (including complete address and location of the capital asset).
- 11. Specify the reason(s), if the company has failed to spend two per cent of the average net profit as per Section 135(5):

Not Applicable

Sd/(Milind Torawane, IAS)
Managing Director

Sd/-(Anil Mukim, IAS) Chairman - CSR Committee



ANNEXURE - 3 to Board's Report

Form MR-3 SECRETARIAL AUDIT REPORT

For the Financial Year ended 31st March, 2021 [Pursuant to Section 204(1) of the Companies Act, 2013, Rule 9 of the Companies (Appointment and Remuneration of Managerial Personnel) Rules, 2014 and Regulation 24A of SEBI (Listing Obligations and Disclosure Requirements), Regulations, 2015]

To,

The Members,

Gujarat Alkalies and Chemicals Limited

P.O.: Ranoli - 391 350.

District: Vadodara.

We have conducted the Secretarial Audit of the compliance of applicable statutory provisions and the adherence to good corporate practices by Gujarat Alkalies and Chemicals Limited ('Company'). Secretarial Audit was conducted in a manner that provided us a reasonable basis for evaluating the corporate conducts / statutory compliances and expressing our opinion thereon.


Based on our verification of the Company's Books, Papers, Minute Books, Forms and Returns filed and other records maintained by the Company and also the information provided by the Company, its officers, agents and authorized representatives during the conduct of Secretarial Audit, we hereby report that in our opinion, the Company has, during the audit period covering the Financial Year ended on March 31, 2021, ("period under review") complied with the statutory provisions listed hereunder and also that the Company has proper Board-Processes and Compliance-Mechanism in place to the extent, in the manner and subject to the reporting made hereinafter:

We have examined the Books, Papers, Minute Books, Forms and Returns filed and other records maintained by the Company for the period under review, according to the provisions of:

- The Companies Act, 2013 ("Act") and the rules made thereunder:
- The Securities Contracts (Regulation) Act, 1956 ("SCRA") and the rules made thereunder; ii.
- The Depositories Act, 1996 and the Regulations and Bye-laws framed thereunder;
- Foreign Exchange Management Act, 1999 and the rules and regulations made thereunder to the extent of Foreign Direct Investment, Overseas Direct Investment and External Commercial Borrowings;
- The following Regulations and Guidelines prescribed under the Securities and Exchange Board of India Act, 1992 (SEBI Act):-
 - (a) The Securities and Exchange Board of India (Substantial Acquisition of Shares and Takeovers) Regulations, 2011:
 - (b) The Securities and Exchange Board of India (Prohibition of Insider Trading) Regulations, 2015;
 - (c) The Securities and Exchange Board of India (Registrars to an Issue and Share Transfer Agents) Regulations, 1993 regarding the Companies Act and dealing with client;
 - (d) The Securities and Exchange Board of India (Issue of Capital and Disclosure Requirements) Regulations, 2018 (Not Applicable to the Company during the Audit Period);
 - (e) The Securities and Exchange Board of India (Share Based Employee Benefits) Regulations, 2014 (Not Applicable to the Company during the Audit Period);
 - (f) The Securities and Exchange Board of India (Issue and Listing of Debt Securities) Regulations, 2008 (Not Applicable to the Company during the Audit Period);
 - (g) The Securities and Exchange Board of India (Delisting of Equity Shares) Regulations, 2009 (Not Applicable to the Company during the Audit Period);
 - (h) The Securities and Exchange Board of India (Buyback of Securities) Regulations, 2018 (Not Applicable to the Company during the Audit Period).

We have also examined compliance with the applicable clauses / regulations of the following:

- Secretarial Standards issued by The Institute of Company Secretaries of India; and
- The Listing Agreements entered into by the Company with BSE Ltd. and National Stock Exchange of India Ltd. read with Securities and Exchange Board of India (Listing Obligations and Disclosure Requirements) Regulations, 2015.



During the period under review, the Company has complied with the provisions of the Act, Rules, Regulations, Guidelines, Standards, etc. as mentioned above.

We further report that;

- A. The Board of Directors of the Company is duly constituted with proper balance of Executive Directors, Non-Executive Directors and Independent Directors. The changes in the composition of the Board of Directors that took place during the period under review were carried out in compliance with the provisions of the Act;
- B. Adequate notice is given to all the Directors to schedule the Board Meetings, Agenda and detailed notes on Agenda were sent at least seven days in advance and a system exists for seeking and obtaining further information and clarification on the Agenda items before the meeting and for meaningful participation at the meeting;
- C. As per the minutes of the meetings duly recorded and signed by the Chairman, the decisions of the Board were unanimous and no dissenting views have been recorded;
- D. There are adequate systems and processes in the Company commensurate with the size and operations of the Company to monitor and ensure compliance with all the applicable laws, rules, regulations and guidelines;
- E. During the period under review, there were no specific instances / actions in pursuance of the above referred laws, rules, regulations, guidelines, etc., having a major bearing on the Company's affairs.

Suresh Kumar Kabra

Partner

Place: Vadodara Date: 10th August, 2021

UDIN : A009711C000746293

Peer Review Certificate No. 1079/2021

Samdani Shah & Kabra Company Secretaries ACS No. 9711, CP No. 9927

This Report is to be read with our letter of even date which is annexed as Appendix A and forms an integral part of this report.

Appendix - A

The Members.

Gujarat Alkalies and Chemicals Limited

P.O.: Ranoli – 391 350, District: Vadodara.

Our Secretarial Audit report of even date is to be read along with this letter, that:

- i. Maintenance of Secretarial records and compliance of the provisions of Corporate and other applicable laws, rules, regulations, standards is the responsibility of the management of the Company. Our examination was limited to the verification and audit of procedures and records on test basis. Our responsibility is to express an opinion on these secretarial records and compliances based on such verification and audit.
- ii. We have followed the audit practices and processes as were appropriate to obtain reasonable assurance about the correctness of the contents of Secretarial records. The verification was done on test basis to ensure that correct facts are reflected in Secretarial records. We believe that the processes and practices we followed provide a reasonable basis for our opinion.
- iii. Wherever required, we have obtained the management representation about the Compliance of laws, rules and regulations and happening of events etc.
- iv. The Secretarial Audit Report is neither an assurance as to the future viability of the Company nor of the efficacy or effectiveness with which the management has conducted the affairs of the Company.
- v. We have not verified the correctness and appropriateness of financial records and Books of Accounts of the Company.
- vi. Due to ongoing Covid-19 pandemic, we have conducted the physical and/or online verification and examination of records, as facilitated by the Company for the purpose of issuing this report.

Suresh Kumar Kabra

Partner

Samdani Shah & Kabra Company Secretaries

ACS No. 9711, CP No. 9927

Place: Vadodara

Date : 10th August, 2021 UDIN : A009711C000746293

Peer Review Certificate No. 1079/2021



ANNEXURE - 4 to Board's Report

FORM NO. MR - 3 SECRETARIAL AUDIT REPORT

FOR THE FINANCIAL YEAR ENDED MARCH 31, 2021

[Pursuant to Section 204(1) of the Companies Act, 2013 and Rule No. 9 of The Companies (Appointment and Remuneration of Managerial Personnel) Rules, 2014]

04th May, 2021

To.

The Members,

GACL-NALCO Alkalies & Chemicals Private Limited

P.O.: Petrochemicals - 391 346, Vadodara

I have conducted the secretarial audit of the compliance of applicable statutory provisions and the adherence to good corporate practices by **GACL-NALCO Alkalies & Chemicals Private Limited** (CIN: U24100GJ2015PTC085247) (hereinafter called 'the Company'). Secretarial Audit was conducted in a manner that provided me a reasonable basis for evaluating the corporate conducts/statutory compliances and expressing my opinion thereon.

I have conducted verification & examination of records, as provided by the Company through email or in electronic mode, due to Covid-19 pandemic situation and following restrictions and guidelines issued by the Government, for the purpose of issuing this report.

Based on my verification of GACL-NALCO Alkalies & Chemicals Private Limited's books, papers, minute books, certificates, forms and returns filed and other records maintained by the Company and also the information provided by the Company, its officers, agents and authorized representatives—during the conduct of secretarial audit, I hereby report that in my opinion, the Company has, during the audit period covering the financial year ended March 31, 2021, complied with the statutory provisions listed hereunder and also that the Company has proper Board-processes and compliance mechanism in place to the extent, in the manner and subject to the reporting made hereinafter.

I have examined the books, papers, minute books, forms and returns filed, and other records maintained by the Company for the financial year ended on March 31, 2021 according to the provisions of:-

- (i) The Companies Act, 2013 ('the Act') and the rules made thereunder;
- (ii) The Securities Contracts (Regulation) Act, 1956 ('SCRA') and the rules made thereunder;
- (iii) The Depositories Act, 1996 and the Regulations and bye-laws framed thereunder;
- (iv) Foreign Exchange Management Act, 1999 and the rules and regulations made thereunder to the extent of and External Commercial Borrowings:
- (v) The following Regulations and Guidelines prescribed under the Securities and Exchange Board of India Act, 1992 ('SEBI Act'):
 - The Securities and Exchange Board of India (Substantial Acquisition of Shares and Takeovers) Regulations, 2011; Not applicable
 - b) The Securities and Exchange Board of India (Prohibition of Insider Trading) Regulations, 2015; **Not applicable**
 - c) The Securities and Exchange Board of India (Issue of Capital and Disclosure Requirements) Regulations, 2018; **Not**
 - d) The Securities and Exchange Board of India (Employee Stock Option Scheme and Employee Stock Purchase Scheme) Guidelines, 2015; **Not applicable**
 - e) The Securities and Exchange Board of India (Issue and Listing of Debt Securities) Regulations, 2008; Not applicable
 - f) The Securities and Exchange Board of India (Registrars to an Issue and Share Transfer Agents) Regulations, 1993, regarding the Companies Act and dealing with client;
 - g) The Securities and Exchange Board of India (Delisting of Equity Shares) Regulations, 2009; Not applicable; and
 - h) The Securities and Exchange Board of India (Buyback of Securities) Regulations, 2018; Not applicable

I have also examined compliance with the applicable clauses of the following:-

- i) the Secretarial Standards issued by The Institute of Company Secretaries of India; and
- ii) The Securities and Exchange Board of India (Listing Obligations and Disclosure Requirements) Regulations, 2015; The Company is not a listed entity, but the Company is a material subsidiary of Gujarat Alkalies and Chemicals Limited, a listed Company, w.e.f. 01st April, 2020 as per Regulations 16 of the SEBI (Listing Obligations and Disclosure Requirements) Regulations, 2015.

During the period under review the Company has complied with the provisions of the Act, Rules, Regulations, Guidelines, Standards, etc., mentioned above.

I further report that -

The Board of Directors of the Company is duly constituted and all the Directors are Non-Executive Directors. The Company

has appointed a Woman Director. The Company is not required to appoint any Independent Director as per Rule 4(2) of the Companies (appointment and Qualifications of Directors) Rules, 2014 and the explanation given under Regulation 24 (1) of the SEBI (Listing Obligations and Disclosure Requirements) Regulations, 2015. During the period under review the changes in the composition of the Board of Directors were carried out in compliance with the provisions of the Act;

Adequate notice is given to all Directors to schedule the Board Meetings, agenda and detailed notes on agenda were sent at least seven days in advance, and a system exists for seeking and obtaining further information and clarifications on the agenda items before the meeting and for meaningful participation at the meeting. Urgent business, if any, is considered at a shorter notice with the consent of the Directors present. Majority decision is carried through while the dissenting members' views, if any, are captured and recorded as part of the minutes. Recording of meetings held by video conferencing are maintained by the Company.

I further report that there are adequate systems and processes in the Company commensurate with the size and operations of the Company to monitor and ensure compliance with applicable laws, rules, regulations and guidelines. I have relied on the representations made by the Company and its officers in respect of the systems and processes and mechanism formed for compliances under the applicable laws.

I further report that during the audit period, -

- i) the Company had made a Rights issue of the 9,00,00,000 equity shares and the 9,00,00,000 equity shares were allotted to the applicants / existing shareholders on 1st January, 2021;
- ii) at the Extra Ordinary General Meeting held on 30th November, 2020, the members have passed Special Resolutions under section 179 and section 180 of the Companies Act 2013 for increasing the borrowing powers to Rs.1610 crores and creation of mortgage/security for the increased borrowing limit. An Ordinary Resolution under sections 61 and 64 of the Act, for increasing the Authorised equity Share Capital to Rs.690,00,00,000/-, was also passed at the said EOGM;
- iii) There were no instances of (a) Merger / amalgamation / reconstruction etc.; and (b) Foreign technical collaborations.

CS VIJAY L VYAS

COMPANY SECRETARY IN PRACTICE FCS No.: 1602; C P No.: 13175 UDIN NO. F001602C000232987

To, 04th May, 2021

GACL-NALCO Alkalies & Chemicals Private Limited

GACL Corporate Building,

Place: VADODARA

Date: 04th May, 2021

P.O Petrochemicals, Vadodara - 391346,

My report of even date is to be read along with this letter -

- 1. Maintenance of Secretarial record is the responsibility of the management of the company. My responsibility is to express an opinion on these secretarial records based on my audit.
- 2. Due to the current restrictions and conditions announced by the Government on account of Corona Pandemic the Company has provided scanned copies of the registers and records required for audit along with a declaration from the CEO and Company Secretary regarding completeness and correctness of the records and registers so provided. Reliance has been placed on the same for the purpose of the Secretarial Audit Report for the year 2020-21.
- 3. I have followed the audit practices and processes as were appropriate in the prevalent pandemic situation to obtain reasonable assurance about the correctness of the contents of the Secretarial records. The verification was done on test basis to ensure that correct facts are reflected in secretarial records. I believe that the processes and practices, I followed provide a reasonable basis for our opinion.
- 4. I have not verified the correctness and appropriateness of financial records and Books of Accounts of the company.
- 5. Where ever required, I have obtained the Management representation about the compliance of laws, rules and regulations and happening of events etc.
- 6. The compliance of the provisions of Corporate and other applicable laws, rules, regulations, standards is the responsibility of management. My examination was limited to the verification of procedures on test basis.
- 7. The Secretarial Audit report is neither an assurance as to the future viability of the company nor of the efficacy of effectiveness with which the management has conducted the affairs of the company.

Thanking you,

Yours faithfully,

CS VIJAY L VYAS

COMPANY SECRETARY IN PRACTICE

FCS: 1602 : CP: 13175



ANNEXURE – 5 to Board's Report

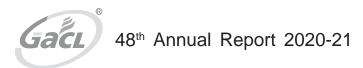
BUSINESS RESPONSIBILITY REPORT

Section A: General Information about the Company

1.	Corp	porate Identity Number (CIN) of the Company	L24110GJ1973PLC002247						
2.	Nam	ne of the Company	Gujarat Alkalies and Chemicals Ltd.						
3.	Regi	istered Office address	P.O. : Ranoli : 391 350						
			Dist. : Vadodara (Gujarat)						
4.	Web	site	www.gacl.com						
5.	e-ma	ail id	investor_relations@gacl.co.in						
			cosec@gacl.co.in						
6.	Fina	ncial Year reported	2020-21						
7.		or(s) that the Company is engaged in (industrial	Chemicals- NIC Code - 2411						
		rity code-wise)							
8.		three key products/services that the Company	Caustic Soda Group						
	man	ufactures/ provides (as in balance sheet)	2. Hydrogen Peroxide						
			3. Chloromethanes Group						
9.	Tota	I number of locations where business activity is u	indertaken by the Company						
	i	Number of International Locations (Provide details	NIL						
		of major 5)							
	ii	Number of National Locations	The Company has its manufacturing facilities at Vadodara						
			Complex and Coelho Complex located at P.O. Ranoli – 391						
			350, Dist.: Vadodara, Gujarat and Dahej Complex-1 located						
			at Village: Dahej 392 130, Ta.: Vagra, Dist. Bharuch, Gujarat						
			& Dahej Complex-2 located at Plot No. DII/9, GIDC Dahej,						
			PCPIR, Near GNFC-TDI Plant, Village: Rahiad, Taluka: Vagra, Dist. Bharuch, Gujarat-392 130, India						
10.	Mark	kets served by the Company- Local/State/National/							
'0.	1	rnational	Australia, Russia, USA and Turkey etc.						
			1 2 2 2 2 2 2 2 2 2 2 2 2 2 2 2 2 2 2 2						

Section B: Financial Details of the Company

Sr. No.	Particulars	Financial Year 2020-21 Standalone (Rs. in Crores)				
1.	Paid up Capital (INR)	Rs.73.44				
2.	Total Turnover (INR)	Rs. 2,344.49				
3.	Total Profit After Taxes (INR)	Rs.166.85				
4.	Total Spending on Corporate Social Responsibility (CSR)	Rs.15.02				
	As percentage of Profit After Tax (%)	The Company has spent 2.035% of the average net profits of last three years				
5.	List the activities in which expenditure in 4 above has been incurred.					
	A. Promotion of Education and related Activities					
	B. Care for Special Children					
	C. Preventive Healthcare, Hygiene and Sanitation					
	D. Sustainable livelihood and skill development					
	E. Promotion of art, culture and heritage					
	F. Water Conservation and Environment related activities					



Section C: Other Details

- 1. Does the Company have any Subsidiary Company / Companies?
 - Yes, the Company has one (01) Subsidiary Company, viz. GACL-NALCO Alkalies & Chemicals Pvt. Ltd.
- 2. Do the Subsidiary Company/Companies participate in the BR Initiatives of the parent company? If yes, then indicate the number of such subsidiary company(s)
 - The subsidiary company has yet not started its commercial operations. Therefore, there is no direct participation by the subsidiary in the BR initiatives of the Company, at present.
- 3. Do any other entity/entities (e.g. suppliers, distributors etc.) that the Company does business with, participate in the BR initiatives of the Company? If yes, then indicate the percentage of such entity/entities? [Less than 30%, 30-60%, More than 60%]

More than 60%.

Section D: BR Information

1. Details of Director/Directors responsible for BR

a) Details of the Director / Director responsible for implementation of the BR policy / policies

• DIN Number : 03632394

Name : Shri Milind Torawane, IAS

Designation : Managing Director

b) Details of the BR head

Sr. No.	Particulars	Details
1.	DIN Number (if applicable)	03632394
2.	Name	Shri Milind Torawane, IAS
3.	Designation	Managing Director
4.	Telephone number	0265 - 2232801/6111210
5.	E-mail ID	md@gacl.co.in

2. Principle-wise (as per NVGs) BR Policy / Policies (Reply in Y/N)

The National Voluntary Guidelines on Social, Environmental and Economic Responsibilities of Business (NVGs) released by the Ministry of Corporate Affairs has adopted nine areas of Business Responsibility. These briefly are as under:

- P1 Businesses should conduct and govern themselves with Ethics, Transparency and Accountability.
- **P2** Businesses should provide goods and services that are safe and contribute to sustainability throughout their life cycle.
- P3 Businesses should promote the well-being of all employees.
- P4 Businesses should respect the interests of, and be responsive towards all stakeholders, especially those who are disadvantaged, vulnerable and marginalized.
- P5 Businesses should respect and promote human rights.
- P6 Businesses should respect, protect, and make efforts to restore the environment.
- P7 Businesses, when engaged in influencing public and regulatory policy, should do so in a responsible manner.
- P8 Businesses should support inclusive growth and equitable development.



P9 Businesses should engage with and provide value to their customers and consumers in a responsible manner.

Sr. No.	Questions	Business Ethics	Product Responsibility	Well-being of Employees	Stakeholder Engagement & CSR	Human Rights	Environment	Public Policy	CSR	Customer Relations
		P1	P2	P3	P4	P5	P6	P7	P8	P9
1.	Do you have a policy / policies for	Υ	Υ	Υ	Υ	Υ	Υ	Υ	Υ	Υ
2.	Has the policy being formulated in consultation with the relevant stakeholders?	Υ	Υ	Y	Υ	Υ	Υ	Υ	Υ	Υ
3.	Does the policy conform to any national / international standards? If yes, specify? (50 words)*	Υ	Υ	Υ	Υ	Υ	Υ	Υ	Υ	Υ
4.	Has the policy being approved by the Board?									
	If yes, has it been signed by MD/owner/CEO/appropriate Board Director?	Y	Y	Y	Y	Y	Y	Y	Y	Y
5.	Does the company have a specified committee of the Board / Director / Official to oversee the implementation of the policy?	Υ	Υ	Y	Y	Υ	Υ	Υ	Υ	Υ
6.	Indicate the link for the policy to be viewed online?	Υ	Υ	Υ	Υ	Υ	Υ	Υ	Υ	Υ
		h	tp://ga	acl.com	/uploac	_files	/d4ddf	_br_po	olicy.p	df
7.	Has the policy been formally communicated to all relevant internal and external stakeholders?	Υ	Υ	Y	Υ	Υ	Υ	Υ	Υ	Υ
8.	Does the company have in-house structure to implement the policy/policies.	Υ	Υ	Υ	Υ	Y	Υ	Υ	Υ	Υ
9.	Does the Company have a grievance redressal mechanism related to the policy/policies to address stakeholders' grievances related to the policy/policies?	Υ	Υ	Υ	Υ	Y	Υ	Υ	Υ	Y
10.	Has the company carried out independent audit/ evaluation of the working of this policy by an internal or external agency?	Υ	Υ	Υ	Y	Y	Υ	Υ	Υ	Υ

^{*}The policies are based on National Voluntary Guidelines on Social, Environmental and Economic Responsibilities

of Business (NVGs) and in consonance with the generally accepted principles and with the applicable regulatory requirements.

2a. If answer to Sr. No. 1 against any principle, is 'No', please explain why: (Tick up to 2 options)

Sr. No.	Questions		Product Responsibility	Well-being of Employees	Stakeholder Engagement & CSR	Human Rights	Environment	Public Policy	CSR	Customer Relations
		P1	P2	P3	P4	P5	P6	P7	P8	P9
1.	The Company has not understood the Principles	_	_	_	_	_	_	_	_	_
2.	The Company is not at a stage where it finds itself in a position to formulate and implement the policies on specified principles		_	_	_	_	_	_	_	_
3.	The Company does not have financial or manpower resources available for the task	-	_	_	-	_	-	-	_	_
4.	It is planned to be done within next 6 months	_	_	_	_	_	_	_	_	_
5.	It is planned to be done within the next 1 year	_	_	_	_	_	_	_	_	_
6.	Any other reason (please specify)	_	_	_	_	_	_	_	_	_

3. Governance related to BR

- Indicate the frequency with which the Board of Directors, Committee of the Board or CEO to assess the BR performance of the Company. Within 3 months, 3-6 months, Annually, More than 1 year.
 Annually.
- Does the Company publish a BR or a Sustainability Report? What is the hyperlink for viewing this report? How frequently it is published?

The Company publishes BRR as part of Annual Report and BRR is also available on the Website of the Company at : www.gacl.com

Section E: Principle-wise performance

Principle 1 - Businesses should conduct and govern themselves with Ethics, Transparency and Accountability.

- 1. Does the policy relating to ethics, bribery and corruption cover only the company? Yes / No. Does it extend to the Group / Joint Ventures / Suppliers / Contractors / NGOs / Others?
 - Yes, the Company has only one subsidiary viz.: GACL-NALCO Alkalies & Chemicals Pvt. Ltd. (GNAL) and the said policy is applicable to the Subsidiary Company. So far as Suppliers / Contractors / NGOs / Others are concerned, the policy of the Company is applicable to the extent of their dealings with the Company.
- 2. How many stakeholder complaints have been received in the past Financial Year and what percentage was satisfactorily resolved by the management?
 - During the Financial Year 2020-21, the Company had received 38 complaints from shareholders and all the complaints were satisfactorily resolved.

Principle 2 – Businesses should provide goods and services that are safe and contribute to sustainability throughout their life cycle.

- 1. List up to 3 of your products or services whose design has incorporated social or environmental concerns, risks and/or opportunities.
 - i. Caustic Soda Group
 - ii. Sodium Chlorate
 - iii. Chloromethanes Group



- 2. For each such product, provide the following details in respect of resource use (energy, water, raw material etc.) per unit of product (optional) :
 - i. Reduction during sourcing / production / distribution achieved since the previous year throughout the value chain? Energy reduction per unit of CSF & CPF Production – 6 KWH/MT.
 - ii. Reduction during usage by consumers (energy) has been achieved since the previous year? Energy reduction per unit of CSF & CPF Production – 6 KWH/MT.
- 3. Does the Company have procedures in place for sustainable sourcing (including transportation)?
 - (a) If yes, what percentage of your inputs was sourced sustainably? Few major activities of sustainable sourcing are mentioned hereunder:
 - Our Company has a policy of procurement which reflects sustainable sourcing taking into consideration economical aspects in procurement, environmental friendly processes and giving due weightage to social aspects.
 - In our endeavor of sustainable sourcing during our Vendor Meet of Salt suppliers, we had appealed them to adopt sustainable sourcing in their business too.
 - One of the major raw materials is Salt which is a natural product being produced from either sea water or from subsoil water by natural evaporation process in sun light. No chemical which may harm environment is used during manufacturing process. It is transported in bulk in vehicle and no packaging material is used. Considering environment friendly usage, we had changed specifications of Salt from July 2017 and washed Salt which is improved quality is being used at both the complexes. By using improved quality Salt, chemical consumption and sludge generation has reduced considerably. We procure approx. 7 (seven) lakhs MT of Salt for both the complexes from the manufacturers who have salt works nearby our Company and these comprise very small to large manufacturers. Depending on the situation, we have been using Rail rakes instead of Trucks for transportation of Salt from faraway places.
 - Packaging materials like carboys, barrels, bags etc. which are used for filling the finished products are procured
 from the nearby sources and small vendors. After one use these packaging materials are reused. Finally, it
 is recycled for manufacturing of containers or other products which can be used for packaging or any other
 purpose.
 - In procurement of materials like Lime, Alumina Tri Hydrate we had changed packaging size from 50 kg to jumbo bag of 1 MT. Jumbo bags can be reused & further recycled.
 - We support MSME vendors, procure material from them, strive to release payment to them as per government directives and indirectly help to create employment.
 - For entire procurement of our Company, we follow Procurement Policy of our Company that supports sustainable sourcing.
- 4. Has the Company taken any steps to procure goods and services from local & small producers, including communities surrounding their place of work?

If yes, what steps have been taken to improve their capacity and capability of local and small vendors?

- Our Company gives preference in procurement of goods and services from local and small producers / service providers in surrounding area.
- We have been procuring entire requirement of Salt for Vadodara and Dahej Complexes from the local suppliers situated at Dahej, Gandhar, Jambusar, Bhavnagar and Maliya-Morbi area. Many suppliers in these regions are small suppliers from whom we are procuring the Salt. Our Company has encouraged to improve quality of Salt by installing Salt Washery by them. Many small suppliers have installed Salt Washery which has benefitted them in improving the quality of Salt by removing impurities at source. It's a value addition in salt which has benefitted to them and GACL as well.
- To support small producers in their business and to generate employment, we procure consumable and engineering items from them at competitive price and we offer payment term to them as per applicable provision of the Micro Small and Medium Enterprises Development (MSMED) Act, 2006.
- 5. Does the Company have a mechanism to recycle products and waste? If yes what is the percentage of recycling of products and waste (separately as <5%, 5-10%, >10%).
 - As a step further to its environmental preservation philosophy and commitments, the Company has installed RO Plant to recycle 40% liquid effluent stream. We also recycled 54.39% catalyst for Hydrogen Peroxide Plant.

Principle 3 - Businesses should promote the well-being of all employees.

1. Please indicate the Total number of employees: 1553

(as on 31.03.2021)

Out of total number of employees, 386 employees were hired on Contract (Management & Non-Management), Trainees and Fixed Term Contract (FTC).

2. Please indicate the Total number of employees hired on temporary / contractual / casual basis.

As on 31st March, 2021, total 1950 persons were hired on temporary /contractual /casual basis.

3. Please indicate the Number of permanent women employees.

As on 31st March, 2021, permanent women employees were 40.

4. Please indicate the number of permanent employees with disabilities.

As on 31st March, 2021, the number of permanent employees with disabilities were 06.

5. Do you have an employee association that is recognized by Management.

Yes, the Company has an employee association viz. GAC Employees Union which is recognized by the Management.

- What percentage of your permanent employees is members of this recognized employee association?
 65.55%
- 7. Please indicate the Number of complaints relating to child labour, forced labour, involuntary labour, sexual harassment in the last Financial Year and pending, as on the end of the Financial Year.

Sr. No.	Category		No of complaints pending as on end of the Financial Year
1.	Child labour / forced labour / involuntary labour	NIL	NIL
2.	Sexual harassment	NIL	NIL
3.	Discriminatory employment	NIL	NIL

8. What percentage of your under mentioned employees were given safety & skill up-gradation training in the last year?

Permanent Employees : 60%
 Permanent Women Employees : 100%
 Casual/Temporary/Contractual Employees (FTC) : 100%
 Employees with Disabilities : 85%

Principle 4 - Businesses should respect the interests of, and be responsive towards all stakeholders, especially those who are disadvantaged, vulnerable and marginalized.

1. Has the Company mapped its internal and external stakeholders? Yes / No.

Yes.

- Out of the above, has the Company identified the disadvantaged, vulnerable & marginalized stakeholders. Yes.
- 3. Are there any special initiatives taken by the Company to engage with the disadvantaged, vulnerable and marginalized stakeholders.

The Company had taken various special initiatives to engage with disadvantaged, vulnerable and marginalized stakeholder such as:

- (i) The Company has adopted Home for Mentally Differently abled children which is a Government of Gujarat owned residential cum training facility for mentally challenged children. This is a home to orphan children (only boys) who are destitute, suffering from abandonment for being mentally differently abled.
- (ii) The Company has provided teaching volunteers in Government Primary Schools of Bharuch and Narmada Districts.



- (iii) The Company has developed smart classrooms in 41 Government Primary Schools of Vagra Taluka of Bharuch District.
- (iv) Protection of Children from Sexual Offences (POCSO) project in 200 Government Primary Schools and 100 grant-in-aid Schools of Vadodara District.
- (v) Construction of 900 toilets for the most disadvantaged and economically poor community in Vagra Taluka of Bharuch District.
- (vi) Supported Government General Hospitals for procurement of equipments. These hospitals are generally providing free of cost services to the patients having lower income.
- (vii) Financial Contribution to Government and other organizations in COVID-19 related support and preventive activities.
- (viii) Livelihood generation and nutrition activity for tribals and Agariya community of Dahod, Narmada, Bharuch and Surrendranagar Districts.

Principle 5 - Businesses should respect and promote human rights.

- 1. Does the policy of the Company on human rights cover only the Company or extend to the Group / Joint Ventures / Suppliers / Contractors/ NGOs / Others ?
 - The Policy on Human Rights is covering various stakeholder of the Company. The Company has a subsidiary named GACL-NALCO Alkalies & Chemicals Pvt. Ltd. to which the said Policy is applicable.
- 2. How many stakeholder complaints have been received in the past Financial Year and what percent was satisfactorily resolved by the management?
 - No complaint/s was received in the last Financial Year.

Principle 6 - Businesses should respect, protect, and make efforts to restore the environment.

- 1. Does the policy related to Principle 6 cover only the Company or extends to the Group/Joint Ventures/Suppliers/ Contractors/NGOs/others
 - Yes. The policy on environment extends to the Joint Venture. The Company encourages its Suppliers / Contractors / NGOs / others to follow the same.
- 2. Does the Company have strategies / initiatives to address global environmental issues such as climate change, global warming, etc? Y/N. If yes, please give hyperlink for webpage etc.
 - Yes, the hyperlink for webpage is as below:
 - https://www.gacl.com/corporate.php?nv=4
 - Water conservation GACL had installed wastewater recycling RO Plant for converting wastewater into reusable water. Daily 400 to 500 M3 of wastewater is treated and converted to reusable water which is recycled back in the plant. This has reduced consumption of fresh water.
 - The Company has at its Dahej Complex, covered large area by development and maintenance of green belt, landscaping, flora & fauna, rainwater harvesting and natural ponds. The Company has rolled out the construction of facility for recycling part of its liquid effluent stream, using ZLD principle in Dahej Complex. The Company has undertaken water conservation by channelizing Cooling Tower Water Spillage, treated sewage and drip irrigation. Nearly 24,000 nos. of trees have been planted and 54.40 acre green belt developed.
 - The canteen and garden waste is being converted into organic manure through in-house vermicomposting facility on regular basis at both the Complexes.
 - iii) Huge green belt GACL have 1,25,171 MT2 green cover area developed and maintained.
 - iv) Rain water harvesting Rain water harvesting is being done at our solid waste landfill site in surface area of 29 acres by way of groundwater recharge. In Dahej Complex, rain water is being utilized in maintaining green belt by storing rain water in earthen ponds totaling approx. 30,000 m³ capacity.
 - Treatment of effluent GACL is promoter and member of Vadodara Enviro Channel Limited (VECL) which is responsible for safely conveying treated liquid effluent from industries into estuary of river Mahi through 55 KM long channel. Treated Effluent in Dahej is discharged in Gulf of cambay via 12 km long captive underground pipeline as recommended by NIO after detailed EIA and CRZ clearance.
 - vi) Captive solid waste landfill site GACL has own solid waste landfill site for safe disposal of hazardous waste.

vii) Reduction in solid waste quantity by implementing Cleaner production - We have replaced use of raw salt with washed salt (having less impurities) for production of Caustic Soda. By using washed salt, solid waste generation has reduced by around 800 MT/Month.

For more details on Initiatives taken by the Company, kindly refer Management Discussion and Analysis of the Annual Report for the Financial Year 2020-21.

3. Does the Company identify and assess potential environmental risks? Y/N

Yes. Potential environmental risks are identified and assessed before any new project / expansion of existing plant by way of conducting Environmental Impact Assessment & preparing Environment Management Plan for the same.

4. Does the Company have any project related to Clean Development Mechanism? If Yes, whether any environmental compliance report is filed?

In order to continue promote Green technology, and to meet the Solar Renewable Purchase Obligations, the Company had installed 35 MW of Solar Power Plant and 171.45 MW of Wind Power Plants, with an aggregate renewable energy capacity of 206.45 MW. The captive use of the power from these installations has been providing benefits of lower power cost to the Company for its power intensive operations.

The production of Carbon Tetrachloride (CTC) comes under Ozone Depletion Substance (ODS) Rules, 2000 as per the guidelines of Montreal Protocol framed by Government of India, has been phased out while production of CTC only for feed stock application is continued.

In the field of water conservation, the Company has commissioned daily 400 to 500 M³ of wastewater recycling RO Plant for converting waste water into reusable water.

- 5. Has the Company undertaken any other initiatives on clean technology, energy efficiency, renewable energy, etc. Y/N. If yes, please give hyperlink for web page etc.
 - Yes, the Company had installed 35 MW of Solar Power Plant and 171.45 MW of Wind Power Plants, with an aggregate renewable energy capacity of 206.45 MW.
- 6. Are the Emissions / Waste generated by the Company within the permissible limits given by Central Pollution Control Board (CPCB) / Gujarat Pollution Control Board (GPCB) for the Financial Year being reported?

 Yes. The emissions / Waste generated by the Company are within the limits prescribed by Gujarat Pollution
- 7. Number of show cause/ legal notices received from Central Pollution Control Board (CPCB) / Gujarat Pollution Control Board (GPCB) which are pending (i.e. not resolved to satisfaction) as on end of Financial Year.

No show cause / legal notices received from CPCB / GPCB which are pending (i.e. not resolved to satisfaction) as on end of Financial Year.

Principle 7 - Businesses, when engaged in influencing public and regulatory policy, should do so in a responsible manner.

1. Is your Company a member of any trade and chamber or association? If Yes, Name only those major ones that your business deals with:

The Company is a Member of:

Control Board (GPCB).

- 1. Alkali Manufacturers Association of India, New Delhi
- 2. Indian Chemical Council, Mumbai
- 3. Gujarat Chemical Association, Ahmedabad
- 4. Society for Clean Enviornment, Vadodara
- 5. National Safety Council, Mumbai
- 6. Gujarat Safety Council, Vadodara
- 7. Federation of Gujarat Industries, Vadodara
- 8. Exim Club, Vadodara
- 9. CHEMEXCIL, Mumbai
- 10. Gujarat Employers' Organization, Vadodara
- 11. Dahei Industries Association



2. Have you advocated / lobbied through above associations for the advancement or improvement of public good? Yes / No; if yes specify the broad areas (drop box: Governance and Administration, Economic Reforms, Inclusive Development Policies, Energy security, Water, Food Security, Sustainable Business Principles, Others). No.

Principle 8 - Businesses should support inclusive growth and equitable development.

Does the Company have specified programmes / initiatives / projects in pursuit of the policy related to Principle 8? If yes, details thereof.

The Company has well defined CSR Policy which aims at inclusive growth and equitable development having its focus areas as follows:

- Education and related activities
- Special Children
- Healthcare, Hygiene and Sanitation
- Livelihood activities
- Art, Culture and Heritage
- Water Conservation and Environment
- Are the programmes / projects undertaken through in-house team/own foundation / external NGO / government structures/any other organization?

Majority of the programmes / projects are undertaken by in-house team under GACL Education Society (GES). GES is a CSR arm of GACL to implement its CSR activities. There are few programmes / projects which are implemented in partnership with NGOs and Government structures/authorities.

3. Have you done any impact assessment of your initiative?

Yes. We have done voluntarily impact assessment of HARSH project (a clean, green and healthy village project) through a third Party. HARSH project is going on in 36 villages of Vagra Taluka of Bharuch District. There are following components under the project:

- Developing bio shield along the mouth of Narmada village at Suva village through establishing mangrove, pilu and fodder plot in 40 hectares land.
- b. Initiating community sanitation, maintenance & support programme in villages;
- Supporting participants in construction of 1000 toilets in 36 project villages; and
- d. Women empowerment.

We regularly conduct surveys and take feedback from the project beneficiaries to know the impact of the project activities. These surveys and feedback are generally conducted by our internal CSR team.

What is your Company's direct contribution to community development projects - Amount in INR and the details of the projects undertaken.

The Company's contribution to community development projects in the Financial Year 2020-21 was Rs.15.02 Crores.

For more details, kindly refer Annexure 3 of Board's Report i.e. Annual Report on CSR activities for the Financial Year 2020-21.

5. Have you taken steps to ensure that this community development initiative is successfully adopted by the community?

Yes, we have involved different stakeholders of the project in various stages of the project such as planning, implementation, monitoring and supervision. We have involved them in decision making process at community level so that they will take over the project further. The women and Gram Panchayat members were motivated and strengthen to adopt the initiatives. We have also involved parents, school management committee members and teachers in various activities conducted in schools with children. The local level women committees were empowered to identify the needs of the community. We have also ensured the participation of community in various meetings and trainings to enable them to adopt community developmental initiatives.

Principle 9 - Businesses should engage with and provide value to their customers and consumers in a responsible manner.

- 1. What percentage of customer complaints / consumer cases are pending as on the end of Financial Year.
- Does the Company display product information on the product label, over and above what is mandated as per local laws? Yes/No/N.A. /Remarks (additional information)
 Yes.
- 3. Is there any case filed by any stakeholder against the Company regarding unfair trade practices, irresponsible advertising and/or anti-competitive behaviour during the last five years and pending as on end of Financial Year. An investigation was conducted by the Director General of the Competition Commission of India (CCI) against the Company, for alleged contravention of the provisions of Section 3(1) read with 3(3)(d) of the Competition Act, 2002, in respect of sales of chemical products to Delhi Jal Board (DJB). The Competition Commission of India vide its order dated 05.10.2017 imposed penalty Rs.1.88 Crores.
 - The Company had filed an Appeal before the NCLAT Challenging the order of the CCI. The Hon'ble NCLAT through its order dated 04.12.2017 granted stay on the operation of the impugned order of the CCI subject to a deposit of 10% of the penalty amount. The Delhi Jal Board has filed its Reply to the Appeal. The Company has also filed its Rejoinder to the Reply of the DJB. The matter is pending before NCLAT. The Company believes that it had not indulged in any such activity.
- Did your Company carry out any consumer survey / consumer satisfaction trends?
 Yes.

ANNEXURE - 6 to Board's Report

PARTICULARS OF EMPLOYEES

DETAILS PERTAINING TO REMUNERATION AS REQUIRED UNDER SECTION 197(12) OF THE COMPANIES ACT, 2013 READ WITH RULE 5(1) OF THE COMPANIES (APPOINTMENT AND REMUNERATION OF MANAGERIAL PERSONNEL) RULES, 2014.

(i) The percentage increase in remuneration of each Director, Chief Financial Officer and Company Secretary during the Financial Year 2020-21, ratio of the remuneration of each Director to the median remuneration of the employees of the Company for the Financial Year 2020-21 are as under:

Sr. No.	Name of Director / KMP and Designation	Remuneration of Director / KMP for Financial Year 2020-21 (Rs. In Lakhs)	remuneration	Ratio of remuneration of each Director / to median remuneration of employees (on annualized basis)
1.	Shri P K Gera, IAS (Retd.) Managing Director (upto 30.11.2020)	20.70*	N.A.*	N.A.
2.	Shri Milind Torawane, IAS, Managing Director (From 01.12.2020)	N.A*	N.A.*	N.A
3.	Shri Vinayak Kudtarkar General Manager (Finance) & CFO	30.30*	14.55%*	N.A.
4.	Shri Sanjay S Bhatt Company Secretary & CGM (Legal & CC)	36.86*	9.47%*	N.A.

^{*} The remuneration of the Managing Director and other Key Managerial Personnel [General Manager (Finance) & CFO and Company Secretary] during the Financial Year 2020-21 are not comparable with Financial Year 2019-20 due to following reasons:



- Shri P K Gera, IAS (Retd.), ceased as Managing Director of the Company w.e.f. 30.11.2020. His details of remuneration are mentioned as on 30.11.2020 and therefore the percentage increase in remuneration in the Financial Year 2020-21 is not comparable and hence, not stated.
- Shri Milind Torawane, IAS, Secretary (Economic Affairs), Government of Gujarat is nominated as Government Director on the Board of the Company with effect from 1st December, 2020. He is holding additional charge as Managing Director of the Company and therefore he does not draw any regular remuneration from the Company. The Company has received Order No. AIS-45-2021-494781-G dated 7th July 2021 from General Administration Department, Government of Gujarat, Gandhinagar sanctioning Special Pay (Charge Allowance) payable at 5% of the Basic Pay as per Sixth Pay Commission to Shri Milind Torawane, IAS, Secretary (Economic Affairs) as Managing Director of the Company w.e.f. 01.12.2020 to 30.06.2021. Special Pay (Charge Allowance) of Rs. 22,855/- was paid to him for the period from 01.12.2020 to 30.06.2021 on 13.07.2021. Out of the said charge allowance, Rs. 13,060/- was pertaining to the period 01.12.2020 to 31.03.2021.
- Shri Vinayak Kudtarkar was appointed as General Manager (Finance) & CFO of the Company w.e.f 01.06.2019, before which he was serving as General Manager (Finance) of the Company and therefore, his remuneration as compared with remuneration of Financial Year 2019-20 included remuneration as General Manager (Finance) from 01.04.2019 to 31.05.2019 and as General Manager (Finance) & CFO from 01.06.2019 to 31.03.2020. The remuneration as stated above is not comparable due to release of variable incentive at higher performance rating as per Company's policy.
- The remuneration of Shri Sanjay S. Bhatt, Company Secretary, as stated above is not comparable due to release of variable incentive at higher performance rating, promotion, normal annual increment applicable to all management grade employees as per Company's policy etc.

NOTES

- The Remuneration of the Managing Director is decided by Government.
- Details for other Directors are not given as other Directors are paid only Sitting Fees for attending Board Meetings and the Committee Meetings. No other remuneration is paid to the Directors.
- (ii) The median remuneration of employees of the Company during the Financial Year was Rs.12.25 lakhs.
- (iii) In the Financial Year 2020-21, there was a decrease of 1.61% in the median remuneration of employees.
- (iv) There were 1553 permanent employees on the roll of the Company as on 31st March, 2021.
- (v) Average percentile increase already made in the salaries of employees other than the Managerial Personnel in the last Financial Year and its comparison with the percentile increase in the managerial remuneration and justification thereof and point out if there are any exceptional circumstance for increase in the managerial remuneration:
 - The remuneration of Management and Non-Management personnel is subject to revision every four years other than annual increment. The next revision shall be in the Financial Year 2021. Therefore, there is no direct relationship between performance of the Company and remuneration of employees except that in case of performance incentives to management employees. However, during the periodical revision of remuneration, the performance of the Company is taken into account. One of the criteria to evaluate the individual performance is "Organization Performance" in different grade of Management employees.
- (vi) It is hereby affirmed that the remuneration paid is as per the Remuneration Policy for Directors (in case of Managing Director, the remuneration is decided by the Government), Key Managerial Personnel and other management personnel is as per the Company's Policy and for other non-management employees as per the settlement arrived with their employees' union.

DETAILS PERTAINING TO REMUNERATION AS REQUIRED UNDER SECTION 197(12) OF THE COMPANIES ACT, 2013 READ WITH RULE 5(2) OF THE COMPANIES (APPOINTMENT AND REMUNERATION OF MANAGERIAL PERSONNEL) RULES, 2014.

SR. NO.	EMPLOYEE NAME	DESIGNATION OF EMPLOYEE	REMUNERATION RECEIVED (RS.)	QUALIFICATION & EXPERIENCE IN YEARS	DATE OF COMMEN- CEMENT OF EMPLOYMENT	AGE (YEARS)	LAST EMPLOYMENT HELD			
(1)	(2)	(3)	(4)	(5)	(6)	(7)	(8)			
PART	PART - A (FULL YEAR) NIL									
PART	- B (PART OF THE YEAR)									
1	M G UPADHYAY	DY.GENERAL MANAGER (PROCESS)	56,93,855	B.Sc.(Chem.)(39)	11-10-1982	60	Nil			
2	M A SEVAK	SR.BOILER ATTENDANT GR.I	29,96,796	SSC,NCTVT, 1st class Boiler Competency(39)	09-05-1996	60	Mordern Petrofils			
3	H R PATEL	CHARGEMAN GR.I	11,92,457	HSC(25)	16-01-1998	46	Nil			
4	V N GANDHI	SR.OFFICER (PURCHASE)	46,29,173	B.Com.,M. Com.,IPMM,DTP(34)	29-08-1988	56	Nil			
5	S A KAZI	SR.MANAGER (PROCESS)	49,48,427	B.Sc.(Chem.)(38)	02-04-1984	60	Nil			
6	B B BRAHMBHATT	CHARGEMAN GR.I	27,40,299	HSC(36)	29-03-1996	60	Petrofils Co.Op.Ltd.			
7	T N TRIVEDI	GENERAL MANAGER (TS)	45,61,692	BE(Chem.)(38)	09-05-1996	60	Godrej Soap Ltd.			
8	A C PATEL	CHIEF MANAGER (PROCESS)	52,17,397	B.Sc.(Chem.)(38)	02-04-1984	60	Nil			
9	K B PARMAR	SR.HELPER	25,76,843	7th std. (40)	18-11-1980	60	Nil			

NOTE: THE AMOUNT OF "REMUNERATION" SHOWN ABOVE INCLUDES SALARY, ALLOWANCES, THE COMPANY'S CONTRIBUTION TO PROVIDENT FUND, LEAVE ENCASHMENT, LEAVE TRAVEL CONCESSION / LEAVE TRAVEL ASSISTANCE, MEDICAL REIMBURSEMENT, CONTRIBUTION TO SUPER ANNUATION FUND, GROUP PERSONAL ACCIDENT POLICY PREMIUM, MONETARY VALUE OF PERQUISITES ETC. GRATUITY IS CONSIDERED AS ACTUAL AT THE TIME OF RETIREMENT.

NONE OF THE ABOVE EMPLOYEES IS A RELATIVE OF DIRECTOR OF THE COMPANY.

DETAILS OF TOP 10 EMPLOYEES REMUNERATION (CTC) FOR FINANCIAL YEAR 2020-21

SR. NO.	EMPLOYEE NAME	DESIGNATION OF EMPLOYEE	REMUNERATION* RECEIVED (RS.)
1	G S PALIWAL	ED (MKTG.)	40,68,162
2	S S BHATT	CS & CGM (LEGAL & CC)	34,17,839
3	D C THAKUR	COMPLEX HEAD (DAHEJ)	31,41,000
4	R S PATIL	GM (OPERATIONS)	30,87,209
5	V D TUPSAMUDRE	CGM (PURCHASE)	29,16,919
6	J K SHAH	GM(O, ES & TS)	29,02,028
7	H H SALOT	GM (ES)	28,98,880
8	R D DESAI	AGM (CPP)	27,83,724
9	M B SHAH	AGM (CPP) & Head PMO	27,20,449
10	V R KUDTARKAR	GM (F) & CFO	27,15,706

^{*}The above remuneration is Cost to the Company (CTC). However, actual remuneration drawn may differ due to various factors such as variable incentives, leave encashment availed, promotion, perks & benefits, reimbursement given by Company on actual basis etc.



ANNEXURE - 7 to Board's Report

DIVIDEND DISTRIBUTION POLICY

1. INTRODUCTION

The Securities and Exchange Board of India (SEBI), on July 8, 2016, has notified the SEBI (Listing Obligations and Disclosure Requirements) (Second Amendment) Regulations, 2016 and inserted new Regulation 43A after the Regulation 43 of the SEBI (Listing Obligations and Disclosure Requirements) Regulations, 2015.

Regulation 43A states that top five hundred listed companies based on market capitalization (calculated as on 31st March of every financial year) shall formulate Dividend Distribution Policy, which shall be disclosed in their annual reports and on their websites.

OBJECTIVE AND SCOPE

The Company became one of the top five hundred listed companies as per the market capitalization as on 31st March, 2017 as per the requirements under Regulation 43A of the SEBI (Listing Obligations and Disclosure Requirements) Regulations, 2015. Therefore, the Company has formulated Dividend Distribution Policy which is approved by the Board of Directors at its 361st meeting held on 26th May, 2017.

DEFINITIONS

"Act" means the Companies Act, 2013 and Rules framed thereunder, including any amendments, modifications, clarifications or re-enactment thereof.

"Board of Director or Board" means Board of Directors of the Company.

"Company" means Gujarat Alkalies and Chemicals Limited.

"Dividend" means Dividend as defined under the Companies Act, 2013.

"Policy" means this Dividend Distribution Policy.

"Listing Regulations" means SEBI (Listing Obligations and Disclosure Requirements) Regulations, 2015, including any amendments, modifications, clarifications or re-enactment thereof.

APPLICABILITY AND EFFECTIVE DATE

This Policy shall be applicable to the Company with effect from the date of its approval by the Board, i.e. 26th May, 2017.

This Policy shall not apply to -

- Determination and declaring dividend on preference shares, if any, to be issued by GACL at a later date, as the same will be as per the terms of issue to be approved by the shareholders;
- Distribution of dividend in kind i.e. Issue of bonus shares or other securities by the Company;
- c. buyback of equity shares.

STATUTORY REQUIREMENTS

The Board while taking decision of a dividend payout during a particular financial year, will comply with the statutory requirements including the Companies Act, 2013 and rules made thereunder.

Further, the Board of Directors will also take a decision to declare/recommend dividend after taking into account the Profits of the Company after providing depreciation as per the provisions of the Companies Act, 2013 and after transferring to the reserves such amount as may be required under Law and/or as may be considered appropriate by the Board.

In case of Interim Dividend, the profits as per the unaudited results for/upto the last quarter (after providing depreciation as per the Companies Act, 2013) which have been approved by the Board and for which limited review as per "Listing Regulations" has been carried out shall be considered. The Board will also take into consideration, the perception of the management with regard to, likely profits in the remaining part of the Financial Year, the prevailing and likely future prices of the products, future capital expenditure plans, likely maturity of short term liabilities/investments etc.

INTERNAL AND EXTERNAL FACTORS

The Board decision in respect of dividend payout or retention of profits will, inter-alia, be based on the following factors:

Internal Factors:

- i. Profits earned during the year and profits available for distribution;
- ii. Operating cash flow of the Company;
- Past performance and dividend history of the Company;
- iv. Return on capital invested;
- v. Earning Per Share;
- vi. Capital expenditure requirements for future expansion plans / projects of the Company;
- vii. Additional investments in subsidiaries / associates;
- viii. Resources required for acquisition of business / brand or joint venture formation;
- ix. Provisions for contingencies;
- Cost of borrowings and outstanding loans;
- xi. Any other factors as may be deemed fit by the Board.

External Factors:

- i. Economic environment;
- ii. Global conditions;
- iii. Statutory provisions;
- iv. Taxation and other regulatory matters.

7. CIRCUMSTANCES UNDER WHICH THE SHAREHOLDERS MAY OR MAY NOT EXPECT DIVIDEND

The Shareholders of the Company may or may not expect dividend under following circumstances:

- (i) Whenever the Company undertakes or proposes to undertake expansion project / plan which requires significant amount of capital investments;
- (ii) When the Company undertakes any acquisition or joint venture or restructuring;
- (iii) When the Company plans to utilise surplus cash for buy-back of its securities;
- (iv) When the Company plans to build-up its reserves for future business plans;
- (v) Circumstances which affect the free cash flow position of the Company;
- (vi) In the event of absence of profits or inadequacy of profits;
- (vii) Such other factors as the Board may consider appropriate to declare or not to declare the dividend.

8. MANNER OF UTILIZATION OF RETAINED EARNINGS

The Board may retain its earnings in order to make better use of the available funds and increase the value of the stakeholders in the long run. The decision of utilization of the retained earnings of the Company will be based on the following factors:

- Strategic and long term plans of GACL;
- Diversification & expansion opportunities;
- Revamp of ageing plants and for achieving better energy efficiency;
- Non-fund based need of GACL, its Subsidiary and Joint Ventures which may require GACL to have healthy consolidated balance sheet;
- Any other criteria which the Board of GACL may consider appropriate.

9. PARAMETERS TO BE ADOPTED WITH REGARD TO VARIOUS CLASSES OF SHARES

The Company has presently issued only one class of equity shares with equal voting rights. The policy will be revisited at the time of issue of any new class of shares depending upon the nature and guidelines thereof.

10. POLICY REVIEW AND AMENDMENTS

This Policy will be subject to modification in accordance with the guidelines / clarifications as may be issued by the Regulatory Authorities. The Board of Directors may modify, add, delete or amend any of the provisions of this Policy.



MANAGEMENT DISCUSSION AND ANALYSIS

AN OVERVIEW OF ECONOMY - INDUSTRY STRUCTURE AND DEVELOPMENTS

Global Economy

Worldwide COVID-19 pandemic led to global economic downturn, the most severe one since the Global Financial Crisis. The global economy contracted by 3.3% in year 2020. All major economies except China slipped into recession due to Covid-19 lockdowns. India imposed a stringent nation-wide lockdown during the initial phase of the pandemic in March-April, 2020, followed by gradual unlocking and phasing out of the containment measures.

The cumulative loss to global GDP over 2020 and 2021 is estimated at around USD 9 trillion. Loss of output is anticipated to be more severe in Advanced Economies (AEs) at 5.4% compared to Emerging Markets and Developing Economies (EMDEs), excluding China, which stood at 5.0% for the year 2020.

With additional fiscal support in a few large economies, the anticipated vaccine-powered recovery in the second half of 2021, and continued adaptation of economic activity to subdued mobility, International Monetary Fund (IMF) is expecting global growth at approx. 6.0% in 2021.

Indian Economy

Amid Covid-19 pandemic, India's Gross Domestic Product (GDP) grew at 1.6% in the fourth quarter of Financial Year 2020-21. For the full Financial Year 2021, GDP is estimated to be contracted by 8.0% as compared to increase of 4.0% in 2019-20.

GDP had contracted by 24.4% and 7.4% in the first two quarters of Financial Year 2021. Gross Value Added (GVA) picked up sequentially for manufacturing and construction sectors. Manufacturing sector jumped to 6.9% in fourth quarter of Financial Year 2021 as against 1.7% growth in the third quarter. The construction sector grew 14.5% as against 6.5% growth in the same period. Gross Fixed Capital Formation (GFCF), an indicator of private investment was marginally improved to 34.3% from 33.0%, in the fourth guarter and third quarter of Financial Year 2021 respectively. The gross Goods and Service Tax (GST) collection touched a record high of Rs.1.15 lakh Crore in December 2020, the highest since implementation of the GST regime.

Measures taken by the Government on the fronts of Foreign Direct Investment (FDI) policy reforms, investment facilitation and ease of doing business have resulted in increased FDI inflows into the country. India has attracted highest ever total FDI inflow of US\$ 81.72 billion during the Financial Year 2020-21 which is 10.0% higher as compared to the last Financial Year 2019-20 (US\$ 74.39 billion). FDI equity inflow grew by 19.0% in the Financial Year 2020-21 (US\$ 59.64 billion) compared to the previous Financial Year 2019-20 (US\$ 49.98 billion).

Covid-19 pandemic accelerated adoption of digital solutions in India. India has witnessed one of the highest adoptions of digital technologies by health and human services (HHS) organizations among the countries surveyed, according to a Survey from EY and Imperial College London's Institute for Global Health Innovation. On innovation front, India entered the top-50 innovating countries for the first time in 2020 since the inception of the Global Innovation Index in 2007, ranking first in Central and South Asia, and third amongst lower middle-income group economies.

The stimulus package announced by the Governments backed by the Reserve Bank of India's (RBI) rate cut and liquidity measures provided critical support to the economy. RBI maintained the liquidity surplus through various monetary measures to ease the funding in the markets. The external sector provided an effective cushion to growth with India recording a Current Account Surplus of 3.1% of GDP in the first half of Financial Year 2021. India expected to have a Current Account Surplus of 2% of GDP in Financial Year 2021, a historic high after 17 years.

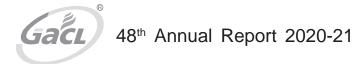
The impact during the second wave has been more pronounced on consumer sentiment and mobility rather than economic activity. The rebound in consumer spending would henceforth be more gradual than the first wave with vaccination being the key driver.

The Reserve Bank of India (RBI) has cut its projection for Gross Domestic Product (GDP) growth for fiscal 2021-22 (FY22) to 9.5% from its earlier forecast of 10.5% in view of the second wave of Covid infections. Consumer Price Inflation (CPI) is likely to be at 5.1% in Financial Year 2022 as compared to the earlier forecast of 5.2% per cent. World Bank has also projected India's economy to grow at 8.3% per cent against the earlier estimate of 10.1% per cent in Financial Year 2021-22, due to outbreak of second wave of Covid-19. It projected global economy to grow 5.6% this year, up from the 4.1% forecasted in January, 2021.

INDIAN CHLOR-ALKALI INDUSTRY AT A GLANCE

At present, there are 32 active Chlor-Alkali Units in India. The production of Caustic Soda during the Financial Year 2020-21 has been 38.22 lakhs MTPA as against the total installed capacity of about 47.75 lakhs MTPA i.e. capacity utilization is approx. 80%. As against this, during the same period GACL has produced 4.17 lakhs MTPA Caustic Soda against the installed capacity of 4.12 lacs MTPA and achieved capacity utilization of 101%.

The products of Chlor-Alkali industry are the basic raw materials for various industries like Alumina, Paper &



Pulp, Soaps & Detergents, Dyes, Pharmaceuticals, Water Treatment Chemicals, Pesticides & other Agrochemicals etc. The additional capacity expansion during Financial Year 2020-21 was approx. 2.59 lakhs MTPA in India, mainly because of expansion of existing Plants.

The Chlorine supplies to major customer through pipeline at Vadodara has been continuing approx. 90 MTPD for their requirement. The endeavour of resuming the Chlorine supplies was a game changer in Chlorine market. This has not only eased the day-to-day concern of Chlorine disposal, but has also helped in maximizing Caustic Soda production and better realization of Chlorine from market. Chlorine demand in various other sectors was also satisfactory and has resulted into achieving more than 100% capacity utilization at our Dahej & Vadodara Plants.

THE CAUSTIC SODA MARKET SCENARIO

We are a multi-product Company, having more than 36 products in our basket, yet the major revenues are coming from Caustic Soda group and therefore, market scenario of Caustic Soda and Chlorine is of utmost importance to us. The installed capacity of Caustic Soda in the country is about 47.75 lakhs MTPA as on 31.03.2021 as compared to 45.16 lakhs MTPA as on 31.03.2020. The total installed capacity of 47.75 lakhs MTPA is based on Membrane Cell Technology. The Membrane Cell process is energy efficient, as the power requirement is much less and is in the range of 2150-2200 kwh/MT as compared to Mercury Cell where it is around 3150-3300 kwh/MT. GACL has the advantage of having its entire production from Membrane Cell. However, now all the medium & large-scale Chlor-Alkali units have converted their Plants to Membrane Cell Technology.

ABOUT GACL

The Company was established in 1973 and over a period of time, it has emerged as one of the largest producers of Caustic Soda in India with present installed production capacity of 4,12,500 MTPA of Caustic Soda as on 31st March, 2021 and enjoys the economies of scale. The Company has about 13% share in the domestic Caustic Soda market.

Your Company has implemented elaborate Environment Management System (EMS), Quality Management System (QMS), Occupational Health & Safety Management System (OH & S) & Energy Management System (EnMS) and has embarked on continual improvement. Your Company has achieved ISO 9001:2015, ISO 14001:2015, 45001:2018 and ISO 50001:2018 Integrated Management System Certificates

The Quality Policy of the Company reflects its emphasis and commitments. Since inception, the Company has from time to time, expanded its operations in Chlor-Alkali Sector and also diversified into several higher end products, through forward & backward integrations. GACL was the first Indian Company to replace the Mercury Cell Technology with environment friendly and energy efficient Membrane

Technology way back in the year 1989.

GACL has always ensured upgrading and adapting to ecofriendly and green technologies while it ensured the optimum capacity utilization during the Financial Year 2020-21 at Vadodara Complex. The Company has achieved capacity utilization of more than 100% in some of the products viz. Caustic Soda Lye (112%), Chloromethanes (104%), Caustic Potash Flakes (101%) and Hydrogen Peroxide (118%). Being a chemical manufacturing Company, GACL carries its passion for protecting the environment at every stage of its operations, keeping in view the interests of Customers, Shareholders, Employees, Society, other Stakeholders and Mother Nature.

The Company's products basket comprises of more than 36 products including Caustic Soda (Lye, Flakes/Prills), Liquid Chlorine, Hydrochloric Acid, Chloromethanes, Hydrogen Peroxide, Anhydrous Aluminum Chloride, Caustic Potash (Lye & Flakes), Potassium Carbonate, Aluminium Chloride, Phosphoric Acid, Chlorinated Paraffin, Poly Aluminium Chloride (various grades), Chlorotoluene, Sodium Chlorate etc. The major revenues are derived from Caustic Soda Group and therefore, Caustic Soda and Chlorine market scenario has a wide impact on the Company's performance.

The Company's products are used by various industries viz. Textiles, Pulp & Paper, Soaps & Detergents, Alumina, Water Treatment, Petroleum, Plastics, Fertilizers, Pharmaceuticals, Agrochemicals, Plant Protection, Dyes & Dyes Intermediates, refrigeration gases, epoxy etc. and it has marked its presence across the globe even against stiff international competition by exporting its world class products viz. Caustic Soda Flakes, Caustic Soda Prills, Potassium Carbonate, Potassium Hydroxide Flakes, Hydrogen Peroxide, Liquid Chlorine, Phosphoric Acid, Aluminium Chloride, PAC, Hydrochloric Acid and CPW to Europe, West Asia, South East Asia, Africa, Middle East/ Far East, SAARC countries etc.

Production of Caustic Soda by electrolysis process is highly power intensive and the Company devised a sustainable strategy to meet its growing energy demands. Besides 90 MW Gas based Captive Co-generation Power Plant and participation in a 145 MW Joint Captive Gas based Power Plant of GIPCL, the Company has taken major initiative for green energy by setting up Wind Farms for a total installed capacity of 171.45 MW as on 31st March, 2021. The Company has already installed 35 MW of Solar Power Plant. With this, the aggregate renewable energy capacity is 206.45 MW including 171.45 MW of Wind Power capacity. The Company has also installed floating solar having capacity of 732 KW at Dahej Complex for captive consumption and RPO requirement.

BUSINESS, OPERATIONS & FINANCIAL PERFORMANCE

The total production (excluding power generation) of the Company has decreased by 3.33% to 16,07,469 MT during



the Financial Year 2020-21 from 16,62,843 MT in previous year. The Production of Potassium Hydroxide, Potassium Carbonate, Caustic Potash Flakes, Chloromethanes, Aluminium Chloride, Chlorotoluene, Stable Bleaching Powder and Anhydrous Sodium Sulphate has increased during the Financial Year 2020-21 as compared to the previous year.

However, the production of Caustic Soda Lye, Caustic Soda Flakes, Phosphoric Acid, Hydrogen Peroxide, Poly Aluminium Chloride (18%), Chlorinated Paraffin Wax and Sodium Chlorate has decreased during the Financial Year 2020-21 as compared to the previous year.

During the Financial Year 2020-21, the Company on Standalone basis has achieved Net External Sales of Rs.2,344.49 Crores as against Rs.2,654.20 Crores in the previous year.

The Other Operating Income, for the Financial Year 2020-21 had been Rs.84.99 Crores as compared with Rs.70.39 Crores for the previous year and the Other Income decreased to Rs.67.45 Crores as compared with Rs.89.78 Crores for the previous year. The Other income includes Rs.44.72 Crores towards interest income and Rs.15.75 for receipt of dividend.

The Company could achieve Earning Per Share of Rs.22.72 as on 31.03.2021, as compared to Rs.45.32 per Share as on 31.03.2020. Cash Earning Per share was Rs.55.85 as on 31.03.2021, as compared to Rs.88.98 per Share as on 31.03.2020. Book value of Share has improved to Rs.556.54 per Share as on 31.03.2021, as compared to Rs.541.31 per Share as on 31.03.2020. The Return on Capital Employed achieved at 5.82% as on 31.03.2021, as compared to 12.62% as on 31.03.2020. During the year, the Company has raised fresh ECB loan for ongoing project which resulted into increase in total debt level to Rs.496.92 Crores as on 31.03.2021 as compared to Rs.204.81 Crores as on 31.03.2020, which resulted into increase in the Debt : Equity ratio to 0.11: 1 as on 31.03.2021, as compared to 0.04: 1 as on 31.03.2020.

The overall Raw Material expenses have increased to Rs.926.20 Crores during the Financial Year as compared to Rs.912.65 Crores for the previous year, mainly due to increase in production of captive power plant and increase in production of Chloromethanes, KOH Group, Aluminium Chloride, Chlorotoluene, Stable Bleaching Powder and Anhydrous Sodium Sulphate. Electricity charges have decreased by 12.63% to Rs.411.39 Crores during the Financial Year from Rs.470.87 Crores in the previous year mainly due to favourable quantity variance & unfavourable price variance.

The cost of Fuel, Natural Gas and Water charges decreased to Rs.84.69 Crores during the Financial Year from Rs.112.34 Crores in the previous Financial Year due to decrease in procurement cost of Natural Gas. Employees' remuneration has decreased to Rs.233.19 Crores during the Financial Year as compared with Rs.243.90 Crores in the previous Financial Year mainly due to provisioning requirement as per Ind AS 19. Depreciation and amortization expense has increased to Rs.174.36 Crores during the Financial Year as compared to Rs.161.83 Crores in the previous year due to depreciation for full period of current Financial Year in respect of Projects commissioned during the previous year and depreciation on routine capitalization during current Financial Year. Other expenses have increased by 5.23% to Rs.407.63 Crores during the Financial Year from Rs.387.37 Crores in the previous Financial Year. Finance Cost has increased to Rs.15.46 Crores during the Financial Year from Rs.14.04 Crores in the previous Financial Year.

EBITDA has decreased to Rs.425.62 Crores in Financial Year 2020-21 from Rs.667.49 Crores in the previous year. The Profit after finance cost but before depreciation and amortization (Cash Profit) has decreased to Rs.410.16 Crores in Financial Year 2020-21 from Rs.653.45 Crores in the previous year. Your Company has achieved Profit Before Tax of Rs.235.80 Crores for the Financial Year 2020-21 as compared to Rs.491.62 Crores of the previous year. The Profit After Tax for the year decreased to Rs.166.85 Crores as compared to Rs.332.84 Crores of the previous year.

At Consolidated Level, EBITDA has decreased to Rs.424.51 Crores during the year 2020-21 from Rs.666.74 Crores Consolidated Profit Before Tax has in previous year. decreased to Rs.234.69 Crores during the Financial Year 2020-21 from Rs.490.87 Crores in previous year. Consolidated Profit After Tax has decreased to Rs.165.74 Crores during the Financial Year 2020-21 from Rs.332.09 Crores in previous year.

KEY FINANCIAL RATIOS

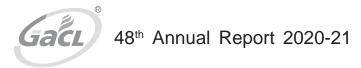
Key Financial Ratios (Standalone) for the Financial Year ended 31st March, 2021, are provided here-below:

Ratio	Unit	FY 2020-21	FY 2019-20	% Inc. / (Dec.)
Debtors Turnover	Times	7.07	6.16	14.77
Inventory Turnover	Times	8.49	8.67	(2.08)
Interest Coverage	Times	27.53	47.54	(42.09)
Current Ratio	Times	1.78	2.60	(31.54)
Debt Equity Ratio	Times	0.11	0.04	175.00
Operating Profit Margin	%	18.15	25.15	(7.00)
Net Profit Margin	%	7.12	12.54	(5.42)
Return on Net Worth	%	4.14	8.66	(4.52)

Interest Coverage ratio has decreased by 42.09% mainly due to decrease in EBITDA, Current ratio has decreased by 31.54% mainly due to decrease in short term deposits and Debt Equity ratio has increased by 175% mainly due to increase in borrowings.

RESEARCH AND DEVELOPMENT

The R&D efforts are directed on the specific areas strategically



linked with the need of organization. The work is being pursued on the development of new product / process, import substitutes, process improvement / cost reduction, cooling water treatment chemicals / formulations, effluent treatment / control, Waste utilization, developmental work on the existing products for improving the quality & marketability & to facilitate the absorption of new technologies.

During the year under review, we had filed Patent on Vanillin process which was granted by Indian Patent Office and we have successfully filed the Patent on a developed product viz., Crystalline Calcium Nitrate Tetrahydrate from liquid waste generated from Phosphoric Acid Plant. The Company is also working on waste utilization projects like, regeneration of Spent Alumina Catalyst generated from Hydrogen Peroxide Plant, Spent Alamine generated from Phosphoric Acid Plant to get dual benefit in terms of environmental as well as monetary and also development of indigenous raw material instead of imported to have better control on the process.

The work on cooling water treatment including the technical support in respect of corrosion and microbiological growth monitoring was carried out successfully. The R&D Department prepared and supplied disinfectant solutions (Hypo. base) during the COVID -19 spread, for sanitizing the premises of organisation and also provided to our customers as per their needs. Necessary technical support provided to the various Departments, which resulted in to the overall fruitful benefits.

EXPANSION AND DIVERSIFICATION

The Company has taken up various projects, which include adding a new product in the product portfolio as well as expanding the current product lines by putting up additional capacities through new plants.

The plants for manufacturing 10,000 TPA of Hydrazine Hydrate as well as a new 105,000 TPA Chloromethanes Plant, being put up at two different locations at Dahej, are expected to be operational by second quarter of 2021-22. Hydrazine Hydrate is a new, import substitute product, whereas in case of Chloromethanes, it is capacity addition to the similar products being manufactured at Vadodara Complex.

The Company is also putting up a 33,870 TPA Food Grade Phosphoric Acid Plant and expanding its Caustic Soda production capacity at Dahej from 2,59,050 TPA to 4,32,300 TPA. These plants are expected to be operative during the First Quarter of 2022-23. A 65 MW Coal based Power Plant at Dahej is also being put up.

The Company has formed a Joint Venture with M/s. National Aluminium Company Ltd. (NALCO) for putting up a new 2,66,667 TPA Caustic Soda Plant integrated with a 130 MW Coal based Power Plant at Dahej. The JV Company (GACL-NALCO Alkalies & Chemicals Pvt. Ltd.) (GNAL) was incorporated in December, 2015 and the project is under implementation at new complex, D-II/9 at Dahej. The plant

is expected to be operational during the beginning of Third Quarter of the Financial Year 2021-22.

The Government of Gujarat, vide Gazette Notification dated 28.05.2018, notified the "Policy for Reuse of Treated Waste Water" (TWW). As per the said Policy, Reuse of TWW was mandatory for industries consuming minimum 1 lakh liter per day (100 M3/day) of fresh water for Non-Potable purpose and which are situated within 50 km distance from STP or city limits. Reuse of Treated Waste Water should be minimum 25% of the total fresh water consumption within 1 year, 70% by 2025 and 100% by 2030.

In compliance of the said Policy, the Board of Directors of the Company at its Meeting held on 6th February 2020 had approved formation of Special Purpose Vehicle / Joint Venture Company comprising of Gujarat State Fertilizers & Chemicals Limited(GSFC), Gujarat Alkalies and Chemicals Limited(GACL), Gujarat Industries Power Company Limited(GIPCL) and Vadodara Municipal Corporation(VMC) as its joint venture partners for establishment of a new secondary treated waste water plant (STP) of 50 MLD capacity in the state of Gujarat. Accordingly, a Special Purpose Vehicle / Joint Venture Company in the name of Vadodara Jal Sanchav Private Limited(VJSPL) was incorporated on 22.07.2020 for establishment of new secondary treated waste water plant (STP) of 50 MLD at Vadodara, Gujarat. The Company (GACL) had subscribed 3,00,000 equity shares of Rs.10/- each (i.e. Rs.30 lakhs) (15%) to the Memorandum of Association (MoA) of VJSPL on 15th July 2020. VJSPL is yet to commence its business operations.

Covid-19 pandemic continued posing huge challenges in the implementation of ongoing projects. The Company took several proactive steps for overcoming the hurdles and thereby, minimizing the adverse impact. The completion schedules of the projects, however, have been delayed by about three (03) months. All efforts are continued to be made to minimize the delays.

In order to continue promoting Green technology and to meet the Solar Renewable Purchase Obligations, the Company has already installed 35 MW of Solar Power Plant and 171.45 MW of Wind Power Plants, with an aggregate renewable energy capacity of 206.45 MW. The captive use of the power from these installations has been providing benefits of lower power cost to the Company for its power intensive operations.

SEGMENT-WISE OR PRODUCT-WISE PERFORMANCE

The operations of the Company are under one segment only i.e. Chemical Manufacturing. The total production (excluding power generation) of the Company has decreased by 3.33% to 16,07,469 MT during the Financial Year 2020-21 from 16,62,843 MT in previous year.

Product-wise production details are given in back side of the cover page of the Annual Report. Further, the quantitative



product-wise data relating to production and sales for last ten years are also given in the Annual Report.

OPPORTUNITIES & THREATS, RISKS & CONCERNS

The strengths of the Company are economies of scale, state of the art eco-friendly technologies, extensive usage of renewable energy, integrated downstream plants, strong network for Marketing and Distribution, In-house Research & Development facilities, proximity to major raw material source and markets etc. Economical power supply has remained a major area of concern for the Company, however, during the year under review, the power cost has decreased as compared to previous year due to increase in power generation from captive power plant and decrease in procurement cost of Natural Gas.

The Company has followed a business plan for growth and could sustain operating performance during pandemic. The Company has continued to concentrate both on top line and bottom line. The increase in Other Operating Income by 20.74%, decrease in Natural Gas consumption as raw material by 10.17%, decrease in Employees Benefits Expenses by 4.39%, decrease in Net External Electricity Charges by 12.63%, decrease in Water, Fuel and Natural Gas Cost by 24.61% and decrease in Other Expenses by 7.18% are the major factors contributing to the profitability of the Company, during the Financial Year 2020-21. However, due to decrease in Net External Sales, Other Income, increase in Raw Material Consumption, increase in Purchase of Traded Goods, Finance Cost, Depreciation & Amortisation expense, Stores and Spare Parts consumed and Repairs & Maintenance Expenses, Job Work / Processing Charges, Packing Material Cost, Insurance Cost, the profitability of the Company for the vear under review was affected.

To augment its power resource with eco-friendly renewable energy in 2020-21, the Company's total Wind Energy Generation Capacity has now gone up to 171.45 MW. The Company has already installed 35 MW Solar Power Projects for captive use with an aggregate renewable energy capacity of 206.45 MW.

Dispute with Delhi Jal Board

An investigation was conducted by the Director General of the Competition Commission of India (CCI) against the Company, for alleged contravention of the provisions of Section 3(1) read with 3(3)(d) of the Competition Act, 2002, in respect of sales of chemical products to Delhi Jal Board (DJB). The Competition Commission of India vide its order dated 05.10.2017 imposed penalty Rs.1.88 Crores. The Company had filed an Appeal before the NCLAT challenging the order of the CCI. The Hon'ble NCLAT through its order dated 04.12.2017 granted stay on the operation of the impugned order of the CCI subject to a deposit of 10% of the penalty amount. The Delhi Jal Board has filed its Reply to the Appeal. The Company has also filed its Rejoinder to the Reply of the DJB. The Company believes that it had not indulged in any such activity.

Dispute with Operational Creditor

One Operational Creditor has made application under Insolvency and Bankruptcy Code 2016 (IBC) for recovery of its operational dues against the Company, which has been under dispute due to failure of supply of goods by the said operational creditor as per contracted schedule and quantity and further non-compliance of the terms and conditions of the Purchase Order by them issued by the Company to the Operational Creditor. The Company has also filed Commercial Civil Suit against the Operational Creditor for recovery of damages / loss suffered by the Company due to such failure and breach of the terms of contract by the Operational Creditor. In the said Suit, the Hon'ble Court vide its Order dated 16.06.2021 closed the stage of filing reply by the Defendants (Operational Creditor). Further, the Company has filed an Application for Judgment as the Hon'ble Court had already been closed the stage of filing reply by the Defendants (Operational Creditor). The said application is pending for hearing. The matter is at the admission stage in NCLT. There is preexisting dispute between the Company and the Operational Creditor and also a claim being pursued by the Company in the Civil Suit.

ECB LOAN

To part finance the cost of the expansion, the Company has from time to time availed following financial assistance by way of External Commercial Borrowing (ECB) instead of Rupee Term Loan with a view to minimize the interest outgo. These ECB Loans are not hedged, there being natural hedge available due to exports and considering low risk profile of the Company:

- ECB loan of US \$ 30 Million equivalent to Rs.190.20 crores from The Hongkong and Shanghai Banking Corporation Limited (HSBC Bank) in Financial Year 2015-16.
- ECB loan of US \$ 20 Million equivalent to Rs.133.25 crores from ICICI Bank Limited in Financial Year 2016-17.
- ECB loan of US \$ 50 Million (Sanctioned US \$ 70 Million) equivalent to Rs.362.35 crores from State Bank of India in Financial Year 2020-21.

RISK MANAGEMENT

The Company has constituted Internal Risk Management Committee comprising of Senior Executives of the Company who are heading respective departments viz. Finance, Manufacturing, Marketing, Purchase, Project, Safety, Information Technology, HR, Secretarial and Legal functions. The Managing Director is the Chairman of the Internal Risk Management Committee. The Internal Risk Management Committee reports to the Managing Director and the risks identified by the said Committee along with

proposed mitigation actions are discussed periodically on quarterly basis with the Managing Director.

The Company has constituted the Risk Management Committee of Directors w.e.f. 11th February, 2016. Shri Rajiv Lochan Jain has been appointed as the Chairman of the said Committee w.e.f. 28th September, 2018. As on 31st March, 2021, below are the Members of the Risk Management Committee:

- 1. Shri Rajiv Lochan Jain, Chairman;
- 2. Shri S B Dangayach; and
- 3. Shri Milind Torawane, IAS.

The said Risk Management Committee was renamed as "Risk Management-cum-Safety Committee" w.e.f. 10th November, 2016 by the Board. The existing Internal Risk Management Committee of Senior Executives of the Company continues to function. Out of the various risks identified by the Internal Risk Management Committee, the Audit Committee has identified certain critical risks, which are reviewed by the Risk Management-cum-Safety Committee, the Audit Committee and by the Board of Directors. A Report on the steps taken to mitigate those critical risks is also submitted to the Risk Management-cum-Safety Committee, Audit Committee and the Board of Directors.

INTERNAL CONTROL SYSTEM AND THEIR ADEQUACY

The Company has in place adequate internal financial controls commensurate with the size and nature of its business. The Company periodically reviews the internal financial controls in the light of new statutes, changes in business models, adoption of new technology solutions and suggestions for improvements received from employees. During the year, such controls were tested and no reportable material weakness in the design or operation was observed. For all amendments to Accounting Standards and the new standards notified, the Company carries out a detailed analysis and presents the impact on accounting policies, financial results including revised disclosures to the Audit Committee. The Approach and changes in policies are also validated with the Statutory Auditors.

The Company has a stated process and periodicity for physical verification of its inventory and fixed assets. Any variances are analysed and accounted post necessary approvals.

The Company gets its financial statements reviewed every quarter by its Statutory Auditors. The accounts of GNAL are audited and certified by their Statutory Auditors for consolidation.

None of the auditors of the Company have reported any fraud as specified under second proviso of section 143 (12) of the Companies Act, 2013 including any statutory modifications or re-enactments thereof for the time being in force.

OUTLOOK

The Company deals in marketing of Caustic Soda (Lye, Flakes

& Prills), Liquid Chlorine, Hydrochloric Acid, Chloromethanes, Hydrogen Peroxide, Anhydrous Aluminum Chloride, Caustic Potash (Lye & Flakes), Potassium Carbonate, Phosphoric Acid, Poly Aluminum Chloride (various grade), Chlorotoluene, Sodium Chlorate, Chlorinated Paraffin etc. All the Plants are integrated in such a way that part of finished product of one plant is consumed as a raw material in other plant to produce further value added products.

The Company, thus, enjoys some leverage over its competitors because of its integration philosophy. As a value addition to Hydrochloric Acid, the Company had commissioned Poly Aluminum Chloride (PAC) at our Vadodara (Coelho) Complex and therefore, we are able to capture sizable domestic market for various grades of PAC. The export of PAC (Powder) has also been increased, wherein realisations are promising.

The production of Stable Bleaching Powder (SBP) has been maximized, as a value addition to Chlorine at Dahej Complex. Because of the quality, consistent efforts for branding our SBP against existing brands and regional penetration in North & South market, we are successful in selling SBP among various segments like Water Treatment Plants, Disinfection, Aquaculture etc., across India.

Moreover, additional capacity of Chloromethanes Plant is now on-stream towards captive consumption as well as value addition for Chlorine. We are successful in seizing the additional market for additional availability of MDC & Chloroform.

In addition to this, captive consumption of Hydrogen Gas is maximized through newly expanded Hydrogen Peroxide Plant, which is also fetching additional revenue.

Further, the Company has successfully optimized its Sodium Chlorate Plant at Dahej, which finds applications primarily in Paper & Pulp Industry for "Elemental Chlorine Free Bleaching".

Gujarat is predominantly an industrial state, which contains a number of large, medium & small business units in the Chemical, Petrochemical, Plastics, Textile, Fertilizer and other Industries. As part of market development, the emphasis is to interact with customers and develop new market for the products. Providing prompt after sales service as & when required is part of this strategy and this helps the Company to increase its volume especially for new products. GACL is also exporting many of its products viz., Caustic Soda Flakes, Caustic Soda Prills, Potassium Carbonate, Potassium Hydroxide Flakes, Hydrogen Peroxide, Phosphoric Acid, liquid Chlorine, Aluminum Chloride, PAC, Hydrochloric Acid and Chlorinated Paraffin Wax to Europe, West Asia, South-East Asia, Africa, Middle-East/Far East, SAARC countries etc.

The Company is facing import threats and dumping of various products at low prices, which affects its capacity utilization, prices etc. and is pro-actively taking corrective



action for imposition of Anti-Dumping Duty within the WTO quidelines.

The Company had successfully executed supplies of Caustic Soda Lye to M/s. NALCO and M/s. Vedanta.

FOREIGN EXCHANGE EARNINGS AND OUTGO

GACL has taken pro-active approach for various activities related to increase Export volume, revenue and the development of new export markets for existing & new products.

In the current Financial Year also, the Company targets at wider markets for export of various products with the help of Company's accreditation of IS/ISO 9001, 14001, 18001 & 50001 as also registration of Benzyl Alcohol with 'REACH' while for Poly Aluminium Chloride registration have been made with NSF International, USA.

The details of foreign exchange earnings and outgo during the Financial Year 2020-21 are part of Board's Report at Annexure - I.

SAFETY & ENVIRONMENT

Our commitment to safety and preservation of environment has been encompassed in our "Quality, Health, Safety, Environment and Energy (QHSE En) Policy".

The Company has implemented elaborate Environment Management System (EMS), Quality Management System (QMS), Occupational Health & Safety Management System (OH&S) and Energy Management System (EnMS) and has embarked on continual improvement. TUV(India) Pvt. Ltd. has granted ISO 9001: 2015, ISO 14001: 2015, ISO 45001: 2018 and ISO 50001: 2018 Integrated Management System Certificates to the Company.

The Company has continued its emphasis on safety awareness not only for its employees and contract labourers but also for customers handling our products and community in neighbourhood of our plants. The Company regularly organizes public awareness programs in surrounding villages emphasizing the importance of safety and focusing on industrial hazards. Safety awareness programme for the employees as well as for contract workers are also organized regularly. The Company has also adopted a unique concept of "Plant Healthiness Check-up" to identify and address areas for improvement of the manufacturing facility.

The Company has also its Emergency Planning and Response (ERP) system to minimize effect of any Emergency situations. Preparedness and response to this ERP is checked periodically by conducting various Mock-drills.

Adequate steps have been taken for Pollution Control, Green Belt Development etc. besides due compliance with statutory requirements for the protection of environment. At the land filled site for our Vadodara Complex, green belt has been developed and maintained in 101171 sq. mts. of land. The Company has also developed and maintained about 24000 sq. mts. green area inside the Plant area. In the field of water conservation, GACL has installed wastewater recycling RO Plant for converting wastewater into reusable water. Daily 400 to 500 M3 of wastewater is treated and converted to reusable water which is recycled back to the Plant.

In Dahej Complex, large area has been covered by development and maintenance of green belt, landscaping, flora & fauna, rainwater harvesting and natural ponds. The Company has installed facility for recycling part of its liquid effluent stream, using ZLD principle in Dahei Complex. The Company has undertaken water conservation by channelizing Cooling Tower Water Spillage, treated sewage and drip irrigation. Nearly 24,000 nos. of trees have been planted and 54.4 acre green belt developed.

The Company regularly sends hazardous waste for coprocessing to provide AFT (Alternate Fuel) and Raw Material for Cement Industries via pre-processing through third party.


The canteen and garden waste is being converted in to organic manure through in-house vermi-composting facility on regular basis at both the Complexes.

GACL is one of the Promoters of Vadodara Enviro Channel Limited (VECL). VECL was formed by various nearby industries for the purpose of safe discharge of common effluent in sea. Thus, entire liquid effluents of Caustic Soda & Coelho Complex are being discharged through VECL.

VECL had received closure notice from Gujarat Pollution Control Board (GPCB) for not complying to effluent quality parameters. Upon receipt of closure notice, VECL had filed a case in High Court asking to maintain status-quo as VECL had taken all the necessary steps coming in its purview. The Hon'ble High Court, after examining all documents submitted by VECL, had advised GPCB to maintain status-quo till further order. The High Court has also noted the assurance given by GPCB that they will not create a situation whereby the outflow of water would be stopped but inflow continues (which means that if they want to close VECL outflow then, they would first close the inlets from where inflow comes). Subsequently, VECL had submitted an application for revocation of the GPCB closure order also and paid Bank Guarantee of Rs.55 lacs under protest. VECL has submitted its action plan taking all possible help of GPCB, to improve the quality of liquid effluent being discharged by member industries in the conveying channel. On basis of this, GPCB has revoked the closure notice and extended Consolidated Consent and Authorization (CCA) valid upto 31st March 2021. The matter is sub-judice.

CORPORATE SOCIAL RESPONSIBILITY

During the year under review, your Company has continued to fulfill its Corporate Social Responsibilities to enhance Human Development Index (HDI) by undertaking thematic activities viz. (a) Promotion of Education and related activities (b) Care for Special Children (c) Healthcare, Hygiene and Sanitation (d) Livelihood and skill development activities



(e) Art, Culture and Heritage (f) Water Conservation and Environment related activities.

Promoting inclusive growth has been a priority for GACL from both a social and business perspective. The Company strives to make a difference to its customers, to the society and to the nation's development directly through its products and services, as well as through its development initiatives and community outreach.

During the Financial Year 2020-21, the Company had carried out various CSR activities. For details on various CSR activities carried out during the Financial Year 2020-21, kindly refer Annexure-2 of Board's Report i.e. Annual Report on CSR activities.

MATERIAL DEVELOPMENT IN HUMAN RESOURCES

The Company's Human Resources Department formulates strategies and executes human resource policies and practices that produce the employee competencies and behaviours the company needs to achieve.

The Company has necessary Succession Planning in place for Senior Management Personnel.

Human Resources Management plays a strategic role in managing people, the workplace culture and positive environment. It contributes greatly to the overall performance of the Company and the accomplishment of its business objectives. Human Resource (HR) helps in the development of organizational culture and climate in which employees have the commitment to serve the organization to fulfil its goals. It improves the Company's bottom line with its knowledge & competency of how human capital affects organizational success. It participates in corporate decision making that underlies current staffing assessments and projections for future workforce based on business demand.

During this unprecedented period of Corona pandemic, the Company's HR department is having People first philosophy, it has supported employees and their families for treatment of Covid affected employees and family members, all required safety norms were adhered to carry out operation and business. HR focuses on acquiring the right talent and providing career development opportunities to right talent. It brought procedural changes which encourages to innovate our operations. For the year 2020-21, all interviews were conducted on a virtual platform and continued with hiring the positions required to run the business seamlessly by adopting virtual hiring and training arrangements.

HR focuses on developing new skillsets like critical thinking and problem solving, taking new initiatives, resilience, soft skills and analytical skills. During the Financial Year 2020-21, all the training programs were conducted online. Renowned medical experts were invited to educate the employees and spread awareness on precautions to be

taken during Covid-19 Pandemic. The Company achieved remarkable record of 12,125 training hours during the year under review.

Managing Employee Relations was very critical during the Covid-19 pandemic. With the support of all employees, smooth operations were carried out during the pandemic.

AWARDS AND RECOGNITIONS

The Company is proud recipient of 17th National Awards of Institute of Cost Accountants of India for the Excellence in the Cost Management - 2019. Significantly, winning this prestigious recognition is a rare distinction achieved by GACL as it has won this National Award consecutively three years, 2017, 2018 and 2019 under the category Manufacturing – Public – Medium. Conferred by The Institutes of Cost Accountants of India (ICAI – CMA) this honour is awarded in recognition of Excellence in the Cost Management Practices adopted by the GACL. The Company has also received 'Strategic Performance Award' for the second consecutive year from 'Governance Now 8th PSU Awards'.

The Company is proud recipient of "HR Corona Warriors Award" from Society of Human Resource Professionals (SHRP), Gujarat.

INFORMATION TECHNOLOGY

It has always been endeavour of GACL to continuously thrive by aligning and using Information Technology to achieve the excellence and efficiency in business operations and its strategies. The organization has built a robust and secured IT infrastructure enabling availability of required information for decision making to all its stakeholders.

IT Systems are regularly enhanced to facilitate the ease of doing business for all its stakeholders.

CAUTIONARY STATEMENT:

The Company assumes no responsibility in respect of forward looking statements, expectations and assumptions herein which may undergo changes in future on the basis of subsequent development, information, or unforeseen circumstances or force majeure events. This shall not be considered as investment guidance or advice or invitation. The readers are advised to make their own independent assessment and judgement.

For and on behalf of the Board

Sd/-

(ANIL MUKIM, IAS) CHAIRMAN

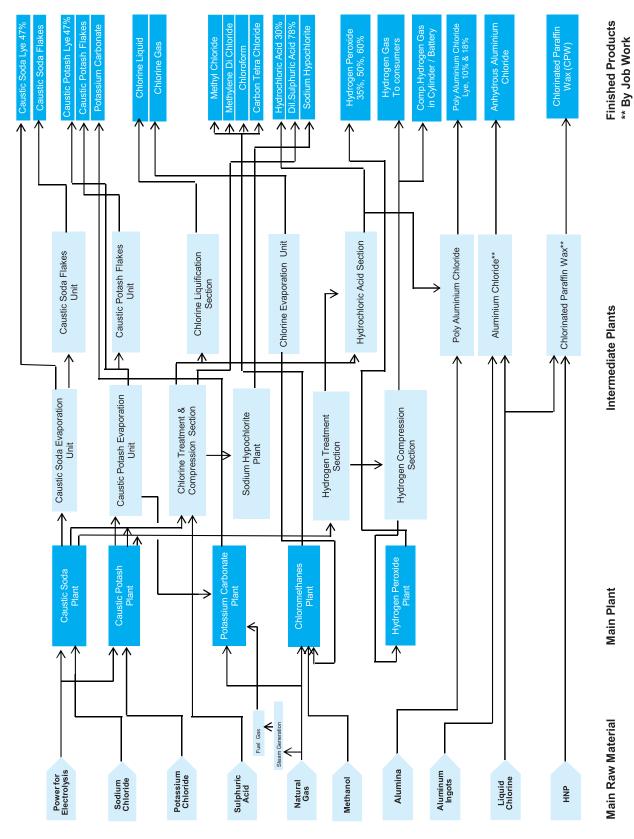
Place: Gandhinagar Date: 10th August, 2021



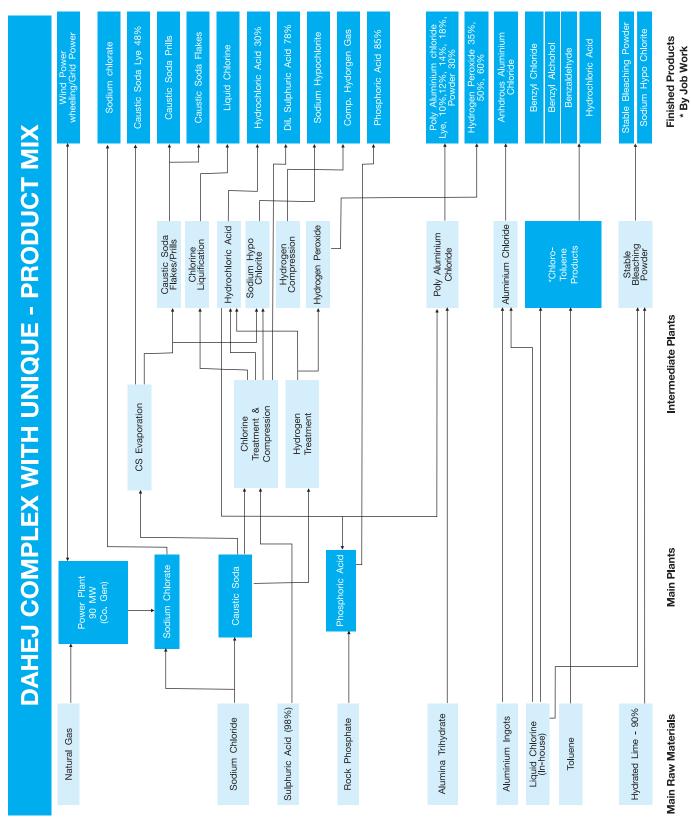
QUANTITATIVE DATA FOR TEN YEARS

PARTICULARS	UNIT	2020-21	2019-20	2018-19	2017-18	2016-17	2015-16	2014-15	2013-14	2012-13	2011-12
PRODUCTION:											
CAUSTIC SODA LYE	MT	417312	436445	432407	403090	403847	384925	383834	379846	364733	383690
CAUSTIC SODA FLAKES	MT	115813	123754	122267	108214	125994	127376	124531	134593	137958	143809
CAUSTIC SODA PRILLS	MT	21165	17596	11330	8595	5981	9104	9237	17406	14976	16747
CHLORINE GAS / LIQUID	MT	392465	406039	398762	372361	372420	355921	353295	348380	333206	354942
HYDROCHLORIC ACID (30%)	MT	299100	324769	310216	374675	377866	341220	338211	326429	303920	273522
CAUSTIC POTASH LYE	MT	35959	30615	24761	24087	23120	23540	20915	18728	15906	23722
POTASSIUM CARBONATE	MT	11620	8782	7872	7870	8512	8058	5912	7001	6476	10553
CAUSTIC POTASH FLAKES	MT	19992	16983	13508	13263	12115	13323	13025	10234	7867	11891
CHLOROMETHANES	MT	58100	58020	51325	32742	36097	38000	38530	37888	34417	36026
SODIUM CYANIDE	MT	-		-	-	-	102	1549	1898	1844	2644
PHOSPHORIC ACID (85%)	MT	25054	27700	27555	27418	27517	27392	25732	25075	24125	23191
HYDROGEN PEROXIDE (100%)	MT	49336	55819	48414	45017	45318	43028	38127	29039	31329	27465
ALLUMINIUM CHLORIDE	мт	44419	37417	37494	35085	33887	31265	29573	29189	23823	25542
CALCIUM CHLORIDE	MT	-	0/4//	-	-	-	01200	6889	9169	8204	8822
POLY ALUMINIUM CHLORIDE (18%)	MT	59661	66198	51919	37989	35775	33481	30022	27792	25903	28638
CHLORINATED PARAFFIN WAX	MT	4662	5370	5621	3572	3267	3911	7860	8004	8577	7862
CHLOROTOLUENE PRODUCTS	MT	14094	10010	11606	9134	8451	7873	6570	6154	4821	4107
STABLE BLEACHING POWDER	MT	19705	17107	17030	16200	12830	10108	8999	9006	6456	3304
SODIUM CHLORATE	MT	17917	19200	20006	20118	17575	11570	4977	22	0400	- 5504
ANHYDROUS SODIUM SULPHATE	MT	1096	1019	20000	20110	17070	11070	7011	-		_
POWER GENERATION	MU KWH	563.01	458.06	365.99	361.86	336.00	258.56	199.82	354.68	475.33	633.14
POWER GENERATION - WIND FARM	MU KWH	265.25	366.95	387.15	357.76	340.38	259.28	207.63	173.79	184.54	164.13
POWER GENERATION - SOLAR	MU KWH	63.14	44.11	19.08	337.70	340.00	200.20	207.00	170.75	104.54	104.10
SALES:	INO KWIT	00.14	77.11	10.00							
CAUSTIC SODA LYE	MT	278314	283701	293465	271296	268563	244492	237720	222274	193874	211060
CAUSTIC SODA FLAKES	MT	116767	122587	122462	108332	125884	128870	125811	136076	135119	144648
CAUSTIC SODA PRILLS	MT	21602	17843	11089	8120	5954	9146	9764	16828	15481	16553
CHLORINE GAS / LIQUID	MT	311205	315864	315744	261712	276816	273103	268066	265875	257897	283552
HYDRO CHLORIC ACID (30%)	MT	257636	288589	277197	336680	343044	302874	301045	291099	270689	230671
CAUSTIC POTASH LYE	мт	6850	7110	5049	5208	4231	3828	3637	2886	3420	3419
POTASSIUM CARBONATE	MT	10996	9066	7624	8128	8627	7152	6414	6379	7250	10061
CAUSTIC POTASH FLAKES	MT	19880	17290	13188	13573	12299	12983	13104	10041	8401	11677
CHLOROMETHANES	MT	58265	58478	50379	33715	35786	37923	39990	39360	32401	34916
SODIUM CYANIDE	мт	0	0	0	0	0	280	1448	1854	1911	2407
PHOSPHORIC ACID (85%)	MT	24861	28066	27636	28154	27180	27029	27228	24312	25656	22491
HYDROGEN PEROXIDE (100%)	MT	49373	55953	48410	44132	45264	43856	37735	28932	31018	27824
ALLUMINIUM CHLORIDE	MT	42311	37886	36759	35358	35066	31112	29988	29095	25114	23607
CALCIUM CHLORIDE	MT	0	0	0	0	0	1500	7376	8799	8995	8300
POLY ALUMINIUM CHLORIDE	MT	53018	65778	48651	36584	37774	35337	29647	28394	26530	30013
CHLORINATED PARAFFIN WAX	MT	4762	5268	5592	3688	3259	3798	8410	7501	8611	7783
HYDROCHLORIC ACID - CP	MT	7646	8609	8980	5936	5559	6489	13193	13595	14559	12837
BENZYL CHLORIDE	MT	6480	4475	4744	3391	3467	2955	2698	2447	2067	1718
BENZYL DEHYDE	MT	2350	1946	1654	1555	1364	1170	968	744	547	366
BENZYL ALCOHOL	MT	5252	4488	4421	4433	3649	3519	3062	2704	2626	1455
HCL FROM HBC	MT	20376	14472	15971	13033	12087	14710	11701	12024	7164	2772
SODIUM CHLORATE	MT	18222	18850	20151	20121	17667	11389	4879	-	-	
STABLE BLEACHING POWDER	MT	19545	17137	16949	16203	12990	9981	8998	8984	6476	3131
ANHYDROUS SODIUM SULPHATE	MT	1092	1068		- 0200		-	-	-		
POWER TO GRID	MU KWH	34.66	50.01	40.87	38.93	7.83	10.21	5.91	13.26	33.90	28.64
SALES VOLUME (EXCL. INTER-UNIT)	Rs./Cr.	2344.49	2654.20	3102.32	2417.70	2020.25	1955.97	1931.81	1882.85	1794.31	1698.22

VADODARA COMPLEX WITH UNIQUE - PRODUCT MIX







STANDALONE FINANCIAL HIGHLIGHTS OF TEN YEARS

PARTICULARS	2020-21	2019-20	2018-2019	2017-2018	2016-2017	2015-2016	2014-2015	2013-2014	2012-2013	2011-2012
OPERATING RESULTS	2020 21	2010 20	2010 2010	2011 2010	2010 2017	2010 2010	2014 2010	2010 2014		n Lakhs)
GROSS INCOME / TOTAL REVENUE	2,49,694	2,81,437	3,22,215	2,61,964	2,35,844	2,26,462	1,99,707	1,92,632	1,83,330	1,72,274
EBITDA	42,562	66.749	1,17,593	89,244	50,554	38,007	32,287	40.373	51.402	41,129
FINANCE COSTS	1,546	1,404	2,094	1,490	1,283	993	933	635	834	2,053
DEPRECIATION AND AMORTIZATION EXPENSE	17,436	16,183	13,997	12,732	11,092	10,744	9,806	15,065	15,152	15,115
PROFIT/(LOSS) BEFORE INVESTMENT ALLOWANCE	23,580	49,162	1,01,502	75,022	38,178	26,270	21,548	24,673	35,416	23,961
RESERVE & TAXATION	23,300	49,102	1,01,302	13,022	30,170	20,270	21,540	24,073	33,410	23,901
								40	14	20
PRIOR PERIOD ADJUSTMENTS (NET)	-	-	-	-	-	-	-	18	!	
OTHER EXCEPTIONAL ITEM	20 500	40.400	4.04.500	75,000	20.470	00.070	04.540	04.055	1,719	1,599
PROFIT/(LOSS) BEFORE TAX	23,580	49,162	1,01,502	75,022	38,178	26,270	21,548	24,655	33,683	22,342
PROVISION FOR TAXATION :					0.440	F 40F	4 000			
- CURRENT INCOME TAX-MAT	4 000	0.444	4 450	0.005	8,140	5,425	4,333	4.050		4 400
- DEFERRED INCOME TAX	1,682	3,444	4,456	3,335	4,424	4,003	(1,195)	1,358	882	1,139
- PROVISION FOR TAXATION INCLUDING WEALTH TAX	5,662	12,357	26,938	18,481	(5.400)	/F 4 47\	(4.000)	6,730	10,238	5,842
- MAT CREDIT ENTITLEMENT	(4.40)	-	- 4 4 4 0	(000)	(5,196)	(5,147)	(4,333)	(4.005)	(070)	-
- EXCESS PROVISION FOR INCOME TAX OF EARLIER	(449)	77	1,143	(296)		-	(43)	(1,935)	(972)	-
YEARS WRITTEN BACK										
PROFIT/(LOSS) AFTER TAX	16,685	33,284	68,965	53,502	30,810	21,989	22,786	18,502	23,535	15,361
OTHER COMPREHENSIVE INCOME	67,198	3,879	(15,808)	(2,498)	16,035	(76)	-	-	-	-
TOTAL COMPREHENSIVE INCOME	83,883	37,163	53,157	51,004	46,845	21,913	22,786	18,502	23,535	15,361
SOURCES AND APPLICATION OF FUNDS						1		1	(Rs. II	n Lakhs)
SOURCE OF FUNDS :										
SHARE CAPITAL	7,344	7,344	7,344	7,344	7,344	7,344	7,344	7,344	7,344	7,344
RESERVES & SURPLUS	5,30,415	4,52,407	4,22,322	3,74,919	3,28,334	2,85,467	2,67,531	1,89,029	1,73,963	1,53,435
BORROWINGS (NET)	43,356	13,924	18,751	23,414	29,118	22,522	9,238	15,589	21,065	31,144
OTHER LONG TERM LIABILITIES	68	69	-	-	-		-	-	1,781	1,628
LONG TERM PROVISIONS	11,253	10,421	9,688	9,071	8,050	7,030	6,464	4,936	4,275	2,672
DEFFERED TAX (NET)	62,186	52,522	44,591	35,098	30,642	32,537	33,348	33,632	33,471	32,589
TOTAL FUNDS EMPLOYED	6,54,622	5,36,687	5,02,696	4,49,846	4,03,488	3,54,900	3,23,925	2,50,530	2,41,899	2,28,812
APPLICATION OF FUNDS :										
FIXED ASSETS (GROSS)	4,51,753	3,70,676	3,09,787	2,68,988	2,44,571	2,00,897	3,63,654	3,44,305	3,42,157	3,17,665
DEPRECIATION	82,125	65,176	49,017	33,375	22,151	10,507	1,90,880	1,79,825	1,65,716	1,53,390
FIXED ASSETS (NET)	3,69,628	3,05,500	2,60,770	2,35,613	2,22,420	1,90,390	1,72,774	1,64,480	1,76,441	1,64,275
INVESTMENTS	2,09,534	1,24,414	1,06,634	1,14,716	1,01,716	85,467	84,426	18,184	17,233	16,108
LONG TERM LOANS AND ADVANCES	2,456	2,260	2,264	2,030	2,049	1,989	1,948	18,388	3,436	10,763
OTHER NON-CURRENT ASSETS	30,407	19,957	22,671	17,606	17,319	22,883	19,277	2,126	4,158	2,742
CURRENT ASSETS (NET)	42,597	84,556	1,10,357	79,881	59,984	54,171	45,500	47,352	40,631	34,924
TOTAL FUNDS APPLIED	6,54,622	5,36,687	5,02,696	4,49,846	4,03,488	3,54,900	3,23,925	2,50,530	2,41,899	2,28,812
DEBT EQUITY RATIO (TIMES)	0.11 : 1	0.04 : 1	0.05 : 1	0.08 : 1	0.11 : 1	0.10 : 1	0.03 : 1	0.08 : 1	0.12 : 1	0.20 : 1
AMOUNT PER EQUITY SHARE OF RS.10/- (In Rs.)						(In Rs.)				
EARNING PER SHARE	23	45	94	73	42	30	31	25	32	21
SALES PER SHARE	319	361	422	329	275	266	263	256	244	231
DIVIDEND	8.00	8.00	8.00	6.50	5.00	4.50	4.50	4.00	3.50	3.00
BOOK VALUE	557	541	505	418	350	313	369	263	242	214
MARKET PRICE :							1.00		- '-	
HIGH	387	595	792	932	434	210	237	222	217	167
LOW	215	180	416	380	162	143	155	141	115	119
LOTT	213	100	710	500	102	140	100	141	110	113



CORPORATE GOVERNANCE REPORT

The disclosure report on compliance of Corporate Governance in accordance with the provisions contained in Regulations 17 to 27 and clauses (b) to (i) of sub-regulation (2) of Regulation 46, 34(3) and Schedule V Para C, D, E and other relevant provisions of the SEBI (Listing Obligations and Disclosure Requirements) Regulations, 2015 (hereinafter referred as "Listing Regulations") is set out below:

A. MANDATORY REQUIREMENTS

1. COMPANY'S PHILOSOPHY ON CODE OF GOVERNANCE:

At Gujarat Alkalies and Chemicals Ltd. (GACL), the Corporate Governance philosophy stems from the belief that good and sound Corporate Governance practices are necessary for sustainable business that aims at generating long-term value for all the stakeholders. As a value-driven organization, it has adopted a transparent, ethical and robust Governance framework, which helps enhance efficiency as an important catalyst in driving business growth across all parameters and boost stakeholders' confidence. Our Corporate Governance principles are fairness, transparency, ethical processes and good practices. The core values of the organization include Safety & Environment, Quality, Trust, Social Responsibility, Leadership and Excellence.

GACL recognizes the importance of transparency and integrity in dealing at all levels. The Company believes that the goodwill resulting from implementing a code of business ethics will, in perpetuity, translate into economic gains. Stakeholders rate on higher scale those companies that are managed properly and have better Corporate Governance, which ensures the optimum usage of the human, physical and financial resources of an enterprise. We have integrated ethics into our corporate culture and we concentrate on putting appropriate Corporate Governance mechanisms in place. The Company has intertwined the ethical and social elements with its operating philosophy business model. The Corporate Social Responsibility of the Company is the unmistaken deliberate inclusion of public interest into corporate decision making and honoring the Mother Nature besides the interests of the other stakeholders. The Company achieves its objective of being socially responsible through sustainable business practices, by meeting or exceeding the expectations of all its stakeholders, including neighboring villages.

BOARD OF DIRECTORS:

2.1 COMPOSITION OF THE BOARD:

The Board of Directors of the Company comprises of total Eight (8) Directors as on 31st March, 2021. The Managing Director is an Executive and Non-Independent Director. All other Directors are Non-Executive Directors out of which, four (4) Directors are Independent Directors including one Woman Independent Director.

The Board, as on 31.03.2021 comprise of members, who have accounting or related financial management expertise, chemical expertise and expertise in the field of management & administration.

The Brief Profiles of the Directors on Board as on 31st March, 2021 are as under:

Shri Anil Mukim, IAS, Chairman, Non-Executive Director: Shri Anil Mukim, IAS is the Chief Secretary of Gujarat State. He has done Graduation in Commerce and Law. He joined the Indian Administrative Service (IAS) in 1985. He held many important portfolios including Collector & District Magistrate, Vadodara, Bhaynagar & Kutch-Bhui. Addl. Principal Secretary to Hon'ble Chief Minister: Municipal Commissioner. Ahmedabad, Principal Secretary, Revenue Department, Additional Chief Secretary, Health & Family Welfare Department, Additional Chief Secretary, General Administrative Department and Additional Chief Secretary, Finance Department with Government of Gujarat.

He has also held several positions at Government of India, including Joint Secretary, Ministry of Commerce & Industry, CVO, Housing & Urban Development Corporation and Secretary, Ministry of Mines. He has wide corporate experience and holds Directorships on the Board of various distinguished Companies.

In addition to his responsibility as Chief Secretary of the State, he is holding directorship in various other companies including Chairman of Gujarat State Petroleum Corporation Limited, Gujarat Alkalies and Chemicals Limited, Gujarat Narmada Valley Fertilizers & Chemicals Limited, Gujarat Gas Limited, Gujarat State Fertilizers & Chemicals Limited, Gujarat Maritime Board and Chairman & Managing Director of Gujarat State Petronet Limited.



48th Annual Report 2020-21

Directorships in other Listed Companies as on 31.03.2021:

Sr. No.	Name of the Company	Position
1.	Gujarat Narmada Valley Fertilizers & Chemicals Ltd.	Chairman
2.	Gujarat State Petronet Ltd.	Chairman & Managing Director
3.	Gujarat Gas Limited	Chairman
4.	Gujarat State Fertilizers & Chemicals Limited	Chairman

Shri Pankaj Joshi, IAS, Non-Executive Director: Shri Pankaj Joshi, is a senior IAS Officer, with distinguished academic background of B.Tech in Civil Engineering, M.Tech in Water Resource Engineering, IIT, New Delhi and M.Phil in Defence & Strategic Studies.

Having joined the Indian Administrative Service in 1989, he has held various important positions in the Government of Gujarat in various departments like Land Revenue, Personnel and General Administration, Urban Development and Education Department. He has also worked with the Union Government in various Departments like Urban Development, Social Justice and Empowerment, Public Transport etc. He has wide experience at the senior level in the public administration and policy in various areas. He was Principal Secretary, Energy & Petrochemicals Department, Government of Gujarat. Presently, he is Additional Chief Secretary, Finance Department, Government of Gujarat.

He is holding directorship in various other companies including Director on the Board of Gujarat State Fertilizers & Chemicals Limited, Gujarat State Petroleum Corporation Limited, Sardar Sarovar Narmada Nigam Limited, Gujarat International Finance Tec-City Company Limited, Gujarat State Petronet Limited, Gujarat Metro Rail Corporation (GMRC) Limited, Managing Director of Gujarat State Financial Services Ltd., Gujarat Narmada Valley Fertilizers & Chemicals Limited and Chairman of Gujarat State Investment Limited. Directorships in other Listed Companies as on 31.03.2021:

Sr. No.	Name of the Company	Position
1.	Gujarat State Petronet Ltd.	Director
2.	Gujarat State Fertilizers & Chemicals Ltd.	Director
3.	Gujarat Narmada Valley Fertilizers & Chemicals Ltd.	Managing Director

Shri M K Das, IAS, Non-Executive Director: Shri M K Das is a Senior IAS Officer of 1990 batch. He has done B.Tech (Computer Science) from IIT, Kharagpur. He has done specialization in Revenue Administration, Urban Management & Civic Issues, Law & Order and Disaster Management. He is Principal Secretary, Industries & Mines Department, Government of Gujarat. He is also Chairman of Gujarat Industrial Investment Corporation Limited (GIIC).

He has very rich and varied experience in different capacities viz. District Development Officer, Junagadh; District Collector, Porbandar, Palanpur & Surat; Deputy Municipal Commissioner, Ahmedabad; Municipal Commissioner, Surat & Vadodara; District (J&K Affairs), Home Ministry, Government of India; Principal Secretary, Food, Civil Supplies & Consumer Affairs Department. He is holding directorship in various other companies including Director & Chairman on the Board of Gujarat Mineral Development Corporation Limited, Dahej SEZ Limited, Dholera International Airport Company Limited, Gujarat Industrial Corridor Corporation Limited, Dholera Industrial City Development Limited, Chairman of Gujarat Industrial Investment Corporation Limited, Gujarat Informatics Limited, Railway and Urban Development Corporation Limited, Gujarat Rail Infrastructure Development Corporation Limited, Gujarat Foundation for Entrepreneurial Excellence.

Directorships in other Listed Companies as on 31.03.2021:

Sr. No.	Name of the Company	Position
1.	Gujarat Mineral Development Corporation Limited	Chairman



Shri Tapan Ray, IAS (Retd.), Independent Director: Shri Tapan Ray has degree in Mechanical Engineering from the Indian Institute of Technology, Delhi with a Post Graduate degree in Public Policy from Woodrow Wilson School, Princeton University, USA and a Master of Public Administration degree from Maxwell School, Syracuse University, USA. He also holds Degrees in Law and International Trade. Shri Tapan Ray, IAS (Retd.) has served for thirty-five years as IAS. He held various positions in the Ministries of Defence, Textiles, Power, Science & Technology and Planning in the Government of India. He has served as Principal Secretary, Finance Department, Government of Gujarat. He has also worked in various companies of Government of Gujarat and Government of India, and was the Managing Director of the Gujarat State Petroleum Corporation group of Companies for about 5 years. He has extensive knowledge and experience in the field of Finance, Economics, Technology, Law, Capital Markets, Management, Foreign Trade, Public Policy and Administration. He was Additional Secretary, Department of Electronics and IT, and held charge as Director General National Informatics Centre (NIC), Government of India. He also served as Secretary, Ministry of Corporate Affairs and on the board of the Securities

After retirement, he is holding directorship in various other companies including Non-Executive Chairman of Central Bank of India, Director on the Boards of GSPC LNG Limited, GIFT SEZ Limited, GVFL Limited, GIFT Power Company Limited. Currently, he is working as Managing Director and Group CEO of Gujarat International Finance Tec-City Company Limited, Gandhinagar.

Directorships in other Listed Companies as on 31.03.2021:

and Exchange Board of India (SEBI).

Sr. No.	Name of the Company	Position
1	Gujarat State Fertilizers & Chemicals Limited	Director

Shri Rajiv Lochan Jain, Independent Director: Shri Rajiv Lochan Jain is B. Tech. (Hons.) in Chemical Engineering from IIT, Kharagpur and MBA from the University of New Hampshire, USA. He served as Chief Executive Officer and Managing Director of Akzo Nobel India Limited from April, 2003 to May, 2009. He successfully led the portfolio of reshaping of ICI India Ltd. from a diversified chemical Company to a focused and fastest growing player in the paints business. He was also the Chairman of both ICI's Research Company in India and the joint-venture company of ICI with Orica, Australia. He advises global and local companies on their entry and growth strategies for India and served as Director on the Board of Tara Jewels Limited and Fresenius Kabi Oncology Limited and at present he serves as Director on the Board of Goodyear India Limited.

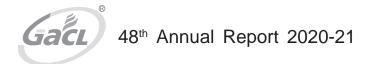
Directorships in other Listed Companies as on 31.03.2021:

Sr. No.	Name of the Company	Position
1.	Goodyear India Limited	Independent Director

Smt. Vasuben Narendrabhai Trivedi, Independent Director: Smt. Vasuben Trivedi is M.A., L.L.B. and had begun her career as a Professor. From 2002 to 2017, she was Member of Legislative Assembly of Gujarat. She was Minister for State Education, Women and Child Welfare (Independent Charge), Higher and Technical Education. She acted as a Chairperson of Budgetary Committee of Gujarat Assembly and a Chairperson of Public Undertaking Committee. She has also served significantly as a Chairperson of Gujarat Tourism Corporation.

Her contribution in the field of higher education is also notable. She served as Principal and Head of the Department in Bhavan's Shree A.K. Doshi Mahila College, Jamnagar. She has also served as a member of academic council of Saurashtra University, Senate member of Saurashtra University and acted as a Dean of Home Science faculty in Saurashtra University, Coordinator of Indira Gandhi National Open University, member of academic council of Bhavanagar University and Senate and Syndicate Member of Ayurved University.

She has contributed in the society for women upliftment and empowerment. She has worked and guided for the betterment of society by means of various social and welfare activities by associating with different societal institutions.



Directorships in other Listed Companies as on 31.03.2021:

Sr. No.	Name of the Company	Position		
	NIL			

Shri S B Dangayach, Independent Director: Shri S B Dangayach has done B.Sc. (Physics) from Bombay University and MBA from IIM, Ahmedabad. He is founder trustee of Innovative Thought Forum an India centric "think+act" tank. He is an accomplished and versatile professional with "India Centric" mindset focused on continuous development of products and solutions that blend appropriate elements for optimum benefit to India specific needs in holistic and integrative manner. Under his leadership, he has pioneered and created products and solutions in nationally vital domains like water storage and harvesting, building and construction, affordable housing, solid and liquid waste management, renewable energy and environment, education, resource efficiency, finance and industrial development, health and social infrastructure.

He has helped in building brand "Sintex" into a formidable entity offering innovative and affordable solution across sectors.

He has received the 'Best Manager' award instituted by Ahmedabad Management Association (AMA) for the year 1998. He has held many other positions like Member-Advisory Committee, Vibrant Gujarat Summit and Chairman, National Advisory Board of Plastindia Foundation, part of many foreign delegations of Government of India and Government of Gujarat. He has conceptualized and anchored popular series of lectures at AMA under title of "New Paradigm in Health – Illness to Wellness and Beyond". He is also featured in bestselling book "Stay Hungry Stay Foolish" of Rashmi Bansal as the only "intrapreneur".

He has a proven track record of innovation and entrepreneurship and has the ability to ideate, strategize and implement projects, programmes and plans by proper interdisciplinary coordination and leadership.

He is holding directorship in various other companies including Member of Board of Governors of IIM, Udaipur and Auro University, Surat, and Independent Director on Board of Gujarat Mineral Development Corporation Limited and Gujarat Industries Power Company Limited.

Directorships in other Listed Companies as on 31.03.2021:

Sr. No.	Name of the Company	Position
1	Gujarat Mineral Development Corporation Limited	Independent Director
2	Gujarat Gas Limited	Director
3	Gujarat Industries Power Company Limited	Nominee Director

Shri Milind Torawane, IAS, Managing Director: Shri Milind Torawane is IAS Officer of 2000 batch. He has done Bachelor of Engineering (Electronic & Tele Communication) and Masters in Public Administration at the Maxwell School of Syracuse University, USA. He is presently Secretary (Economic Affairs) to Government, Finance Department, Government of Gujarat. He has held various important positions in Government of Gujarat (GoG) like Municipal Commissioner - Surat Municipal Corporation, Secretary-Housing & Nirmal Gujarat, Additional Chief Executive-Gujarat Urban Development Mission, Director - Diamond Research & Mercantile City Limited, etc. He had also served as the Managing Director of Gujarat Urban Development Company Limited. He is also Managing Director of Gujarat State Investment Limited.

Apart from the above, he also holds directorships in various other companies including Gujarat Mineral Development Corporation Limited, Gujarat Industries Power Company Limited, Gujarat Gas Limited, GSPC LNG Limited, Gujarat Urja Vikas Nigam Limited, Gujarat State Electricity Corporation Limited, Gujarat State Financial Services Limited, GACL-NALCO Alkalies & Chemicals Private Limited.

Shri Milind Torawane, IAS was awarded the best District Development Officer [District – Narmada (Rajpipla)] in the year 2004-05. He was also declared the best Collector and District Magistrate in the year 2007-08 and 2009-10 by the Government of Gujarat.



Directorships in other Listed Companies as on 31.03.2021:

Sr. No.	Name of the Company	Position
1	Gujarat Mineral Development Corporation Limited	Director
2	Gujarat Gas Limited	Director
3	Gujarat Industries Power Company Limited	Nominee Director

The Board comprises of qualified members who possess required skills, expertise and competencies that allow them to make effective contributions to the Board and its Committees. While all the Board Members possess the skills identified, their area of core expertise are given below:

Name of the Director	Area of Expertise
Shri Anil Mukim, IAS	Leadership, Corporate Governance, Management, Finance, Legal Compliances & Risk Management, Human Resources
Shri Pankaj Joshi, IAS	Leadership, Corporate Governance, Production, Management, Finance, Legal Compliances & Risk Management, Human Resources
Shri M.K. Das, IAS	Leadership, Corporate Governance, Production, Management, Research & Development, Finance, Legal Compliances & Risk Management, Human Resources
Shri Tapan Ray, IAS (Retd.)	Leadership, Corporate Governance, Management, Finance, Legal Compliances & Risk Management
Shri Rajiv Lochan Jain	Leadership, Corporate Governance, Production, Finance, Management, Sales and Marketing, Quality Assurance, Legal Compliances & Risk Management.
Smt. Vasuben Trivedi	Leadership, Corporate Governance, Management, Legal Compliances & Risk Management, Research and Development, Human Resources
Shri S.B. Dangayach	Leadership, Corporate Governance, Finance, Sales & Marketing, Management, Legal Compliances & Risk Management, Research and Development
Shri Milind Torawane, IAS	Leadership, Corporate Governance, Production, Management, Quality Assurance, Finance, Legal Compliances & Risk Management, Sales and Marketing, Supply Chain, Research and Development, Human Resources

Information placed before the Board

The Company places all the required information before the Board, as required under Regulation 17(7) read with Part A of Schedule II of the Listing Regulations.

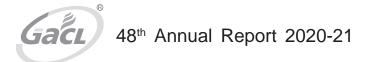
Appointment of Independent Directors

Appointments of Independent Directors are made in accordance with the provisions of the Companies Act, 2013 read with the Rules framed there under and the Listing Regulations. Pursuant to the said provisions, the Letters of Appointment to the Independent Directors were issued by the Company. The terms and conditions of the appointment of the Independent Directors are available on the Website of the Company. (Weblink: https://gacl.com/upload files/841a8 toa director.pdf?nv=2&snv=4). During the Financial Year, Shri Tapan Ray, IAS (Retd.) has been appointed as Independent Director of the Company w.e.f. 30th December, 2020.

In the opinion of the Board, the Independent Directors fulfil the conditions specified in Listing Regulations and they are independent of the Management.

Familiarization Programme

The Company has formulated policy on Familiarization Program to familiarize the Independent Directors



with the Company, their roles, rights, responsibilities in the Company, nature of the industry in which the Company operates, business model of the Company etc. through various programmes from time to time. The said Policy along with the details of familiarization programmes is available on the Website of the Company at Weblink:

https://gacl.com/upload_files/ca170_Familiarization%20Program%20updated%202020-21.pdf?nv=2&snv=5 The Company also imparts familiarization programme to the Non Independent Directors (on need basis) inducted on the Board.

Separate meetings of the Independent Directors and of the Non-Independent Directors are convened to familiarize them with Company's operations wherein presentation is made covering details about the organizational set up of the Company, its promoters, shareholding pattern, Directors on the Board, accreditations / recognitions received by the Company, the nature of industry in which it operates, details about its plant operations like installed capacity v/s production achieved, production capacity in Chlor-Alkali industries, financial highlights of Company's performance, market share of major products, export share of major products, strategic advantages and concerns etc.

Further, on appointment of an Independent Director, a formal letter of appointment is issued, which interalia explains the role, function, duties and responsibilities of the Independent Director under the provisions of the Companies Act, 2013 and other applicable laws. Directors are also issued Introduction Kit on their appointment, which covers the following:

- · List of existing Board of Directors of the Company;
- List of existing Committees of Directors of the Company;
- Details of past and present Chairman / Chairperson;
- Details of past and present Managing Director;
- Code of Conduct for the Directors and Vigil Mechanism-cum-Whistle Blower Policy approved by the Board of Directors of the Company;
- Statement of Unaudited / Audited Financial Results of the latest period;
- Shareholding Pattern of the Company of the latest period;
- Annual Reports of the Company for the last 3 financial years immediately preceding the date of appointment of the Director;
- Memorandum and Articles of Association of the Company;
- Company's Product Profile / Brochure/Corporate Film;
- A book "Salt of the Earth the GACL Saga" which has documented story of GACL for benefit of general public and other stakeholders.
- A brief presentation on the Company.

MEETING OF INDEPENDENT DIRECTORS

As per Regulation 25 of the Listing Regulations and under the provisions of the Companies Act, 2013, a separate Meeting of the Independent Directors was held on 17th June, 2020 inter-alia, to review the performance of Non-Independent Directors, Chairperson, Managing Director and the Board as a whole and to assess quality, quantity and timeliness of flow of information between Management and the Board for ensuring effective participation by the Board Members. Shri Rajiv Lochan Jain, Smt. Vasuben Trivedi, Shri S. B. Dangayach and Shri Rohitbhai Patel, Independent Directors were present at the Meeting.

CODE OF CONDUCT

The Board of Directors of the Company on 29th December, 2005, has approved and adopted 'Code of Conduct' for the Directors as well as Senior Management Personnel of the Company. The 'Code of Conduct' for the Directors was further amended to include the Code for Independent Directors along with their duties pursuant to Schedule IV of the Companies Act, 2013 by the Board at its Meeting held on 5th February, 2015.

The Code of Conduct for the Directors and Senior Management Personnel is available on the Company's Website (weblinks: https://www.gacl.com/upload_files/385ac_directors.pdf and https://www.gacl.com/upload_files/7432e_executives.pdf)



All the Board Members and the Senior Management Personnel have affirmed compliance with the 'Code of Conduct' during the Financial Year 2020-21. A declaration by the Managing Director/ Chief Executive Officer to this effect is provided at Annexure 'I' which forms part of this Annual Report.

BRIEF RESUME OF DIRECTORS UNDER APPOINTMENT / REAPPOINTMENT:

The brief resume as required under Regulation 36(3) of the Listing Regulations covering details about the nature of expertise, directorships and the membership of the Committees of the Board held by them on the Board on their appointment / reappointment are given in the Annexure attached with the Notice convening 48th Annual General Meeting of the Company, forming part of this Annual Report.

RELATIONSHIPS BETWEEN DIRECTORS INTER-SE:

The Directors of the Company are not inter-se related as defined under the provisions of the Companies Act, 2013 and the Listing Regulations.

NUMBER OF BOARD MEETINGS HELD AND DATES THEREOF:

During the Financial Year 2020-21, Six (6) Board Meetings were held, as per the following details:

Quarter	Date(s) of Meeting
1st Quarter - From April to June, 2020	18 th June, 2020
2 nd Quarter - From July to September, 2020	11th August, 2020 & 25th September, 2020
3 rd Quarter – From October to December, 2020	10th November, 2020 & 8th December, 2020
4th Quarter - From January to March, 2021	9 th February, 2021

ATTENDANCE OF DIRECTORS AT THE BOARD MEETINGS, LAST ANNUAL GENERAL MEETING AND THEIR DIRECTORSHIPS AND COMMITTEE MEMBERSHIPS IN OTHER COMPANIES:

(As on 31.03.2021)

Name and Category of Directors	No. of Board Meetings of GACL attended	Attendance at last AGM of GACL held on	Directorships in other Companies (Other than Pvt. Ltd	Stakeholders cum-Investo Committe	mmittee and s' Relationship- ors' Grievance ee in other apanies
		25.09.2020	Cos.)	Membership	Chairmanship out of Membership in Column No. 5
1	2	3	4	5	6
Shri Anil Mukim, IAS Non-Executive Chairman (from 11.12.2019)	5	No	9	Nil	Nil
Shri Pankaj Joshi, IAS Non-Executive Director (from 27.12.2019)	4	Yes	9	4	1
Shri M K Das, IAS Non-Executive Director	2	No	9	0	Nil
Shri Rajiv Lochan Jain Independent Director	6	Yes	2	2	2
Smt. Vasuben Trivedi Independent Director	6	Yes	Nil	0	Nil
Shri S.B Dangayach Independent Director (from 09.08.2019)	6	Yes	3	2	2

(As on 31.03.2021)

Name and Category of Directors	No. of Board Meetings of GACL attended	Attendance at last AGM of GACL held on	Directorships in other Companies (Other than Pvt. Ltd	Stakeholders cum-Investo Committe	mmittee and s' Relationship- ors' Grievance see in other apanies
		25.09.2020	Cos.)	Membership	Chairmanship out of Membership in Column No. 5
1	2	3	4	5	6
*Shri Rohitbhai J Patel Independent Director (upto 10.11.2020)	3	Yes	1	3	Nil
**Shri P K Gera, IAS (Retd.), Managing Director (upto 30.11.2020)	4	Yes	2	2	Nil
Shri Tapan Ray, IAS (Retd.) Independent Director (from 30.12.2020)	1	NA	7	2	2
Shri Milind Torawane, IAS Managing Director (from 01.12.2020)	2	NA	8	4	Nil

- * Shri. Rohitbhai J Patel was appointed as Independent Director on the Board of the Company w.e.f. 27.11.2019. He ceased as an Independent Director on the Board of the Company on 10th November, 2020 due to sad demise. Therefore, his particulars are taken as on date of his cessation.
- ** Shri Prem Kumar Gera, IAS (Retd.) was appointed as Managing Director of the Company w.e.f 19.02.2016. He ceased as the Managing Director of the Company on 30th November, 2020 vide resignation due to completion of his tenure. Therefore, his particulars are taken on the date of cessation.

Video conferencing facilities are provided to facilitate the Directors to participate in the meeting who could not attend the meeting in person.

NUMBER OF SHARES AND CONVERTIBLE INSTRUMENTS HELD BY NON-EXECUTIVE DIRECTORS:

During the Financial Year 2020-21 and as on 31.03.2021, none of the Directors including Non-Executive Directors was holding any Equity Share or convertible instrument in the Company.

3. BOARD COMMITTEES:

The Board of Directors of the Company has constituted following Committees of Directors as on 31.03.2021:

- (A) Audit Committee;
- (B) Nomination-cum-Remuneration Committee;
- (C) Stakeholders' Relationship-cum-Investors' Grievance Committee;
- (D) Corporate Social Responsibility Committee;
- (E) Project Committee;
- (F) Selection Committee;
- (G) Personnel Committee; and
- (H) Risk Management-cum-Safety Committee.



(A) AUDIT COMMITTEE:

(i) BROAD TERMS OF REFERENCE

The scope of the functions and broad terms of reference of the Audit Committee are commensurate with provisions of Section 177 of the Companies Act, 2013 and Regulation 18 of the Listing Regulations. It includes review of the reports and performance of Internal Auditors, actions taken by concerned departments on report of internal auditors, review of outstanding position, review of the Corporate Budget, review of the Cost Audit Report with the Cost Auditors, review of the Quarterly and Annual Financial Results with the Statutory Auditors, review of adequacy of internal control system and procedures with the Internal Auditors, evaluation of financial controls and risk management systems including functioning of whistle blower mechanism, approval of the Related Party Transactions (RPTs), reviewing utilization of loans, advances or investments by the Company in its subsidiary and recommendation of the same for necessary approval, recommendation of appointment of Statutory Auditors, Cost Auditors and Internal Auditors for approval of the Board etc.

(ii) COMPOSITION

As at 31.03.2021, the Audit Committee comprised of six (6) Members viz. Shri Rajiv Lochan Jain as the Chairman of the Committee, Shri Pankaj Joshi, IAS, Shri Tapan Ray, IAS (Retd.), Smt. Vasuben Trivedi, Shri S B Dangayach and Shri Milind Torawane, IAS.

The Company Secretary acts as the Secretary to the Audit Committee.

(iii) MEETINGS AND ATTENDANCE

During the Financial Year 2020-21 four (4) Meetings of Audit Committee were held, i.e. on 17.06.2020, 11.08.2020, 09.11.2020 and 08.02.2021. The number of Meetings attended by Directors are as under:

Name	No. of Meetings attended
Shri Rajiv Lochan Jain (appointed as Chairman w.e.f. 28.09.2018)	4
Shri Tapan Ray, IAS (Retd.) (from 09.02.2021)	N.A. *
Shri Pankaj Joshi, IAS	3
Smt. Vasuben Trivedi	4
Shri S.B. Dangayach	4
Shri Rohitbhai J Patel (upto 10.11.2020)	2
Shri P K Gera, IAS (Retd.) (upto 30.11.2020)	3
Shri Milind Torawane, IAS (from 01.12.2020)	1

^{*}Shri Tapan Ray, IAS (Retd.) was appointed as Member of the Audit Committee w.e.f. 09.02.2021. No Audit Committee Meeting was held after 09.02.2021 during the Financial Year 2020-21.

(B) NOMINATION-CUM-REMUNERATION COMMITTEE:

Pursuant to the provisions of Section 178 of the Companies Act, 2013 and Regulation 19 of the Listing Regulations, the Board has renamed the "Remuneration Committee" as the "Nomination-cum-Remuneration Committee" w.e.f. 1st August, 2014.

(i) BROAD TERMS OF REFERENCE

The role of Nomination-cum-Remuneration Committee would broadly encompass the following:

- to formulate the criteria for determining qualifications, positive attributes and independence of a Director and to recommend to the Board a policy relating to the remuneration of Directors, Key Managerial Personnel (KMP) and other employees;
- (2) to formulate criteria for evaluation of Directors including Independent Directors and the Board;
- (3) to devise a policy on Board diversity;



48th Annual Report 2020-21

- (4) to identify persons who are qualified to become Directors and who may be appointed in Senior Management in accordance with the criteria laid down and to recommend to the Board, their appointment and removal.
- (5) to extend or continue the term of appointment of Independent Director, on the basis of the report of performance evaluation of Independent Directors.
- (6) recommend to the board, all remuneration, in whatever form, payable to senior management.

Accordingly, to enable the Committee to execute its role and responsibilities, the Committee had formulated "Nomination & Remuneration-cum-Board Diversity Policy" and the said Policy was approved by the Board. The said policy was further amended on 26.05.2016 and on 21.07.2021 to align with the provisions of the Listing Regulations and the same is available on Company's Website at weblink:

https://gacl.com/upload_files/7e74a_nrbd_policy.pdf

(ii) COMPOSITION

As at 31.03.2021, there were four (4) Members in this Committee viz. Shri Rajiv Lochan Jain as the Chairman of the Committee; Shri M K Das, IAS, Smt. Vasuben Trivedi and Shri S.B. Dangayach.

(iii) MEETINGS AND ATTENDANCE

During the Financial Year 2020-21, three (3) Meetings of the Committee were held i.e. on 17.06.2020, 11.08.2020 and 08.12.2020.

The number of Meetings attended by Directors are as under:

Name	No. of Meetings attended
Shri Rajiv Lochan Jain, Chairman (from 11.07.2019)*	3
Shri M K Das, IAS	Nil
Smt. Vasuben Trivedi (from 11.07.2019)	3
Shri S. B. Dangayach (from 09.08.2019)	3

^{*} Shri Rajiv Lochan Jain is member of the nomination-cum-Remaneration committee w.e.f. 06.01.2016 and has been designated as Chairman w.e.f. 11.07.2019.

(iv) BOARD EVALUATION

The Nomination & Remuneration-cum-Board Diversity Policy lays down criteria for performance evaluation of the Directors. The relevant extract of the Nomination & Remuneration-cum-Board Diversity Policy is reproduced below:

Criteria for Performance Evaluation

Following are the criteria for evaluation of performance of Directors and the Board:

(A) Executive Directors

The Executive Directors shall be evaluated on the basis of targets / criteria given to Executive Directors by the Board from time to time.

(B) Non-Executive Directors including Independent Directors

The Non-Executive Directors including Independent Directors shall be evaluated on the basis of the following criteria, i.e. whether they:

- (a) act objectively and constructively while exercising their duties;
- (b) exercise their responsibilities in a bona fide manner in the interest of the Company;
- devote sufficient time and attention to their professional obligations for informed and balanced decision making;
- (d) do not abuse their position to the detriment of the Company or its Shareholders or for the purpose of gaining direct or indirect personal advantage or advantage for any associated person;



- (e) refrain from any action that would lead to loss of his/her independence;
- (f) inform the Board immediately when they lose their independence;
- (g) assist the Company in implementing the best Corporate Governance practices;
- (h) strive to attend all meetings of the Board of Directors and the Committees;
- (i) participate constructively and actively in the committees of the Board in which they are chairpersons or members:
- (j) strive to attend the general meetings of the Company;
- (k) keep themselves well informed about the Company and the external environment in which it operates;
- (I) do not unfairly obstruct the functioning of a proper Board or Committee of the Board:
- (m) moderate and arbitrate in the interest of the Company as a whole, in situations of conflict between management and member's interest;
- (n) abide by Company's Memorandum and Articles of Association, Company's policies and procedures including code of conduct, insider trading guidelines etc.

The Nomination-cum-Remuneration Committee adopted specific formats in form of checklists for performance evaluation of Executive & Non-Executive Directors, evaluation of Board and its various Committees and the Chairman. The said checklists were circulated to all the Board members for their feedbacks. The performance evaluation of the individual Director was done by all Directors excluding the Director being evaluated and performance evaluation of the Board and its Committees was done by all the members of Board.

(v) REMUNERATION POLICY

The extract from "Nomination & Remuneration-cum-Board Diversity Policy" is set out below:

The Nomination-cum-Remuneration Committee will recommend the remuneration to be paid to the Managing Director, Whole-time Director, Key Managerial Personnel (KMP) and Senior Management Personnel to the Board for their approval.

The Committee shall ensure that:

- (a) the level and composition of remuneration so determined shall be reasonable and sufficient to attract, retain and motivate Directors, Key Managerial Personnel and Senior Management of the quality required to run the Company successfully;
- (b) the relationship of remuneration to performance is clear and meets appropriate performance benchmarks;
- (c) Remuneration to Directors, KMPs and Senior Management Personnel involves a balance between fixed and incentive pay reflecting short and long-term performance objectives appropriate to the working of the Company and its goals.

Weblink of Nomination-cum-Remuneration & Board Diversity Policy:

https://www.gacl.com/upload_files/7e74a_nrbd_policy.pdf

(vi) DETAILS OF REMUNERATION PAID TO DIRECTORS

EXECUTIVE DIRECTOR

Pursuant to the Articles of Association of the Company, the Managing Director is nominated and appointed by the Government of Gujarat. He is being paid remuneration as per the terms and conditions prescribed by the Government and approval accorded by the Members of the Company.

The Government of Gujarat (GoG) in exercise of the powers vested in it under the Articles 11 and 14-A of the Articles of Association of the Company has vide its Order No. AIS/45.2020/505913/G dated 1st December 2020 ("GoG Order") communicated to the Company that Shri Milind Torawane, IAS (DIN No. 03632394), Secretary to Government, Finance Department (Economic Affairs), GoG would hold the additional charge of the post of Managing Director of the Company, until further Orders, vice Shri P K Gera, IAS (Retd.). Shri Milind Torawane, IAS assumed the charge of Managing Director of the Company w.e.f. 1st December, 2020, until further Orders, by GoG. Thus, he is nominated as Government Director on the Board of the Company with effect from 1st December, 2020.

In pursuance of the provisions of Section 203 of the Companies Act, 2013 ("the Act"), GoG Order and as recommended by the Nomination-cum-Remuneration Committee, the Board of Directors of the Company had in its Meeting held on 8th December, 2020 unanimously appointed Shri Milind Torawane, IAS as Managing Director of the Company with effect from 1st December, 2020, who is also the Managing Director of Gujarat State Investment Limited. As Shri Milind Torawane, IAS is holding the additional charge of Managing Director and drawing remuneration from GoG, presently, no remuneration is paid to him by the Company as Managing Director of the Company. The Company has received Order No. AIS-45-2021-494781-G dated 7th July 2021 of General Administration Department, Government of Gujarat, Gandhinagar, sanctioning Special Pay/Charge Allowance payable at 5% of Basic Pay as per Sixth Pay Commission to Shri Milind Torawane, IAS as Managing Director of the Company for the period from 01.12.2020 to 30.06.2021. Such payment of Special Pay/Charge Allowance will be subject to the ceiling not exceeding the limit specified in Schedule V of the Act.

The remuneration payable to the Managing Director is decided by the Government of Gujarat. Such remuneration is fixed as per the Government's Rules and is not linked with the performance criteria of the Company.

NON-EXECUTIVE DIRECTORS

CRITERIA FOR PAYMENT TO NON-EXECUTIVE DIRECTORS

The Company paid Rs. 10,000/- per meeting to the Non-Executive Directors as Sitting Fees for attending Meetings of the Board of Directors or Committees thereof. During the year under review, as recommended by Nomination-cum-Remuneration Committee of Directors, the Board of Directors at its Meeting held on 10.11.2020 approved to increase the amount of sitting fees payable to Non-Executive Directors of the Company to Rs.17,500/- per Meeting for attending Meetings of the Board of Directors or Committees thereof.

The Company paid Rs. 2,500/- per day of Meeting towards reimbursement of incidental / out-of-pocket expenses to the Non-Executive Directors for attending Meetings of the Board of Directors or Committees thereof. During the year under review, as recommended by Nomination-cum-Remuneration Committee of Directors, the Board of Directors at its Meeting held on 10.11.2020 approved to increase the amount for reimbursement of incidental / out-of-pocket expenses payable to Non-Executive Directors of the Company to Rs.4,000/- per day of Meeting for attending Meetings of the Board of Directors or Committees thereof.

Details of Sitting Fees paid to Directors during the Financial Year 2020-21 are as under:

Name	Relationship Business		Sitting Fees Paid		
	with other Directors	relationship with the Company, if any	For Board Meetings (Rs.)	For Committee Meetings (Rs.)	Total (Rs.)
Shri Anil Mukim, IAS	No	No	72,500/-	27,500/-	*1,00,000/-
Shri Pankaj Joshi, IAS	No	No	55,000/-	75,000/-	*1,30,000/-
Shri M K Das, IAS	No	No	27,500/-	10,000/-	*37,500/-
Shri Tapan Ray, IAS (Retd.) (from 30.12.2020)	No	No	17,500/-	Nil	**17,500/-
Shri Rajiv Lochan Jain	No	No	82,500/-	2,27,500/-	**3,10,000/-
Smt. Vasuben Trivedi	No	No	82,500/-	1,97,500/-	**2,80,000/-
Shri S B Dangayach	No	No	82,500/-	2,07,500/-	**2,90,000/-
Shri Rohitbhai J Patel	No	No	30,000/-	60,000/-	**90,000/-
(Upto 10.11.2020)					
Total			4,50,000/-	8,05,000/-	12,55,000/-

^{*} Sitting Fees deposited in Government Treasury.

^{**} The sitting fees shown above are gross payment. Out of which, TDS @ 10% were deducted.



None of the Non-Executive Directors has any other pecuniary relationship or transactions with the Company during Financial Year 2020-21.

SERVICE CONTRACTS, SEVERANCE FEE AND NOTICE PERIOD

The appointment of the Executive Director and Non-Executive Non-Independent Directors (Government Directors) is governed by the Articles of Association of the Company, resolutions passed by the Board and the Shareholders of the Company, which cover the terms and conditions of such appointments. No separate Service Contract inter-alia containing details of notice period and severance fees is entered into by the Company with these Executive and Non-Executive Non-Independent Directors.

There is no provision for payment of severance fee governing the appointment of Executive Director. The statutory provisions will, however, apply.

The Company did not have any Stock Option Scheme as on 31.03.2021.

(C) STAKEHOLDERS' RELATIONSHIP - CUM - INVESTORS' GRIEVANCE COMMITTEE:

Pursuant to the provisions of Section 178 of the Companies Act, 2013 and Regulation 20 of the Listing Regulations, the Board has renamed the "Shares / Debentures Transfers and Investors' Grievance Committee" as the "Stakeholders' Relationship-cum-Investors' Grievance Committee."

(i) BROAD TERMS OF REFERENCE

The Committee considers and approves all securities related transactions, issue of certificates and also looks into the shareholding pattern, redressal of the Investors' complaints / grievances, reviews the redressal mechanism and recommends measures to improve the level of Investor related services.

The Board has designated Shri S S Bhatt, Company Secretary & Chief General Manager (Legal & CC) as the Compliance Officer and his contact details are:

Gujarat Alkalies and Chemicals Ltd.

P.O.: Ranoli: 391 350, Dist.: Vadodara

e-mail: investor_relations@gacl.co.in; cosec@gacl.co.in

(ii) COMPOSITION

As at 31.03.2021, the Committee comprised of four (4) Members viz. Shri Rajiv Lochan Jain as the Chairman of the Committee; Shri M K Das, IAS, Shri Tapan Ray, IAS (Retd.) and Shri Milind Torawane, IAS.

(iii) MEETINGS AND ATTENDANCE

During the Financial Year 2020-21, four (4) Meetings of the Committee were held, i.e. on 17.06.2020, 11.08.2020, 09.11.2020 and 08.02.2021.

The number of Meetings attended by Directors are as under:

Name	No. of Meetings attended
Shri Rajiv Lochan Jain, Chairman	4
Shri M K Das, IAS	Nil
Shri Rohitbhai J Patel (upto 10.11.2020)	2
Shri P K Gera, IAS (Retd.) (upto 30.11.2020)	3
Shri Milind Torawane, IAS (from 01.12.2020)	1

(iv) Details of Shareholders' Complaints received and resolved or pending during the Financial Year 2020-21:

Nature of complaints	Received	Satisfactorily Resolved
Non receipt of Share Certificates / Demat	5	5
Letters/Complaints from SEBI / Stock Exchanges	4	4
Non receipt of Dividend	27	27
Non receipt of Annual Reports	2	2
Others		
Total	38	38

Number of pending share transfer as on 31.03.2021 - Nil.

(D) CORPORATE SOCIAL RESPONSIBILITY (CSR) COMMITTEE:

Pursuant to the provisions of Section 135 read with Schedule VII of the Companies Act, 2013 and Companies (Corporate Social Responsibility Policy) Rules, 2014, the Board has constituted Corporate Social Responsibility (CSR) Committee.

(i) BROAD TERMS OF REFERENCE

The role of CSR Committee mainly covers:

- (1) to formulate and recommend to the Board a CSR Policy indicating activities proposed to be carried out;
- (2) to recommend the amount of expenditure to be incurred for CSR activities; and
- (3) to monitor periodically, the CSR Policy and its implementation.

(ii) COMPOSITION

As at 31.03.2021, the Committee comprised of six (6) Members viz. Shri Anil Mukim, IAS as the Chairman of the Committee, Shri Pankaj Joshi, IAS, Shri M K Das, IAS, Smt. Vasuben Trivedi, Shri S.B Dangayach and Shri Milind Torawane, IAS.

(iii) MEETINGS AND ATTENDANCE

During the Financial Year 2020-21, three (3) Meetings of the Committee were held, i.e. on 18.06.2020, 11.08.2020 and 09.02.2021.

The number of Meetings attended by Directors are as under:

Name	No. of Meetings attended
Shri Anil Mukim, IAS, Chairman	Nil
Shri Pankaj Joshi, IAS	Nil
Shri M K Das, IAS	Nil
Smt. Vasuben Trivedi	3
Shri S. B. Dangayach	3
Shri P K Gera, IAS (Retd.) (upto 30.11.2020)	2
Shri Milind Torawane, IAS (from 01.12.2020)	1

(E) PROJECT COMMITTEE:

(i) BROAD TERMS OF REFERENCE

The Committee meets as and when proposals for new projects, expansions and debottlenecking etc. are to be considered and to recommend the same to the Board for approval and reviews the progress of various projects on hand for timely implementation.

(ii) COMPOSITION

As at 31.03.2021, the Committee comprised of eight (8) Members viz. Shri Tapan Ray, IAS (Retd.) as the Chairman of the Committee (w.e.f. 09.02.2021), Shri Anil Mukim, IAS, Shri Pankaj Joshi, IAS, Shri M K Das, IAS, Shri Rajiv Lochan Jain, Smt. Vasuben Trivedi, Shri S. B. Dangayach, Shri Milind Torawane, IAS.



(iii) MEETINGS AND ATTENDANCE

During the Financial Year 2020-21, three (3) Meetings of the Committee were held, i.e. on 18.06.2020, 10.11.2020 and 09.02.2021.

The number of Meetings attended by Directors are as under:

Name	No. of Meetings attended
Shri Anil Mukim, IAS (as Chairman from 27.12.2019 up to	2*
09.02.2021)	
Shri Tapan Ray, IAS (Retd.) (as Chairman from 09.02.2021)	N.A*
Shri Pankaj Joshi, IAS	3
Shri M K Das, IAS	1
Shri Rajiv Lochan Jain	3
Smt. Vasuben Trivedi	3
Shri S.B. Dangayach	3
Shri Rohitbhai J Patel (upto 10.11.2020)	1
Shri P K Gera, IAS (Retd.) (upto 30.11.2020)	2
Shri Milind Torawane, IAS (from 01.12.2020)	1

^{*}Shri Tapan Ray, IAS (Retd.) was appointed as the Chairman of Project Committee w.e.f. 09.02.2021 and no meeting of Project Committee of Directors was held during 10.02.2021 to 31.03.2021. Shri Anil Mukim, IAS continues as Member of the Project Committee.

(F) SELECTION COMMITTEE:

The Board of Directors of the Company at its Meeting held on 29th September, 2016 reconstituted "Personnel-cum-Selection Committee" by forming two separate committees viz. (1) "Selection Committee" and (2) "Personnel Committee of Directors" for smooth functioning of interview process of Senior Management candidates/employees by the Company.

The Company Secretary acts as Secretary of Selection Committee.

(i) BROAD TERMS OF REFERENCE

The Selection Committee meets to conduct interviews for the promotions of Sr. Executives of the Company and selection of external candidates for the position of Sr. Executives of the Company i.e. for Dy. General Manager (DGM) & above, as and when required. The decision / recommendations of the Selection Committee are put up to the Personnel Committee / Board of Directors.

(ii) COMPOSITION

As at 31.03.2021, the Committee comprised of three (3) Members viz. One Independent Director (subject to availability) of the Board as per convenience indicated to the Managing Director, one outside expert as may be decided by the Managing Director and Shri Milind Torawane, IAS, Managing Director.

(iii) MEETINGS AND ATTENDANCE

During the Financial Year 2020-21, one (1) Meeting of the Committee was held on 10.08.2020.

The details of the Meeting attended by Directors / outside experts are as under:

Name	No. of Meetings attended	
Shri Rajiv Lochan Jain	1	
Outside expert(s)	1	
Shri P K Gera, IAS (Retd.) (upto 30.11.2020)	1	
Shri Milind Torawane, IAS (from 01.12.2020)	N.A*	

^{*} Since no selection committee meeting was held during 01.12.2020 to 31.03.2021.

(G) PERSONNEL COMMITTEE:

The Board of Directors of the Company at its Meeting held on 29th September, 2016 reconstituted "Personnel-cum-Selection Committee" by forming two separate committees viz. (1) "Selection Committee" and (2) "Personnel Committee of Directors" for smooth functioning of interview process by the Company.

The Company Secretary acts as Secretary of Personnel Committee.

(i) BROAD TERMS OF REFERENCE

The Personnel Committee meets as and when proposals and recommendations of the Selection Committee are to be considered for approval of appointments of external candidates and promotions of Sr. Executives of the Company. The Committee is delegated with all matters relating to Company's Personnel that has not been delegated to Managing Director of the Company. The Committee also reviews the delegated powers to Managing Director and make suitable modifications as deemed fit for smooth functioning of interview process of the Company. The Board members are informed about the decisions of the Personnel Committee by circulating the Minutes of the Meetings of Personnel Committee. The Committee also recommend to the Board for its approval Personnel and HR related policies / matters.

(ii) COMPOSITION

As at 31.03.2021, the Committee comprised of four (4) Members viz. Shri Rajiv Lochan Jain as the Chairman of the Committee, Smt. Vasuben Trivedi, Shri S.B. Dangayach and Shri Milind Torawane, IAS, Managing Director.

(iii) MEETINGS AND ATTENDANCE

During the Financial Year 2020-21, two (2) Meetings of the Committee were held, i.e. on 17.06.2020 and 08.02.2021.

The number of Meetings attended by Directors are as under:

Name	No. of Meetings attended	
Shri Rajiv Lochan Jain, Chairman	2	
Smt. Vasuben Trivedi	2	
Shri S.B. Dangayach	2	
Shri P K Gera, IAS (Retd.) (up to 30.11.2020)	1	
Shri Milind Torawane, IAS (from 01.12.2020)	1	

(H) RISK MANAGEMENT-CUM-SAFETY COMMITTEE:

In the Financial Year 2014-15, the Company had constituted Internal Risk Management Committee comprising of Senior Executives of the Company who are heading respective departments viz., Finance, Manufacturing, Marketing, Purchase, Project, Safety, Information Technology, HR, Secretarial and Legal functions. The Managing Director is the Chairman of the Internal Risk Management Committee. The Internal Risk Management Committee reports to the Managing Director and the risks identified by the said Committee along with proposed mitigation actions are discussed periodically on quarterly basis with the Managing Director. Out of the various risks identified by the Internal Risk Management Committee, the Audit Committee has identified certain critical risks, which are reviewed by the Risk Management-Cum-Safety Committee, the Audit Committee and by the Board of Directors periodically. A Report on the steps taken to mitigate those critical risks is also submitted to the Risk Management-Cum-Safety Committee, Audit Committee and the Board of Directors.

The Board of Directors of the Company at its Meeting held on 11.02.2016 had constituted Risk Management Committee of Directors. The Board at its Meeting held on 10.11.2016 has renamed "Risk Management Committee" as "Risk Management-cum-Safety Committee" as recommended by the Audit Committee.

Pursuant to provisions of Regulations 17 & 21 of Listing Regulations and Sections 134 & 177 of the Companies Act, 2013 ("the Act") and other applicable provisions, if any, of the Listing Regulations and the Act, the Board of Directors of the Company at its meeting held on 2nd November, 2018 has framed and approved "Risk Management Policy" of the Company.

(i) BROAD TERMS OF REFERENCE

The scope of the Committee includes to review and monitor the various risks and safety hazards concerning the Company and its mitigation plan and such other functions as required under the regulations or other applicable laws, as amended from time to time.



(ii) COMPOSITION

As at 31.03.2021, the Committee comprised of three (3) Members viz. Shri Rajiv Lochan Jain, Chairman, Shri S.B. Dangayach and Shri Milind Torawane, IAS, Managing Director.

Shri Rajiv Lochan Jain has been appointed as the Chairman of the Committee w.e.f. 28.09.2018.

The Company Secretary acts as Secretary of Risk Management-Cum-Safety Committee.

(iii) MEETINGS AND ATTENDANCE

During the Financial Year 2020-21, one (1) Meeting of the Committee was held on 17.06.2020.

The number of Meetings attended by Directors are as under:

Name	No. of Meetings attended	
Shri Rajiv Lochan Jain, Chairman	1	
Shri S.B. Dangayach (from 09.08.2019)	1	
Shri P K Gera, IAS (Retd.) (upto 30.11.2020)	1	
Shri Milind Torawane, IAS (from 01.12.2020)	N.A*	

^{*} Since no Risk Management-cum-safety Committee meeting was held during 01.12.2020 to 31.03.2021.

4. GENERAL BODY MEETINGS:

The details as to the timings, date and venue of the last three Annual General Meetings (AGM) of the Company held are as under:

Financial Year	2019-20	2018-19	2017-18	
AGM No.	47 th AGM	46 th AGM	45 th AGM	
Date	25.09.2020	27.09.2019	28.09.2018	
Time	at 11:30 a.m.	at 11:00 a.m.	at 11:30 a.m.	
Venue	Meeting conducted through Video-Conference/Other Audio Visual Means pursuant to MCA Circular	391 346, Dist. : Vadodara.		
Special Resolutions passed	In 45 th AGM, there was no Special Resolution passed by the Shareholders. In 46 th AGM, Special Resolution was not passed by the Shareholders. In 47 th AGM, Special Resolution was passed by the Shareholders.			

POSTAL BALLOT

During the Financial Year 2020-21, the Company has not passed any Resolution by Postal Ballot. At the forthcoming AGM, there is no item on agenda requiring approval of shareholders by Postal Ballot.

5. DEMAT SUSPENSE ACCOUNT / UNCLAIMED SUSPENSE ACCOUNT:

SEBI vide Circular No.: CIR/CFD/DIL/10/2010 dated 16.12.2010 has amended Clause 5A of the Listing Agreement to provide that Shares held physically which may have remained unclaimed by Shareholders due to insufficient / incorrect information or for any other reason should be transferred in demat mode to one folio in the name of "Unclaimed Suspense Account" with one of the Depository Participants. Accordingly, as approved by the Board at its Meeting held on 05.08.2013, the Company has opened "GACL – Unclaimed Shares Suspense Account" with Stock Holding Corporation of India Ltd., Vadodara (SHCIL) and transferred therein 8,021 unclaimed Shares of Rs.10/- each representing 262 Shareholders.

Pursuant to the provisions of Section 124 of the Companies Act, 2013 and Rule 6 of the Investor Education and Protection Fund Authority (Accounting, Audit, Transfer and Refund) Rules, 2016, as amended, the Company had transferred 17,920 Equity Shares of 295 Shareholders of the Company, in respect of which Dividend has remained unclaimed or unpaid for a period of seven consecutive years or more through Corporate Actions to the demat Account of IEPF Authority with Central Depository Services (India) Ltd. and the Corporate Actions were completed on 10.11.2020.

The balance of Unclaimed Shares lying in the said Suspense Account with SHCIL (in demat mode) as on 31.03.2021 is as under:

Particulars	Shareholders (Nos.)	Outstanding Shares (Nos.)
At the beginning of the year (01.04.2020)	29	1,145
Shares transferred to IEPF Authority in respect of which dividend is not claimed for seven consecutive years	5	50
No. of Shareholders who claimed shares during the year		
No. of Shareholders to whom Share Certificates are dispatched		
No. of Shareholders and unclaimed Shares at the end of the year (31.03.2021)	24	1095

The voting rights on the said 1,095 Shares shall remain frozen till the rightful owner of such shares claims the shares.

The Company endeavors to trace the current address of the shareholders (whose share certificates are unclaimed) through their neighbors at registered address and by reference to telephone directory. The share certificates are released on receipt of their claim along with KYC documents like copy of PAN Card and residence proof etc.

6. QUARTERLY COMPLIANCE REPORT:

The Company has submitted Corporate Governance Compliance Report in the prescribed format for each quarter during the Financial Year 2020-21 to BSE Limited and National Stock Exchange of India Limited, where the Company's Securities are listed, within fifteen (15) days from the close of respective quarters.

7. FINANCIAL RESULTS - 2020-21:

[Rs. in Lakhs]

PARTICULARS		Total F. Y.			
	I	II	III	IV	2020-21
Total Income	48,260	66,639	66,764	68,030	2,49,693
Total Expenses	(39,116)	(53,364)	(57,159)	(57,492)	(2,07,131)
Profit Before Interest, Depreciation and Tax	9,144	13,275	9,605	10,538	42,562
Interest	(311)	(177)	(190)	(868)	(1,546)
Depreciation	(4,232)	(4,318)	(4,465)	(4,421)	(17,436)
Profit Before Tax	4,601	8,780	4,950	5,249	23,580
Less :- Provision For Tax	(1,401)	(2,144)	(1,597)	(1,753)	(6,895)
Profit After Tax	3,200	6,636	3,353	3,496	16,685
Other Comprehensive Income	22,973	(2,278)	15,102	31,401	67,198
Total Comprehensive Income	26,173	4,358	18,455	34,897	83,883
Earning Per Share (Not Annualized for Quarters)	4.36	9.03	4.57	4.76	22.72

8. DISCLOSURE OF ACCOUNTING TREATMENT:

The Company has followed the applicable mandatory Accounting Standards prescribed under the Companies Act, 2013 in the preparation of its Annual Financial Statements.

9. INSIDER TRADING:

Pursuant to the requirements of the SEBI (Prohibition of Insider Trading) Regulations, 2015 ("PIT Regulations"), the Board of Directors at its Meeting held on 26th May, 2015 had adopted the Code of Conduct to Regulate, Monitor and Report Trading by Insiders and Code of Practices and Procedures for Fair Disclosure of Unpublished Price Sensitive Information.



SEBI has vide it's various Notifications further amended the PIT Regulations. As per the amended provisions of the PIT Regulations, the Board of Directors amended the Policies viz., 1. Code of Conduct to Regulate, Monitor and Report Trading by Insiders and 2. the Code of Practices and Procedures of Fair Disclosure of Unpublished Price Sensitive Information (UPSI). The Board also formulated Whistle Blower Policy in case of leak or suspected leak of UPSI and Policy for determination of legitimate purposes which are part of 1 and 2 Policies referred above. The said Policies are available on the Website of the Company at Weblink:

https://gacl.com/upload_files/92091_Code%20of%20Conduct%20-%20Website.pdf_and https://gacl.com/upload files/9acb0 corporate disclosure.pdf

The Closure of Trading Window starts immediately on close of the quarter till 48 hours (Forty Eight Hours) after the declaration of financial results.

The Company had communicated Do's and Don'ts for prohibition of Insider Trading to all the designated persons for creating awareness on the PIT Regulations so that designated persons can comply with various requirements before doing trading in the securities of the Company. The same is also placed on Intranet (an e-portal of employees of the Company) under Notice Board section.

During the period from 26.04.2021 to 30.04.2021 & on 13.05.2021, the Company has organized awareness cum training programmes through various Webinars on Prohibition of Insider Trading for all the designated employees to comply with various requirements before doing trading in the securities of the Company.

The said webinars were attended by 95 Designated Employees of the Company out of the total Designated Employees i.e. 215.

The Company Secretary & Chief General Manager (Legal & CC) is designated as the Compliance Officer for this purpose.

10. DISCLOSURE OF MATERIAL TRANSACTIONS TO THE BOARD BY SENIOR MANAGEMENT:

The senior management personnel give disclosure on annual basis to the Board for all material financial and commercial transactions, where they have personal interest that may have a potential conflict with the interest of the Company at large. As per the disclosures received, no such transaction has taken place during the Financial Year 2020-21.

11. MEANS OF COMMUNICATION:

Financial Results of the Company are published in the following newspapers:

Period	Date of approval by the Board	Date of Publication	Newspapers
Standalone & Consolidated Unaudited Financial Results for 1st Quarter ended on 30.06.2020.	11.08.2020	12.08.2020	Business Standard (English) – All India Editions Loksatta (Gujarati), Vadodara
Standalone & Consolidated Unaudited Financial Results for 2 nd Quarter ended on 30.09.2020.	10.11.2020	11.11.2020	Financial Express (English) – All India Editions Financial Express (Gujarati) – All Gujarat Editions
Standalone & Consolidated Unaudited Financial Results for 3 rd Quarter ended on 31.12.2020.	09.02.2021	10.02.2021	Business Standard (English) – All India Editions Loksatta (Gujarati), Vadodara
Standalone & Consolidated Audited Financial Results for 4 th Quarter and for the financial year ended on 31.03.2021.	18.05.2021	19.05.2021	Financial Express (English) – All India Editions Financial Express (Gujarati) – All Gujarat Editions

Shareholders' Information is available on the Company's website (http://www.gacl.com) under "Investors" Section. Annual Report, latest Shareholding Pattern, Quarterly, Half Yearly and Annual Financial Results are available under the said section. Full Annual Report is sent to each shareholder at his / her e-mail ID.

Official news releases, media releases and other updates are sent to the Stock Exchanges. The Conference Call Transcript with analysts / Presentation to Investors / Analysts are available on the website of the Company.

12. OTHER DISCLOSURES:

12.1 Disclosure on materially significant related party transactions i.e. transactions of the Company of material nature, with its Promoters, the Directors or the management, their subsidiaries or relatives etc. that may have potential conflict with the interest of the Company at large.

The Company does not have any materially significant related party transaction, which may have potential conflict with the interest of the Company at large. Transactions with related parties are disclosed in Note No. 37 of Notes to Accounts.

As per Notification no. SEBI/LAD-NRO/GN/2018/10 dated 9th May, 2018 and as per SEBI (Listing Obligations and Disclosure Requirements) (Amendment) Regulations, 2018, the Board of Directors of the Company at its Meeting held on 31st January, 2019 has amended "Related Party Transactions Policy" which was further amended to align with Listing Regulations which was noted by the Board at its Meeting held on 10.08.2021 and the same is available on the Company's Website at Weblink:

https://gacl.com/upload_files/AMENDED_RELATED_PARTY_TRANSACTION_POLICY.pdf

12.2 Details of non-compliance by the Company, penalties and strictures imposed on the Company by Stock Exchange or SEBI or any statutory authority, on any matter related to capital markets, during the last three years.

The Company has complied with the requirements of regulatory authorities on capital markets and no penalties / strictures have been imposed against it during the last three years.

12.3 Details of Policy for determining material subsidiaries.

Effective from 1st April 2020, GACL-NALCO Alkalies & Chemicals Pvt. Ltd., has become "Material Subsidiary" of the Company as per criteria laid down under Regulation 16 (1) (c) read with Regulation 46 (2) (h) of the SEBI (Listing Obligations and Disclosure Requirements) Regulations, 2015 relating to "material subsidiary". As per Notification no. SEBI/LAD-NRO/GN/2018/10 dated 9th May, 2018 and as per SEBI (Listing Obligations and Disclosure Requirements) (Amendment) Regulations, 2018, the Board of Directors of the Company at its Meeting held on 31st January, 2019 has formulated Policy on Material Subsidiary, which was further amended to align with the Listing Regulations on 01.07.2021. The same is available on the Company's Website at Weblink: https://gacl.com/upload files/25c45 policy on material subsidiaries.pdf

12.4 Whistle Blower Policy and affirmation that no personnel were denied access to the Audit Committee.

The Company has formulated a Vigil Mechanism-cum-Whistle Blower Policy ("Policy") as per the requirements of Section 177 of the Companies Act, 2013 and Regulation 22 of the Listing Regulations. The Policy is applicable to all the Directors and employees of the Company.

As per the said Policy, protected disclosures can be made by whistle blower to the Chairman of the Audit Committee. No personnel has been denied access to the Audit Committee and that the Company has provided protection to whistle blower from adverse personnel action.

- 12.5 Disclosure on Sexual Harassment of Women at Workplace (Prevention, Prohibition and Redressal) Act, 2013:
 - a. No. of Complaints filed during the F. Y. 2020-21. NIL
 - b. No. of Complaints resolved during F. Y. 2020-21.- NIL
 - c. No. of Complaints pending at the end of F. Y. 2020-21 NIL
- 12.6 Details of utilization of fund raised through Preferential Allotment or Qualified Institutional Placement as specified u/s 32(SA) NIL
- 12.7 None of the Directors of the Company have been debarred or disqualified from being appointed or continuing as Director by SEBI / MCA / Statutory Authorities and the same has been confirmed by Shri Niraj Trivedi, Practicing Company Secretary in his Certificate which is attached to this Report.
- 12.8 Total fees paid by the Company to M/s. K.C. Mehta & Co., Statutory Auditors of the Company is disclosed in Note No. 38 of Notes to Accounts. As on 31.03.2021, M/s. K.C. Mehta & Co., Statutory Auditors of the



Company are not the Statutory Auditors of the Subsidiary Company i.e. GACL-NALCO Alkalies & Chemicals Private Limited.

12.9 The Company has complied with all the mandatory requirements of the SEBI (Listing Obligations and Disclosure Requirements) Regulations, 2015 and all the amendments from time to time.

13. GENERAL INFORMATION FOR MEMBERS:

Detailed information in this regard is provided hereafter in the 'General Information for Members' section which forms part of this Report.

14. MANAGING DIRECTOR AND CFO CERTIFICATION:

Managing Director and Chief Financial Officer (CFO) have issued necessary certificate as per Regulations 17 (8) of the SEBI (Listing Obligations and Disclosure Requirements) Regulations, 2015 as specified in Part 'B' in Schedule II and the same is annexed and forms part of this Report.

B. DISCRETIONARY REQUIREMENTS

The status of discretionary requirements adopted by the Company is as under:

(1) CHAIRMAN OF THE BOARD:


The Chairman of the Board is a Non-Executive Chairman. The Company does not bear expenses towards maintenance of Chairman's Office.

(2) UNMODIFIED OPINION:

The Company has complied with the requirements for the Financial Statements for F.Y. 2020-21. The Statutory Auditors have given unmodified opinion on the adequacy and operating effectiveness of internal financial controls over financial reporting.

(3) SEPARATE POST OF CHAIRPERSON AND CEO:

The Company has separate persons for the posts of Chairperson and Chief Executive Officer / Managing Director.



ANNEXURE 'I'

Declaration by Managing Director regarding compliance of 'Code of Conduct' by Directors and Senior Management Personnel of the Company

The Board has adopted 'Code of Conduct' for Directors and Senior Management Personnel of the Company as per Regulations 17 (5) (a) of SEBI (Listing Obligations and Disclosure Requirements) Regulations, 2015.

Pursuant to Regulation 26 (3) of SEBI (Listing Obligations and Disclosure Requirements) Regulations, 2015, the Directors and Senior Management Personnel have affirmed compliance with the said Code of Conduct of the Company for the Financial Year 2020-21.

For GUJARAT ALKALIES AND CHEMICALS LIMITED

Sd/-

Place : Surat Milind Torawane, IAS

Date : 23rd April, 2021 Managing Director

GENERAL INFORMATION FOR MEMBERS

1. Financial Year of the Company : 1st April, 2020 to 31st March, 2021

2. Day, Date and Time of 48th AGM : Thursday, the 23rd September, 2021 at 11:00 A.M

3. Venue of AGM : Through Video Conference/Other Audio Visual Means as set out in

the Notice convening the Annual General Meeting.

Dates of Book Closure : From Friday, 17th September 2021 to Thursday, 23rd September, 2021

(Both days inclusive).

5. Dividend payment date : On or after Monday, 27th September 2021

6. Listing on Stock Exchanges : BSE Ltd. National Stock Exchange of India Ltd.

Phiroze Jeejeebhoy Towers "Exchange Plaza"

Dalal Street, Fort, Bandra-Kurla Complex, Bandra (East) Mumbai : 400 001. Mumbai : 400 051.

(Scrip Code: 530001) (Scrip Symbol: GUJALKALI)

(Scrip ID : GUJALKALI)

7. Annual Listing Fees : The Company has paid Annual Listing Fees for the Financial Years

2020-21 and 2021-22 to BSE Ltd. and National Stock Exchange of

India Ltd.

8. Company's ISIN No. with NSDL & CDSL: INE86A01019

9. No. of Employees : 1553

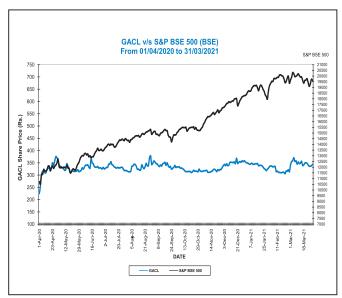
10. Stock Market Data : Monthly high and low market price and the volume of shares traded

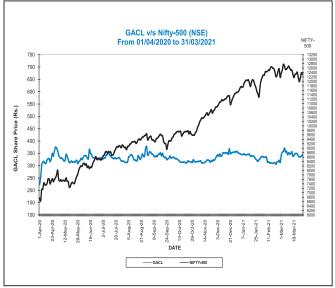
at the BSE Ltd. and National Stock Exchange of India Ltd. are as

follows:



Month		BSE Ltd.		National S	Stock Exchang	e of India Ltd.
	High (Rs.)	Low (Rs.)	Volume (No.of Shares)	High (Rs.)	Low (Rs.)	Volume (No.of Shares)
April, 2020	392.00	217.35	365179	389.60	215.60	4149991
May, 2020	360.00	305.10	140515	359.75	302.15	1649261
June, 2020	382.15	310.70	329455	382.00	310.00	3237803
July, 2020	359.95	313.00	151033	360.00	312.50	1587744
August, 2020	387.65	312.25	732005	387.25	312.05	9685811
September, 2020	363.00	320.00	234049	364.45	322.75	2613699
October, 2020	343.00	310.00	142460	344.00	310.00	1300775
November, 2020	329.50	310.00	150289	329.35	308.40	1662140
December, 2020	378.50	324.80	479760	379.00	323.00	5751004
January, 2021	357.75	316.65	278874	358.40	317.00	2935241
February, 2021	344.35	304.35	273059	344.00	304.65	2961971
March, 2021	375.00	314.05	508410	375.60	314.05	5289312
Total			37,85,088			42,82,4752
Average 2020-21	364.40	304.85		364.45	304.35	
Average 2019-20	476.82	388.49		476.17	389.15	





11. REGISTRAR & SHARE TRANSFER AGENT:

Link Intime India Pvt. Ltd., Vadodara is the Registrar & Share Transfer Agent (R & T Agent) of the Company. The contact details of R & T Agent are given as under :

LINK INTIME INDIA PRIVATE LIMITED (UNIT: GACL)

B-102 & 103, Shangrila Complex, First Floor, Opp. HDFC Bank, Near Radhakrishna Char Rasta, Akota,

Vadodara: 390 020 (GUJARAT) Phone : (0265) - 2356573, E-mail : vadodara@linkintime.co.in

Website: https://www.linkintime.co.in

Shareholders holding shares in Physical mode should communicate to the said R&T Agent of the Company at the above address, for Transmission, Transposition, Deletion of Name, Consolidation, Sub-division, Issue of Duplicate Share Certificates, Nomination, Change of Address & Bank details etc.

12. Share Transfer System:

As per SEBI (Listing Obligations and Disclosure Requirements) (Fourth Amendment) Regulations, 2018 and SEBI circular no. PR No.: 51/2018 dated 3rd December, 2018 transfer of shares in physical mode were allowed up to 31.03.2019 and w.e.f. 01.04.2019, transfer of shares of Listed Company can only be effected in the dematerialized form.

Hence, the R & T Agent of the Company has stopped accepting any fresh lodgement of transfer of shares in physical form. The Company had sent communication to the shareholders encouraging them to dematerialise their holding in the Company. Shareholders hold shares in physical form are advised to avail the facility of dematerialisation.

Requests for transmission or deletion of name or Change in name etc. in case of physical share certificates are processed by the R & T Agent of the Company and are approved by the approving authority as per the powers delegated by the Stakeholders' Relationship-cum-Investors' Grievance Committee of Directors of the Company. The service requests of such nature are generally processed within a period of fifteen (15) days from the date of receipt of the relevant documents by the R & T Agent of the Company.

During the Financial Year 2020-21, no equity shares were transferred (lodged prior to deadline i.e. 01.04.2019 and returned due to deficiency in the document and re-lodged after deadline). 41,635 equity shares were dematerialized (including 16,610 physical shares transferred to IEPF through Corporate Action). No equity shares were rematerialized.

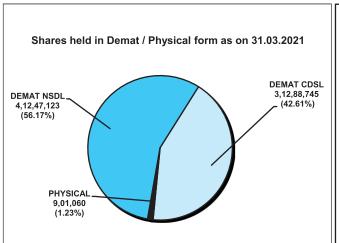
13. (A) Distribution of Shareholding as on 31st March, 2021.

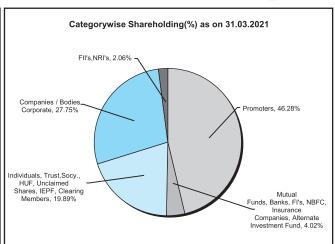
No. of Equity Shares held	No. of Shares	% of Shareholding	No. of Shareholders	% of Shareholders
Upto 500	5680459	7.74	61833	92.80
501 to 1,000	2126052	2.90	2835	4.25
1,001 to 2,000	1688856	2.30	1175	1.76
2,001 to 3,000	824166	1.12	325	0.49
3,001 to 4,000	472771	0.64	133	0.20
4,001 to 5,000	415469	0.57	88	0.13
5,001 to 10,000	927556	1.26	127	0.19
10,001 to 50,000	1735500	2.36	83	0.12
50,001 to 1,00,000	725100	0.99	11	0.02
1,00,001 and above	58840999	80.12	23	0.03
TOTAL as on 31.03.2021	7,34,36,928	100.00	66,633	100.00
TOTAL as on 31.03.2020	7,34,369,28	100.00	59,861	100.00

(B) Summary of Shareholders & Shares held in Physical and Demat mode as on 31st March, 2021:

PARTICULARS	PHYSICAL	DEN	DEMAT		
PARTICULARS	PHYSICAL	NSDL	CDSL	TOTAL	
Total Shareholders (No.)	8,725	31,406	26,502	66,633	
Percentage (%)	13.09	47.13	39.77	100	
Total Shares (No.)	90,1060	4,12,47,123	3,12,88,745	7,34,36,928	
Percentage (%)	1.23	56.17	42.61	100	








14. Category of Shareholders as on 31st March, 2021:

Category	Share- holders	Percentage (%)	Physical Holding	Electronic Holding	Total Shares	Percentage (%)
Promoters	7	0.01	0	3,39,86,310	3,39,86,310	46.28
Directors & their relatives	-	-	-	-	-	-
Mutual Funds, Banks, Fl's, NBFC	30	0.05	1068	16,19,552	16,20,620	2.21
Insurance Companies	2	0.00	50	12,88,158	12,88,208	1.75
Individuals	63,746	95.67	8,34,925	1,28,26,365	1,36,61,290	18.60
Companies / Bodies Corporate	382	0.57	3799	2,03,78,454	2,03,82,253	27.75
FII's, NRI's	1,050	1.58	2,490	15,07,782	15,10,272	2.06
Trusts	3	0.00	52,094	436	52,530	0.07
Unit Trust of India	-	-	-	-	-	-
Co-operative Societies	9	0.01	6,377	0	6,377	0.01
HUF	1,265	1.90	257	5,26,437	5,26,694	0.72
Unclaimed Shares	1	0.00	-	1,095	1,095	0.00
IEPF Authority	1	0.00	-	2,42,193	2,42,193	0.33
Clearing Members	136	0.20	-	1,16,086	1,16,086	0.16
Alternate Investment fund	1	0.00	-	43,000	43,000	0.06
Total	66,633	100.00	9,01,060	7,25,35,868	7,34,36,928	100.00

- 15. Outstanding Global Depository Receipts (GDR) of American Depository Receipts (ADR) or warrants or any convertible instruments, conversion date and likely impact on equity: NIL / NOT APPLICABLE.
- 16. Commodity Price Risk or Foreign Exchange Risk and Hedging Activities:

Risk Management Policy of the listed entity with respect to commodities including through hedging:

During the year ended March 31, 2021, the Company has not hedged the Foreign Currency. In order to mitigate the Forex Risk, the Company has opened Exchange Earners' Foreign Currency Account (EEFC) US Dollar account as per RBI Guidelines to deposit the export earnings in the said account and to utilize the same for making US Dollar repayments towards interest and principal amount of ECB Loans. This mitigates the risk of volatility of INR vis-à-vis USD. The Company strives to increase USD exports, so as to generate sufficient reserves of USD in this account to meet repayment obligations.



The Company has adequate risk assessment and minimization system in place including for commodities. The Company does not have material exposure of any commodity and accordingly, no hedging activities for the same are carried out. Therefore, there is no disclosure for offer in terms of SEBI circular no. SEBI/HO/CFD/CMD1/CIR/P/2018/0000000141 dated November 15, 2018.

Details of foreign currency transactions are disclosed in Note Nos. 2.6, 17, 36.5 & 41 to the Financial Statements.

17. CREDIT RATING:

The Company's financial discipline and prudence is reflected in the strong Credit Rating described by Rating Agency viz. M/s. CARE Ratings Limited (CARE) as per the following particulars:

Instrument	Rating Agency	Rating	Date of Rating
Long Term Bank Facilities	CARE Ratings Limited (CARE)	CARE AA+ (Double A Plus)	CARE Letter No. CARE/ARO/ RL/2020-21/1887 dated 30 th September, 2020
Short Term Bank Facilities	CARE Ratings Limited (CARE)	CARE A1+ (A One Plus)	CARE Letter No. CARE/ARO/ RL/2020-21/1887 dated 30 th September, 2020
Commercial Paper Issue aggregating to Rs.100 Crore	CARE Ratings Limited (CARE)	CARE A1+ (A One Plus)	CARE Letter No. CARE/ARO/ RL/2020-21/1889 dated 30 th September, 2020

During the year under review, CARE reaffirmed the above credit ratings and the same has been informed to the Stock Exchanges (BSE & NSE) vide letter dated 1st October, 2020 and also placed on the Company's Website at www.gacl.com.

18. List of shareholders holding more than 1% of the total Share Capital of the Company as on 31st March, 2021.

Sr. No.	Shareholder's Name	No. of Shares held	Percentage (%)
1.	LOK PRAKASHAN LTD	16215732	22.08
2.	GUJARAT STATE INVESTMENTS LIMITED	15329373	20.87
3.	GUJARAT INDUSTRIAL INVESTMENT CORPORATION LIMITED	7119028	9.69
4.	GUJARAT MINERAL DEVELOPMENT CORPORATION LTD	4145433	5.64
5.	GUJARAT INDUSTRIAL DEVELOPMENT CORPORATION	2897740	3.95
6.	GUJARAT MARITIME BOARD	2734719	3.72
7.	GUJARAT NARMADA VALLEY FERTILIZERS & CHEMICALS LTD.	1759996	2.40
8.	GUJARAT STATE FERTILIZERS & CHEMICALS LIMITED	1655040	2.25
9.	SHREYANS SHANTILAL SHAH	1360407	1.85
10.	ADITYA BIRLA SUN LIFE TRUSTEE PRIVATE LIMITED A/C ADITYA BIRLA SUN LIFE PURE VALUE FUND	1307140	1.78
11.	THE NEW INDIA ASSURANCE COMPANY LIMITED	1288158	1.75
12.	GUJARAT INDUSTRIES POWER COMPANY LTD.	1103360	1.50

PLANT LOCATIONS:

ADDRESS FOR CORSPONDENCE:

(1) VADODARA COMPLEX & COELHO COMPLEX P.O.: Ranoli : 391 350

> Dist.: Vadodara, GUJARAT (INDIA)

2) DAHEJ COMPLEX-1

Village: Dahej: 392 130 Taluka: Vagra, Dist.: Bharuch GUJARAT (INDIA) (3) DAHEJ COMPLEX-2

Plot No. DII/9, GIDC Dahej, PCPIR, Near GNFC-TDI Plant, Village: Rahiad, Taluka: Vagra, Dist. Bharuch,

Gujarat-392 130, India



CERTIFICATE OF NON-DISQUALIFICATION OF DIRECTORS

(Pursuant to Regulation 34(3) and Schedule V Para C clause (10)(i) of the SEBI (Listing Obligations and Disclosure Requirements) Regulations, 2015)

To,

The Members of

GUJARAT ALKALIES AND CHEMICALS LIMITED

(CIN: L24110GJ1973PLC002247)

PO Ranoli - 391 350 **DIST: VADODARA** Dear Sir / Madam.

I have examined the relevant registers, records, forms, returns and disclosures received from the Directors of GUJARAT ALKALIES AND CHEMICALS LIMITED having CIN - L24110GJ1973PLC002247, having registered office at P.O. Ranoli: 391 350, Dist.: Vadodara (hereinafter referred to as 'the Company'), produced before me by the Company for the purpose of issuing this Certificate, in accordance with Regulation 34(3) read with Schedule V Para-C Sub Clause 10(i) of the Securities Exchange Board of India (Listing Obligations and Disclosure Requirements) Regulations, 2015.

In my opinion and to the best of my information and according to the verifications (including Directors Identification Number (DIN) status at the portal www.mca.gov.in) as considered necessary and explanations furnished to me by the Company and its officers and considering the relaxation granted by the Ministry of Corporate Affairs and Securities and Exchange Board of India warranted due to spread of the Covid-19 pandemic. I hereby certify that none of the Directors on the Board of the Company as stated below for the Financial Year ending on 31st March, 2021 have been debarred or disgualified from being appointed or continuing as Directors of Companies by the Securities and Exchange Board of India (SEBI), Ministry of Corporate Affairs (MCA) or any such other Statutory Authority.

Sr. No.	Name of Director	DIN	Date of Appointment in Company
1.	Shri Anil Gopishankar Mukim	02842064	11.12.2019
2.	Shri Pankaj Harishchandra Joshi	01532892	27.12.2019
3.	Shri Manoj Kumar Das	06530792	03.08.2017
4.	Shri Rajiv Lochan Jain	00161022	06.01.2016
5.	Smt. Vasuben Narendra Trivedi	08181467	03.08.2018
6.	Shri Satyanarayan Banwarilal Dangayach	01572754	09.08.2019
7.	Shri Tapan Ray	00728682	30.12.2020
8.	Shri Milind Torawane	03632394	01.12.2020

Ensuring the eligibility for the appointment / continuity of every Director on the Board is the responsibility of the management of the Company. Our responsibility is to express an opinion on the basis of our verification. This certificate is neither an assurance as to the future viability of the Company nor of the efficiency or effectiveness with which the management has conducted the affairs of the Company.

> : Sd/-Signature

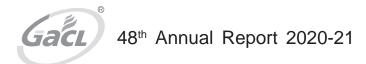
Name of PCS : NIRAJ TRIVEDI

FCS : 3844 C. P. No. : 3123

UDIN : F003844C000759819

Place: Vadodara

Date: 10th August, 2021



CERTIFICATE ON CORPORATE GOVERNANCE

(Pursuant to Regulation 34(3) and Schedule V Para E of the SEBI (Listing Obligations and Disclosure Requirements) Regulations, 2015)

To,

The Members of

GUJARAT ALKALIES AND CHEMICALS LIMITED

(CIN: L24110GJ1973PLC002247)

P.O.: RANOLI - 391350. Dist.: VADODARA

Dear Sir / Madam,

We have examined the compliance of the conditions of Corporate Governance by M/s. GUJARAT ALKALIES AND CHEMICALS LIMITED having CIN - L24110GJ1973PLC002247, having registered office at P.O. Ranoli : 391 350, Dist.: Vadodara (hereinafter referred to as 'the Company') for the Financial Year ended on March 31, 2021 as stipulated in Regulation 15(2) of Securities and Exchange Board of India (Listing Obligations and Disclosure Requirements) Regulations, 2015 collectively referred to as "SEBI Listing Regulations, 2015".

The compliance of conditions of Corporate Governance is the responsibility of the Company's Management. Our examination was limited to procedures and implementation thereof adopted by the Company for ensuring the compliance of the conditions of Corporate Governance.

It is neither an audit nor an expression of an opinion on the financial statements of the Company.

In our opinion and to the best of our information and according to the explanations given to us, we certify that the Company has complied with the conditions of Corporate Governance as stipulated in the above mentioned SEBI Listing Regulations, 2015.

We state that as per the records maintained, no investor complaint/grievances against the Company are pending for a period exceeding one month before Stakeholders' Relationship-cum-Investors' Grievance Committee.

We further state that such compliance is neither an assurance as to the future viability of the Company nor efficiency or effectiveness with which the Management has conducted the affairs of the Company.

Niraj Trivedi Company Secretary C P. No.: 3123 P.R. No.: 1014/2020

 Place : Vadodara
 P.R. No. : 1014/2020

 Date : 10th August, 2021
 UDIN : F003844C000759819

CERTIFICATION BY MANAGING DIRECTOR AND CFO TO THE BOARD OF DIRECTORS

- a) We have reviewed the Balance Sheet and Statement of Profit and Loss and Notes on Accounts as well as the Cash Flow Statement for the year ended on 31st March, 2021 and certify that to the best of our knowledge and belief:
 - i) these statements do not contain any materially untrue statement or omit any material fact nor contain statement that might be misleading;
 - ii) these statements together present a true and fair view of the Company's affairs and are in compliance with the existing Accounting standards, applicable laws and regulations.
- b) There are, to the best of our knowledge and belief, no transactions entered into by the Company during the year which are fraudulent, illegal or violative to the Company's code of conduct.
- c) We accept responsibility for establishing and maintaining internal controls for financial reporting and that we have evaluated the effectiveness of internal control systems of the Company pertaining to financial reporting and that we have disclosed to the auditors and the Audit Committee, deficiencies in the design or operation of which such internal controls, if any, of which we are aware, and the steps we have taken or proposed to take to rectify these deficiencies.
- d) We have indicated to the auditors and the Audit Committee:
 - i) significant changes in internal controls over financial reporting during the year;
 - ii) significant changes in the accounting policies during the year and that the same have been disclosed in the notes to the financial statements; and
 - iii) instances of significant fraud of which we have become aware and the involvement therein, if any, of the management or an employee having a significant role in the Company's internal control system over financial reporting.

Sd/-(MILIND TORAWANE, IAS) MANAGING DIRECTOR

(CA. VINAYAK KUDTARKAR)
GENERAL MANAGER (FINANCE) &
CHIEF FINANCIAL OFFICER

Place: Gandhinagar Date: 18th May, 2021



INDEPENDENT AUDITORS' REPORT

To The Members of **Guiarat Alkalies and Chemicals Limited**

Report on the Audit of the Standalone Financial **Statements**

Opinion

We have audited the accompanying standalone financial statements of Gujarat Alkalies and Chemicals Limited ("the Company"), which comprise the Balance Sheet as March 31, 2021, the Statement of Profit and Loss including Other Comprehensive income, the Statement of Changes in Equity and the Statement of Cash Flows for the year then ended, and notes to the standalone financial statements, including a summary of significant accounting policies and other explanatory information (hereinafter referred to as "the standalone financial statements").

In our opinion and to the best of our information and according to the explanations given to us, the aforesaid standalone financial statements give the information required by the Companies Act, 2013 ("the Act") in the manner so required and give a true and fair view in conformity with the Indian Accounting Standards specified under section 133 of the Act read with the Companies (Indian Accounting Standards) Rules, 2015, as amended, ("Ind AS") and other accounting principles generally accepted in India, of the state of affairs of the Company as at March 31. 2021, and total comprehensive income (comprising of profit and other comprehensive income), changes in equity and its cash flows for the year ended on that date.

Basis for Opinion

We conducted our audit of the standalone financial statements in accordance with the Standards on Auditing (SAs) specified under section 143(10) of the Act. Our responsibilities under those Standards are further described in the Auditors' Responsibilities for the Audit of the Standalone financial statements section of our report. We are independent of the Company in accordance with the Code of Ethics issued by the Institute of Chartered Accountants of India together with the ethical requirements that are relevant to our audit of the standalone financial statements under the provisions of the Act and the Rules made thereunder, and we have fulfilled our other ethical responsibilities in accordance with these requirements and the Code of Ethics. We believe that the audit evidence we have obtained is sufficient and appropriate to provide a basis for our audit opinion.

Key Audit Matters

Key audit matters are those matters that, in our professional judgment, were of most significance in our audit of these standalone financial statements of the current period. These matters were addressed in the context of our audit of the standalone financial statements as a whole, and in forming our opinion thereon, and we do not provide a separate opinion on these matters. We have determined the matters described below to be the key audit matters to be communicated in our report.

or profit t	did other comprehensive income, chan	gc
Sr. No.	Key Audit Matter	
1 1	Valuation of Investments (Unquoted) (Refer to note 6 and 36.9.1 to the standalone financial statements) Investments in Equity and Securities Instruments (Unquoted) aggregates a significant amount of the Company's Total assets as at March 31, 2021. The Company measures its investments in Equity Instruments (Unquoted) at Fair Value through Other Comprehensive Income and its investment in Securities Instruments (Unquoted) at fair value through Profit and Loss as at the Balance Sheet date. Fair value is determined using valuation approach/methodology for which significant inputs are unobservable inputs (Level 3 inputs). The valuation approach / methodology adopted by the management in certain	F C 1
	cases are single valuation methods and, in some cases, multiple valuation approaches, and hence involve significant judgment as regards the methods and inputs used.	a

How our audit addressed the matter

Principal Audit Procedures

Our audit procedures included:

- Evaluated and tested the design and operating effectiveness of the key controls implemented by the Company with respect to the valuation of Investments in Equity and Securities instruments (unquoted), inter alia controls around:
 - periodic review by management of the risks of the valuation approach/ methodology;
 - the verification and validation of unobservable inputs;
 - selection and competence evaluation of external valuer;
- Involved the Internal fair value experts and:
 - a) Assessed the reasonableness of the valuation approach / methodology and inputs used:
 - Assessed the reasonableness of the valuation results determined by the external valuer.

Conclusion:

Based on the procedures described above, we did not identify any material exceptions to the management's assertions and treatment, presentation and disclosure of the subject matter in financial statements.

Information Other than the Standalone Financial Statements and Auditors' Report Thereon

The Company's Board of Directors is responsible for preparation of the other information. The other information comprises the information included in the Board's Report including Annexures to Board's Report, Management Discussion and Analysis, Report on Corporate Governance and Shareholder's Information but does not include the standalone financial statements and our auditors' report thereon. The above-referred information is expected to be made available to us after the date of this audit report.

Our opinion on the standalone financial statements does not cover the other information and we do not express any form of assurance conclusion thereon.

In connection with our audit of the standalone financial statements, our responsibility is to read the other information and, in doing so, consider whether the other information is materially inconsistent with the standalone financial statements or our knowledge obtained in the audit or otherwise appears to be materially misstated.

When we read the information, if we conclude that there is a material misstatement therein, we are required to communicate the matter to those charged with governance and take appropriate actions necessitated by the circumstances and the applicable laws and regulations.

Responsibilities of Management and Those Charged with Governance for the Standalone Financial Statements

The Company's Board of Directors is responsible for the matters stated in section 134(5) of the Act with respect to the preparation of these standalone financial statements that give a true and fair view of the financial position, financial performance, total comprehensive income, changes in equity and cash flows of the Company in accordance with the accounting principles generally accepted in India, including the Indian Accounting Standards (Ind AS) prescribed under section 133 of the Act. This responsibility also includes maintenance of adequate accounting records in accordance with the provisions of the Act for safeguarding of the assets of the Company and for preventing and detecting frauds and other irregularities; selection and application of appropriate accounting policies; making judgments and estimates that are reasonable and prudent; and design, implementation and maintenance of adequate internal financial controls, that were operating effectively for ensuring the accuracy and completeness of the accounting records, relevant to the preparation and presentation of the standalone financial statements that give a true and fair view and are free from material misstatement, whether due to fraud or error.

In preparing the standalone financial statements, management is responsible for assessing the Company's ability to continue as a going concern, disclosing, as applicable, matters related to going concern and using the going concern basis of accounting unless management either

intends to liquidate the Company or to cease operations, or has no realistic alternative but to do so.

The Board of Directors is also responsible for overseeing the Company's financial reporting process.

Auditors' Responsibilities for the Audit of the Standalone Financial Statements

Our objectives are to obtain reasonable assurance about whether the standalone financial statements as a whole are free from material misstatement, whether due to fraud or error, and to issue an auditors' report that includes our opinion. Reasonable assurance is a high level of assurance but is not a guarantee that an audit conducted in accordance with SAs will always detect a material misstatement when it exists. Misstatements can arise from fraud or error and are considered material if, individually or in the aggregate, they could reasonably be expected to influence the economic decisions of users taken on the basis of these standalone financial statements.

As part of an audit in accordance with SAs, we exercise professional judgment and maintain professional skepticism throughout the audit. We also:

- Identify and assess the risks of material misstatement of the standalone financial statements, whether due to fraud or error, design and perform audit procedures responsive to those risks, and obtain audit evidence that is sufficient and appropriate to provide a basis for our opinion. The risk of not detecting a material misstatement resulting from fraud is higher than for one resulting from error, as fraud may involve collusion, forgery, intentional omissions, misrepresentations, or the override of internal control.
- Obtain an understanding of internal control relevant to the audit in order to design audit procedures that are appropriate in the circumstances. Under section 143(3)(i) of the Act, we are also responsible for expressing our opinion on whether the Company has adequate internal financial controls with reference to standalone financial statements in place and the operating effectiveness of such controls.
- Evaluate the appropriateness of accounting policies used and the reasonableness of accounting estimates and related disclosures made by management.
- Conclude on the appropriateness of management's use of the going concern basis of accounting and, based on the audit evidence obtained, whether a material uncertainty exists related to events or conditions that may cast significant doubt on the Company's ability to continue as a going concern. If we conclude that a material uncertainty exists, we are required to draw attention in our auditors' report to the related disclosures in the standalone financial statements or, if such disclosures are inadequate, to modify our opinion. Our conclusions are based on the audit evidence obtained



- up to the date of our auditors' report. However, future events or conditions may cause the Company to cease to continue as a going concern.
- Evaluate the overall presentation, structure and content of the standalone financial statements, including the disclosures, and whether the standalone financial statements represent the underlying transactions and events in a manner that achieves fair presentation.

We communicate with those charged with governance regarding, among other matters, the planned scope and timing of the audit and significant audit findings, including any significant deficiencies in internal control that we identify during our audit.

We also provide those charged with governance with a statement that we have complied with relevant ethical requirements regarding independence, and to communicate with them all relationships and other matters that may reasonably be thought to bear on our independence, and where applicable, related safeguards.

From the matters communicated with those charged with governance, we determine those matters that were of most significance in the audit of the standalone financial statements of the current period and are therefore the key audit matters. We describe these matters in our auditors' report unless law or regulation precludes public disclosure about the matters or when, in extremely rare circumstances, we determine that a matter should not be communicated in our report because the adverse consequences of doing so would reasonably be expected to outweigh the public interest benefits of such communication.

Report on Other Legal and Regulatory Requirements

- 1. As required by the Companies (Auditor's Report) Order, 2016 ("the Order") issued by the Central Government of India in terms of sub-section (11) of section 143 of the Act, we give in "Annexure A", a statement on the matters specified in paragraphs 3 and 4 of the Order, to the extent applicable.
- 2. As required by Section 143(3) of the Act, we report that:
 - a. we have sought and obtained all the information and explanations which to the best of our knowledge and belief were necessary for the purposes of our audit:
 - in our opinion, proper books of account as required by law have been kept by the Company so far as it appears from our examination of those books:
 - the Balance Sheet, the Statement of Profit and Loss including other comprehensive income, the Statement of Changes in Equity and the Statement of Cash Flows dealt with by this Report are in agreement with the books of account;

- in our opinion, the aforesaid standalone financial statements comply with the Indian Accounting Standards (Ind AS) prescribed under Section 133 of the Act:
- on the basis of the written representations received from the directors as on March 31, 2021, taken on record by the Board of Directors, none of the directors is disqualified as on March 31, 2021, from being appointed as a director in terms of Section 164(2) of the Act;
- with respect to the adequacy of the internal financial controls with reference to standalone financial statements of the Company and the operating effectiveness of such controls, refer to our separate report in "Annexure B";
- with respect to the other matters to be included in the Auditors' Report in accordance with the requirements of section 197(16) of the Act, as amended:
 - in our opinion and to the best of our information and according to the explanations given to us, the remuneration paid by the Company to its directors during the year is in accordance with the provisions of section 197 of the Act; and
- with respect to the other matters to be included in the Auditors' Report in accordance with Rule 11 of the Companies (Audit and Auditors) Rules, 2014, in our opinion and to the best of our information and according to the explanations given to us:
 - the Company has disclosed the impact of pending litigations on its financial position in its standalone financial statements - Refer Note 42 to the standalone financial statements;
 - the Company did not have any long-term contracts including derivative contracts as at March 31, 2021 for which there were any material foreseeable losses;
 - there has been no delay in transferring amounts, required to be transferred, to the Investor Education and Protection Fund by the Company.

For K.C. Mehta & Co. Chartered Accountants Firm's Registration No. 106237W

> Vishal P. Doshi Partner

Membership No. 101533

Place: Vadodara Date: May 18, 2021 UDIN: 21101533AAAABG6760

ANNEXURE "A" TO THE INDEPENDENT AUDITORS' REPORT

The annexure referred to in our Independent Auditors' Report to the members of **Gujarat Alkalies and Chemicals Limited** ("the Company") on the financial statements for the year ended March 31, 2021, we report that:

- i. (a) The Company has maintained proper records showing full particulars, including quantitative details and situation of fixed assets.
 - (b) The Company has a program of verification of fixed assets to cover all the items in a phased manner over a period of three years which, in our opinion, is reasonable having regard to the size of the Company and the nature of its assets. According to the information and explanations given to us, no material discrepancies were noticed on such verification.
 - (c) According to the information and explanations given to us and the records examined by us and based on the examination of the registered sale deed / transfer deed / conveyance deed provided to us, we report that, the title deeds, comprising all the immovable properties of land and buildings which are freehold, are held in the name of the Company as at the balance sheet date. Immovable properties of land and buildings whose title deeds have been pledged as security for loans are held in the name of the Company based on the confirmations directly received by us from the lender. In respect of immovable properties of land and buildings that have been taken on lease and disclosed as fixed asset in the financial statements, the lease agreements are in the name of the Company, where the Company is the lessee in the agreement except the lease deed in respect of Plot No. 3 at Dahej for the balance land admeasuring 44,032 sq. meters, having value of Rs. 15.86 Lakhs is pending for execution.
- ii. The Inventories have been physically verified by the management during the year and in our opinion, the frequency of verification is reasonable. As explained to us, there were no material discrepancies on physical verification of inventory as compared to the book records.
- iii. The Company has not granted any loans, secured or unsecured to Companies, firms, Limited Liability

- Partnerships or other parties covered in the register maintained under section 189 of the Companies Act, 2013 and therefore, reporting under clause (iii) of the Order is not applicable to the Company.
- iv. The Company has not granted any loans or provided any guarantees or security to the parties covered under section 185 of the Act. In our opinion and according to the information and explanation given to us, the Company has complied with the provisions of section 186 of the Act in respect of the Investments made.
- v. According to the information and explanations given to us, the Company has not accepted any deposits during the year from the public within the meaning of provisions of section 73 to 76 of the Companies Act, 2013 and the rules framed thereunder and therefore, reporting under clause (v) of the Order is not applicable to the Company.
- vi. We have broadly reviewed the records maintained by the Company pursuant to the rules prescribed by the Central Government for maintenance of cost records under sub-section (1) of section 148 of the Companies Act, 2013 and are of the opinion that prima facie the prescribed records have been made and maintained. We have, however, not made a detailed examination of the records with a view to determining whether they are accurate or complete.
- vii. (a) According to the information and explanations given to us, the Company has been generally regular in depositing with appropriate authorities undisputed statutory dues, including provident fund, employee's state insurance, income-tax, value added tax, goods and service tax, cess and other statutory dues applicable to it. Further, no undisputed amounts payable in respect of provident fund, employee's state insurance, income tax, value added tax, goods and service tax, cess and any other statutory dues were in arrears, as at March 31, 2021 for a period of more than six months from the date they become payable.
 - (b) Dues of Income tax, sales tax, value added tax and excise which have not been deposited on account of any dispute as on March 31, 2021 are as follows:



(Rs in lakhs)

Name of Statue	Nature of Dues	Forum where the Dispute is Pending	Period to which the Amount Relates	Amount Involved	Amount Unpaid
Gujarat Sales Tax Act, 1969	Sales Tax Liability	Joint Commissioner of Appeals	2000-01 to 2005-06	20,431.56	20,431.56
	(Including Purchase Tax	Gujarat Sales Tax Tribunal	2002-03 to 2005-06	50.18	46.68
	Liability)	Deputy Commissioner of State Tax Appeals	2016-17 to 2017-18	169.32	148.81
Income Tax Act, 1961	Income Tax	Commissioner of Income Tax (Appeals)	2009-10, 2013-14 to 2015-16	1,136.84	Nil
		High Court, Gujarat	2003-04 to 2006-07, 2007-08, 2009-10, 2010-11	8,047.88	1,119.00
		Supreme Court	2007-08	5,215.45	3,586.71
Finance Act, 1994	Service Tax	High Court	April 2010 to January 2015	74.61	68.08
		Central Excise and Service Tax Appellate Tribunal	October 2004 to June 2017	637.09	595.12
		Commissioner (Appeals)	April 2011 to February 2016	1.59	1.48
Central Excise Act, 1944	Central Excise	Central Excise and Service Tax Appellate Tribunal	January 2004 to June 2017	3,175.50	3,051.40
		High Court, Gujarat	1996-97 to 2001-02	1,719.66	462.12

- viii. In our opinion and according to the information and explanations given to us, the Company has not defaulted in repayment of dues to banks. The company has not taken any loans from financial institutions and Government and has not issued any debentures.
- ix. The Company has not raised money by way of initial public offer or further public offer (including debt instrument) and term loans during the year and therefore, reporting under clause (ix) of the Order is not applicable to the Company.
- x. To the best of our knowledge and according to information and explanations given to us, no material fraud by the Company or on the Company by its officers or employees has been noticed or reported during the course of our audit.
- xi. According to the information and explanations given to us and based on our examination of the records of the Company, the Company has paid/provided for managerial remuneration in accordance with the requisite approvals mandated by the provisions of Section 197 read with Schedule V to the Act.
- xii. The Company is not a Nidhi company and therefore, reporting under clause (xii) of the Order is not applicable to the Company.
- xiii. In our opinion and according to the information and explanations given to us and based on our examination

- of the records of the Company, all transactions with the related parties are in compliance with Section 177 and 188 of the Act where applicable and the details have been disclosed in the financial statements as required by the applicable accounting standards.
- xiv. According to the information and explanations given to us, the Company has not made any preferential allotment or private placement of shares or fully or partly convertible debentures during the year under review and therefore, reporting under clause (xiv) of the Order is not applicable to the Company.
- xv. In our opinion and according to the information and explanations given to us, the Company has not entered into any non-cash transactions with directors or persons connected with directors and therefore, reporting under clause (xv) of the Order is not applicable to the Company.
- xvi. The Company is not required to be registered under section 45-IA of the Reserve Bank of India Act 1934.

For **K.C. Mehta & Co.** *Chartered Accountants*Firm's Registration No. 106237W

Vishal P. Doshi

Partner

Place: Vadodara Membership No. 101533 Date: May 18, 2021 UDIN: 21101533AAAABG6760

ANNEXURE "B" TO THE INDEPENDENT AUDITORS' REPORT

(Referred to in paragraph 2(f) under 'Report on Other Legal and Regulatory Requirements' section of our report to the Members of **Gujarat Alkalies and Chemicals Limited** on the standalone financial statements of even date)

Report on the Internal Financial Controls with reference to standalone financial statements under Clause (i) of Sub-section 3 of Section 143 of the Act.

We have audited the internal financial controls with reference to standalone financial statements of **Gujarat Alkalies and Chemicals Limited** ("the Company") as of March 31, 2021 in conjunction with our audit of the standalone financial statements of the Company for the year ended on that date.

Management's Responsibility for Internal Financial Controls

The Company's management is responsible for establishing and maintaining internal financial controls based on the internal control over financial reporting criteria established by the Company considering the essential components of internal control stated in the Guidance Note on Audit of Internal Financial Controls over Financial Reporting issued by the Institute of Chartered Accountants of India ("ICAI"). These responsibilities include the design, implementation and maintenance of adequate internal financial controls that were operating effectively for ensuring the orderly and efficient conduct of its business, including adherence to company's policies, the safeguarding of its assets, the prevention and detection of frauds and errors, the accuracy and completeness of the accounting records, and the timely preparation of reliable financial information. as required under the Companies Act, 2013.

Auditors' Responsibility

Our responsibility is to express an opinion on the Company's internal financial controls with reference to standalone financial statements based on our audit. We conducted our audit in accordance with the Guidance Note on Audit of Internal Financial Controls over Financial Reporting (the, "Guidance note") and the Standards on Auditing, issued by ICAI and deemed to be prescribed under section 143(10) of the Companies Act, to the extent applicable to an audit of internal financial controls, both applicable to an audit of Internal Financial Controls and, both issued by the ICAI. Those Standards and the Guidance Note require that we comply with ethical requirements and plan and perform the audit to obtain reasonable assurance about whether adequate internal financial controls with reference to standalone financial

statements were established and maintained and if such controls operated effectively in all material respects.

Our audit involves performing procedures to obtain audit evidence about the adequacy of the internal financial controls with reference to standalone financial statements and their operating effectiveness. Our audit of internal financial controls with reference to standalone financial statements included obtaining an understanding of internal financial controls with reference to financial statements, assessing the risk that a material weakness exists, and testing and evaluating the design and operating effectiveness of internal control based on the assessed risk. The procedures selected depend on the auditors' judgement, including the assessment of the risks of material misstatement of the financial statements, whether due to fraud or error.

We believe that the audit evidence we have obtained is sufficient and appropriate to provide a basis for our audit opinion on the Company's internal financial controls with reference to standalone financial statements.

Meaning of Internal Financial Controls with reference to financial statements

A Company's internal financial controls with reference to standalone financial statements is a process designed to provide reasonable assurance regarding the reliability of financial reporting and the preparation of standalone financial statements for external purposes in accordance with generally accepted accounting principles. A Company's internal financial controls with reference to standalone financial statements includes those policies and procedures that (1) pertain to the maintenance of records that, in reasonable detail, accurately and fairly reflect the transactions and dispositions of the assets of the Company; (2) provide reasonable assurance that transactions are recorded as necessary to permit preparation of standalone financial statements in accordance with generally accepted accounting principles, and that receipts and expenditures of the Company are being made only in accordance with authorisations of management and directors of the Company: and (3) provide reasonable assurance regarding prevention or timely detection of unauthorised acquisition, use, or disposition of the Company's assets that could have a material effect on the standalone financial statements.

Inherent Limitations of Internal Financial Controls with reference to standalone financial statements

Because of the inherent limitations of internal financial controls with reference to standalone financial statements.



including the possibility of collusion or improper management override of controls, material misstatements due to error or fraud may occur and not be detected. Also, projections of any evaluation of the internal financial controls with reference to standalone financial statements to future periods are subject to the risk that the internal financial control with reference to standalone financial statements may become inadequate because of changes in conditions, or that the degree of compliance with the policies or procedures may deteriorate.

Opinion

In our opinion, the Company has, in all material respects, an adequate internal financial controls system with reference to financial statements and such internal financial controls with reference to standalone financial statements were operating effectively as at March 31, 2021, based on the internal control over financial reporting criteria established by the Company considering the essential components of internal control stated in the Guidance Note on Audit of Internal Financial Controls over Financial Reporting issued by the Institute of Chartered Accountants of India.

For **K.C. Mehta & Co.** *Chartered Accountants*Firm's Registration No. 106237W

Vishal P. Doshi

Partner

Place: Vadodara Membership No. 101533 Date: May 18, 2021 UDIN: 21101533AAAABG6760

STANDALONE BALANCE SHEET AS AT 31ST MARCH, 2021

[Rs	. in	La	khs _.
-----	------	----	------------------

Particulars		As at 31.03.2021	As at 31.03.2020
I ASSETS			
(1) Non-current assets			
(a) Property, Plant and Equipment	3	2,50,120.96	2,52,113.53
(b) Right of use asset	3	8,031.94	8,289.67
(c) Capital work-in-progress	3	1,10,941.76	44,516.32
(d) Other Intangible assets	4	532.88	580.07
(e) Financial Assets			
(i) Investments			
(a) Investment in Joint Venture	5	41,400.00	36,000.00
(b) Other Investments	6	1,62,991.35	88,352.30
(ii) Loans	7	94.12	118.85
(iii) Other Financial assets	8	2,361.86	2,140.74
(f) Non-Current Tax Assets (Net)	9	10,824.20	8,692.67
(g) Other non-current assets	10	19,582.92	11,264.56
Total Non - current assets		6,06,881.99	4,52,068.71
(2) Current assets			
(a) Inventories	11	22,572.25	23,627.44
(b) Financial Assets			
(i) Other Investments	6	5,142.89	61.73
(ii) Trade receivables	12	28,897.01	37,424.03
(iii) Cash and cash equivalents	13	35,520.94	4,239.01
(iv) Bank balance other than (iii) above	14	176.97	163.85
(v) Loans	7	7,650.64	61,194.02
(vi) Other Financial assets	8	2,308.63	3,866.54
(c) Other current assets	10	6,588.66	6,628.03
Total Current assets		1,08,857.99	1,37,204.65
TOTAL ASSETS		7,15,739.98	5,89,273.36
General Information	1		
Significant Accounting Policies	2		

See accompanying notes forming part of financial statements.

As per our attached Report of even date.

For K. C. Mehta & Co. Chartered Accountants Firm Reg. No. : 106237W

Vishal P. Doshi

Partner

Membership No. 101533

Milind Torawane, IAS

Managing Director DIN No.: 03632394

Vinayak Kudtarkar

General Manager (Finance) & Chief Financial Officer

3-47

For and on behalf of the Board

Anil Mukim, IAS

Chairman DIN No. : 02842064

S. S. Bhatt

Company Secretary & Chief General Manager (Legal & CC)



STANDALONE BALANCE SHEET AS AT 31ST MARCH, 2021 (Contd.)

"	Jona,			[Rs. in Lakhs]
Pa	rticulars	Note No.	As at 31.03.2021	As at 31.03.2020
П	EQUITY AND LIABILITIES			
	(1) EQUITY			
	(a) Equity Share capital	15	7,343.84	7,343.84
	(b) Other Equity	16	5,30,415.02	4,52,406.57
	Total Equity		5,37,758.86	4,59,750.41
	(2) LIABILITIES			
	Non-current liabilities			
	(a) Financial Liabilities			
	(i) Borrowings	17	43,330.68	13,710.00
	(ii) Other financial liabilities	21	68.12	68.93
	(b) Provisions	18	11,252.57	10,420.79
	(c) Deferred tax liabilities (Net)	19	62,186.35	52,522.06
	Total Non-current liabilities		1,16,837.72	76,721.78
	Current Liabilities			
	(a) Financial Liabilities			
	(i) Borrowings	17	25.21	213.49
	(ii) Trade payables			
	(a) Total outstanding dues of micro enterprises and			
	small enterprises	20	3,826.04	1,645.68
	(b) Total outstanding dues of creditors other than		04.500.04	
	micro enterprises and small enterprises	20	24,506.01	30,488.44
	(iii) Other financial liabilities	21	27,142.03	14,887.11
	(b) Other current liabilities	22	2,291.79	2,469.67
	(c) Provisions	18	1,283.88	1,028.34
	(d) Current Tax Liabilities (Net)	9	2,068.44	2,068.44
	Total Current Liabilities		61,143.40	52,801.17
	Total Liabilities		1,77,981.12	1,29,522.95
	TAL EQUITY AND LIABILITIES		7,15,739.98	5,89,273.36
	neral Information	1		
Sig	nificant Accounting Policies	2		

See accompanying notes forming part of financial statements.

As per our attached Report of even date.

For K. C. Mehta & Co. Chartered Accountants
Firm Reg. No.: 106237W

Vishal P. Doshi

Partner

Membership No. 101533

Milind Torawane, IAS

Managing Director DIN No.: 03632394

Vinayak Kudtarkar

General Manager (Finance) & Chief Financial Officer

For and on behalf of the Board

3-47

Anil Mukim, IAS Chairman DIN No.: 02842064

S. S. Bhatt

Company Secretary & Chief General Manager (Legal & CC)

STANDALONE STATEMENT OF PROFIT AND LOSS FOR THE YEAR ENDED 31ST MARCH. 2021

Revenue from operations 23 2,42,948.06 2,72,459.33 2,49,969.76 2,81,437.46 2,72,459.33 2,49,693.76 2,81,437.46 2,72,459.33 2,49,693.76 2,81,437.46 2,72,459.33 2,49,693.76 2,81,437.46	TEAR ENDED 31 MARCH, 2021			[Rs. in Lakhs]
	Particulars	1		Year Ended 31.03.2020
III. Total Revenue (I +II) Expenses: Cost of materials consumed Purchase of Stock-in-Trade Changes in inventories of finished goods, stock-in-trade and work-in-progress 26	I. Revenue from operations	23	2,42,948.06	2,72,459.33
V. Expenses: Cost of materials consumed Purchase of Stock-in-Trade 25 92,620.03 91,265.35 1,657.13 1,105.51 1,105.	II. Other Income	24	6,745.70	8,978.07
Cost of materials consumed Purchase of Stock-in-Trade Changes in inventories of finished goods, stock-in-trade and work-in-progress Employee benefits expense Finance costs Depreciation and amortisation expense Power, Fuel & Other Utilities Other expenses Total Expenses V. Profit before Tax (III - IV) VI. Tax expense (a) Current tax (b) Deferred tax (c) Net Tax Adjustment of earlier year VIII. Other Comprehensive Income Items that will not be reclassified to profit or loss Acturial Gain / (Loss) on Gratuity Deferred Tax Assets / (liabilities) on net fair value gain on investment adjustment - FVTOCI Deferred Tax Assets / (liabilities) on net fair value gain on investment in equity instruments at FVTOCI Total Other Comprehensive Income (VIII) X. Earning per equity share (face value Rs.10/-each): (1) Basic (Rs.) General Information 25 92,620.03 1,657.13 1,105.55 26 836.16 869.12 27 23,319.66 24,389.80 24,389.80 24,389.80 24,389.80 24,389.80 24,389.80 24,389.80 24,389.80 25 27 23,319.66 24,389.80 24,389.80 24,389.80 24,389.80 24,389.80 25 27 23,319.66 24,389.80 24,389.80 24,389.80 24,389.80 25 26 88.91 27 23,319.66 24,389.80 24,389.80 24,389.80 26 27 23,319.66 24,389.80 27 23,319.66 24,389.80 27 23,319.66 24,389.80 27 23,319.66 24,389.80 27 23,319.66 24,389.80 26 1,546.16 1,404.00 27 26,6182.92 38,737.84 22,721 45.32 22.72 45.32 22.72 45.32 22.72 45.32 22.72 45.32 22.72 45.32 22.72 45.32 22.72 45.32 22.72 45.32	III. Total Revenue (I +II)		2,49,693.76	2,81,437.40
Purchase of Stock-in-Trade Changes in inventories of finished goods, stock-in-trade and work-in-progress Employee benefits expense Employee benefits Employee	IV. Expenses:			
Changes in inventories of finished goods, stock-in-trade and work-in-progress Employee benefits expense Finance costs Finance costs Depreciation and amortisation expense 29 17,436.06 16,182.95 29 17,436.06 16,182.95 29 17,436.06 16,182.95 29 17,436.06 16,182.95 29 17,436.06 16,182.95 29 17,436.06 16,182.95 29 17,436.06 16,182.95 29 17,436.06 16,182.95 29 17,436.06 16,182.95 29 17,436.06 16,182.95 29 17,436.06 16,182.95 29 17,436.06 16,182.95 29 17,436.06 16,182.95 29 17,436.06 16,182.95 29 17,436.06 16,182.95 29 17,436.06 16,182.95 29 17,436.06 16,182.95 29 17,436.06 16,182.95 29 17,436.06 16,182.95 20,332.35 20,332.37 20,332.	Cost of materials consumed	25	92,620.03	91,265.35
Employee benefits expense Finance costs Depreciation and amortisation expense Power, Fuel & Other Utilities Other expenses Total Expenses V. Profit before Tax (III - IV) VI. Tax expense (a) Current tax (b) Deferred tax (c) Net Tax Adjustment of earlier year VIII. Other Comprehensive Income Items that will not be reclassified to profit or loss Acturial Gain / (Loss) on Gratuity Deferred Tax Assets / (liabilities) on net fair value gain on investment in equity instruments at FVTOCI Total Other Comprehensive Income (VIII) X. Earning per equity share (face value Rs.10/-each): (1) Basic (Rs.) (2) Diluted (Rs.) 27 23,319.66 24,389.80 1,546.16 1,404.06 16,482.93 17,436.06 16,182.99 17,436.06 16,182.99 17,436.06 16,182.99 17,436.06 16,182.99 29 17,436.06 16,182.99 17,436.06 16,182.92 38,737.84 2,26,113.34 2,32,274.96 2,36,113.34 2,32,274.96 2,36,113.34 2,32,274.96 2,36,113.34 2,32,274.96 2,56,1.72 1,682.62 3,444.04 6,895.34 15,878.03 16,685.08 33,284.35 16,685.08 33,284.35 16,685.08 16,685.08 17,496.90 17,496.90 16,685.08 17,496.90 17,496.90 18,80 19,8	Purchase of Stock-in-Trade		1,657.13	1,105.51
Finance costs Depreciation and amortisation expense Power, Fuel & Other Utilities Other expenses Other expenses Total Expenses V. Profit before Tax (III - IV) VI. Tax expense (a) Current tax (b) Deferred tax (c) Net Tax Adjustment of earlier year VIII. Other Comprehensive Income Items that will not be reclassified to profit or loss Acturial Gain / (Loss) on Gratuity Investment adjustment - FVTOCI Deferred Tax Assets / (liabilities) on net fair value gain on investment in equity instruments at FVTOCI Total Comprehensive Income (VIII) X. Earning per equity share (face value Rs.10/-each): General Information 28 1,546.16 1,404.06 29 17,436.06 16,182.95 30 49,607.54 58,320.33 40,762.92 38,737.84 2,26,113.34 2,32,274.95 2,26,113.34 2,32,580.42 49,162.42 23,580.42 49,162.42	Changes in inventories of finished goods, stock-in-trade and work-in-progress	26	(836.16)	869.12
Depreciation and amortisation expense	Employee benefits expense	27	23,319.66	24,389.80
Power, Fuel & Other Utilities	Finance costs	28	1,546.16	1,404.08
Other expenses	Depreciation and amortisation expense	29	17,436.06	16,182.95
Total Expenses 2,26,113.34 2,32,274.98	Power, Fuel & Other Utilities	30	49,607.54	58,320.33
V. Profit before Tax (III - IV) 32 23,580.42 49,162.42 VI. Tax expense (a) Current tax (b) Deferred tax (c) Net Tax Adjustment of earlier year 5,661.72 12,357.17 VII. Profit for the year (V - VI) (448.64) 76.82 VIII. Other Comprehensive Income Items that will not be reclassified to profit or loss Acturial Gain / (Loss) on Gratuity Deferred Tax Assets / (liabilities) on defined benefit obligation - Gratuity Investment adjustment - FVTOCI Deferred Tax Assets / (liabilities) on net fair value gain on investment in equity instruments at FVTOCI Total Other Comprehensive Income (VIII) (X. Total Comprehensive Income (VIII)) (X. Earning per equity share (face value Rs.10/-each): (2) Diluted (Rs.) (32 (32 (32 (348.04) (448.64) (76.82 (448.64) (76.82 (6,895.34 (15,878.03 (251.89) (709.26 (251.89) (709.26 (251.89) (709.26 (251.89) (709.26 (7,246.86) (7,246.86) (7,246.86) (7,246.86) (7,246.86) (7,198.32 (7,198.32 (7,198.32 (7,198.32 (7,198.32 (7,198.32 (7,198.32 (7,198.32 (7,198.32 (7,198.32 (7,198.32 (7,198.32 (7,198.32 (7,198.32 (7,246.86)	Other expenses	31	40,762.92	38,737.84
VI. Tax expense	Total Expenses		2,26,113.34	2,32,274.98
(a) Current tax (b) Deferred tax (c) Net Tax Adjustment of earlier year VII. Profit for the year (V - VI) VIII. Other Comprehensive Income Items that will not be reclassified to profit or loss Acturial Gain / (Loss) on Gratuity Deferred Tax Assets / (liabilities) on defined benefit obligation - Gratuity Investment adjustment - FVTOCI Deferred Tax Assets / (liabilities) on net fair value gain on investment in equity instruments at FVTOCI Total Other Comprehensive Income (VIII) IX. Total Comprehensive Income (VIII + VIII) X. Earning per equity share (face value Rs.10/-each): (2) Diluted (Rs.) General Information 5,661.72 12,357.17 1,682.26 3,444.04 (448.64) 76.82 6,895.34 15,878.03 16,685.08 33,284.39 (251.89) (709.26) 74,609.05 5,797.06 (7,246.86) (1,456.89) 67,198.32 3,878.75 33 22.72 45.32 General Information	V. Profit before Tax (III - IV)		23,580.42	49,162.42
(b) Deferred tax (c) Net Tax Adjustment of earlier year VII. Profit for the year (V - VI) VIII. Other Comprehensive Income Items that will not be reclassified to profit or loss Acturial Gain / (Loss) on Gratuity Deferred Tax Assets / (liabilities) on defined benefit obligation - Gratuity Investment adjustment - FVTOCI Deferred Tax Assets / (liabilities) on net fair value gain on investment in equity instruments at FVTOCI Total Other Comprehensive Income (VIII) X. Earning per equity share (face value Rs.10/-each): (251.89) (709.26) 74,609.05 5,797.06 (7,246.86) (7,246.86) (7,246.86) (7,246.86) (7,246.86) (1,456.89) 33,878.75 33,878.75 33 (1) Basic (Rs.) (2) Diluted (Rs.)	VI. Tax expense	32		
(c) Net Tax Adjustment of earlier year VII. Profit for the year (V - VI) VIII. Other Comprehensive Income Items that will not be reclassified to profit or loss Acturial Gain / (Loss) on Gratuity Deferred Tax Assets / (liabilities) on defined benefit obligation - Gratuity Investment adjustment - FVTOCI Deferred Tax Assets / (liabilities) on net fair value gain on investment in equity instruments at FVTOCI Total Other Comprehensive Income (VIII) X. Earning per equity share (face value Rs.10/-each): (1) Basic (Rs.) (251.89) (709.26) 74,609.05 5,797.06 (7,246.86) (7,246.86) (7,246.86) (7,246.86) (7,246.86) (7,246.89) 33 3878.75 33 22.72 45.32 General Information	(a) Current tax		5,661.72	12,357.17
VII. Profit for the year (V - VI) VIII. Other Comprehensive Income Items that will not be reclassified to profit or loss Acturial Gain / (Loss) on Gratuity Deferred Tax Assets / (liabilities) on defined benefit obligation - Gratuity Investment adjustment - FVTOCI Deferred Tax Assets / (liabilities) on net fair value gain on investment in equity instruments at FVTOCI Total Other Comprehensive Income (VIII) IX. Total Comprehensive Income (VIII + VIII) X. Earning per equity share (face value Rs.10/-each): (1) Basic (Rs.) (2) Diluted (Rs.) General Information	(b) Deferred tax		1,682.26	3,444.04
VII. Profit for the year (V - VI) VIII. Other Comprehensive Income Items that will not be reclassified to profit or loss Acturial Gain / (Loss) on Gratuity Deferred Tax Assets / (liabilities) on defined benefit obligation - Gratuity Investment adjustment - FVTOCI Deferred Tax Assets / (liabilities) on net fair value gain on investment in equity instruments at FVTOCI Total Other Comprehensive Income (VIII) IX. Total Comprehensive Income (VII + VIII) X. Earning per equity share (face value Rs.10/-each): (1) Basic (Rs.) (2) Diluted (Rs.) General Information	(c) Net Tax Adjustment of earlier year		(448.64)	76.82
VIII. Other Comprehensive Income Items that will not be reclassified to profit or loss Acturial Gain / (Loss) on Gratuity Deferred Tax Assets / (liabilities) on defined benefit obligation - Gratuity Investment adjustment - FVTOCI Deferred Tax Assets / (liabilities) on net fair value gain on investment in equity instruments at FVTOCI Total Other Comprehensive Income (VIII) IX. Total Comprehensive Income (VIII + VIII) X. Earning per equity share (face value Rs.10/-each): (1) Basic (Rs.) (2) Diluted (Rs.) General Information			6,895.34	15,878.03
Items that will not be reclassified to profit or loss Acturial Gain / (Loss) on Gratuity Deferred Tax Assets / (liabilities) on defined benefit obligation - Gratuity Investment adjustment - FVTOCI Deferred Tax Assets / (liabilities) on net fair value gain on investment in equity instruments at FVTOCI Total Other Comprehensive Income (VIII) IX. Total Comprehensive Income (VII + VIII) X. Earning per equity share (face value Rs.10/-each): (1) Basic (Rs.) (2) Diluted (Rs.) General Information (251.89) (709.26) 88.02 74,609.05 5,797.06 (7,246.86) (7,246.86) (7,246.86) (7,246.86) (7,246.86) 33,878.75 33,878.75 33 22.72 45.32	VII. Profit for the year (V - VI)		16,685.08	33,284.39
Acturial Gain / (Loss) on Gratuity Deferred Tax Assets / (liabilities) on defined benefit obligation - Gratuity Investment adjustment - FVTOCI Deferred Tax Assets / (liabilities) on net fair value gain on investment in equity instruments at FVTOCI Total Other Comprehensive Income (VIII) X. Earning per equity share (face value Rs.10/-each): (1) Basic (Rs.) (2) Diluted (Rs.) (251.89) (709.26) 88.02 74,609.05 5,797.06 (7,246.86) (7,246.8	VIII. Other Comprehensive Income			
Deferred Tax Assets / (liabilities) on defined benefit obligation - Gratuity Investment adjustment - FVTOCI Deferred Tax Assets / (liabilities) on net fair value gain on investment in equity instruments at FVTOCI Total Other Comprehensive Income (VIII) IX. Total Comprehensive Income (VII + VIII) X. Earning per equity share (face value Rs.10/-each): (1) Basic (Rs.) (2) Diluted (Rs.) General Information 88.02 74,609.05 5,797.06 (7,246.86) (7,246.86) (7,246.86) 67,198.32 3,878.75 33 22.72 45.32	Items that will not be reclassified to profit or loss			
Investment adjustment - FVTOCI Deferred Tax Assets / (liabilities) on net fair value gain on investment in equity instruments at FVTOCI Total Other Comprehensive Income (VIII) IX. Total Comprehensive Income (VII + VIII) X. Earning per equity share (face value Rs.10/-each): (1) Basic (Rs.) (2) Diluted (Rs.) General Information 74,609.05 (7,246.86) (7,246.86) (7,246.86) 67,198.32 33,878.75 33,878.75 32.72 45.32	Acturial Gain / (Loss) on Gratuity		(251.89)	(709.26)
Deferred Tax Assets / (liabilities) on net fair value gain on investment in equity instruments at FVTOCI Total Other Comprehensive Income (VIII) IX. Total Comprehensive Income (VII + VIII) X. Earning per equity share (face value Rs.10/-each): (1) Basic (Rs.) (2) Diluted (Rs.) General Information (7,246.86) (7,246	Deferred Tax Assets / (liabilities) on defined benefit obligation - Gratuity		88.02	247.84
investment in equity instruments at FVTOCI Total Other Comprehensive Income (VIII) IX. Total Comprehensive Income (VII + VIII) X. Earning per equity share (face value Rs.10/-each): (1) Basic (Rs.) (2) Diluted (Rs.) General Information (7,246.86) (7,246.86) (7,246.86) (7,246.86) (7,246.86) (7,246.86) (7,246.86) (7,246.86) (7,246.86) (7,246.86) (7,246.86) (7,246.86) (7,246.86) (7,246.86) (7,246.86) (7,246.86) (7,246.86) (1,456.89) (3,878.75) (3,978.75) (3,10) (4,56.89) (7,246.86) (7,246	Investment adjustment - FVTOCI		74,609.05	5,797.06
investment in equity instruments at FVTOCI Total Other Comprehensive Income (VIII) IX. Total Comprehensive Income (VII + VIII) X. Earning per equity share (face value Rs.10/-each): (1) Basic (Rs.) (2) Diluted (Rs.) General Information (7,246.86) (Deferred Tax Assets / (liabilities) on net fair value gain on			
IX. Total Comprehensive Income (VII + VIII) 33,883.40 37,163.14 X. Earning per equity share (face value Rs.10/-each): 33 22.72 45.32 (1) Basic (Rs.) 22.72 45.32 General Information 1			(7,246.86)	(1,456.89)
X. Earning per equity share (face value Rs.10/-each): 33 (1) Basic (Rs.) 22.72 45.32 (2) Diluted (Rs.) 22.72 45.32 General Information 1	Total Other Comprehensive Income (VIII)		67,198.32	3,878.75
(1) Basic (Rs.) 22.72 45.32 (2) Diluted (Rs.) 22.72 45.32 General Information 1	IX. Total Comprehensive Income (VII + VIII)		83,883.40	37,163.14
(2) Diluted (Rs.) 22.72 45.32 General Information 1	X. Earning per equity share (face value Rs.10/-each):	33	·	
(2) Diluted (Rs.) 22.72 45.32 General Information 1			22.72	45.32
			22.72	45.32
Significant Accounting Policies 2	General Information	1		
	Significant Accounting Policies	2		

See accompanying notes forming part of financial statements.

As per our attached Report of even date.

For K. C. Mehta & Co. Chartered Accountants Firm Reg. No. : 106237W

Vishal P. Doshi

Partner Membership No. 101533 Milind Torawane, IAS

Managing Director DIN No.: 03632394

Vinayak Kudtarkar

General Manager (Finance) & Chief Financial Officer

For and on behalf of the Board

Anil Mukim, IAS

Chairman
DIN No. : 02842064

S. S. Bhatt

Company Secretary & Chief General Manager (Legal & CC)



STANDALONE STATEMENT OF CASH FLOW FOR THE YEAR ENDED 31ST MARCH, 2021

Particulars	TORTHE TEXAL ENDED OF MIXITOR, 2021					
B Cash Flow from Investing Activities Cash Flow from Financing Activities Cash Flow from Financing Activities 22,606.65 (14,585.11) D Effect of unrealised exchange differences on translation of foreign currency cash and cash equivalents (197.12) 85.52 D Effect of unrealised exchange differences on translation of foreign currency cash and cash equivalents at the beginning of the year 4,239.01 19,220.58 D Cash and Cash Equivalents at the head of the year 35,520.94 4,239.01 D Total Cash Flow During the year (A+B+C+D) Or (F-E) 31,281.93 (14,981.57) D CASH FLOW FROM OPERATING ACTIVITIES : Net Profit / (Loss) Before Tax 23,580.42 49,162.42 Adjustments For : Addition / (Deduction) Depreciation and Amortisation Expenses 17,436.06 16,182.95 Interest Income (4,472.36) (5,765.42) Dividend Received (1,574.60) (1,5	Par	ticulars	2020-21	2019-2020		
C Cash Flow from Financing Activities 22,606.65 (14,585.11) D Effect of unrealised exchange differences on translation of foreign currency cash and cash equivalents (197.12) 85.52 E Cash and Cash Equivalents at the beginning of the year 4,239.01 19,220.58 F Cash and Cash Equivalents at the end of the year 35,520.94 4,239.01 G Total Cash Flow During the year (A+B+C+D) Or (F-E) 31,281.93 (14,981.57) A CASH FLOW FROM OPERATING ACTIVITIES: Net Profit / (Loss) Before Tax 23,580.42 49,162.42 Adjustments For: Addition / (Deduction) 17,436.06 16,182.95 Dividend Received (1,574.60) (1,525.92) Interest Income (4,472.36) (5,765.42) Dividend Received (11,574.60) (1,525.92) Interest Expense 819.84 1,404.08 Net (Profit) / Loss on Sale of Property Plant & Equipment 31.96 8.13 Net (Profit) / Loss on Financial Assets designated as FVTPL 2,253.92 87.19 Unrealised exchange (gain)/loss (57.09) 696.06 Provision for Expected credit loss allowances 342.11 571.04 <t< td=""><td>Α</td><td>Cash Flow from Operating Activities</td><td>42,117.23</td><td>62,971.50</td></t<>	Α	Cash Flow from Operating Activities	42,117.23	62,971.50		
D Effect of unrealised exchange differences on translation of foreign currency cash and cash equivalents (197.12) 85.52 E Cash and Cash Equivalents at the beginning of the year 4,239.01 19.220.58 F Cash and Cash Equivalents at the end of the year 35,520.94 4,239.01 31,281.93 (14,981.57) A CASH FLOW FROM OPERATING ACTIVITIES : Net Profit / (Loss) Before Tax 23,580.42 49,162.42 Adjustments For : Addition / (Deduction) Depreciation and Amortisation Expenses 17,436.06 16,182.95 (1,574.60) (1,525.92) Interest Income (4,472.36) (5,765.42) (1,574.60) (1,525.92) Interest Expense 819.84 1,404.08 Net (Profit) / Loss on Sale of Property Plant & Equipment 31.96 8.13 Net (Gain) / Loss arising from Financial Assets designated as FVTPL 2,253.92 87.19 Unrealised exchange (gain)/loss (57.09) 696.06 Provision for Expected credit loss allowances 342.11 571.04 Provision for Gratuity/Leave 826.47 1,212.73 Stores and Spares W/off 66.96 246.85 Sub Total 15,673.27 13,117.69 Operating Profit Before Working Capital Changes 8,139.42 10,760.32 Loans 68.11 (57.30) Other Assets (206.13) (1,434.04) Other Financial Assets (206.13) (1,434.04) Other Financial Assets (206.13) (1,434.04) (109.71) Inventories 1,257.49 (2,008.14) (815.08) Provisions 192.51 128.38 Other Financial Liabilities 1,273.49 (484.06) Cash Generated from Operations Before Tax 47,421.24 69,540.98 Other Taxes Paid (5,504.01) (6,569.48)	В	Cash Flow from Investing Activities	(33,244.83)	(63,453.48)		
Foreign currency cash and Cash Equivalents Cash and Cash Equivalents at the beginning of the year 4,239.01 19,220.58 7 Cash and Cash Equivalents at the end of the year 33,520.94 4,239.01 31,281.93 (14,981.57) 31,281.93 (14,782.95) 31,281.93 (14,782.9	C	Cash Flow from Financing Activities	22,606.65	(14,585.11)		
E Cash and Cash Equivalents at the beginning of the year 3,5,20,94 4,239.01 19,220.58 F Cash and Cash Equivalents at the end of the year 35,520.94 4,239.01 31,281.93 (14,981.57) A CASH FLOW BROM OPERATING ACTIVITIES : Net Profit / (Loss) Before Tax Addition / (Deduction) Depreciation and Amortisation Expenses 17,436.06 16,182.95 Interest Income (4,472.36) (5,765.42) (1,574.60) (1,525.92) Interest Income (1,574.60) (1,525.92) Interest Expense 819.84 1,404.08 Net (Profit) / Loss on Sale of Property Plant & Equipment 31.96 8.13 Net (Gain) / Loss arising from Financial Assets designated as FVTPL 2,253.92 87.19 Unrealised exchange (gain)/loss (57.09) 696.06 Provision for Expected credit loss allowances 342.11 571.04 Provision for Gratuity/Leave 826.47 1,212.73 Stores and Spares W/off 66.96 246.85 Sub Total 15,673.27 13,117.69 Operating Profit Before Working Capital Changes 8,139.42 10,760.32 Loans 68.11 (57.30) Other Assets (206.13) (1,434.04) Other Financial Assets (206.13) (1,434.04) Increase / (Decrease) in Liabilities : Trade Payables and Other Current Liabilities (2,008.14) (815.08) Provisions 192.51 128.38 Other Financial Liabilities (1,873.49 (484.06) Cash Generated from Operations Before Tax 47,421.24 69,540.98 Direct Taxes Paid (5,304.01) (6,569.48)	D					
F Cash and Cash Equivalents at the end of the year 35,520.94 31,281.93 (14,981.57) G Total Cash Flow During the year (A+B+C+D) Or (F-E) 31,281.93 (14,981.57) A CASH FLOW FROM OPERATING ACTIVITIES: Net Profit / (Loss) Before Tax 23,580.42 49,162.42 Adjustments For : Addition / (Deduction) Depreciation and Amortisation Expenses 17,436.06 16,182.95 Interest Income (4,472.36) (5,765.42) Dividend Received (1,574.60) (1,525.92) Interest Expense 819.84 1,404.08 Net (Profit) / Loss on Sale of Property Plant & Equipment 31.96 8.13 Net (Gain) / Loss arising from Financial Assets designated as FVTPL 2,253.92 87.19 Unrealised exchange (gain)/loss (57.09) 696.06 Provision for Expected credit loss allowances 342.11 571.04 Provision for Gratuity/Leave 826.47 1,212.73 Stores and Spares W/off 66.96 246.85 Sub Total 15,673.27 13,117.69 Operating Profit Before Working Capital Changes 39,253.69 62,280.11 Decrease or (Increase) in Assets : 17ade Receivables 8,139.42 10,760.32 Loans 68.11 (57.30) Other Assets (206.13) (1,434.04) Other Financial Assets (206.13) (1,434.04) Other Financial Assets (206.13) (1,434.04) Increase / (Decrease) in Liabilities : 1,873.49 (199.71) Provisions 192.51 128.38 Other Financial Liabilities 1,873.49 (484.06) Cash Generated from Operations Before Tax 47,421.24 69,540.98 Direct Taxes Paid (5,504.01) (6,569.48)			` ′			
Total Cash Flow During the year (A+B+C+D) Or (F-E) 31,281.93 (14,981.57)			•			
A CASH FLOW FROM OPERATING ACTIVITIES: Net Profit / (Loss) Before Tax Adjustments For : Addition / (Deduction) Depreciation and Amortisation Expenses Interest Income (4,472.36) (5,765.42) Dividend Received (1,574.60) (1,555.92) Interest Expense Net (Profit) / Loss on Sale of Property Plant & Equipment 31.96 8.13 Net (Gain) / Loss arising from Financial Assets designated as FVTPL 2,253.92 87.19 Unrealised exchange (gain)/loss (57.09) 696.06 Provision for Expected credit loss allowances 342.11 571.04 Provision for Gratuity/Leave 826.47 1,212.73 Stores and Spares Woff 66.96 246.85 Sub Total 15,673.27 13,117.69 Operating Profit Before Working Capital Changes 39,253.69 62,280.11 Decrease or (Increase) in Assets : Trade Receivables 8,139.42 10,760.32 Loans 68.11 (57.30) Other Assets (206.13) (1,434.04) Other Financial Assets (879.94) (109.71) Inventories 988.23 (727.64) Increase / (Decrease) in Liabilities : Trade Payables and Other Current Liabilities (2,008.14) (815.08) Provisions 192.51 128.38 Other Financial Liabilities (4,879.49) Direct Taxes Paid (5,304.01) (6,569.48)	_		· ·			
Net Profit / (Loss) Before Tax 23,580.42 49,162.42 Adjustments For : Addition / (Deduction) 16,182.95 Depreciation and Amortisation Expenses 17,436.06 16,182.95 Interest Income (4,472.36) (5,765.42) Dividend Received (1,574.60) (1,525.92) Interest Expense 819.84 1,404.08 Net (Profit) / Loss on Sale of Property Plant & Equipment 31.96 8.13 Net (Gain) / Loss arising from Financial Assets designated as FVTPL 2,253.92 87.19 Unrealised exchange (gain)/loss (57.09) 696.06 Provision for Expected credit loss allowances 342.11 571.04 Provision for Expected credit loss allowances 342.11 571.04 Provision for Gratuity/Leave 826.47 1,212.73 Stores and Spares Woff 66.96 246.85 Sub Total 15,673.27 13,117.69 Operating Profit Before Working Capital Changes 39,253.69 62,280.11 Decrease of (Increase) in Assets : (206.13) (1,434.04) Other Assets (206.13) (1,434.04) </td <td>G</td> <td>Total Cash Flow During the year (A+B+C+D) Or (F-E)</td> <td>31,281.93</td> <td>(14,981.57)</td>	G	Total Cash Flow During the year (A+B+C+D) Or (F-E)	31,281.93	(14,981.57)		
Adjustments For : Addition / (Deduction) Depreciation and Amortisation Expenses 17,436.06 16,182.95 Interest Income (4,472.36) (5,765.42) Dividend Received (1,574.60) (1,525.92) Interest Expense 819.84 1,404.08 Net (Profit) / Loss on Sale of Property Plant & Equipment 31.96 8.13 Net (Gain) / Loss arising from Financial Assets designated as FVTPL 2,253.92 87.19 Unrealised exchange (gain)/loss (57.09) 696.06 Provision for Expected credit loss allowances 342.11 571.04 Provision for Gratuity/Leave 826.47 1,212.73 Stores and Spares W/off 66.96 246.85 Sub Total 15,673.27 13,117.69 Operating Profit Before Working Capital Changes 39,253.69 62,280.11 Decrease or (Increase) in Assets : 8,139.42 10,760.32 Loans 68.11 (57.30) Other Assets (206.13) (1,434.04) Other Financial Assets (879.94) (109.71) Inventories 988.23 (727.64) Increase I (Decrease)	Α					
Addition / (Deduction) 17,436.06 16,182.95 Interest Income (4,472.36) (5,765.42) Dividend Received (1,574.60) (1,525.92) Interest Expense 819.84 1,404.08 Net (Profit) / Loss on Sale of Property Plant & Equipment 31.96 8.13 Net (Gain) / Loss arising from Financial Assets designated as FVTPL 2,253.92 87.19 Unrealised exchange (gain)/loss (57.09) 696.06 Provision for Expected credit loss allowances 342.11 571.04 Provision for Gratuity/Leave 826.47 1,212.73 Stores and Spares W/off 66.96 246.85 Sub Total 15,673.27 13,117.69 Operating Profit Before Working Capital Changes 39,253.69 62,280.11 Decrease or (Increase) in Assets : 8,139.42 10,760.32 Loans 68.11 (57.30) Other Assets (206.13) (1,434.04) Other Financial Assets (879.94) (109.71) Increase / (Decrease) in Liabilities : (2,008.14) (815.08) Trade Payables and Other Current Liabilities (2,008.14) (815.08) <t< td=""><td></td><td>Net Profit / (Loss) Before Tax</td><td>23,580.42</td><td>49,162.42</td></t<>		Net Profit / (Loss) Before Tax	23,580.42	49,162.42		
Depreciation and Amortisation Expenses 17,436.06 16,182.95 Interest Income (4,472.36) (5,765.42) Dividend Received (1,574.60) (1,525.92) Interest Expense 819.84 1,404.08 Net (Profit) / Loss on Sale of Property Plant & Equipment 31.96 8.13 Net (Gain) / Loss arising from Financial Assets designated as FVTPL 2,253.92 87.19 Unrealised exchange (gain)/loss (57.09) 696.06 Provision for Expected credit loss allowances 342.11 571.04 Provision for Gratuity/Leave 826.47 1,212.73 Stores and Spares W/off 66.96 246.85 Sub Total 15,673.27 13,117.69 Operating Profit Before Working Capital Changes 39,253.69 62,280.11 Decrease or (Increase) in Assets : Trade Receivables 8,139.42 10,760.32 Loans 68.11 (57.30) Other Assets (206.13) (1,434.04) Other Financial Assets (879.94) (109.71) Inventories 988.23 (727.64) Increase / (Decrease) in Liabilities : Trade Payables and Other Current Liabilities (2,008.14) (815.08) Provisions 192.51 128.38 Other Financial Liabilities (2,304.01) (6,569.48) Direct Taxes Paid (5,304.01) (6,569.48)		Adjustments For :				
Interest Income		Addition / (Deduction)				
Dividend Received (1,574.60) (1,525.92)		Depreciation and Amortisation Expenses	17,436.06	16,182.95		
Interest Expense		Interest Income	(4,472.36)	(5,765.42)		
Net (Profit) / Loss on Sale of Property Plant & Equipment 31.96 8.13 Net (Gain) / Loss arising from Financial Assets designated as FVTPL 2,253.92 87.19 Unrealised exchange (gain)/loss (57.09) 696.06 Provision for Expected credit loss allowances 342.11 571.04 Provision for Gratuity/Leave 826.47 1,212.73 Stores and Spares W/off 66.96 246.85 Sub Total 15,673.27 13,117.69 Operating Profit Before Working Capital Changes 39,253.69 62,280.11 Decrease or (Increase) in Assets: 8,139.42 10,760.32 Loans 68.11 (57.30) Other Assets (206.13) (1,434.04) Other Financial Assets (879.94) (109.71) Increase / (Decrease) in Liabilities: (2,008.14) (815.08) Provisions 192.51 128.38 Other Financial Liabilities 1,873.49 (484.06) Cash Generated from Operations Before Tax 47,421.24 69,540.98 Direct Taxes Paid (5,304.01) (6,569.48)		Dividend Received	(1,574.60)	(1,525.92)		
Net (Gain) / Loss arising from Financial Assets designated as FVTPL 2,253.92 87.19 Unrealised exchange (gain)/loss (57.09) 696.06 Provision for Expected credit loss allowances 342.11 571.04 Provision for Gratuity/Leave 826.47 1,212.73 Stores and Spares W/off 66.96 246.85 Sub Total 15,673.27 13,117.69 Operating Profit Before Working Capital Changes 39,253.69 62,280.11 Decrease or (Increase) in Assets : 8,139.42 10,760.32 Trade Receivables 8,139.42 10,760.32 Loans 68.11 (57.30) Other Assets (206.13) (1,434.04) Other Financial Assets (879.94) (109.71) Increase / (Decrease) in Liabilities : (2,008.14) (815.08) Provisions 192.51 128.38 Other Financial Liabilities 1,873.49 (484.06) Cash Generated from Operations Before Tax 47,421.24 69,540.98 Direct Taxes Paid (5,304.01) (6,569.48)		Interest Expense	819.84	1,404.08		
Unrealised exchange (gain)/loss (57.09) 696.06 Provision for Expected credit loss allowances 342.11 571.04 Provision for Gratuity/Leave 826.47 1,212.73 Stores and Spares W/off 66.96 246.85 Sub Total 15,673.27 13,117.69 Operating Profit Before Working Capital Changes 39,253.69 62,280.11 Decrease or (Increase) in Assets : 8,139.42 10,760.32 Trade Receivables 8,139.42 10,760.32 Loans 68.11 (57.30) Other Assets (206.13) (1,434.04) Other Financial Assets (879.94) (109.71) Inventories 988.23 (727.64) Increase / (Decrease) in Liabilities : (2,008.14) (815.08) Provisions 192.51 128.38 Other Financial Liabilities 1,873.49 (484.06) Cash Generated from Operations Before Tax 47,421.24 69,540.98 Direct Taxes Paid (5,304.01) (6,569.48)		Net (Profit) / Loss on Sale of Property Plant & Equipment	31.96	8.13		
Provision for Expected credit loss allowances 342.11 571.04 Provision for Gratuity/Leave 826.47 1,212.73 Stores and Spares W/off 66.96 246.85 Sub Total 15,673.27 13,117.69 Operating Profit Before Working Capital Changes 39,253.69 62,280.11 Decrease or (Increase) in Assets : 8,139.42 10,760.32 Loans 68.11 (57.30) Other Assets (206.13) (1,434.04) Other Financial Assets (879.94) (109.71) Inventories 988.23 (727.64) Increase / (Decrease) in Liabilities : (2,008.14) (815.08) Provisions 192.51 128.38 Other Financial Liabilities 1,873.49 (484.06) Cash Generated from Operations Before Tax 47,421.24 69,540.98 Direct Taxes Paid (5,304.01) (6,569.48)		Net (Gain) / Loss arising from Financial Assets designated as FVTPL	2,253.92	87.19		
Provision for Gratuity/Leave 826.47 1,212.73 Stores and Spares W/off 66.96 246.85 Sub Total 15,673.27 13,117.69 Operating Profit Before Working Capital Changes 39,253.69 62,280.11 Decrease or (Increase) in Assets: 8,139.42 10,760.32 Loans 68.11 (57.30) Other Assets (206.13) (1,434.04) Other Financial Assets (879.94) (109.71) Inventories 988.23 (727.64) Increase / (Decrease) in Liabilities: (2,008.14) (815.08) Provisions 192.51 128.38 Other Financial Liabilities 1,873.49 (484.06) Cash Generated from Operations Before Tax 47,421.24 69,540.98 Direct Taxes Paid (5,304.01) (6,569.48)		Unrealised exchange (gain)/loss	(57.09)	696.06		
Stores and Spares W/off 66.96 246.85 Sub Total 15,673.27 13,117.69 Operating Profit Before Working Capital Changes 39,253.69 62,280.11 Decrease or (Increase) in Assets : 8,139.42 10,760.32 Loans 68.11 (57.30) Other Assets (206.13) (1,434.04) Other Financial Assets (879.94) (109.71) Increase / (Decrease) in Liabilities : (2,008.14) (815.08) Provisions 192.51 128.38 Other Financial Liabilities 1,873.49 (484.06) Cash Generated from Operations Before Tax 47,421.24 69,540.98 Direct Taxes Paid (5,304.01) (6,569.48)		Provision for Expected credit loss allowances	342.11	571.04		
Sub Total 15,673.27 13,117.69 Operating Profit Before Working Capital Changes 39,253.69 62,280.11 Decrease or (Increase) in Assets : Trade Receivables Loans 68.11 (57.30) Other Assets (206.13) (1,434.04) Other Financial Assets (879.94) (109.71) Inventories 988.23 (727.64) Increase / (Decrease) in Liabilities : (2,008.14) (815.08) Provisions 192.51 128.38 Other Financial Liabilities 1,873.49 (484.06) Cash Generated from Operations Before Tax 47,421.24 69,540.98 Direct Taxes Paid (5,304.01) (6,569.48)		Provision for Gratuity/Leave	826.47	1,212.73		
Operating Profit Before Working Capital Changes 39,253.69 62,280.11 Decrease or (Increase) in Assets : 8,139.42 10,760.32 Trade Receivables 68.11 (57.30) Loans (206.13) (1,434.04) Other Assets (879.94) (109.71) Inventories 988.23 (727.64) Increase / (Decrease) in Liabilities : (2,008.14) (815.08) Provisions 192.51 128.38 Other Financial Liabilities 1,873.49 (484.06) Cash Generated from Operations Before Tax 47,421.24 69,540.98 Direct Taxes Paid (5,304.01) (6,569.48)		Stores and Spares W/off	66.96	246.85		
Decrease or (Increase) in Assets : 8,139.42 10,760.32 Loans 68.11 (57.30) Other Assets (206.13) (1,434.04) Other Financial Assets (879.94) (109.71) Inventories 988.23 (727.64) Increase / (Decrease) in Liabilities : (2,008.14) (815.08) Provisions 192.51 128.38 Other Financial Liabilities 1,873.49 (484.06) Cash Generated from Operations Before Tax 47,421.24 69,540.98 Direct Taxes Paid (5,304.01) (6,569.48)		Sub Total	15,673.27	13,117.69		
Trade Receivables 8,139.42 10,760.32 Loans 68.11 (57.30) Other Assets (206.13) (1,434.04) Other Financial Assets (879.94) (109.71) Inventories 988.23 (727.64) Increase / (Decrease) in Liabilities : (2,008.14) (815.08) Provisions 192.51 128.38 Other Financial Liabilities 1,873.49 (484.06) Cash Generated from Operations Before Tax 47,421.24 69,540.98 Direct Taxes Paid (5,304.01) (6,569.48)		Operating Profit Before Working Capital Changes	39,253.69	62,280.11		
Loans 68.11 (57.30) Other Assets (206.13) (1,434.04) Other Financial Assets (879.94) (109.71) Inventories 988.23 (727.64) Increase / (Decrease) in Liabilities : (2,008.14) (815.08) Provisions 192.51 128.38 Other Financial Liabilities 1,873.49 (484.06) Cash Generated from Operations Before Tax 47,421.24 69,540.98 Direct Taxes Paid (5,304.01) (6,569.48)		Decrease or (Increase) in Assets :				
Other Assets (206.13) (1,434.04) Other Financial Assets (879.94) (109.71) Inventories 988.23 (727.64) Increase / (Decrease) in Liabilities : (2,008.14) (815.08) Provisions 192.51 128.38 Other Financial Liabilities 1,873.49 (484.06) Cash Generated from Operations Before Tax 47,421.24 69,540.98 Direct Taxes Paid (5,304.01) (6,569.48)		Trade Receivables	8,139.42	10,760.32		
Other Financial Assets (879.94) (109.71) Inventories 988.23 (727.64) Increase / (Decrease) in Liabilities : (2,008.14) (815.08) Trade Payables and Other Current Liabilities (2,008.14) (815.08) Provisions 192.51 128.38 Other Financial Liabilities 1,873.49 (484.06) Cash Generated from Operations Before Tax 47,421.24 69,540.98 Direct Taxes Paid (5,304.01) (6,569.48)		Loans	68.11	(57.30)		
Inventories Increase / (Decrease) in Liabilities: Trade Payables and Other Current Liabilities Provisions Other Financial Liabilities Cash Generated from Operations Before Tax Direct Taxes Paid (727.64) (815.08) (2,008.14) (815.08) 192.51 128.38 (484.06) 47,421.24 69,540.98 (5,304.01) (6,569.48)		Other Assets	(206.13)	(1,434.04)		
Increase / (Decrease) in Liabilities: Trade Payables and Other Current Liabilities Provisions Other Financial Liabilities Cash Generated from Operations Before Tax Direct Taxes Paid (2,008.14) (815.08) (192.51		Other Financial Assets	(879.94)	(109.71)		
Trade Payables and Other Current Liabilities (2,008.14) (815.08) Provisions 192.51 128.38 Other Financial Liabilities 1,873.49 (484.06) Cash Generated from Operations Before Tax 47,421.24 69,540.98 Direct Taxes Paid (5,304.01) (6,569.48)		Inventories	988.23	(727.64)		
Provisions 192.51 128.38 Other Financial Liabilities 1,873.49 (484.06) Cash Generated from Operations Before Tax 47,421.24 69,540.98 Direct Taxes Paid (5,304.01) (6,569.48)		Increase / (Decrease) in Liabilities :				
Other Financial Liabilities 1,873.49 (484.06) Cash Generated from Operations Before Tax 47,421.24 69,540.98 Direct Taxes Paid (5,304.01) (6,569.48)		Trade Payables and Other Current Liabilities	(2,008.14)	(815.08)		
Cash Generated from Operations Before Tax 47,421.24 69,540.98 Direct Taxes Paid (5,304.01) (6,569.48)		Provisions	192.51	128.38		
Direct Taxes Paid (5,304.01) (6,569.48)		Other Financial Liabilities	1,873.49	(484.06)		
		Cash Generated from Operations Before Tax	47,421.24	69,540.98		
Net Cash Flow generated from Operating Activities : (Total - A) 42,117.23 62,971.50		Direct Taxes Paid	(5,304.01)	(6,569.48)		
		Net Cash Flow generated from Operating Activities : (Total - A)	42,117.23	62,971.50		

STANDALONE STATEMENT OF CASH FLOW FOR THE YEAR ENDED 31ST MARCH, 2021 (Contd.)

F	OR THE TEAR ENDED 31° WARCH, 2021 (Conta.)	[Rs. in Lakhs]
Pa	rticulars	2020-21	2019-20
В	CASH FLOW FROM INVESTING ACTIVITIES :		
	Payment for Property, Plant & Equipment	(15,692.24)	(41,417.44)
	Payment for Intangible Assets	(58.88)	(0.82)
	Proceeds from disposal of Property, Plant & Equipment	350.64	5.86
	Payment for Capital Work-in-progress	(63,714.97)	(15,959.31)
	Payment for Investment in Joint Venture	(5,400.00)	(12,070.36)
	Payment for Investments	(21,006.05)	-
	Proceed from Sale of Investment	11,730.39	-
	Interest Received	5,471.68	5,230.64
	Dividend Received	1,574.60	1,525.92
	Proceeds/Payment for Deposit	-	7,732.03
	Proceeds/Payment for Short Term Deposits	53,500.00	(8,500.00)
	Net Cash used in Investment Activities - (Total - B)	(33,244.83)	(63,453.48)
C	CASH FLOW FROM FINANCING ACTIVITIES:		
	Interest and Finance charges paid	(871.15)	(1,474.59)
	Dividend paid (including dividend distribution tax)	(5,888.07)	(7,098.00)
	Unpaid Dividend	13.12	15.44
	Proceeds from Non-Current Borrowings	36,054.17	-
	Repayment of Non-Current Borrowings	(6,506.50)	(5,942.31)
	Proceeds/(Repayment) from/(to) Current Borrowings (Net)	(188.28)	(79.01)
	Payment of Lease Rent	(6.64)	(6.64)
	Net Cash used in Financing Activities - (Total - C)	22,606.65	(14,585.11)
D	EFFECT OF UNREALISED EXCHANGE DIFFERENCES ON TRANSLATION		
	OF FOREIGN CURRENCY CASH AND CASH EQUIVALENTS	(197.12)	85.52
Е	CASH AND CASH EQUIVALENTS AT THE BEGINNING OF THE YEAR:		
	Cash and Cheques on Hand	3.51	461.78
	Balances with Banks	4,235.50	2,758.80
	Balances with Financial Institution	-	16,000.00
	Net Cash and Cash Equivalents at the beginning of the year (Total - E)	4,239.01	19,220.58
F	CASH AND CASH EQUIVALENTS AT THE END OF THE YEAR:		
	Cash and Cheques on Hand	3.34	3.51
	Balances with Banks	2,517.60	4,235.50
	Balances with Financial Institution	33,000.00	-
	Net Cash and Cash Equivalents at the end of the year (Total - F)	35,520.94	4,239.01
G	TOTAL CASH FLOW DURING THE YEAR (A+B+C+D) OR (F-E)	31,281.93	(14,981.57)
No	te :-		

The Cash Flow Statement has been prepared under the 'Indirect Method' set out in Ind AS -7 "Statement of Cash Flows".

Previous Year's figures have been regrouped / rearranged to confirm to the current years presentation, wherever necessary.

See accompanying notes forming part of financial statements. 1-47.

As per our attached Report of even date.

For **K. C. Mehta & Co.** Chartered Accountants Firm Reg. No. : 106237W

Vishal P. Doshi

Partner

Membership No. 101533

Milind Torawane, IAS

Managing Director DIN No.: 03632394

Vinayak Kudtarkar

General Manager (Finance) & Chief Financial Officer

For and on behalf of the Board

Anil Mukim, IAS

Chairman DIN No. : 02842064

S. S. Bhatt

Company Secretary & Chief General Manager (Legal & CC)

Place: Gandhinagar Date: 18th May, 2021



STANDALONE STATEMENT OF CHANGES IN EQUITY FOR THE YEAR ENDED 31ST MARCH, 2021

[Rs. in Lakhs]

Particulars	Equity		Retained	l Earnings		Other	Total	Total
	share capital	Capital Reserve	General Reserve	Security premium	Retained Earnings	Compre- hensive Income - Fair value of equity instrument	Other Equity	Equity
Balance as at April 1, 2019	7,343.84	0.24	2,05,233.08	23,423.18	1,37,054.52	56,610.54	4,22,321.56	4,29,665.40
Profit for the year	-	-	-	-	33,284.39	-	33,284.39	33,284.39
Transfer to general reserve	-	-	16,642.00	-	(16,642.00)	-	-	-
Lease Financial Liabilities	-	-	-	-	4.43	-	4.43	4.43
Other comprehensive income for the year	-	-	-	-	(461.42)	4,340.17	3,878.75	3,878.75
Total Comprehensive income for the year	-	-	16,642.00	-	16,185.40	4,340.17	37,167.57	37,167.57
Dividend	-	-	-	-	(5,874.95)	-	(5,874.95)	(5,874.95)
Dividend distribution tax	-	-	-	-	(1,207.61)	-	(1,207.61)	(1,207.61)
Balance as at March 31, 2020	7,343.84	0.24	2,21,875.08	23,423.18	1,46,157.36	60,950.71	4,52,406.57	4,59,750.41
Profit for the year	-	-	-	-	16,685.08	-	16,685.08	16,685.08
Transfer to general reserve	-	-	8,342.54	-	(8,342.54)	-	-	-
Lease Financial Liabilities	-	-	-	-	-	-	-	-
Other comprehensive income for the year	-	-	-	-	(163.87)	67,362.19	67,198.32	67,198.32
Total Comprehensive income for the year	-	-	8,342.54	-	8,178.67	67,362.19	83,883.40	83,883.40
Dividend	-	-	-	-	(5,874.95)	-	(5,874.95)	(5,874.95)
Dividend distribution tax	-	-	-	-	-	-		-
Balance as at March 31, 2021	7,343.84	0.24	2,30,217.62	23,423.18	1,48,461.08	1,28,312.90	5,30,415.02	5,37,758.86

As per our attached Report of even date.

For K. C. Mehta & Co. Chartered Accountants Firm Reg. No. : 106237W

Vishal P. Doshi

Partner

Membership No. 101533

Milind Torawane, IAS

Managing Director DIN No.: 03632394

Vinayak Kudtarkar

General Manager (Finance) & Chief Financial Officer

For and on behalf of the Board

Anil Mukim, IAS

Chairman DIN No.: 02842064

S. S. Bhatt

Company Secretary & Chief General Manager (Legal & CC)

Notes forming part of the Financial Statements

1. GENERAL INFORMATION

Gujarat Alkalies and Chemicals Limited ("the Company") is a multi-product chemical manufacturing Company, having various products in its basket and is one of the leading manufacturer of Caustic Soda Lye.

The Company having CIN L24110GJ1973PLC002247 is a public limited company incorporated and domiciled in India and has its Registered Office at P. O. Petrochemicals – 391346, District Vadodara, Gujarat, India. The equity shares of the Company are listed on the BSE Limited and National Stock Exchange of India Limited.

2. SIGNIFICANT ACCOUNTING POLICIES

2.1. Statement of Compliance

The standalone financial statements have been prepared in accordance with Indian Accounting Standards (Ind AS) as notified under Section 133 of The Companies Act, 2013 (the "Act") read with Companies (Indian Accounting Standards) Rules, 2015 as amended and other relevant provisions of the Act as amended from time to time.

2.2. Application of New Indian Accounting Standard

All the Indian Accounting Standards issued and notified by the Ministry of Corporate Affairs under the Companies (Indian Accounting Standards) Rules, 2015 (as amended) till the financial statements are authorized have been considered in preparing these financial statements. There is no other Indian Accounting Standard that has been issued as of that date but was not mandatorily effective.

2.3. Basis of Preparation of financial statements

The financial statements have been prepared, under the historical cost convention, on the accrual basis of accounting except for certain assets and liabilities which are measured at fair value/amortized cost/ present value at the end of each reporting period as explained in the accounting policies set out below. These accounting policies have been applied consistently over all the periods presented in these financials statements except as mentioned below in 2.6

Historical cost is generally based on the fair value of the consideration given in exchange for goods and services.

2.4. Use of estimates

The preparation of the financial statements in conformity with Ind AS requires management to make estimates, judgements and assumptions. These estimates, judgements and assumptions affect the application of accounting policies and the reported amounts of assets and liabilities, the disclosures of contingent assets and liabilities at the date of the financial statements and reported amounts of revenues and expenses during the period. Application of accounting policies that require critical accounting estimates involving complex and subjective judgements and the use of assumptions in these financial statements have been disclosed in notes below. Accounting estimates could change from period to period. Actual results could differ from these estimates. Appropriate changes in estimates are made as management becomes aware of changes in circumstances surrounding the estimates. Changes in estimates are reflected in the financial statements in the period in which changes are made and if material, then effects are disclosed in the notes to the financial statements.

2.5. Revenue Recognition

2.5.a. Sale of Goods:

The Company derives Revenue primarily from sale of manufactured and traded products being "Chemicals".

Revenue from the sale of products is recognised on satisfaction of performance obligation upon transfer of control of promised products to customers in an amount that reflects the consideration the Company expects to receive in exchange of those products.

The performance obligation to transfer each distinct product consists of supplying the product to a named destination, handling charges and packing charges.

The Company accounts for discounts and incentives to customers as a reduction of revenue based on the proportionate allocation of the discounts / incentives to each of the underlying performance obligation that corresponds to the progress by the customer towards earning the discount / incentive. Also, when the level of discount varies with increase in level of revenue transactions, the Company recognizes the liability based on its estimate of the customer's future purchases. If it is probable that



NOTES TO THE STANDALONE FINANCIAL STATEMENTS

the criteria for the discount will not be met, or if the amount thereof cannot be estimated reliably, then discount is not recognized until the payment is probable and the amount can be estimated reliably. The Company recognizes changes in the estimated amount of obligations for discounts in the period in which the change occurs.

The Company does not expect to have any contracts where the period between the transfer of the promised goods to the customer and payment by the customer exceeds one year. As a consequence, it does not adjust any of the transaction price for the time value of money.

Sale of products excludes amounts of indirect taxes on sales.

2.5.b. Dividend and interest income:

Dividend income from investments is recognised when the shareholder's right to receive the payment has been established.

Interest income from a financial asset is recognised when it is probable that the economic benefits will flow to the Company and the amount of income can be measured reliably. Interest income is accrued on time basis, by reference to the principal outstanding and at the effective interest rate applicable.

2.5.c. Other Operating Income and Other Income:

Revenue with respect to Other Operating Income and Other Income including insurance and other claims are recognised when a reasonable certainty as to its realisation exists.

2.6. Leasing

The Company as a Lessee:

The Company's lease asset class primarily consist of leases for immovable properties. The company assesses whether a contract contains a lease, at inception of a contract. A contract is, or contains, a lease if there is an explicit or implicit identified asset in the contract and Customer controls the use of an identified asset for a period of time in exchange for consideration. To assess whether a contract conveys the right to control the use of an identified asset, the company assesses whether: (1) the contract involves the use of an identified asset (2) the company has substantially all of the economic benefits from use of the asset through the period of the lease and (3) the company has the right to direct the use of the asset.

At the date of commencement of the lease, the

company recognizes a right-of-use asset ("ROU") and a corresponding lease liability for all lease arrangements in which it is a lessee, except for leases with a term of twelve months or less (short-term leases) and low value leases. For these short-term and low value leases, the company recognizes the lease payments as an operating expense on a straight-line basis over the term of the lease.

Certain lease arrangements includes the options to extend or terminate the lease before the end of the lease term. ROU assets and lease liabilities includes these options when it is reasonably certain that they will be exercised.

The ROU assets are initially recognized at cost, which comprises the initial amount of the lease liability adjusted for any lease payments made at or prior to the commencement date of the lease plus any initial direct costs less any lease incentives. They are subsequently measured at cost less accumulated depreciation and impairment losses, if any.

ROU assets are depreciated from the commencement date on a straight-line basis over the shorter of the lease term and useful life of the underlying asset.

ROU assets are evaluated for recoverability whenever events or changes in circumstances indicate that their carrying amounts may not be recoverable. For the purpose of impairment testing, the recoverable amount (i.e. the higher of the fair value less cost to sell and the value-in-use) is determined on an individual asset basis unless the asset does not generate cash flows that are largely independent of those from other assets. In such cases, the recoverable amount is determined for the Cash Generating Unit (CGU) to which the asset belongs.

The lease liability is initially measured at amortized cost at the present value of the future lease payments. The lease payments are discounted using the interest rate implicit in the lease or, if not readily determinable, using the incremental borrowing rates in the country of domicile of these leases. Lease liabilities are remeasured with a corresponding adjustment to the related right of use asset if the company changes its assessment if whether it will exercise an extension or a termination option.

Lease liability and ROU asset have been separately presented in the Balance Sheet and lease payments have been classified as financing cash flows.

Transition

The Company applied the "Modified retrospective approach" on the date of initial application (1st April 2019).

2.7. Foreign Currencies

2.7.a. Functional Currency:

The functional currency of the Company is the Indian rupee. These financial statements are presented in Indian rupees (rounded off to lakhs)

2.7.b. Transactions and translations:

In preparing the financial statements, transactions in currencies other than the Company's functional currency (foreign currencies) are recognised at the rates of exchange prevailing at the dates of the transactions. The date of the transaction for the purpose of determining the exchange rate to use on initial recognition of the related asset, expense or income (or part of it) is the date on which the Company initially recognises the non-monetary asset or non-monetary liability arising from the payment or receipt of advance consideration.At the end of each reporting period, monetary items denominated in foreign currencies are retranslated at the rates prevailing at that date. Non-monetary items carried at fair value that are denominated in foreign currencies are retranslated at the rates prevailing at the date when the fair value was determined. Non-monetary items that are measured in terms of historical cost in a foreign currency are not retranslated.

Exchange differences on monetary items are recognised in profit or loss in the period in which they arise except for exchange differences on foreign currency borrowings relating to assets under construction for future productive use, which are included in the cost of those assets when they are regarded as an adjustment to interest costs on those foreign currency borrowings.

2.8. Borrowing Costs

Borrowing costs directly attributable to the acquisition, construction or production of qualifying assets, which are assets that necessarily take a substantial period of time to get ready for their intended use or sale, are added to the cost of those assets, until such time as the assets are substantially ready for their intended use or sale.

All other borrowing costs are recognised in the statement of profit and loss in the period in which they are incurred.

Borrowing costs consist of interest and other costs that the Company incurs in connection with the borrowing of funds. Borrowing cost also includes exchange differences arising from foreign currency borrowings to the extent regarded as an adjustment to the interest costs. Capitalisation of borrowing costs is suspended and charged to the Statement of Profit and Loss during extended periods when active development activity on the qualifying assets is interrupted.

2.9. Employee Benefits

2.9.a. Short term Employee Benefits:

All employee benefits payable wholly within twelve months of rendering the services are classified as short term employee benefits. Benefits such as salaries, wages, etc. and the expected cost of bonus, Ex-gratia, Leave Travel Allowance, Reimbursement of Medical Expenses, Personal Accident Policy, Deposit Linked Insurance Policy are recognised, undiscounted in the period in which the employee renders the related services.

2.9.b. Post-Employment Benefits:

2.9.b.1. Defined Contribution Plan:

The Company's contribution paid/payable during the year to Provident Fund, Superannuation Fund and other welfare funds are considered as defined contribution plans. The Contribution paid/payable under these plans are recognised in the Statement of Profit and Loss during the period in which the employee renders the services. The above benefits are classified as Defined Contribution Schemes as the Company has no further defined obligations beyond the monthly contributions.

2.9.b.2. Defined Benefit Plans:

The Gratuity Scheme managed by Life Insurance Corporation of India through a Trust is considered as defined benefit plan. The present value of the obligation is determined based on actuarial valuation being carried out at each reporting date using the Projected Unit Credit Method.

Actuarial gains and losses are recognised immediately in other comprehensive income.

Gains or losses on the curtailment or settlement of any defined benefit plan are recognised when the curtailment or settlement occurs.

Past service cost is recognized immediately to the extent that the benefits are already vested and otherwise it is amortized on straight-line basis over



NOTES TO THE STANDALONE FINANCIAL STATEMENTS

the remaining average period until the benefits become vested.

Interest cost is calculated by applying the discount rate to the net balance of the defined benefit obligation and the fair value of plan assets.

The defined retirement benefit obligation recognised in the balance sheet represents the present value of the defined benefit obligation as reduced by plan assets.

2.9.b.3. Long term Employee Benefits:

The obligation for long term employee benefits such as long term compensated absences, long service awards, etc. is recognised in the same manner as in the case of defined benefit plans as mentioned in (b) (ii) above except that the actuarial gains and losses are recognised immediately in the Statement of Profit and Loss.

2.10. Income Taxes

Income tax expense represents the sum of current tax and deferred tax.

2.10.a. Current Tax:

The tax currently payable is based on taxable profit for the year. Taxable profit differs from 'Profit Before Tax' as reported in the Statement of Profit and Loss because of items of income or expense that are taxable or deductible in other years and items that are never taxable or deductible in accordance with applicable tax laws. The Company's current tax is calculated using tax rates that have been enacted or substantively enacted by the end of the reporting period.

2.10.b. Deferred Tax:

Deferred tax is recognised on temporary differences between the carrying amounts of assets and liabilities in the financial statements and the corresponding tax bases used in the computation of taxable profit. Deferred tax liabilities are generally recognised for all taxable temporary differences. Deferred tax assets are generally recognised for all deductible temporary differences, the carry forward of unused tax losses and the carry forward of unused tax credits to the extent that it is probable that taxable profits will be available against which these can be utilised. Such deferred tax assets and liabilities are not recognised if the temporary difference arises from the initial recognition (other than in a business combination) of assets and liabilities in a transaction that affects neither the taxable profit nor the accounting profit. In addition, deferred

tax liabilities are not recognised if the temporary difference arises from the initial recognition of goodwill.

The carrying amount of deferred tax assets is reviewed at the end of each reporting period and reduced to the extent that it is no longer probable that sufficient taxable profits will be available to allow all or part of the deferred tax asset to be recovered.

Deferred tax liabilities and assets are measured at the tax rates that are expected to apply in the period in which the liability is settled or the asset realised, based on tax rates (and tax laws) that have been enacted or substantively enacted by the end of the reporting period.

The measurement of deferred tax liabilities and assets reflects the tax consequences that would follow from the manner in which the Company expects, at the end of the reporting period, to recover or settle the carrying amount of its assets and liabilities.

2.10.c. Current and Deferred Tax for the Year :

Current and deferred tax are recognised in the statement of profit and loss, except when they relate to items that are recognised in Other Comprehensive Income or directly in equity, in which case, the current and deferred tax are also recognised in Other Comprehensive Income or directly in equity respectively.

2.11. Property, Plant and Equipment

Freehold land is carried at historical cost. All other items of property, plant and equipment are stated at historical cost less accumulated depreciation and accumulated impairment losses, if any.

The cost of PPE comprises of its purchase price or its construction cost (net of applicable tax credit, trade discount and rebate if any), Exchange rate variations attributable to the assets and any cost directly attributable to bring the asset into the location and condition necessary for it to be capable of operating in the manner intended by the management and initial estimate of decommissioning costs. Direct costs are capitalized until the asset is ready for use and includes borrowing cost capitalised in accordance with the Company's accounting policy.

Depreciation method, Estimated Useful lives and residual value

The Company depreciates property, plant and

equipment over their estimated useful lives using the straight line method. The estimated useful lives of the assets are as follows:

Asset	Useful Life			
Buildings	20-60 years			
Plant and Equipment	10-40 years			
Office Equipment	3 years			
Furniture and Fixtures	5-10 years			
Vehicles	8-10 years			

Depreciation is recognised so as to write off the cost of assets (other than freehold land and properties under construction) less their residual values over their useful lives, using the straightline method. The estimated useful lives, residual values and depreciation method are reviewed at the end of each reporting period, with the effect of any changes in estimate accounted for on a prospective basis. The useful life as prescribed under Schedule II of the Companies Act, 2013 have been followed except in respect of the following categories of assets, in whose case the life of the assets has been assessed as under based on technical advice, taking into account the nature of the asset, the estimated usage of the asset, the operating condition of the asset, past history of replacement, anticipated technological changes, manufacturers warranties and maintenance support, etc.:

- Remembraning of Membrane cell elements 4 years
- Recoating of Anode and Cathode membrane cell elements - 8 years
- Leasehold land and equipment is amortised over the duration of the lease.

Advances paid towards the acquisition of property, plant and equipment outstanding at each Balance Sheet date is classified as capital advances under Other Non-Current Assets and the cost of the assets not ready for intended use before such date are disclosed under 'Capital work-in-progress'. Subsequent expenditures relating to property, plant and equipment is capitalised only when it is probable that future economic benefits associated with these will flow to the Company and the cost of the item can be measured reliably. Repairs and maintenance costs are recognized in the Statement of Profit and Loss when incurred. The cost and related accumulated depreciation are eliminated from the financial statements upon sale or retirement of the asset and the resultant gains or losses which

are measured as the difference between the net disposal proceeds and the carrying amount of the asset are recognised in the Statement of Profit and Loss when the asset is derecognised. Assets to be disposed off are reported at the lower of the carrying value or the fair value less cost to sell.

2.12. Intangible Assets

Intangible Assets acquired separately:

Intangible assets with finite useful life acquired separately, are recognized only if it is probable that future economic benefits that are attributable to the assets will flow to the enterprise and the cost of assets can be measured reliably. The intangible assets are recorded at cost and are carried at cost less accumulated amortization and accumulated impairment losses, if any.

Amortisation is recognised on a straight-line basis over their estimated useful lives from the date they are available for use. The estimated useful life and amortisation method are reviewed at the end of each reporting period, with the effect of any changes in estimate being accounted for on a prospective basis. Intangible assets with indefinite useful lives that are acquired separately are carried at cost less accumulated impairment losses.

Subsequent expenditures are capitalised only when it is probable that future economic benefits associated with these will flow to the Company and the cost of the item can be measured reliably.

Intangible assets are derecognised on disposal, or when no future economic benefits are expected from use or disposal. Gains or losses arising from derecognition of an intangible asset are determined as the difference between the net disposal proceeds and the carrying amount of the asset and recognised in the Statement of Profit and Loss when the asset is derecognised.

RESEARCH AND DEVELOPMENT

Expenditure on research is recognised as an expense when it is incurred. Expenditure on development which does not meet the criteria for recognition as an intangible asset is recognised as an expense when it is incurred.

Useful Lives of Intangible Assets:

Estimated Useful lives of the Intangible assets are as follows:

Intangible Asset	Useful Life
Capitalised Development	5 Years
Computer Software	8 Years



NOTES TO THE STANDALONE FINANCIAL STATEMENTS

2.13. Impairment of Tangible and Intangible Assets other than Goodwill

Intangible assets and property, plant and equipment are evaluated for recoverability whenever events or changes in circumstances indicate that their carrying amounts may not be recoverable. For the purpose of impairment testing, the recoverable amount is determined on an individual asset basis unless the asset does not generate cash flows that are largely independent of those from other assets. In such cases, the recoverable amount is determined for the cash generating unit to which the asset belongs.

Recoverable amount is the higher of fair value less costs of disposal and value in use. In assessing value in use, the estimated future cash flows are discounted to their present value using a pre-tax discount rate that reflects current market assessments of the time value of money and the risks specific to the asset for which the estimates of future cash flows have not been adjusted.

If such assets are considered to be impaired. the impairment is recognized in the Statement of Profit and Loss and is measured by the amount by which the carrying value of the assets exceeds the estimated recoverable amount of the asset. An impairment loss is reversed in the Statement of Profit and Loss if there has been a change in the estimates used to determine the recoverable amount. The carrying amount of the asset is increased to its revised recoverable amount, provided that this amount does not exceed the carrying amount that would have been determined (net of any accumulated amortization or depreciation) had no impairment loss been recognized for the asset in prior years. After a reversal, the depreciation charge is adjusted in future periods to allocate the asset's revised carrying amount, less any residual value, on a systematic basis over its remaining useful life.

2.14. Inventories

Inventories are stated at the lower of cost and net realisable value after providing for obsolescence, if any. Net realisable value represents the estimated selling price for inventories in the ordinary course of business less all estimated costs of completion and estimated costs necessary to make the sale. Cost of inventories comprises of cost of purchase (net of recoverable taxes), cost of conversion and other costs including manufacturing overheads incurred in bringing them to their respective present location

and condition.Raw materials and other supplies held for use in production of finished products are not written down below cost except in cases where material prices have declined and it is estimated that the cost of the finished products will exceed their net realizable value.

Inventory cost formula is as under:

Inventories	Basis of Valuation and Cost Formula
Raw material	Landed cost at weighted average basis
Raw Material (Goods in transit)	At Cost on Basic Price
Work in Progress	Raw material, labour and appropriate proportion of manufacturing expenses and overheads as per stage of completion at weighted average.
Finished Goods (Including in Transit)	Raw material, labour and appropriate proportion of manufacturing expenses and overheads at weighted average.
Stores, spares, packing materials	Landed Cost Weighted average basis

2.15. Provisions, Contingent Liabilities and Contingent Assets

Provisions are recognised when the Company has a present obligation (legal or constructive) as a result of a past event, it is probable that an outflow of resources embodying economic benefits will be required to settle the obligation, and a reliable estimate can be made of the amount of the obligation.

The amount recognised as a provision is the best estimate of the consideration required to settle the present obligation at the end of the reporting period, taking into account the risks and uncertainties surrounding the obligation. When a provision is measured using the cash flows estimated to settle the present obligation, its carrying amount is the present value of those cash flows (when the effect of the time value of money is material). If the time value of money is material, Provisions are discounted using pre-tax discount rate and when discounting is used, increase in the provision with the passage of time is recognised as a finance cost in the statement of Profit and Loss account.

A contingent liability is (a) a possible obligation that arises from past events and whose existence will be confirmed only by the occurrence or non-occurrence of one or more uncertain future events not wholly within the control of the entity or (b) a present obligation that arises from past events but is not recognised because (i) it is not probable that an outflow of resources embodying economic benefits will be required to settle the obligation or (ii) the amount of the obligation can not be measured with sufficient reliability.

Contingent liabilities are disclosed in the Financial Statements by way of notes to accounts, unless possibility of an outflow of resources embodying economic benefit is remote.

A contingent asset is a possible asset that arises from the past events and whose existence will be confirmed only by the occurrence or non-occurrence of one or more of uncertain future events not wholly within the control of the entity.

Contingent assets are disclosed in the Financial Statements by way of notes to accounts when an inflow of economic benefits is probable.

2.16. Financial Instruments

The Company determines the classification of its financial assets and liabilities at initial recognition. The classification depends on the Company's business model for managing the financial assets and the contractual terms of the cash flows.

Initial Recognition and Measurement:

The Company recognizes financial assets and financial liabilities when it becomes a party to the contractual provisions of the instrument. All financial assets and liabilities are recognized at fair value on initial recognition, except for trade receivables which are initially measured at transaction price. Transaction costs that are directly attributable to the acquisition or issue of financial assets and financial liabilities that are not at fair value through profit or loss, are added to or deducted from the fair value on initial recognition. Regular way purchase and sale of financial assets are accounted for at trade date.

Effective interest method

The effective interest method is a method of calculating the amortised cost of a financial instrument and of allocating interest income or expense over the relevant period. The effective interest rate is the rate that exactly discounts future cash receipts or payments through the expected life of the financial instrument, or where appropriate, a shorter period.

Subsequent Measurement

2.16.a. Non-derivative financial instruments:

2.16.a.1. Cash and Cash equivalents:

The Company considers all highly liquid financial instruments, which are readily convertible into known amounts of cash that are subject to an insignificant risk of change in value and having original maturities of three months or less from the date of purchase, to be cash equivalents. Cash and cash equivalents consist of balances with banks which are unrestricted for withdrawal and usage.

2.16.a.2. Financial assets carried at amortised cost:

A financial asset is subsequently measured at amortised cost if it is held within a business model whose objective is to hold the asset in order to collect contractual cash flows and the contractual terms of the financial asset give rise on specified dates to cash flows that are solely payments of principal and interest on the principal amount outstanding.

2.16.a.3. Financial assets at fair value through Other Comprehensive Income (FVTOCI):

A financial asset is subsequently measured at fair value through Other Comprehensive Income if it is held within a business model whose objective is achieved by both collecting contractual cash flows and selling financial assets and the contractual terms of the financial asset give rise on specified dates to cash flows that are solely payments of principal and interest on the principal amount outstanding. The Company has made an irrevocable election for its investments which are classified as equity instruments to present the subsequent changes in fair value in Other Comprehensive Income based on its business model.

On derecognition of such Financial assets, cumulative gain or loss previously recognised in Other Comprehensive Income is not reclassified from the equity to statement of Profit and Loss.

2.16.a.4. Financial assets at fair value through profit or loss(FVTPL) :

A financial asset which is not classified in any of the above categories are subsequently measured at fair value through profit or loss.

2.16.a.5. Investment in Joint Venture:

A joint venture is a joint arrangement whereby the parties that have joint control of the arrangement have rights to the net assets of the joint arrangement. Joint control is the contractually agreed sharing of control of an arrangement, which exists only



NOTES TO THE STANDALONE FINANCIAL STATEMENTS

when decisions about the relevant activities require unanimous consent of the parties sharing control. The Company accounts for its investment in joint venture at cost.

2.16.a.6. Financial liabilities:

Financial liabilities are subsequently carried at amortized cost using the effective interest method. For trade and other payables maturing within one year from the Balance Sheet date, the carrying amounts approximate fair value due to the short maturity of these instruments. Interest bearing issued debt are initially measured at fair value and are subsequently measured at amortised cost using the effective interest rate method.

2.16.a.7. Derecognition of financial instruments:

The Company derecognizes a financial asset when the contractual rights to the cash flows from thefinancial asset expire or it transfers the financial asset and the transfer qualifies for derecognition under Ind AS 109. On derecognition of Financial assets (except as mentioned in 2.17.a.3), the difference between the carrying amount and the consideration received is recognised in the statement of Profit and Loss account. A financial liability (or a part of a financial liability) is derecognized from the Company's Balance Sheet when the obligation specified in the contract is discharged or cancelled or expires.

2.16.a.8. Offsetting Financial Instruments

Financial assets and liabilities are offset and the net amount is presented in the Balance Sheet when there is a legally enforceable right to offsetthe recognised amounts and there is an intention to settle on a net basis or realise the asset and settle the liability simultaneously.

2.17. Share capital

Ordinary Shares:

Ordinary shares are classified as equity. Incremental costs directly attributable to the issuance of new ordinary shares are recognized as a deduction from equity, net of any tax effects.

2.18. Fair Value Measurement

Fair value is the price that would be received to sell an asset or paid to transfer a liability in an orderly transaction between market participants at the measurement date. The fair value measurement is based on the presumption that the transaction to sell the asset or transfer the liability takes place either:

 In the principal market for the asset or liability, or In the absence of a principal market, in the most advantageous market for the asset or liability.

The principal or the most advantageous market must be accessible by the Company.

The fair value of an asset or a liability is measured using the assumptions that market participants would use when pricing the asset or liability, assuming that market participants act in their best economic interest

The Company uses valuation techniques that are appropriate in the circumstances and for which sufficient data are available to measure fair value, maximizing the use of relevant observable inputs and minimizing the use of unobservable inputs.

All assets and liabilities for which fair value is measured or disclosed in the financial statements are categorized within the fair value hierarchy, described as follows, which gives highest priority to quoted prices in active markets and the lowest priority to unobservable inputs.

Level 1 — Quoted (unadjusted) market prices in active markets for identical assets or liabilities.

Level 2 — Valuation techniques for inputs other than quoted prices included within Level 1 that are observable for the asset or Liability either directly or indirectly.

Level 3 — Valuation techniques for inputs that areunobservable for the asset or liability.

For the purpose of fair value disclosures, the Company has determined classes of assets and liabilities on the basis of the nature, characteristics and risks of the asset or liability and the level of the fair value hierarchy as explained above.

2.19. Impairment of Financial Assets

The Company recognizes loss allowances using the Expected Credit Loss (ECL) model for the financial assets which are not measured atfair value through profit or loss. Loss allowance for trade receivables with no significant financing component is measured at an amount equal to lifetime ECL. For all other financial assets, expected credit losses are measured at an amount equal to the 12-month ECL, unless there has been a significant increase in credit risk from initial recognition in which case those are measured at lifetime ECL. The amount of expected credit losses (or reversal) that is required to adjust the loss allowance at the reporting date to the amount that is required to be recognised as an impairment gain or loss in the statement of profit and loss.

ECL is the difference between all contractual cash flows that are due to the Company in accordance with the contract and all the cash flows that the entity expects to receive, discounted at the effective interest rate.

ECL are measured taking into account the time value of money and other reasonable information available as a result of past events, current conditions and forecasts of future economic conditions.

For Trade receivables, the Company uses a provision matrix to measure lifetime ECL on its portion of trade receivables. The provision matrix is prepared based on historically observed default rates over the expected life of trade receivables and is adjusted for forward looking estimates.

2.20. Earnings per share

Basic earnings per share iscomputed by dividing the profit or loss attributable to equity shareholders of the Company by the weighted average number of equity shares outstanding during the period. Diluted earnings per share is computed by dividing the profit after tax by the weighted average number of equity shares considered for deriving the basic earnings per share and the weighted average number of equity shares that could have been issued upon conversion of all dilutive potential equity shares.

2.21. Operating Segments

Operating segments are identified and reported taking into account the different risks and returns, the organization structure and the internal reporting systems. The Company operates in one reportable business segments i.e. "Chemicals".

2.22. Cash Flow Statement

Cash flows are reported using the indirect method, whereby profit before tax is adjusted for the effects of transactions of a non-cash nature, any deferrals or accruals of past or future operating cash receipts or payments and item of income or expenses associated with investing or financing cash flows. The cash flows are segregated into operating, investing and financing activities.

2.23. Current/non-current classification

The Company presents assets and liabilities in the balance sheet based on current/non-current classification. An asset is treated as current if it satisfies any of the following conditions:

- Expected to be realised or intended to be sold or consumed in normal operating cycle
- Held primarily for the purpose of trading

- Expected to be realised within twelve months after the reporting period
- Cash or cash equivalent unless restricted from being exchanged or used to settle a liability for at least twelve months after the reporting period

All other assets are classified as non-current.

A liability is current if it satisfies any of the following conditions:

- Expected to be settled in normal operating cycle
- Held primarily for the purpose of trading
- is due to be settled within twelve months after the reporting period
- There is no unconditional right to defer the settlement of the liability for at least twelve months after the reporting period

The company classifies all other liabilities as non-current.

The operating cycle is the time between the acquisition of assets for processing and their realisation in cash and cash Equivalents. The Company has identified twelve months as its operating cycle.

2.24. Non-Current Assets held for Sale

Non-current assets or disposal groups are classified as held for sale if their carrying amounts will be recovered principally through a sale transaction rather than through continuing use. This condition is regarded as met only when the sale is highly probable and the asset or disposal group is available for immediate sale in its present condition subject only to terms that are usual and customary for sales of such assets. Management must be committed to the sale, which should be expected to qualify for recognition as a completed sale within one year from the date of classification as held for sale, and actions required to complete the plan of sale should indicate that it is unlikely that significant changes to the plan will be made or that the plan will be withdrawn.

Non-current assets or disposal groups classified as held for sale are measured at the lower of carrying amount and fair value less costs to sell. Property, plant and equipment and intangible assets are not depreciated or amortized once classified as held for sale.

The Company classifies Non-Current Assets as held for sale if their carrying amounts will be recovered principally through a sale rather than through continuing use of the assets and actions required to complete such sale indicate that it is



NOTES TO THE STANDALONE FINANCIAL STATEMENTS

unlikely that significant changes to the plan to sell will be made or that the decision to sell will be withdrawn. Also, such assets are classified as held for sale only if the management expects to complete the sale within one year from the date of classification.

Non-current assets or disposal groups classified as held for sale are measured at the lower of carrying amount and fair value less costs to sell.

2.25. Critical accounting judgements, assumptions and Key sources of estimation uncertainty:

The preparation of the Company's financial statements requires management to make judgements, estimates and assumptions that affect the reported amounts of revenues, expenses, assets and liabilities, and the accompanying disclosures, and the disclosure of contingent liabilities at the date of the financial statements. Estimates and assumptions are continuously evaluated and are based on management's experience and other factors, including expectations of future events that are believed to be reasonable under the circumstances. Uncertainty about these assumptions and estimates could result in outcomes that require a material adjustment to the carrying amount of assets or liabilities affected in future periods.

Key source of judgments, assumptions and estimates in the preparation of the Financial Statements which may cause a material adjustment to the carrying amounts of assets and liabilities within the next financial year, are in respect of useful lives of Property, Plant and Equipment, impairment, employee benefit obligations, provisions, provision for income tax, measurement of deferred tax assets and contingent assets & liabilities, Stores & Spares Written off.

2.25.a. Critical judgments in applying accounting policies

The following are the critical judgements, apart from those involving estimations (Refer note2.25.b),that the Management have made in the process of applying the Company's accounting policies and that have the significant effect on the amounts recognized in the Financial Statements.

2.25.a.1. Determining whether an arrangement contain leases and classification of leases

Ind AS 116 requires lessees to determine the lease term as the non-cancellable period of a lease adjusted with any option to extend or terminate the lease, if the use of such option is reasonably certain. The company makes an assessment on

the expected lease term on a lease-by-lease basis and thereby assesses whether it is reasonably certain that any options to extend or terminate the contract will be exercised. In evaluating the lease term, the Company considers factors such as any significant leasehold improvements undertaken over the lease term, costs relating to the termination of the lease and the importance of the underlying asset to operations taking into account the location of the underlying asset and the availability of suitable alternatives. The lease term in future periods is reassessed to ensure that the lease term reflects the current economic circumstances.

2.25.b. Key sources of estimates and assumptions

Information about estimates and assumptions that have the significant effect on recognition and measurement of assets, liabilities, income and expenses is provided below. Actual results may differ from these estimates.

2.25.b.1. Defined benefit obligation (DBO)

The cost of the defined benefit gratuity plan and the present value of the gratuity obligation are determined using actuarial valuations being carried out at reporting date. An actuarial valuation involves making various assumptions that may differ from actual developments in the future. These include the determination of the discount rate, Salary escalation rate, expected rate of return on asset and mortality rates. Due to the complexities involved in the valuation and its long-term nature, a defined benefit obligation is highly sensitive to changes in these assumptions. All assumptions are reviewed at each reporting date.

The parameter most subject to change is the discount rate. In determining the appropriate discount rate, the management considers the interest rates of government bonds in currencies consistent with the currencies of the post-employment benefit obligation. The mortality rate is based on publicly available mortality tables for the specific countries. Those mortality tables tend to change only at interval in response to demographic changes. Future salary increases and gratuity increases are based on expected future inflation rates for the respective countries.

2.25.b.2. Contingent Liabilities and Assets

Contingent liabilities may arise from the ordinary course of business in relation to claims against the Company, including legal, contractor, land access and other claims. By their nature, contingencies will be resolved only when one or more uncertain future

events occur or fail to occur. The assessment of the existence, and potential quantum, of contingencies inherently involves the exercise of significant judgment and the use of estimates regarding the outcome of future events.

2.25.b.3. Allowance for impairment of trade receivables

The expected credit loss is mainly based on the ageing of the receivable balances and historical experience. The receivables are assessed on an individual basis assessed for impairment collectively, depending on their significance. Moreover, trade receivables are written off on a case-to-case basis if deemed not to be collectible on the assessment of the underlying facts and circumstances.

2.25.b.4. Impairment of non-financial assets

Evaluation for impairment requires use of judgment, estimates and assumptions.

The evaluation of applicability of indicators of impairment of assets requires assessment of external factors (significant decline in asset's value, significant changes in the technological, market, economic or legal environment, market interest rates etc.) and internal factors (obsolescence or physical damage of an asset, poor economic performance of the asset etc.) which could result in significant change in recoverable amount of the Property, Plant and Equipment.

The Company assesses at each reporting date whether there is an indication that an asset may be impaired. If any indication exists, or when annual impairment testing for an asset is required, the Company estimates the asset's recoverable amount. An asset's recoverable amount is the higher of an asset's or CGU's fair value less costs of disposal and its value in use. It is determined for an individual asset, unless the asset does not generate cash inflows that are largely independent of those from other assets or groups of assets. Where the carrying amount of an asset or CGU exceeds its recoverable amount, the asset is considered impaired and is written down to its recoverable amount.

In assessing value in use, the estimated future cash flows are discounted to their present value using a pre-tax discount rate that reflects current market assessments of the time value of money and the risks specific to the asset. In determining fair value less costs of disposal, recent market transactions are taken into account. If no such transactions can be identified, an appropriate valuation model is used. These calculations are corroborated by

valuation multiples, quoted share prices for publicly traded subsidiaries or other available fair value indicators

2.25.b.5. Income taxes :

Significant judgements are involved in determining the provision for income taxes, including amount expected to be paid / recovered for uncertain tax positions.

2.25.b.6. Recognition of Deferred tax assets:

Deferred Tax Assets (DTA) are recognized for the unused tax losses/credits to the extent that it is probable that taxable profit will be available against which the losses will be utilized. Management judgement is required to determine the amount of deferred tax assets that can be recognized, based upon the likely timing and the level of future taxable profits together with future tax planning strategies.

2.25.b.7. Useful lives and residual value of property, plant and equipment :

The Company reviews the useful life and residual value of property, plant and equipment at the end of each reporting period. This reassessment may result in change in depreciation expense in future periods.

2.25.b.8. Dismantling cost of property, plant and equipment :

The company estimates assets retirement obligation on estimate basis for property, plant and equipment. Estimation is done by the management considering size of the asset and its useful life in line with industry practices.

2.25.b.9. Stores and spares inventories :

The Company's manufacturing process is continuous and highly mechanic with wide range of different types of plant and machineries. The Company keeps stores and spares as standby to continue the operations without any disruption. Considering wide range of stores and spares and long lead time for procurement of it and based on criticality of spares, the Company believes that net realizable value would be more than cost.

2.25.b.10. Fair value of investments:

The Company has invested in the equity instruments of various companies. The valuation exercise of unquoted equity instruments carried out by the Company with the help of an independent valuer, etc. has estimated fair value at each reporting period based on available historical annual reports and other information in the public domain.



NOTES TO THE STANDALONE FINANCIAL STATEMENTS

PROPERTY, PLANT AND EQUIPMENT AND CAPITAL WORK IN PROGRESS

		[Rs. in Lakhs]
Particulars	As at 31.03.2021	As at 31.03.2020
Carrying Amounts of :		
Land Freehold	102.75	102.75
Buildings	16,811.07	15,121.46
Plant and equipment	2,31,581.76	2,35,781.10
Plant and equipment under Finance Lease	384.01	398.37
Computer Equipments	621.31	316.98
Furniture and Fixture	558.32	342.70
Vehicles	61.74	50.17
	2,50,120.96	2,52,113.53
Right of use asset	8,031.94	8,289.67
	8,031.94	8,289.67
	2,58,152.90	2,60,403.20
Capital Work-In-Progress	1,10,941.76	44,516.32
	1,10,941.76	44,516.32
Total	3,69,094.66	3,04,919.52

Fixed Assets	Land Freehold	Right of Use Assets (Ref. Note No.3.1)	Buildings	Plant & Equipment	Plant & Equipment Under Lease	Computer Equip- ments	Furniture & Fixture	Vehicles	Recoating/ Rememb- raning	Total
Cost										
As at April 1, 2019	102.75	3,903.90	14,563.34	2,50,251.55	464.65	1,056.77	692.62	190.73	7,010.07	2,78,236.38
Additions	-	4,761.12	3,459.29	37,724.35	-	28.96	56.45	-	48.94	46,079.11
Adjustment	-	-	-	-	-	-	-	-	-	-
Deductions	-	-	-	(5.31)	(0.95)	(28.09)	-	(2.81)	-	(37.16)
Effect of Exchange difference	-	-	-	1,075.95	-	-	-	-	-	1,075.95
As at March 31, 2020	102.75	8,665.02	18,022.63	2,89,046.54	463.70	1,057.64	749.07	187.92	7,059.01	3,25,354.28
Additions	-	-	2,681.30	12,270.03	-	467.89	308.18	26.04	-	15,753.44
Adjustment	-	-	-	-	-	-	-	-	-	-
Deductions	-	-	(53.46)	(596.83)	(1.29)	(211.47)	-	(6.55)	-	(869.60)
Effect of Exchange difference	-	-	-	(291.15)	-	-	-	-	-	(291.15)
As at March 31, 2021	102.75	8,665.02	20,650.47	3,00,428.59	462.41	1,314.06	1,057.25	207.41	7,059.01	3,39,946.97

3 PROPERTY, PLANT AND EQUIPMENT AND CAPITAL WORK IN PROGRESS (Contd.)

Fixed Assets	Land Freehold	Right of Use Assets (Ref. Note No.3.1)	Buildings	Plant & Equipment	Plant & Equipment Under Lease	Computer Equip- ments	Furniture & Fixture	Vehicles	Recoating/ Rememb- raning	Total
Depreciation & Impairment										
As at April 1, 2019	-	117.62	2,301.12	40,385.82	52.26	575.84	331.16	127.57	5,003.56	48,894.95
Depreciation for the year	-	257.73	600.05	14,160.07	13.07	185.45	75.21	12.72	775.00	16,079.30
Adjustment	-	-	-	-	-	-	-	-	-	-
Deductions	-	-	-	-	-	(20.63)	-	(2.54)	-	(23.17)
Effect of Foreign currency exchange difference	-	-	-	-	-	-	-	-	-	-
As at March 31, 2020	-	375.35	2,901.17	54,545.89	65.33	740.66	406.37	137.75	5,778.56	64,951.08
Depreciation for the year	-	257.73	947.29	15,314.90	13.07	152.87	92.56	13.80	537.77	17,329.99
Adjustment	-	-	-	(156.14)	-	-	-	-	-	(156.14)
Deductions	-	-	(9.06)	(115.14)	-	(200.78)	-	(5.88)	-	(330.86)
As at March 31, 2021	-	633.08	3,839.40	69,589.51	78.40	692.75	498.93	145.67	6,316.33	81,794.07
Net Block										
As at March 31, 2021	102.75	8,031.94	16,811.07	2,30,839.08	384.01	621.31	558.32	61.74	742.68	2,58,152.90
As at March 31, 2020	102.75	8,289.67	15,121.46	2,34,500.65	398.37	316.98	342.70	50.17	1,280.45	2,60,403.20

^{3.1} Right of Use Assets amortised during Financial Year 2020-21 of Rs. 257.73 lakhs (Ref. Note 2.6).

^{3.2} The lease deed in respect of Plot No. 3 for the partial land admeasuring 44,032 sq. mtrs acquired at Dahej Complex having value of Rs.15.86 lakhs is pending for execution.

^{3.3} Borrowing Cost capitalised during the year Rs. 23.57 lakhs (Previous Year: Rs. Nil Lakhs) for acquisition of Long Term Assets.



NOTES TO THE STANDALONE FINANCIAL STATEMENTS

4 OTHER INTANGIBLE ASSETS AND INTANGIBLE ASSETS UNDER DEVELOPMENT

[Rs. in		
Particulars	As at 31.03.2021	As at 31.03.2020
Carrying Amounts of:		
Computer Software	532.88	580.07
	532.88	580.07

Other Intangible Assets	Computer Software
Cost	
As at April 1, 2019	804.59
Additions	0.82
As at March 31, 2020	805.41
Additions	58.88
As at March 31, 2021	864.29
Accumulated amortisation and impairment	
As at April 1, 2019	121.69
Amortisation expense	103.65
As at March 31, 2020	225.34
Amortisation expense	106.07
As at March 31, 2021	331.41
Net Block	
As at March 31, 2021	532.88
As at March 31, 2020	580.07

5 INVESTMENT IN JOINT VENTURE

[Rs. in Lakhs]

Particulars	Nos.	Face Value Rs.	As at 31.03.2021	Nos.	As at 31.03.2020
Unquoted Investments (all fully paid): Investment in fully paid Equity Shares of GACL-NALCO Alkalies & Chemicals Pvt. Ltd.	41,40,00,000	10	41,400.00	36,00,00,000	36,000.00
GRAND TOTAL			41,400.00		36,000.00

Details and financial information of joint venture

Name of Joint Venture	Principal activity	Place of incorporation and principal place of business	Proportion of ownership intere and voting rights held by the Company	
			As at 31.03.2021	As at 31.03.2020
GACL-NALCO Alkalies & Chemicals Pvt. Ltd.	Manufacture and Sale of Chlor-Alkali Products	India	60%	60%

For Method of Accounting Refer Note- 2.16.a.5



NOTES TO THE STANDALONE FINANCIAL STATEMENTS

6 OTHER INVESTMENTS

Particulars			As at		is. III Lakiisj
T di Nodidi 5	Face Value	31 (3.2021	31.03.	
	Rs.	Quantity	Amount	Quantity	Amount
Non - Current :	11.3.	Quantity	Amount	Quantity	Amount
1 Investment in Equity Instruments (Quoted) - FVTOCI: a Gujarat Industries Power Company Limited b Gujarat State Fertilizers and Chemicals Limited c Gujarat Lease Financing Limited d Gujarat Gas Limited Total - 1 (Quoted)	10 2 10 2	2,30,88,980 75,00,000 2,50,000 2,13,15,785	17,489.90 6,097.50 6.25 1,17,119.58 1,40,713.23	2,30,88,980 75,00,000 2,50,000 2,13,15,785	11,521.40 2,741.25 3.50 49,207.49 63,473.64
,			1,40,713.23		03,473.04
2 Investment in Equity Instruments (Unquoted) - FVTOCI: a Gujarat Data Electronics Limited Less: - Provision for Diminution in the value of Investment	10	40,000	4.00 (4.00)	40,000	4.00 (4.00)
b Gujarat Venture Finance Limited c Gujarat Guardian Limited d Gujarat State Petroleum Corporation Limited e Gujarat Chemical Port Terminal Company Limited f Vadodara Enviro Channel Limited g Gujarat State Electricity Corporation Limited h Vadodara Jal Sanchay Private Limited	10 10 1 1 10 10	1,80,000 74,25,000 2,15,43,200 6,13,90,000 7,151 1 3,00,000	345.80 6,482.03 2,126.31 12,885.76 408.22 0.00 30.00	1,80,000 74,25,000 2,15,43,200 6,13,90,000 7,151 1	304.63 10,631.86 1,854.87 11,645.69 441.61 0.00
Total - 2 (Unquoted)			22,278.12		24,878.66
GRAND TOTAL			1,62,991.35		88,352.30
Current: (A) Investment in Equity Instruments (Quoted) - FVTPL: 1 IDBI Bank Ltd. Total - A (B) Investment in Government Securities (Unquoted):	10	3,18,800	122.90 122.90 1,556.67 0.20	3,18,800	61.53 61.53
(Pledged for renewal licence)- amortised cost Total - B			1,556.87		0.20
 (C) Investment In Pvt. Bond Securities (Unquoted) - FVTPL (Refer Note No. 6.1) (D) Investment In Mutual Fund Securities (Unquoted) - 			3,450.80		- 0.20
FVTPL (Refer Note No. 6.1) GRAND TOTAL			12.32 5 142 89		61 73
Aggregate Carrying Value of current quoted investments			5,142.89 122.90		61.73 61.53
Aggregate Carrying Value of non-current quoted investments Total Aggregate Carrying Value of quoted investments			1,40,713.23 1,40,836.13		63,473.64 63,535.17
Aggregate Market Value of current quoted investments Aggregate Market Value of non-current quoted investments Total Aggregate Market Value of quoted investments			122.90 1,40,713.23 1,40,836.13		61.53 63,473.64 63,535.17
Aggregate Carrying Value of current unquoted investments Aggregate Carrying Value of non-current unquoted investments Total Aggregate Carrying Value of unquoted investments			5,019.79 22,278.12 27,297.91		24,878.66 24,878.66
Aggregate amount of impairment in value of Investments Category-wise other Investments - as per Ind AS 109 classification:- Financial assets carried at fair value through profit or loss (FVTPL)			4.00 5,142.69		4.00 61.53
Financial assets carried at amortised cost (Govt. Securities) Financial assets measured at fair value through other			0.20		0.20
comprehensive income (FVTOCI) (Equity Instruments)			1,62,991.35		88,352.30

6.1 The corpus of the provident fund of the employees was being managed by the GACL Employees' Provident Fund Trust ("EPF Trust"), which was registered with the Employees' Provident Fund Organisation (EPFO) and exempted under the Employees' Provident Fund Scheme, 1952. The Company resolved to transfer the provident fund management and administration to the Employees' Provident Fund Office ("EPFO") and thus, the Company and EPF Trust have transferred the entire corpus standing to the credit of EPF Trust amounting to Rs.24,290.00 lakhs to EPFO including the required funds to meet this obligation. Consequently, the EPF Trust ceases to manage the GACL employee's provident fund and all the investments held by EPF trust have been taken over by the Company at fair value on initial measurement and are also subsequently classified to be measured at fair value through profit and loss.

7 LOANS

[Rs. in Lakhs]

Particulars	As at 31.03.2021	As at 31.03.2020
LOANS RECEIVABLE :		
Non-Current:		
Unsecured - Considered Good :		
Loans to Employees	88.54	109.79
Loans to Officers	5.58	9.06
Total:	94.12	118.85
Current:		
Unsecured - Considered Good :		
Inter Corporate Deposit with Gujarat State Financial Services Ltd.	7,500.00	61,000.00
(Related party - Refer Note-37)	·	
Loans to Employees	147.16	189.55
Loans to Officers	3.48	4.47
Total:	7,650.64	61,194.02

8 OTHER FINANCIAL ASSETS

		[113. III Lakiis]
Particulars	As at 31.03.2021	As at 31.03.2020
Non - Current :		
Unsecured - Considered Good :		
Security Deposits	2,361.86	2,140.74
Total:	2,361.86	2,140.74
Current:		
Unsecured - Considered Good :		
Security Deposits	346.24	306.69
Amount receivable from DGVCL for Wind Farm Credit	1,285.15	665.88
Interest receivable	677.24	2,893.97
Total:	2,308.63	3,866.54



NOTES TO THE STANDALONE FINANCIAL STATEMENTS

NON-CURRENT TAX ASSETS (NET)

[Rs. in Lakhs]

Particulars	As at 31.03.2021	As at 31.03.2020
Tax Assets (Net)	10,824.20	8,692.67
Total:	10,824.20	8,692.67

CURRENT TAX LIABILITIES (NET)

[Rs. in Lakhs]

Particulars	As at 31.03.2021	As at 31.03.2020
Tax Liabilities (Net)	2,068.44	2,068.44
Total:	2,068.44	2,068.44

10 OTHER ASSETS

Particulars	As at 31.03.2021	As at 31.03.2020
Non - Current :		
Unsecured - Considered Good :		
Capital Advances (Refer Note No. 10.1)	17,971.76	9,715.35
Balance with Excise & Customs (Refer Note No. 10.2)	1,257.55	1,257.55
Prepaid Long Term Employee Benefits (Gratuity) (Ref. Note No. 35)	305.04	251.47
Prepaid Expenses	20.80	11.06
Other Loans and Advances	27.77	29.13
Total:	19,582.92	11,264.56
Current:		
Unsecured - Considered Good :		
Prepaid Current Employee Benefits (Gratuity) (Ref. Note No. 35)	66.11	51.34
Advance to suppliers	3,890.50	4,459.74
Export Incentive Receivable	182.39	85.98
Balance with Excise & Customs	19.00	18.99
Prepaid Expenses	92.70	78.71
Indirect Taxes Receivable	2,187.81	1,787.01
Other Loans and Advances	150.15	146.26
Total:	6,588.66	6,628.03

- 10.1 Capital Advances includes advance payment made for leasehold lands alloted pending execution of lease deeds:
 - (i) Rs. 1,732.59 lakhs (FY 2019-20 Rs. 1,732.59 lakhs) towards plot No. D-III/3 in exchange of Plot No. 42/1 at Dahej admeasuring 5,16,548 sq. mtrs.
 - (ii) Rs. 923.08 lakhs (FY 2019-20 Rs. 923.08 lakhs) towards plot No. B-37 to B-44 at village Atali admeasuring 50,714.48 sq. mtrs.
- 10.2 In the Financial Year 2012-13, the Company received a demand of Rs. 1,719.66 lakhs from the revenue authorities for excise duty, interest and penalty thereon. The same has been shown as provision for other liabilities under Non-Current Provisions (Note no. 18). The Company has contested the demand and has paid under protest Rs.924.23 lakhs and Rs.333.32 lakhs (Total Rs.1,257.55 lakhs) during 2012-13 and 2013-14 repsectively. As the matter is pending with Honourable High Court, the amount paid has been shown under Balance with Excise and customs' under Other Non-Current Assets.

11 INVENTORIES

[At lower of Cost and Net Realisable Value]

- 1	[Rs.	in	l al	che'
	1110.	111	Lar	VI IO

Par	ticulars	As at 31.03.2021	As at 31.03.2020
(a)	Raw Materials and Components	7,000.09	5,960.28
	Goods-in-Transit	1,005.58	4,585.09
		8,005.67	10,545.37
(b)	Work-in-Progress	1,510.21	1,505.07
(c)	Finished Goods	3,869.23	2,997.01
	Goods-in-Transit	84.53	125.73
		3,953.76	3,122.74
(d)	Stores and Spares	8,693.01	8,170.37
	Goods-in-Transit	16.51	6.99
		8,709.52	8,177.36
(e)	Others:		
	Packing Materials	350.29	239.10
	Building Materials	23.29	34.34
	Others	19.51	3.46
		393.09	276.90
	Total:	22,572.25	23,627.44

12 TRADE RECEIVABLES

		[1101 111 241110]	
Particulars	As at 31.03.2021	As at 31.03.2020	
Current :			
(a) Secured, considered good (Refer Note No. 36.7)	4,792.44	6,855.95	
(b) Unsecured			
Considered good	24,104.57	30,568.08	
Considered Doubtful (Refer Note No. 12.1)	3,385.53	3,043.42	
	27,490.10	33,611.50	
(c) Which have significant increase in Credit Risk	-	-	
(d) Credit Impaired	-	-	
	32,282.54	40,467.45	
Less: Allowance for expected credit losses	3,385.53	3,043.42	
Total:	28,897.01	37,424.03	



NOTES TO THE STANDALONE FINANCIAL STATEMENTS

12 TRADE RECEIVABLES (Contd.)

12.1 Trade Receivables include overdue outstanding from various parties aggregating to Rs. 1,335.42 lakhs, (Previous Year Rs.1,347.42 lakhs), for which the Company has taken legal steps for recovery of the outstanding dues and the management is hopeful of the recovery. However, cummulative provision of Rs. 1,335.42 lakhs (Previous Year Rs.1,347.42 lakhs) exists for such doubtful debts as on 31.03.2021.

The average credit period on sale of goods is 48 days. However, no interest is charged on Trade Receivables for delay in payment beyond 48 days from the date of the Invoice.

The credit limits for customers are set based on security deposits and bank guarantees. Limits attributed to customers are reviewed periodically.

The Company has used a practical expedient by computing the expected credit loss allowance for Trade Receivables based on a provision matrix. The provision matrix takes into account historical credit loss experience and adjusted for forward looking information. The expected credit loss allowance is based on the ageing of the days the receivables are due and the rates are given in the provision matrix. The provision matrix at the end of the Reporting Period is as follows. :

Ageing: Expected Credit Loss

Particulars	As at 31.03.2021
Within the Credit Period	0.86%
1-60 days past due	15.19%
61-180 days past due	50.51%
181-2 years past due	54.89%
2-5 years past due	100.00%
Above 5 years past due	100.00%

Age of Receivables: [Rs. in Lakhs]

Particulars	As at 31.03.2021	As at 31.03.2020
Within the Credit Period	25,868.02	33,382.42
1-60 days past due	2,834.03	3,880.96
61-180 days past due	333.60	746.95
181-2 years past due	1,513.68	785.07
2-5 years past due	375.21	485.57
Above 5 years past due	1,358.00	1,186.48
Total:	32,282.54	40,467.45

12 TRADE RECEIVABLES (Contd.)

Movement in Expected Credit Loss Allowance:

[Rs. in Lakhs]

Particulars	As at 31.03.2021	As at 31.03.2020
Balance at beginning of the year Movement in Expected Credit Loss Allowance on trade receivables calculated at lifetime	3,043.42 342.11	2,472.38 571.04
expected credit losses		
Balance at end of the year	3,385.53	3,043.42

The Concentration of Credit Risk is limited due to the fact that the customer base is large and unrelated.

At March 31, 2021 and March 31, 2020, the major customers (top five) accounted for the following amounts of the Company's Trade Receivables :

[Rs. in Lakhs]

Sr.	Dealer Name	Balance as a	at 31.03.2021	Balance as a	at 31.03.2020
No.		Amount (Rs.)	% to Total Debtors	Amount (Rs.)	% to Total Debtors
1	Dealer-A	4,187.21	12.97	4,516.02	11.16
2	Dealer-B	4,647.13	14.40	2,739.35	6.77
3	Dealer-C	1,541.81	4.78	2,049.21	5.06
4	Dealer-D	64.29	0.20	2,746.81	6.79
5	Dealer-E	2,536.95	7.86	2,457.24	6.07
	Total (1 TO 5)	12,977.39	40.21	14,508.63	35.85
	Total Trade Receivable-GACL	32,282.54	100.00	40,467.45	100.00

13 CASH AND CASH EQUIVALENTS

		[]
Particulars	As at 31.03.2021	As at 31.03.2020
Cash and Cash Equivalents :		
Balances with Banks:		
Current Account	2,517.60	4,235.50
Cash on hand	3.20	3.38
Others:		
Stamps on hand	0.14	0.13
Deposit with Gujarat State Financial Services Ltd.	33,000.00	_
Total:	35,520.94	4,239.01



NOTES TO THE STANDALONE FINANCIAL STATEMENTS

14 OTHER BALANCES WITH BANKS

[Rs. in Lakhs]

Particulars	As at 31.03.2021	As at 31.03.2020
Other Bank Balances consist of the following:		
Unpaid Dividend (Refer Note No. 14.1)	176.97	163.85
Total:	176.97	163.85

^{14.1} During the year, the Company has transferred Rs. 13.93 lakhs (Previous Year Rs.11.94 lakhs for FY 2011-12) to Investor Education & Protection Fund for FY 2012-13.

15 SHARE CAPITAL

[Rs. in Lakhs]

Particulars	As at 31.03.2021	As at 31.03.2020
Equity Share Capital		
(a) Authorised share capital:		
10,00,00,000 Equity Shares of Rs. 10/- each	10,000.00	10,000.00
50,00,000 Redeemable Cumulative Preference Shares of Rs.100/- each	5,000.00	5,000.00
	15,000.00	15,000.00
(b) Issued:		
7,34,39,875 Equity Shares of Rs.10/- each	7,343.99	7,343.99
(As at March 31, 2020 :7,34,39,875)		
(c) Less: Subscribed & Not Fully Paid-up (forefeited):		
2,947 Equity Shares of Rs.10/- each		
(As at March 31, 2020 : 2,947)	0.15	0.15
(d) Subscribed & Fully Paid-up :		
7,34,36,928 Equity Shares of Rs.10/- each		
(As at March 31, 2020 : 7,34,36,928)	7,343.84	7,343.84
Total	7,343.84	7,343.84

(i) Reconciliation of the number of equity shares :

Particulars	As at 31.03.2021		As at 31.03.2020	
	Number	(Rs. in Lakhs)	Number	(Rs. in Lakhs)
Shares outstanding at the beginning of the period	7,34,36,928	7,343.84	7,34,36,928	7,343.84
Shares outstanding at the end of the period	7,34,36,928	7,343.84	7,34,36,928	7,343.84

(ii) Rights, preferences and restrictions attached to equity shares :

The Company has one class of equity shares having a par value of Rs.10/- each. Each Shareholder is eligible for one vote per one share held. The dividend proposed by the Board of Directors is subject to the approval of the Shareholders in the ensuing Annual General Meeting, except in case of interim dividend. In the event of liquidation, the equity Shareholders are eligible to receive the remaining assets of the Company after distribution of all preferential amounts, in proportion to their shareholding.

15 SHARE CAPITAL (Contd.)

(iii) Details of shares held by each shareholder holding more than 5% equity shares :

Sr.	Name of Shareholder	As at 31	.03.2021	As at 31.03.2020	
No.		No. of shares held	% of shares held	No. of shares held	% of shares held
1	Lok Prakashan Ltd.	1,62,15,732	22.08	1,62,15,732	22.08
2	Gujarat State Investment Ltd.	1,53,29,373	20.87	1,53,29,373	20.87
3	Gujarat Industrial Investment Corporation Limited	71,19,028	9.69	71,19,028	9.69
4	Gujarat Mineral Development Corporation Ltd.	41,45,433	5.64	41,45,433	5.64

(iv) Dividend:

For current financial year 2020-21, The Company has proposed dividend of Rs. 8.00 per equity share (Previous year Rs. 8.00 per share declared). Proposed dividends on equity share are subject to approval at the Annual General Meeting and are not recognised as a liability as at Balance Sheet date.

16 OTHER EQUITY

[Rs. in Lakhs]

Pai	ticulars	As at 31.03.2021	As at 31.03.2020
a.	General Reserve	2,30,217.62	2,21,875.08
b.	Securities Premium	23,423.18	23,423.18
C.	Capital Reserve	0.24	0.24
d.	Reserve for equity instruments through other comprehensive income	1,28,312.90	60,950.71
e.	Retained Earnings	1,48,461.08	1,46,157.36
Tot	al:	5,30,415.02	4,52,406.57

a. General Reserve

The General Reserve is used from time to time to transfer profits from Retained Earnings for appropriation purpose. As General Reserve is created by a transfer from one component of Equity to another and is not an item of other comprehensive income, items included in the General Reserve will not be reclassified subsequently to profit or loss.

b. Securities Premium

Securities premium is used to record the premium received on issue of shares. It is utilised in accordance with the provisions of the Companies Act, 2013.

c. Reserve for equity instruments through other comprehensive income

The reserve represents the cumulative gains and losses arising on the revaluation of equity instruments measured at fair value through other comprehensive income.



NOTES TO THE STANDALONE FINANCIAL STATEMENTS

17 BORROWINGS

[Rs. in Lakhs]

Particulars	As at 31.03.2021	As at 31.03.2020
Non-Current :		
Secured - at amortised cost :		
Term Loans from Banks :		
External Commercial Borrowing from ICICI Bank (Refer Note No.17.1)	4,799.94	6,965.88
External Commercial Borrowing from HSBC Bank (Refer Note No.17.2)	2,156.57	6,744.12
External Commercial Borrowing from State Bank of India (Refer Note No.17.3)	36,374.17	-
Total:	43,330.68	13,710.00

The terms of repayment of borrowings are stated below:

- 17.1 The Loan is secured by plant and machinery of 14.7 MW Wind Farm Project at Dist. Porbandar, Gujarat, 915 nos. Cell Elements at Ranoli Dist. Vadodara, Gujarat and 440 nos. Cell Elements at Dahej, Dist. Bharuch, Gujarat. It has to be repaid in 15 equal half yearly installments from 10.09.2017 and carries interest rate of LIBOR plus 1.64% p.a.
- 17.2 The Loan is secured by plant and machinery of 31 MW Wind Farm Project at Dist. Rajkot & Kachchh, Gujarat and Potassium Hydroxide Plant at Ranoli, Dist. Vadodara, Gujarat. It has to be repaid in 10 equal half yearly installments from 07.01.2018 and carries interest rate of LIBOR plus 1.80% p.a.
- 17.3 The loan is secured by plant and machinery of Chloromethanes Plant at Plot No. D-II/9 P. O. Dahej, Tal. Vagra. Dist Bharuch, Gujarat. It has to repaid in 10 equal half yearly installments from 17.09.2023 and carries interest rate of LIBOR plus 1.28% p.a.

[Rs. in Lakhs]

Particulars	As at 31.03.2021	As at 31.03.2020
Current : Secured		
Loans repayable on demand from Banks (Refer Note No. 17.4)	25.21	213.49
Total:	25.21	213.49

^{17.4} The Company has working capital facilities with various Banks carrying interest rate ranging from 7.10% p.a. to 7.50% p.a. These facilities are secured by first charge by hypothecation of stocks and book debts and second charge over the immovable assets of the Company.

18 PROVISIONS

Particulars	As at	As at			
	31.03.2021	31.03.2020			
Non - current :					
(A) Provision for Employees' Benefits					
(i) Compensated Absences (Ref. Note No. 35)	7,518.54	6,839.43			
(ii) Long Service Award	83.71	65.16			
(B) Provision for Other Liabilities (Ref. Note No. 18.1)	1,719.66	1,719.66			
(C) Asset Retirement Obligations	1,930.66	1,796.54			
Total:	11,252.57	10,420.79			
Current:					
(A) Provision for Employees' Benefits					
(i) Compensated Absences (Ref. Note No. 35)	1,211.24	995.54			
(ii) Long Service Award	72.64	32.80			
Total:	1,283.88	1,028.34			

^{18.1} In the earlier Financial Year 2012-13, the Company received a demand of Rs. 1,719.66 lakhs from the revenue authorities for excise duty, interest and penalty thereon - Refer Note 10.2.

19 DEFERRED TAX LIABILITIES (NET)

[Rs. in Lakhs]

Particulars	As at 31.03.2021	As at 31.03.2020
Deferred Tax assets	(6,782.01)	(6,949.01)
Deferred Tax liabilities	68,968.36	59,471.07
Deferred Tax Liabilities (Net)	62,186.35	52,522.06

2020-2021: [Rs. in Lakhs]

Deferred tax liabilities / (assets) in relation to:	Opening balance	Recognised in profit or loss	Recognised in other comprehen- sive income	Recognised directly in equity	Reclassified from equity to profit or loss	MAT Credit Set off	Adjust- ment	Closing Balance
Property, Plant and Equipment	53,660.38	2,250.43	-	-	-	-	-	55,910.81
Employee Benefits	(891.56)	-	(88.02)	-	-	-	-	(979.58)
Investments	5,810.69	-	7,246.86	-	-	-	-	13,057.55
Disallowances / Allowances	(2,814.46)	(568.17)	-	-	-	-	-	(3,382.63)
MAT Credit (Entitlement) / Utilisation	(3,242.99)	-	-	-	-	982.35	(159.16)	(2,419.80)
Total:	52,522.06	1,682.26	7,158.84	-	-	982.35	(159.16)	62,186.35

2019-2020: [Rs. in Lakhs]

Deferred tax liabilities / (assets) in relation to:	Opening balance	Recognised in profit or loss	Recognised in other comprehen- sive income	Recognised directly in equity	Reclassified from equity to profit or loss	MAT Credit Set off	Adjust- ment	Closing Balance
Property, Plant and Equipment	50,483.60	3,174.40	-	-	-	-	2.38	53,660.38
Employee Benefits	(643.72)	-	(247.84)	-	-	-	-	(891.56)
Investments	4,353.80	-	1,456.89	-	-	-	-	5,810.69
Disallowances / Allowances	(3,084.10)	269.64	-	-	-	-	-	(2,814.46)
MAT Credit (Entitlement) / Utilisation	(6,518.41)	-	-	-	-	3,221.19	54.23	(3,242.99)
Total:	44,591.17	3,444.04	1,209.05	-	-	3,221.19	56.61	52,522.06

20 TRADE PAYABLES

Particulars	As at 31.03.2021	As at 31.03.2020
Current:		
Trade Payable to related parties (Refer Note-37):		86.85
Trade Payables		
a. Total outstanding dues of Micro Enterprises and Small Enterprises	3,826.04	1,645.68
b. Total outstanding dues of creditors other than Micro Enterprises and Small Enterprises	24,323.88	30,401.59
(Refer note below for details of dues to Micro, Small and Medium Enterprises)		
Total:	28,332.05	32,134.12



NOTES TO THE STANDALONE FINANCIAL STATEMENTS

20 TRADE PAYABLES (Contd.)

[Rs. in Lakhs]

Particulars	As at 31.03.2021	As at 31.03.2020
Disclosures required under Section 22 of the Micro, Small and Medium Enterprises Development Act, 2006 ("MSMED Act")		
(i) Principal amount remaining unpaid to any supplier as at the end of the accounting year	3,826.04	1,645.68
(ii) Interest due thereon remaining unpaid to any supplier as at the end of the accounting year	-	-
(iii) The amount of interest paid along with the amounts of the payment made to the supplier beyond the appointed day	_	_
(iv) The amount of interest due and payable for the year	-	-
 (v) The amount of interest accrued and remaining unpaid at the end of the accounting year 	-	_
(vi) The amount of further interest due and payable even in the succeeding year,		
until such date when the interest dues as above are actually paid	-	-
Dues to Micro, Small and Medium Enterprises have been determined to the extent such		
parties have been identified on the basis of information collected by the Management.		
This has been relied upon by the Auditors.		

The Company has made payments to Micro and Small suppliers within the stipulated payment period as prescribed under Micro and Small enterprises Development Act, 2006 (MSMED Act, 2006). Accordingly, no interest is payable to such suppliers. The Company has financial risk management policies in place to ensure that all payables are paid within the pre-agreed credit terms.

21 OTHER FINANCIAL LIABILITIES

[Rs. in Lakhs]

Particulars	As at 31.03.2021	As at 31.03.2020
Non - Current :		
Other lease financial liabilities	68.12	68.93
Total	68.12	68.93
Current:		
Current maturities of long term secured debts (Refer Note No. 21.1)	6,336.20	6,557.63
Current maturities of other lease financial liabilities	5.69	5.76
Interest accrued but not due on borrowings	61.86	113.17
Unpaid dividends	176.97	163.85
Payables for capital goods	15,462.30	4,815.42
Security Deposits / Earnest Money Deposits	5,091.76	3,224.03
Current maturities of finance lease obligations (from a financial institution)	0.50	0.50
Payable to GACL-NALCO Alkalies & Chemicals Pvt. Ltd.	2.69	2.69
(Related party - Refer Note - 37)		
Payable to GACL Education Society (Related party - Refer Note - 37)	4.06	4.06
Total:	27,142.03	14,887.11

21.1 Represents repayment falling due in next twelve months:

- (i) Rs. 4,386.60 lakhs to HSBC Bank towards ECB loan secured against 0.75 times of the facility amount at all times over all the movable assets relating to 31 MW Windmills phase VIII & IX located at Rajkot and Kutch districts, Gujarat and 0.50 times of facility amount at all times over all the movable assets relating to existing Potassium Hydroxide Plant at Ranoli, Dist. Vadodara, Gujarat including future expansion carrying interest rate of LIBOR plus 1.80% p.a.
- (ii) Rs. 1,949.60 lakhs to ICICI Bank towards ECB loan secured against plant and machinery of 14.70 MW Windmills phase-X located at Porbandar district, Gujarat, 915 nos. Cell Elements at Ranoli, Dist. Vadodara, Gujarat and 440 nos. Cell Elements at Dahej, Dist. Bharuch, Gujarat carrying interest rate of LIBOR plus 1.64% p.a.

22 OTHER CURRENT LIABILITIES

Rs.	in	Ιa	khe
113.	1111	La	KI IS

Particulars	As at 31.03.2021	As at 31.03.2020
Other payables :		
Other Statutory Liabilities	910.65	904.46
Advance received from customers	1,381.14	1,565.21
Total:	2,291.79	2,469.67

23 REVENUE FROM OPERATIONS

Par	Particulars		Year Ended 31.03.2021		Year Ended 31.03.2020	
(i)	SALE OF PRODUCTS:		01.00		01.00	
(יי) [a]	MANUFACTURING OPERATIONS :-					
լսյ	Caustic Soda Lye		51,346.87		77,596.52	
	Caustic Soda Flakes		26,556.41		37,113.07	
	Caustic Soda Prills		6,970.10		6,475.60	
	Chloromethanes		22,684.28		22,641.42	
	Caustic Potash Lye		4,500.45		4,804.96	
	Caustic Potash Flakes		12,287.93		11,039.80	
	Potassium Carbonate		7,679.43		6,349.21	
	Hydrogen Peroxide		21,347.08		28,739.14	
	Phosphoric Acid (85%)		14,973.68		15,937.58	
	Poly Aluminium Chloride		6,070.45		6,478.45	
	Aluminium Chloride		21,427.57		15,797.82	
	Chlorinated Paraffin Wax		1,513.14		1,873.57	
	Benzyl Chloride		4,110.17		2,737.64	
	Benzyl Alcohol		5,395.50		4,065.36	
	Benzaldehyde		2,650.70		2,469.19	
	Sodium Chlorate		8,001.28		9,217.56	
	Stable Bleaching Powder		3,456.09		2,407.89	
	Liquid Chlorine		3,658.48		1,577.86	
	Hydrogen Gas		3,242.89		2,336.37	
	Others		3,286.13		2,598.03	
			,	2,31,158.63	,	2,62,257.04
[b]	TRADING ACTIVITY			1,896.98		1,240.42
[c]	SALE OF POWER			1,393.67		1,922.28
	Total (i)			2,34,449.28		2,65,419.74
(ii)	OTHER OPERATING REVENUE:					
	Sale of Scrap		1,048.35		1,241.12	
	Insurance claims received		258.57		12.07	
	Export Incentives		257.75		287.29	
	Credit balances written back (Net)		2,554.20		20.66	
	Freight Outward Recovered (Gross)		3,617.88		4,365.95	
	Other Receipts		762.03		1,112.50	
	Total (ii)			8,498.78		7,039.59
	Total (i + ii)			2,42,948.06		2,72,459.33



NOTES TO THE STANDALONE FINANCIAL STATEMENTS

24 OTHER INCOME

[Rs. in Lakhs]

Particulars	Year Ended 31.03.2021	Year Ended 31.03.2020
Interest Income		
a) Deposit with Banks	-	404.24
b) Short Term Deposit / Inter Corporate Deposit	2,832.04	5,220.76
c) Others		
- From Non-Current Assets	1,337.96	1,713.23
- From Current Assets	302.36	15.23
Dividend Income		
From Non-Current Investments	1,574.60	1,525.92
All Dividends from Equity investments designated as at FVTOCI recognised for both		
the years relate to investments held at the end of each reporting period.		
Other Non-operating Income		
a) Net Exchange rate variation	388.69	-
b) Rent received from assets given on operating lease	35.43	56.26
c) Net gain arising from Financial Assets designated FVTPL	208.64	-
d) Miscellaneous Income	65.98	42.43
Total:	6,745.70	8,978.07

25 COST OF MATERIALS CONSUMED

Particulars	Year Ended 31.03.2021	Year Ended 31.03.2020
Natural Gas (includes used in captive power plant)	27,921.74	31,084.21
Potassium Chloride	12,418.02	10,726.58
Salt	10,062.18	10,290.50
Rock Phosphate	5,227.59	5,813.13
Aluminium Ingots	14,822.71	10,973.48
Alumina Trihydrate Powder	4,882.25	4,960.76
Heavy Normal Paraffin	1,220.42	1,684.71
Toluene	5,712.64	5,292.72
Methanol - Commercial Grade	4,072.51	3,967.25
Others	6,279.97	6,472.01
Total:	92,620.03	91,265.35

26 CHANGES IN INVENTORIES OF FINISHED GOODS, WORK-IN-PROGRESS AND STOCK-IN-TRADE

[Rs. in Lakhs]

Particulars	Year Ended 31.03.2021		Year Ended 31.03.2020
Closing Stock :			
Finished Goods	3,953.76		3,122.74
Process Stock	1,510.21		1,505.07
		5,463.97	4,627.81
Less :- Opening Stock :			
Finished Goods	3,122.74		4,000.79
Process Stock	1,505.07		1,496.14
		4,627.81	5,496.93
(Increase) / Decrease :		(836.16)	869.12

27 EMPLOYEE BENEFITS EXPENSE

[Rs. in Lakhs]

			L
Pa	ticulars	Year Ended 31.03.2021	Year Ended 31.03.2020
a)	Salaries and Wages	16,524.96	17,976.63
b)	Contributions to :		
	(i) Provident Fund (Ref. Note No. 27.1)	3,342.89	3,291.73
	(ii) Superannuation Scheme	706.12	713.37
	(iii) Gratuity Fund	346.15	292.56
	(iv) Empoyee State Insurance Corporation	11.67	8.62
c)	Staff Welfare Expenses	2,387.87	2,106.89
To	al:	23,319.66	24,389.80

27.1 The corpus of the provident fund of the employees was being managed by the GACL Employees' Provident Fund Trust ("EPF Trust"), which was registered with the Employees' Provident Fund Organisation (EPFO) and exempted under the Employees' Provident Fund Scheme, 1952. The Company resolved to transfer the provident fund management and administration to the Employees' Provident Fund Office ("EPFO") and thus, the Company and EPF Trust have transferred the entire corpus standing to the credit of EPF Trust amounting to Rs.24,290.00 lakhs to EPFO including the required funds to meet this obligation. Consequently, the EPF Trust ceases to manage the GACL employee's provident fund and all the investments held by EPF trust have been taken over by the Company at fair value on initial measurement and are also subsequently classified to be measured at fair value through profit and loss.



NOTES TO THE STANDALONE FINANCIAL STATEMENTS

28 FINANCE COSTS

[Rs. in Lakhs]

Particulars	Year Ended 31.03.2021	Year Ended 31.03.2020
(a) Interest Expense :		
On Term Loans	430.58	959.38
On Cash Credit	_	0.02
On Dismantaling Cost	134.12	124.45
On Leasehold Land	5.80	5.86
Others	736.57	58.20
(b) Other Borrowing Costs:		
Bank Charges	239.09	256.17
Total:	1,546.16	1,404.08

29 DEPRECIATION AND AMORTISATION EXPENSE

[Rs. in Lakhs]

Particulars	Year Ended 31.03.2021	Year Ended 31.03.2020
Depreciation of Property, Plant and Equipment (Note 3)	17,072.26	15,821.57
Amortisation on Right of Use Assets (Note 3)	257.73	257.73
Amortisation of Intangible Assets (Note 4)	106.07	103.65
Total:	17,436.06	16,182.95

30 POWER, FUEL & OTHER UTILITIES

Particulars	Year Ended 31.03.2021	Year Ended 31.03.2020
Power	41,139.02	47,086.59
Fuel, Natural Gas and Water Charges	8,468.52	11,233.74
Total:	49,607.54	58,320.33

31 OTHER EXPENSES

			[Rs. in Lakhs]
Particulars	rticulars Year Ended 31.03.2021		Year Ended 31.03.2020
Stores and Spare-parts consumed		6,392.72	6,513.46
Repairs, Maintenance and Replacement			
Building	10.58		-
Plant and Machinery	3,538.98		3,748.43
Others	5,698.39		5,053.43
		9,247.95	8,801.86
Job Work / Processing Charges		7,332.54	5,915.68
Safety & Environment Expenses		275.15	182.94
Insurance		1,602.11	955.73
Packing Materials Consumption		4,827.85	4,424.97
Rent		291.01	308.62
Rates and Taxes		18.92	21.21
Printing and Stationery		47.91	48.92
Postage and Telephone		66.97	71.47
Vehicle Running and Maintenance including Hire Charges		695.11	549.84
Directors' Fees		12.55	9.40
Auditors' Remuneration and Expenses (Refer Note-38)		13.50	15.20
Membership and Subscription Fees		70.50	41.29
Brokerage and Comission		-	15.99
Travelling and Conveyance		21.41	129.35
Legal and Professional Charges		277.14	221.00
Research and Development Expenses		125.40	123.29
Loss on Sale of Fixed Assets (Net)		31.96	8.13
Donations & Other CSR Cost (Refer Note-45)		1,501.79	1,339.74
Bad Debts Written Off		74.59	-
Provision for expected credit loss allowances		342.11	571.04
Loss on Exchange Rate (Net)		-	566.80
Stores & Spare -parts Written Off		66.96	246.85
General Expenses		1,054.20	1,283.31
Commission on Sales		132.97	142.59
Other Marketing Expenses		2,689.18	1,860.99
Freight Outward Paid (Gross)		3,550.42	4,280.98
Net loss arising from Financial Assets designated FVTPL		-	87.19
Total :		40,762.92	38,737.84



NOTES TO THE STANDALONE FINANCIAL STATEMENTS

32 TAX EXPENSES

During the Current Year, the Tax Liability under normal Provisions of the Income Tax Act, 1961 comes to Rs.5,661.72 Lakhs (Previous Year Rs.12,357.17 Lakhs) and Tax Liability under MAT Provisions of Income Tax Act, 1961 is Rs.4,679.38 Lakhs (Previous Year Rs.9,135.98 Lakhs). Hence, the Company is required to pay the tax under Regular Tax Provisions of Income Tax Act, 1961 after considering MAT Credit Set Off of Rs.982.35 Lakhs.

Income Taxes relating to continuing operations

Income Tax Recognised in Profit or Loss

[Rs. in Lakhs]

Particulars	Year Ended 31.03.2021	Year Ended 31.03.2020
Current Tax		
In respect of current year [MAT Credit Set Off Rs.982.35 Lakhs		
(Previous year MAT credit Set Off Rs.3,221.19 lakhs)]	5,661.72	12,357.17
In Respect of Prior Year	(448.64)	76.82
Total:	5,213.08	12,433.99
Deferred Tax		
In respect of current year	1,682.26	2,800.32
In respect of earlier year	-	643.72
Total:	1,682.26	3,444.04
Total tax expense recognised in the current year relating to continuing operation	6,895.34	15,878.03

The income tax expense for the year can be reconciled to the accounting profit as follows:

[Rs. in Lakhs]

Particulars	Year Ended 31.03.2021	Year Ended 31.03.2020
Profit before tax from continuing operation	23,580.42	49,162.42
Income Tax expense calculated @ 34.944% (Previous year 34.944%)	8,239.94	17,179.32
Effect of income that is exempt from taxation	-	(533.22)
Effect of expenses that are not deductible in determining taxable profits	2,661.55	4,182.92
Effect of concession (allowances)	(3,557.51)	(5,671.53)
Adjustments recognised in current year in relation to the current tax of prior years	(448.64)	720.54
Change in rate of cess (from 3% to 4%)	-	-
Income tax expense recognised in profit or loss (relating to continuing operation)	6,895.34	15,878.03

The tax rate used for the year 2020-21 in reconciliation above is the corporate tax rate of 34.944% payable by corporate entities in India on taxable profits under the Indian tax law.

Income Tax Recognised in Other Comprehensive Income

Particulars	Year Ended 31.03.2021	Year Ended 31.03.2020
Deferred Tax Assets / (Liabilities) Arising on income and expenses recognised in other comprehensive income:		
Net fair value gain on investment in equity shares at FVTOCI Remeasurement of defined benefit obligation	7,246.86 (88.02)	(1,456.89) 247.84
•	7,158.84	(1,209.05)
Arising on income and expenses reclassified from equity to profit or loss: Total income tax recognised on other comprehensive income Bifurcation of the income tax recognised in other comprehensive income into:	7,158.84	(1,209.05)
Items that will not be reclassified to profit or loss Items that may be reclassified to profit or loss	7,158.84	(1,209.05)
	7,158.84	(1,209.05)

33 EARNING PER SHARE - FROM CONTINUING OPERATIONS

[Rs. in Lakhs]

Particulars	Units	Year Ended 31.03.2021	Year Ended 31.03.2020
Net Profit After Tax available for Equity Shareholders	Rs. In Lakhs	16,685.08	33,284.39
Weighted Average Number of Equity Shares of Rs.10/- each	Number	7,34,36,928	7,34,36,928
Basic Earning per Share	Rs.	22.72	45.32
Diluted Earning per Share	Rs.	22.72	45.32

34 LEASES:

Company as a lessee

The company has lease contracts for rented premises used in its operations. The company's obligations under its lease are secured by the lessor's title to the leased asset.

(a) Amounts recognised in the Balance Sheet

[Rs. in Lakhs]

Pai	ticulars	31.03.2021	31.03.2020
(i)	Right-of-use Asset		
•	Cost	8,832.15	8,832.15
	Accumulated Depreciation	800.21	542.48
	Net Carrying Amount	8,031.94	8,289.67
(ii)	Lease liabilites - Borrowings		
	Beginning of the year/period	74.69	-
	Additions	-	75.51
	Accretion of interest	5.76	5.82
	Payments	6.64	6.64
	Deletion	-	-
	Closing of the year/period	73.81	74.69
	Current	5.69	5.76
	Non-Current	68.12	68.93

(b) Amounts recognised in the Statement Of Profit And Loss

[Rs. in Lakhs]

Pai	Particulars		31.03.2020
(i)	Finance Cost		
	Interest Expense On Lease Liability	5.76	5.82
(ii)	Depreciation		
	Depreciation on right of use lease asset	257.73	257.73

(c) Amounts recognised in Cash Flow Statement

[Rs. in Lakhs]

Particulars	31.03.2021	31.03.2020
Total cash outflow for leases	6.64	6.64

(d) Expense relating to short-term leases and Low-value

Particulars	31.03.2021	31.03.2020
Amount recognised in statement of Profit and Loss	263.49	263.55



NOTES TO THE STANDALONE FINANCIAL STATEMENTS

35 EMPLOYEE BENEFIT PLANS

Defined Contribution Plan

An amount of Rs.3,342.89 Lakhs (FY 2019-20 Rs.3,291.73 Lakhs) contributed to Provident Fund Trust and amount of Rs.706.12 lakhs (FY 2019-20 Rs.713.37 lakhs) contributed to Employees Superannuation Trust is recognised as an expense and included in "Employee Benefits Expenses" (Note 27) of Statement of Profit & Loss.

Defined Benefit Plans

The Company offers the following employee benefit schemes to its employees :

- i. Gratuity (included as part of b (iii) in Note 27 Employees benefit expense)
- ii. Leave encashment (included as part of a in Note 27 Employee benefit expense)

The following table sets out the funded status of the defined benefits scheme and the amount recognised in financial statement :

As per Actuarial Valuation as on March 31, 2021.

Par	ticula	ars	Grat	uity
			31.03.2021	31.03.2020
	Exp	ense recognised in the Statement of Profit and Loss for the year ended		
	a.	Current Service Cost	359.82	331.85
	b.	Net Interest on net Defined Liability / (Asset)	(17.66)	(42.54)
	C.	Total Expenses	342.16	289.31
Ш	Amo	ount recognised in Other Comprehensive Income		
	a.	Actuarial (Gains) / Losses on Liability	272.97	680.47
	b.	Return on Plan Assets excluding amount included in Net interest on Defined Liability / (Asset) above	(21.08)	28.79
	c.	Total	251.89	709.26
Ш	Net	Assets / (Liability) recognised in the Balance Sheet as on		
	a.	Present Value of Defined Benefit Obligation	10,787.27	10,215.23
	b.	Fair Value of Plan Assets	11,158.42	10,518.04
	C.	Net (Asset) / Liability	(371.15)	(302.81)
IV	Cha	nge in Present value of Obligation during the year ended		
	a.	Present Value of Defined Benefit Obligation at the beginning of the year	10,215.23	9,306.97
	b.	Current Service Cost	359.82	331.85
	C.	Interest Cost	663.99	632.87
	d.	Benefit paid	(724.74)	(736.93)
	e.	Actuarial (Gain) / Loss on obligation	272.97	680.47
	f.	Present Value of Defined Benefit Obligation at the end of the year	10,787.27	10,215.23
V	Cha	nge in Fair value of Plan Assets during the year ended		
	a.	Fair Value of Plan Assets at the beginning of the year	10,518.04	9,993.58
	b.	Expected Return on Plan Assets	681.64	675.41
	C.	Contribution by Employer	661.09	614.77
	d.	Actual Benefit Paid	(723.43)	(736.93)
	e.	Actuarial Gain / (Loss) on Plan Assets	21.08	(28.79)
	f.	Fair Value of Plan Assets at the end of the year	11,158.42	10,518.04
	g.	Actuarial Gain / (Loss) to be recognised	-	-

35 EMPLOYEE BENEFIT PLANS (Contd.)

[Rs. in Lakhs]

Par	ticulars	Gratu	uity
		31.03.2021	31.03.2020
VI	Actual Return on Plan Assets		
	Expected Return on Plan Assets	681.64	675.41
	Actuarial Gain / (Loss) on Plan Assets	21.08	(28.79)
	Actual Return on Plan Assets	702.72	646.62
VII	Balance Sheet Reconciliation		
	Opening Net Liability	(302.81)	(686.61)
	Expenses Recognised in Profit & Loss Account	342.16	289.31
	Amount recognised in Other Comprehensive Income	251.89	709.26
	Employer's Contribution	(662.39)	(614.77)
	Amount Recognised in Balance Sheet (Asset) / Liability	(371.15)	(302.81)

The major categories of Plan Assets as a percentage of Total Plan Qualifying Insurance Policy:

100%

The expected contributions for Defined Benefit Plan for the next Financial Year will be in line with 2020-21.

Experience Adjustments

[Rs. in Lakhs]

Gratuity	2020-21	2019-20	2018-19	2017-18	2016-17
Present Value of funded Obligations	10,787.27	10,215.23	9,306.97	8,846.27	7,475.81
Fair Value of Plan Assets	11,158.42	10,518.04	9,993.58	9,428.24	7,282.90
Funded Status [(Surplus) / Deficit]	(371.15)	(302.81)	(686.61)	(581.97)	192.91
Experience adjustments on Plan Liabilities	63.89	231.17	(46.72)	1,577.54	42.20
Experience adjustments on Plan Assets	21.08	(28.78)	49.41	(127.83)	86.09

Pai	ticulars	Leave S	Salary
		31.03.2021	31.03.2020
	Expense recognised in the Statement of Profit and Loss for the year ended		
	a. Current Service Cost	294.43	270.87
	b. Net Interest on net Defined Liability / Asset	509.27	476.41
	c. Acturial (Gains) / Losses on Liability	601.08	733.60
	d. Total Expenses	1,404.78	1,480.88
Ш	Net Assets / (Liability) recognised in the Balance Sheet as on		
	a. Present Value of Unfunded Obligations	8,729.77	7,834.96
	b. Unrecognised Past Service Cost	-	-
	c. Fair Value of Plan Assets	-	-
	Net Liability	8,729.77	7,834.96
Ш	Change in Present value of Obligation during the year ended		
	Present Value of Unfunded Obligation at the beginning of the year	7,834.96	7,006.04
	b. Current Service Cost	294.43	270.87
	c. Interest Cost	509.27	476.41
	d. Acturial Gain / Loss	601.08	733.60
	e. Benefit paid	(509.97)	(651.96)
	f. Present Value of Unfunded Obligation at the end of the year	8,729.77	7,834.96



NOTES TO THE STANDALONE FINANCIAL STATEMENTS

35 EMPLOYEE BENEFIT PLANS (Contd.)

Experience Adjustments

[Rs. in Lakhs]

Leave Salary	2020-21	2019-20	2018-19	2017-18	2016-17
Present Value of Unfunded Obligations	8,729.77	7,834.96	7,006.04	6,445.56	5,286.73
Fair Value of Plan Assets	-	-	-	-	-
Funded Status [(Surplus) / Deficit]	8,729.77	7,834.96	7,006.04	6,445.56	5,286.73
Experience adjustments on Plan Liabilities	410.68	346.00	255.13	1,474.63	116.22
Experience adjustments on Plan Assets	-	-	-	-	-

Ac	tuarial Assumptions	Year ended 31.03.2021	Year ended 31.03.2020
1	Discount Rate	6.50% p.a.	6.80% p.a.
2	Expected Return on Plan Assets	6.50% p.a.	6.80% p.a.
3	Withdrawal Rate	5% at younger ages and reducing to 1% at older ages according to graduated scale.	
4	Salary Growth Rate	7.00% p.a.	7.00 % p.a.

Sensitivity Analysis of Defined Benefit Obligation with references to Key Assumptions

[Rs. in Lakhs]

(Positive amount means increase in liability and negative amount means decrease in liability)

Particulars	Gratuity		Leave Salary	
	2020-21	2019-20	2020-21	2019-20
Discount Rate :				
One percentage increase	(668.96)	(630.87)	(606.64)	(543.28)
One percentage decrease	754.78	711.15	693.30	620.18
Salary Escalation Rate :				
One percentage increase	743.65	702.76	683.01	612.82
One percentage decrease	(671.93)	(635.36)	(609.32)	(547.12)
Withdrawal Rate :				
One percentage increase	(18.91)	(7.20)	(19.23)	(6.96)
One percentage decrease	20.83	7.93	21.47	7.77

36 FINANCIAL INSTRUMENTS

36.1 Capital Management

The Company manages its capital to ensure that it will be able to continue as a Going Concern while maximising the return to stakeholders through optimisation of the Debt and Equity Balance.

The Company is subject to externally imposed capital requirements as part of its debt covenants such as maintaining a Total Debt to EBDITA ratio of 2.75 times (standalone) for one bank and 3 times (consolidated) for another bank, a Debt Service Coverage ratio of 2 times for one bank and 1.3 times for another bank and a Total Debt to Tangible Net Worth ratio of 1:1.

The Company manages its capital structure and makes adjustments to it in light of changes in economic conditions and the requirements of the financial covenants. The Company monitors capital by computing the above ratios on an annual basis and ensuring that the same is in Compliance with the requirements of the Financial Covenants.

The Total Debt to EBDITA ratio at the end of the reporting period was as follows:

[Rs. in Lakhs]

Particulars	As at 31.03.2021	As at 31.03.2020
Total Debt	49,692.60	20,481.63
EBDITA	42,323.55	66,493.28
Total debt / EBDITA	1.17	0.31

The Total Debt service coverage ratio at the end of the reporting period was as follows:

[Rs. in Lakhs]

		[110. III Lakilo]
Particulars	As at 31.03.2021	As at 31.03.2020
EBDITA	42,323.55	66,493.28
Interest and Installment on loans	7,659.97	7,699.68
Debt Service Coverage	5.53	8.64

The Total Debt to tangible Net Worth ratio at the end of the reporting period was as follows:

Particulars	As at 31.03.2021	As at 31.03.2020
Total Debt	49,692.60	20,481.63
Tangible Net Worth	5,37,225.98	4,59,170.34
Total Debt / Tangible Net Worth	0.09	0.04



NOTES TO THE STANDALONE FINANCIAL STATEMENTS

36 FINANCIAL INSTRUMENTS (Contd.)

36.2 Categories of Financial Instruments

The carrying value of financial instruments by categories as of March 31, 2021 is as follows:

[Rs. in Lakhs] **Particulars** Fair Value Total fair Fair value Amortised Total through through Cost Carrying value Other profit value Comprehensive or loss Income **Financial Assets** Cash and Cash Equivalents 35,520.94 35,520.94 35,520.94 Other Balances with Banks 176.97 176.97 176.97 Quoted investments (Level 1) 1.40.713.23 122.90 1,40,836.13 1,40,836.13 Unquoted investments (Level 3) 22,278.12 5,019.79 27,298.11 27,298.11 0.20 Investment in Joint Venture 41,400.00 41,400.00 41,400.00 Trade receivables 28,897.01 28,897.01 28,897.01 Loans 7,650.64 7,650.64 7,650.64 Other financial asset 2,308.63 2,308.63 2,308.63 1,62,991.35 5,142.69 2,84,088.43 2,84,088.43 Total: 1,15,954.39 **Financial Liabilities** Short Term borrowings 25.21 25.21 25.21 Long Term borrowings 43,330.68 43,330.68 43,655.16 Trade Payables 28,332.05 28,332.05 28,332.05 Other financial liabilities 27,142.03 27,142.03 27,142.03 Total: 98,829.97 98,829.97 99,154.45

The carrying value of financial instruments by categories as of March 31, 2020 is as follows:

Particulars	Fair Value through Other Comprehensive Income	Fair value through profit or loss	Amortised Cost	Total Carrying value	Total fair value
Financial Assets					
Cash and Cash Equivalents	-	-	4,239.01	4,239.01	4,239.01
Other Balances with Banks	-	-	163.85	163.85	163.85
Quoted investments (Level 1)	63,473.64	61.53	-	63,535.17	63,535.17
Unquoted investments (Level 3)	24,878.66	-	0.20	24,878.86	24,878.86
Investment in Joint Venture	-	-	36,000.00	36,000.00	36,000.00
Trade receivables	-	-	37,424.03	37,424.03	37,424.03
Loans	-	-	61,194.03	61,194.03	61,194.03
Other financial asset	-	-	3,866.54	3,866.54	3,866.54
Total:	88,352.30	61.53	1,42,887.66	2,31,301.49	2,31,301.49
Financial Liabilities					
Short Term borrowings	-	-	213.49	213.49	213.49
Long Term borrowings	-	-	13,710.00	13,710.00	13,003.62
Trade Payables	-	-	32,134.12	32,134.12	32,134.12
Other financial liabilities	-	-	14,887.11	14,887.11	14,887.11
Total:	-	-	60,944.72	60,944.72	60,238.34

36 FINANCIAL INSTRUMENTS (Contd.)

36.3 Financial Risk Management Objectives

The Company's Corporate Treasury Function provides services to the business, co-ordinates access to domestic and international financial markets, monitors and manages the financial risks relating to the operations of the Company through internal risk reports which analyse exposures by degree and magnitude of risks. These risks include market risk (including currency risk, interest rate risk and other price risk), credit risk and liquidity risk. Compliance with policies and exposure limits is reviewed internally on a continuous basis. The Corporate Treasury does not enter into any trade financial instruments, including derivative financial instruments and relies on natural hedge. The Corporate Treasury Function monitors risks and policies implemented to mitigate risk exposures on a periodical basis.

36.4 Market Risk

The Company's activities expose it primarily to the financial risks of changes in foreign currency exchange rates and interest rates. The Company currently has not hedged any External Commercial Borrowings (ECBs). The Company performs an analysis of the impact of not hedging its ECBs. This has been done by comparing the actual cash outflows related to ECBs under current unhedged conditions in the past vis-a-vis the scenario of complete hedging of individual ECB on the disbursement day through quotes provided by the banks. Further, the Company parks its earnings in foreign currency in Exchange Earners Foreign Currency (EEFC) account and discharges its obligations in case of foreign currency loans out of the said account. The Company's investments in listed and non-listed equity securities are susceptible to price risk arising from uncertainities about future value of the investment securities. The Company's non-current investment in equity shares are strategic investments and hence are considered as Fair Value through Other Comprehensive Income. The Company's Board of Directors reviews and approves all equity investment decisions.

36.5 Foreign Currency Risk Management

The Company undertakes transactions denominated in foreign currencies; consequently, exposures to exchange rate fluctuations arise. Exchange rate exposures are managed within approved policy parameters. Further, the Company parks its earnings in foreign currency in Exchange Earners Foreign Currency (EEFC) account and discharges its obligations in case of foreign currency loans and towards import obligations out of the said account.

The carrying amounts of the Company's foreign currency denominated monetary assets and monetary liabilities are restated at the end of each quarter. The same at the end of the reporting period are as follows:

[Amount in Lakhs]

·							
Particulars	Currency	As at 31	1.03.2021	As at 31.	03.2020		
		Amount in FC	Amount in INR	Amount in FC	Amount in INR		
Receivables for export	US\$	10,01,455	732.16	19,27,243	1,458.25		
·	EURO	2,14,615	184.03	2,71,036	224.34		
	GBP	3,10,656	312.99	4,74,968	444.11		
Advance to suppliers	CHF	-		-			
• •	JPY	51,75,000	34.21	-			
	GBP	-	-	6,17,095	570.47		
	US\$	53,46,231	3,908.63	1,80,000	136.20		
	EURO	6,45,000	553.09	16,985	13.16		
Payables for imports	JPY	-		-			
	US\$	2,31,492	169.24	17,34,478	1,265.66		
	EURO	3,14,200	269.43	13,317	10.83		
	GBP	6,17,096	621.74	-	-		
Commission payable on exports	US\$	7,252	5.30	26,279	19.88		
Other payables	US\$	-	-	3,69,940	279.92		
	EURO	28,599	24.52	25,631	21.21		
	GBP	1,920	1.93	3,200	2.99		
ECB Borrowings including							
interest accrued but not due	US\$	6.84.17.947	50.020.36	2.71.49.562.00	20.542.72		



NOTES TO THE STANDALONE FINANCIAL STATEMENTS

36 FINANCIAL INSTRUMENTS (Contd.)

36.5 Foreign Currency Risk Management (Contd.)

Foreign Currency Sensitivity Analysis

The Company is mainly exposed to US Dollar.

The following table details the Company's sensitivity to a 5% increase and decrease in the Rupee against the relevant foreign currencies. 5% is a sensitivity rate used when reporting foreign currency internally to the key management personnel and represents management's assessment of the reasonably possible changes in the foreign exchange rates. The sensitivity analysis includes only outstanding foreign currency denominated monetary items and adjusts their translation at the period end for a 5% change in the foreign currency rates. A positive number below indicates an increase in profit or equity where the Rupee strengthens by 5% against the relevant currency. For a 5% weakening of the Rupee against the relevant currency, there would be a comparable impact on the profit or equity, and the balances below would be negative.

[Rs. in Lakhs]

Currency	Impact on profit or loss for the year		the end of	al equity as at the reporting riod
	2020-21	2019-20	2020-21	2019-20
USD	2,277.71	1,043.49	1,480.65	678.33
GBP	15.53	30.18	10.10	19.62
EUR	(22.16)	(10.31)	(14.40)	(6.70)
CHF	-	-	-	-
JPY	(1.71)	-	(1.11)	-

36.6 Interest Rate Risk Management

The Company is exposed to interest rate risk because the Company borrows funds at floating interest rates. The risk is managed by the Company by monitoring the exchange rate on regular basis and also parking the export proceeds in the EEFC account which also provides a natural hedge for the outflows in foreign currency. Further, the Company performs an impact analysis of not hedging its ECBs. This has been done by comparing the actual cash outflows related to ECBs under current unhedged conditions in the past visa-vis the scenario of complete hedging of individual ECB on the disbursement day through quotes provided by the banks.

Interest Rate Sensitivity Analysis

The sensitivity analysis below have been determined based on the exposure to interest rates for instruments at the end of the reporting period. For floating rate liabilities, the analysis is prepared assuming the amount of the liability outstanding at the end of the reporting period was outstanding for the whole year.

If the interest rates had been 50 basis points higher / lower and all other variables were held constant, the Company's profit before tax for the year ended would be impacted to the extent of Rs.87.41 Lakhs (Rs.122 lakhs for the year 2019-20).

36 FINANCIAL INSTRUMENTS (Contd.)

36.7 Credit Risk Management

Credit risk refers to the risk that the counterparty will default on its contractual obligations resulting in financial loss to the Company. The Company is operating through network of dealers based at different locations. In order to ensure the security of receivables, the Marketing Department computes an exposure ratio for every dealer based on his past turnover, track record, etc. The same is overseen and approved by the Board. Further, the Company also collects bank guarantees / security deposits from the respective dealers. Regular monitoring of the receivables is undertaken by the Marketing Department and in case the limits are exceeded, an auto lock system is in place in the SAP system of the Company to stop further supplies to the concerned dealer till the amount outstanding is recovered. In case of new customers, the goods are supplied only against advance receipts. For the export made by the Company, the sales are backed by letters of credit or advance receipts. The internal risk management committee of the Company meets regularly to discuss the dealers and credit risks, measures taken to address them and the status and level of risk after the measures taken.

Domestic & Export trade receivables are secured to the extent of interest free security deposits and bank guarantees / letter of credit received from the customers amounting to Rs.4,792.44 Lakhs and Rs.6,855.95 Lakhs as at 31st March, 2021 and 31st March, 2020 respectively. (Refer Note No. 12 for Trade Receivables outstanding).

36.8 Liquidity Risk Management

Ultimate responsibility for liquidity risk management rests with the Board of Directors, which has established an appropriate liquidity risk management framework for the management of the Company's short-term, medium-term and long-term funding and liquidity management requirements. The Company manages its funds mainly from internal accruals. The liquidity risk is managed by maintaining adequate reserves and banking facilities, by continuously monitoring forecast and actual cash flows and by matching the maturity profiles of financial assets and liabilities.

Liquidity and interest risk tables

The following tables detail the Company's remaining contractual maturity for its non derivative financial liabilities with agreed repayment periods. The tables have been drawn up based on the undiscounted cash flows of financial liabilities based on the earliest date on which the Company can be required to pay.

Particulars	Weighted averagae effective interest rate (%)		Carrying Value	Upto 1 year	1-5 years	5+ years	Total
		M	arch 31, 2021				
Variable Interest rate	3.76%	US \$ in Million		8.67	51.67	8.00	68.33
Instruments			49,958.50	6,336.20	37,773.50	5,848.80	49,958.50
Trade Payables		Rs. In Lakhs	28,332.05	28,332.05	-	-	28,332.05
Other Financial Liabilities			20,805.83	20,625.67	176.97	3.19	20,805.83
		M	arch 31, 2020				
Variable Interest rate	6.24%	US \$ in Million		8.67	18.33		27.00
Instruments			20,267.64	6,506.50	13,761.14	-	20,267.64
Trade Payables		Rs. In Lakhs	32,134.12	32,134.12	-	-	32,134.12
Other Financial Liabilities			8,329.48	8,162.44	163.85	3.19	8,329.48



NOTES TO THE STANDALONE FINANCIAL STATEMENTS

36 FINANCIAL INSTRUMENTS (Contd.)

36.8 Liquidity Risk Management (Contd.)

Financing facilities

[Rs. in Lakhs]

Particulars	Year ended 31.03.2021	Year ended 31.03.2020
Secured Bank Loan facilities - amount used - amount unused	25.21 12,974.79	213.49 12,786.51
Cash and cash equivalents Other Bank Balances	35,520.94 176.97	4,239.01 163.85

36.9 Fair Value Measurements

This note provides information about how the Company determines fair values of various financial assets and financial liabilities.

36.9.1 Fair value of the Company's financial assets and financial liabilities that are measured at fair value on a recurring basis

Some of the Company's financial assets and financial liabilities are measured at fair value at the end of each reporting period. The following table gives information about how the fair values of financial assets and financial liabilities are determined (in particular, the valuation technique(s) and inputs used).

Financial assets /	Fair valu	Fair	Valuation	
financial liabilities	31.03.2021	31.03.2020	Value hierar- chy	technique(s) and key input(s)
1) Investments in equity instruments (quoted) (see note 6)	Listed equity securities in various companies engaged in fertilizer, gas and power industry domiciled in Indiaaggregate fair value of Rs.1,40836.13	Listed equity securities in various companies engaged in fertilizer, gas and power industry domiciled in Indiaaggregate fair value of Rs.63,535.17	Level 1	Quoted bid prices in an active market

36 - FINANCIAL INSTRUMENTS (Contd.)

36.9 Fair Value Measurements (Contd.)

Financial assets /	Fair val	ue as at	Fair Value	Valuation technique(s) and	Significant	Relation of unobservable inputs
financial liabilities	31.03.2021	31.03.2020	hierarchy	key input(s)	unobservable input(s)	to fair value
Investments in equity instruments at FVTOCI (unquoted) (see note 6)	a 1) Investment in equity securities of a company belonging to the manufacturing sector domiciled in India- Rs.6,482.03	a 1) Investment in equity securities of a company belonging to the manufacturing sector domiciled in India- Rs.10631.86	Level 3	Market Approach- Comparable Companies- In this approach, the value of shares / business of a company is determined based on market multiples of publicly traded comparable companies. (Refer note 36.9.1.1 below).	Annual Report for the previous year, shareholding pattern as on the valuation date, publicly available information and information available from secondary sources, discussion with Company personnel	The fair valuation estimates are based on historical annual accounts annual reports and based on information collected from public domain. Information pertaining to future expected performance of investee company including projections about their profitability, balance sheet status and cash flow expectations are not available.
	a. 2) Investment in company engaged in the business of gas marketing - aggregate fair value of Rs.2,126.31	a. 2) Investment in company engaged in the business of gas marketing - aggregate fair value of Rs.1,854.87	Level 3	(Refer note below)	Discount factor,Sales Volume and Trading Margin	No Sensitivity analysis has been carried out as at 31.03.2020 on account of non-availability of data.
	the projected free casl value of such free casl used to arrive at the va- been separately value to arrive at the fair val Company as at the va	h flows from gas marke h flows would represent aluation. The investee h d using market price m lue of investee's investr luation date. Under CC	w method has been used to arrive at the enterprise value of the gas marketing business of the investee and I using price of recent investment / transaction (PORI) method and reserve multiple approach. Under DCF techni teting business of the Company are discounted at the weighted average cost of capital and the sum of the pre nt the value of business. Under the reserve multiple method past transaction multiples of oil and gas compani has various investments in subsidiaries / Other investments. Each of these subsidiary and Other investments I method, DCF method, CCM method and book value (NAV) method and applied the investee's stake percen stment. Under the market price method, the valuation is derived from the quoted market price of the share o CM Method, peer multiple for one or more comparable Companies is used. Under the NAV method, the valuate of the investee as at the valuation date.			
	b) Investment in equity securities of various companies belonging to the conveyance of the treated waste water and Venture Capital Fund sector domiciled in India-Rs.784.02	b) Investment in equity securities of various companies belonging to the conveyance of the treated waste water and Venture Capital Fund sector domiciled in India-Rs.746.24	Level 3	Cost Approach- Net asset value- In this approach, total value is based on the sum of net asset value as recorded on the balance sheet. A net asset methodology is most applicable for businesses where the value lies in the underlying assets and not the ongoing operations of the business. (Refer notes 36.9.1.1 and 36.9.1.2).	Shareholding pattern as on the valuation date, publicly available information and information available from secondary sources, discussion with Company personnel	The fair valuation estimates are based on historical annual accounts / annual reports and based on information collected from public domain. Information pertaining to future expected performance of investee companies including projections about their profitability, balance sheet status and cash flow expectations are not available.
	c) Investment in equity securities of a company belonging to the shipping and storage sector domiciled in India- Rs.12,885.76	c) Investment in equity securities of a company belonging to the shipping and storage sector domiciled in India- Rs.11,645.69	Level 3	Market Approach- Comparable Companies- In this approach, the value of shares / business of a company is determined based on market multiples of publicly traded comparable companies. (Refer note 36.9.1.1).	Annual Report for the previous year, shareholding pattern as on the valuation date, publicly available information and information available from secondary sources, discussion with Company personnel	The fair valuation estimates are based on historical annual accounts, annual reports and based on information collected from public domain. Information pertaining to future expected performance of investee companies including projections about their profitability, balance sheet status and cash flow expectations are not available.
3) Investments in Securities instruments at FVTPL (unquoted) (see note 6)	a) Investment in Government Bond Securities - Rs.1556.67 b) Investment in Private Bond Securities - Rs.3,450.80 c) Investment	-	Level 3	Market Approach	Valued using input based on information about market participants assumptions and other data that are available	The fair valuation estimates are based on historical information and based on information collected from public domain.
	in Mutual Fund Securities -					



NOTES TO THE STANDALONE FINANCIAL STATEMENTS

36 - FINANCIAL INSTRUMENTS (Contd.)

36.9 Fair Value Measurements (Contd.)

- 36.9.1.1 The Company has invested in the equity instruments of various companies. However, the percentage of shareholding of the Company in such investee companies is very low and hence, it has not been provided with future projections including projected profit and loss account by those investee companies. Hence, the independent valuer appointed by the Company has estimated fair value based on available historical Annual Reports of such companies and other information as available in the public domain and is being relied upon. Since the future projections are not available, discounted cashflow approach for fair value determination has not been followed.
- 36.9.1.2 In case of some companies, there are no comparable companies valuations available. In light of no information available for future projections, capacity utilisation, commencement of operations, etc., the valuation is based on cost approach.

36.9.2 Fair value of the Company's financial assets and financial liabilities that are not measured at fair value (but fair value disclosures are required)

Except as detailed in the following table, the Company considers that the carrying amounts of financial assets and financial liabilities recognised in the financial statements approximate their fair values.

Fair Value Hierarchy as at 31.03.2021

[Rs. in Lakhs]

Particulars	Level 1	Level 2	Level 3	Total
Financial Liabilities				
Long Term Borrowings	-	-	43,655.16	43,655.16

Fair Value Hierarchy as at 31.03.2020

[Rs. in Lakhs]

Particulars	Level 1	Level 2	Level 3	Total
Financial Liabilities				
Long Term Borrowings	-	-	13,003.62	13,003.62

36.9.3 Reconciliation of Level 3 fair value measurements

Particulars	Investment in unquoted Securities irrevocably designated as FVTPL	Investment in unquoted shares irrevocably designated as FVTOCI
For the year ended March 31, 2021		
Opening Balance	-	24,878.66
Purchases	5,047.20	30.00
Total gains/(losses) in other comprehensive income	-	(2,630.54)
Total gains/(losses) in Profit & Loss Account	(27.41)	-
Closing balance	5,019.79	22,278.12
For the year ended March 31, 2020		
Opening Balance	-	26,746.15
Purchases	-	-
Total gains/(losses) in other comprehensive income	-	(1,867.49)
Closing balance	-	24,878.66

37 RELATED PARTY TRANSACTIONS

The Company is controlled by Government of Gujarat and Gujarat Industial Investment Corporation Limited and hence the Company is a Government related entity as per Ind AS 24 'Related Party Disclosures'.

						o. III Lakilo
Name of the Party	Nature of Relationship	Nature of Transaction	Volume of Transaction in 2020-21	Amount Outstanding as on 31.03.2021	Volume of Transaction in 2019-20	Amount Outstanding as on 31.03.2020
GACL-NALCO Alkalies &	Joint Venture	Expenses incurred on behalf of	-	-	11.31	-
Chemicals Pvt. Ltd.		Joint Venture Rent Receipt	32.52		49.02	
		Assets Purchase	32.52	-	2.90	-
		Sale of Goods	0.80		2.90	
		Security Deposit Received		2.69	-	2.69
		GST Recovery	1,310.33	1,310.33	-	-
		SAP Expenses	20.41		-	-
5	0 1115	Investment in Equity Shares	5,400.00		12,070.36	36,000.00
Delhi Jal Board Gujarat Water Supply & Sewage	Government related Entity Government related Entity	Sale of Goods Sale of Goods	523.10 133.25	259.48 73.18	727.98 125.51	319.19 87.28
Board Valer Supply & Sewage	Covernment related Entity	Sale of Goods	100.20	75.10	125.51	07.20
Gujarat State Petroleum Corporation Ltd.	Government related Entity	Investment in Equity Shares	-	1,349.99	-	1,349.99
Gujarat State Financial Services Limited	Government related Entity	Deposits - Placed	2,02,050.00		70,000.00	61,000.00
Limited		Deposits - Withdraw	2,22,550.00		61,500.00	-
Gujarat State Investment Ltd.	Government related Entity	Interest Received Share Capital	5,175.45	1,532.93	5,209.12	1,532.93
Gujarat Industrial Investment Corporation Ltd.	Government related Entity	Share Capital	-	711.90	-	711.90
Gujarat Mineral Development Corporation Ltd.	Government related Entity	Share Capital	-	414.54	-	414.54
Gujarat State Fertilizers &	Government related Entity	Investment in Equity Shares	-	1,500.00	-	1,500.00
Chemicals Ltd.	,	Purchase of Goods	262.88		816.39	79.94
		Sale of Goods	1,524.68		1,740.12	204.16
		Dividend Received	90.00		165.00	-
Gujarat Narmada Valley Fertilizers & Chemicals Limited	Government related Entity	Purchase of Goods	1,274.34		90.28	6.91
Gujarat Industries Power	Government related Entity	Sale of Goods Investment in Equity Shares	879.15	211.15 8,139.82	984.34	163.67 8,139.82
Company Limited	Government related Entity	Sale of Goods	24.65		42.58	8,139.82
		Dividend Received	669.58		669.58	0.29
Gujarat Gas Limited	Government related Entity	Investment in Equity Shares	-	2,000.00	-	2,000.00
	•	Dividend Received	266.45	-	213.16	-
Gujarat Guardian Limited	Associates	Investment in Equity Shares	-	742.50	-	742.50
 		Dividend Received	438.08		386.10	-
Lok Prakashan Ltd. GACL Education Society	Shareholder more than 20% Government related Entity	Share Capital Contribution towards CSR	895.98	1,621.57	822.09	1,621.57
GACL Education Society	Government related Entity	Activities	093.90	-	022.09	-
		Rent Receipt	6.21	0.15	6.62	-
		Security Deposit Received	-	4.06	-	4.06
		Expenses incurred on behalf of	-	-	2.83	-
Vadodara Jal Sanchay Pvt. Ltd.	Associates	Education Society Investment in Equity Shares	30.00	30.00		
Shri P K Gera, IAS, Managing	Key Management Personnel	Remuneration	20.70		78.49*	-
Director Dr. H. B Patel – Executive Director	Key Management Personnel	Remuneration	-	-	7.57	-
(Finance) & Chief Financial Officer (upto 31.05.2019)						
Shri S S Bhatt, Company Secretary and CGM (Legal)	Key Management Personnel	Remuneration	36.86	1.38	33.68	3.94
Vinayak Kudtarkar – General	Key Management Personnel	Loans Remuneration	30.30		22.30	3.94
Manager (Finance) & Chief Financial Officer (From 01.06.2019)	rtey Management i ersonner	Loans	-	7.69	10.90	9.59
01.06.2019) Dr. J N Singh, IAS - Chairman (upto 06.12.2019)	Key Management Personnel	Sitting Fees	-	-	0.50	-
Shri Anil Mukim, IAS - Chairman	Key Management Personnel	Sitting Fees	1.00	-	0.30	-
(From 11.12.2019) Shri M K Das, IAS - Director	Key Management Personnel	Sitting Fees	0.38		0.20	-
Shri Arvind Agarwal, IAS - Director (upto 09.12.2019)	Key Management Personnel	Sitting Fees	-	-	0.60	-
Shri J N Godbole - Director (upto 30.05.2019)	Key Management Personnel	Sitting Fees		-	0.70	-
Smt. Vasuben Trivedi - Director (From 03.08.2018)	Key Management Personnel	Sitting Fees	2.80	-	2.40	-
Shri Rajiv Lochan Jain - Director	Key Management Personnel	Sitting Fees	3.10		2.80	
Shri S B Dangayach - Director (From 09.08.2019)	Key Management Personnel	Sitting Fees	2.90	-	1.20	-
Shri Rohitbhai J Patel - Director	Key Management Personnel	Sitting Fees	0.90		0.50	-
(Upto 10.11.2020)						
(Upto 10.11.2020) Shri Tapan Ray - Director, IAS (Retd.) (From 30.12. 2020)	Key Management Personnel	Sitting Fees	0.18	-	-	



NOTES TO THE STANDALONE FINANCIAL STATEMENTS

THE BREAK-UP OF PAYMENT TO AUDITORS (NET OF TAXES) IS AS UNDER: 38

[Rs. in Lakhs]

Particulars	2020-21	2019-20
Audit Fees - Standalone & Consolidated	10.50	10.50
Quarterly/Half Yearly Review *	3.00	4.00
Out of Pocket Expenses*	-	0.70
Total	13.50	15.20

^{* [}Includes Rs.2.00 lacs towards Limited Review Fees and Rs.0.70 lacs towards out of pocket expenses paid to previous Auditors]

39 INCOME AND EXPENDITURE IN FOREIGN CURRENCY

[Rs. in Lakhs]

Sr. No.	Particulars	2020-21	2019-20
(a)	Earnings in Foreign Exchange - Export of Goods on F.O.B. basis (includes Deemed Export sales)	33,996.65	33,479.36
(b)	Expenditure in Foreign Currency (on accrual basis) on account of :		
	(i) Interest	453.08	959.38
	(ii) Foreign Tour Expenses	-	16.01
	(iii) Bank charges and Commission	183.71	-
	(iv) Subscription	-	15.18
	(v) Commission on Export Sales	12.82	25.80
	(vi) AMC & Other Charges (For ISO Tank)	57.88	58.41
	(vii) Other Expenses	1,908.02	2,334.96

40 **VALUE OF IMPORTS ON CIF BASIS**

[Rs. in Lakhs]

Particulars	2020-21	2019-20
Raw Materials	14,324.98	19,363.99
Purchase of Traded Goods - Phosphoric Acid	302.00	-
Stores and Spare Parts	528.94	802.14
Capital Goods	11,452.91	15,960.40

41 **FOREIGN CURRENCY EXPOSURES**

The Company has not taken any derivative instrument during the year. The year end unhedged foreign currency exposures are given below:

Amount Receivable on account of export of goods and services and Advance to Suppliers:

Particulars	Currency	As on 3	1.03.2021	As on 3	1.03.2020
		Rs. in Lakhs	Amount in FC	Rs. in Lakhs	Amount in FC
Receivable for Exports	US \$	732.16	10,01,455	1,458.25	19,27,243
	EURO	184.03	2,14,615	224.34	2,71,036
	GBP	312.99	3,10,656	444.11	4,74,968
Advance to Suppliers	CHF	-	-	-	-
	JPY	34.21	51,75,000	-	-
	GBP	-	-	570.47	6,17,096
	US\$	3,908.63	53,46,231	136.20	1,80,000
	EURO	553.09	6,45,000	13.16	16,985

FOREIGN CURRENCY EXPOSURES (Contd.) 41

Amount payable on account of import of goods, services and others :

Particulars	Currency	As on 31	.03.2021	As on 31.03.2020		
		Rs. in Lakhs	Amount in FC	Rs. in Lakhs	Amount in FC	
Payables for Imports	JPY	-	-	-	-	
	US\$	169.24	2,31,492	1,265.66	17,34,478	
	EURO	269.43	3,14,200	10.83	13,317	
	GBP	621.74	6,17,096	-	-	
Commission payable on exports	US\$	5.30	7,252	19.88	26,279	
Other Payables	US\$	-	-	279.92	3,69,940	
	GBP	1.93	1,920	2.99	3,200	
	EURO	24.52	28,599	21.21	25,631	

Amount payable on account of ECB Borrowings:

Particulars	Currency As on 31.03.2021		As on 31.03.2021		.03.2020
		Rs. in Lakhs	Amount in FC	Rs. in Lakhs	Amount in FC
ECB and Accrued interest	US\$	50,020.36	6,84,17,947	20,542.72	2,71,49,562

CONTINGENT LIABILITIES AND COMMITMENTS 42

(to the extent not provided for)		[Rs. in Lakhs]	
Particulars	Year ended 31.03.2021	Year ended 31.03.2020	
(i) Contingent Liabilities (a) Claims against the Company not acknowledged as de (b) Various pending cases before Labour court and Industrial		21,836.47 Not ascertainable	
 (c) Disputed Sales Tax liability [Including Purchase Tax I (2000-01 to 2005-06)] (d) Disputed Excise Duty liability (e) Disputed Service Tax liability (f) Disputed Income Tax liability (excluding interest): (i) Pending Before Appellate Authorities in respect of 	21,085.14 3,175.50 706.50	1,718.67	
Company is in appeal (ii) Decided in Company's favour by Appellate Author Department is in further appeal	1,313.88	·	
	61,839.41	59,583.52	
In respect of above matters, future cash outflows in respect o liabilities are determinable only on receipt of judgements pend forums / authorities.			
(g) Guarantees given by the Company's Bankers for vari	ous purposes are 13,375.87	12,829.93	
Total (i)	75,215.28	72,413.45	
(ii) Commitments (a) Estimated amount of contracts remaining to be executed an experience of the contract of t		70 570 50	
account and not provided for	92,622.96		
Total (ii)	92,622.96		
Total	1,67,838.24	1,51,985.98	



NOTES TO THE STANDALONE FINANCIAL STATEMENTS

- 43 The Company's operations fall under single segment namely "Chemicals" hence no separate disclosure of segment reporting is required to be made as required under Ind AS 108 'Operating Segments'.
- 44 The impact on account of applying the amendment in respect of Appendix B to Ind AS 21 The Effects of Changes in Foreign Exchange Rates on the results of operations of the Company for the year ended on March 31, 2021 is Rs.Nil. (Previous Year Rs.0.66 Lakhs).
- 45 CORPORATE SOCIAL RESPONSIBILITIES (CSR)
 - 45.1 CSR amount required to be spent as per Section 135 of the Companies Act, 2013 read with Schedule VII thereof by the Company during the year is Rs.1,475.72 Lakhs. (Previous Year Rs.1,380.13 Lakhs).
 - 45.2 Expenditure incurred related to Corporate Social Responsibility is Rs. 1501.79 Lakhs (Previous Year Rs.1.407.32 Lakhs).
 - 45.3 Out of note 45.2 above, Rs.895.98 Lakhs (Previous year Rs.822.09 Lakhs) is spent through GACL Education Society.
 - 45.4 Out of note 45.2 above, Rs.Nil Lakhs (Previous year Rs.Nil Lakhs) is towards construction / acquisition of an assets that will be owned by the Company.

MCA had issued clarification dated 23.03.2020 on sepnding of CSR funds for COVID-19. The Company has obtained approval of CSR Committee and of the Board of Directors and contributed Rs.5 Crores on 30.03.2020 and Rs.5 Crores on 01.04.2020 for "Disaster Management due to Covid-19 Pandemic across the India to Chief Minister's Relief Fund", Government of Gujarat with special objective in the situation of Disaster Relief for helping COVID-19 affected areas and considered the same as part of CSR. Subsequently, on 10.04.2020, MCA had issued COVID-19 related Frequently Asked Questions (FAQs) on Corporate Social Responsibility (CSR) wherein it was clarified that "Chief Minister's Relief Fund" or "State Refilef Fund" for COVID-19 is not included in Schedule VII of the Companies Act, 2013 and therefore, any contirbution to such funds shall not qualify as admissible CSR expenditure.

The CSR Committee and the Board at their Meetings held on 11.08.2020 noted and approved that the contributions of Rs.5 Crores on 30.03.2020 and Rs.5 Crores on 01.4.2020 made by the Company to the Chief Minister Relief Fund under Disaster Management of COVID-19 Pandemic are in compliance with the provisions of Section 135 of the Companies Act, 2013 & rules made thereunder read with Schedule VII of the Companies Act, 2013 and therefore, admissible as CSR expenditure.

Accordingly, the contribution of Rs.5 Crore on 01.04.2020 and Rs.5 Crore on 30.03.2020 for Disaster Management of COVID-19 Pandemic to the Chief Minister Relief fund has been considered as a part of total CSR Expenditure of Rs.15.02 Crore made during the financial year 2020-21 and Rs.14.07 Crore made during the financial year 2019-20 respectively. The Company has taken necessary legal opinion on the above.

- 46 Previous Year's figures have been regrouped / reclassified wherever necessary to correspond with current year's classification / disclosure.
- 47 **Approval of Financial Statements**

The financial statements are approved for issue by the Board of Directors on 18th May, 2021.

As per our attached Report of even date.

For K. C. Mehta & Co. Chartered Accountants Firm Reg. No.: 106237W

Vishal P. Doshi

Partner

Membership No. 101533

Milind Torawane, IAS Managing Director DIN No.: 03632394

Vinayak Kudtarkar General Manager (Finance) & Chief Financial Officer

For and on behalf of the Board

Anil Mukim, IAS Chairman DIN No.: 02842064

S. S. Bhatt

Company Secretary & Chief General Manager (Legal & CC)

Place: Gandhinagar Date: 18th May, 2021

INDEPENDENT AUDITORS' REPORT

To The Members of Gujarat Alkalies and Chemicals Limited

Report on the Audit of the Consolidated Financial Statements

Opinion

We have audited the accompanying consolidated financial statements of **Gujarat Alkalies and Chemicals Limited** ("the Holding Company" or "the Company") and its jointly controlled entity (Holding Company and its jointly controlled entity together referred to as "the Group") which comprise the Consolidated Balance Sheet as at March 31, 2021, the Consolidated Statement of Profit and Loss including other comprehensive income, the Consolidated Statement of Changes in Equity and the Consolidated Statement of Cash Flows for the year then ended, and notes to the consolidated financial statements, including a summary of significant accounting policies and other explanatory information (hereinafter referred to as "the consolidated financial statements").

In our opinion and to the best of our information and according to the explanations given to us and based on the consideration of report of other auditor on separate financial statements and on the other financial information of the jointly controlled entity as referred to in the "Other Matter", the aforesaid consolidated financial statements give the information required by the Companies Act, 2013 ("the Act") in the manner so required and give a true and fair view in conformity with the Indian Accounting Standards specified under section 133 of the Act read with the Companies (Indian Accounting Standards) Rules, 2015, as amended, ("Ind AS") and other accounting principles generally accepted in India, of the consolidated state of affairs of the Group as at March 31, 2021, of consolidated total comprehensive income (comprising of profit and other comprehensive income), consolidated changes in equity and their consolidated cash flows for the year ended on that date.

Basis for Opinion

We conducted our audit of the consolidated financial statements in accordance with the Standards on Auditing (SAs) specified under section 143(10) of the Act. Our responsibilities under those Standards are further described in the Auditors' Responsibilities for the Audit of the Consolidated Financial Statements section of our report. We are independent of the Group in accordance with the Code of Ethics issued by the Institute of Chartered Accountants of India (ICAI) together with the ethical requirements that are relevant to our audit of the consolidated financial statements under the provisions of the Act and the Rules made thereunder, and we have fulfilled our other ethical responsibilities in accordance with these requirements and ICAI's Code of Ethics.

We believe that the audit evidence we have obtained and the audit evidence obtained by the other auditor in terms of their report referred in the Other Matters paragraph below, is sufficient and appropriate to provide a basis for our opinion on the consolidated financial statements.

Key Audit Matters

Key audit matters are those matters that, in our professional judgment, were of most significance in our audit of these consolidate financial statements of the current period. These matters were addressed in the context of our audit of the consolidated financial statements as a whole, and in forming our opinion thereon, and we do not provide a separate opinion on these matters. We have determined the matters described below to be the key audit matters to be communicated in our report.

Sr. No.	Key Audit Matter	How our audit addressed the matter
1	Valuation of Investments (Unquoted) (Refer to note 6 and 36.9.1 to the consolidated financial statements) Investments in Equity and Securities Instruments (Unquoted) aggregates a significant amount of the Company's Total assets as at March 31, 2021. The Company measures its investments in Equity Instruments (Unquoted) at Fair Value through Other Comprehensive Income and its investment in Securities Instruments (Unquoted) at fair value through Profit and Loss as at the Balance Sheet date.	Principal Audit Procedures Our audit procedures included: 1) Evaluated and tested the design and operating effectiveness of the key controls implemented by the Company with respect to the valuation of Investments in Equity and Securities instruments (unquoted), inter alia controls around: a) periodic review by management of the risks of the valuation approach/methodology; b) the verification and validation of unobservable inputs; c) selection and competence evaluation of external valuer;



Sr. No.	Key Audit Matter	How our audit addressed the matter			
	Fair value is determined using valuation approach / methodology for which significant inputs are unobservable inputs (Level 3 inputs).	a) Assessed the reasonableness of the valuation approach /			
	The valuation approach / methodology adopted by the management in certain cases are single valuation methods and, in some cases, multiple valuation approaches, and hence involve significant judgment as regards the methods and inputs used.	Conclusion: Based on the procedures described above, we did not identify any material exceptions to the management's assertions and treatment, presentation and disclosure of the subject matter in financial statements.			

Information Other than the Consolidated Financial Statements and Auditors' Report Thereon

The Holding Company's Board of Directors is responsible for the preparation of the other information. The other information comprises the information included in the Board's Report including Annexures to Board's Report, Management Discussion and Analysis Report on Corporate Governance and Shareholder's Information but does not include the consolidated financial statements and our auditors' report thereon. The above-referred information is expected to be made available to us after the date of this audit report.

Our opinion on the consolidated financial statements does not cover the other information and we do not express any form of assurance conclusion thereon.

In connection with our audit of the consolidated financial statements, our responsibility is to read the other information identified above when it becomes available and, in doing so, consider whether the other information is materially inconsistent with the consolidated financial statements or our knowledge obtained in the audit or otherwise appears to be materially misstated.

When we read the information, if we conclude that there is a material misstatement therein, we are required to communicate the matter to those charged with governance and take appropriate actions necessitated by the circumstances and the applicable laws and regulations.

Responsibilities of Management and Those Charged with **Governance for the Consolidated Financial Statements**

The Holding Company's Board of Directors is responsible for the matters stated in section 134(5) of the Act with respect to the preparation and presentation of these consolidated financial statements that give a true and fair view of the consolidated financial position, consolidated financial performance, consolidated total comprehensive income, consolidated changes in equity and consolidated cash flows of the Group in accordance with the accounting principles generally accepted in India, including the Indian Accounting Standards (Ind AS) specified under section 133 of the Act.


The respective Board of Directors of the companies included in the Group are responsible for maintenance of adequate accounting records in accordance with the provisions of the Act for safeguarding of the assets of the Group and for preventing and detecting frauds and other irregularities; the selection and application of appropriateaccounting policies; making judgments and estimates that are reasonable and prudent; and design, implementation and maintenance of adequate internal financial controls, that were operating effectively for ensuring accuracy and completeness of the accounting records, relevant to the preparation and presentation of the consolidated financial statements that give a true and fair view and are free from material misstatement, whether due to fraud or error, which have been used for the purpose of preparation of the consolidated financial statements by the Directors of the Holding Company, as aforesaid.

In preparing the consolidated financial statements, the respective Board of Directors of the companies included in the Group are responsible for assessing the ability of the Group to continue as a going concern, disclosing, as applicable, matters related to going concern and using the going concern basis of accounting unless management either intends to liquidate the Group or to cease operations, or has no realistic alternative but to do so.

The respective Board of Directors of the companies included in the Group are also responsible for overseeing the financial reporting process of the Group.

Auditors' Responsibilities for the Audit of the **Consolidated Financial Statements**

Our objectives are to obtain reasonable assurance about whether the consolidated financial statements as a whole are free from material misstatement, whether due to fraud or error, and to issue an auditors' report that includes our opinion. Reasonable assurance is a high level of assurance but is not a guarantee that an audit conducted



in accordance with SAs will always detect a material misstatement when it exists. Misstatements can arise from fraud or error and are considered material if, individually or in the aggregate, they could reasonably be expected to influence the economic decisions of users taken on the basis of these consolidated financial statements.

As part of an audit in accordance with SAs, we exercise professional judgment and maintain professional skepticism throughout the audit. We also:

- Identify and assess the risks of material misstatement of the consolidated financial statements, whether due to fraud or error, design and perform audit procedures responsive to those risks, and obtain audit evidence that is sufficient and appropriate to provide a basis for our opinion. The risk of not detecting a material misstatement resulting from fraud is higher than for one resulting from error, as fraud may involve collusion, forgery, intentional omissions, misrepresentations, or the override of internal control.
- Obtain an understanding of internal control relevant to the audit in order to design audit procedures that are appropriate in the circumstances. Under section 143(3)
 (i) of the Act, we are also responsible for expressing our opinion on whether the Group incorporated in India have adequate internal financial controls with reference to financial statements in place and the operating effectiveness of such controls.
- Evaluate the appropriateness of accounting policies used and the reasonableness of accounting estimates and related disclosures made by management.
- Conclude on the appropriateness of management's use of the going concern basis of accounting and, based on the audit evidence obtained, whether a material uncertainty exists related to events or conditions that may cast significant doubt on the ability of the Group to continue as a going concern. If we conclude that a material uncertainty exists, we are required to draw attention in our auditors' report to the related disclosures in the consolidated financial statements or, if such disclosures are inadequate, to modify our opinion. Our conclusions are based on the audit evidence obtained up to the date of our auditors' report. However, future events or conditions may cause the Group to cease to continue as a going concern.
- Evaluate the overall presentation, structure and content of the consolidated financial statements, including the disclosures, and whether the consolidated financial statements represent the underlying transactions and events in a manner that achieves fair presentation.
- Obtain sufficient appropriate audit evidence regarding the financial information of the entities or business activities within the Group, to express an opinion

on the consolidated financial statements. For the other entities included in the consolidated financial statements, which have been audited by other auditor, such other auditor remain responsible for the direction, supervision and performance of the audits carried out by them. We remain solely responsible for our audit opinion.

We communicate with those charged with governance regarding, among other matters, the planned scope and timing of the audit and significant audit findings, including any significant deficiencies in internal control that we identify during our audit.

We also provide those charged with governance with a statement that we have complied with relevant ethical requirements regarding independence, and to communicate with them all relationships and other matters that may reasonably be thought to bear on our independence, and where applicable, related safeguards.

From the matters communicated with those charged with governance, we determine those matters that were of most significance in the audit of the consolidated financial statements of the current year and are therefore the key audit matters. We describe these matters in our auditors' report unless law or regulation precludes public disclosure about the matter or when, in extremely rare circumstances, we determine that a matter should not be communicated in our report because the adverse consequences of doing so would reasonably be expected to outweigh the public interest benefits of such communication.

Other Matter

The consolidated financial statements also include the Holding Company's share of total assets of Rs. 41,106.23 lakhs as at March 31, 2021 and share of net loss of Rs 111.23 lakhs for the year ended March 31, 2021, as considered in the consolidated financial statements, in respect of jointly controlled entity, whose financial statements have not been audited by us. These financial statements have been audited by other auditor whose report has been furnished to us by the Management, and our opinion on the consolidated financial statements, in so far as it relates to the amounts and disclosures included in respect of the jointly controlled entity, and our report in terms of sub-sections (3) and (11) of Section 143 of the Act, in so far as it relates to the aforesaid jointly controlled entity, is based solely on the report of the other auditor.

Our opinion on the consolidated financial statements, and our report on Other Legal and Regulatory Requirements below, is not modified in respect of the above matter with respect to our reliance on the work done and the report of the other auditor.

Report on Other Legal and Regulatory Requirements

1. As required by Section 143(3) of the Act, based on



our audit and on the consideration of report of other auditor on separate financial statements and on the other financial information of jointly controlled entity, as noted in "Other Matter" above, we report, to the extent applicable, that:

- we have sought and obtained all the information and explanations which to the best of our knowledge and belief were necessary for the purposes of our audit of the aforesaid consolidated financial statements;
- in our opinion, proper books of account as required by law relating to preparation of the aforesaid consolidated financial statements have been kept so far as it appears from our examination of those books and report of the other auditor:
- the Consolidated Balance Sheet, the Consolidated Statement of Profit and Loss (including other comprehensive income), the Consolidated Statement of Changes in Equity and the Consolidated Statement of Cash Flows dealt with by this Report are in agreement with the relevant books of account and records maintained for the purpose of preparation of the consolidated financial statements:
- in our opinion, the aforesaid consolidated financial statements comply with the Indian Accounting Standards specified under Section 133 of the Act:
- on the basis of the written representations received from the directors of the Holding Company as on March 31, 2021 and taken on record by the Board of Directors of the Holding Company and the report of the statutory auditor of its jointly controlled entity incorporated in India, none of the directors of the Group companies is disqualified as on March 31, 2021 from being appointed as a director in terms of Section 164 (2) of the
- with respect to the adequacy of the internal financial controls with reference to consolidated financial statements of the Group and the op-

- erating effectiveness of such controls, refer to our separate report in "Annexure A";
- with respect to the other matters to be included in the Auditors' Report in accordance with the requirements of section 197(16) of the Act, as amended:
 - In our opinion and to the best of our information and according to the explanations given to us, the remuneration paid by the Holding Company, to its directors during the year is in accordance with the provisions of section 197 of the Act; and
- with respect to the other matters to be included in the Auditors' Report in accordance with Rule 11 of the Companies (Audit and Auditors) Rules, 2014, in our opinion and to the best of our information and according to the explanations given to us:
 - the consolidated financial statements disclose the impact of pending litigations on the consolidated financial position of the Group Refer Note 42 to the consolidated financial statements:
 - the Group did not have any long-term contracts including derivative contracts for which there were material for eseeable losses as at March 31, 2021;
 - there has been no delay in transferring amounts, required to be transferred, to the Investor Education and Protection Fund by the Group.

For K.C. Mehta & Co. Chartered Accountants Firm's Registration No. 106237W

Vishal P. Doshi

Partner Membership No. 101533

UDIN: 21101533AAAABH5385

Place: Vadodara Date: May 18, 2021

ANNEXURE "A" TO THE INDEPENDENT AUDITORS' REPORT

(Referred to in paragraph 1(f) under 'Report on Other Legal and Regulatory Requirements' section of our report to the Members of Gujarat Alkalies and Chemicals Limited on the consolidated financial statements of even date)

Report on the Internal Financial Controls with reference to consolidated financial statements under Clause (i) of Sub-section 3 of Section 143 of the Act.

We have audited the internal financial controls with reference to consolidated financial statements of Gujarat Alkalies and Chemicals Limited ("the Company") (hereinafter referred to as "the Holding Company") and its jointly controlled entity as of March 31, 2021 in conjunction with our audit of the consolidated financial statements of the Company for the year ended on that date.

Management's Responsibility for Internal Financial Controls

The Respective Board of Directors of the Holding Company and its jointly controlled entity are responsible for establishing and maintaining internal financial controls based on the internal control over financial reporting criteria established by the Company considering the essential components of internal control stated in the Guidance Note on Audit of Internal Financial Controls over Financial Reporting issued by the Institute of Chartered Accountants of India ("ICAI"). These responsibilities include the design, implementation and maintenance of adequate internal financial controls that were operating effectively for ensuring the orderly and efficient conduct of its business, including adherence to company's policies, the safeguarding of its assets, the prevention and detection of frauds and errors, the accuracy and completeness of the accounting records, and the timely preparation of reliable financial information. as required under the Companies Act, 2013.

Auditors' Responsibility

Our responsibility is to express an opinion on the Company's internal financial controls with reference to consolidated financial statements based on our audit. We conducted our audit in accordance with the Guidance Note on Audit of Internal Financial Controls over Financial Reporting (the, "Guidance note") and the Standards on Auditing, issued by ICAI and deemed to be prescribed under section 143(10) of the Companies Act, to the extent applicable to an audit of internal financial controls, both applicable to an audit of Internal Financial Controls and, both issued by the ICAI. Those Standards and the Guidance Note require that we comply with ethical requirements and plan and perform the audit to obtain reasonable assurance about whether adequate internal financial controls with reference to consolidated financial statements were established and maintained and if such controls operated effectively in all material respects.

Our audit involves performing procedures to obtain audit evidence about the adequacy of the internal financial

controls with reference to consolidated financial statements and their operating effectiveness. Our audit of internal financial controls with reference to consolidated financial statements included obtaining an understanding of internal financial controls with reference to financial statements, assessing the risk that a material weakness exists, and testing and evaluating the design and operating effectiveness of internal control based on the assessed risk. The procedures selected depend on the auditors' judgement, including the assessment of the risks of material misstatement of the consolidated financial statements, whether due to fraud or error.

We believe that the audit evidence we have obtained is sufficient and appropriate to provide a basis for our audit opinion on the Company's internal financial controls with reference to consolidated financial statements.

Meaning of Internal Financial Controls with reference to consolidated financial statements

A company's internal financial controls with reference to consolidated financial statements is a process designed to provide reasonable assurance regarding the reliability of financial reporting and the preparation of consolidated financial statements for external purposes in accordance with generally accepted accounting principles. A company's internal financial controls with reference to consolidated financial statements includes those policies and procedures that (1) pertain to the maintenance of records that, in reasonable detail, accurately and fairly reflect the transactions and dispositions of the assets of the company; (2) provide reasonable assurance that transactions are recorded as necessary to permit preparation of consolidated financial statements in accordance with generally accepted accounting principles, and that receipts and expenditures of the company are being made only in accordance with authorisations of management and directors of the company; and (3) provide reasonable assurance regarding prevention or timely detection of unauthorised acquisition, use, or disposition of the company's assets that could have a material effect on the consolidated financial statements.

Inherent Limitations of Internal Financial Controls with reference to consolidated financial statements

Because of the inherent limitations of internal financial controls with reference to consolidated financial statements, including the possibility of collusion or improper management override of controls, material misstatements due to error or fraud may occur and not be detected. Also, projections of any evaluation of the internal financial controls with reference to consolidated financial statements to future periods are subject to the risk that the internal financial



control with reference to consolidated financial statements may become inadequate because of changes in conditions, or that the degree of compliance with the policies or procedures may deteriorate.

Opinion

In our opinion, the Holding Company and its jointly controlled entity, have, in all material respects, an adequate internal financial controls system with reference to consolidated financial statements and such internal financial controls with reference to consolidated financial statements were operating effectively as at March 31, 2021, based on the internal control over financial reporting criteria established by the Company considering the essential components of internal control stated in the Guidance Note on Audit of Internal Financial Controls over Financial Reporting issued by the Institute of Chartered Accountants of India.

> For K.C. Mehta & Co. Chartered Accountants Firm's Registration No. 106237W

> > Vishal P. Doshi

Partner

Membership No. 101533 UDIN: 21101533AAAABH5385

> Place: Vadodara Date: May 18, 2021

CONSOLIDATED BALANCE SHEET AS AT 31ST MARCH, 2021

[Hs.	ın	Lak	ns _.
------	----	-----	-----------------

Particulars		As at 31.03.2021	As at 31.03.2020	
I ASSETS				
(1) Non-current assets				
(a) Property, Plant and Equipment	3	2,50,120.96	2,52,113.53	
(b) Right of use asset	3	8,031.94	8,289.67	
(c) Capital Work-in-progress	3	1,10,941.76	44,516.32	
(d) Other Intangible assets	4	532.88	580.07	
(e) Financial Assets				
(i) Investments				
(a) Investment in Joint Venture	5	41,106.22	35,817.57	
(b) Other Investments	6	1,62,991.35	88,352.30	
(ii) Loans	7	94.12	118.85	
(iii) Other Financial assets	8	2,361.86	2,140.74	
(f) Non-Current Tax Assets (Net)	9	10,824.20	8,692.67	
(g) Other non-current assets	10	19,582.92	11,264.56	
Total Non - current assets		6,06,588.21	4,51,886.28	
(2) Current assets				
(a) Inventories	11	22,572.25	23,627.44	
(b) Financial Assets				
(i) Other Investments	6	5,142.89	61.73	
(ii) Trade receivables	12	28,897.01	37,424.03	
(iii) Cash and cash equivalents	13	35,520.94	4,239.01	
(iv) Bank balance other than (iii) above	14	176.97	163.85	
(v) Loans	7	7,650.64	61,194.02	
(vi) Other Financial assets	8	2,308.63	3,866.54	
(c) Other current assets	10	6,588.66	6,628.03	
Total Current assets		1,08,857.99	1,37,204.65	
TOTAL ASSETS		7,15,446.20	5,89,090.93	
General Information	1			
Significant Accounting Policies	2			

See accompanying notes forming part of financial statements.

As per our attached Report of even date.

For K. C. Mehta & Co. Chartered Accountants Firm Reg. No. : 106237W

Vishal P. Doshi

Partner

Membership No. 101533

Milind Torawane, IAS

Managing Director DIN No.: 03632394

Vinayak Kudtarkar

General Manager (Finance) & Chief Financial Officer

3-47

For and on behalf of the Board

Anil Mukim, IAS

Chairman DIN No.: 02842064

S. S. Bhatt

Company Secretary & Chief General Manager (Legal & CC)

Place: Gandhinagar Date: 18th May, 2021



CONSOLIDATED BALANCE SHEET AS AT 31ST MARCH, 2021 (Contd.)

[Rs. in Lakhs]

Particulars	Note	As at	As at	
Tattodiais	No.	31.03.2021	31.03.2020	
II EQUITY AND LIABILITIES				
(1) EQUITY				
(a) Equity Share capital	15	7,343.84	7,343.84	
(b) Other Equity	16	5,30,121.24	4,52,224.14	
Total Equity		5,37,465.08	4,59,567.98	
(2) LIABILITIES				
Non-current liabilities				
(a) Financial Liabilities				
(i) Borrowings	17	43,330.68	13,710.00	
(ii) Other financial liabilities	21	68.12	68.93	
(b) Provisions	18	11,252.57	10,420.79	
(c) Deferred tax liabilities (Net)	19	62,186.35	52,522.06	
Total Non-current liabilities		1,16,837.72	76,721.78	
Current Liabilities				
(a) Financial Liabilities				
(i) Borrowings	17	25.21	213.49	
(ii) Trade payables				
(a) Total outstanding dues of micro enterprises and small enterprises	20	3,826.04	1,645.68	
(b) Total outstanding dues of creditors other than micro enterprises and small enterprises	20	24,506.01	30,488.44	
(iii) Other financial liabilities	21	27,142.03	14,887.11	
(b) Other current liabilities	22	2,291.79	2,469.67	
(c) Provisions	18	1,283.88	1,028.34	
(d) Current Tax Liabilities (Net)		2,068.44	2,068.44	
Total Current Liabilities		61,143.40	52,801.17	
Total Liabilities		1,77,981.12	1,29,522.95	
TOTAL EQUITY AND LIABILITIES		7,15,446.20	5,89,090.93	
General Information	1			
Significant Accounting Policies	2			

See accompanying notes forming part of financial statements.

As per our attached Report of even date.

For K. C. Mehta & Co. Chartered Accountants
Firm Reg. No.: 106237W

Vishal P. Doshi

Partner

Membership No. 101533

Milind Torawane, IAS

Managing Director DIN No.: 03632394

Vinayak Kudtarkar

General Manager (Finance) & Chief Financial Officer

3-47

For and on behalf of the Board

Anil Mukim, IAS Chairman

DIN No.: 02842064

S. S. Bhatt

Company Secretary & Chief General Manager (Legal & CC)

Place: Gandhinagar Date: 18th May, 2021

CONSOLIDATED STATEMENT OF PROFIT AND LOSS FOR THE YEAR ENDED 31ST MARCH, 2021

	C LINDLD 31 MARCH, 2021	_		[Rs. in Lakhs]
Particulars		Note No.	Year Ended 31.03.2021	Year Ended 31.03.2020
I. Revenue from	n operations	23	2,42,948.06	2,72,459.33
II. Other Income		24	6,745.70	8,978.07
III. Total Revenu	e (I + II)		2,49,693.76	2,81,437.40
IV. Expenses:				
	ials consumed	25	92,620.03	91,265.35
Purchase of			1,657.13	1,105.51
	entories of finished goods, stock-in-trade and work-in-progress	26	(836.16)	869.12
	nefits expense	27	23,319.66	24,389.80
Finance costs		28	1,546.16	1,404.08
Depreciation a	and amortisation expense	29	17,436.06	16,182.95
	R Other Utilities	30	49,607.54	58,320.33
Other expens		31	40,762.92	38,737.84
Total Expens	es		2,26,113.34	2,32,274.98
V. Share of Pro	fit / (Loss) of Joint Venture		(111.35)	(74.93)
VI. Profit before	Tax (III - IV + V)		23,469.07	49,087.49
VII. Tax expense		32		
(a) Current t			5,661.72	12,357.17
(b) Deferred	tax		1,682.26	3,444.04
(c) Net Tax	Adjustment of earlier year		(448.64)	76.82
			6,895.34	15,878.03
VIII. Profit for the			16,573.73	33,209.46
IX. Other Compr				
Items that w	ill not be reclassified to profit or loss			
	/ (Loss) on Gratuity		(251.89)	(709.26)
Deferred Tax /	Assets / (liabilities) on defined benefit obligation - Gratutity		88.02	247.84
Investment ac	justment - FVTOCI		74,609.05	5,797.06
Deferred Tax	Assets / (liabilities) on net fair value gain on investment			
in equity instr	uments at FVTOCI		(7,246.86)	(1,456.89)
	Comprehensive Income (IX)		67,198.32	3,878.75
X. Total Compre	ehensive Income (VIII + IX)		83,772.05	37,088.21
XI. Earning per	equity share (face value Rs.10/- each):	33		
(1) Basic (Rs			22.57	45.22
(2) Diluted (I			22.57	45.22
General Information	n	1		
Significant Accoun	ting Policies	2		

See accompanying notes forming part of financial statements.

As per our attached Report of even date.

For K. C. Mehta & Co. Chartered Accountants Firm Reg. No. : 106237W

Vishal P. Doshi Partner

Membership No. 101533

Milind Torawane, IAS

Managing Director DIN No.: 03632394

Vinayak Kudtarkar

General Manager (Finance) & Chief Financial Officer

For and on behalf of the Board

3-47

Anil Mukim, IAS

Chairman DIN No.: 02842064

S. S. Bhatt

Company Secretary & Chief General Manager (Legal & CC)

Place: Gandhinagar Date: 18th May, 2021



CONSOLIDATED STATEMENT OF CASH FLOW FOR THE YEAR ENDED 31ST MARCH, 2021

FOR THE YEAR ENDED 31 ³¹ MARCH, 2021				
Particulars	2020-21	2019-20		
A Cash Flow from Operating Activities	42,117.23	62,971.50		
B Cash Flow from Investing Activities	(33,244.83)	(63,453.48)		
C Cash Flow from Financing Activities	22,606.65	(14,585.11)		
D Effect of unrealised exchange differences on translation of				
foreign currency cash and cash equivalents	(197.12)	85.52		
E Cash and Cash Equivalents at the beginning of the year	4,239.01	19,220.58		
F Cash and Cash Equivalents at the end of the year	35,520.94	4,239.01		
G Total Cash Flow During the year (A+B+C+D) or (F-E)	31,281.93	(14,981.57)		
A CASH FLOW FROM OPERATING ACTIVITIES :				
Net Profit / (Loss) Before Tax	23,469.07	49,087.49		
Adjustments For :				
Addition / (Deduction)				
Share of (Profit) / Loss in Joint Venture	111.35	74.93		
Depreciation and Amortisation Expenses	17,436.06	16,182.95		
Interest Income	(4,472.36)	(5,765.42)		
Dividend Received	(1,574.60)	(1,525.92)		
Interest Expense	819.84	1,404.08		
Net (Profit) / Loss on Sale of Property, Plant & Equipment	31.96	8.13		
Net (Gain) / Loss arising from Financial Assets designated as FVTPL	2,253.92	87.19		
Unrealised exchange (gain) / loss	(57.09)	696.06		
Provision for Expected credit loss allowances	342.11	571.04		
Provision for Gratuity / Leave	826.47	1,212.73		
Stores and Spares W/off	66.96	246.85		
Sub Total	15,784.62	13,192.62		
Operating Profit Before Working Capital Changes	39,253.69	62,280.11		
Decrease or (Increase) in Assets :				
Trade Receivables	8,139.42	10,760.32		
Loans	68.11	(57.30)		
Other Assets	(206.13)	(1,434.04)		
Other Financial Assets	(879.94)	(109.71)		
Inventories	988.23	(727.64)		
Increase / (Decrease) in Liabilities :				
Trade Payables and Other Current Liabilities	(2,008.14)	(815.08)		
Provisions	192.51	128.38		
Other Financial Liabilities	1,873.49	(484.06)		
Cash Generated from Operations Before Tax	47,421.24	69,540.98		
Direct Taxes Paid	(5,304.01)	(6,569.48)		
Net Cash Flow generated from Operating Activities : (Total - A)	42,117.23	62,971.50		

CONSOLIDATED STATEMENT OF CASH FLOW FOR THE YEAR ENDED 31ST MARCH, 2021 (Contd.)

Payment for Intangible Assets Proceeds from disposal of Property, Plant & Equipment (58.88) 350.64	2019-20 (41,417.44) (0.82) 5.86 (15,959.31) (12,070.36)
Payment for Property, Plant & Equipment Payment for Intangible Assets Proceeds from disposal of Property, Plant & Equipment (15,692.24) (58.88) 350.64	(0.82) 5.86 (15,959.31)
Payment for Property, Plant & Equipment Payment for Intangible Assets Proceeds from disposal of Property, Plant & Equipment (15,692.24) (58.88) 350.64	(0.82) 5.86 (15,959.31)
Payment for Intangible Assets Proceeds from disposal of Property, Plant & Equipment (58.88) 350.64	(0.82) 5.86 (15,959.31)
Proceeds from disposal of Property, Plant & Equipment 350.64	5.86 (15,959.31)
	(15,959.31)
Payment for Capital Work-in-progress (63,714.97)	
	-
Payment for Investments (21,006.05)	
Proceed from Sale of Investment 11,730.39	_
Interest Received 5,471.68	5,230.64
Dividend Received 1,574.60	1,525.92
Proceeds/Payment for Deposit -	7,732.03
Proceeds/Payment for Short Term Deposits 53,500.00	(8,500.00)
	(63,453.48)
C CASH FLOW FROM FINANCING ACTIVITIES:	
Interest and Finance charges paid (871.15)	(1,474.59)
Dividend paid (including dividend distribution tax) (5,888.07)	(7,098.00)
Unpaid Dividend 13.12	15.44
Proceeds from Non-Current Borrowings 36,054.17	-
Repayment of Non-Current Borrowings (6,506.50)	(5,942.31)
Proceeds/(Repayment) from/(to) Current Borrowings (Net) (188.28)	(79.01)
Payment of Lease Rent (6.64)	(6.64)
Net Cash used in Financing Activities - (Total - C) 22,606.65	(14,585.11)
D Effect of unrealised exchange differences on translation of	
foreign currency cash and cash equivalents (197.12)	85.52
E CASH AND CASH EQUIVALENTS AT THE BEGINNING OF THE YEAR :	
Cash and Cheques on Hand 3.51	461.78
Balances with Banks 4,235.50	2,758.80
Balances with Financial Institution -	16,000.00
Net Cash and Cash Equivalents at the beginning of the year (Total - D) 4,239.01	19,220.58
F CASH AND CASH EQUIVALENTS AT THE END OF THE YEAR:	
Cash and Cheques on Hand 3.34	3.51
Balances with Banks 2,517.60	4,235.50
Balances with Financial Institution 33,000.00	
Net Cash and Cash Equivalents at the end of the year (Total - E) 35,520.94	4,239.01
G TOTAL CASH FLOW DURING THE YEAR (A+B+C+D) OR (F-E) 31,281.93	(14,981.57)

Note:-

- 1 The Cash Flow Statement has been prepared under the 'Indirect Method' set out in Ind AS -7 "Statement of Cash Flows".
- 2 Previous Year's figures have been regrouped / rearranged to confirm to the current year's presentation, wherever necessary.

See accompanying notes forming part of financial statements 1-47.

As per our attached Report of even date.

For **K. C. Mehta & Co.** Chartered Accountants Firm Reg. No. : 106237W

Vishal P. Doshi

Partner

Membership No. 101533

Milind Torawane, IAS

Managing Director DIN No.: 03632394

Vinayak Kudtarkar

General Manager (Finance) & Chief Financial Officer

For and on behalf of the Board

Anil Mukim, IAS

Chairman DIN No. : 02842064

S. S. Bhatt

Company Secretary & Chief General Manager (Legal & CC)

Place: Gandhinagar Date: 18th May, 2021



CONSOLIDATED STATEMENT OF CHANGES IN EQUITY FOR THE YEAR ENDED 31ST MARCH, 2021

[Rs. in Lakhs]

Particulars	Equity		Retained	l Earnings	Other	Total	Total	
	share capital	Capital Reserve	General Reserve	Security premium	Retained Earnings	Compre- hensive Income - Fair value of equity instrument	Other Equity	Equity
Balance as at April 1, 2019	7,343.84	0.24	2,05,233.08	23,423.18	1,36,947.02	56,610.54	4,22,214.06	4,29,557.90
Profit for the year	-	-	-	-	33,209.46	-	33,209.46	33,209.46
Transfer to general reserve	-	-	16,642.00	-	(16,642.00)	-	-	-
Lease Financial Liabilities	-	-	-	-	4.43	-	4.43	4.43
Other comprehensive income for the year	-	-	-	-	(461.42)	4,340.17	3,878.75	3,878.75
Total Comprehensive income for the year	-	-	16,642.00	-	16,110.47	4,340.17	37,092.64	37,092.64
Dividend	-	-	-	-	(5,874.95)	-	(5,874.95)	(5,874.95)
Dividend distribution tax	-	-	-	-	(1,207.61)	-	(1,207.61)	(1,207.61)
Balance as at March 31, 2020	7,343.84	0.24	2,21,875.08	23,423.18	1,45,974.93	60,950.71	4,52,224.14	4,59,567.98
Profit for the year	-	-	-	-	16,573.73	-	16,573.73	16,573.73
Transfer to general reserve	-	-	8,342.54	-	(8,342.54)	-	-	-
Lease Financial Liabilities	-	-	-	-	-	-	-	-
Other comprehensive income for the year	-	-	-	-	(163.87)	67,362.19	67,198.32	67,198.32
Total Comprehensive income for the year	-	-	8,342.54	-	8,067.32	67,362.19	83,772.05	83,772.05
Dividend	-	-	-	-	(5,874.95)	-	(5,874.95)	(5,874.95)
Dividend distribution tax	-	-	-	-	-	-	-	-
Balance as at March 31, 2021	7,343.84	0.24	2,30,217.62	23,423.18	1,48,167.30	1,28,312.90	5,30,121.24	5,37,465.08

As per our attached Report of even date.

For K. C. Mehta & Co. Chartered Accountants Firm Reg. No.: 106237W

Vishal P. Doshi

Partner

Membership No. 101533

Milind Torawane, IAS

Managing Director DIN No.: 03632394

Vinayak Kudtarkar

General Manager (Finance) & Chief Financial Officer

For and on behalf of the Board

Anil Mukim, IAS

Chairman DIN No.: 02842064

S. S. Bhatt

Company Secretary & Chief General Manager (Legal & CC)

Place: Gandhinagar Date: 18th May, 2021

NOTES TO THE CONSOLIDATED FINANCIAL STATEMENTS

Notes forming part of the Financial Statements

1. GENERAL INFORMATION

Gujarat Alkalies and Chemicals Limited ("the Company" or "the Holding Company") is a multi-product chemical manufacturing Company, having various products in its basket and is one of the leading manufacturer of Caustic Soda Lye.

The Company having CIN L24110GJ1973PLC002247 is a public limited company incorporated and domiciled in India and has its Registered Office at P. O. Petrochemicals – 391346, District Vadodara, Gujarat, India. The equity shares of the Company are listed on the BSE Limited and National Stock Exchange of India Limited.

The Group comprises of the Holding Company and one Joint Venture.

GACL-NALCO Alkalies & Chemicals Private Limited is a Joint Venture, having CIN U24100GJ2015PTC085247, incorporated and domiciled in India, having registered office at GACL Corporate Building, PO: Petrochemicals – 391346. The company is in process of setting up a greenfield project of 800 TPD caustic soda manufacturing plant along with a 2X65 MW coal-based cogeneration power plant at Dahej PCPIR region of Gujarat.

2. SIGNIFICANT ACCOUNTING POLICIES

2.1. Statement of Compliance

The consolidated financial statements have been prepared in accordance with Indian Accounting Standards (Ind AS) as notified under Section 133 of The Companies Act, 2013 (the "Act") read with Companies (Indian Accounting Standards) Rules, 2015 as amended and other relevant provisions of the Act as amended from time to time.

2.2. Application of New Indian Accounting Standard

All the Indian Accounting Standards issued and notified by the Ministry of Corporate Affairs under the Companies (Indian Accounting Standards) Rules, 2015 (as amended) till the financial statements are authorized have been considered in preparing these financial statements. There is no other Indian Accounting Standard that has been issued as of that date but was not mandatorily effective.

2.3. Basis of Preparation of financial statements

The financial statements have been prepared, under the historical cost convention, on the accrual

basis of accounting except for certain assets and liabilities which are measured at fair value/amortized cost/present value at the end of each reporting period as explained in the accounting policies set out below. These accounting policies have been applied consistently over all the periods presented in these financials statements except as mentioned below in 2.7.

Historical cost is generally based on the fair value of the consideration given in exchange for goods and services.

2.4. Principles of Consolidation

- 2.4.a. Gujarat Alkalies and Chemicals Limited together with its Joint Venture is referred to as "the Group".
- **2.4.b.** The financial statements of the Joint Venture used in the consolidation is drawn up to the same reporting date as that of the holding company.
- 2.4.c. Interest in Joint Venture is accounted for using equity method, after initially recognising at cost in the consolidated balance sheet.
- 2.4.d. Under equity method, investments are initially recognised at cost and adjusted thereafter to recognise the Group's share of the post acquisition profit or loss of the investee in the statement of profit and loss, and the Group's share of other comprehensive income of the investee in other comprehensive income. Dividend received or receivable from joint venture is recognised as a reduction in the carrying amount of investment.
- 2.4.e. As far as possible, the consolidated financial statements are prepared using uniform accounting policies for like transactions and other events in similar circumstances and appropriate adjustments are made to the financial statements of joint venture when they are used in preparing the consolidated financial statements that are presented in same manner as the holding company.
- 2.4.f. The Consolidated Financial Statement has been prepared in accordance with Ind AS-110 "Consolidated Financial Statement" and Ind AS-28 "Investment in Associates and Joint Venture".
- 2.4.g. The Consolidated Financial Statement includes result of 60% equity Joint Venture Company – GACL-NALCO Alkalies and Chemicals Private Limited.
- **2.4.h.** The carrying amount of equity accounted investments are tested for impairment on reporting date.



NOTES TO THE CONSOLIDATED FINANCIAL STATEMENTS

2.5. Use of estimates

The preparation of the financial statements in conformity with Ind AS requires management to make estimates, judgements and assumptions. These estimates, judgements and assumptions affect the application of accounting policies and the reported amounts of assets and liabilities, the disclosures of contingent assets and liabilities at the date of the financial statements and reported amounts of revenues and expenses during the period. Application of accounting policies that require critical accounting estimates involving complex and subjective judgements and the use of assumptions in these financial statements have been disclosed in notes below. Accounting estimates could change from period to period. Actual results could differ from these estimates. Appropriate changes in estimates are made as management becomes aware of changes in circumstances surrounding the estimates. Changes in estimates are reflected in the financial statements in the period in which changes are made and if material, then effects are disclosed in the notes to the financial statements.

2.6. Revenue Recognition

2.6.a. Sale of Goods:

The Company derives Revenue primarily from sale of manufactured and traded products being "Chemicals".

Revenue from the sale of products is recognised on satisfaction of performance obligation upon transfer of control of promised products to customers in an amount that reflects the consideration the Company expects to receive in exchange of those products.

The performance obligation to transfer each distinct product consists of supplying the product to a named destination, handling charges and packing charges.

The Company accounts for discounts and incentives to customers as a reduction of revenue based on the proportionate allocation of the discounts / incentives to each of the underlying performance obligation that corresponds to the progress by the customer towards earning the discount / incentive. Also, when the level of discount varies with increase in level of revenue transactions, the Company recognizes the liability based on its estimate of the customer's future purchases. If it is probable that the criteria for the discount will not be met, or if the amount thereof cannot be estimated reliably, then discount is not recognized until the payment

is probable and the amount can be estimated reliably. The Company recognizes changes in the estimated amount of obligations for discounts in the period in which the change occurs.

The Company does not expect to have any contracts where the period between the transfer of the promised goods to the customer and payment by the customer exceeds one year. As a consequence, it does not adjust any of the transaction price for the time value of money.

Sale of products excludes amounts of indirect taxes on sales.

2.6.b. Dividend and interest income:

Dividend income from investments is recognised when the shareholder's right to receive the payment has been established.

Interest income from a financial asset is recognised when it is probable that the economic benefits will flow to the Company and the amount of income can be measured reliably. Interest income is accrued on time basis, by reference to the principal outstanding and at the effective interest rate applicable.

2.6.c. Other Operating Income and Other Income:

Revenue with respect to Other Operating Income and Other Income including insurance and other claims are recognised when a reasonable certainty as to its realisation exists.

2.7. Leasing

The Company as a Lessee:

The Company's lease asset class primarily consist of leases for immovable properties. The company assesses whether a contract contains a lease, at inception of a contract. A contract is, or contains, a lease if there is an explicit or implicit identified asset in the contract and Customer controls the use of an identified asset for a period of time in exchange for consideration. To assess whether a contract conveys the right to control the use of an identified asset, the company assesses whether: (1) the contract involves the use of an identified asset (2) the company has substantially all of the economic benefits from use of the asset through the period of the lease and (3) the company has the right to direct the use of the asset.

At the date of commencement of the lease, the company recognizes a right-of-use asset ("ROU") and a corresponding lease liability for all lease arrangements in which it is a lessee, except for

NOTES TO THE CONSOLIDATED FINANCIAL STATEMENTS

leases with a term of twelve months or less (short-term leases) and low value leases. For these short-term and low value leases, the company recognizes the lease payments as an operating expense on a straight-line basis over the term of the lease.

Certain lease arrangements includes the options to extend or terminate the lease before the end of the lease term. ROU assets and lease liabilities includes these options when it is reasonably certain that they will be exercised.

The ROU assets are initially recognized at cost, which comprises the initial amount of the lease liability adjusted for any lease payments made at or prior to the commencement date of the lease plus any initial direct costs less any lease incentives. They are subsequently measured at cost less accumulated depreciation and impairment losses, if any.

ROU assets are depreciated from the commencement date on a straight-line basis over the shorter of the lease term and useful life of the underlying asset.

ROU assets are evaluated for recoverability whenever events or changes in circumstances indicate that their carrying amounts may not be recoverable. For the purpose of impairment testing, the recoverable amount (i.e. the higher of the fair value less cost to sell and the value-in-use) is determined on an individual asset basis unless the asset does not generate cash flows that are largely independent of those from other assets. In such cases, the recoverable amount is determined for the Cash Generating Unit (CGU) to which the asset belongs.

The lease liability is initially measured at amortized cost at the present value of the future lease payments. The lease payments are discounted using the interest rate implicit in the lease or, if not readily determinable, using the incremental borrowing rates in the country of domicile of these leases. Lease liabilities are remeasured with a corresponding adjustment to the related right of use asset if the company changes its assessment if whether it will exercise an extension or a termination option.

Lease liability and ROU asset have been separately presented in the Balance Sheet and lease payments have been classified as financing cash flows.

Transition

The Company applied the "Modified retrospective approach" on the date of initial application (1st April 2019).

2.8. Foreign Currencies

2.8.a. Functional Currency:

The functional currency of the Company is the Indian rupee. These financial statements are presented in Indian rupees (rounded off to lakhs)

2.8.b. Transactions and translations:

In preparing the financial statements, transactions in currencies other than the Company's functional currency (foreign currencies) are recognised at the rates of exchange prevailing at the dates of the transactions. The date of the transaction for the purpose of determining the exchange rate to use on initial recognition of the related asset, expense or income (or part of it) is the date on which the Company initially recognises the non-monetary asset or non-monetary liability arising from the payment or receipt of advance consideration. At the end of each reporting period, monetary items denominated in foreign currencies are retranslated at the rates prevailing at that date. Non-monetary items carried at fair value that are denominated in foreign currencies are retranslated at the rates prevailing at the date when the fair value was determined. Non-monetary items that are measured in terms of historical cost in a foreign currency are not retranslated.

Exchange differences on monetary items are recognised in profit or loss in the period in which they arise except for exchange differences on foreign currency borrowings relating to assets under construction for future productive use, which are included in the cost of those assets when they are regarded as an adjustment to interest costs on those foreign currency borrowings.

2.9. Borrowing Costs

Borrowing costs directly attributable to the acquisition, construction or production of qualifying assets, which are assets that necessarily take a substantial period of time to get ready for their intended use or sale, are added to the cost of those assets, until such time as the assets are substantially ready for their intended use or sale.

All other borrowing costs are recognised in the statement of profit and loss in the period in which they are incurred.

Borrowing costs consist of interest and other costs that the Company incurs in connection with the borrowing of funds. Borrowing cost also includes exchange differences arising from foreign currency borrowings to



NOTES TO THE CONSOLIDATED FINANCIAL STATEMENTS

the extent regarded as an adjustment to the interest costs. Capitalisation of borrowing costs is suspended and charged to the Statement of Profit and Loss during extended periods when active development activity on the qualifying assets is interrupted.

2.10. Employee Benefits

2.10.a. Short term Employee Benefits:

All employee benefits payable wholly within twelve months of rendering the services are classified as short term employee benefits. Benefits such as salaries, wages, etc. and the expected cost of bonus, Ex-gratia, Leave Travel Allowance, Reimbursement of Medical Expenses, Personal Accident Policy, Deposit Linked Insurance Policy are recognised, undiscounted in the period in which the employee renders the related services.

2.10.b. Post-Employment Benefits:

2.10.b.1. Defined Contribution Plan:

The Company's contribution paid/payable during the year to Provident Fund, Superannuation Fund and other welfare funds are considered as defined contribution plans. The Contribution paid/payable under these plans are recognised in the Statement of Profit and Loss during the period in which the employee renders the services. The above benefits are classified as Defined Contribution Schemes as the Company has no further defined obligations beyond the monthly contributions.

2.10.b.2. Defined Benefit Plans:

The Gratuity Scheme managed by Life Insurance Corporation of India through a Trust is considered as defined benefit plan. The present value of the obligation is determined based on actuarial valuation being carried out at each reporting date using the Projected Unit Credit Method.

Actuarial gains and losses are recognised immediately in other comprehensive income.

Gains or losses on the curtailment or settlement of any defined benefit plan are recognised when the curtailment or settlement occurs.

Past service cost is recognized immediately to the extent that the benefits are already vested and otherwise it is amortized on straight-line basis over the remaining average period until the benefits become vested.

Interest cost is calculated by applying the discount rate to the net balance of the defined benefit obligation and the fair value of plan assets.

The defined retirement benefit obligation recognised in the balance sheet represents the present value of the defined benefit obligation as reduced by plan

2.10.b.3. Long term Employee Benefits:

The obligation for long term employee benefits such as long term compensated absences, long service awards, etc. is recognised in the same manner as in the case of defined benefit plans as mentioned in (b) (ii) above except that the actuarial gains and losses are recognised immediately in the Statement of Profit and Loss.

2.11. Income Taxes

Income tax expense represents the sum of current tax and deferred tax.

2.11.a. Current Tax:

The tax currently payable is based on taxable profit for the year. Taxable profit differs from 'Profit Before Tax' as reported in the Statement of Profit and Loss because of items of income or expense that are taxable or deductible in other years and items that are never taxable or deductible in accordance with applicable tax laws. The Company's current tax is calculated using tax rates that have been enacted or substantively enacted by the end of the reporting period.

2.11.b. Deferred Tax:

Deferred tax is recognised on temporary differences between the carrying amounts of assets and liabilities in the financial statements and the corresponding tax bases used in the computation of taxable profit. Deferred tax liabilities are generally recognised for all taxable temporary differences. Deferred tax assets are generally recognised for all deductible temporary differences, the carry forward of unused tax losses and the carry forward of unused tax credits to the extent that it is probable that taxable profits will be available against which these can be utilised. Such deferred tax assets and liabilities are not recognised if the temporary difference arises from the initial recognition (other than in a business combination) of assets and liabilities in a transaction that affects neither the taxable profit nor the accounting profit. In addition, deferred tax liabilities are not recognised if the temporary difference arises from the initial recognition of goodwill.

The carrying amount of deferred tax assets is reviewed at the end of each reporting period and reduced to the extent that it is no longer probable

NOTES TO THE CONSOLIDATED FINANCIAL STATEMENTS

that sufficient taxable profits will be available to allow all or part of the deferred tax asset to be recovered.

Deferred tax liabilities and assets are measured at the tax rates that are expected to apply in the period in which the liability is settled or the asset realised, based on tax rates (and tax laws) that have been enacted or substantively enacted by the end of the reporting period.

The measurement of deferred tax liabilities and assets reflects the tax consequences that would follow from the manner in which the Company expects, at the end of the reporting period, to recover or settle the carrying amount of its assets and liabilities.

2.11.c. Current and Deferred Tax for the Year :

Current and deferred tax are recognised in the statement of profit and loss, except when they relate to items that are recognised in Other Comprehensive Income or directly in equity, in which case, the current and deferred tax are also recognised in Other Comprehensive Income or directly in equity respectively.

2.12. Property, Plant and Equipment

Freehold land is carried at historical cost. All other items of property, plant and equipment are stated at historical cost less accumulated depreciation and accumulated impairment losses, if any.

The cost of PPE comprises of its purchase price or its construction cost (net of applicable tax credit, trade discount and rebate if any), Exchange rate variations attributable to the assets and any cost directly attributable to bring the asset into the location and condition necessary for it to be capable of operating in the manner intended by the management and initial estimate of decommissioning costs. Direct costs are capitalized until the asset is ready for use and includes borrowing cost capitalised in accordance with the Company's accounting policy.

Depreciation method, Estimated Useful lives and residual value

The Company depreciates property, plant and equipment over their estimated useful lives using the straight line method. The estimated useful lives of the assets are as follows:

Asset Useful Life
Buildings 20-60 years
Plant and Equipment 10-40 years
Office Equipment 3 years

Furniture and Fixtures 5-10 years Vehicles 8-10 years

Depreciation is recognised so as to write off the cost of assets (other than freehold land and properties under construction) less their residual values over their useful lives, using the straight-line method. The estimated useful lives, residual values and depreciation method are reviewed at the end of each reporting period, with the effect of any changes in estimate accounted for on a prospective basis. The useful life as prescribed under Schedule II of the Companies Act, 2013 have been followed except in respect of the following categories of assets, in whose case the life of the assets has been assessed as under based on technical advice, taking into account the nature of the asset, the estimated usage of the asset, the operating condition of the asset, past history of replacement, anticipated technological changes, manufacturers warranties and maintenance support, etc.:

- Remembraning of Membrane cell elements-4 years
- Recoating of Anode and Cathode membrane cell elements- 8 years
- Leasehold land and equipment is amortised over the duration of the lease.

Advances paid towards the acquisition of property, plant and equipment outstanding at each Balance Sheet date is classified as capital advances under Other Non-Current Assets and the cost of the assets not ready for intended use before such date are disclosed under 'Capital work-in-progress'. Subsequent expenditures relating to property, plant and equipment is capitalised only when it is probable that future economic benefits associated with these will flow to the Company and the cost of the item can be measured reliably. Repairs and maintenance costs are recognized in the Statement of Profit and Loss when incurred. The cost and related accumulated depreciation are eliminated from the financial statements upon sale or retirement of the asset and the resultant gains or losses which are measured as the difference between the net disposal proceeds and the carrying amount of the asset are recognised in the Statement of Profit and Loss when the asset is derecognised. Assets to be disposed off are reported at the lower of the carrying value or the fair value less cost to sell.



NOTES TO THE CONSOLIDATED FINANCIAL STATEMENTS

2.13. Intangible Assets

Intangible Assets acquired separately:

Intangible assets with finite useful life acquired separately, are recognized only if it is probable that future economic benefits that are attributable to the assets will flow to the enterprise and the cost of assets can be measured reliably. The intangible assets are recorded at cost and are carried at cost less accumulated amortization and accumulated impairment losses, if any.

Amortisation is recognised on a straight-line basis over their estimated useful lives from the date they are available for use. The estimated useful life and amortisation method are reviewed at the end of each reporting period, with the effect of any changes in estimate being accounted for on a prospective basis. Intangible assets with indefinite useful lives that are acquired separately are carried at cost less accumulated impairment losses.

Subsequent expenditures are capitalised only when it is probable that future economic benefits associated with these will flow to the Company and the cost of the item can be measured reliably.

Intangible assets are derecognised on disposal, or when no future economic benefits are expected from use or disposal. Gains or losses arising from derecognition of an intangible asset are determined as the difference between the net disposal proceeds and the carrying amount of the asset, and recognised in the Statement of Profit and Loss when the asset is derecognised.

RESEARCH AND DEVELOPMENT

Expenditure on research is recognised as an expense when it is incurred. Expenditure on development which does not meet the criteria for recognition as an intangible asset is recognised as an expense when it is incurred.

Useful Lives of Intangible Assets:

Estimated Useful lives of the Intangible assets are as follows:

Intangible AssetUseful LifeCapitalised Development5 YearsComputer Software8 Years

2.14. Impairment of Tangible and Intangible Assets other than Goodwill

Intangible assets and property, plant and equipment

are evaluated for recoverability whenever events or changes in circumstances indicate that their carrying amounts may not be recoverable. For the purpose of impairment testing, the recoverable amount is determined on an individual asset basis unless the asset does not generate cash flows that are largely independent of those from other assets. In such cases, the recoverable amount is determined for the cash generating unit to which the asset belongs.

Recoverable amount is the higher of fair value less costs of disposal and value in use. In assessing value in use, the estimated future cash flows are discounted to their present value using a pre-tax discount rate that reflects current market assessments of the time value of money and the risks specific to the asset for which the estimates of future cash flows have not been adjusted.

If such assets are considered to be impaired, the impairment is recognized in the Statement of Profit and Loss and is measured by the amount by which the carrying value of the assets exceeds the estimated recoverable amount of the asset. An impairment loss is reversed in the Statement of Profit and Loss if there has been a change in the estimates used to determine the recoverable amount. The carrying amount of the asset is increased to its revised recoverable amount, provided that this amount does not exceed the carrying amount that would have been determined (net of any accumulated amortization or depreciation) had no impairment loss been recognized for the asset in prior years. After a reversal, the depreciation charge is adjusted in future periods to allocate the asset's revised carrying amount, less any residual value, on a systematic basis over its remaining useful life.

2.15. Inventories

Inventories are stated at the lower of cost and net realisable value after providing for obsolescence, if any. Net realisable value represents the estimated selling price for inventories in the ordinary course of business less all estimated costs of completion and estimated costs necessary to make the sale.

Cost of inventories comprises of cost of purchase (net of recoverable taxes), cost of conversion and other costs including manufacturing overheads incurred in bringing them to their respective present location and condition. Raw materials and other supplies held for use in production of finished products are not written down below cost except in cases where

material prices have declined and it is estimated that the cost of the finished products will exceed their net realizable value.

Inventory cost formula is as under

Inventories	Basis of Valuation and Cost Formula
Raw material	Landed cost at weighted average basis
Raw Material (Goods in transit)	At Cost on Basic Price
Work in Progress	Raw material, labour and appropriate proportion of manufacturing expenses and overheads as per stage of completion at weighted average.
Finished Goods (Including in Transit)	Raw material, labour and appropriate proportion of manufacturing expenses and overheads at weighted average.
Stores, spares, packing materials	Landed Cost Weighted average basis

2.16. Provisions, Contingent Liabilities and Contingent Assets

Provisions are recognised when the Company has a present obligation (legal or constructive) as a result of a past event, it is probable that an outflow of resources embodying economic benefits will be required to settle the obligation, and a reliable estimate can be made of the amount of the obligation.

The amount recognised as a provision is the best estimate of the consideration required to settle the present obligation at the end of the reporting period, taking into account the risks and uncertainties surrounding the obligation. When a provision is measured using the cash flows estimated to settle the present obligation, its carrying amount is the present value of those cash flows (when the effect of the time value of money is material). If the time value of money is material, Provisions are discounted using pre-tax discount rate and when discounting is used, increase in the provision with the passage of time is recognised as a finance cost in the statement of Profit and Loss account.

A contingent liability is (a) a possible obligation that arises from past events and whose existence will be

confirmed only by the occurrence or non-occurrence of one or more uncertain future events not wholly within the control of the entity or (b) a present obligation that arises from past events but is not recognised because (i) it is not probable that an outflow of resources embodying economic benefits will be required to settle the obligation or (ii) the amount of the obligation can not be measured with sufficient reliability.

Contingent liabilities are disclosed in the Financial Statements by way of notes to accounts, unless possibility of an outflow of resources embodying economic benefit is remote.

A contingent asset is a possible asset that arises from the past events and whose existence will be confirmed only by the occurrence or non-occurrence of one or more of uncertain future events not wholly within the control of the entity.

Contingent assets are disclosed in the Financial Statements by way of notes to accounts when an inflow of economic benefits is probable.

2.17. Financial Instruments

The Company determines the classification of its financial assets and liabilities at initial recognition. The classification depends on the Company's business model for managing the financial assets and the contractual terms of the cash flows.

Initial Recognition and Measurement:

The Company recognizes financial assets and financial liabilities when it becomes a party to the contractual provisions of the instrument. All financial assets and liabilities are recognized at fair value on initial recognition, except for trade receivables which are initially measured at transaction price. Transaction costs that are directly attributable to the acquisition or issue of financial assets and financial liabilities that are not at fair value through profit or loss, are added to or deducted from the fair value on initial recognition. Regular way purchase and sale of financial assets are accounted for at trade date.

Effective interest method

The effective interest method is a method of calculating the amortised cost of a financial instrument and of allocating interest income or expense over the relevant period. The effective interest rate is the rate that exactly discounts future cash receipts or payments through the expected life of the financial instrument, or where appropriate, a shorter period.

Gujarat Alkalies and Chemicals Limited Gacı



NOTES TO THE CONSOLIDATED FINANCIAL STATEMENTS

Subsequent Measurement

2.17.a. Non-derivative financial instruments :

2.17.a.1. Cash and Cash equivalents:

The Company considers all highly liquid financial instruments, which are readily convertible into known amounts of cash that are subject to an insignificant risk of change in value and having original maturities of three months or less from the date of purchase, to be cash equivalents. Cash and cash equivalents consist of balances with banks which are unrestricted for withdrawal and usage.

2.17.a.2. Financial assets carried at amortised cost:

A financial asset is subsequently measured at amortised cost if it is held within a business model whose objective is to hold the asset in order to collect contractual cash flows and the contractual terms of the financial asset give rise on specified dates to cash flows that are solely payments of principal and interest on the principal amount outstanding.

2.17.a.3. Financial assets at fair value through Other Comprehensive Income(FVTOCI):

A financial asset is subsequently measured at fair value through Other Comprehensive Income if it is held within a business model whose objective is achieved by both collecting contractual cash flows and selling financial assets and the contractual terms of the financial asset give rise on specified dates to cash flows that are solely payments of principal and interest on the principal amount outstanding. The Company has made an irrevocable election for its investments which are classified as equity instruments to present the subsequent changes in fair value in Other Comprehensive Income based on its business model.

On derecognition of such Financial assets, cumulative gain or loss previously recognised in Other Comprehensive Income is not reclassified from the equity to statement of Profit and Loss.

2.17.a.4. Financial assets at fair value through profit or loss(FVTPL) :

A financial asset which is not classified in any of the above categories are subsequently measured at fair value through profit or loss.

2.17.a.5. Financial liabilities:

Financial liabilities are subsequently carried at amortized cost using the effective interest method. For trade and other payables maturing within one

year from the Balance Sheet date, the carrying amounts approximate fair value due to the short maturity of these instruments. Interest bearing issued debt are initially measured at fair value and are subsequently measured at amortised cost using the effective interest rate method.

2.17.a.6. Derecognition of financial instruments:

The Company derecognizes a financial asset when the contractual rights to the cash flows from the financial asset expire or it transfers the financial asset and the transfer qualifies for derecognition under Ind AS 109. On derecognition of Financial assets (except as mentioned in 2.17.a.3), the difference between the carrying amount and the consideration received is recognised in the statement of Profit and Loss account. A financial liability (or a part of a financial liability) is derecognized from the Company's Balance Sheet when the obligation specified in the contract is discharged or cancelled or expires.

2.17.a.7. Offsetting Financial Instruments

Financial assets and liabilities are offset and the net amount is presented in the Balance Sheet when there is a legally enforceable right to offset the recognised amounts and there is an intention to settle on a net basis or realise the asset and settle the liability simultaneously.

2.18. Share capital

Ordinary Shares:

Ordinary shares are classified as equity. Incremental costs directly attributable to the issuance of new ordinary shares are recognized as a deduction from equity, net of any tax effects.

2.19. Fair Value Measurement

Fair value is the price that would be received to sell an asset or paid to transfer a liability in an orderly transaction between market participants at the measurement date. The fair value measurement is based on the presumption that the transaction to sell the asset or transfer the liability takes place either:

- In the principal market for the asset or liability, or
- In the absence of a principal market, in the most advantageous market for the asset or liability.

The principal or the most advantageous market must be accessible by the Company.

The fair value of an asset or a liability is measured using the assumptions that market participants would use when pricing the asset or liability, assuming that market participants act in their best economic interest.

The Company uses valuation techniques that are appropriate in the circumstances and for which sufficient data are available to measure fair value, maximizing the use of relevant observable inputs and minimizing the use of unobservable inputs.

All assets and liabilities for which fair value is measured or disclosed in the financial statements are categorized within the fair value hierarchy, described as follows, which gives highest priority to quoted prices in active markets and the lowest priority to unobservable inputs.

Level 1 — Quoted (unadjusted) market prices in active markets for identical assets or liabilities.

Level 2 — Valuation techniques for inputs other than quoted prices included within Level 1 that are observable for the asset or Liability either directly or indirectly.

Level 3 — Valuation techniques for inputs that are unobservable for the asset or liability.

For the purpose of fair value disclosures, the Company has determined classes of assets and liabilities on the basis of the nature, characteristics and risks of the asset or liability and the level of the fair value hierarchy as explained above.

2.20. Impairment of Financial Assets

The Company recognizes loss allowances using the Expected Credit Loss (ECL) model for the financial assets which are not measured at fair value through profit or loss. Loss allowance for trade receivables with no significant financing component is measured at an amount equal to lifetime ECL. For all other financial assets, expected credit losses are measured at an amount equal to the 12-month ECL, unless there has been a significant increase in credit risk from initial recognition in which case those are measured at lifetime ECL. The amount of expected credit losses (or reversal) that is required to adjust the loss allowance at the reporting date to the amount that is required to be recognised as an impairment gain or loss in the statement of profit and loss.

ECL is the difference between all contractual cash flows that are due to the Company in accordance

with the contract and all the cash flows that the entity expects to receive, discounted at the effective interest rate.

ECL are measured taking into account the time value of money and other reasonable information available as a result of past events, current conditions and forecasts of future economic conditions.

For Trade receivables, the Company uses a provision matrix to measure lifetime ECL on its portion of trade receivables. The provision matrix is prepared based on historically observed default rates over the expected life of trade receivables and is adjusted for forward looking estimates.

2.21. Earnings per share

Basic earnings per share is computed by dividing the profit or loss attributable to equity shareholders of the Company by the weighted average number of equity shares outstanding during the period.

Diluted earnings per share is computed by dividing the profit after tax by the weighted average number of equity shares considered for deriving the basic earnings per share and the weighted average number of equity shares that could have been issued upon conversion of all dilutive potential equity shares.

2.22. Operating Segments

Operating segments are identified and reported taking into account the different risks and returns, the organization structure and the internal reporting systems. The Company operates in one reportable business segments i.e. "Chemicals".

2.23. Cash Flow Statement

Cash flows are reported using the indirect method, whereby profit before tax is adjusted for the effects of transactions of a non-cash nature, any deferrals or accruals of past or future operating cash receipts or payments and item of income or expenses associated with investing or financing cash flows. The cash flows are segregated into operating, investing and financing activities.

2.24. Current/non current classification

The Company presents assets and liabilities in the balance sheet based on current/non-current classification. An asset is treated as current if it satisfies any of the following conditions:

- Expected to be realised or intended to be sold or consumed in normal operating cycle
- Held primarily for the purpose of trading

Gujarat Alkalies and Chemicals Limited Gacu



NOTES TO THE CONSOLIDATED FINANCIAL STATEMENTS

- Expected to be realised within twelve months after the reporting period
- Cash or cash equivalent unless restricted from being exchanged or used to settle a liability for at least twelve months after the reporting period

All other assets are classified as non-current.

A liability is current if it satisfies any of the following conditions:

- Expected to be settled in normal operating cycle
- Held primarily for the purpose of trading
- is due to be settled within twelve months after the reporting period
- There is no unconditional right to defer the settlement of the liability for at least twelve months after the reporting period

The company classifies all other liabilities as noncurrent.

The operating cycle is the time between the acquisition of assets for processing and their realisation in cash and cash Equivalents. The Company has identified twelve months as its operating cycle.

2.25. Non-Current Assets held for Sale

Non-current assets or disposal groups are classified as held for sale if their carrying amounts will be recovered principally through a sale transaction rather than through continuing use. This condition is regarded as met only when the sale is highly probable and the asset or disposal group is available for immediate sale in its present condition subject only to terms that are usual and customary for sales of such assets. Management must be committed to the sale, which should be expected to qualify for recognition as a completed sale within one year from the date of classification as held for sale, and actions required to complete the plan of sale should indicate that it is unlikely that significant changes to the plan will be made or that the plan will be withdrawn.

Non-current assets or disposal groups classified as held for sale are measured at the lower of carrying amount and fair value less costs to sell.

Property, plant and equipment and intangible assets are not depreciated or amortized once classified as held for sale.

The Company classifies Non-Current Assets as held for sale if their carrying amounts will be recovered principally through a sale rather than through continuing use of the assets and actions required to complete such sale indicate that it is unlikely that significant changes to the plan to sell will be made or that the decision to sell will be withdrawn. Also, such assets are classified as held for sale only if the management expects to complete the sale within one year from the date of classification.

Non-current assets or disposal groups classified as held for sale are measured at the lower of carrying amount and fair value less costs to sell.

2.26. Critical accounting judgements, assumptions and Key sources of estimation uncertainty:

The preparation of the Company's financial statements requires management to make judgements, estimates and assumptions that affect the reported amounts of revenues, expenses, assets and liabilities, and the accompanying disclosures, and the disclosure of contingent liabilities at the date of the financial statements. Estimates and assumptions are continuously evaluated and are based on management's experience and other factors, including expectations of future events that are believed to be reasonable under the circumstances. Uncertainty about these assumptions and estimates could result in outcomes that require a material adjustment to the carrying amount of assets or liabilities affected in future periods.

Key source of judgments, assumptions and estimates in the preparation of the Financial Statements which may cause a material adjustment to the carrying amounts of assets and liabilities within the next financial year, are in respect of useful lives of Property, Plant and Equipment, impairment, employee benefit obligations, provisions, provision for income tax, measurement of deferred tax assets and contingent assets & liabilities, Stores & Spares Written off.

2.26.a. Critical judgments in applying accounting policies

The following are the critical judgements, apart from those involving estimations (Refer note2.26.b),that the Management have made in the process of applying the Company's accounting policies and that have the significant effect on the amounts recognized in the Financial Statements.

2.26.a.1. Determining whether an arrangement contain leases and classification of leases

Ind AS 116 requires lessees to determine the lease term as the non-cancellable period of a lease adjusted

with any option to extend or terminate the lease, if the use of such option is reasonably certain. The company makes an assessment on the expected lease term on a lease-by-lease basis and thereby assesses whether it is reasonably certain that any options to extend or terminate the contract will be exercised. In evaluating the lease term, the Company considers factors such as any significant leasehold improvements undertaken over the lease term, costs relating to the termination of the lease and the importance of the underlying asset to operations taking into account the location of the underlying asset and the availability of suitable alternatives. The lease term in future periods is reassessed to ensure that the lease term reflects the current economic circumstances.

2.26.b. Key sources of estimates and assumptions

Information about estimates and assumptions that have the significant effect on recognition and measurement of assets, liabilities, income and expenses is provided below. Actual results may differ from these estimates.

2.26.b.1. Defined benefit obligation (DBO)

The cost of the defined benefit gratuity plan and the present value of the gratuity obligation are determined using actuarial valuations being carried out at reporting date. An actuarial valuation involves making various assumptions that may differ from actual developments in the future. These include the determination of the discount rate, Salary escalation rate, expected rate of return on asset and mortality rates. Due to the complexities involved in the valuation and its long-term nature, a defined benefit obligation is highly sensitive to changes in these assumptions. All assumptions are reviewed at each reporting date.

The parameter most subject to change is the discount rate. In determining the appropriate discount rate, the management considers the interest rates of government bonds in currencies consistent with the currencies of the post-employment benefit obligation. The mortality rate is based on publicly available mortality tables for the specific countries. Those mortality tables tend to change only at interval in response to demographic changes. Future salary increases and gratuity increases are based on expected future inflation rates for the respective countries.

2.26.b.2. Contingent Liabilities and Assets

Contingent liabilities may arise from the ordinary course of business in relation to claims against the Company, including legal, contractor, land access and other claims. By their nature, contingencies will be resolved only when one or more uncertain future events occur or fail to occur. The assessment of the existence, and potential quantum, of contingencies inherently involves the exercise of significant judgment and the use of estimates regarding the outcome of future events.

2.26.b.3. Allowance for impairment of trade receivables

The expected credit loss is mainly based on the ageing of the receivable balances and historical experience. The receivables are assessed on an individual basis assessed for impairment collectively, depending on their significance. Moreover, trade receivables are written off on a case-to-case basis if deemed not to be collectible on the assessment of the underlying facts and circumstances.

2.26.b.4. Impairment of non-financial assets

Evaluation for impairment requires use of judgment, estimates and assumptions.

The evaluation of applicability of indicators of impairment of assets requires assessment of external factors (significant decline in asset's value, significant changes in the technological, market, economic or legal environment, market interest rates etc.) and internal factors (obsolescence or physical damage of an asset, poor economic performance of the asset etc.) which could result in significant change in recoverable amount of the Property, Plant and Equipment.

The Company assesses at each reporting date whether there is an indication that an asset may be impaired. If any indication exists, or when annual impairment testing for an asset is required, the Company estimates the asset's recoverable amount. An asset's recoverable amount is the higher of an asset's or CGU's fair value less costs of disposal and its value in use. It is determined for an individual asset, unless the asset does not generate cash inflows that are largely independent of those from other assets or groups of assets. Where the carrying amount of an asset or CGU exceeds its recoverable amount, the asset is considered impaired and is written down to its recoverable amount.

In assessing value in use, the estimated future cash

Gujarat Alkalies and Chemicals Limited Gacu



NOTES TO THE CONSOLIDATED FINANCIAL STATEMENTS

flows are discounted to their present value using a pre-tax discount rate that reflects current market assessments of the time value of money and the risks specific to the asset. In determining fair value less costs of disposal, recent market transactions are taken into account. If no such transactions can be identified, an appropriate valuation model is used. These calculations are corroborated by valuation multiples, quoted share prices for publicly traded subsidiaries or other available fair value indicators.

2.26.b.5. Income taxes :

Significant judgements are involved in determining the provision for income taxes, including amount expected to be paid/recovered for uncertain tax positions.

2.26.b.6. Recognition of Deferred tax assets:

Deferred Tax Assets (DTA) are recognized for the unused tax losses/credits to the extent that it is probable that taxable profit will be available against which the losses will be utilized. Management judgement is required to determine the amount of deferred tax assets that can be recognized, based upon the likely timing and the level of future taxable profits together with future tax planning strategies.

2.26.b.7. Useful lives and residual value of property, plant and equipment :

The Company reviews the useful life and residual value of property, plant and equipment at the end

of each reporting period. This reassessment may result in change in depreciation expense in future periods.

2.26.b.8. Dismantling cost of property, plant and equipment:

The company estimates assets retirement obligation on estimate basis for property, plant and equipment. Estimation is done by the management considering size of the asset and its useful life in line with industry practices.

2.26.b.9. Stores and spares inventories :

The Company's manufacturing process is continuous and highly mechanic with wide range of different types of plant and machineries. The Company keeps stores and spares as standby to continue the operations without any disruption. Considering wide range of stores and spares and long lead time for procurement of it and based on criticality of spares, the Company believes that net realizable value would be more than cost.

2.26.b.10. Fair value of investments:

The Company has invested in the equity instruments of various companies. The valuation exercise of unquoted equity instruments carried out by the Company with the help of an independent valuer, etc. has estimated fair value at each reporting period based on available historical annual reports and other information in the public domain.

3 PROPERTY, PLANT AND EQUIPMENT AND CAPITAL WORK IN PROGRESS

[Rs. in Lakhs] **Particulars** As at As at 31.03.2021 31.03.2020 **Carrying Amounts of:** Land Freehold 102.75 102.75 **Buildings** 16,811.07 15,121.46 Plant and equipment 2,31,581.76 2,35,781.10 Plant and equipment under Finance Lease 384.01 398.37 Computer Equipments 621.31 316.98 Furniture and Fixture 558.32 342.70 Vehicles 61.74 50.17 2,52,113.53 2,50,120.96 Right of use asset 8,289.67 8,031.94 8,289.67 8,031.94 2,58,152.90 2,60,403.20 Capital Work-In-Progress 44,516.32 1,10,941.76 1,10,941.76 44,516.32 3,69,094.66 3,04,919.52 **Total**

Fixed Assets	Land Freehold	Right of Use Assets (Ref. Note No.3.1)	Buildings	Plant & Equipment	Plant & Equipment Under Lease	Computer Equip- ments	Furniture & Fixture	Vehicles	Recoating/ Rememb- raning	Total
Cost										
As at April 1, 2019	102.75	3,903.90	14,563.34	2,50,251.55	464.65	1,056.77	692.62	190.73	7,010.07	2,78,236.38
Additions	-	4,761.12	3,459.29	37,724.35	-	28.96	56.45	-	48.94	46,079.11
Adjustment	-	-	-	-	-	-	-	-	-	-
Deductions	-	-	-	(5.31)	(0.95)	(28.09)	-	(2.81)	-	(37.16)
Effect of Exchange difference	-	-	-	1,075.95	-	-	-	-	-	1,075.95
As at March 31, 2020	102.75	8,665.02	18,022.63	2,89,046.54	463.70	1,057.64	749.07	187.92	7,059.01	3,25,354.28
Additions	-	-	2,681.30	12,270.03	-	467.89	308.18	26.04	-	15,753.44
Adjustment	-	-	-	-	-	-	-	-	-	-
Deductions	-	-	(53.46)	(596.83)	(1.29)	(211.47)	-	(6.55)	-	(869.60)
Effect of Exchange difference	-	-	-	(291.15)	-	-	-	-	-	(291.15)
As at March 31, 2021	102.75	8,665.02	20,650.47	3,00,428.59	462.41	1,314.06	1,057.25	207.41	7,059.01	3,39,946.97

Gujarat Alkalies and Chemicals Limited Gacu



NOTES TO THE CONSOLIDATED FINANCIAL STATEMENTS

3 PROPERTY, PLANT AND EQUIPMENT AND CAPITAL WORK IN PROGRESS (Contd.)

Fixed Assets	Land Freehold	Right of Use Assets (Ref. Note No.3.1)	Buildings	Plant & Equipment	Plant & Equipment Under Lease	Computer Equip- ments	Furniture & Fixture	Vehicles	Recoating/ Rememb- raning	Total
Depreciation & Impairment										
As at April 1, 2019	-	117.62	2,301.12	40,385.82	52.26	575.84	331.16	127.57	5,003.56	48,894.95
Depreciation for the year	-	257.73	600.05	14,160.07	13.07	185.45	75.21	12.72	775.00	16,079.30
Adjustment	-	-	-	-	-	-	-	-	-	-
Deductions	-	-	-	-	-	(20.63)	-	(2.54)	-	(23.17)
Effect of Foreign currency exchange difference	-	-	-	-	-	-	-	-	-	-
As at March 31, 2020	-	375.35	2,901.17	54,545.89	65.33	740.66	406.37	137.75	5,778.56	64,951.08
Depreciation for the year	-	257.73	947.29	15,314.90	13.07	152.87	92.56	13.80	537.77	17,329.99
Adjustment	-	-	-	(156.14)	-	-	-	-	-	(156.14)
Deductions	-	-	(9.06)	(115.14)	-	(200.78)	-	(5.88)	-	(330.86)
As at March 31, 2021	-	633.08	3,839.40	69,589.51	78.40	692.75	498.93	145.67	6,316.33	81,794.07
Net Block										
As at March 31, 2021	102.75	8,031.94	16,811.07	2,30,839.08	384.01	621.31	558.32	61.74	742.68	2,58,152.90
As at March 31, 2020	102.75	8,289.67	15,121.46	2,34,500.65	398.37	316.98	342.70	50.17	1,280.45	2,60,403.20

^{3.1} Right of Use Assets amortised during Financial Year 2020-21 of Rs. 257.73 lakhs (Ref. Note 2.7).

^{3.2} The lease deed in respect of Plot No. 3 for the partial land admeasuring 44,032 sq. mtrs acquired at Dahej Complex having value of Rs.15.86 lakhs is pending for execution.

^{3.3} Borrowing Cost capitalised during the year Rs. 23.57 lakhs (Previous Year: Rs. Nil Lakhs) for acquisition of Long Term Assets.

4 OTHER INTANGIBLE ASSETS AND INTANGIBLE ASSETS UNDER DEVELOPMENT

Other Intangible Assets	Computer Software
Cost	
As at April 1, 2019	804.59
Additions	0.82
As at March 31, 2020	805.41
Additions	58.88
As at March 31, 2021	864.29
Accumulated amortisation and impairment	
As at April 1, 2019	121.69
Amortisation expense	103.65
As at March 31, 2020	225.34
Amortisation expense	106.07
As at March 31, 2021	331.41
Net Block	
As at March 31, 2021	532.88
As at March 31, 2020	580.07

5 INVESTMENT IN JOINT VENTURE

Particulars	Nos.	Face Value Rs.	As at 31.03.2021	Nos.	As at 31.03.2020
Unquoted Investments (all fully paid): Investment in fully paid Equity Shares of GACL-NALCO Alkalies & Chemicals Pvt. Ltd.	41,40,00,000	10	41,106.22	36,00,00,000	35,817.57
GRAND TOTAL			41,106.22		35,817.57

Gujarat Alkalies and Chemicals Limited Gact



NOTES TO THE CONSOLIDATED FINANCIAL STATEMENTS

5 INVESTMENT IN JOINT VENTURE (Contd.)

Details and financial information of joint venture

Name of Joint Venture	Principal activity	Place of incorpora- tion and principal	Proportion of ownership interest and voting rights held by the Group		
		place of business	As at 31.03.2021	As at 31.03.2020	
GACL-NALCO Alkalies & Chemicals Pvt. Ltd.	Manufacture and Sale of Chlor-Alkali Products	India	60%	60%	

For Critical judgements Refer Note-2.26.

Summarised financial information in respect of Joint Venture :

[Rs. in Lakhs]

Particulars	As at 31.03.2021	As at 31.03.2020
Non-Current Liabilities	1,06,987.73	70,110.34
Current Liabilities	14,860.14	15,865.39
Non-Current Assets	1,75,648.15	1,33,845.55
Current Assets	14,710.10	11,826.14
Net Assets	68,510.38	59,695.96
Proportion of the Group's ownership interest in the joint venture	60%	60%
Carrying amount of the Group's interest in the joint venture	41,106.22	35,817.57
The above amounts of Assets and Liabilities include the following:		
Cash and Cash equivalents	9,506.55	5,328.86
Current Financial Liabilities (excluding Trade Payables and Provisions)	13,383.40	15,677.72
Non-Current Financial Liabilities (excluding Trade Payables and Provisions)	1,06,987.73	70,110.34

Particulars	For the Year ended		
	31.03.2021	31.03.2020	
Revenue	59.17	137.94	
Profit/(Loss) from continuing operations	(185.58)	(124.88)	
Other Comprehensive Income for the year	-	-	
Total Comprehensive Income for the year	(185.58)	(124.88)	
The above profit/(loss) for the year include the following:			
Depreciation and Amortisation	18.61	11.57	
Interest Income	33.40	42.67	
Income Tax Expense/(Income)	15.38	35.58	

6 OTHER INVESTMENTS

Doutlandone	Госо		A t		As at		
Particulars	Face		As at				
	Value		3.2021	31.03.	2020		
	Rs.	Quantity	Amount	Quantity	Amount		
Non - Current : Investment in Equity Instruments (Quoted) - FVTOCI : Gujarat Industries Power Company Limited Gujarat State Fertilizers and Chemicals Limited Gujarat Lease Financing Limited Gujarat Gas Limited Total - 1 (Quoted)	10 2 10 2	2,30,88,980 75,00,000 2,50,000 2,13,15,785	17,489.90 6,097.50 6.25 1,17,119.58 1,40,713.23	2,30,88,980 75,00,000 2,50,000 2,13,15,785	11,521.40 2,741.25 3.50 49,207.49 63,473.64		
 Investment in Equity Instruments (Unquoted) - FVTOCI: Gujarat Data Electronics Limited Less: Provision for Diminution in the value of Investment 	10	40,000	4.00 (4.00)	40,000	4.00 (4.00)		
b Gujarat Venture Finance Limited c Gujarat Guardian Limited d Gujarat State Petroleum Corporation Limited e Gujarat Chemical Port Terminal Company Limited f Vadodara Enviro Channel Limited g Gujarat State Electricity Corporation Limited h Vadodara Jal Sanchay Private Limited Total - 2 (Unquoted)	10 10 1 1 1 10 10	1,80,000 74,25,000 2,15,43,200 6,13,90,000 7,151 1 3,00,000	345.80 6,482.03 2,126.31 12,885.76 408.22 0.00 30.00 22,278.12	1,80,000 74,25,000 2,15,43,200 6,13,90,000 7,151 1	304.63 10,631.86 1,854.87 11,645.69 441.61 0.00		
GRAND TOTAL			1,62,991.35		88,352.30		
Current: (A) Investment in Equity Instruments (Quoted) - FVTPL: 1 IDBI Bank Ltd. Total - A (B) Investment in Government Securities (Unquoted): Investment In Govt. Securities (FVTPL) (Refer Note No. 6.1) Six Year National Saving Certificate (Pledged for renewal licence)- amortised cost Total - B (C) Investment In Pvt. Bond Securities (Unquoted) - FVTPL (Refer Note No. 6.1) (D) Investment In Mutual Fund Securities (Unquoted) - FVTPL (Refer Note No. 6.1) GRAND TOTAL	10	3,18,800	122.90 122.90 1,556.67 0.20 1,556.87 3,450.80 12.32 5,142.89	3,18,800	61.53 61.53 0.20 0.20		
Aggregate Carrying Value of current quoted investments Aggregate Carrying Value of non-current quoted investments Total Aggregate Carrying Value of quoted investments Aggregate Market Value of current quoted investments Aggregate Market Value of non-current quoted investments Total Aggregate Market Value of quoted investments Aggregate Carrying Value of current unquoted investments Aggregate Carrying Value of non-current unquoted investments Total Aggregate Carrying Value of unquoted investments Total Aggregate Carrying Value of unquoted investments Category-wise other Investments - as per Ind AS 109 classification:- Financial assets carried at fair value through profit or loss (FVTPL) Financial assets measured at fair value through other comprehensive income (FVTOCI) (Equity Instruments)			122.90 1,40,713.23 1,40,836.13 122.90 1,40,713.23 1,40,836.13 5,019.79 22,278.12 27,297.91 4.00 5,142.69 0.20 1,62,991.35		61.53 63,473.64 63,535.17 61.53 63,473.64 63,535.17 24,878.66 24,878.66 4.00 61.53 0.20 88,352.30		

Gujarat Alkalies and Chemicals Limited Gaci



NOTES TO THE CONSOLIDATED FINANCIAL STATEMENTS

6 OTHER INVESTMENTS (Contd.)

6.1 The corpus of the provident fund of the employees was being managed by the GACL Employees' Provident Fund Trust ("EPF Trust"), which was registered with the Employees' Provident Fund Organisation (EPFO) and exempted under the Employees' Provident Fund Scheme, 1952. The Company resolved to transfer the provident fund management and administration to the Employees' Provident Fund Office ("EPFO") and thus, the Company and EPF Trust have transferred the entire corpus standing to the credit of EPF Trust amounting to Rs.24,290.00 lakhs to EPFO including the required funds to meet this obligation. Consequently, the EPF Trust ceases to manage the GACL employee's provident fund and all the investments held by EPF trust have been taken over by the Company at fair value on initial measurement and are also subsequently classified to be measured at fair value through profit and loss.

7 LOANS

[Rs. in Lakhs]

Particulars	As at 31.03.2021	As at 31.03.2020
LOANS RECEIVABLE :		
Non-Current:		
Unsecured - Considered Good :		
Loans to Employees	88.54	109.79
Loans to Officers	5.58	9.06
Total:	94.12	118.85
Current:		
Unsecured - Considered Good :		
Inter Corporate Deposit with Gujarat State Financial Services Ltd.	7,500.00	61,000.00
(Related party - Refer Note-37)		
Loans to Employees	147.16	189.55
Loans to Officers	3.48	4.47
Total:	7,650.64	61,194.02

8 OTHER FINANCIAL ASSETS

		[1101 111 2011110]
Particulars	As at	As at
	31.03.2021	31.03.2020
Non - Current :		
Unsecured - Considered Good :		
Security Deposits	2,361.86	2,140.74
Total:	2,361.86	2,140.74
Current:		
Unsecured - Considered Good :		
Security Deposits	346.24	306.69
Amount receivable for Wind Farm Credit	1,285.15	665.88
Interest receivable	677.24	2,893.97
Total:	2,308.63	3,866.54

9 NON-CURRENT TAX ASSETS (NET)

Particulars	As at 31.03.2021	As at 31.03.2020
Tax Assets (Net)	10,824.20	8,692.67
Total:	10,824.20	8,692.67
CURRENT TAX LIABILITIES (NET)		[Rs. in Lakhs]
Particulars	As at 31.03.2021	As at 31.03.2020
Tax Liabilities (Net)	2,068.44	2,068.44
Total:	2,068.44	2,068.44

10 OTHER ASSETS

		[115. III Lakiis]
Particulars	As at 31.03.2021	As at 31.03.2020
Non - Current :		
Unsecured - Considered Good :		
Capital Advances (Refer Note No. 10.1)	17,971.76	9,715.35
Balance with Excise & Customs (Refer Note No. 10.2)	1,257.55	1,257.55
Prepaid Long Term Employee Benefits (Gratuity) (Ref. Note No. 35)	305.04	251.47
Prepaid Expenses	20.80	11.06
Other Loans and Advances	27.77	29.13
Total:	19,582.92	11,264.56
Current:		
Unsecured - Considered Good :		
Prepaid Current Employee Benefits (Gratuity) (Ref. Note No. 35)	66.11	51.34
Advance to suppliers	3,890.50	4,459.74
Export Incentive Receivable	182.39	85.98
Balance with Excise & Customs	19.00	18.99
Prepaid Expenses	92.70	78.71
Indirect Taxes Receivable	2,187.81	1,787.01
Other Loans and Advances	150.15	146.26
Total:	6,588.66	6,628.03

- 10.1 Capital Advances includes advance payment made for leasehold lands alloted pending execution of lease deeds:
 - (i) Rs. 1,732.59 lakhs (FY 2019-20 Rs. 1,732.59 lakhs) towards plot No. D-III/3 in exchange of Plot No. 42/1 at Dahej admeasuring 5,16,548 sq. mtrs.
 - (ii) Rs. 923.08 lakhs (FY 2019-20 Rs. 923.08 lakhs) towards plot No. B-37 to B-44 at village Atali admeasuring 50,714.48 sq. mtrs.
- 10.2 In the Financial Year 2012-13, the Company received a demand of Rs. 1,719.66 lakhs from the revenue authorities for excise duty, interest and penalty thereon. The same has been shown as provision for other liabilities under Non-Current Provisions (Note no. 18). The Company has contested the demand and has paid under protest Rs.924.23 lakhs and Rs.333.32 lakhs (Total Rs.1,257.55 lakhs) during 2012-13 and 2013-14 repsectively. As the matter is pending with Honourable High Court, the amount paid has been shown under Balance with Excise and customs' under Other Non-Current Assets.

Gujarat Alkalies and Chemicals Limited Gacil



NOTES TO THE CONSOLIDATED FINANCIAL STATEMENTS

11 **INVENTORIES**

[At lower of Cost and Net Realisable Value]

[Rs. in Lakhs]

Pai	rticulars	As at 31.03.2021	As at 31.03.2020
(a)	Raw Materials and Components	7,000.09	5,960.28
	Goods-in-Transit	1,005.58	4,585.09
		8,005.67	10,545.37
(b)	Work-in-Progress	1,510.21	1,505.07
(c)	Finished Goods	3,869.23	2,997.01
	Goods-in-Transit	84.53	125.73
		3,953.76	3,122.74
(d)	Stores and Spares	8,693.01	8,170.37
	Goods-in-Transit	16.51	6.99
		8,709.52	8,177.36
(e)	Others:		
	Packing Materials	350.29	239.10
	Building Materials	23.29	34.34
	Others	19.51	3.46
		393.09	276.90
	Total:	22,572.25	23,627.44

12 TRADE RECEIVABLES

Particulars	As at 31.03.2021	As at 31.03.2020
Current :		
(a) Secured, considered good (Refer Note No. 36.7)	4,792.44	6,855.95
(b) Unsecured Considered good	24,104.57	30,568.08
Considered Doubtful (Refer Note No. 12.1)	3,385.53	3,043.42
	27,490.10	33,611.50
(c) Which have significant increase in Credit Risk	-	-
(d) Credit Impaired	-	-
	32,282.54	40,467.45
Less: Allowance for expected credit losses	3,385.53	3,043.42
Total:	28,897.01	37,424.03

^{12.1} Trade Receivables include overdue outstanding from various parties aggregating to Rs. 1,335.42 lakhs, (Previous Year Rs.1,347.42 lakhs), for which the Company has taken legal steps for recovery of the outstanding dues and the management is hopeful of the recovery. However, cummulative provision of Rs. 1,335.42 lakhs (Previous Year Rs.1,347.42 lakhs) exists for such doubtful debts as on 31.03.2021.

12 TRADE RECEIVABLES (Contd.)

The average credit period on sale of goods is 48 days. However, no interest is charged on Trade Receivables for delay in payment beyond 48 days from the date of the Invoice.

The credit limits for customers are set based on security deposits and bank guarantees. Limits attributed to customers are reviewed periodically.

The Company has used a practical expedient by computing the expected credit loss allowance for Trade Receivables based on a provision matrix. The provision matrix takes into account historical credit loss experience and adjusted for forward looking information. The expected credit loss allowance is based on the ageing of the days the receivables are due and the rates are given in the provision matrix. The provision matrix at the end of the Reporting Period is as follows.:

Ageing: Expected Credit Loss

Particulars	As at 31.03.2021
Within the Credit Period	0.86%
1-60 days past due	15.19%
61-180 days past due	50.51%
181-2 years past due	54.89%
2-5 years past due	100.00%
Above 5 years past due	100.00%

Age of Receivables: [Rs. in Lakhs]

Particulars	As a 31.03.2021	
Within the Credit Period	25,868.02	33,382.42
1-60 days past due	2,834.03	3,880.96
61-180 days past due	333.60	746.95
181-2 years past due	1,513.68	785.07
2-5 years past due	375.21	485.57
Above 5 years past due	1,358.00	1,186.48
Total:	32,282.54	40,467.45

Movement in Expected Credit Loss Allowance:

[Rs. in Lakhs]

Particulars	As at 31.03.2021	As at 31.03.2020
Balance at beginning of the year	3,043.42	2,472.38
Movement in Expected Credit Loss Allowance on trade receivables calculated at lifetime expected credit losses	342.11	571.04
Balance at end of the year	3,385.53	3,043.42

The Concentration of Credit Risk is limited due to the fact that the customer base is large and unrelated.

Gujarat Alkalies and Chemicals Limited Gacu



NOTES TO THE CONSOLIDATED FINANCIAL STATEMENTS

12 TRADE RECEIVABLES (Contd.)

At March 31, 2021 and March 31, 2020, the major customers (top five) accounted for the following amounts of the Company's Trade Receivables:

[Rs. in Lakhs]

Sr.	Dealer Name	Balance as at 31.03.2021		Balance as a	at 31.03.2020
No.		Amount (Rs.)	% to Total Debtors	Amount (Rs.)	% to Total Debtors
1	Dealer-A	4,187.21	12.97	4,516.02	11.16
2	Dealer-B	4,647.13	14.40	2,739.35	6.77
3	Dealer-C	1,541.81	4.78	2,049.21	5.06
4	Dealer-D	64.29	0.20	2,746.81	6.79
5	Dealer-E	2,536.95	7.86	2,457.24	6.07
	Total (1 TO 5)	12,977.39	40.21	14,508.63	35.85
	Total Trade Receivable-GACL	32,282.54	100.00	40,467.45	100.00

13 **CASH AND CASH EQUIVALENTS**

[Rs. in Lakhs]

Particulars	As at 31.03.2021	As at 31.03.2020
Cash and Cash Equivalents :		
Balances with Banks :		
Current Account	2,517.60	4,235.50
Cash on hand	3.20	3.38
Others:		
Stamps on hand	0.14	0.13
Deposit with Gujarat State Financial Services Ltd.	33,000.00	_
Total:	35,520.94	4,239.01

14 - OTHER BALANCES WITH BANKS

Particulars	As at 31.03.2021	As at 31.03.2020
Other Bank Balances consist of the following:		
Unpaid Dividend (Refer Note No. 14.1)	176.97	163.85
Total:	176.97	163.85

^{14.1} During the year, the Company has transferred Rs. 13.93 lakhs (Previous Year Rs.11.94 lakhs for FY 2011-12) to Investor Education & Protection Fund for FY 2012-13.

15 SHARE CAPITAL

[Rs. in Lakhs]

Particulars	As at 31.03.2021	As at 31.03.2020
Equity Share Capital		
(a) Authorised share capital:		
10,00,00,000 Equity Shares of Rs. 10/- each	10,000.00	10,000.00
50,00,000 Redeemable Cumulative Preference Shares of Rs.100/- each	5,000.00	5,000.00
	15,000.00	15,000.00
(b) Issued:		
7,34,39,875 Equity Shares of Rs.10/- each	7,343.99	7,343.99
(As at March 31, 2020 :7,34,39,875)		
(c) Less: Subscribed & Not Fully Paid-up (forefeited):		
2,947 Equity Shares of Rs.10/- each		
(As at March 31, 2020 : 2,947)	0.15	0.15
(d) Subscribed & Fully Paid-up :		
7,34,36,928 Equity Shares of Rs.10/- each		
(As at March 31, 2020 : 7,34,36,928)	7,343.84	7,343.84
Total	7,343.84	7,343.84

(i) Reconciliation of the number of equity shares :

Particulars	As at 31.03.2021		As at 31.03.2020	
	Number	(Rs. in Lakhs)	Number	(Rs. in Lakhs)
Shares outstanding at the beginning of the period	7,34,36,928	7,343.84	7,34,36,928	7,343.84
Shares outstanding at the end of the period	7,34,36,928	7,343.84	7,34,36,928	7,343.84

(ii) Rights, preferences and restrictions attached to equity shares :

The Company has one class of equity shares having a par value of Rs.10/- each. Each Shareholder is eligible for one vote per one share held. The dividend proposed by the Board of Directors is subject to the approval of the Shareholders in the ensuing Annual General Meeting, except in case of interim dividend. In the event of liquidation, the equity Shareholders are eligible to receive the remaining assets of the Company after distribution of all preferential amounts, in proportion to their shareholding.

(iii) Details of shares held by each shareholder holding more than 5% equity shares :

Sr.	Name of Shareholder	As at 31.	.03.2021	As at 31.03.2020		
No.		No. of shares held	% of shares held	No. of shares held	% of shares held	
1	Lok Prakashan Ltd.	1,62,15,732	22.08	1,62,15,732	22.08	
2	Gujarat State Investment Ltd.	1,53,29,373	20.87	1,53,29,373	20.87	
3	Gujarat Industrial Investment Corporation Limited	71,19,028	9.69	71,19,028	9.69	
4	Gujarat Mineral Development Corporation Ltd.	41,45,433	5.64	41,45,433	5.64	

(iv) Dividend:

For current financial year 2020-21, The Company has proposed dividend of Rs. 8.00 per equity share (Previous year Rs. 8.00 per share declared). Proposed dividends on equity share are subject to approval at the Annual General Meeting and are not recognised as a liability as at Balance Sheet date.

Gujarat Alkalies and Chemicals Limited Gaci



NOTES TO THE CONSOLIDATED FINANCIAL STATEMENTS

16 OTHER EQUITY

[Rs. in Lakhs]

Pa	ticulars	As at 31.03.2021	As at 31.03.2020
a.	General Reserve	2,30,217.62	2,21,875.08
b.	Securities Premium	23,423.18	23,423.18
C.	Capital Reserve	0.24	0.24
d.	Reserve for equity instruments through other comprehensive income	1,28,312.90	60,950.71
e.	Retained Earnings	1,48,167.30	1,45,974.93
To	al:	5,30,121.24	4,52,224.14

a. General Reserve

The General Reserve is used from time to time to transfer profits from Retained Earnings for appropriation purpose. As General Reserve is created by a transfer from one component of Equity to another and is not an item of other comprehensive income, items included in the General Reserve will not be reclassified subsequently to profit or loss.

b. Securities Premium

Securities premium is used to record the premium received on issue of shares. It is utilised in accordance with the provisions of the Companies Act, 2013.

c. Reserve for equity instruments through other comprehensive income

The reserve represents the cumulative gains and losses arising on the revaluation of equity instruments measured at fair value through other comprehensive income.

17 BORROWINGS

[Rs. in Lakhs]

Particulars	As at 31.03.2021	As at 31.03.2020
Non-Current:		
Secured - at amortised cost :		
Term Loans from Banks :		
External Commercial Borrowing from ICICI Bank (Refer Note No.17.1)	4,799.94	6,965.88
External Commercial Borrowing from HSBC Bank (Refer Note No.17.2)	2,156.57	6,744.12
External Commercial Borrowing from State Bank of India (Refer Note No.17.3)	36,374.17	-
Total:	43,330.68	13,710.00

The terms of repayment of borrowings are stated below:

- 17.1 The Loan is secured by plant and machinery of 14.7 MW Wind Farm Project at Dist. Porbandar, Gujarat, 915 nos. Cell Elements at Ranoli Dist. Vadodara, Gujarat and 440 nos. Cell Elements at Dahej, Dist. Bharuch, Gujarat. It has to be repaid in 15 equal half yearly installments from 10.09.2017 and carries interest rate of LIBOR plus 1.64% p.a.
- 17.2 The Loan is secured by plant and machinery of 31 MW Wind Farm Project at in Dist. Rajkot & Kachchh, Gujarat and Potassium Hydroxide Plant at Ranoli, Dist. Vadodara, Gujarat. It has to be repaid in 10 equal half yearly installments from 07.01.2018 and carries interest rate of LIBOR plus 1.80% p.a.
- 17.3 The loan is secured by plant and machinery of Chloromethans Plant at Plot No. D-II/9 P. O. Dahej, Tal. Vagra. Dist Bharuch, Gujarat. It has to repaid in 10 equal half yearly installments from 17.09.2023 and carries interest rate of LIBOR plus 1.28% p.a.

17 BORROWINGS (Contd.)

[Rs. in Lakhs]

Particulars	As at 31.03.2021	As at 31.03.2020
Current : Secured		
Loans repayable on demand from Banks (Refer Note No. 17.4)	25.21	213.49
Total:	25.21	213.49

^{17.4} The Company has working capital facilities with various Banks carrying interest rate ranging from 7.10% p.a. to 7.50% p.a. These facilities are secured by first charge by hypothecation of stocks and book debts and second charge over the immovable assets of the Company.

18 PROVISIONS

[Rs. in Lakhs]

Particulars	As at	As at
	31.03.2021	31.03.2020
Non - current :		
(A) Provision for Employees' Benefits		
(i) Compensated Absences (Ref. Note No. 35)	7,518.54	6,839.43
(ii) Long Service Award	83.71	65.16
(B) Provision for Other Liabilities (Ref. Note No. 18.1)	1,719.66	1,719.66
(C) Asset Retirement Obligations	1,930.66	1,796.54
Total:	11,252.57	10,420.79
Current:		<u> </u>
(A) Provision for Employees' Benefits		
(i) Compensated Absences (Ref. Note No. 35)	1,211.24	995.54
(ii) Long Service Award	72.64	32.80
Total:	1,283.88	1,028.34

^{18.1} In the earlier Financial Year 2012-13, the Company received a demand of Rs. 1,719.66 lakhs from the revenue authorities for excise duty, interest and penalty thereon - Refer Note 10.2.

19 DEFERRED TAX LIABILITIES (NET)

[No. III Zee			
Particulars	As at 31.03.2021	As at 31.03.2020	
Deferred Tax assets	(6,782.01)	(6,949.01)	
Deferred Tax liabilities	68,968.36	59,471.07	
Deferred Tax Liabilities (Net)	62,186.35	52,522.06	

Gujarat Alkalies and Chemicals Limited GacL



NOTES TO THE CONSOLIDATED FINANCIAL STATEMENTS

19 **DEFERRED TAX LIABILITIES (NET) (Contd.)**

2020-2021: [Rs. in Lakhs]

Deferred tax liabilities / (assets) in relation to:	Opening balance	Recognised in profit or loss	Recognised in other comprehen- sive income	Recognised directly in equity	Reclassified from equity to profit or loss	MAT Credit Set off	Adjust- ment	Closing Balance
Property, Plant and Equipment	53,660.38	2,250.43	-	-	-	-	-	55,910.81
Employee Benefits	(891.56)	-	(88.02)	-	-	-	-	(979.58)
Investments	5,810.69	-	7,246.86	-	•	-	-	13,057.55
Disallowances / Allowances	(2,814.46)	(568.17)	-	-	-	-	-	(3,382.63)
MAT Credit Entitlement	(3,242.99)	-	-	-	-	982.35	(159.16)	(2,419.80)
Total:	52,522.06	1,682.26	7,158.84	-	-	982.35	(159.16)	62,186.35

2019-2020: [Rs. in Lakhs]

Deferred tax liabilities / (assets) in relation to:	Opening balance	Recognised in profit or loss	Recognised in other comprehen- sive income	Recognised directly in equity	Reclassified from equity to profit or loss	MAT Credit Set off	Adjust- ment	Closing Balance
Property, Plant and Equipment	50,483.60	3,174.40	-	-	-	-	2.38	53,660.38
Employee Benefits	(643.72)	-	(247.84)	-	-	-	-	(891.56)
Investments	4,353.80	-	1,456.89	-	-	-	-	5,810.69
Disallowances / Allowances	(3,084.10)	269.64	-	-	-	-	-	(2,814.46)
MAT Credit Entitlement	(6,518.41)	-	-	-	-	3,221.19	54.23	(3,242.99)
Total:	44,591.17	3,444.04	1,209.05	-	-	3,221.19	56.61	52,522.06

TRADE PAYABLES 20

Particulars	As at 31.03.2021	As at 31.03.2020
Current :		
Trade Payable to related parties (Refer Note-37):	182.13	86.85
Trade Payables		
a. Total outstanding dues of Micro Enterprises and Small Enterprises	3,826.04	1,645.68
b. Total outstanding dues of creditors other than Enterprises and Small Enterprises	24,323.88	30,401.59
(Refer note below for details of dues to Micro, Small and Medium Enterprises)		
Total:	28,332.05	32,134.12

20 TRADE PAYABLES (Contd.)

[Rs. in Lakhs]

Particulars	As at 31.03.2021	As at 31.03.2020
Disclosures required under Section 22 of the Micro, Small and Medium Enterprises Development Act, 2006 ("MSMED Act")		
(i) Principal amount remaining unpaid to any supplier as at the end of the accounting year(ii) Interest due thereon remaining unpaid to any supplier as at the end of the	3,826.04	1,645.68
accounting year	-	-
(iii) The amount of interest paid along with the amounts of the payment made to		
the supplier beyond the appointed day	-	-
(iv) The amount of interest due and payable for the year	-	-
 (v) The amount of interest accrued and remaining unpaid at the end of the accounting year (vi) The amount of further interest due and payable even in the succeeding year, 	-	-
until such date when the interest dues as above are actually paid	-	-
Dues to Micro, Small and Medium Enterprises have been determined to the extent such parties have been identified on the basis of information collected by the Management. This has been relied upon by the Auditors.		

The Company has made payments to Micro and Small suppliers within the stipulated payment period as prescribed under Micro and Small enterprises Development Act, 2006 (MSMED Act, 2006). Accordingly, no interest is payable to such suppliers. The Company has financial risk management policies in place to ensure that all payables are paid within the pre-agreed credit terms.

21 OTHER FINANCIAL LIABILITIES

Particulars	As at 31.03.2021	As at 31.03.2020
Non - Current :		
Other lease financial liabilities	68.12	68.93
Total:	68.12	68.93
Current:		
Current maturities of long term secured debts (Refer Note No. 21.1)	6,336.20	6,557.63
Current maturities of other lease financial liabilities	5.69	5.76
Interest accrued but not due on borrowings	61.86	113.17
Unpaid dividends	176.97	163.85
Payables for capital goods	15,462.30	4,815.42
Security Deposits / Earnest Money Deposits	5,091.76	3,224.03
Current maturities of finance lease obligations (from a financial institution)	0.50	0.50
Payable to GACL-NALCO Alkalies & Chemicals Pvt. Ltd.	2.69	2.69
(Related party - Refer Note - 37)		
Payable to GACL Education Society (Related party - Refer Note - 37)	4.06	4.06
Total:	27,142.03	14,887.11

- 21.1 Represents repayment falling due in next twelve months:
- (i) Rs. 4,386.60 lakhs to HSBC Bank towards ECB loan secured against 0.75 times of the facility amount at all times over all the movable assets relating to 31 MW Windmills phase VIII & IX located at Rajkot and Kutch districts, Gujarat and 0.50 times of facility amount at all times over all the movable assets relating to existing Potassium Hydroxide Plant at Ranoli, Dist. Vadodara, Gujarat including future expansion carrying interest rate of LIBOR plus 1.80% p.a.
- (ii) Rs. 1,949.60 lakhs to ICICI Bank towards ECB loan secured against plant and machinery of 14.70 MW Windmills phase-X located at Porbandar district, Gujarat, 915 nos. Cell Elements at Ranoli, Dist. Vadodara, Gujarat and 440 nos. Cell Elements at Dahej, Dist. Bharuch, Gujarat carrying interest rate of LIBOR plus 1.64% p.a.

Gujarat Alkalies and Chemicals Limited Gacu



NOTES TO THE CONSOLIDATED FINANCIAL STATEMENTS

22 OTHER CURRENT LIABILITIES

[Rs. in Lakhs]

Particulars	As at 31.03.2021	As at 31.03.2020
Other payables :		
Other Statutory Liabilities	910.65	904.46
Advance received from customers	1,381.14	1,565.21
Total:	2,291.79	2,469.67

23 REVENUE FROM OPERATIONS

Particulars		Ended 3.2021		Ended 3.2020
(i) SALE OF PRODUCTS :				
[a] MANUFACTURING OPERATIONS :-				
Caustic Soda Lye	51,346.87		77,596.52	
Caustic Soda Flakes	26,556.41		37,113.07	
Caustic Soda Prills	6,970.10		6,475.60	
Chloromethanes	22,684.28		22,641.42	
Caustic Potash Lye	4,500.45		4,804.96	
Caustic Potash Flakes	12,287.93		11,039.80	
Potassium Carbonate	7,679.43		6,349.21	
Hydrogen Peroxide	21,347.08		28,739.14	
Phosphoric Acid (85%)	14,973.68		15,937.58	
Poly Aluminium Chloride	6,070.45		6,478.45	
Aluminium Chloride	21,427.57		15,797.82	
Chlorinated Paraffin Wax	1,513.14		1,873.57	
Benzyl Chloride	4,110.17		2,737.64	
Benzyl Alcohol	5,395.50		4,065.36	
Benzaldehyde	2,650.70		2,469.19	
Sodium Chlorate	8,001.28		9,217.56	
Stable Bleaching Powder	3,456.09		2,407.89	
Liquid Chlorine	3,658.48		1,577.86	
Hydrogen Gas	3,242.89		2,336.37	
Others	3,286.13		2,598.03	
		2,31,158.63		2,62,257.04
[b] TRADING ACTIVITY		1,896.98		1,240.42
[c] SALE OF POWER		1,393.67		1,922.28
Total (i)		2,34,449.28		2,65,419.74
(ii) OTHER OPERATING REVENUE:				
Sale of Scrap	1,048.35		1,241.12	
Insurance claims received	258.57		12.07	
Export Incentives	257.75		287.29	
Credit balances written back (Net)	2,554.20		20.66	
Freight Outward Recovered (Gross)	3,617.88		4,365.95	
Other Receipts	762.03		1,112.50	
Total (ii)		8,498.78		7,039.59
Total (i + ii)		2,42,948.06		2,72,459.33

24 OTHER INCOME

[Rs. in Lakhs]

Particulars	Year Ended 31.03.2021	Year Ended 31.03.2020
Interest Income		
a) Deposit with Banks	-	404.24
b) Short Term Deposit / Inter Corporate Deposit	2,832.04	5,220.76
c) Others		
- From Non-Current Assets	1,337.96	1,713.23
- From Current Assets	302.36	15.23
Dividend Income		
From Non-Current Investments	1,574.60	1,525.92
All Dividends from Equity investments designated as at FVTOCI recognised for both		
the years relate to investments held at the end of each reporting period.		
Other Non-operating Income		
a) Net Exchange rate variation	388.69	-
b) Rent received from assets given on operating lease	35.43	56.26
c) Net gain arising from Financial Assets designated FVTPL	208.64	-
d) Miscellaneous Income	65.98	42.43
Total:	6,745.70	8,978.07

25 COST OF MATERIALS CONSUMED

[Rs. in Lakhs]

Particulars	Year Ended 31.03.2021	Year Ended 31.03.2020
Natural Gas (includes used in captive power plant)	27,921.74	31,084.21
Potassium Chloride	12,418.02	10,726.58
Salt	10,062.18	10,290.50
Rock Phosphate	5,227.59	5,813.13
Aluminium Ingots	14,822.71	10,973.48
Alumina Trihydrate Powder	4,882.25	4,960.76
Heavy Normal Paraffin	1,220.42	1,684.71
Toluene	5,712.64	5,292.72
Methanol - Commercial Grade	4,072.51	3,967.25
Others	6,279.97	6,472.01
Total:	92,620.03	91,265.35

26 CHANGES IN INVENTORIES OF FINISHED GOODS, WORK-IN-PROGRESS AND STOCK-IN-TRADE [Rs. in Lakhs]

Particulars		Ended 3.2021	Year Ended 31.03.2020
Closing Stock : Finished Goods Process Stock	3,953.76 1,510.21	5,463.97	3,122.74 1,505.07 4,627.81
Less: Opening Stock: Finished Goods Process Stock	3,122.74 1,505.07	0, 100.07	4,000.79 1,496.14
(Increase) / Decrease :		4,627.81 (836.16)	5,496.93 869.12

Gujarat Alkalies and Chemicals Limited GacL



NOTES TO THE CONSOLIDATED FINANCIAL STATEMENTS

27 EMPLOYEE BENEFITS EXPENSE

[Rs. in Lakhs]

Pa	rticulars	Year Ended 31.03.2021	Year Ended 31.03.2020
a) b)	Salaries and Wages Contributions to:	16,524.96	17,976.63
	(i) Provident Fund (Ref. Note No. 27.1)	3,342.89	3,291.73
	(ii) Superannuation Scheme	706.12	713.37
	(iii) Gratuity Fund	346.15	292.56
	(iv) Empoyee State Insurance Corporation	11.67	8.62
c)	Staff Welfare Expenses	2,387.87	2,106.89
To	al:	23,319.66	24,389.80

27.1 The corpus of the provident fund of the employees was being managed by the GACL Employees' Provident Fund Trust ("EPF Trust"), which was registered with the Employees' Provident Fund Organisation (EPFO) and exempted under the Employees' Provident Fund Scheme, 1952. The Company resolved to transfer the provident fund management and administration to the Employees' Provident Fund Office ("EPFO") and thus, the Company and EPF Trust have transferred the entire corpus standing to the credit of EPF Trust amounting to Rs.24,290.00 lakhs to EPFO including the required funds to meet this obligation. Consequently, the EPF Trust ceases to manage the GACL employee's provident fund and all the investments held by EPF trust have been taken over by the Company at fair value on initial measurement and are also subsequently classified to be measured at fair value thru profit and loss.

28 FINANCE COSTS

[Rs. in Lakhs]

Particulars	Year Ended 31.03.2021	Year Ended 31.03.2020
(a) Interest Expense :		
On Term Loans	430.58	959.38
On Cash Credit	-	0.02
On Dismantaling Cost	134.12	124.45
On Leasehold Land	5.80	5.86
Others	736.57	58.20
(b) Other Borrowing Costs:		
Bank Charges	239.09	256.17
Total:	1,546.16	1,404.08

29 DEPRECIATION AND AMORTISATION EXPENSE

[Re in Lakhe]

		[113. III Lakiis]
Particulars	Year Ended 31.03.2021	Year Ended 31.03.2020
Depreciation on Property, Plant and Equipment (Note 3)	17,072.26	15,821.57
Amortisation on Right of Use Assets (Note 3)	257.73	257.73
Amortisation on Intangible Assets (Note 4)	106.07	103.65
Total:	17,436.06	16,182.95

30 POWER, FUEL & OTHER UTILITIES

[Rs. in Lakhs]

Particulars	Year Ended 31.03.2021	Year Ended 31.03.2020
Power	41,139.02	47,086.59
Fuel, Natural Gas and Water Charges	8,468.52	11,233.74
Total:	49,607.54	58,320.33

31 OTHER EXPENSES

Particulars		Ended 3.2021	Year Ended 31.03.2020
Stores and Spare-parts consumed		6,392.72	6,513.46
Repairs, Maintenance and Replacement			
Building	10.58		-
Plant and Machinery	3,538.98		3,748.43
Others	5,698.39		5,053.43
		9,247.95	8,801.86
Job Work / Processing Charges		7,332.54	5,915.68
Safety & Environment Expenses		275.15	182.94
Insurance		1,602.11	955.73
Packing Materials Consumption		4,827.85	4,424.97
Rent		291.01	308.62
Rates and Taxes		18.92	21.21
Printing and Stationery		47.91	48.92
Postage and Telephone		66.97	71.47
Vehicle Running and Maintenance including Hire Charges		695.11	549.84
Directors' Fees		12.55	9.40
Auditors' Remuneration and Expenses (Refer Note-38)		13.50	15.20
Membership and Subscription Fees		70.50	41.29
Brokerage and Comission		-	15.99
Travelling and Conveyance		21.41	129.35
Legal and Professional Charges		277.14	221.00
Research and Development Expenses		125.40	123.29
Loss on Sale of Fixed Assets (Net)		31.96	8.13
Donations & Other CSR Cost		1,501.79	1,339.74
Bad Debts Written Off		74.59	-
Provision for expected credit loss allowances		342.11	571.04
Loss on Exchange Rate (Net)		-	566.80
Stores & Spare -parts Written Off		66.96	246.85
General Expenses		1,054.20	1,283.31
Commission on Sales		132.97	142.59
Other Marketing Expenses		2,689.18	1,860.99
Freight Outward Paid (Gross)		3,550.42	4,280.98
Net loss arising from Financial Assets designated FVTPL		-	87.19
Total:		40,762.92	38,737.84

Gujarat Alkalies and Chemicals Limited Gac



NOTES TO THE CONSOLIDATED FINANCIAL STATEMENTS

32 TAX EXPENSES

During the Current Year, the Tax Liability under normal Provisions of the Income Tax Act, 1961 comes to Rs.5,661.72 Lakhs (Previous Year Rs.12,357.17 Lakhs) and Tax Liability under MAT Provisions of Income Tax Act, 1961 is Rs.4,679.38 Lakhs (Previous Year Rs.9,135.98 Lakhs). Hence, the Company is required to pay the tax under Regular Tax Provisions of Income Tax Act, 1961 after considering MAT Credit Set Off of Rs.982.35 Lakhs.

Income Taxes relating to continuing operations

Income Tax Recognised in Profit or Loss

[Rs. in Lakhs]

Particulars	Year Ended 31.03.2021	Year Ended 31.03.2020
Current Tax		
In respect of current year [MAT Credit Set Off Rs.982.35 Lakhs		
(Previous year MAT credit Set Off Rs.3,221.19 lakhs)]	5,661.72	12,357.17
In Respect of Prior Year	(448.64)	76.82
Total:	5,213.08	12,433.99
Deferred Tax		
In respect of current year	1,682.26	2,800.32
In respect of earlier year	-	643.72
Total:	1,682.26	3,444.04
Total tax expense recognised in the current year relating to continuing operation	6,895.34	15,878.03

The income tax expense for the year can be reconciled to the accounting profit as follows:

[Rs. in Lakhs]

Particulars	Year Ended 31.03.2021	Year Ended 31.03.2020
Profit before tax from continuing operation	23,580.42	49,162.42
Income Tax expense calculated @ 34.944% (Previous Year 34.944%)	8,239.94	17,179.32
Effect of income that is exempt from taxation	-	(533.22)
Effect of expenses that are not deductible in determining taxable profits	2,661.55	4,182.92
Effect of concession (allowances)	(3,557.51)	(5,671.53)
Adjustments recognised in current year in relation to the current tax of prior years	(448.64)	720.54
Change in rate of cess (from 3% to 4%)	-	-
Income tax expense recognised in profit or loss (relating to continuing operation)	6,895.34	15,878.03

The tax rate used for the year 2020-21 in reconciliation above is the corporate tax rate of 34.944% payable by corporate entities in India on taxable profits under the Indian tax law.

Income Tax Recognised in Other Comprehensive Income

Particulars	Year Ended 31.03.2021	Year Ended 31.03.2020
Deferred Tax Assets / (Liabilities) Arising on income and expenses recognised in other comprehensive income:		
Net fair value gain on investment in equity shares at FVTOCI	7,246.86	(1,456.89)
Remeasurement of defined benefit obligation	(88.02)	247.84
	7,158.84	(1,209.05)
Arising on income and expenses reclassified from equity to profit or loss: Total income tax recognised on other comprehensive income Bifurcation of the income tax recognised in other comprehensive income into:	7,158.84	(1,209.05)
Items that will not be reclassified to profit or loss Items that may be reclassified to profit or loss	7,158.84	(1,209.05)
,	7,158.84	(1,209.05)

33 EARNING PER SHARE - FROM CONTINUING OPERATIONS

[Rs. in Lakhs]

Particulars	Units	Year Ended 31.03.2021	Year Ended 31.03.2020
Net Profit After Tax available for Equity Shareholders Weighted Average Number of Equity Shares of Rs.10/- each	Rs. In Lakhs	16,573.73 7,34,36,928	33,209.46 7,34,36,928
Basic Earning per Share	Rs.	22.57	45.22
Diluted Earning per Share	Rs.	22.57	45.22

34 LEASES:

Company as a lessee

The company has lease contracts for rented premises used in its operations. The company's obligations under its lease are secured by the lessor's title to the leased asset.

(a) Amounts recognised in the Balance Sheet

[Rs. in Lakhs]

Par	ticulars	31.03.2021	31.03.2020
(i)	Right-of-use Asset		
•	Cost	8,832.15	8,832.15
	Accumulated Depreciation	800.21	542.48
	Net Carrying Amount	8,031.94	8,289.67
(ii)	Lease liabilites - Borrowings		
	Beginning of the year/period	74.69	-
	Additions	-	75.51
	Accretion of interest	5.76	5.82
	Payments	6.64	6.64
	Deletion	-	
	Closing of the year/period	73.81	74.69
	Current	5.69	5.76
	Non-Current Non-Current	68.12	68.93

(b) Amounts recognised in the Statement Of Profit And Loss

[Rs. in Lakhs]

Particulars		31.03.2021	31.03.2020
(i) Finance Cost Interest Expens (ii) Depreciation	e On Lease Liability	5.76	5.82
\ / I	right of use lease asset	257.73	257.73

(c) Amounts recognised in Cash Flow Statement

[Rs. in Lakhs]

Particulars	31.03.2021	31.03.2020
Total cash outflow for leases	6.64	6.64

(d) Expense relating to short-term leases and Low-value

Particulars	31.03.2021	31.03.2020
Amount recognised in statement of Profit and Loss	263.49	263.55

Gujarat Alkalies and Chemicals Limited Gac



NOTES TO THE CONSOLIDATED FINANCIAL STATEMENTS

35 EMPLOYEE BENEFIT PLANS

Defined Contribution Plan

An amount of Rs.3,342.89 Lakhs (FY 2019-20 Rs.3,291.73 Lakhs) contributed to Provident Fund Trust and amount of Rs.706.12 lakhs (FY 2019-20 Rs.713.37 lakhs) contributed to Employees Superannuation Trust is recognised as an expense and included in "Employee Benefits Expenses" (Note 27) of Statement of Profit & Loss.

Defined Benefit Plans

The Company offers the following employee benefit schemes to its employees:

- i. Gratuity (included as part of b (iii) in Note 27 Employees benefit expense)
- ii. Leave encashment (included as part of a in Note 27 Employee benefit expense)

The following table sets out the funded status of the defined benefits scheme and the amount recognised in financial statement :

As per Actuarial Valuation as on March 31, 2021

Par	ticul	ars	Grat	uity
			31.03.2021	31.03.2020
I	Exp	pense recognised in the Statement of Profit and Loss for the year ended		
	a.	Current Service Cost	359.82	331.85
	b.	Net Interest on net Defined Liability / (Asset)	(17.66)	(42.54)
	c.	Total Expenses	342.16	289.31
Ш	Am	ount recognised in Other Comprehensive Income		
	a.	Actuarial (Gains) / Losses on Liability	272.97	680.47
	b.	Return on Plan Assets excluding amount included in Net interest on Defined Liability / (Asset) above	(21.08)	28.79
	C.	Total	251.89	709.26
Ш		t Assets / (Liability) recognised in the Balance Sheet as on	251.09	709.20
	a.	Present Value of Defined Benefit Obligation	10,787.27	10,215.23
	b.	Fair Value of Plan Assets	11,158.42	10,518.04
	c.	Net (Asset) / Liability	(371.15)	(302.81)
IV	Cha	ange in Present value of Obligation during the year ended	, ,	,
	a.	Present Value of Defined Benefit Obligation at the beginning of the year	10,215.23	9,306.97
	b.	Current Service Cost	359.82	331.85
	C.	Interest Cost	663.99	632.87
	d.	Benefit paid	(724.74)	(736.93)
	e.	Actuarial (Gain) / Loss on obligation	272.97	680.47
	f.	Present Value of Defined Benefit Obligation at the end of the year	10,787.27	10,215.23
V	Cha	ange in Fair value of Plan Assets during the year ended		
	a.	Fair Value of Plan Assets at the beginning of the year	10,518.04	9,993.58
	b.	Expected Return on Plan Assets	681.64	675.41
	c.	Contribution by Employer	661.09	614.77
	d.	Actual Benefit Paid	(723.43)	(736.93)
	e.	Actuarial Gain / (Loss) on Plan Assets	21.08	(28.79)
	f.	Fair Value of Plan Assets at the end of the year	11,158.42	10,518.04
	g.	Actuarial Gain / (Loss) to be recognised	-	

35 EMPLOYEE BENEFIT PLANS (Contd.)

[Rs. in Lakhs]

Par	Particulars		Gratuity		
		31.03.2021	31.03.2020		
VI	Actual Return on Plan Assets				
	Expected Return on Plan Assets	681.64	675.41		
	Actuarial Gain / (Loss) on Plan Assets	21.08	(28.79)		
	Actual Return on Plan Assets	702.72	646.62		
VII	Balance Sheet Reconciliation				
	Opening Net Liability	(302.81)	(686.61)		
	Expenses Recognised in Profit & Loss Account	342.16	289.31		
	Amount recognised in Other Comprehensive Income	251.89	709.26		
	Employer's Contribution	(662.39)	(614.77)		
	Amount Recognised in Balance Sheet (Asset) / Liability	(371.15)	(302.81)		

The major categories of Plan Assets as a percentage of Total Plan Qualifying Insurance Policy:

100%

The expected contributions for Defined Benefit Plan for the next Financial Year will be in line with 2020-21.

Experience Adjustments

[Rs. in Lakhs]

Gratuity	2020-21	2019-20	2018-19	2017-18	2016-17
Present Value of funded Obligations	10,787.27	10,215.23	9,306.97	8,846.27	7,475.81
Fair Value of Plan Assets	11,158.42	10,518.04	9,993.58	9,428.24	7,282.90
Funded Status [(Surplus) / Deficit]	(371.15)	(302.81)	(686.61)	(581.97)	192.91
Experience adjustments on Plan Liabilities	63.89	231.17	(46.72)	1,577.54	42.20
Experience adjustments on Plan Assets	21.08	(28.78)	49.41	(127.83)	86.09

Par	ticul	ars	Leave	Salary
			31.03.2021	31.03.2020
	Exp	pense recognised in the Statement of Profit and Loss for the year ended		
	a.	Current Service Cost	294.43	270.87
	b.	Net Interest on net Defined Liability / (Asset)	509.27	476.41
	C.	Acturial (Gains) / Losses on Liability	601.08	733.60
	d.	Total Expenses	1,404.78	1,480.88
Ш	Net	Assets / (Liability) recognised in the Balance Sheet as on		
	a.	Present Value of Unfunded Obligations	8,729.77	7,834.96
	b.	Unrecognised Past Service Cost	-	-
	C.	Fair Value of Plan Assets	-	-
		Net Liability	8,729.77	7,834.96
Ш	Cha	ange in Present value of Obligation during the year ended		
	a.	Present Value of Unfunded Obligation at the beginning of the year	7,834.96	7,006.04
	b.	Current Service Cost	294.43	270.87
	C.	Interest Cost	509.27	476.41
	d.	Acturial Gain / (Loss)	601.08	733.60
	e.	Benefit paid	(509.97)	(651.96)
	f.	Present Value of Unfunded Obligation at the end of the year	8,729.77	7,834.96

Gujarat Alkalies and Chemicals Limited Gacu



NOTES TO THE CONSOLIDATED FINANCIAL STATEMENTS

35 **EMPLOYEE BENEFIT PLANS (Contd.)**

Experience Adjustments

[Rs. in Lakhs]

Leave Salary	2020-21	2019-20	2018-19	2017-18	2016-17
Present Value of Unfunded Obligations	8,729.77	7,834.96	7,006.04	6,445.56	5,286.73
Fair Value of Plan Assets	-	-	-	-	-
Funded Status [(Surplus) / Deficit]	8,729.77	7,834.96	7,006.04	6,445.56	5,286.73
Experience adjustments on Plan Liabilities	410.68	346.00	255.13	1,474.63	116.22
Experience adjustments on Plan Assets	-	-	-	-	-

Ac	tuarial Assumptions	Year ended 31.03.2021	Year ended 31.03.2020	
1 2	Discount Rate Expected Return on Plan Assets	6.50% p.a. 6.80% p 6.50% p.a. 6.80% p		
3	Withdrawal Rate	5% at younger ages and reducing to 1% at older ages according to graduated scale.		
4	Salary Growth Rate	7.00% p.a.	7.00 % p.a.	

Sensitivity Analysis of Defined Benefit Obligation with references to Key Assumptions

[Rs. in Lakhs]

(Positive amount means increase in liability and negative amount means decrease in liability))

Particulars	Gratuity		Leave Salary	
	2020-21	2019-20	2020-21	2019-20
Discount Rate :				
One percentage increase	(668.96)	(630.87)	(606.64)	(543.28)
One percentage decrease	754.78	711.15	693.30	620.18
Salary Escalation Rate :				
One percentage increase	743.65	702.76	683.01	612.82
One percentage decrease	(671.93)	(635.36)	(609.32)	(547.12)
Withdrawal Rate :				
One percentage increase	(18.91)	(7.20)	(19.23)	(6.96)
One percentage decrease	20.83	7.93	21.47	7.77

36 FINANCIAL INSTRUMENTS

36.1 Capital Management

The Company manages its capital to ensure that it will be able to continue as a Going Concern while maximising the return to stakeholders through optimisation of the Debt and Equity Balance.

The Company is subject to externally imposed capital requirements as part of its debt covenants such as maintaining a Total Debt to EBDITA ratio of 2.75 times (standalone) for one bank and 3 times (consolidated) for another bank, a Debt Service Coverage ratio of 2 times for one bank and 1.3 times for another bank and a Total Debt to Tangible Net Worth ratio of 1:1.

The Company manages its capital structure and makes adjustments to it in light of changes in economic conditions and the requirements of the financial covenants. The Company monitors capital by computing the above ratios on an annual basis and ensuring that the same is in Compliance with the requirements of the Financial Covenants.

The Total Debt to EBDITA ratio at the end of the reporting period was as follows:

[Rs. in Lakhs]

Particulars	Year ended 31.03.2021	Year ended 31.03.2020
Total Debt	49,692.60	20,481.63
EBDITA	42,212.20	66,418.34
Total debt / EBDITA	1.18	0.31

The Total Debt service coverage ratio at the end of the reporting period was as follows:

[Rs. in Lakhs]

Particulars	Year ended 31.03.2021	Year ended 31.03.2020
EBDITA	42,212.20	66,418.34
Interest and Installment on loans	7,659.97	7,699.68
Debt Service Coverage	5.51	8.63

The Total Debt to tangible Net Worth ratio at the end of the reporting period was as follows:

Particulars	Year ended 31.03.2021	Year ended 31.03.2020
Total Debt	49,692.60	20,481.63
Tangible Net Worth	5,36,932.20	4,58,987.91
Total Debt / Tangible Net Worth	0.09	0.04

Gujarat Alkalies and Chemicals Limited GacL



NOTES TO THE CONSOLIDATED FINANCIAL STATEMENTS

FINANCIAL INSTRUMENTS (Contd.)

36.2 Categories of Financial Instruments

The carrying value of financial instru	ments by categorial	ories as of Ma	arch 31, 2021 i	s as follows:	[Rs. in Lakhs]
Particulars	Fair Value through Other Comprehensive Income	Fair value through profit or loss	Amortised Cost	Total Carrying value	Total fair value
Financial Assets					
Cash and Cash Equivalents	-	-	35,520.94	35,520.94	35,520.94
Other Balances with Banks	-	-	176.97	176.97	176.97
Quoted investments (Level 1)	1,40,713.23	122.90	-	1,40,836.13	1,40,836.13
Unquoted investments (Level 3)	22,278.12	5,019.79	0.20	27,298.11	27,298.11
Investment in Joint Venture	-	-	41,106.22	41,106.22	41,106.22
Trade receivables	-	-	28,897.01	28,897.01	28,897.01
Loans	-	-	7,650.64	7,650.64	7,650.64
Other financial asset	_	-	2,308.63	2,308.63	2,308.63
Total:	1,62,991.35	5,142.69	1,15,660.61	2,83,794.65	2,83,794.65
Financial Liabilities					
Short Term borrowings	-	-	25.21	25.21	25.21
Long Term borrowings	-	-	43,330.68	43,330.68	43,655.16
Trade Payables	-	-	28,332.05	28,332.05	28,332.05
Other financial liabilities	-	-	27,142.03	27,142.03	27,142.03
Total:	-	-	98,829.97	98,829.97	99,154.45

The carrying value of financial instruments by categories as of March 31, 2020 is as follows:

Particulars	Fair Value through Other Comprehensive Income	Fair value through profit or loss	Amortised Cost	Total Carrying value	Total fair value
Financial Assets					
Cash and Cash Equivalents	-	-	4,239.01	4,239.01	4,239.01
Other Balances with Banks	-	-	163.85	163.85	163.85
Quoted investments (Level 1)	63,473.64	61.53	-	63,535.17	63,535.17
Unquoted investments (Level 3)	24,878.66	-	0.20	24,878.86	24,878.86
Investment in Joint Venture	-	-	35,817.57	35,817.57	35,817.57
Trade receivables	-	-	37,424.03	37,424.03	37,424.03
Loans	-	-	61,194.03	61,194.03	61,194.03
Other financial asset	-	-	3,866.54	3,866.54	3,866.54
Total:	88,352.30	61.53	1,42,705.23	2,31,119.06	2,31,119.06
Financial Liabilities					
Short Term borrowings	-	-	213.49	213.49	213.49
Long Term borrowings	-	-	13,710.00	13,710.00	13,003.62
Trade Payables	-	-	32,134.12	32,134.12	32,134.12
Other financial liabilities	-	-	14,887.11	14,887.11	14,887.11
Total:	-	-	60,944.72	60,944.72	60,238.34

36 FINANCIAL INSTRUMENTS (Contd.)

36.3 Financial Risk Management Objectives

The Company's Corporate Treasury Function provides services to the business, co-ordinates access to domestic and international financial markets, monitors and manages the financial risks relating to the operations of the Company through internal risk reports which analyse exposures by degree and magnitude of risks. These risks include market risk (including currency risk, interest rate risk and other price risk), credit risk and liquidity risk.

Compliance with policies and exposure limits is reviewed internally on a continuous basis. The Corporate Treasury does not enter into any trade financial instruments, including derivative financial instruments and relies on natural hedge.

The Corporate Treasury Function monitors risks and policies implemented to mitigate risk exposures on a periodical basis.

36.4 Market Risk

The Company's activities expose it primarily to the financial risks of changes in foreign currency exchange rates and interest rates. The Company currently has not hedged any External Commercial Borrowings (ECBs). The Company performs an analysis of the impact of not hedging its ECBs. This has been done by comparing the actual cash outflows related to ECBs under current unhedged conditions in the past vis-a-vis the scenario of complete hedging of individual ECB on the disbursement day through quotes provided by the banks. Further, the Company parks its earnings in foreign currency in Exchange Earners Foreign Currency (EEFC) account and discharges its obligations in case of foreign currency loans out of the said account.

The Company's investments in listed and non-listed equity securities are susceptible to price risk arising from uncertainities about future value of the investment securities. The Company's non-current investment in equity shares are strategic investments and hence are considered as Fair Value through Other Comprehensive Income. The Company's Board of Directors reviews and approves all equity investment decisions.

36.5 Foreign Currency Risk Management

The Company undertakes transactions denominated in foreign currencies; consequently, exposures to exchange rate fluctuations arise. Exchange rate exposures are managed within approved policy parameters. Further, the Company parks its earnings in foreign currency in Exchange Earners Foreign Currency (EEFC) account and discharges its obligations in case of foreign currency loans and towards import obligations out of the said account.

The carrying amounts of the Company's foreign currency denominated monetary assets and monetary liabilities are restated at the end of each quarter. The same at the end of the reporting period are as follows:

[Amount in INR Lakhs]

[
Particulars	Currency Year ended 31.03.2021 Year ended			Year ended	31.03.2020		
		Amount in FC	Amount in INR	Amount in FC	Amount in INR		
Receivables for export	US\$	10,01,455	732.16	19,27,243	1,458.25		
·	EURO	2,14,615	184.03	2,71,036	224.34		
	GBP	3,10,656	312.99	4,74,968	444.11		
Advance to suppliers	CHF	-		-			
	JPY	51,75,000	34.21	-			
	GBP	-	-	6,17,095	570.47		
	US\$	53,46,231	3,908.63	1,80,000	136.20		
	EURO	6,45,000	553.09	16,985	13.16		
Payables for imports	JPY	-		-			
	US\$	2,31,492	169.24	17,34,478	1,265.66		
	EURO	3,14,200	269.43	13,317	10.83		
	GBP	6,17,096	621.74	-	-		
Commission payable on exports	US\$	7,252	5.30	26,279	19.88		
Other payables	US\$	-	-	3,69,940	279.92		
	EURO	28,599	24.52	25,631	21.21		
	GBP	1,920	1.93	3,200	2.99		
ECB Borrowings including							
interest accrued but not due	US\$	6,84,17,947	50,020.36	2,71,49,562.00	20,542.72		

Gujarat Alkalies and Chemicals Limited Gact



NOTES TO THE CONSOLIDATED FINANCIAL STATEMENTS

36 FINANCIAL INSTRUMENTS (Contd.)

36.5 Foreign Currency Risk Management (Contd.)

Foreign Currency Sensitivity Analysis

The Company is mainly exposed to US Dollar.

The following table details the Company's sensitivity to a 5% increase and decrease in the Rupee against the relevant foreign currencies. 5% is a sensitivity rate used when reporting foreign currency internally to the key management personnel and represents management's assessment of the reasonably possible changes in the foreign exchange rates. The sensitivity analysis includes only outstanding foreign currency denominated monetary items and adjusts their translation at the period end for a 5% change in the foreign currency rates. A positive number below indicates an increase in profit or equity where the Rupee strengthens by 5% against the relevant currency. For a 5% weakening of the Rupee against the relevant currency, there would be a comparable impact on the profit or equity, and the balances below would be negative.

[Rs. in Lakhs]

Currency		n profit or the year	the end of	al equity as at the reporting riod
	2020-21	2019-20	2020-21	2019-20
USD	2,277.71	1,043.49	1,480.65	678.33
GBP	15.53	30.18	10.10	19.62
EUR	(22.16)	(10.31)	(14.40)	(6.70)
CHF	-	-	-	-
JPY	(1.71)	-	(1.11)	-

36.6 Interest Rate Risk Management

The Company is exposed to interest rate risk because the Company borrows funds at floating interest rates. The risk is managed by the Company by monitoring the exchange rate on regular basis and also parking the export proceeds in the EEFC account which also provides a natural hedge for the outflows in foreign currency. Further, the Company performs an impact analysis of not hedging its ECBs. This has been done by comparing the actual cash outflows related to ECBs under current unhedged conditions in the past visa-vis the scenario of complete hedging of individual ECB on the disbursement day through quotes provided by the banks.

Interest Rate Sensitivity Analysis

The sensitivity analysis below have been determined based on the exposure to interest rates for instruments at the end of the reporting period. For floating rate liabilities, the analysis is prepared assuming the amount of the liability outstanding at the end of the reporting period was outstanding for the whole year.

If the interest rates had been 50 basis points higher / lower and all other variables were held constant, the Company's profit before tax for the year ended would be impacted to the extent of Rs.87.41 Lakhs (Rs.122 lakhs for the year 2019-20).

36 FINANCIAL INSTRUMENTS (Contd.)

36.7 Credit Risk Management

Credit risk refers to the risk that the counterparty will default on its contractual obligations resulting in financial loss to the Company. The Company is operating through network of dealers based at different locations. In order to ensure the security of receivables, the Marketing Department computes an exposure ratio for every dealer based on his past turnover, track record, etc. The same is overseen and approved by the Board. Further, the Company also collects bank guarantees / security deposits from the respective dealers. Regular monitoring of the receivables is undertaken by the Marketing Department and in case the limits are exceeded, an auto lock system is in place in the SAP system of the Company to stop further supplies to the concerned dealer till the amount outstanding is recovered. In case of new customers, the goods are supplied only against advance receipts. For the export made by the Company, the sales are backed by letters of credit or advance receipts. The internal risk management committee of the Company meets regularly to discuss the dealers and credit risks, measures taken to address them and the status and level of risk after the measures taken.

Domestic & Export trade receivables are secured to the extent of interest free security deposits and bank guarantees / letter of credit received from the customers amounting to Rs.4,792.44 Lakhs and Rs.6,855.95 Lakhs as at 31st March, 2021 and 31st March, 2020 respectively. (Refer Note No. 12 for Trade Receivables outstanding).

36.8 Liquidity Risk Management

Ultimate responsibility for liquidity risk management rests with the Board of Directors, which has established an appropriate liquidity risk management framework for the management of the Company's short-term, medium-term and long-term funding and liquidity management requirements. The Company manages its funds mainly from internal accruals. The liquidity risk is managed by maintaining adequate reserves and banking facilities, by continuously monitoring forecast and actual cash flows and by matching the maturity profiles of financial assets and liabilities.

Liquidity and interest risk tables

The following tables detail the Company's remaining contractual maturity for its non derivative financial liabilities with agreed repayment periods. The tables have been drawn up based on the undiscounted cash flows of financial liabilities based on the earliest date on which the Company can be required to pay.

Particulars	Weighted averagae effective interest rate (%)		Carrying Value	Upto 1 year	1-5 years	5+ years	Total
	•	М	arch 31, 2021				
Variable Interest rate	3.76%	US \$ in Million	-	8.67	51.67	8.00	68.33
Instruments			49,958.50	6,336.20	37,773.50	5,848.80	49,958.50
Trade Payables		Rs. In Lakhs	28,332.05	28,332.05	-	-	28,332.05
Other Financial Liabilities			20,805.83	20,625.67	176.97	3.19	20,805.83
		М	arch 31, 2020				
Variable Interest rate	6.24%	US \$ in Million		8.67	18.33	-	27.00
Instruments				6,506.50	13,761.14	-	20,267.64
Trade Payables		Rs. In Lakhs	32,134.12	32,134.12	-	-	32,134.12
Other Financial Liabilities			8,329.48	8,162.44	163.85	3.19	8,329.48

Gujarat Alkalies and Chemicals Limited Gaci



NOTES TO THE CONSOLIDATED FINANCIAL STATEMENTS

36 FINANCIAL INSTRUMENTS (Contd.)

36.8 Liquidity Risk Management (Contd.)

Financing facilities

[Rs. in Lakhs]

Particulars	Year ended 31.03.2021	Year ended 31.03.2020
Secured Bank Loan facilities - amount used - amount unused	25.21 12,974.79	213.49 12,786.51
Cash and cash equivalents Other Bank Balances	35,520.94 176.97	4,239.01 163.85

36.9 Fair Value Measurements

This note provides information about how the Company determines fair values of various financial assets and financial liabilities.

36.9.1 Fair value of the Company's financial assets and financial liabilities that are measured at fair value on a recurring basis

Some of the Company's financial assets and financial liabilities are measured at fair value at the end of each reporting period. The following table gives information about how the fair values of financial assets and financial liabilities are determined (in particular, the valuation technique(s) and inputs used).

Financial assets /	Fair valu	Fair	Valuation		
financial liabilities	31.03.2021	31.03.2020	Value hierar- chy	technique(s) and key input(s)	
1) Investments in equity instruments (quoted) (see note 6)	Listed equity securities in various companies engaged in fertilizer, gas and power industry domiciled in Indiaaggregate fair value of Rs.1,40,836.13	Listed equity securities in various companies engaged in fertilizer, gas and power industry domiciled in Indiaaggregate fair value of Rs.63,535.17	Level 1	Quoted bid prices in an active market	

NOTES TO THE CONSOLIDATED FINANCIAL STATEMENTS

36 FINANCIAL INSTRUMENTS (Contd.)

36.9 Fair Value Measurements (Contd.)

Financial assets /	Fair val	ue as at	Fair Value	Valuation technique(s) and	Significant	Relation of unobservable inputs
financial liabilities	31.03.2021	31.03.2020	hierarchy	key input(s)	unobservable input(s)	to fair value
Investments in equity instruments at FVTOCI (unquoted) (see note 6)	a.1) Investment in equity securities of a company belonging to the manufacturing sector domiciled in India- Rs.6,482.03	a.1) Investment in equity securities of a company belonging to the manufacturing sector domiciled in India- Rs.10631.86	Level 3	Market Approach- Comparable Companies- In this approach, the value of shares / business of a company is determined based on market multiples of publicly traded comparable companies. (Refer note 36.9.1.1 below).	Annual Report for the previous year, shareholding pattern as on the valuation date, publicly available information and information available from secondary sources, discussion with Company personnel	The fair valuation estimates are based on historical annual accounts annual reports and based on information collected from public domain. Information pertaining to future expected performance of investee company including projections about their profitability, balance sheet status and cash flow expectations are not available.
	a. 2) Investment in company engaged in the business of gas marketing - aggregate fair value of Rs.2,126.31	a. 2) Investment in company engaged in the business of gas marketing - aggregate fair value of Rs.1,854.87	Level 3	(Refer note below)	Discount factor,Sales Volume and Trading Margin	No Sensitivity analysis has beer carried out as at 31.03.2020 on account of non-availability of data.
	investee and the exmultiple approach. I weighted average of the reserve multiple investments in subsprice method, DCF of investee's investre at the valuation date is derived by calculation of the control of the contr	coloration and production and production DCF technique cost of capital and the method past transacidiaries / Other investmethod, CCM method, nent. Under the mark of Under CCM Method the method in the net assets visiting the net assets v	ction assets e, the project e sum of the ction multiple tments. Each d and book va et price meth d, peer multip alue of the in	are valued using price of re- ed free cash flows from gas present value of such free s of oil and gas companies i n of these subsidiary and Oth alue (NAV) method and applie od, the valuation is derived fr e for one or more comparable vestee as at the valuation da	cent investment / transa marketing business of the cash flows would repres s used to arrive at the vi- ner investments have be- ed the investee's stake p om the quoted market pr e Companies is used. Ur tet.	the gas marketing business of the ction (PORI) method and reserved to the Company are discounted at the sent the value of business. Undealuation. The investee has variouen separately valued using markercentage to arrive at the fair valuice of the share of the Company ander the NAV method, the valuation
	b) Investment in equity securities of various companies belonging to the conveyance of the trated waste water and Venture Capital Fund sector domiciled in India- Rs.784.02	b) Investment in equity securities of various companies belonging to the conveyance of the trated waste water and Venture Capital Fund sector domiciled in India- Rs.746.24	Level 3	Cost Approach- Net asset value- In this approach, total value is based on the sum of net asset value as recorded on the balance sheet. A net asset methodology is most applicable for businesses where the value lies in the underlying assets and not the ongoing operations of the business. (Refer notes 36.9.1.1 and 36.9.1.2).	Shareholding pattern as on the valuation date, publicly available information and information available from secondary sources, discussion with Company personnel	The fair valuation estimates are based on historical annual accounts / annual reports and based on information collected from public domain. Information pertaining to future expected performance of investee companies including projections about their profitability, balance sheet status and cash flow expectations are not available.
	c) Investment in equity securities of a company belonging to the shipping and storage sector domiciled in India- Rs.12,885.76	c) Investment in equity securities of a company belonging to the shipping and storage sector domiciled in India- Rs.11,645.69	Level 3	Market Approach- Comparable Companies- In this approach, the value of shares / business of a company is determined based on market multiples of publicly traded comparable companies. (Refer note 36.9.1.1).	Annual Report for the previous year, shareholding pattern as on the valuation date, publicly available information and information available from secondary sources, discussion with Company personnel	The fair valuation estimates are based on historical annual accounts/annual reports and based on information collected from public domain. Information pertaining to future expected performance of investee companies including projections about their profitability, balance sheet statuand cash flow expectations are not available.
3) Investments in Securities instruments at FVTPL (unquoted) (see note 6)	a) Investment in Government Bond Securities - Rs.1556.67 b) Investment in Private Bond Securities - Rs.3,450.80	-	Level 3	Market Approach	Valued using input based on information about market participants assumptions and other data that are available	The fair valuation estimates are based on historical information and based on information collected from public domain.
	c) Investment in Mutual Fund Securities - Rs.12.32	-				

Gujarat Alkalies and Chemicals Limited Gac



NOTES TO THE CONSOLIDATED FINANCIAL STATEMENTS

36 FINANCIAL INSTRUMENTS (Contd.)

36.9 Fair Value Measurements (Contd.)

- 36.9.1.1 The Company has invested in the equity instruments of various companies. However, the percentage of shareholding of the Company in such investee companies is very low and hence, it has not been provided with future projections including projected profit and loss account by those investee companies. Hence, the independent valuer appointed by the Company has estimated fair value based on available historical Annual Reports of such companies and other information as available in the public domain and is being relied upon. Since the future projections are not available, discounted cashflow approach for fair value determination has not been followed.
- **36.9.1.2** In case of some companies, there are no comparable companies valuations available. In light of no information available for future projections, capacity utilisation, commencement of operations, etc., the valuation is based on cost approach.

36.9.2 Fair value of the Company's financial assets and financial liabilities that are not measured at fair value (but fair value disclosures are required)

Except as detailed in the following table, the Company considers that the carrying amounts of financial assets and financial liabilities recognised in the financial statements approximate their fair values.

Fair Value Hierarchy as at 31.03.2021

[Rs. in Lakhs]

Particulars	Level 1	Level 2	Level 3	Total
Financial Liabilities				
Long Term Borrowings	-	-	43,655.16	43,655.16

Fair Value Hierarchy as at 31.03.2020

[Rs. in Lakhs]

Particulars	Level 1	Level 2	Level 3	Total
Financial Liabilities				
Long Term Borrowings	-	-	13,003.62	13,003.62

36.9.3 Reconciliation of Level 3 fair value measurements

Particulars	Investment in unquoted Securities irrevocably designated as FVTPL	Investment in unquoted shares irrevocably designated as FVTOCI
For the year ended March 31, 2021		
Opening Balance	-	24,878.66
Purchases	5,047.20	30.00
Total gains/(losses) in other comprehensive income	-	(2,630.54)
Total gains/(losses) in Profit & Loss Account	(27.41)	-
Closing balance	5,019.79	22,278.12
For the year ended March 31, 2020		
Opening Balance	-	26,746.15
Purchases	-	-
Total gains/(losses) in other comprehensive income	-	(1,867.49)
Closing balance	-	24,878.66

NOTES TO THE CONSOLIDATED FINANCIAL STATEMENTS

37 RELATED PARTY TRANSACTIONS

The Company is controlled by Government of Gujarat and Gujarat Industial Investment Corporation Limited and hence the Company is a Government related entity as per Ind AS 24 'Related Party Disclosures'.

Name of the Party	Nature of Relationship	Nature of Transaction	Volume of Transaction in 2020-21	Amount Outstanding as on 31.03.2021	Volume of Transaction in 2019-20	Amount Outstanding as on 31.03.2020
GACL-NALCO Alkalies & Chemicals Pvt. Ltd.	Joint Venture	Expenses incurred on behalf of Joint Venture		-	11.31	
onemicale i vi. Eta.		Rent Receipt	32.52	-	49.02	
		Assets Purchase	-	-	2.90	
		Sale of Goods	0.80	-	-	
		Security Deposit Received	-	2.69	-	2.69
		GST Recovery	1,310.33	1,310.33		
		SAP Expenses	20.41	20.41		
		Investment in Equity Shares	5,400.00	41,106.22	12,070.36	38,817.57
Delhi Jal Board	Government related Entity	Sale of Goods	523.10		727.98	319.19
Gujarat Water Supply & Sewage Board	Government related Entity	Sale of Goods	133.25	73.18	125.51	87.28
Gujarat State Petroleum Corporation Ltd.	Government related Entity	Investment in Equity Shares	-	1,349.99	-	1,349.99
Gujarat State Financial Services Limited	Government related Entity	Deposits - Placed	2,02,050.00	40,500.00	70,000.00	61,000.00
Limited		Deposits - Withdraw	2,22,550.00	-	61,500.00	
		Interest Received	5,175.45	-	5,209.12	
Gujarat State Investment Ltd.	Government related Entity	Share Capital	-	1,532.93	-	1,532.93
Gujarat Industrial Investment Corporation Ltd.	Government related Entity	Share Capital		711.90	-	711.90
Gujarat Mineral Development Corporation Ltd.	Government related Entity	Share Capital	-	414.54	-	414.54
Gujarat State Fertilizers &	Government related Entity	Investment in Equity Shares	-	1,500.00	-	1,500.00
Chemicals Ltd.		Purchase of Goods	262.88		816.39	79.94
		Sale of Goods	1,524.68		1,740.12	204.16
		Dividend Received	90.00		165.00	-
Gujarat Narmada Valley Fertilizers	Government related Entity	Purchase of Goods	1,274.34	182.13	90.28	6.91
& Chemicals Limited		Sale of Goods	879.15	211.15	984.34	163.67
Gujarat Industries Power	Government related Entity	Investment in Equity Shares	-	8,139.82	-	8,139.82
Company Limited		Sale of Goods	24.65	0.36	42.58	8.29
		Dividend Received	669.58	-	669.58	-
Gujarat Gas Limited	Government related Entity	Investment in Equity Shares		2,000.00		2,000.00
	*	Dividend Received	266.45	740.50	213.16	740.50
Gujarat Guardian Limited	Associates	Investment in Equity Shares	400.00	742.50		742.50
	01 1 11 41 000/	Dividend Received	438.08		386.10	4 004 57
Lok Prakashan Ltd.	Shareholder more than 20%	Share Capital	- 005.00	1,621.57	000.00	1,621.57
GACL Education Society	Government related Entity	Contribution towards CSR Activities	895.98	-	822.09	-
		Rent Receipt	6.21	0.15	6.62	
		Security Deposit Received	0.21	4.06	- 0.02	4.06
		Expenses incurred on behalf of		-	2.83	
		Education Society				
Vadodara Jal Sanchay Pvt. Ltd.	Associates	Investment in Equity Shares	30.00	30.00	-	
Shri P K Gera, IAS, Managing Director	Key Management Personnel	Remuneration	20.70	-	78.49*	-
Dr. H. B Patel – Executive Director (Finance) & Chief Financial Officer (upto 31.05.2019)	Key Management Personnel	Remuneration	-	-	7.57	-
Shri S S Bhatt, Company Secretary and CGM Legal & CC)	Key Management Personnel	Remuneration	36.86	- 4.00	33.68	-
Vinavak Kudtarkar – General	Key Management Personnel	Loans Remuneration	30.30	1.38	22.30	3.94
Manager (Finance) & Chief Financial Officer (From	rto) management orconnor	Loans	-	7.69	10.90	9.59
01.06.2019) Dr. J N Singh, IAS - Chairman (upto 06.12.2019)	Key Management Personnel	Sitting Fees	-	-	0.50	-
Shri Anil Mukim, IAS - Chairman	Key Management Personnel	Sitting Fees	1.00	-	0.30	-
(From 11.12.2019) Shri M K Das, IAS - Director	Key Management Personnel	Citting F	0.38		0.20	
Shri Arvind Agarwal, IAS - Director	Key Management Personnel	Sitting Fees Sitting Fees	- 0.36	-	0.60	-
(upto 09.12.2019) Shri J N Godbole - Director (upto 30.05.2019)	Key Management Personnel	Sitting Fees		-	0.70	-
Smt. Vasuben Trivedi - Director (From 03.08.2018)	Key Management Personnel	Sitting Fees	2.80	-	2.40	-
Shri Rajiv Lochan Jain - Director	Key Management Personnel	Sitting Fees	3.10		2.80	
Shri S B Dangayach - Director (From 09.08.2019)	Key Management Personnel	Sitting Fees	2.90	-	1.20	-
Shri Rohitbhai J Patel - Director (Upto 10.11.2020)	Key Management Personnel	Sitting Fees	0.90		0.50	
Shri Tapan Ray - Director, IAS (Retd.) (From 30.12, 2020)	Key Management Personnel	Sitting Fees	0.18		-	-
Shri Pankaj Joshi, IAS - Director	Key Management Personnel	Sitting Fees	1.30	-	0.20	

 $^{^{\}star}$ Rs. 25.20 lakhs paid on behalf of Government of Guajrat.

Gujarat Alkalies and Chemicals Limited Gacu



NOTES TO THE CONSOLIDATED FINANCIAL STATEMENTS

38 THE BREAK-UP OF PAYMENT TO AUDITORS (NET OF TAXES) IS AS UNDER:

[Rs. in Lakhs]

Particulars	2020-21	2019-20
Audit Fees - Standalone & Consolidated	10.50	10.50
Quarterly/Half Yearly Review *	3.00	4.00
Out of Pocket Expenses*	-	0.70
Total	13.50	15.20

^{*[}Includes Rs.2.00 lacs towards Limited Review Fees and Rs.0.70 lacs towards out of pocket expenses paid to previous Auditors]

39 INCOME AND EXPENDITURE IN FOREIGN CURRENCY

[Rs. in Lakhs]

Sr. No.	Particulars	2020-21	2019-20
(a)	Earnings in Foreign Exchange - Export of Goods on F.O.B. basis (includes Deemed Export sales)	33,996.65	33,479.36
b)	Expenditure in Foreign Currency (on accrual basis) on account of :		
	(i) Interest	453.08	959.38
	(ii) Foreign Tour Expenses	-	16.01
	(iii) Bank charges and Commission	183.71	-
	(iv) Subscription	-	15.18
	(v) Commission on Export Sales	12.82	25.80
	(vi) AMC & Other Charges (For ISO Tank)	57.88	58.41
	(vii) Other Expenses	1,908.02	2,334.96

40 VALUE OF IMPORTS ON CIF BASIS

[Rs. in Lakhs]

Particulars	2020-21	2019-20
Raw Materials	14,324.98	19,363.99
Purchase of Traded Goods - Phosphoric Acid	302.00	-
Stores and Spare Parts	528.94	802.14
Capital Goods	11,452.91	15,960.40

41 FOREIGN CURRENCY EXPOSURES

The Company has not taken any derivative instrument during the year. The year end unhedged foreign currency exposures are given below:

Amount Receivable on account of export of goods and services and Advance to Suppliers:

Particulars	Currency	As on 31.03.2021		As on 3	1.03.2020
		Rs. in Lakhs	Amount in FC	Rs. in Lakhs	Amount in FC
Receivable for Exports	US\$	732.16	10,01,455	1,458.25	19,27,243
	EURO	184.03	2,14,615	224.34	2,71,036
	GBP	312.99	3,10,656	444.11	4,74,968
Advance to Suppliers	CHF	-	-	-	-
	JPY	34.21	51,75,000	-	-
	GBP	-	-	570.47	6,17,096
	US\$	3,908.63	53,46,231	136.20	1,80,000
	EURO	553.09	6,45,000	13.16	16,985

NOTES TO THE CONSOLIDATED FINANCIAL STATEMENTS

41 FOREIGN CURRENCY EXPOSURES (Contd.)

Amount payable on account of import of goods, services and others:

Particulars	Currency As on 31.03.2021		As on 31.03.2021		.03.2020
		Rs. in Lakhs	Amount in FC	Rs. in Lakhs	Amount in FC
Payables for Imports	JPY	-	-	-	-
	US\$	169.24	2,31,492	1,265.66	17,34,478
	EURO	269.43	3,14,200	10.83	13,317
	GBP	621.74	6,17,096	-	-
Commission payable on exports	US\$	5.30	7,252	19.88	26,279
Other Payables	US\$	-	-	279.92	3,69,940
	GBP	1.93	1,920	2.99	3,200
	EURO	24.52	28,599	21.21	25,631

Amount payable on account of ECB Borrowings:

Particulars	Currency	As on 31.03.2021		cy As on 31.03.2021 As o		As on 31	.03.2020
		Rs. in Lakhs	Amount in FC	Rs. in Lakhs	Amount in FC		
ECB and Accrued interest	US\$	50,020.36	6,84,17,947	20,542.72	2,71,49,562		

42 CONTINGENT LIABILITIES AND COMMITMENTS

(to the extent not provided for)

Particulars	Year ended 31.03.2021	Year ended 31.03.2020
(i) Contingent Liabilities		
(a) Claims against the Company not acknowledged as debt	22,472.11	21,836.47
(b) Various pending cases before Labour court and Industrial Tribunal	Not ascertainable	Not ascertainable
(c) Disputed Sales Tax liability [Including Purchase Tax Liability (2000-01 to 2005-06)]	21,085.14	20,481.74
(d) Disputed Excise Duty liability	3,175.50	1,718.67
(e) Disputed Service Tax liability	706.50	706.50
(f) Disputed Income Tax liability (excluding interest):		
 (i) Pending Before Appellate Authorities in respect of which the Company is in appeal 	1,313.88	1,423.37
(ii) Decided in Company's favour by Appellate Authorities and Department is in further appeal	13,086.28	13,416.77
	61,839.41	59,583.52
In respect of above matters, future cash outflows in respect of contingent liabilities are determinable only on receipt of judgements pending at various forums / authorities.		
(g) Guarantees given by the Company's Bankers for various purposes are	13,375.87	12,829.93
Total (i)	75,215.28	72,413.45
(ii) Commitments		
(a) Estimated amount of contracts remaining to be executed on capital account and not provided for	92,622.96	79,572.53
Total (ii)	92,622.96	79,572.53
Total	1,67,838.24	1,51,985.98

Gujarat Alkalies and Chemicals Limited Gacu



NOTES TO THE CONSOLIDATED FINANCIAL STATEMENTS

- The Group's operations fall under single segment namely "Chemicals" hence no separate disclosure of segment reporting is required to be made as required under Ind AS 108 'Operating Segments'.
- The impact on account of applying the amendment in respect of Appendix B to Ind AS 21 The Effects of Changes in Foreign Exchange Rates on the results of operations of the Company for the year ended on March 31, 2021 is Rs.Nil. (Previous Year Rs.0.66 Lakhs).
- 45 ADDITIONAL INFOMRATION REQUIRED BY SCHEULE III

Name of the Entity in the Group	Net Assets (Total Assets minus Total Liabilities)		Share in (Lo	Profit or ss)	Share i Compre Inco	hensive	Share in Total Comprehensive Income	
	As % of Consoli- dated Net Assets	Amount	As % of Consoli- dated net Profit / (Loss)	Amount	As % of Consoli- dated OCI	Amount	As % of Consoli- dated TCI	Amount
Parent								
Gujarat Alkalies And Chemicals Limited								
31st March 2021	92.35%	4,96,358.85	100.67%	16,685.08	100.00%	67,198.32	100.13%	83,883.40
31st March 2020	92.21%	4,23,750.41	100.23%	33,284.39	100.00%	3,878.75	100.20%	37,163.14
Joint Venture (Accounted as per Equity Method)								
GACL-NALCO Alkalies & Chemicals Pvt. Ltd.								
31st March 2021	7.65%	41,106.23	-0.67%	(111.35)	0.00%	-	-0.13%	(111.35)
31st March 2020	7.79%	35,817.57	-0.23%	(74.93)	0.00%	-	-0.20%	(74.93)
Total								
31st March 2021	100.00%	5,37,465.08	100.00%	16,573.73	100.00%	67,198.32	100.00%	83,772.05
31st March 2020	100.00%	4,59,567.98	100.00%	33,209.46	100.00%	3,878.75	100.00%	37,088.21

46 Previous Year's figures have been regrouped / reclassified wherever necessary to correspond with current year's classification / disclosure.

47 Approval of Financial Statements

The financial statements are approved for issue by the Board of Directors on 18th May, 2021.

As per our attached Report of even date.

For K. C. Mehta & Co. Chartered Accountants Firm Reg. No. : 106237W

Vishal P. Doshi

Partner

Membership No. 101533

Milind Torawane, IAS
Managing Director
DIN No.: 03632394

Vinayak Kudtarkar

General Manager (Finance) &
Chief Financial Officer


For and on behalf of the Board

Anil Mukim, IAS Chairman DIN No.: 02842064

S. S. Bhatt

Company Secretary & Chief General Manager (Legal & CC)

Place: Gandhinagar Date: 18th May, 2021



FORM AOC - 1

(Pursuant to first proviso to sub-section(3) of Section 129 read with rule 5 of Companies (Accounts) Rules, 2014) Statement containing salient features of the financial statement of subsidairies/associate companies/joint ventures

Part "A": Subsidiaries

Sr. No.	Name of the Subsidiary	Reporting period for the subsidiary concerned, if different from the holding company's reporting period	Reporting currency and Exchange rate as on the last date of the relevant Financial Year in the case of foreign subsidiaries	1	Reserves & surplus		Total Liabilities	Invest- ments	Turnover	Profit before taxation	Provision for taxation	Profit after taxation	% of shareholding
	Not Applicable												

Part "B": Associates and Joint Ventures

Statement pursuant to Section 129 (3) of the Companies Act, 2013 related to Associate Companies and Joint Ventures

[Rs. in Lakhs]

Sr.	Name of	1. Latest	2. Shares of Associate/Joint Ventures			3.	4. Reason 5. Networth		6. Profit / Loss for the year	
No.	Associates/	audited	held by the Company on the year end			Description	why the	attributable		
	Joint Ventures	Balance Sheet	No.			of how there	associate/	to	i. Considered	ii. Not
		Date		investment in	Holding %	is significant	joint venture			Considered in
				Associates/		influence	is not		Consolidation	Consolidation
				Joint Venture			consolidated	audited		
								Balance		
								Sheet		
1	GACL-NALCO Alkalies & Chemicals Pvt. Ltd.	31.03.2021	414,000,000	41,400.00	60	N.A.	N.A.	41,106.23	(111.35)	-

Sd/-Milind Torawane, IAS

Managing Director DIN No.: 03632394

Sd/-

Vinayak Kudtarkar

General Manager (Finance) & Chief Financial Officer

Sd/-Anil Mukim, IAS

Chairman DIN No. : 02842064

Sd/-

S. S. Bhatt

Company Secretary & Chief General Manager (Legal & CC)

Place: Gandhinagar

Date: 18th May, 2021



e are GACL, one of the leading chlor-alkali corporations in the country. We have successfully developed an indigenous technology to manufacture Hydrazine Hydrate in collaboration with the Indian Institute of Chemical Technology (IICT), Hyderabad. The use of Hydrogen Peroxide as the raw material makes our process truly distinct. We have set up 10,000 TPA of Hydrazine Hydrate plant at Dahej, which will be operational soon. This Hydrazine Hydrate will be proving an important import substitute helping our industries save revenue and time.

Application

- Used as a reducing agent as well as in agricultural chemicals.
- Used as an oxygen scavenger in the treatment of boiler water.
- Used as a source for drugs in the pharmaceutical industries.
- Helps manufacture other hydrazine derivatives.
- Works as raw material for plastic foaming agents.

Products

Caustic soda lye
Hydrochloric acid
Liquid chlorine
Caustic soda flakes
Caustic soda prills
Compressed hydrogen gas
Anhydrous sodium sulphate

Methyl chloride Methylene chloride Chloroform Carbon tetrachloride Hydrogen peroxide

Phosphoric acid

Sodium hypochlorite

Caustic potash lye
Caustic potash flakes
Potassium carbonate
Anhydrous aluminium chloride
Poly aluminium chloride
Stable bleaching powder
Chlorinated paraffin

Benzyl chloride Benzyl alcohol Benzaldehyde Scalewin Biowin Bleachwin Sodium chlorate



Gujarat Alkalies and Chemicals Limited

An ISO Certified Company

(Promoted by Govt. of Gujarat)

Regd. Office: P.O. RANOLI – 391 350, Dist. Vadodara (Gujarat) INDIA. Email: headmarketing@gacl.co.in www.gacl.com



Virgin & Non-Toxic Poly Aluminium Chloride -The Effective & Efficient Coagulant over Alum

Water is one of the most vital elements required for the sustenance of living beings. The human body consists around 70% water. Toxic materials or poor-quality water treatment chemicals can cause a major catastrophe. But that can be avoided.

GACL Poly Aluminium Chloride (PAC) – is a prime product which is used for potable water treatment. It is available in Virgin & Non-Toxic Liquid and Powder form and possesses TOC (Total Organic Carbon) < 80 ppm and < 240 ppm respectively. Our PAC has emerged as one of the most preferred choices for the diverse industry in need of water treatment. So if you are looking for a world-class PAC, look no further than GACL. We are a trusted supplier of many Municipal Corporations and Water Supply Boards.



Gujarat Alkalies and Chemicals Limited

An ISO Certified Company

(Promoted by Govt. of Gujarat)

Regd. Office: P.O. RANOLI - 391 350, Dist. Vadodara (Gujarat) INDIA. Email: headmarketing@gacl.co.in



All-round advancement through cleaner and environment friendly technologies

Technology has always been a vital aspect of GACL's growth. GACL has established itself as one of the most reliable corporations in the Chlor-alkali segment because of its focus on cutting-edge and cleaner technologies. The organization is one of the first to embrace various ecofriendly technologies. Be it replacing Mercury Cell Technology with Membrane Cell Technology in 1989 or switching to Natural Gas based Turbine from Naphtha fuel in the 90MW Combined cycle power plant at Dahej, or embracing alternate sources of energy, GACL has always acted and grown responsibly, environment friendly.



All-round progress while ensuring safety



Safety is one of the most important and always the first aspects for GACL. GACL manufactures some of the most hazardous chemicals and has been able to set new records of accident-free workings year on year, because of its strong safety culture. To create more awareness among staff and society, regular mock drills are performed periodically.

The year that went by adding a new dimension to safety. With COVID-19 on rampant, GACL established strong measures to ensure the safety of everyone. With strong safety measures, the organization achieved uninterrupted production despite the pandemic. It was a commendable achievement. Beyond it, to ensure the safety of each and every employee, the Vaccination Camps have been organized in collaboration with Health Department, GOG.



All-round prosperity through continuous innovations

R&D helps GACL unlock new paths of progress. Over the years, with methodical R&D, GACL has patented many innovative processes. The recent patent for the manufacturing of high purity Vanillin strengthens its credential. The production of import substitute Products like Sodium Chlorate, Hydrazine Hydrate etc. are the result of R & D efforts made by the Company.

GACL'S R&D initiatives also focus on the development of new product and process development, environmentfriendly technology, process improvement, product quality, customer satisfaction, cost-cutting and value addition.



Inclusive growth for society

CSR is a considerate and practical way to strengthen society from the roots. When businesses are aware of their social and environmental impact on the planet, they would benefit society by giving back and act as a helping hand to several marginalized sections of society.

With the aim to Work towards the holistic and sustainable development of the Local Community, GACL in 2010 established the GACL Education Society (GES) that undertakes need-based projects with people's participation to improve the quality of their lives and strengthen the local community. Through its various initiatives, GACL has been conducting activities related to Promotion of Education, Care for Special Children, Healthcare, Sanitation & Hygiene, Livelihood, Women Empowerment, Skill development, Art, Culture & Heritage and Environment.



Glimpses of CSR initiatives of GACL Education Society (GES) – a CSR arm of Gujarat Alkalies and Chemicals Limited













Images from top to bottom:

1) Women Empowerment program under the HARSH project at Dahej
2) Vocational training activities at HMDC, Vadodara 3) Mandwa Wadi
project at Dahod 4) Grocery kit distribution during COVID-19 pandemic
through SDM office, Bharuch 5) Flag off ceremony of Seven Food
Distribution vehicles at Akshaya patra Foundation, Vadodara

6) Development of picture gallery at Central Library, Vadodara

Glimpses of GACL Ongoing Projects





Gujarat Alkalies and Chemicals Limited

An ISO Certified Company

(Promoted by Govt. of Gujarat)

REGD. OFFICE: P.O. RANOLI – 391 350, DIST.: VADODARA, GUJARAT, INDIA. **Tel.:** 0265-6111000 **Fax**: 0265-2232130, 6111012 | **E-mail:** cosec@gacl.co.in | **Website:** www.gacl.com | **CIN:** L24110GJ1973PLC002247