

August 25, 2021

The Manager (CRD)	The Manager – Listing Department
The BSE Limited	National Stock Exchange of India Ltd
Phiroze Jeejeebhoy Towers,	Exchange Plaza, Plot no. C/1, G Block,
Dalal Street, Fort,	Bandra-Kurla Complex, Bandra (East)
Mumbai- 400 001	Mumbai - 400 051
Scrip Code: 530117	Symbol: PRIVISCL

Dear Sir,

#### Sub: Presentation on our Company - Intimation

Pursuant to Regulation 30 of SEBI (Listing Obligations and Disclosure Requirements) Regulations, 2015 and other applicable regulations we are enclosing herewith a PDF file containing a presentation on our Company. Please note that we have not arranged any Investors meet and the said presentation will also be available on Company's website at <u>www.privi.com</u>.

Kindly take the above on record.

Thanking you,

**Ramesh Kathuria** 

Membership No. A11214

Yours Sincerely, For Privi Speciality Chemical Limited (Formerly Known as Fairchem Speciality Limited)

**Company Secretary & Compliance Officer** 





#### PRIVI SPECIALITY CHEMICALS LIMITED

(Formerly known as Fairchem Speciality Limited)

Knowledge Centre & Regd. Office : Privi House, A-71, TTC, Thane Belapur Road, Near Kopar Khairane Railway Station, Navi Mumbai - 400 710. India | Tel. : +91 22 68713200 / 33043500 / 33043600 / 27783040 / 27783041 / 27783045 Fax: +91 22 27783049 / 68713232 | Email: enquiry@privi.co.in | Web: www.privi.com | CIN: L15140MH1985PLC286828





# Privi Speciality Chemicals Ltd

Presentation

August 2021



# Content

01	Company Overview
02	Industry Overview
03	Business Overview
04	Infrastructure Overview
05	Financial Overview



# About Privi



Fast growing manufacturer of Aroma Chemicals (specialty chemicals forming key ingredients in formulation of fragrances)





Top Aroma Chemical manufacturer in India



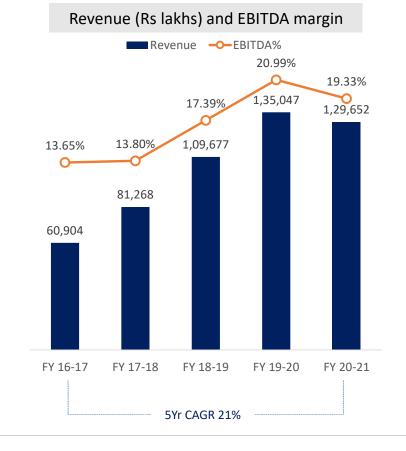
Marquee customer base – supplying to top players of Flavours & Fragrance market across globe



Fully integrated manufacturing facility



Consistently delivering profitable growth to our investors







**Subsidiaries** 

#### PRIVI BIOTECHNOLOGIES PVT LTD

- Fully equipped biotechnology center at Nerul, Navi Mumbai with highly skilled and qualified operational team of 30 odd scientists
- Research areas in biotechnology including fermentation, enzymology, biotransformation, and chromatography.
- Technology collaboration with Institute of Chemical Technology (ICT)
- Jointly working on different biotechnology projects with Department of Biotechnology (DBT), Department of Science & Technology (DST), Indo-German Science & Technology center (IGSTC), Government of India



#### PRIVI ORGANICS USA CORP

- Incorporated in 2013, based out of New Jersey, USA
- To identify and utilize opportunities in Privi's target markets, both in North and South America
- Strong team of around 10 people
- Strengthening its position as a market leader through continuous customer engagement and its formal presence in the US market

Branch Office and warehouse in Amsterdam, Netherland (Europe) to facilitate customers, widening the scope of Privi products across globe

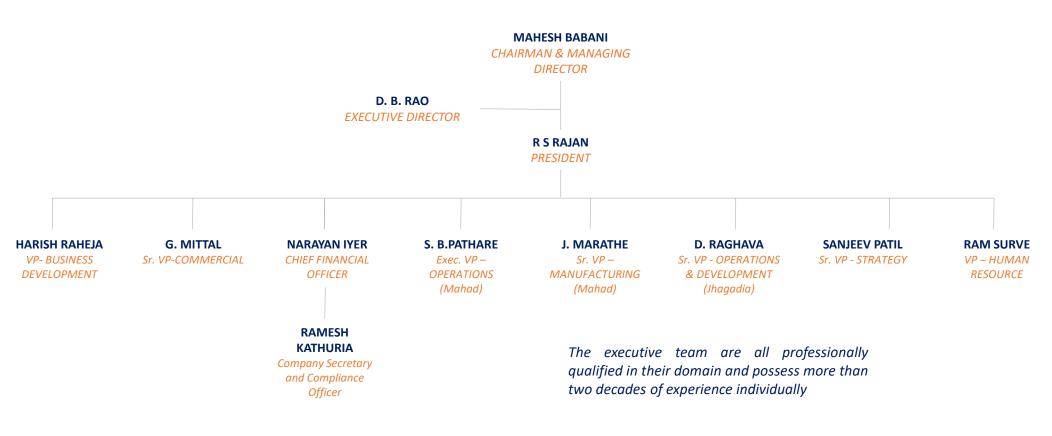
# Board of Directors







### Executive Team





# Key Milestone





# Content

01	Company Overview
02	Industry Overview
03	Business Overview
04	Infrastructure Overview
05	Financial Overview



## Industry Overview

- Privi operates in Aroma chemicals (Fragrance Ingredients) market which is a part Flavour and Fragrance (F&F) Industry
- Global F&F market size is about USD 30.4 Bn
- Fragrance accounts for about USD 16.1 Bn (53%) of the total F&F market
- Within Fragrance, Aroma chemicals market size is about USD 5.5 Bn
- The Aroma chemicals market is expected to grow at an compounded annual growth rate of 5.8% from 2020 to 2027 (value based).
- Rising importance of personal hygiene and grooming is expected to remain one of the key driver of growth
- Rapid urbanisation coupled with increased consumer spending has led to augmented demand with fragrance being a prominent factor

#### USD 30.4 Bn Flavour and Fragrance Market

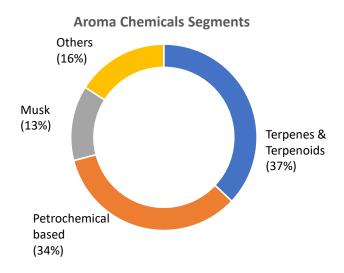
Fragrance (53%)	Flavours (47%)
Fine Fragrance and Functional Fragrance (35%)	
Aroma chemicals (18%)	

Source: Grand View Research and Company's internal estimates



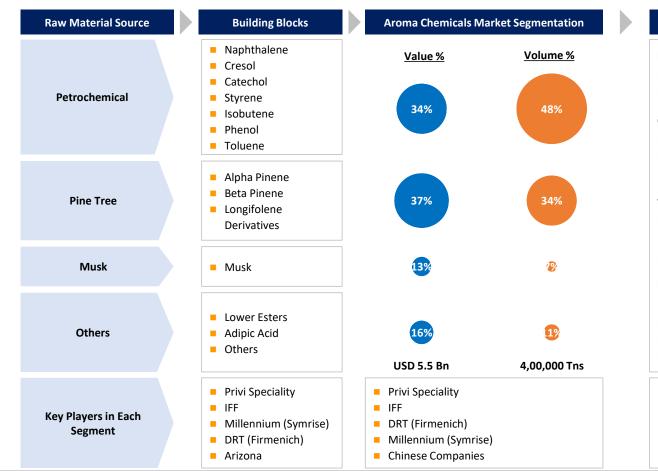
## Industry Overview

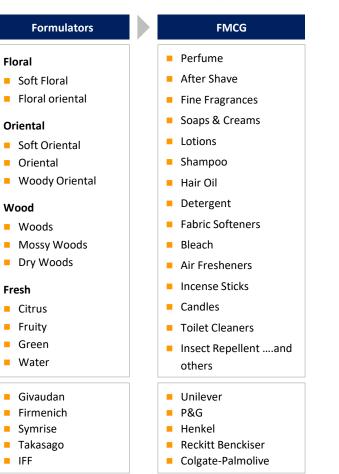
- Terpenes & Terpenoids possess effective medicinal properties, such as antiseptic, anti-carcinogen, and anti-microbial properties
- Musk chemicals find scope in different applications, such as soap, detergents, cosmetics and personal care, food, and household products.
- COVID 19 has caused change in lifestyle necessitating increased hand washing frequencies, better hygiene in general – including more cleaning of floors, more frequent washing of clothes etc.
- The global perfume market size was valued at USD 32 billion in 2018 and is expected to expand at a CAGR of 3.9% from 2019 to 2025
- Increased working-class population in developing economies like China and India is expected to enhance the scope of personal care products including perfumes and deodorants.



Source: Grand View Research and Company's internal estimates

# Aroma Chemicals Value Chain





PRIVI SPECIALITY CHEMICALS LIMITED

Investor Presentation August 2021

11



# Content

01	Company Overview
02	Industry Overview
03	Business Overview
04	Infrastructure Overview
05	Financial Overview

# Product Segment



# PINENE

- Dihydromyrcenol
- Amber Fleur
- Pine Oil
- Terpineol
- Terpinen-4-ol

# PHENOL



- Ortho Tertiary Butyl Cyclo Hexyl Acetate
- Para Tertiary Butyl Cyclo Hexyl Acetate

#### CITRAL



- Cyclocitral
- Citronellal
- Citronellol
- Citronellyl Nitrile
- Timber Touch & Forte

#### SPECIALITY



- Damascones
- Sandal Products
- Ionones
- Nimberol

In Privi's product portfolio, Pinene segment forms the major part of sales. Approximately 70% of the sales comes from Pinene segment

# Sales Geography







# Key Strengths



## Sustainability





We contribute towards the skill development of the people in the surrounding villages so that they can obtain employment to secure their source of income.



We focus on improving the health care facilities in the nearby areas by arranging health check-up camps, distributing free medicines, building gymnasiums, spreading health awareness, as well as providing safe drinking water, etc



Augmenting the education system with focus on digital education – we focus on digital education at Zila Parishad Schools by providing them the requisite software



We provide assistance in the construction and repair of toilets in the surrounding areas & works to create awareness about hygiene

PRIVI SPECIALITY CHEMICALS LIMITED



We believe in remaining one step ahead in the efforts of conserving natural resources, recycle & reuse of materials, and creating waste to wealth.



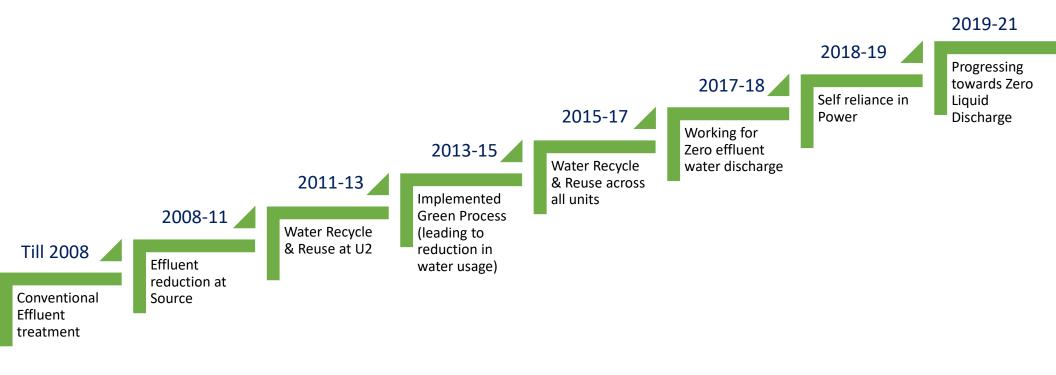
We ensure that all our operations, effluents, discharges are properly treated, controlled, and meeting legal norms. We also work on implementing advanced technologies to reduce the emissions



We have been planting a large number of trees in our vicinity as well as on land taken on lease specifically for creating natural habitat for the growth of flora and fauna and maintenance of ecological balance.

# Sustainability





# **Corporate Social Responsibility**







- Facilitating education of school children from underprivileged families.
- Distribution of stationery, syllabus books, and learning materials.
- Enhancing scholastic performance.
- Setting up toy libraries in Balwadi.
- Enriched education through multimedia and mobile exhibition



- Health check-up camps, blood donation camps and cataract operation camps.
- Aid and assistance in the area of medical research.
- Diet and nutritional counselling for expectant and new mothers.
- Safe drinking water for children and communities.
- Distribution of clothes, blankets and other necessities to shelter from weather extremities



- Plantation of trees.
- Cleaning drives and sanitization practices.
- Solar lights for school and communities.
- Conserving the ecosystem.



# Content

01	Company Overview
02	Industry Overview
03	Business Overview
04	Infrastructure Overview
05	Financial Overview

# Infrastructure

- > OPTIMUM PRODUCTION CAPACITY
- CST PROCESSING CAPACITY
- > TOTAL PLANT AREA
- > TOTAL REACTION CAPACITY
- > TOTAL DISTILLATION CAPACITY
- BLENDING CAPACITY
- ➢ STEAM GENERATION
- CONNECTED POWER
- ➢ GENERATOR BACK-UP
- EFFLUENT TREATMENT PLANT CAPACITY 650 M3/Day

- 37,000 MTPA
- 36,000 MTPA
- 226,500 Sq mt
- 500 KL
- 900 KL/Day
- 500 KL
- 78 Tons/Hour
- 13,400 KVA
- 5 085 KVA

# Unit 1 and 3



Unit 1 - Amber Fleur

Unit 3 - Pine oil and Terpineol



# Unit 2



Unit 2 is the largest unit of Privi. Products like DHMOL, Citral based and speciality products are manufactured at this site. It also houses the Crude sulphated turpentine and Gum turpentine processing facility (Single largest refinery globally).



# Unit 10



Unit 10 is the newly constructed Supply chain excellence centre. Raw materials and Finished goods are stored here.



# **Ongoing Projects**



#### GALAXMUSK



Capacity -4800 TPA

Start - April 2022 Location - Jhagadia, Gujarat

#### CAMPHOR



Capacity – 4800 TPA

Start – April 2022 Location - Mahad, Maharashtra

#### PRIONYL



Capacity – 120 TPA

Start – April 2022 Location - Mahad, Maharashtra

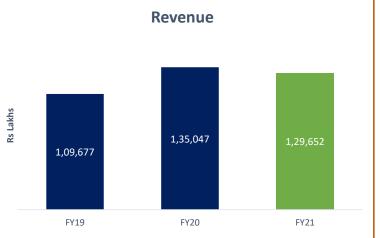


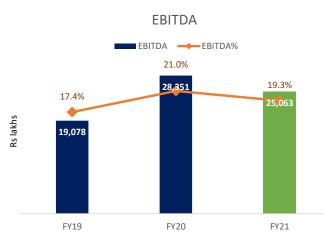
# Content

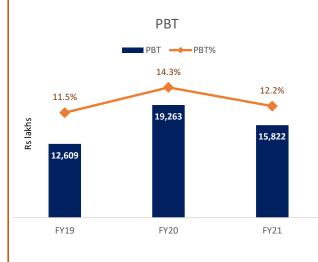
01	Company Overview
02	Industry Overview
03	Business Overview
04	Infrastructure Overview
05	Financial Overview

# Financial Highlight



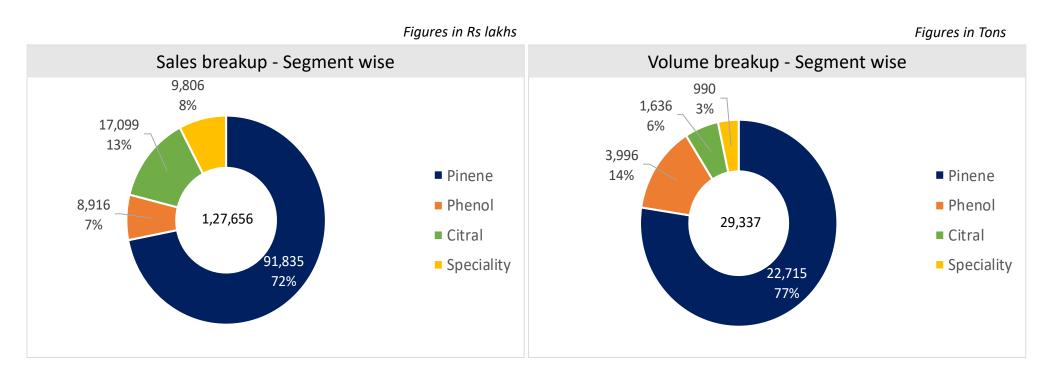




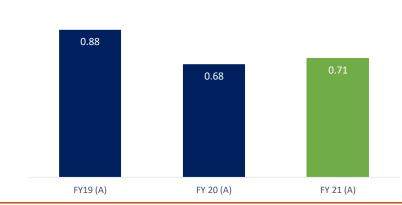




# Financial Highlight

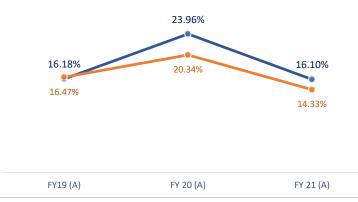


# Financial Highlight

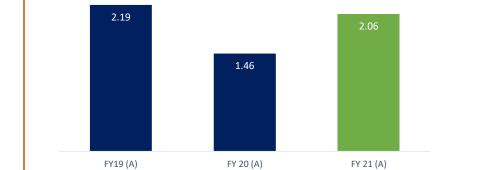


**Net Debt/Equity** 



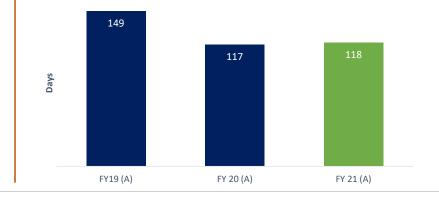














## Income Statement

			5
Description	FY 18-19	FY 19-20	FY 20-21
Revenue	1,09,117	1,32,411	1,27,656
Other income	560	2,636	1,996
Total Income	1,09,677	1,35,047	1,29,652
Cost of goods sold	66,161	80,313	75,109
Employee benefits expense	5,610	6,503	6,987
Finance cost	2,328	3,411	2,141
Depreciation and amortisation expense	4,141	5,677	7,100
Other expenses	19,734	23,879	24,802
Total Expenses	97,973	1,19,784	1,16,139
Profit before exceptional item & tax	11,704	15,263	13,513
Exceptional income	905	4,000	2,309
Profit before tax	12,609	19,263	15,822
Tax expense	4,961	4,660	4,132
Net Profit for the period	7,648	14,603	11,690
Other comprehensive income /(Loss)	5	63	-58
Total comprehensive Income	7,653	14,666	11,633

Figures in Rs lakhs

Investor Presentation August 2021 Т

## **Balance Sheet**



Figures in Rs lakhs

Description	FY 18-19	FY 19-20	FY 20-21	Description	FY 18-19	FY 19-20	FY 20-21
ASSETS				EQUITY AND LIABILITIES			
Non-current assets				EQUITY			
Property, plant and equipment	37,374	55,929	56,021	Equity share capital	1	3,906	3,906
Borrowings	9,378	3,027	17,445	Other equity	47,304	57,299	68,346
Right to use assets	870	3,187	3,052	Total equity	47,305	61,205	72,252
Intangible assets	0	701	713	LIABILITIES			
Intangible assets under development		20	14	Non-current liabilities			
Financial assets				Borrowings	17,254	23,191	33,616
Loans	806	817	993	Provisions	960	1,292	1,468
Other financial assets	326	135	93	Deferred tax liabilities (net)	1,652	1,343	1,326
Income tax assets (net)	1,157	1,160	1,157	Total non-current liabilities	19,865	25,826	36,410
Other non-current assets	742	624	4,518	Current Liabilities			
Total Non-Current Assets	50,651	65,600	84,005	Financial liabilities			
Current assets				i) Borrowings	23,999	25,539	16,433
Inventories	33,023	32,871	34,253	ii) Trade payables	18,385	14,972	16,739
Financial assets	0	105	0	iii) Other financial liabilities	11,162	9,495	10,538
Investments	0	105	0	iv) Lease liabilities		80	156
Trade receivables	29,856	22,890	23,904	Other current liabilities	529	406	431
Cash and cash equivalents	1,624	8,472	1,545	Provisions	94	102	136
Bank balances	671	360	429	Current tax liabilities (net)	2,457	743	925
Other current assets	7,972	8,071	9,885	Total current liabilities	56,626	51,337	45,359
Total current assets	73,145	72,769	70,016	Total Liabilities	76,491	77,164	81,769
TOTAL ASSETS	1,23,797	1,38,369	1,54,021	Total Equity and Liabilities	1,23,797	1,38,369	1,54,021



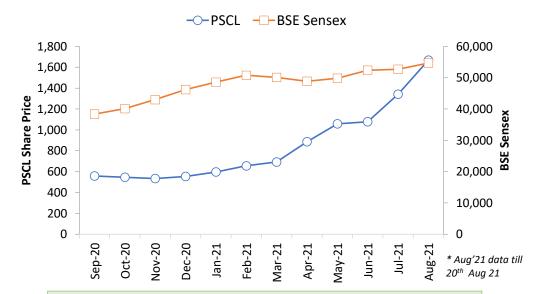
# **Cashflow Statement**

Figures in Rs lakhs

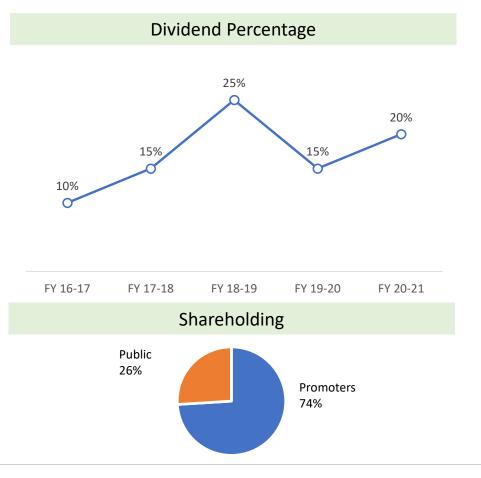
Description	FY 18-19	FY 19-20	FY 20-21
Profit before tax	12,609	19,263	15,822
Depreciation and amortisation	4,141	5,677	7,100
Interest expense	2,328	3,334	2,093
Other non-cash, non-operating items	303	-1,127	1,317
Taxes paid	-2,526	-6,655	-3,968
Cash flow before working capital changes	16,855	20,492	22,364
(Incr) / Decr in inventories	-12,674	152	-1,381
(Incr) / Decr in trade receivables	-9,777	8,061	-1,671
(Incr) / Decr in loans and advances	-3,835	-105	-1,939
(Decr) / Incr in trade payables	6,504	-5,087	1,857
(Decr) / Incr in other liabilities	1,602	-1,907	-2,020
Cash flow from operating activities	-1,324	21,606	17,210
(Purchase) / Sale of fixed assets (net)	-15,149	-18,033	-24,278
Other Investing Activities	3,036	476	126
Cash flow from investing activities	-12,112	-17,557	-24,152
Proceeds/(Repayment) of borrowings	17,039	7,154	3,033
Other financing activities	-3,189	-4,355	-3,017
Cash flow from financing activities	13,850	2,799	15
Net cash inflow / (outflow)	413	6,848	-6,927
Cash and cash equivalents at the beginning of the year	1,210	1,624	8,472
Cash and cash equivalents at the end of the year	1,624	8,472	1,545



## Capital Market



Price Data	INR
Face Value	10
Market Price (20 <sup>th</sup> Aug 21)	1528.80
52 Week H/L	1,950.20 / 505.00
Market Cap (Rs lakhs)	5,97,191
Equity Shares Outstanding (#)	3,90,62,706





#### DISCLAIMER

"This Presentation, except for the historical information, may contain statements, including the words or phrases such as 'expects, anticipates, intends, will, would, undertakes, aims, estimates, contemplates, seeks to, objective, goal, projects, should' and similar expressions or variations of these expressions or negatives of these terms indicating future performance or results, financial or otherwise of Privi Speciality Chemicals Limited, its direct and indirect subsidiaries and its associates. Actual results might differ substantially or materially from those expressed or implied. Important factors that could make a difference to the Company's operations include, among others, economic conditions affecting demand / supply, price conditions in the domestic and overseas markets in which the Company operates, changes in Government policies and regulations, tax laws, and other statutes and incidental factors. You are urged to view all statements contained herein with caution. Privi Speciality Chemicals Limited does not undertake any obligation to update or revise forward look statements, whether as a result of new information, future events or otherwise"