CIN No.: L17120GJ2008PLC054976

GST No.: 24AADCT0381R1ZZ 24AADCT0381R2ZY

TRIDENT TEXOFAB LIMITED

Date: 08.11.2023

BSE Limited P. J. Towers, Dalal Street, Fort, Mumbai – 400001. Stock ID: TTFL Scrip Code: 540726

Dear Sir/Ma'am,

Sub: Earnings Presentation-Q2FY24

Pursuant to Regulation 30 of SEBI (Listing Obligations and Disclosure Requirements) Regulations, 2015, please find enclosed herewith Earnings Presentation for the quarter and half year ended September 30, 2023 (Q2FY24).

Kindly take the note of above on your records.

Thanking You,

Yours faithfully For **Trident Texofab Limited**

CS Rahul Jariwala Company Secretary & Compliance Officer, CFO

Encl: As above

Regd. Office: 2004, 2nd Floor, North Extention, Falsawadi, Ring Road, Surat-395 003. Gujarat (INDIA). Phone: +91-261-2451274, 2451284 Email: info@tridenttexofab.com, account@tridenttexofab.com

Website: www.tridenttexofab.com



November 2023

BSE: TTFL | Bloomberg: TTFLTD:IN

Introduction

Trident Texofab Limited ('Trident' or 'the Company'), is a semi-composite textile manufacturing and trading Company, deals in a plethora of product ranges that include, Home Furnishing, Garments, Suiting, Shirting, Technical **Textiles and Fabrics.**

With the Company adopting its Shifting Gears strategy in FY19, Trident has delved into becoming a semi-composite textile player manufacturing polyester and polyblend fabrics from its erstwhile puretextile trading forte.

Founded in the year 2000 by Mr. Hardik Desai and Mr. Chetan Jariwala, and Incorporated in 2008 as Trident Texofab Private Limited. The company converted to a public company and got listed on BSE SME through an IPO in 2017.









Today, it manufactures various grades of grey fabrics and also undertakes job work for Weaving, Digital Printing & Embroidery.

Corporate Portrait

'Shifting Gears'

Transitioning from trading to profitability-assertive manufacturing operations

~250 Lakh Meters

Annual manufacturing capacity

3rd Phase

Of CAPEX Recently Executed

~60

Team Strength

Wide Portfolio

Of finished and semifinished products across multiple categories

1st Generation

Founder driven operations

Semi-Composite

Manufacturing unit


BSE

Listed since 2017



What is 'Shifting Gears'?

8



In the words of our founder Mr. Hardik Desai

"In the last couple of years, Trident has moved from heavy reliance on trading to manufacturing excellence, from stagnation to relentless dynamism. We believer strategic transformation is critical to survive and thrive in an evolving business environment, therefore at TTFL we are building capabilities for the future.

A recent milestone was achieved in FY22 when our manufacturing revenue surpassed our trading revenue for the first time. As we advance, we aim to build on this trend and realise our vision of becoming a fully integrated textile manufacturing Company."

Expansive Product Portfolio

Manufacturing Vertical

Finished Products

- Embroidered Fabrics
- Digital Printed Fabrics
- Bed Sheets
- Technical Textiles
- Suiting
- Various Polyester and Poly-Blend **Fabrics**



Semi-Finished Products

- Grey Fabrics
- Contract Manufacturing in Digital Printing
- Value-added Products in Embroidery




Trading Vertical

Home Furnishing Products

- Bed Sheets
- Curtains
- Cushion Covers

Clothing Articles

- Scarfs
- Pareos
- Suiting
- Shirting
- Technical Textile Fabrics





Transitioning Business Model

- Commenced in 2018 with the completion of 1st Phase of CAPEX, and expanded operations recently with the completion of 3rd Phase in June 2021.
- Manufacturing is driving incremental growth and improvement in blended profitability margins of TTFL.
- Manufacturing contributed 63.89% of Revenue from Operations in Q2FY24, as compared to 58.1% in Q1FY24.



- Trading was the core business up till FY18, post that the Company has pivoted towards Manufacturing operations. Trading contributed 36.11% of sales in Q2FY24, as compared to 41.9 % in Q1FY24.
- Trading operations will maintain similar run rate, with no further investments towards this vertical.
- Over the years Trading vertical will be phased-out with the growing prominence of Manufacturing operations at TTFL.



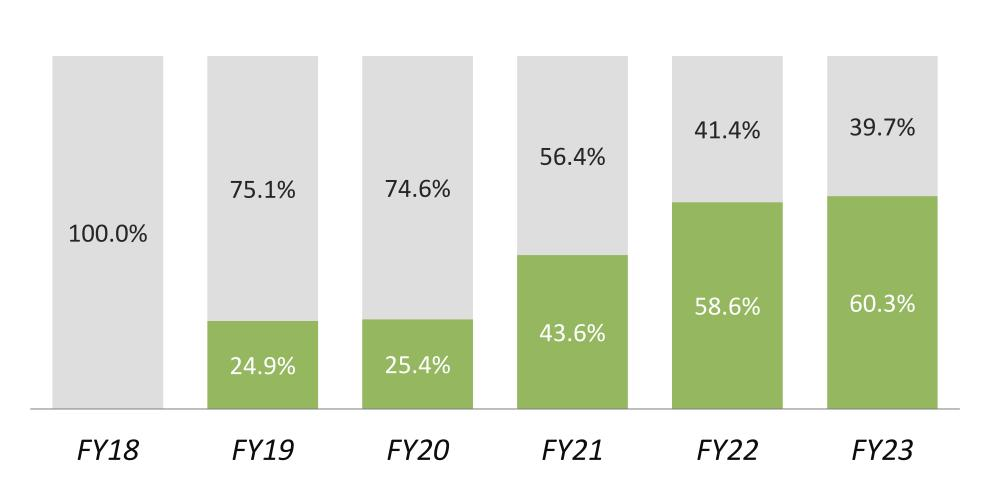
Improving Revenue Profile

Significant shift in sales profile over the last five years, from being a pure trading company to a dominantly-manufacturing company

Changing revenue-mix in favour of manufacturing operations augurs well for profitability, to be further extended by increasing CAPEXs in the manufacturing division.

Revenue Bifurcation

Manufacturing **Trading**





1st Phase of CAPEX

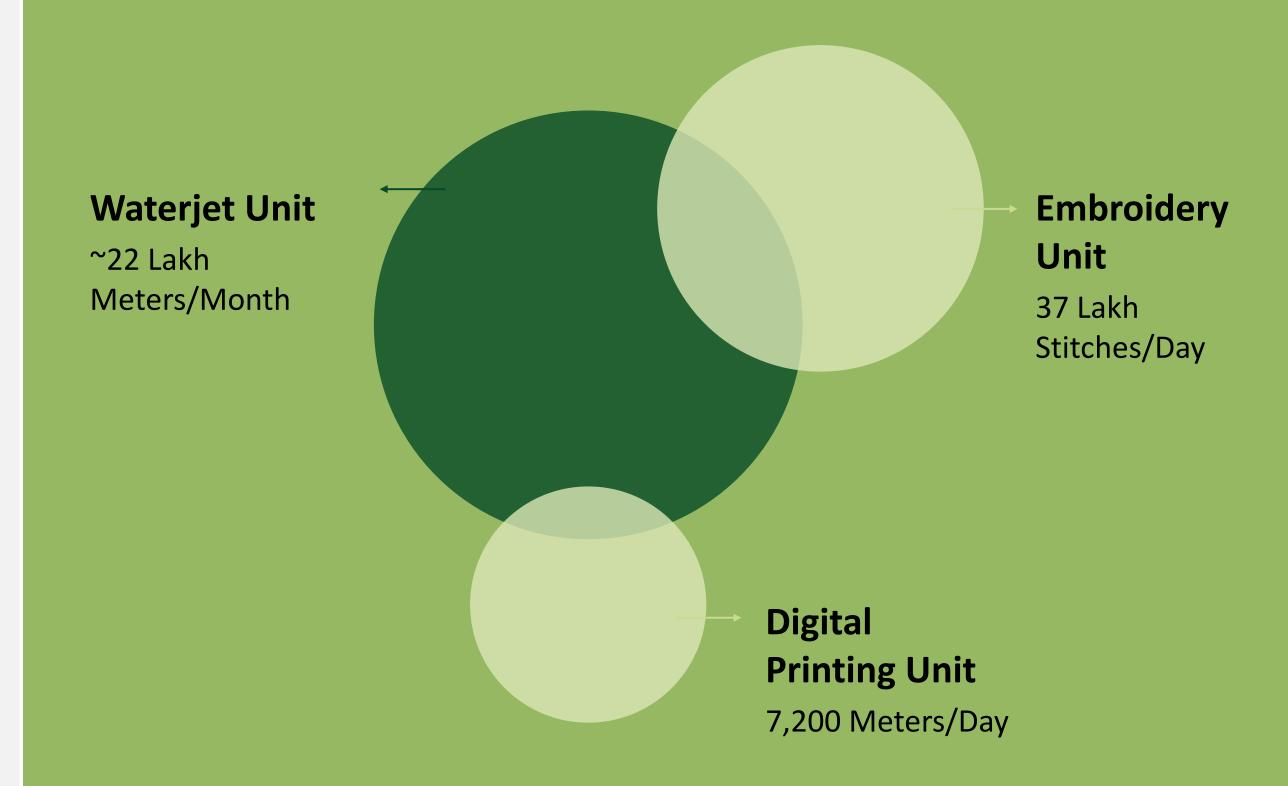
The 1st Phase of CAPEX begun in September 2018

In the 1st phase the company invested in:

- Waterjet Unit
- Value-added Contract Manufacturing Embroidery
 & Digital Printing Unit

In between FY18-23, the company has built an additional Netblock of 1,909 Lakhs totaling to 2,065 Lakhs in FY23

Manufacturing Capacities



Early Results - Confidence to Invest Further

The early results from our 'Shifting Gears' strategy have been very satisfactory.

OPM in FY18 to FY23



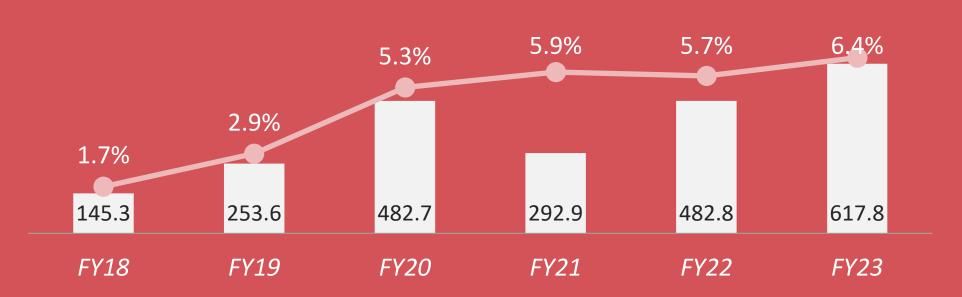
There has been a clear shift in the margin profile of the company, due to growing manufacturing operations, from sub 2% OPM to more than 6% blended OPM in last five years.

The company had completed 2nd Phase of CAPEX by commissioning its Rapier Unit.

The company had executed the 3rd Phase of CAPEX in June 2021, at its Hojiwala Facility in Sachin, leading to a capacity augmentation of Waterjet Unit from 8-9 lakh meters/month to 20-22 lakh meters/month.

EBITDA & EBITDA %





Netblock



Quarterly P&L Highlights

Q2FY24 Profit and Loss Summary

(In ₹ Lakhs)

Particulars	Q2FY24	Q1FY24	Q2FY23	YoY Change (%)
Revenue from Operations	2320.27	2309.99	2416.67	-4%
Total Income	2423.48	2284.90	2430.83	0%
Total Operating Expense	2194.41	2166.60	2201.46	0%
EBITDA (Excluding OI and EI)	125.86	143.39	215.21	-42%
EBITDA Margins %	5.4%	6.2%	8.9%	-348 BPS
Interest Cost	106.75	90.59	84.00	27%
Depreciation and Amortisation	41.10	41.17	42.49	-3%
Profit Before Taxes and Exceptional Items	81.22	-13.46	102.88	-21%
Profit After Taxes	75.32	-12.86	77.72	-3%

Annual P&L Highlights

Annual Profit and Loss Summary

(In ₹ Lakhs)

Particulars	FY23	FY22	FY21	FY20
Revenue from Operations	9,635.63	8,429.30	4,992.65	9,096.41
Total Income	9,825.98	8,503.43	5,177.94	9,138.56
Total Operating Expense	9,017.83	7,946.51	4,699.78	8,613.82
EBITDA (Excluding OI)	617.80	482.79	292.87	482.59
EBITDA (Excluding OI) %	6.4%	5.7%	5.9%	5.3%
Interest Cost	371.14	282.99	285.38	271.06
Depreciation and Amortisation	164.41	146.59	102.35	100.75
Profit Before Taxes	272.60	127.34	90.43	152.93
Profit After Taxes	221.84	98.27	35.32	90.03

Balance Sheet Highlights

Annual Balance Sheet Summary

(In ₹ Lakhs)

Particulars	FY23	FY22	FY21	FY20
Shareholder's Fund	1,517.78	1,295.95	1,197.67	1,099.54
Non Current Liabilities	2,489.49	2,777.99	2,556.36	926.19
Current Liabilities	3,723.45	3,024.88	3,023.32	2,882.75
Total	7,730.72	7,098.81	6,777.36	4,908.47
Non Current Assets	3,061.97	3,096.20	2,777.76	1,133.57
Current Assets	4,668.76	4,002.61	3,999.6	3,774.91
Total	7,730.72	7,098.81	6,777.36	4,908.47



Management Commentary


Q2FY24 Result **Discussion**

Revenue from Operations in Q2FY24 stood at ₹2320.27 Lakhs, registering a marginal decrease of 4% YOY. The performance is in line with currently prevailing external industry environment.

The performance of manufacturing operations continues to remains the bedrock of the profitability margins of the Company.

Profitability Margins for Q2FY24 made a witnessed a decrease on account of higher operating expenses. EBITDA Margins for the quarter stood at 5.4%, as compared to 6.2% in the previous quarter and 8.9% in Q2FY23. Going forward, as the mix of manufacturing operations increases, we expect margins to improve further.

Net profit for the quarter stood at ₹75.32 Lakhs as opposed to a net loss of ₹ 12.86 Lakhs last quarter.



Continued Focus on Manufacturing Operations


The Company will continue expansion on its 'Shifting Gears' strategy by investing in manufacturing operations in pursuit of better growth opportunities and profitability margins.

Further investment projects in this vertical are being contemplated currently and will be announced post finalization.



Disclaimer

No representation or warranty, express or implied, is made as to, and no reliance should be placed on, the fairness, accuracy, completeness or correctness of the information or opinions contained in this presentation. Such information and opinions are in all events not current after the date of this presentation. Certain statements made in this presentation may not be based on historical information or facts and may be "forward looking statements" based on the currently held beliefs and assumptions of the management of Trident Texofab Limited ("Company" or "Trident"), which are expressed in good faith and in their opinion reasonable, including those relating to the Company's general business plans and strategy, its future financial condition and growth prospects and future developments in its industry and its competitive and regulatory environment. Forward-looking statements involve known and unknown risks, uncertainties and other factors, which may cause the actual results, financial condition, performance or achievements of the Company or industry results to differ materially from the results, financial condition, performance or achievements expressed or implied by such forward-looking statements, including future changes or developments in the Company's business, its competitive environment and political, economic, legal and social conditions. Further, past performance is not necessarily indicative of future results. Given these risks, uncertainties and other factors, viewers of this presentation are cautioned not to place undue reliance on these forward-looking statements. The Company disclaims any obligation to update these forward-looking statements to reflect future events or developments. This presentation is for general information purposes only, without regard to any specific objectives, financial situations or informational needs of any particular person. This presentation does not constitute an offer or invitation to purchase or subscribe for any securities. This presentation may not be copied or di



Get in touch



Rahul Jariwala

Company Secretary and Compliance Officer
Trident Texofab Limited

cs@tridenttexofab.com

0261 - 2451274/2451284

