

October 31, 2020

BSE Ltd.	National Stock Exchange of India
Corporate Relationship	Ltd.
Department	Listing Department,
1st Floor New Trading	Exchange Plaza,
Rotunda Building, P J Towers	Bandra Kurla Complex,
Dalal Street Fort, Mumbai–400001	Bandra (East), Mumbai- 400 051
Scrip Code - 530517	Scrip Code – RELAXO

Sub: Investor Presentation on Un-Audited Financial Results for the quarter and half year ended on September 30, 2020

Dear Sir,

Please find enclosed Investor Presentation on Un-Audited Financial Results of the company for the quarter and half year ended on September 30, 2020.

The same is for your information and record.

Thanking You, Yours Sincerely,

For Relaxo Footwears Limited,

Vikas Kumar Tak

Company Secretary and Compliance Officer

Membership No.: FCS 6618

Encl. as above

RELAXO FOOTWEARS LIMITED

Registered Office: Aggarwal City Square, Plot No. 10, Manglam Place, District Centre, Sector-3, Rohini, Delhi-110085. Phones: 46800 600, 46800 700 Fax: 46800 692 E-mail: rfl@relaxofootwear.com









COMMITTED TO PROVIDE BEST-IN-CLASS FOOTWEAR

Safe Harbor

This presentation and the accompanying slides (the "Presentation"), which have been prepared by Relaxo Footwears Limited (the "Company"), have been prepared solely for information purposes and do not constitute any offer, recommendation or invitation to purchase or subscribe for any securities, and shall not form the basis or be relied on in connection with any contract or binding commitment what so ever. No offering of securities of the Company will be made except by means of a statutory offering document containing detailed information about the Company.

This Presentation has been prepared by the Company based on information and data which the Company considers reliable, but the Company makes no representation or warranty, express or implied, whatsoever, and no reliance shall be placed on, the truth, accuracy, completeness, fairness and reasonableness of the contents of this Presentation. This Presentation may not be all inclusive and may not contain all of the information that you may consider material. Any liability in respect of the contents of, or any omission from, this Presentation is expressly excluded.

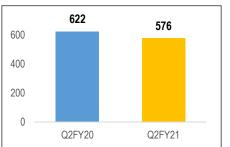
Certain matters discussed in this Presentation may contain statements regarding the Company's market opportunity and business prospects that are individually and collectively forward-looking statements. Such forward-looking statements are not guarantees of future performance and are subject to known and unknown risks, uncertainties and assumptions that are difficult to predict. These risks and uncertainties include, but are not limited to, the performance of the Indian economy and of the economies of various international markets, the performance of the industry in India and world-wide, competition, the company's ability to successfully implement its strategy, the Company's future levels of growth and expansion, technological implementation, changes and advancements, changes in revenue, income or cash flows, the Company's market preferences and its exposure to market risks, as well as other risks. The Company's actual results, levels of activity, performance or achievements could differ materially and adversely from results expressed in or implied by this Presentation. The Company assumes no obligation to update any forward-looking information contained in this Presentation. Any forward-looking statements and projections made by third parties included in this Presentation are not adopted by the Company and the Company is not responsible for such third party statements and projections.



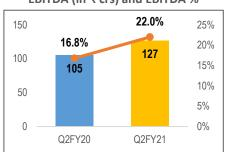
Q2 FY21 and H1 FY21 Performance

Q2FY21 Performance

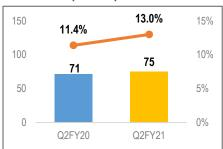
Revenue from Operations (in ₹ crs)



EBITDA (in ₹ crs) and EBITDA %

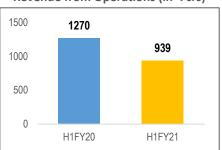


PAT (in ₹ crs) and PAT %

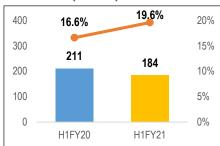


H1FY21 Performance

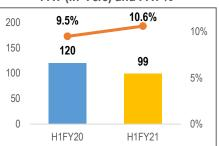
Revenue from Operations (in ₹ crs)



EBITDA (in ₹ crs) and EBITDA %



PAT (in ₹ crs) and PAT %



Q2 FY21

- Revenue down by 7% to Rs.
 576 crore Y-o-Y due to
 disruptions in economic
 activities caused by COVID-19
 pandemic.
- ➤ EBITDA up by 21% to Rs. 127 crore Y-o-Y. EBITDA margins increased by 520 basis Y-o-Y to 22.0%.
- Profit after Tax up by 6% to Rs. 75 crore Y-o-Y. PAT Margins increased by 169 basis Y-o-Y to 13.0%.



Company Overview

Highlights FY20

- Largest footwear manufacturer in India.
- 'Value for Money' products.
- Portfolio of mass appeal brands.



2,410 Cr.

Revenue from operations



409 Cr.

EBITDA



226 Cr.

PAT



17.9 C

Pair sold



9

Brands



10000+

SKUs



8

State of the art manufacturing plants



50,000+

Retailers served through distributors



396*

Exclusive brand outlet (EBO)



^{*} EBO as on Sept 2020

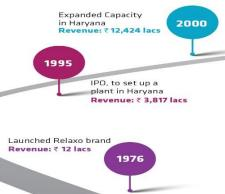
Moving Forward, Gaining Momentum.



BEST IN PERFORMANCE

Commitment is an intangible bond you make with yourself. At Relaxo, we strive to score distinction by taking bold new steps, every day, every year. Pursuing excellence at every turn, our journey gets marked with one milestone after another.

1984



Business Transformation Initiatives

- · Signed top-notch celebrities as brand ambassadors
- · Strengthened distribution and supply chain management



· Set up 8th plant in Rajasthan · Merger of 'RRPL' and 'MPPL' with your Company

Revenue: ₹ 2,41,048 lacs





2010



Relaxo Footwears Limited was incorporated Revenue: ₹ 178 lacs

Key investment highlights



Attractive dynamics of the Indian footwear industry

Strong growth potential of the Indian footwear industry

- India is the second largest footwear manufacturer after China, accounting for 9% of the world market with ~22bn pair.
- Currently India exports only 10% of the footwear produced with the domestic market being the major contributor of around 90%.
- The Indian Footwear industry has potential to grow near to ₹ 1.00 Lac Crore by 2021.
- India is still an underpenetrated market a per capita consumption of only ~1.66 pair p.a against a global average of 3 pair. Developed countries average 6-7 pair p.a.
- India's share in global exports is just 2% compared to China's share of ~40%, thus presenting room for growth opportunities.

With changing consumer demands....

- Footwear has evolved from being a mere necessity to an important fashion accessory.
- Buying behaviour of the Indian consumer is changing rapidly with growing urbanisation and ever-increasing penetration of internet.
- Growing awareness about latest trends and consciousness among consumers.
- Consumers becoming more brand-centric in tier II, tier III cities and rural markets as well.
- Aspirations for latest global trends has increased the frequency of shopping.

...backed by a strong operating environment

- Footwear industry recognized by GoI as a focus sector in the 'Make In India' mission.
- A 2,600 Crore special package was further extended for one year for development of footwear sector.
- GST is propelling the shift from unorganized to organized segment.
 Organized segment today caters to ~45% of the market.
- Uniform tax rates pan-India for all footwear ensuring a level playing field.

Source: BusinessWire



Relaxo is a leading player in the 'Value' segment

- Market leader in the 'Value' segment.
- Robust product portfolio.
- High Brand Equity

Aligning our product portfolio with evolving consumer needs and trends



Structured Market Research

Regular market sensing for consumer insights across different regional, economic and demographic strata.



Product innovation

In-house design capability enables continuous product innovation as per consumer needs.



Portfolio rationalization

In-season launches with optimal product portfolio. ~ 20% of the portfolio is restyled every year.



Brand Equity

Carefully crafted and steadily built brands over time.



Our portfolio of brands, with strong identities

Premium range of sports & canvas shoes, sandals & slippers





Formal shoes for men

Fashionable and light weight footwear





Trendy footwear for women

Most popular iconic brand of Hawai slippers



Household name synonymous with quality, comfort & value

Trendy and fashionable flip-flops





Quality, Comfortable shoes for men

Range of school shoes for boys and girls





Range of cool, colourful footwear for next-gen kids



Sustained manufacturing excellence

Strong in-house manufacturing capabilities

- 8 manufacturing facilities with a capacity to produce ~7.5 Lac pair/day.
- Continuous focus on optimising operations
- Dedicated line for manufacturing fast moving SKUs
- Lean manufacturing (waste minimisation without compromising on productivity)
- Maynard Operation Sequence Technique (MOST)
- Yield improvement
- Focus on cost optimisation in manufacturing allows competitive pricing.

Committed to Quality

- Own manufacturing helps maintain quality end-end.
- Monitor every stage of manufacturing process
 - Designing
 - Raw Materials
 - Production Process
 - Packaging
 - Final Products

Certification & Standards

- ISO 9001:2015
- ISO 14001:2015
- ISO 45001:2018
- ISO 27001:2013
- BIS/SATRA Manufacturing Standards
- CLE (Council for Leather Export)



RFL I & II- Bahadurgarh



RFL III - Bhiwadi



RFL IV - Bahadurgarh



RFL V - Haridwar



RFL VI - Bahadurgarh



RFL VII - Bahadurgarh



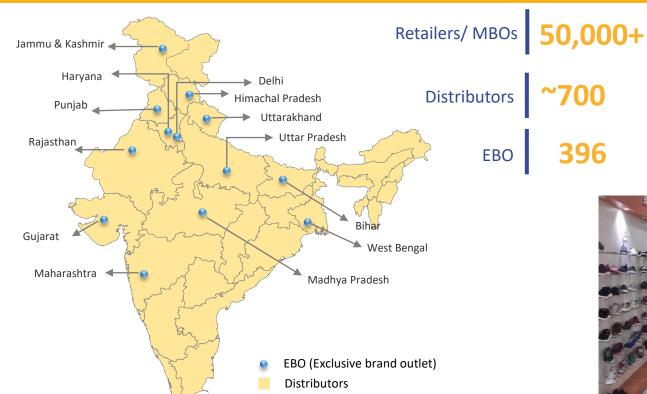
RFL VIII - Bahadurgarh



RFL IX - Bhiwadi



Strong distribution network; one of the largest in the Indian footwear industry



0,000+

Countries exported to

Overseas office in Dubai

ADALY PLITE

Map not to scale. All data, information and maps are provided "as is" without warranty or any representation of accuracy, timeliness or completeness.



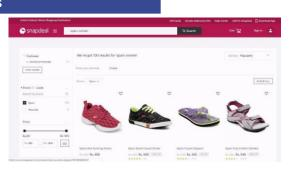
With a growing online presence



Partnerships with major ecommerce companies



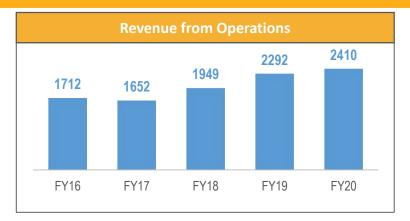


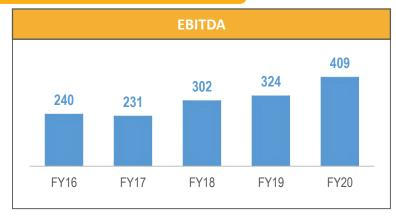


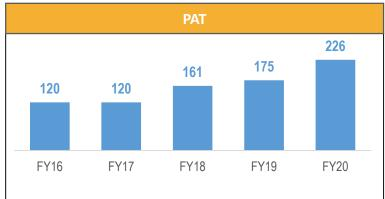


Robust financial performance..

₹ in Crore





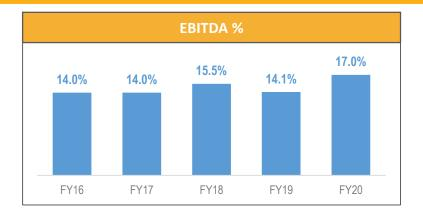


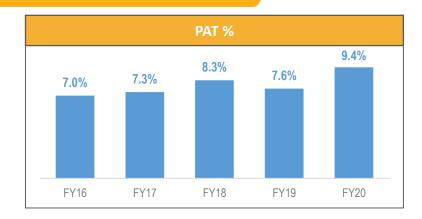


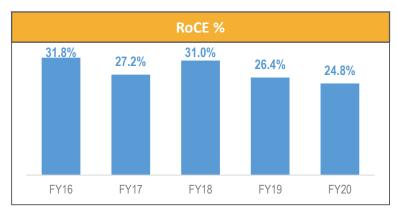
FY16 is based on IGAAP. FY17 onwards is Ind-AS.

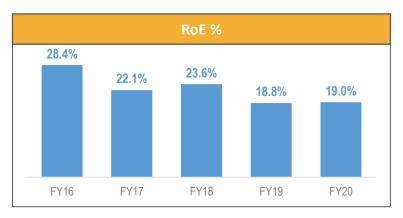


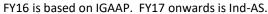
with operational efficiencies





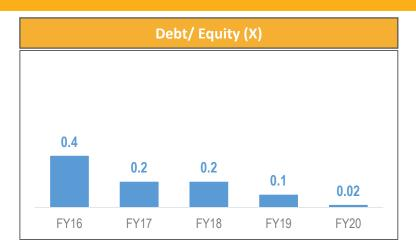


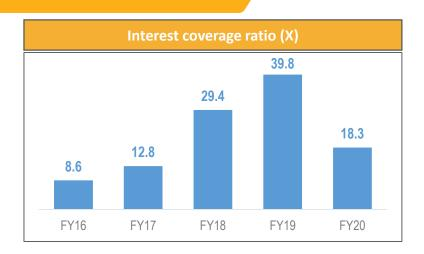






Debt ratings and profile

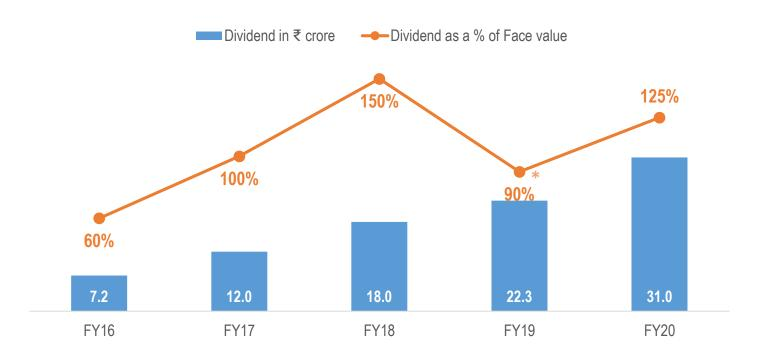




Credit Ratings			
Agency	Instruments	Ratings	Comments
ICRA	Short Term Funds	A1+	Indicates very strong degree of safety for short term debt instruments. Instruments rated in this category carry the lowest credit risk
ICRA	Long Term Funds	AA with stable outlook	Indicates high degree of safety for long term debt instruments. Instruments rated in this category carry low credit risk



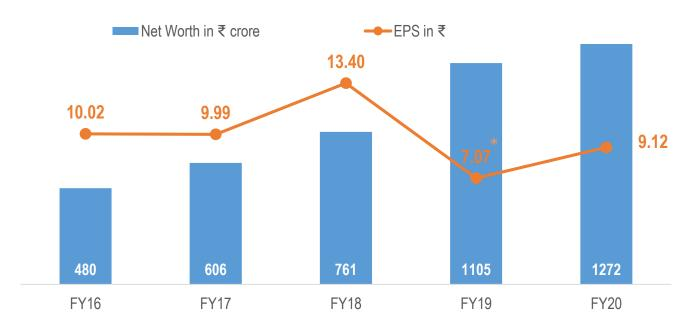
Consistent dividend payout



^{*} Post Bonus



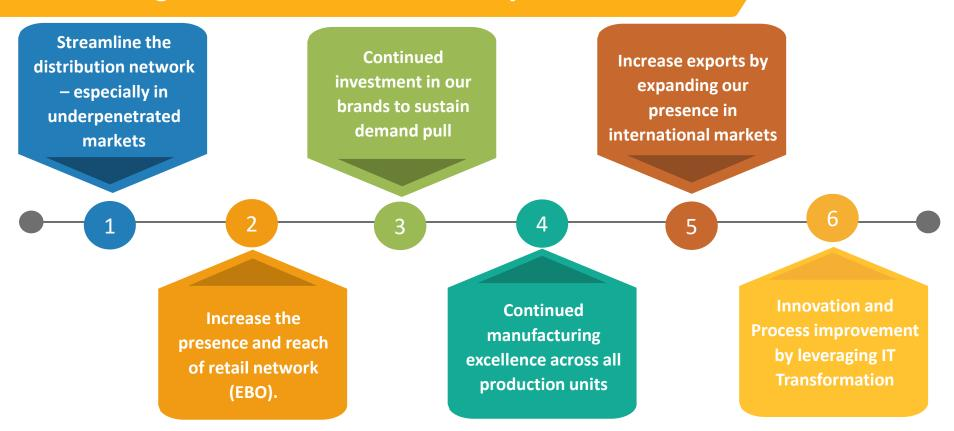
EPS and Net Worth



^{*} Post Bonus



Advancing towards Tomorrow, Today





Highly experienced Board of Directors

Ramesh Kumar Dua, Managing Director

- Over 44 years of experience in sales and marketing, production and new product development in Footwear Industry
- Director in Relaxo Rubber Private Limited & Marvel Polymers Private Limited
- Commerce Graduate & Rubber Technologist (LPRI, London)

Nikhil Dua, Whole Time Director

- Over 24 years of experience in production and new product development and has rich knowledge of product mix in Footwear Industry
- Commerce graduate and has studied from International School of Modern Shoemaking, Czech Republic

Pankaj Shrimali, Independent Director

- Over 36 years of experience in areas of finance, accounts, secretarial, corporate management, legal & corporate consultancy services, strategic management and investment banking for reputed corporate houses
- Fellow member of ICAI, ICSI, and Institute of Cost Accountants of India

Vivek Kumar, Independent Director

- Over 21 years experience as Operational Head in leading Indian companies and is also a management consultant to many corporates in the areas of quality, productivity, environment and safety
- MBA from Faculty of Management Studies, Delhi University and Electrical Engineer from the University of Roorkee (now IIT Roorkee)

Mukand Lal Dua, Whole Time Director

- Over 47 years of experience in new product development and quality control in Footwear Industry
- Director in Relaxo Rubber Private Limited & Marvel Polymers Private Limited
- Science Graduate

Deval Ganguly, Whole Time Director

- Over 39 years of experience in areas of manufacturing, project and plant management in various reputed organisations
- Joined Company in 2011 as President, Manufacturing and was elevated to Board w.e.f 5.11.2012. He is B.Tech from IIT Kanpur

Deepa Verma, Independent Director

- Over 32 years of experience in academic administration.
- Associated with University of Petroleum & Energy Studies since inception and has held various positions such as Director (NCR) region, VP (Academic Affairs) & presently in charge of Institutional Affairs & HR
- B.Sc, LL.B, M.A (Psychology), Diploma in Educational Guidance & Counselling

Rajeev Bhadauria, Independent Director

- Over 33 years of experience in Human Resource.
- Past association with JSPL, Reliance ADA group & NTPC at various positions in Human Resource.
- B.A. & LLB from Allahabad University and management diploma from Power Management Institute, New Delhi



And a strong management team

Mr. Gaurav Dua, Executive VP -Marketing

MBA having over 19 years of experience in Sales & Marketing.

Mr. Ritesh Dua, Executive VP - Finance

MBA having over 20 years of experience in Finance, HR & IT

Mr. Nitin Dua, Executive VP - Retail

MBA having over 16 years of experience in Retail Business.

Mr. Ashish Srivastava, VP – Human Resources

MBA having over 22 years of experience in HR, Industrial Relations & Administration.

Mr. Vinay Kumar Bajaj, VP - Sales

Graduate having over 29 years of experience in Sales & Marketing

Mr. Sushil Batra, Chief Financial Officer

FCA having over 29 years of experience in Finance, Taxation and Strategic Planning

Mr. HR Sapra, Senior VP - Materials

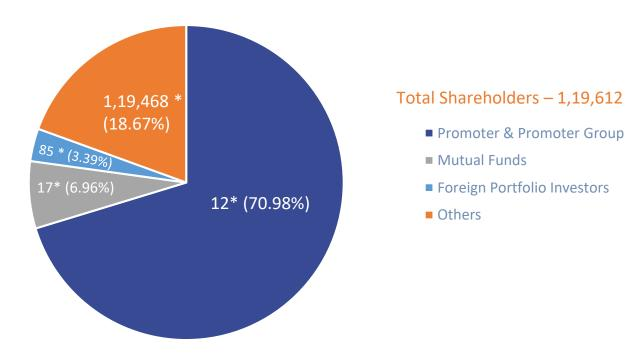
BE having over 47 years of experience in Materials & Procurement

Mr. Rahul Dua, Assistant Executive VP -Manufacturing

Graduate having over 10 years of experience in Manufacturing



Shareholding pattern as of 30th September, 2020



^{*} No. of Shareholders with Shareholding Percentage



Best amongst the rest



























Thank You

