

Tata Motors

Statements in this presentation describing the objectives, projections, estimates and expectations of the Company i.e. Tata Motors Ltd and its direct and indirect subsidiaries and its associates may be "forward looking statements" within the meaning of applicable securities laws and regulations. Actual results could differ materially from those expressed or implied. Important factors that could make a difference to the Company's operations include, among others, economic conditions affecting demand / supply and price conditions in the domestic and overseas markets in which the Company operates, changes in Government regulations, tax laws and other statutes and incidental factors

Q4 FY15 represents the period from 1st January 2015 to 31st March 2015

Q4 FY14 represents the period from 1st January 2014 to 31st March 2014

FY 15 represents the period from 1st April 2014 to 31st March 2015

FY 14 represents the period from 1st April 2013 to 31st March 2014

Financials (other than JLR) contained in the presentation are as per Indian GAAP.

JLR Financials contained in the presentation are as per IFRS as approved in the EU



Table of Contents



Financial Highlights-Q4 FY 2014-15

Tata Motors Group- Consolidated (Rs in Crores)

	Q4 FY15	Q4 FY14
Net Revenue	67,576	65,317
EBITDA	9,250	10,777
EBITDA %	13.7	16.5
PAT	1,717	3,918

- Strong revenue performance on the back of higher sales both in India business as well as JLR
- Consolidated EBITDA as reported above under IGAAP includes the adverse mark to market on unrealised hedges.

Tata Motors Group-India Business (Rs in Crores)

	Q4 FY15	Q4 FY14
Net Revenue	10,784	8,545
EBITDA	299	(528)
EBITDA %	2.8	(6.2)
PAT	(1,164)	(817)

- > M&HCV growth continued.
- Improved operating performance in the quarter, reflected by revenue growth of 26.2% and positive EBITDA margin
- EBITDA turned positive in Q4 after five successive quarters

Tata Motors Group-Jaguar Land Rover (IFRS) (GBP in Million)

	Q4 FY15	Q4 FY14
Net Revenue	5,828	5,349
EBITDA	1,016	920
EBITDA %	17.4	17.2
PAT	302	449

- Continued strong performance
- PAT impacted in the quarter due to higher depreciation and amortisation and adverse mark to market of the unrealised hedges and revaluation of foreign currency debts



Financial Highlights-FY 2014-15

Tata	Motors	Group	o- C	onso	lidated
(Rs in Crores)					

	FY15	FY14
Net Revenue	262,796	232,834
EBITDA	42,114	37,419
EBITDA %	16.0	16.1
PAT	13,986	13,991

 Continued strong performance and growth in Revenue and EBITDA, driven by JLR

Tata Motors Group-India Business (Rs in Crores)

	FY15	FY14
Net Revenue	36,295	34,288
EBITDA	(800)	(467)
EBITDA %	(2.2)	(1.4)
PAT	(4,739)	335

- Continued weak Operating environment during the year
- Passenger vehicles segment started recovering from H2 FY 2014-15 with the new launches
- Net Debt Equity as on March 31, 2015 stood at 1.36
- Post the Rights issuance the
 Net Debt Equity as on March
 31, 2015 (on proforma basis)
 stood at 0.57

Tata Motors Group-Jaguar Land Rover (IFRS) (GBP in Million)

	FY15	FY14
Net Revenue	21,868	19,386
EBITDA	4,132	3,393
EBITDA %	18.9	17.5
PAT	2,038	1,879

- All round improved performance for the year as witnessed by increase in Revenue, EBITDA/Margin, PBT and PAT
- Cash and financial deposits stood at £ 4.3 bn. Undrawn committed lines at £ 1.5 bn
- FY15 Positive free cash flow (before financing) post Capex & product dev. spend of £ 3.1 bn stood at £ 791 mn. Net debt Equity stood at (0.29).

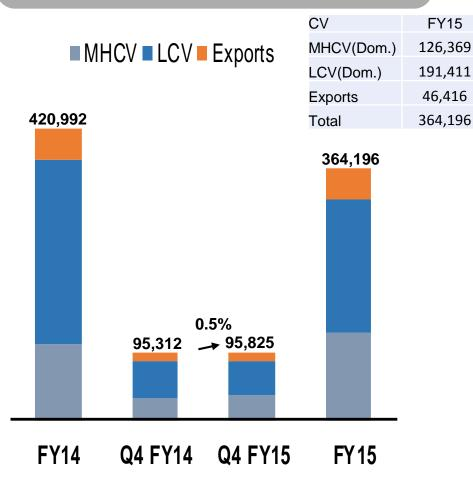
Net Revenue excludes other income

Consolidated PAT is after minority interest and share of profit/(loss) in respect of associate companies.



Tata Motors Group-India Business:-Commercial Vehicles

Our domestic market share in CV for FY 15 stood at 49.7%
Exports of the Commercial vehicles grew 7.8% (Y-o-Y) in FY 15



- M&HCV Industry continued to be supported by
- Improved freight availability & Improved profitability of Operators
- Fleet Replacement demand, mainly in the high tonnage segments,
- M &HCV segment of the company, grew by 14.9 % Y-o-Y in FY 15 (with domestic market share of 54.4 % in FY 15),
- LCV Industry (mainly the SCV segment), continued to remain weak.
- Variable marketing expenses remain high, though marginally lower than the peak levels seen in earlier quarters.
- In Q4 FY 15, we launched all new Super Ace Mint, equipped with advanced 1.4 Litre DiCOR (common rail) BS4 engine and best-in-class power of 70PS, Prima LX range of Multi Axle trucks 2523.T & 3123.T; new JNNURM bus variants









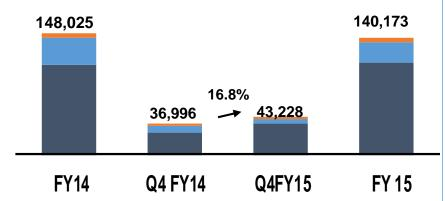


Tata Motors Group-India Business:-Passenger Vehicles

Our domestic market share in PV for FY 15 stood at 5.3%



PV	FY15
Cars(dom.)	111,094
UVs &	
Vans(dom.)	25,559
Exports	3,520
Total	140,173



- Passenger vehicle industry witnessed a growth of 4.4 % (y-o-y) in Q4 FY 15 on the back of continued improvement in the sentiment and economic environment coupled with new launches from the OEMs.
- In domestic market, passenger vehicles segment of the Company grew 19.1% (y-o-y) in Q4 FY 15, with car segment growth at 33.0% (y-o-y) in Q4 FY 15.
- Domestic market share in the passenger vehicles increased by 80 bps (y-o-y) to 6.1% in Q4 FY 15, with market share in car segment increased by 150 bps (y-o-y) to 7.1% in Q4 FY 15
- For the full year the domestic industry grew 6.7% in the H1 and 4.4% in the H2 of FY 15 where as TML PVBU declined by 18.3% in H1 & grew by 11.9% in H2 of FY15

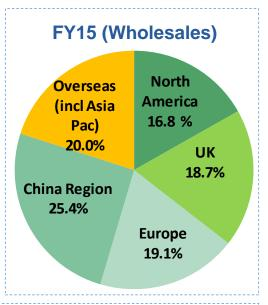


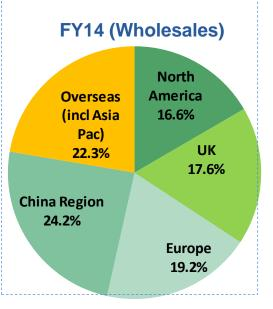




Tata Motors Group-Jaguar LandRover

- Wholesales and Retail volumes for FY 15 stood at 470,523 units and 462,209 units, respectively
 (129,205 units and 124,307 units respectively for Q4 FY 15)
- Land Rover retail volumes of 385.3k units, up 8.9% all models up apart from the Freelander which has been discontinued with the introduction of the all new Discovery Sport
- Jaguar retail volume of 76.9k, down (4.5)% F-TYPE up, XF and XJ down in advance of XE retail sales, starting in May, and the all new XF on sale later this year
- EBITDA of £4.1bn with EBITDA margin of 18.9%, reflecting:
 - Increased revenue, from higher wholesale volumes
 - Solid product mix, supported by the on-going success of Range Rover, Range Rover Sport and Jaguar F-Type
 - Strong market mix, with sales growth in the UK, US, China, Europe and Asia Pacific
 - Offset by Unfavourable operational foreign exchange net of realised hedges, reflecting a
 weaker USD and RMB for the first half of FY15, partially offset by significant strengthening of
 USD and RMB in the second half of FY15 and a weaker EUR throughout the year
- PBT of £2.6bn, up £0.1bn reflecting higher EBITDA and lower net finance expense offset by:
 - Higher depreciation and amortisation
 - Unfavourable revaluation of foreign currency debt and mark to market of unrealised hedges not eligible for hedge accounting under IAS 39









Tata Motors Group-Jaguar Land Rover-Exciting Products



Discovery Sport - went on sale Nov 2014

CJLR Evoque – went on sale Feb 2015

Ingenium engine - Launched in the Jaguar XE. Available in the Discovery Sport and Range Rover Evoque later this year

Jaguar XE – went on sale in May 2015







Tata Motors Group - India Business - Way Forward

COMMERCIAL VEHICLES DesigNext PerformanceNext FuelNext

PASSENGER VEHICLES DesigNext DriveNext ConnectNext

Improved economic outlook and business environment is expected to accelerate the sales in FY 16

- M&HCV growth is expected to be more comprehensive and sustainable in FY 16. We expect SCV segment will reflect growth momentum towards the end of FY 16.
- JNNURM Phase 2 orders will aid bus volume growth
- Wide and compelling product range- with several new launches in Q4 FY 15 and FY 16 across **Prima and Ultra Range**, refreshes/variants in SCV and pick ups- Ace Mega/Super Ace Mint, provides strong foundation for growth.
- Export growth will continue to be high focus.

- New products and mid cycle enhancements to drive growth : Full Year of Tata ZEST, Tata BOLT and new GenX Nano
- Further exciting model launches this year and new generation models from next year expects to drive future growth in volumes and market share
- **Product plan till 2020 defined -** with 2 new vehicle launches planned every year,
- Will continue to avail opportunities for extending the export markets





DesigNext



ConnectNext





Tata Motors Group - Jaguar LandRover- Way Forward

- Continue to ramp up sales of the new Jaguar XE in May and prepare to launch the all new Jaguar XF followed by 16MY Evoque
 including a convertible variant and the F-PACE in early 2016
- Continue to invest in more new products, powertrains, technologies and manufacturing capacity in the UK and overseas
- Continue to generate robust operating cash flows to support the on-going programme of investment estimated at £3.6 £3.8bn in
 FY16
- Monitor macroeconomic developments including:
 - -Market conditions in China
 - -Other emerging market conditions, notably developments in Russia and Brazil
 - -Greek debt negotiations and its implications for the wider Eurozone
- Launch of new products and new China JV are expected to support the continued growth of Jaguar Land Rover with strong EBITDA
 margins in the range experienced since JLR embarked on its growth strategy in 2011. As previously indicated, however, model mix
 and launch costs associated with the new products, as well as the launch and reporting effect of the China JV and more mixed
 economic conditions, may result in somewhat lower EBITDA margins in 2015/16 than experienced in 2014/15.











Tata Motors Group – Jaguar Land Rover- Way Forward





Evoque Convertible goes on sale in 2016





F-PACE goes on sale in 2016

Tata Motors Group

Press Presentation is available on our website http://www.tatamotors.com/investors/investors.php

Contact Information

For Media:

Minari Shah

Head of Corporate Communications

Tel: + 91 22 6665 7613

Contact Information

Minari.shah@tatamotors.com