

May 24, 2023

To,

The Corporate Relations Department, The National Stock Exchange of India Limited,

The Corporate Relations Department,

Department of Corporate Services,

Exchange Plaza, 5th Floor, BSE Limited,

Plot No. C/1, G-Block, Bandra-Kurla Complex, 25th Floor, Phiroze Jeejeebhoy Towers,

Bandra (East), Mumbai – 400051. Dalal Street, Mumbai – 400001.

Re: Script Symbol "EMBASSY", Scrip Code 542602 and Scrip Code 959990, 960165, 960421, 973434, 973545, 973546 and 973910 (NCDs).

Dear Sir/Madam,

Subject: Hosted meetings with Retail Investors in Ahmedabad and Jaipur (May 23-24, 2023)

We hereby inform you that members from the management team of Embassy Office Parks Management Services Private Limited, Manager to Embassy Office Parks REIT, hosted meetings with Domestic Retail Investors on 'India REIT Primer' in Ahmedabad on May 23, 2024, and in Jaipur on May 24, 2023. The details of the event are set out below:

Date	Agenda	Format	Presenter
May 23-24, 2023	India REIT Primer	Meeting with Domestic Retail Investors	Senior Management Personnel

Thanking you,

For and on behalf of Embassy Office Parks REIT acting through its Manager, Embassy Office Parks Management Services Private Limited

Vinitha Menon Company Secretary and Compliance Officer A25036



EMBASSY REIT | RETAIL INVESTOR MEET | AHMEDABAD AND JAIPUR, MAY 23-24, 2023

What is a REIT?

- REIT stands for Real Estate Investment Trust, a product globally accepted for 60+ years
- REITs allows investors to buy ownership in commercial real estate (offices, hotels, retail, industrial, healthcare) through a publicly traded unit
- REITs are tax efficient vehicles that distribute majority of their cash flows as distributions
- REITs provide stable distribution yields with a capital appreciation opportunity inbuilt

Why were Indian REITs created?

- Historically, Indian real estate has been illiquid and primarily residential-focused
- REITs have been able to fill this gap by providing retail investors a perfect investment vehicle to invest in commercial real estate without actually having to buy, own and manage a physical real estate asset

Why Invest in Indian REITs?

- Accessibility Ownership in professionally managed Grade A commercial assets
- Transparency Strong governance framework and disclosure requirements from SEBI
- Liquidity REIT units are freely traded in stock markets like equity shares
- Distributions Income stability due to requirement to distribute at least 90% of net distributable cash flows semiannually
- Growth Upside Participation in capital appreciation from organic / inorganic growth
- Diversification Investment in a high-quality diversified portfolio across sectors / cities

Who can invest in Indian REITs?

- · Any investor (domestic/ foreign/ retail/ institutional) can buy REIT units in India, through a demat account
- No minimum trading lot size; can invest as low as ₹100 ₹400 per unit

Indian REIT landscape:

- 4 listed REITs Embassy REIT, Mindspace REIT, Brookfield India Trust, Nexus Select Trust (in the order of listing)
- Combined market cap of ₹73,000 crores
- Combined distributions of over ₹12,000 crores since April 2019, higher than the entire Nifty Realty index distributions
- Combined portfolio of over 105 million square feet

Embassy REIT overview:

- Ticker: Embassy Office Parks REIT (NSE: EMBASSY / BSE: 542602
- India's first listed REIT and the largest office REIT in Asia by area
- Market cap: ~₹29,000 crores
- Portfolio: 45 msf across 13 commercial offices in 4 gateway cities (Bangalore, Mumbai, Pune, Noida)
- Tenant base: 230 corporates, 82% are multinationals and 47% are Fortune 500 companies
- Investor base: 75,000+; Distributed over ₹7,800 crores since IPO in April 2019
- Business performance (FY2023):
 - Total leasing: 5.1 msf
 - o Revenues: ₹3,419 crores
 - o Net operating income: ₹2,766 crores
 - o Distributions: ₹2,058 crores
- Current pre-tax distribution yield: 7.1%



Disclaimer

This is for general information purposes only and does not constitute or form part of any offer, invitation or recommendation to purchase or subscribe for any units or other securities in India or outside India. The distribution of this material in certain jurisdictions may be restricted by law. Certain information presented herein is based on management information, assumptions and estimates and is not audited or reviewed by an auditor or based on applicable accounting principles. The reader should not consider such items as an alternative to the historical financial results or other indicators of the Embassy REIT's profit, cash flows or distribution based on any accounting standards. This material and any of its contents do not provide for and should not be construed as any assurance or guarantee of returns or distribution to investors or the trading price of the units. No representation or warranty is made nor any liability accepted with respect to the fairness or completeness of the contents herein. Readers should conduct their own analysis and form their own view of the market position, business and performance of the Embassy REIT. Operational and financial data as of March 31, 2023. Market data based on NSE closing price as of May 19, 2023.

Embassy Office Parks REIT India REIT Primer

May 2023





What is a REIT?

REITs, a globally accepted asset class, provide regular yield with steady capital appreciation via increasing property valuation

► REIT stands for Real Estate Investment Trust

► REITs own high-quality income generating assets

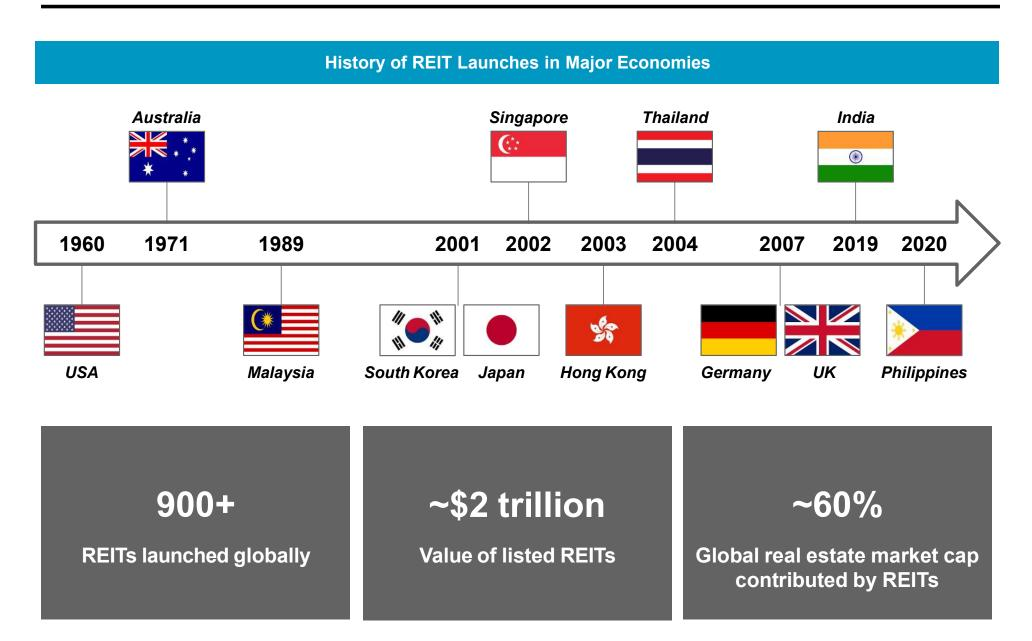
▶ REITs allow investors to buy ownership in commercial real estate through a publicly traded unit

► REITs are tax efficient vehicles that are required to distribute majority of their cash flows⁽¹⁾

► REITs provide distribution yields with in-built capital appreciation



REITs: Globally Accepted For 60+ Years





Listed REIT Landscape in India

	Embassy REIT	Mindspace REIT	Brookfield India REIT	Nexus Select Trust REIT
Ticker (NSE)	EMBASSY	MINDSPACE	BIRET	NXST
Ticker (BSE)	542602	543217	543261	543913
Listing Date	April 01, 2019	August 07, 2020	February 16, 2021	May 19, 2023
Market Capitalization ¹	₹28,869 crs	₹19,110 crs	₹9,153 crs	₹15,801 crs
Geographic Focus	Bengaluru, Mumbai, Pune, Noida	Mumbai, Hyderabad, Pune, Chennai	Mumbai, Gurgaon, Noida, Kolkata	Across key cities in India
Completed Area ²	34.3 msf	25.8 msf	14.3 msf	9.2 msf
Leased Area ²	29.4 msf	22.9 msf	12.7 msf	8.8 msf
Sponsor Ownership ²	31% (Blackstone, Embassy Group)	63% (K Raheja Corp)	54% (Brookfield)	43% (Blackstone)



Simple REIT Business Model

	Grade A Office Rents	► Paid by the world's best companies	
(+)	Income from Amenities / Maintenance	► Hotel / Renewable Energy	
(-)	Property Tax, Maintenance, Insurance	► Cost of running buildings	
	Net Operating Income (NOI)	► 76% up since listing (for Embassy REIT)	
(-)	Operating Expenses	► Employee and G&A costs	
(-)	Interest Cost, Taxes	► AAA Balance Sheet and minimal tax impact	
	Profit After Tax (PAT)	► REIT delivers NDCF and not PAT	
(+)	Depreciation / other	► Non-cash Items	
	Net Distributable Cash Flows (NDCF)	► Required to pay at least 90% to unitholders	



What Assets Can an Indian REIT Own?

PERMITTED

Commercial Sectors

Offices, hotels, retail, industrial, healthcare

Min. 80%

completed & rent/income generating assets

NOT PERMITTED

NOT PERMITTED

Residential (houses, apartments)

Speculative landbank

Conservative Debt Limit

Unitholder approval for consolidated debt to go above 25%

Regulatory limit at 49%



Why Invest in Indian REITs?

Accessibility

Ownership in professionally-managed Grade A commercial assets

Transparency

Strong governance framework and disclosure requirements from SEBI

Liquidity

REIT units are freely traded in stock markets like equity shares

Distributions

Requirement to distribute at least 90% of net distributable cash flows semi-annually

Growth

Participation in capital appreciation from organic / inorganic growth

Diversification

Investment in a high-quality diversified portfolio across sectors / cities



REITs vs Fractional Ownership

	REITs	Fractional Ownership
Liquidity	 High Can buy/sell single unit at any time like any equity share 	Low ► Large ticket prices ► Lock-in periods
Governance	High ► Board of Directors ► Unitholders approvals ► Debt covenants	Low Low governance No mechanism for recourse
Disclosure	High ➤ Quarterly reporting ➤ Annual / Semi-annual reports	Low ► Limited reporting ► Lacks transparency
Risks	Low ► 100% rents collected, even during pandemic ► AAA/Stable rated balance sheet ► Low leverage	High ► Fully vacant building ► Dependent on equity investors
Expertise of Management	High	Low
Regulations	Highly regulated	Unorganized; lacks regulations

Notes

⁽¹⁾ Assumed Real Estate (RE) held through an SPV

⁽²⁾ Excluding applicable surcharges and cess



Who can Invest in Indian REITs?

▶ Any investor (domestic / FPI / retail / institutional) can buy REIT units in India

▶ No minimum trading lot size; can invest in single unit of REITs

► Investors can purchase REIT units through a demat account, similar to how they would purchase shares in a listed company

▶ Indian REIT units can be bought / sold freely on either NSE or BSE – either online or through a broker

▶ Investors can also buy REIT units through participation in REIT IPO and through open market



Regulatory Framework for Indian REITs

India REITs have to adhere to a strong SEBI regulatory framework aimed at protecting unitholder value

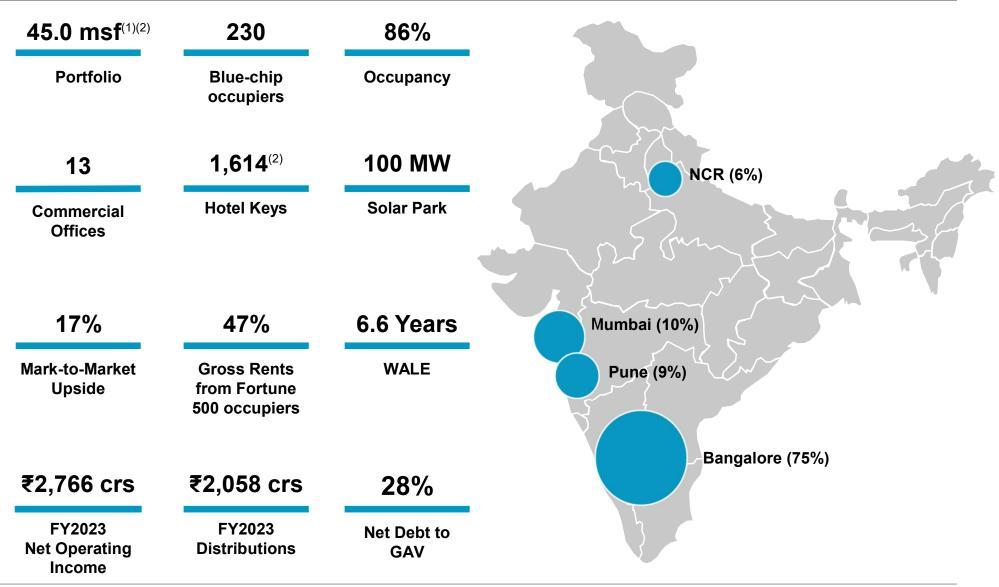
Asset and Distributions	 Minimum 80% of value in completed and rent/income generating assets – hence, less risk to cash flows Restrictions on speculative land acquisition Minimum 90% of distributable cash flows to be distributed at least semi-annually
Debt	 Majority unitholder approval required if debt exceeds 25% of asset value Debt cannot exceed 49% of asset value
Corporate Governance	 ▶ 50% independent directors on the Board ▶ REIT Manager can be removed with 60% approval of unrelated unitholders ▶ Alignment with unitholder interests due to a distribution-linked management fees structure
Related Party Safeguards	 Sponsor group and their associates are prohibited from voting on their related party transactions Majority unitholder approval required for acquisition or disposal of asset which exceeds 10% of REIT value Acquisition or sale price of new asset cannot deviate from average valuation of two independent valuers by + / - 10% Fairness opinion from independent valuer required if related party leases exceed 20% of the underlying asset





Who We Are: Quick Facts

Embassy REIT owns and operates a commercial office portfolio that serves as essential corporate infrastructure to global occupiers, including many technology companies



Notes: City wise split by % of Gross Asset Value (GAV) considered per Mar'23 valuation undertaken by iVAS Partners, represented by Mr. Manish Gupta, in conjunction with value assessment services undertaken by CBRE Valuation exercise undertaken semi-annually

Comprises 34.3 msf completed, 7.9 msf under construction and 2.8 msf future development

⁽²⁾ Includes completed, under construction and proposed future development



Nine Infrastructure-like Office Parks

Embassy Manyata Bangalore (15.2 msf)



Embassy TechVillage Bangalore (9.6 msf)



Embassy Business Hub Bangalore (1.4 msf)



Embassy GolfLinks Bangalore (3.1 msf)



Embassy Quadron Pune (1.9 msf)



Embassy TechZone
Pune (5.5 msf)

Embassy Oxygen Noida (3.3 msf)



Embassy Galaxy Noida (1.4 msf)



Embassy Qubix
Pune (1.5 msf)

EMBASSY

Four Prime City-center Offices





Embassy 247 Mumbai (1.2 msf)



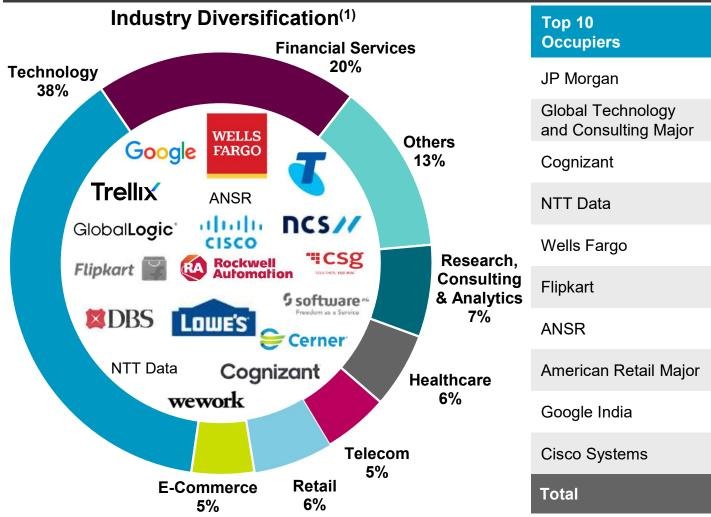
Embassy One Bangalore (0.3 msf)





High Quality, Diversified Occupier Base

Tech occupiers and Global Captives constitute over 70% of our occupier base



Top 10 Occupiers	Sector	% of Rentals
JP Morgan	Financial Services	6.7%
Global Technology and Consulting Major	Technology	6.5%
Cognizant	Technology	5.9%
NTT Data	Technology	3.5%
Wells Fargo	Financial Services	3.2%
Flipkart	E-commerce	2.9%
ANSR	Consulting	2.8%
American Retail Major	Retail	1.9%
Google India	Technology	1.7%
Cisco Systems	Technology	1.6%
Total		37%

- ▶ Added 44 new occupiers in FY23, expanding our overall occupier base to 230 (vs 165 at the time of listing)
- ► Contribution from Top 10 occupiers at 37% (vs 42% at the time of listing), with no single occupier contributing over 7%



Indian Commercial Office Snapshot

India office sector continues to grow exponentially, led by offshoring demand from global captives attracted to India due to the dual structural drivers of cost efficiency and abundant STEM talent

~750 msf

Total Grade A Stock in India⁽¹⁾

284 msf / \$36 bn

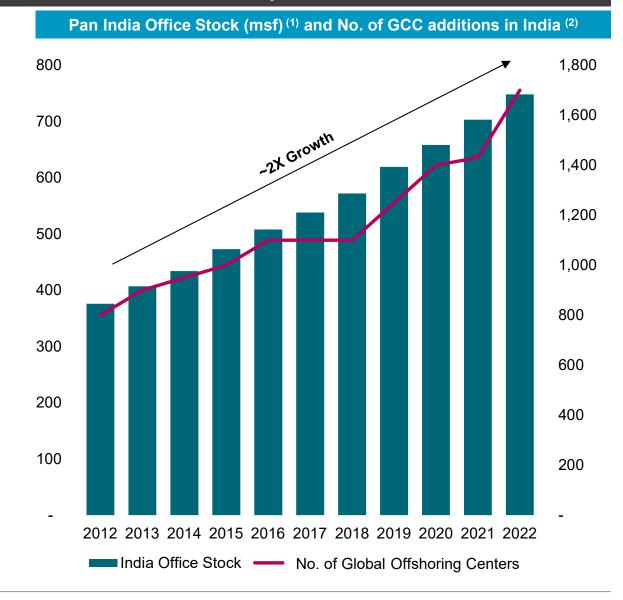
REIT Potential Stock in India⁽³⁾

~30%

Total Office Stock in Bangalore

74 msf

Currently owned by REITs⁽⁴⁾



Notes:

(1) Source: CBRE

2) Source: Morgan Stanley: 'The New India: Why This Is India's Decade', October 2022

(3) Source: JLL, 2021

1) Refers to total office portfolio of Embassy REIT, Mindspace REIT and Brookfield India REIT as of Q4 FY23. Includes completed, under construction and proposed future development



Multiple Embedded Growth Levers

Embassy REIT's strategy focuses on enhancing NOI and delivering long term total return value for Unitholders, driven by rental growth as well as leased area expansion

4.9 msf

► Vacant Area lease-up

7.9 msf

New developments over the next 4 years with ₹900 crores of expected stabilized NOI at attractive yields

~5% p.a

► Contracted escalations (generally 15% every 3 years)

17%

► Mark-to-market potential resulting in portfolio rent growth

10 msf+

► Acquisition Opportunity Pipeline

Notes:

⁽¹⁾ Figures above are indicative only. There can be no assurance that they can be achieved

¹⁸



Embassy REIT's Unmatched Resilience During Pandemic

Backed by the underlying covenants of its global marquee occupiers and its best-in-class wellness-oriented portfolio, Embassy REIT's business demonstrated strong resilience during Covid times

Offices	 Collected 100% of contractual rental escalations during Covid Maintained safe offices over the entire portfolio Implemented Best in Class safety procedures for all tenants and frontline workers
Growth	 Delivered 1.4 msf of development on time Bought 9.2 msf of growth in India's best performing office micro market
Financials	 Refinanced ₹4,530 crores Zero Coupon Bond. Reduced cost of debt from 9.5% to competitive 6.5% Paid 100% NDCF to our unitholders; distributed ₹7,800 crores over the past 16 quarters Simplified holding structure of Embassy TechVillage to improve distribution profile
Total Business Ecosystem	 ▶ Completed significant infrastructure upgrades and amenities during Covid 1 km key flyover at Embassy Manyata flyover Dual branded Hilton hotels (619 key) and convention center (60,000 sf) at Embassy Manyata Embassy Manyata masterplan upgrade Embassy Quadron upgrade – lobbies, façade and external upgrades

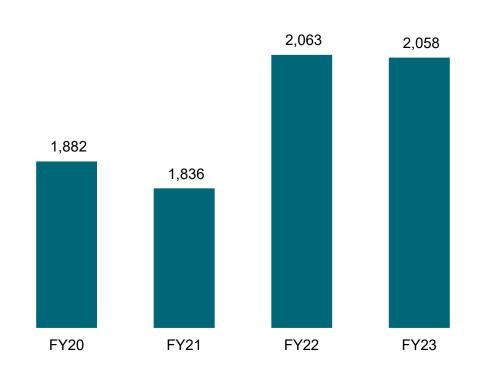


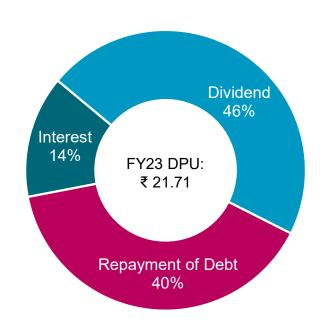
Delivering on Distributions

Consistently distributed 100% payout for 16 quarters, cumulative distributions of over ₹7,800 crores since listing. Tax efficient distributions, with a significant proportion tax free for Unitholders

Consistent 100% Distributions Since Listing (₹ crs)

Distribution Mix (FY2023)





75,000+

Unitholders

₹7,800 crores

Distributions since listing

7.1%

Distribution Yield(1)



Embassy REIT | Fortress Balance Sheet with Active Debt Management

Raised ₹41 billion debt at competitive 7.8% interest cost even amidst continued rate hikes across FY23. This included over ₹18 billion of debt refinanced at 103 bps positive spreads

28%

Leverage⁽¹⁾

7.2%

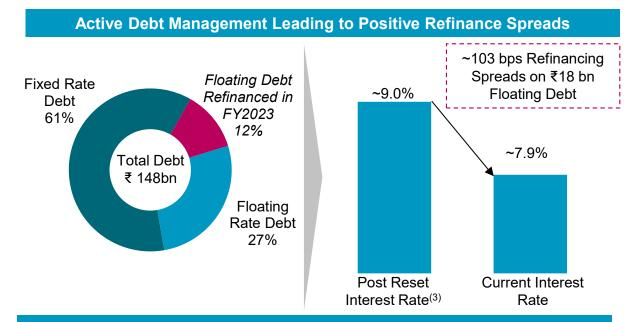
Debt Cost

61%

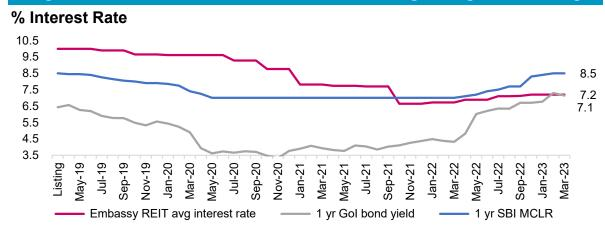
Fixed Rate Debt

AAA / Stable

Credit Rating



Significant Reduction in Cost of Debt Since Listing through Refinancing



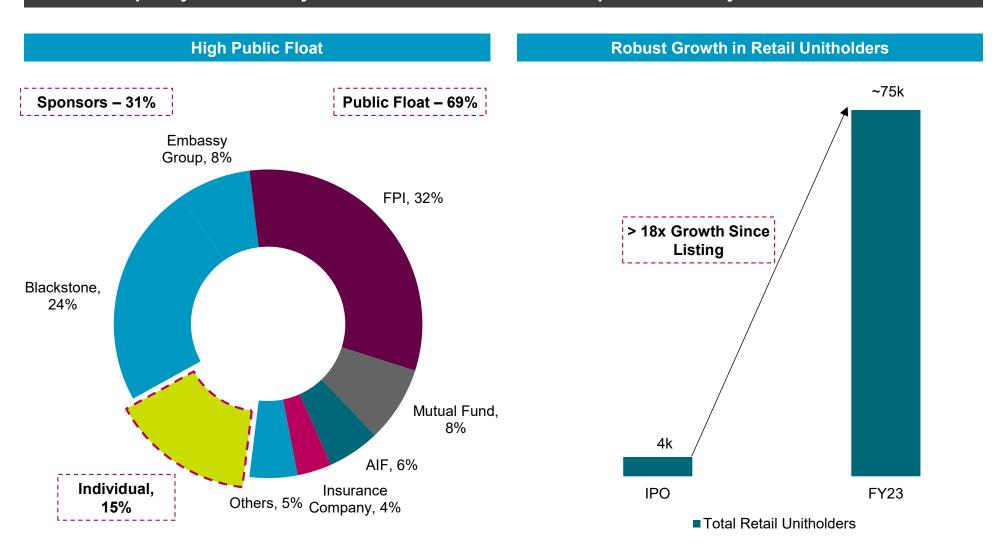
Notes:

- 1) Based on Net Debt to GAV. GAV computed based on Mar'23 valuation undertaken by iVAS Partners
- (2) Source: National Stock Exchange, State Bank of India website
- (3) Pre Reset case represents proforma interest rate that would have been applicable had the facilities not been refinanced



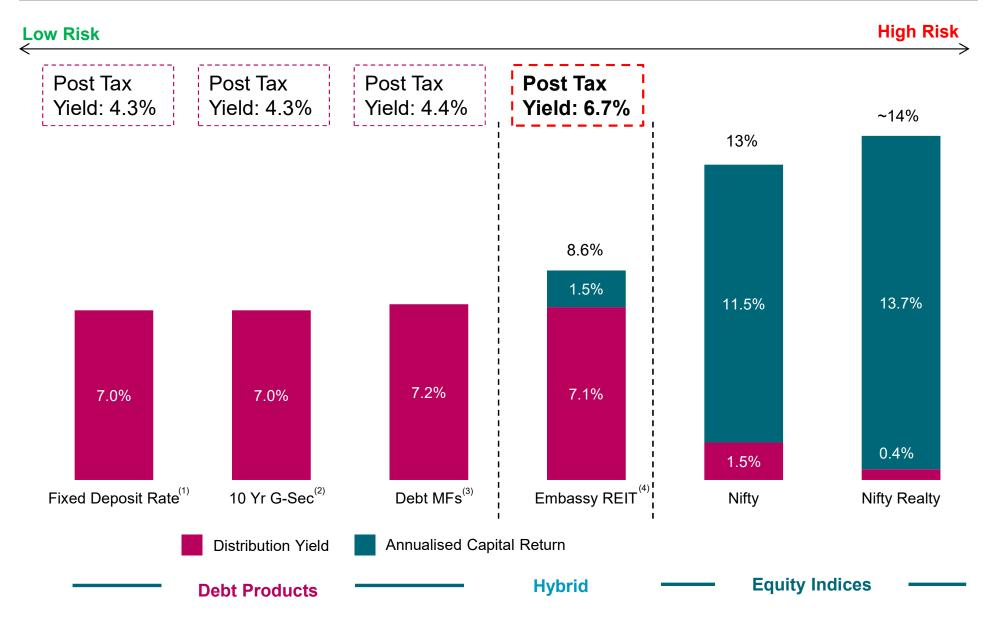
Growing Retail Unitholder Base

A well-diversified investor base, high public float and increased participation from retail investors enhance liquidity for Embassy REIT's units and enable better price discovery





Attractive Post-Tax Yield Coupled with Capital Appreciation



Notes: Source:Bloomberg. For period April 1, 2019 to May 19, 2023

Tax rate for fixed deposit rate, 10 Yr G-Sec and Debt Mutual Fund is assumed as 39% (Maximum Marginal Tax Rate)

¹⁾ Refers to HDFC Bank domestic fixed deposit rate for 3 years 1 day - 5 years for amount less than ₹ 2 crores

²⁾ Refers to 10 year G- Sec on May 12, 2023

³⁾ Refers to HDFC Short Term Debt Fund; Inception: 01/01/2013

Distribution yields computed basis IPO price of ₹300/ unit. Embassy REIT's post tax yield is calculated assuming maximum marginal tax rate of 39% on interest part of total distribution of ₹21.7 per unit made in FY23. Distribution yield of 7.1% is calculated on closing price of 19 May'23 on NSE



Disclaimer

This presentation is issued by Embassy Office Parks Management Services Private Limited (the "Manager") in its capacity as the Manager of the Embassy Office Parks REIT ("Embassy REIT"), for general information purposes only, without regards to the specific objectives, financial situation or requirements of any particular person. This presentation may not be copied, published, distributed or transmitted, in whole or in part, for any purpose, and should not be construed as legal, tax, investment or other advice.

This presentation does not constitute a prospectus, placement document, offering circular or offering memorandum and is not an offer or invitation or recommendation or solicitation or inducement to buy or sell any units or other securities including any units or other securities of: (i) the Embassy REIT, its holdcos, SPVs and / or investment entities; or (ii) its Sponsors or any of the subsidiaries of the Sponsors or any member of the Sponsor Group; or (iii) the Manager; or (iv) the Trustee, nor shall part, or all, of this presentation form the basis of, or be relied on, in connection with, any contract or investment decision in relation to any securities.

Unless otherwise stated, the information contained herein is based on management information and estimates. The information contained herein is only current as of the date specified herein, has not been independently verified and may be subject to change without notice, including based on the impact of Covid on us, our occupiers and the Indian and global economies. Please note that past performance is not indicative of future results. Please note that the recipient will not be updated in the event the information becomes stale. The Manager assumes no responsibility to publicly amend, modify or revise any forward-looking statements, on the basis of any subsequent development, information or events, or otherwise. The Manager, as such, makes no representation or warranty, express or implied, as to, and does not accept any responsibility or liability with respect to, the fairness, accuracy, completeness or correctness of the content including any information or opinions contained herein. Any opinions expressed in this presentation or the contents of this presentation are subject to change without notice. Neither the delivery of this presentation nor any further discussions of the Manager with any of the recipients shall, under any circumstances, create any implication that there has been no change in the affairs of the Embassy REIT since the date of this presentation.

This presentation also contains forward-looking statements based on the currently held beliefs, opinions and assumptions of the Manager. Forward-looking statements involve known and unknown risks, uncertainties and other factors, which may cause the actual results, financial condition, performance, or achievements of the Embassy REIT or industry results, to differ materially from the results, financial condition, performance or achievements expressed or implied by such forward-looking statements. Given these risks, uncertainties and other factors, including the impact of Covid on us, our occupiers and the Indian and global economies, recipients of this presentation are cautioned not to place undue reliance on these forward-looking statements. The Manager disclaims any obligation to update these forward-looking statements to reflect future events or developments or the impact of events which cannot currently be ascertained, such as Covid. In addition to statements which are forward looking by reason of context, the words 'may', 'will', 'should', 'expects', 'plans', 'intends', 'anticipates', 'believes', 'estimates', 'predicts', 'potential' or 'continue' and similar expressions identify forward-looking statements. There can be no assurance that Embassy REIT will enter into any definitive arrangements for any of the acquisition deals in pipeline

Certain information (including any guidance and proforma information) presented herein is based on management information, assumptions and estimates and is not audited or reviewed by an auditor or based on GAAP, Ind AS or any other internationally accepted accounting principles. The reader should not consider such items as an alternative to the historical financial results or other indicators of the Embassy REIT's profit, cash flows or distribution based on any GAAP. Actual results may be materially different from the expectations expressed or implied by this information, and there can be no assurance that the expectations reflected in this information will prove to be correct.

By reading this presentation the recipient acknowledges that the recipient will be solely responsible for its own investigation, assessment and analysis of the market and the market position of the Embassy REIT and that the recipient will conduct its own analysis and be solely responsible for forming its own view of the potential future performance of the business of the Embassy REIT. This presentation may not be all inclusive and may not contain all of the information that the recipient considers material. The distribution of this presentation in certain jurisdictions may be restricted by law. Accordingly, any persons in possession of this presentation should inform themselves about and observe any such restrictions.

None of the Embassy REIT, the Manager, the Sponsors, the Sponsor Group or the Trustee or any of their respective affiliates, advisers or representatives accept any liability whatsoever for any loss howsoever arising from any information presented or contained in this presentation. Furthermore, no person is authorized to give any information or make any representation which is not contained in, or is inconsistent with, this presentation. Any such extraneous or inconsistent information or representation, if given or made, should not be relied upon as having being authorized by or on behalf of the Embassy REIT, its holdcos, SPVs and investment entities or the Manager. Investors are advised to consult their investment advisor before making an investment decision. This information should not be used or considered as financial or investment advice, recommendation or an offer for sale or a solicitation of any offer to buy any units or other securities of the Embassy REIT. This presentation and any of its contents do not provide for and should not be construed as any assurance or guarantee of returns or distribution to investors or the trading price of the units.

THIS PRESENTATION DOES NOT CONSTITUTE OR FORM ANY PART OF ANY OFFER, INVITATION OR RECOMMENDATION TO PURCHASE OR SUBSCRIBE FOR ANY UNITS OR OTHER SECURITIES IN INDIA, THE UNITED STATES OR ELSEWHERE.