





संदर्भ क्र. Ref No.:HO:IRC:SVM:2023-24: 242

दिनांक Date: 28.07.2023. Scrip Code: BANKINDIA Scrip Code: 532149 The Vice President - Listing Department, The Vice-President - Listing National Stock Exchange of India Ltd., Department, BSE Ltd., Exchange Plaza, Bandra Kurla Complex, Bandra East, 25, P.J. Towers, Dalal Street, Mumbai 400 051. Mumbai 400 001.

महोदय/महोदया Dear Sir / Madam,

Investor's Presentation -Unaudited (Reviewed) Financial Results (Standalone & Consolidated) for the Quarter ended 30.06.2023

We enclose a copy of the Investor's Presentation on the Unaudited (Reviewed) Financial Results (Standalone & Consolidated) for the Quarter ended 30.06.2023.

This is for your information, please.

Thanking you,



Yours faithfully.

(Rajesh V Upadhya) कंपनी सचिव Company Secretary





PERFORMANCE ANALYSIS Q1 FY 2023-24



















Key Highlights

Business Performance

Financial Performance

Asset Quality

Capital & Shareholding

Other Parameters

	Table of Contents	
1	Key Highlights	3
2	Business Performance	4
3	Financial Performance	15
4	Asset Quality	19
5	Capital & Shareholding	26
6	Other Parameters	28









Performance Highlights – Q1FY24 – YoY

Global Business CASA		Global Advances	Yield on Advances	
Increased by 1 Increased by 7.56%		Increased by 8.48%	Increased by 157 bps	
Retail Advances	Agri. Advances	MSME Advances	NIM	
Increased by 15.05%	Increased by 10.10%	Increased by 9.19%	Increased by 49 bps	
Gross NPA %	Net NPA %	Provision Cover %	Net Profit	
Decreased by 263 bps	Decreased by 56 bps	Increased by 156 bps	Increased by 176%	
			Cl 117	

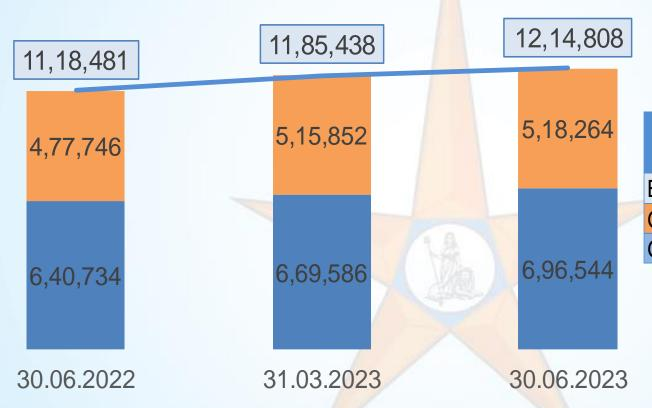






Global Business





Particulars Particulars	YoY		
	Growth %		
Business Mix	8.61		
Global Advances	8.48		
Global Deposits	8.71		

Global Deposits

Global Advances





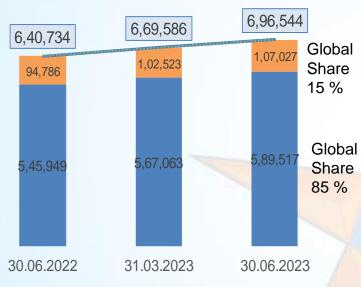




Global Deposits and Advances

Amt in Rs. Cr

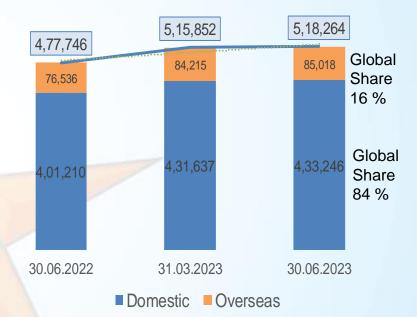
Domestic and Overseas Deposits



■ Domestic ■ Overseas

Particulars	Growth % YoY
Global Deposits	8.71
Overseas Deposits	12.91
Domestic Deposits	7.98

Domestic and Overseas Advances



Particulars	Growth % YoY
Global Advances	8.48
Overseas Advances	11.08
Domestic Advances	7.98

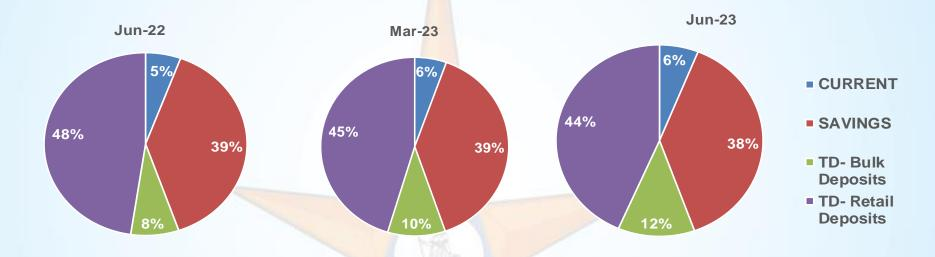






Domestic Deposit





Types of Deposits	30.06.2022	31.03.2023	30.06.2023
Savings Account	2,11,861	2,21,349	2,25,020
Current Account	30,440	30,800	35,596
CASA (Amount / %)	2,42,300 / 44.70 %	2,52,149 / 44.73 %	2,60,615 / 44.52 %
Bulk Deposits (%)	7.66	9.93	11.99













Composition of Gross Advances (Domestic)

Particulars	30.06.2022	31.03.2023	30.06.2023	Growth YoY%
Agriculture	66,125	72,379	72,801	10.10%
MSME	65,197	70,777	71,190	9.19%
Retail	83,407	94,716	95,963	15.05%
RAM	2,14,729	2,37,872	2,39,954	11.75%
Corporate & Others	1,37,683	1,49,583	1,52,223	10.56%
Govt. Guaranteed Advances	48,798	44,182	41,069	-15.84%
Gross Domestic Advances	4,01,210	4,31,637	4,33,246	7.98%
RAM Advances (%)	53.52%	55.11%	55.39%	
RAM + Govt. Guaranteed Advances (%)	65.68%	65.35%	64.86%	











Retail Loans

Amt in Rs. Cr

Particulars	30.	06.2022	31.03.2023	30.06.2023	Growth YOY (%)
Home loans		46,230	51,897	52,417	13.38%
Vehicle loans		11,379	13,584	13,609	19.60%
Education loans		2,710	3,002	3,034	11.96%
Mortgage loans		7,576	8,240	8,237	8.72%
Personal loans		5,309	6,915	7,115	34.02%
Others incl. Staff Loans, Loans agst TDR		10,203	11,078	11,551	13.21%
Total Retail Loans	A	83,407	94,716	95,963	15.05%









Priority Sector Advances

Amt in Rs. Cr

Particulars	Regulatory Target	30.06.2022	31.03.2023	30.06.2023	Growth Y-o-Y (%)
ANBC		3 <mark>,50,</mark> 418	3,83,380	3,83,641	9.48
Priority Sector		1 <mark>,51,</mark> 979	1,64,445	1,65,486	8.89
% To ANBC	40.00	43.37	42.89	43.14	-0.24
Agriculture		66,125	72,379	72,801	10.10
% To ANBC	18.00	18.87	18.88	18.98	0.11
Small and Marginal Farmers		38,655	43,253	46,399	20.03
% To ANBC	10.00	11.03	11.28	12.09	1.06
Weaker Section		49,445	56,558	57,744	16.78
% To ANBC	12.00	14.11	14.75	15.05	0.94
Micro Enterprises (PS)		39,917	43,137	43,240	8.32
% To ANBC	7.50	11.39	11.25	11.27	-0.12
Note: Our Bank has undertaken trading of PSLC and earned Rs. 55.70 Cr in Q1EV24					

Note: Our Bank has undertaken trading of PSLC and earned Rs. 55.70 Cr in Q1FY24







Domestic Credit-Industry Wise

Amt in Rs. Cr

Particulars	30.06.2022	31.03.2023	30.06.2023	% to Domestic Advances	Growth YOY (%)
Infrastructure	65,963	<mark>6</mark> 5,181	67,054	15.48	1.65
Basic Metal & Metal products	12,161	14,523	16,926	3.91	39.18
Textiles	7,248	7 ,264	6,734	1.55	-7.09
Gems & Jewellery	4,206	3 ,975	3,893	0.90	-7.44
Chemicals & Chemical products	6,271	6,233	6,618	1.53	5.53
Vehicles & Transport equipment	2,892	2,764	2,772	0.64	-4.15
Rubber, Plastic & their products	3,216	3,134	3,134	0.72	-2.55
Construction	3,906	3,857	4,868	1.12	24.63
Real Estate	54,021	61,952	61,461	14.19	13.77
- Residential Mortgage	52,5 <mark>46</mark>	59,104	59,683	13.78	13.58
- CRE	1,475	2,848	1,778	0.41	20.54
NBFC (Incl. HFCs)	60,030	62,550	61,030	14.09	1.67
Other Industries	25 ,711	34,741	32,435	7.49	26.15
Total	2,45,625	2,66,174	2,66,925	61.61	8.67









Domestic Advances - Infrastructure Sector

Particulars	30.06.2022	31.03.2023	30.06.2023	Growth YOY (%)
Power	44,5 <mark>85</mark>	42,145	43,503	-2.43
a) SEBs	20,9 <mark>74</mark>	18,945	16,688	-20.43
- Generation	9,211	8,503	8,153	-11.49
- Transmission	2,615	1,980	1,919	-26.62
- Distribution	9,148	8,462	6,616	-27.68
b) PSUs & Pvt Power Cos	23,611	23,200	26,815	13.57
Roads and Ports	15,575	16,150	16,461	5.69
Telecom	373	383	364	-2.41
Other Infrastructure	5,429	6 ,503	6,725	23.87
Total	65,962	<mark>65,</mark> 181	67,053	1.65



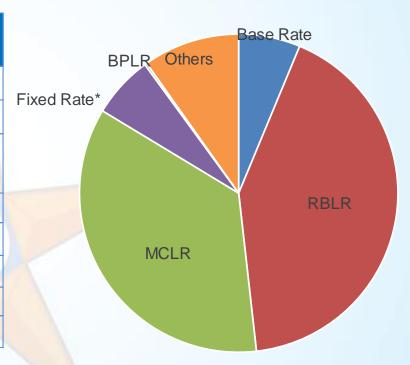






Benchmark wise Distributions of Advances

Benchmark Rates	Share (%)
Base Rate	6.26
RBLR	41.96
Out of which	16.31
(Corporate Credit)	
MCLR	35.44
Fixed Rate*	6.31
BPLR	0.23
Others	9.81
Grand Total	100.00



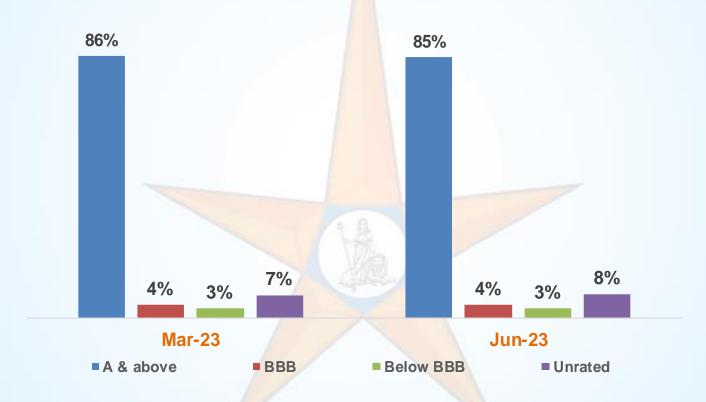
^{*} Fixed Rate loans includes Loan against TDR, Staff Loans, etc.







External Ratings Distribution of Corporate Advances



^{*} Domestic Corporate Advances – Above Rs. 50 Cr















Domestic Investments

Particulars	31.03.2023			30.06.2023		
railiculai 5	AFS	HTM	HFT	AFS	HTM	HFT
SLR Investments	30,943	1,24 <mark>,113</mark>	-30	34,355	1,25,350	1446
Of Which:						
Government Securities	30,943	1,2 <mark>4,113</mark>	-30	34,355	1,25,350	1446
Other Approved Securities	-	\\\\\\\\\\\\\\\\\\\\\\\\\\\\\\\\\\\\\\	-			
M Duration	1.2	V days	6.67	2.3		3.68
Non SLR Investments	13,726	30,767	52	13,261	29,060	2
M Duration	2.77		2.41	2.67		
Total	44,669	1,54,880	22	47,616	1,54,410	1,448











Net Interest Income (Global)

Particulars	Q1FY23	Q4FY23	FY23	Q1FY24
Interest Income	9,972	13,449	47,648	14,359
a. Advances	6,969	9,440	33,368	9,681
b. Investments	2,785	3,296	11,943	3,476
c. Money Market Operations & Others	218	713	2,337	1,202
Interest Expended	5,900	7,926	27,373	8,444
a. Deposits	5,452	6,431	23,627	7,062
b. Borrowings	267	1,302	3,017	1,187
c. Subordinated Bonds & Others	181	193	729	195
Net Interest Income	4,072	5,523	20,275	5,915
Net Interest Margin (%)	2.55	3.15	3.01	3.03











Non Interest Income (Global)

Particulars		Q1FY23	Q4FY23	FY23	Q1FY24
Commission, Exchange & Brokerage		286	366	1,368	355
Profit from Sale and Revaluation of Investments		-148	1,717	1,836	297
Profit from Exchange Transactions		431	153	1,004	183
Recovery In W/o accounts	A	66	301	1,073	183
Profit on Sale to ARC	VA	106	18	134	-
Third Party Commision	opine.	27	51	178	32
Other Non Interest Income		384	493	1,507	413
Total Non-Interest Income		1,152	3,099*	7,100	1,462

^{*} Includes one of item of Rs. 1646 Cr for provision for SRs on account of classification to NPI













Operating Profit and Net Profit (Global)

A SECTION AND ADDRESS OF THE PROPERTY OF THE P				
Particulars	Q1FY23	Q4FY23	FY23	Q1FY24
Operating Profit	2,183	4184*	13,393	3,752
Provisions for				
- Bad & Doubtful	1,304	546	3,602	777
- Standard Assets and others	23	374	2,354	111
- Dep. on Non-Performing Investment	-5	1,130	1,208	-63
Total Provisions before Tax	1,322	2,051	7,163	824
Profit before Tax (PBT)	861	2,133	6,229	2,928
Taxation	300	783	2,206	1,377
Net Profit (PAT)	561	1,350	4,023	1,551

^{*} Includes one of item of Rs. 1646 Cr for provision for SRs on account of classification to NPI











Key Financial Ratios (Global)

Particulars	Q1FY23	Q4FY23	FY2023	Q1FY24
Yield on Advances (%)	6.53	7.95	7.37	8.10
Yield on Investments (%)	6.40	6.82	6.51	6.79
Yield on Funds (%)	5.46	6.70	6.15	7.34
Cost of Deposits (%)	3.49	3.91	3.67	4.22
Cost of Funds (%)	3.23	3.95	3.53	4.32
Net Interest Margin (NIM) (%)	2.54	3.15	3.01	3.03
- Domestic NIM (%)	2.87	3.59	3.43	3.37
- Overseas NIM (%)	0.97	1.09	1.07	1.36
Cost to Income Ratio (%)	58.22	51.48	51.08	49.14
Credit Deposit Ratio	74. 56	77.04	77.04	74.41
Return on Assets (%)	0.29	0.63	0.49	0.71
Return on Equity (%)	6.84	13.52	10.31	14.90
Credit Cost (Annualised) (%)	1.21	0.45	0.79	0.64
Book Value Per Share (Tangible) (Rs)	91.61	100.22	100.22	107.65
Book Value Per Share (Rs)	114.17	121.15	121.15	124.98











Asset Classification: Global Advances

Amt in Rs. Cr

		J 10				
Sectoral	As on 30	.06.2022	As on 31.03.2023		As on 30.06.2023	
	O/s	Share (%)	O/s	Share (%)	O/s	Share (%)
Standard Advances	4,33,332	90.70	4,78,167	92.69	4,83,682	93.33
Gross NPA	44,415	9.30	37,686	7.31	34,583	6.67
- Sub-Standard	4,363	0.91	4,984	0.97	5,298	1.02
- Doubtful	18,842	3.94	15,106	2.93	16,173	3.12
- Loss	21,209	4.44	17,595	3.41	13,111	2.53
Gross Advances	4,77,746	100.00	5,15,852	100.00	5,18,265	100.00







Asset Quality

SMA – Rs. 5 Cr and above



SMA Position of Rs. 5.00 crores and above							
	31.03	.2023	30.06.2023				
SMA Category		% to		% to			
SiviA Category	Amount	Gross	Amount	Gross			
		Adv		Adv			
SMA-0	14,991	2.91%	12,479	2.41%			
SMA-1	1,198	0.23%	603	0.12%			
SMA-2	779	0.15%	1,261	0.24%			
Grand Total	16,968	3.29%	14,343	2.77%			

0 1 (0)10	3	1.03.202	3	30.06.2023		
Sector / SMA	SMA-0	SMA-1	SMA-2	SMA-0	SMA-1	SMA-2
Agriculture	1,066	147	135	880	119	182
Retail	595	90	37	471	79	64
MSME	3,410	479	402	3,705	316	489
Corporate	9,921	483	205	7,423	88	526
Grand Total	14,991	1,198	779	12,479	603	1,261









Resolution Framework - Standard Restructuring (Domestic) Amt in Rs. Cr

	Outsta	standing as on 30.06.2023					
Category	Resolution Framework 1.0	Resolution Framework 2.0	One Time		Total Provision		%on Gross Advances
Retail	385	4,302		-	4,687	469	
MSME	460	2,041	A	691	3,192	285	
Corporate & Others	375			1,915	2,290	205	1.96%
Total	1,220	6,343		2,606	10,169	959	











Movement of NPA (Global)

Amt in Rs. Cr

Segment	Q1FY23	Q4FY23	FY23	Q1FY24
Opening Balance (Gross NPA)	45,605	38,885	45,605	37,686
Add:				
- Fresh Slippage	2,465	2,541	6,861	2,379
- Debits in existing NPA	368	84	1108	170
Total Addition	2,833	2,625	7,969	2,549
Less:				
- Cash Recovery	1,219	1,824	6,029	1,120
- Upgradation	46 5	91	1,204	700
- Written Off	2,340	1,909	8,655	3,831
Total Reduction	4,024	3,824	15,888	5,652
Closing Balance (Gross NPA)	44,414	37,686	37,686	34,583
Less: Provisions	34,639	29,632	29,632	26,464
Net NPA	9,775	8,054	8,054	8,119











Sector wise breakup of Fresh Slippages

Q1FY23			Q1FY24			
Sector	Gross	Net	% Share	Gross	Net	% Share
Agriculture	1,011	734	26	1,330	918	36
Retail	670	361	13	747	472	19
MSME	1,772	908	32	1,532	920	36
Corprate	1,024	492	17	373	191	7
Total Domestic	4,477	2,495	88	3,982	2,501	98
Overseas	338	338	12	48	48	2
Total Global	4,815	2,833	100	4,030	2,549	100













Particulars	30.06.2022	31.03.2023	30.06.2023
Gross NPA	44,415	37,686	34,583
Net NPA	9,775	8,054	8,119
Gross NPA (%)	9.30	7.31	6.67
Net NPA (%)	2.21	1.66	1.65
Provision Coverage (%)	8 <mark>7</mark> .96	89.68	89.52
Slippage Ratio (%)	0.69	0.64	0.53
Credit Cost (%)	1.21	0.45	0.64







Asset Quality

Summary of NCLT Cases – Domestic (As on 30.06.2023)

Amt in Rs. Cr

No of Accounts	Particulars	Total Book O/s	Provision held	Provision (%)
2	RBI List -1	1,439	1,439	100
9	RBI List -2	1,948	1,948	100
68	Cases filed and admitted in NCLT by our Bank	5,791	5,059	87
3	Cases under admission in NCLT by our Bank	34	30	89
222	Cases filed and admitted in NCLT by other Bank	22,701	21,016	93
5	Cases under admission in NCLT by other Bank	689	652	95
309	Total	32,602	30,144	92

Note: NPA Reduction in NCLT Accounts: 1049 Cr in Q1FY24











Capital & Shareholding

Capital Adequacy (As on 30.06.2023)

Amt in Rs. Cr

Particulars	30.06.2022	31.03.2023	30.06.2023
Capital Adequacy - Basel III			
CET-1 Capital	42,164	48,232	47,909
Tier I Capital	43,516	51,084	50,761
Tier II Capital	7,664	6,643	6,632
Total Capital (CRAR)	51,180	57,727	57,393
Risk Weighted Assets	3,27,914	3,54,534	3,67,924
CET-1 (%) including CCB	12.86	13.60	13.02
Tier I (%)	13.27	14.41	13.80
Tier II (%)	2.34	1.87	1.80
Capital Adequacy Basel III (%) (incl			
CCB)	15.61	16.28	15.60

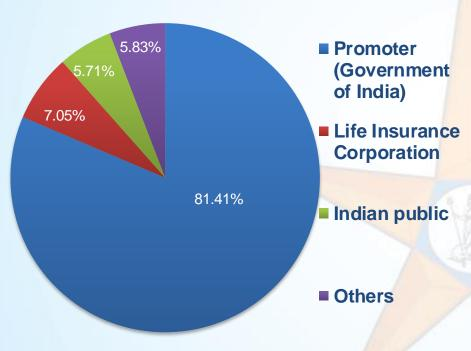






Capital & Shareholding

Shareholding Pattern as on 30.06.2023



Particulars	Shareholding Pattern As on 30.06.2023
Government of India	81.41%
Life Insurance Corporation	7.05%
Indian Public	5.71%
Others	5.83%
Total	100.00%

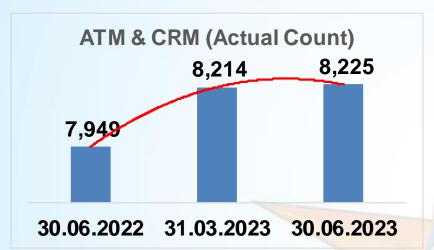


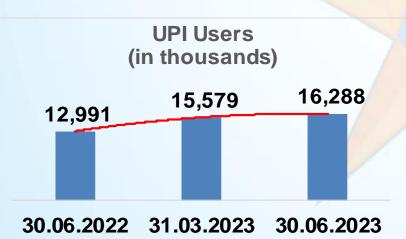


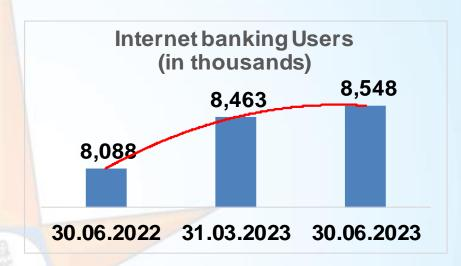


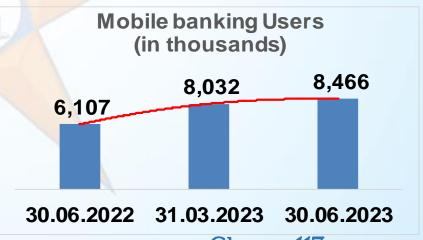
Other **Parameters**

Digital Banking – Alternate Delivery Channels















Other **Parameters**

Digital Channels – Digi Journeys

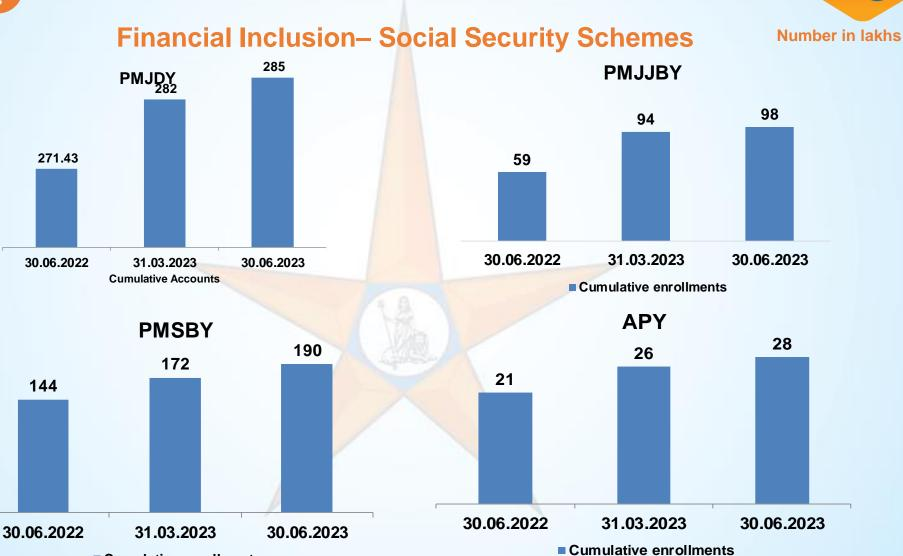
Segment	Digital Journeys rolled out	Digital Journeys proposed to be rolled out in next 6 months
	KCC -<1.60 lakhs	KCC >1.60 lakhs
Agriculture	Gold Loan	Kisan Vahan
Agriculture	SHG	KCC Renewal
		Agri- Food Agro
	Personal Loan	Loan against TDR
Retail	Pensioner Loan	Preapproved Personal Loan
Retail	Vehicle Loan	Home Loan
	Savings Accounts	Top Up Loan
	MSME- Renewal –Up to 10.00	Working capital >10.00 lakhs
	lakhs	upto 2 Cr
MSME	Mudra- Kishore	Working Capital Review
IVIOIVIE	Mudra- Tarun	Preapproved Business Loan
	Mudra- Shis <mark>h</mark> u	
	Small Road Transport Operators	







Other Parameters



Glorious 117 years....

Cumulative enrollments







Other **Parameters**

Overseas Business Operations

Amt in Rs. Cr

Categories		No of foreign offices
Overseas Branches (21)		21
Overseas Subsidiaries (4)		22
Overseas Joint Ventures (1)		1
Representative Offices		1
IFSC Banking Unit (IBU)- GIFT		1
Total No of Foreign Offices	1	46

Parameters	30.06.2022	31.03.2023	30.06.2023
Deposits	94,786	1,02,523	1,07,027
Advances	7 6,536	84,215	85,018
Business Mix	1,71,322	1,86,738	1,92,045
Total Income	477	1,520	1,665
Operating Profit	153	302	313
Net Profit	81	222	281
Gross NPA	6,695	3,435	3,370
Net NPA	434	61	45

Note: Major Global Business Centers are US (New York), London, Paris, Antwerp, Tokyo, Singapore, Dubai and Hong Kong. Spread across 5 continents and 15 countries











Overseas Subsidiaries and Joint Ventures

Subsidiary/ Joint Venture	Capital	Deposits	Advances	Business Mix	Interest Income	Operating Profit	Net Profit
Bank of India (New Zealand) Ltd.	255	416	672	1,089	13	7	5
Bank of India (Tanzania) Ltd.	76	525	361	886	13	4	2
Bank of India (Uganda) Ltd.	268	601	385	985	34	19	3
PT Bank of India Indonesia, Tbk	1,917	1,436	<mark>1,5</mark> 52	2,988	47	6	5
Indo Zambia Bank (JV)*	923	4,374	2,108	6,482	422	217	138

^{*} Provisional Data as on HY ended Jun 23







Other **Parameters**

Domestic Subsidiaries and Joint Ventures

S No	Name of the Company	Nature of Business	Book value (in INR Crores)	Percentage Holding
		Subsidiaries - Domestic		
1	BOI Merchant Bankers Ltd.	Merchant Banking Company	10.00	100.00
2	BOI Shareholding Ltd.	Depository Participants activities for NSDL & CDSL	6.65	100.00
3	Bank of India Investment Managers Pvt. Ltd.	Mutual Fu <mark>nd Man</mark> agers Company	78.90	100.00
3	Bank of India Trustee	Trustee Service to Mutual	70.30	100.00
4	Services Pvt. Ltd.	Fund Co.	0.00021	100.00
		Associates - Domestic		
5	STCI Finance Ltd.	NBFC	130.10	29.96
	ASREC (India) Ltd.	Asset Reconstruction		
6		Company	27.60	26.02
		Joint Venture - Domestic		
	Star Union Dai Ichi Life Ins.	Life Insurance Company		
7	Co. Ltd.		132.92	28.96







Other **Parameters**

RRBs Sponsored by Bank of India

S No	Name of the Company	Area of operation	Business Mix	Profit
1	Madhya Pradesh Gramin Bank	Madhya Pradesh	30,325	26
2	Vidharbha Konkan Gramin Bank	Maharashtra Maharashtra	9,058	8
3	Aryavart Bank	Uttar Pradesh	53,544	8









Initiatives and Going forward

- RuPay Gift Card: Bank have introduced Gift Card in RuPay along with existing Visa Card scheme.
- ☐ VISA Bingo Debit Card: Bank have introduced VISA BINGO. The Bingo Cards are exclusively for Students of the age between 15 and 25.
- ☐ Credit Card Onboarding through E-platform (STP of credit card): Bank is in the process of implementing E-platform for online onboarding of various products of the bank. Credit card onboarding is also one of the products which will be on boarded through Branch and Web channel.
- BOI Merchant Credit Card: We have introduced Merchant Credit Card(MCC) facility for traders under MSME category to help these units tide over short-term liquidity woes and to promote digital payments.











Initiatives and Going forward

☐ Bank has introduced scheme for extending financial Assistance to Sugar Mills for Enhancement and Augmentation of the Ethanol **Production Capacity.** ☐ Our Bank has made live Account Aggregator for all 3 RRBs sponsored by US. ☐ Bank is spreading awareness amongst masses especially in under privileged members of society in Rural areas regarding thrift and availability of Micro finance for small entrepreneurship through 51 FLCs and 106 CFLs. ☐ Our Bank has centralized processing of Trade Finance transactions and other forex business at GIFT City, Gandhinagar. ☐ Bank has implemented TRRACS solution for faster reconciliation of shipping bills and bills of entry on RBI's EDPMS Portal.









Awards and Accolades

☐ PT Bank of India Indonesia, the Subsidiary of our Bank has been ranked as no. 1 bank in Indonesia in the category of "Best Conventional Bank under KBMI I Category' as declared by CNBC Indonesia. ☐ Our Bank was awarded "उत्कृष्ट पुरस्कार" of Digidhan Awards 2021-22 by the Union Ministry of Electronics and Information Technology for achieving top position in overall performance in Digital Payments ☐ Bank has received Infosys "Finacle Innovation Awards 2023" (Gold Winner) under Category of Product Innovation for Product: HMCQR Menu. ☐ Bank has won for "NUMERO UNO" Award in "APY National Championship Cup" campaign from PFRDA for good performance in APY Campaign (01.10.2022 to 14.11.2022).









Awards and Accolades

- ☐ Bank has won "Exemplary Award of Par Excellence" Award in "Circle of Excellence" campaign from PFRDA for good performance in APY Campaign (01.10.2022 to 14.11.2022).
- ☐ Bank has been nominated for "Annual APY Exemplary Award of Excellence" for achieving 162% of Annual APY target (FY 2022-23) from PFRDA.
- ☐ Bank has won "NUMERO UNO" Award in 'Old Age Financial Freedom" Campaign for best performer Bank in PSB (FY 2022-23).







Other **Parameters**

External Ratings and Branch Network

Domestic Long Term Rating			
Rating			
AAA (Stable)			
AA+ (Stable)			
rt Term Rating			
Rating			
A1+			
s Rating			
Rating			
BBB- (Long) / F3			
(Short) (Stable)			

Branch Network	Jun-2022	Mar-2023	Jun-2023
D <mark>ome</mark> stic Branches	5,103	5,131	5,131
- Metro	989	991	992
- <mark>Urban</mark>	820	829	829
- <mark>Semi U</mark> rban	1,457	1,456	1,456
- Rural	1,837	1,853	1,852
- Digital Banking Units	-	2	2
Overseas Branches	22	21	22
Total No. of Branches	5,125	5,152	5,153







Other **Parameters**

Environmental, Social & Governance (ESG) Practices



Environment

- > During the quarter ending Q1FY24, Bank has discounted 8353 Bills on TreDS platform amounting to ₹ 2253 Crore.
- > The new corporate building at BKC is Gold Certified by Indian Green Building Council (IGBC).
- > Under CSR, Bank has given Financial Assistance for plantation of 5700 trees which are planted across 27,000 sq ft. for creation of Ram Van near Bhopal.
- > For Corporate Gifting, Practice of giving small oxygen generating plant instead of flower bouquet or other gift is introduced.



- ▶ Bank has linked 8162 New SHG's to the credit linkage with total sanction limit of ₹. 1139.65 Crore during Q1FY24 and total outstanding to SHG's is ₹. 6639.80 Crore as on Q1FY24.
- During the quarter Bank has financed 22,000 street vendor under PM SVANidhi Scheme, increasing the total beneficiaries to 3,62,000 with credit outstanding of ₹125.88 Crore as on Q1FY24.
- Bank has funded 5 social projects under CSR, amounting to ₹. 78.21 lacs during the Q1 FY24.



Governance

- > Bank is having Board Approved ESG policy in place.
- > Bank is committed to prudent Corporate Governance practices based on transparency, professionalism and accountability.
- ESG metrics are converted into 26 tangible actionable and mapped across 15 stakeholder departments, to improve Banks performance on ESG Metrics.
- > Capacity Building on ESG and Climate Risk has been emphasised by the Bank, across the levels.









Disclaimer

"This presentation has been prepared by Bank of India (the "Bank"), solely for general information purposes, without regard to any specific objectives, financial situations or informational needs of any particular person. Except for the historical information contained herein, statements in this presentation which contain words or phrases such as "is", "aims", "will", "would", "indicating", "expected to", "guidan<mark>ce",</mark> "way forward", "expected", "estimate", "objective", "goal", "strategy", "philosophy", "project" etc. and similar exp<mark>ress</mark>ions or variations of such expressions may constitute 'forward-looking statements'. These forward-looking statements involve a number of risks, uncertainties and other factors that could cause actual results to differ materially from those suggested by the forward-looking statements. Although forward looking statements, contained in this presentation are based upon what Bank believes are reasonable assumptions but these risks and uncertainties include, dynamic and complex internal and external environment, including but not limited to market, business, legal risks / changes in law etc., having bearing on bank's ability to successfully implement its strategy, future levels of non-performing loans, its growth and expansion in business, the impact of any acquisitions, the adequacy of its allowance for credit losses, its provisioning policies, technological implementation and changes, the actual growth in demand for banking products and services, investment income, cash flow projections, bank's exposure to market risks as well as other risks. Bank of India undertakes no obligation to update the forward-looking statements to reflect events or circumstances after the date thereof.

Note: All financial figures in the presentation are from Audited Financials / Limited Reviewed financials based on Management estimates. Any reliance on such financials by anyone shall be at their own risk / responsibility and bank shall not be liable for any loss/gain to any one in any manner whatsoever.







THANK-YOU!