

November 17, 2022

To,
Dy. General Manager
Department of Corporate Services,
BSE Ltd.,
P. J. Towers, Dalal Street,
Fort, Mumbai – 400 001.

To,
The Manager – Listing,
The National Stock Exchange of India Ltd.,
Plot No. C/1, G Block,
Bandra Kurla Complex,
Bandra (E), Mumbai – 400 051.

Ref: Scrip Code: 532296 Ref: Scrip Name: GLENMARK

Dear Madam/Sir,

#### **Subject: Investors Presentation - Glenmark Pharmaceuticals Limited Investor Day 2022**

Further to our communication dated November 11, 2022, attached is a copy of the presentation to be made at Glenmark Pharmaceuticals Limited Investor Day 2022 which is scheduled today at 17:30 IST, in Mumbai.

Kindly take the same on record and acknowledge receipt.

Thanking you

Yours faithfully,
For Glenmark Pharmaceuticals Limited

Harish Kuber
Company Secretary & Compliance Officer

Encl: as above

Glenmark Pharmaceuticals Ltd.

Investor Day 2022



#### **Disclaimer**

This document has been prepared by Glenmark Pharmaceuticals Ltd. and the information, statements and analysis made in this document describing the Company's or its affiliates' objectives, projections and estimates are forward looking statements. Forward-looking statements are all statements that concern plans, objectives, goals, strategies, future events or performance and underlying assumptions and other statements that are other than statements of historical fact, including, but not limited to, those that are identified by the use of words such as "anticipates", "believes", "estimates", "expects", "intends", "predicts", "projects", "aspirations", "goals", "aim", "targets", "promises" and similar expressions.

These statements are based on current expectations, forecasts and assumptions that are subject to risks and uncertainties which could cause actual outcomes and results to differ materially from these statements, depending upon, without limitation:

- General economic and political conditions in our key markets, government policies and other incidental factors;
- Changes in the overall macro-economic parameters including changes in the currency and interest rates either in India and / or globally;
- Ability to successfully implement our strategic plan, including research and development efforts;
- Changes in laws and regulations that apply to the pharmaceutical industry and its suppliers and customers; and
- Increasing competition in and the conditions of our customers, suppliers and the pharmaceutical industry

Actual outcomes may vary materially from those indicated in the applicable forward-looking statements, should one or more of such risks and uncertainties materialize. No representation or warranty, either expressed or implied, is provided in relation to this presentation. This presentation should not be regarded by recipients as a substitute for the exercise of their own judgment. The Company undertakes no obligation to update or revise any forward-looking statements whether as a result of new information, future events or otherwise.

This presentation is property of Glenmark Pharmaceuticals Ltd. Do not alter in any way or reproduce without permission.

### Today's agenda

### The Road to FY27 Glenn Saldanha Chairman and Managing Director Scaling up a Diversified Global Formulations Business **Brendan O'Grady** glenmark Chief Executive Officer – Global Formulation Business From now on ...ichnos... ...ichnos... Cyril Konto, MD President and Chief Executive Officer Resilient Financials at an Inflexion Point glenmark **VS Mani** Executive Director and Global Chief Financial Officer Q&A





### The Road to FY27

### **Glenn Saldanha**

Chairman and Managing Director Glenmark Pharmaceuticals Ltd.

### Glenmark's vision has guided its journey over the last two decades....

#### Glenmark Group, two decades ago



Consolidated revenues: ~ ₹ 1,700 mn<sup>1</sup>



Revenue contribution of ex-India markets: ~8%



Manufacturing facilities: 2 (formulations)



Global employee base: ~1,000



Presence in API: No

Presence in NME Research: No

To emerge as a

Leading,
Integrated,
Research-led,
Global
pharmaceutical company

### Glenmark's vision has guided its journey over the last two decades....

#### Glenmark Group, today



#### Leading

Consolidated revenues in FY22: ₹ 123,049 mn

14th largest<sup>1</sup> and amongst the fastest growing in the Indian market

**15th largest<sup>2</sup>** generic company by prescriptions filled in the USA

**5th largest**<sup>3</sup> Indian generic company in Europe

**~10 million<sup>4</sup> COVID patients** globally prescribed with FabiFlu<sup>®</sup> (favipiravir)



#### **Integrated**

End-to-end R&D capabilities: API, generic formulations (conventional & complex), specialty and NME

14 manufacturing facilities across formulations and API in 4 continents

4 R&D centers covering the entire value chain

Spin-off, IPO of API business →
Glenmark Life Sciences Ltd.



#### Research-led

Initiated **NME research** in 2002; signed **~\$300 mn** worth of outlicensing deals since

Spun-off biologics research in to US-based biotech → Ichnos Sciences, Inc.

6 innovative assets in clinical development across the group

**Ryaltris®:** first global specialty brand launched in multiple markets

Multiple "first in the world" and "first in market" launches across regions (e.g. remogliflozin, Ryaltris®)



Global

Global diversified formulations business built organically with commercial presence in 80+ countries

~55% contribution to revenue coming from branded markets<sup>5</sup>

**Dermatology, Respiratory, Oncology:** clear focus on three core therapeutic areas globally

Numerous ongoing **global partnerships** with leading companies such as Hikma, Almirall, etc.

3. As per IQVIA MAT June 2022

### Strategic restructuring for sharper focus on our three businesses









Primarily focused on building a global formulation business with branded, generics, and OTC segments in therapy areas of Dermatology, Respiratory and Oncology



Focused on manufacturing and marketing of API products across all major markets globally



(US based; 100% subsidiary)

Innovation biotech company focused on development of novel biological molecules as potential treatment options for Oncology

### Prudent capital allocation to drive future growth ...



#### **Business Growth and Expansion**

#### **MOVE FURTHER UP THE VALUE CHAIN**

- Increase revenue contribution of branded markets from current ~55%
- Launch additional global **branded** products
- Increase revenue contribution from complex generics
- Reduce dependence on pureplay generic portfolio / markets
- Commercialize innovative assets (from GPL / Ichnos pipeline) post FY27, organically and/or through partnerships

#### **FOCUS ON CORE THERAPY AREAS**

- Maintain stronghold in **Dermatology** across regions; continue expansion in OTC
- Expand Respiratory franchise globally through branded and generic product launches
- Continue launch of branded and generic products in **Oncology** across markets
- Continue cutting-edge innovation in **Oncology** through Ichnos / GPL R&D pipelines → 3 PoCs expected in CY23

PoC: Proof of Concept

LatAm: Latin America



#### **Strengthen Financial Metrics**

#### **OPTIMIZE RISK ACROSS INNOVATION**

- **Optimize** R&D investments going forward between innovation and core business
- Continue **reduction** of overall GPL investment into Ichnos
- R&D investments to be funded via partnerships across the innovation portfolio
- Utilize out-licensing, cocommercialization business models for high investment opportunities

#### **BUILD A RESILIENT FINANCIAL PROFILE**

- Continuously improve margin profile across markets (e.g. LatAm, Europe) via operating leverage, launch of Ryaltris®, lower R&D expenses
- Judicious spend on fixed assets and R&D to support future business requirements
- Focus on free cash generation and **debt** reduction
- Monetize Ichnos via external capital raise and partnerships

### ... with clear targets to create shareholder value

Double digit revenue growth over next 4 years

Continuous improvement in EBITDA margin

Zero net debt by FY26

22% ROCE<sup>1,2</sup> by FY27

Evaluate enhancing dividend pay-outs, share buybacks over the next 4 years

<sup>1.</sup> ROCE: Earnings Before Interest & Tax (EBIT) / Capital Employed

<sup>2.</sup> Capital Employed = Tangible Net Worth + Total Debt + Deferred Tax Liability

### Committed to Sustainability across all our operations globally

#### **Our ESG ambitions**



#### **Environmental**



#### Social



#### **Governance**

Become carbon neutral by 2030\*

Achieve water neutral operations by the year 2025\*\*

Zero waste to landfill at all our plant locations by the year 2027

16 global safety programs by 2023

Aspire to impact 3 million lives by 2025

Deepen global presence and deliver quality affordable in new markets

Continue focus on gender equality and diversification

Maintain an ethical business culture to drive robust governance practices beyond compliance

Continue maintaining high quality products and product transparency



4<sup>th</sup>
Consecutive
Year

1 of 4 Indian Pharma 1 of 15
Indian
Companies

Top 10 % ile Continuous score improvement

<sup>\*</sup> Covers Scope 1 and Scope 2 emissions only

<sup>\*\*</sup> for GPL only (excluding GLS)

#### **Glenmark in FY27**

- + ~2/3rd of consolidated revenue to be contributed by branded products / markets
- + Commercial launch of **1 innovative asset** between GPL and Ichnos (either on our own or via partners)
- + Ensure Ichnos is self-funded (through partnerships, external capital raise / listing)
- + Continue to support GLS through majority ownership
- + Continue to have global manufacturing footprint
- + Be at the forefront of **sustainability** through continuous monitoring of ESG targets
- + Generate **shareholder value** through strong return metrics



# Scaling up a Diversified Global Formulations Business

### **Brendan O'Grady**

CEO – Global Formulation Business Glenmark Pharmaceuticals Ltd.

### Focused and differentiated approach to ensure sustained growth

#### **Global Formulation Business**

#### Branded, Generics, OTC

Revenue Contribution<sup>1</sup>

**Business** Model

**Key Markets** 

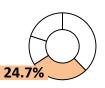
Key Therapy Areas **INDIA** 



Branded, OTC

India

Dermatology, Respiratory, Cardiac, Diabetes, Oncology **NORTH AMERICA** 



Generics, OTC

USA, Canada

Dermatology, Respiratory

**EUROPE** 

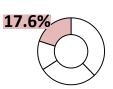


Generics, Branded

Generics: WEU Branded: CEE

Respiratory

**ROW** 

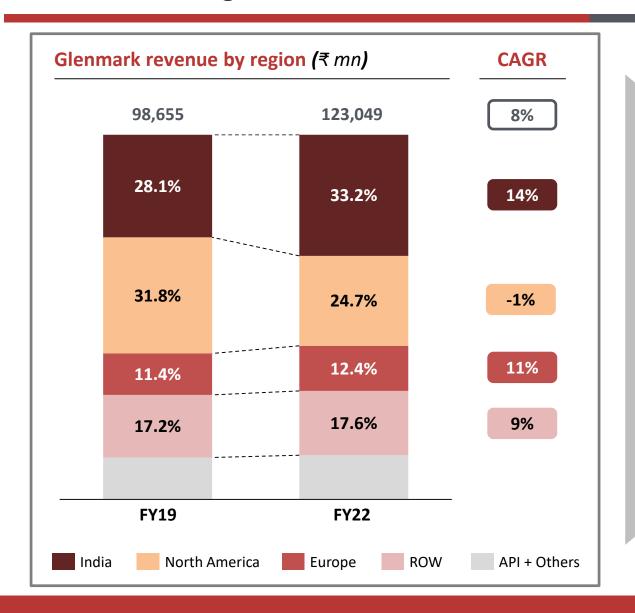


**Branded** 

RCIS, Asia, LatAm, MEA

Dermatology, Respiratory, Oncology

### Robust revenue growth with branded markets being key drivers



70% of our key markets / clusters outperformed the covered market<sup>1</sup>

ROW growth led by launch of Respiratory portfolio and expansion in existing markets

US contribution declining due to pricing pressure / increased competition in base business

1. As per IQVIA MAT March 2022 and IQVIA MAT May 2022

### Strategic levers to achieve future growth targets

**6** Drive Operating Leverage

Continue to gain scale to improve profitability and free cash generation

**5** Build Global Brands

Increase revenue share of Ryaltris® to 4-5% by FY27

Launch other candidates as global brands

4 Focus on Core Therapies

Remain focused on the three core therapy areas, while increasing product complexity **1** Enhance Market Penetration

Consolidate presence and strengthen position in existing markets

2 Shift in Regional / Product Mix

Sustain strong growth in India, ROW and Europe

Target 2/3rd revenue contribution from branded markets

**Sustain Market Leading Growth** in India

。 H.I.

Expanding presence in select therapy areas → increasing market share rankings

# Optimizing capital allocation to ensure increasing contribution from high growth / return regions

Increasing focus in high growth regions

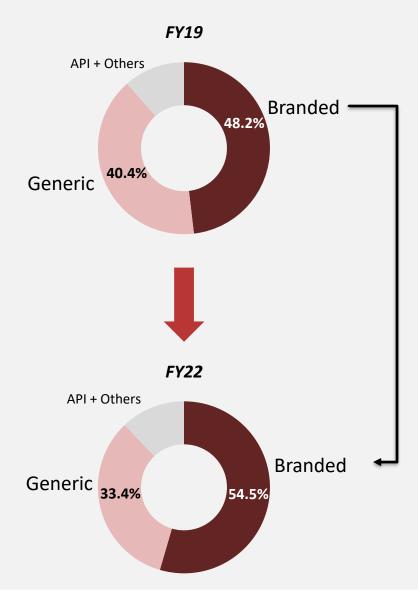
- Focus on high margin play → Branded, OTC
- Portfolio & field force expansion to increase coverage in branded markets
- Increased share of India, ROW and the EU regions going forward

Optimizing investments in generic markets

- Targeting improvement in overall returns from generic markets
- Focusing on quality of generic product filings, rather than quantity

#### *Increasing contribution from branded markets*

#### Market Wise Revenue Share



# Targeting to increase share of Respiratory and Oncology while maintaining stronghold in Dermatology

#### **Dermatology**

#### Legacy therapy

- Maintain stronghold across regions
- Continue expansion of products in cosmetology
- Accelerate growth of OTC business in select markets via key brands

#### Respiratory

Emerging therapy with development of complex products

- Expand presence across acute & chronic sub-segments
- Leverage launch of Ryaltris® to position Glenmark as a global Respiratory player
- Build a portfolio of complex products for Asthma and COPD

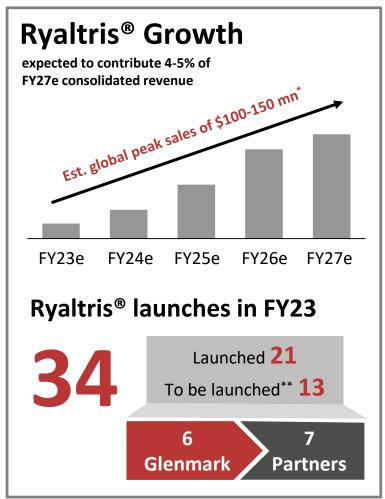
#### Oncology

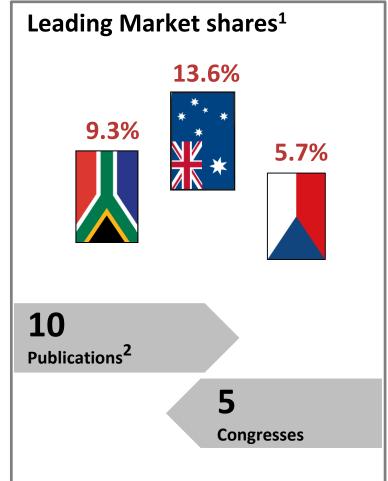
Innovation driven cutting-edge research

- Continue launch of branded / generic products globally
- Continue development of innovative assets
- Focus on partnerships to move pipeline forward toward commercialization

### Global Respiratory portfolio will be a key growth driver in future years

#### Ryaltris<sup>®</sup>





#### Other Branded / Generic Portfolio

#### India + ROW

- **1** Top 5 in the Respiratory segment in India<sup>3</sup>
- $\blacksquare$  Top 3 in the expectorant market in Russia<sup>3</sup>
- Currently marketing 4 branded Respiratory products in Brazil + filed 3 more products that are awaiting approval

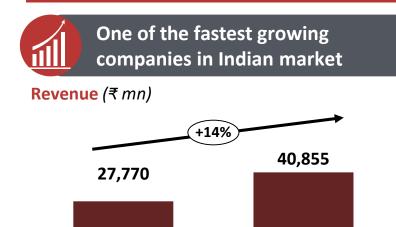
#### **USA**

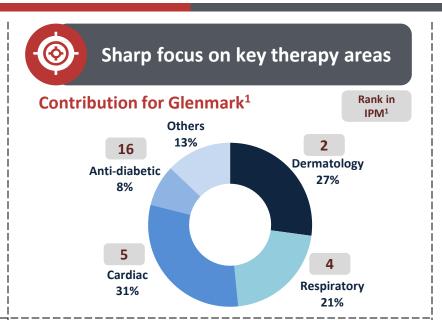
- ☐ gx Flovent® pMDI: CY23 filing
- **」** gx \_\_\_\_ pMDI: CY23 filing
- ☐ 1 gx product filing each year: post FY24

#### **Europe**

- ☐ Commercial portfolio of Ryaltris® (mometasone / olopatadine NS), Soprobec® (beclomethasone MDI), Salmex® (salmeterol / fluticasone DPI) and Tiogiva® (tiotropium DPI)
- ☐ Additional 1-2 filings in FY23 / FY24

### India – sustained market beating growth through therapy focus and brand building







8 Brands¹ ₹ 1,000 mn+ 13 Brands¹
₹ 500 mn+

9 Brands<sup>1</sup> in IPM Top 300

#### ₹ 100 mn+ Brands in Key Therapies<sup>1</sup>

Therapy	2018	2022		
Anti Diabetic	5	8		
Cardiac	10	11		
Derma	23	26		
Respiratory	4	8		
Total	50	66		

1. IQVIA MAT September 2022

### Supporting the OTC thrust



**FY19** 

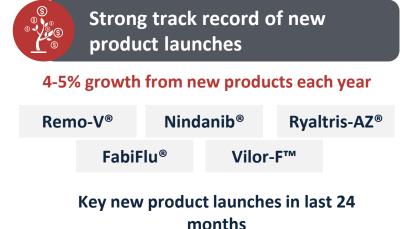
Franchise has grown from ~ ₹ 600 mn to ~ ₹ 1800 mn from FY19-22

**FY22** 

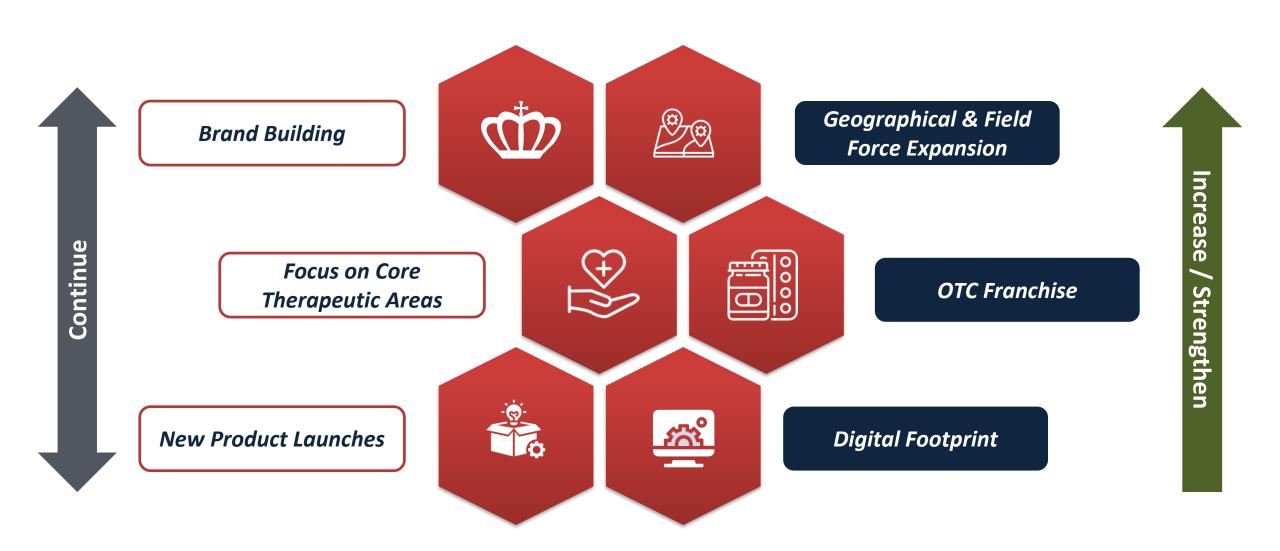
Focus on switching brands from Rx to OTC



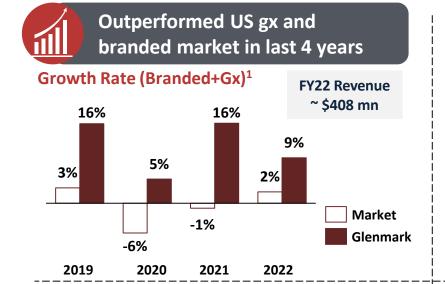
Key Brands: Candid® Powder, Scalpe® and La Shield®

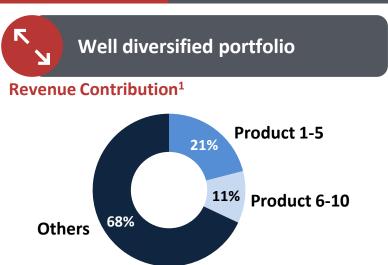


### India – strategic levers going forward



### North America – sustained presence backed by a well diversified portfolio







~80% of product marketed are in Top 3

Of the 141 marketed Products:

- Ranked #1 in 53 (38% of Portfolio)
- Ranked #2 in 41 (29% of Portfolio)
- Ranked #3 in 18 (13% of Portfolio)

Glenmark is a Top 3 in 112 Products<sup>1</sup>



### Focused on continuous quality improvement

- Working on remediating Monroe and targeting commercialization of sterile injectable portfolio in FY24
- Engaged to resolve import alert at Baddi
- Continuously strengthening quality across all manufacturing sites



### Successful rate of product launches in the last 5 years

- Filed >60 products; received approval for 91 products in last 5 years
- Of the approved product list, 78
   products were launched in same period
- ~86% product launch from the list of approved product



### Filed more than 220 ANDAs with the US FDA

- 177 ANDAs authorized for distribution
- 46 products pending approval in the US
- 20 approvals pending are PARA IV filings
- 4th most number of CGT approvals so far\*

### North America – calibrated approach to growth through differentiated launches

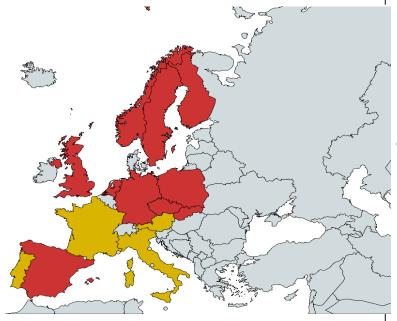
**FY24e** FY25e **FY26e FY27e** Monroe Injectable Portfolio 8-10 products with market size of \$2+ billion **Drug Device Combinations Key Launches** 2-3 products with market size of \$900+ mn Generic Respiratory Portfolio 3-4 products with market size of ~\$3 billion Scale up and Increase Contribution from OTC Portfolio Other Growth **Enhance Presence in Institutional Business Drivers Grow Canada Operations** 

### **Europe – one of the fastest growing regions for Glenmark**

Glenmark Europe covers 4 out of the 6 major markets directly

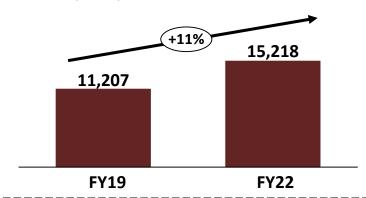
Glenmark Presence

3<sup>rd</sup> Party business



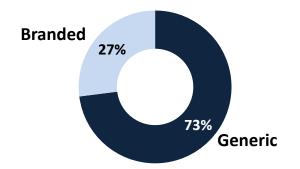
One of the fastest growing regions with 10%+ CAGR

**Revenue** (₹ mn)



Increasing share of branded in the overall product mix

Generic vs. Branded (FY22)<sup>1</sup>



Focused portfolio approach to maximize value creation

- Market potential and alignment with strategy (coverage market, therapeutic area)
- Complementing the in-house pipeline with strategic in-licensing of novel / first time opportunities
- Time to market → target day 1 launches post patent expiries







1. Internal estimates

### **Europe – therapy area focus and market expansion will be key growth drivers**



#### Respiratory

- Continue to gain market share in the core Respiratory brands launched across Europe
- Launch additional branded products through combination of in-house and in-licensing portfolios



### Market Expansion

- Gain scale in markets wherein Glenmark is already present
- Expand product offerings across both generic and branded portfolio
- Explore expansion in key large markets (e.g. Italy)



#### **Profitability**

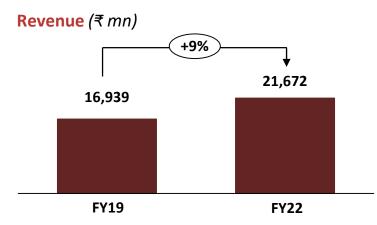
- Increase profitability through continous portfolio optimization
- Significantly improve EBITDA margin via operating leverage and greater contribution from branded products

### **Rest of World – fast growing branded market with high returns**



**Key highlights across all regions** 





Base business (excluding COVID portfolio) growing at 20%+ in H1 FY23

- 1. IQVIA Market Prognosis 2021-2026 (May 2022)
- 2. As per IQVIA data as of August 2022
- 3. As per IQVIA data as of June 2022 for the Philippines, Malaysia and Sri Lanka
- 4. As per IQVIA data as of June 2022

#### Russia + CIS

- Overall market opportunity in key countries: \$8-10 bn<sup>1</sup>
- Glenmark growth beat relevant market growth by 3x in Russia in FY22<sup>2</sup>
- Strong focus in Dermatology and Respiratory; currently ranked 3rd in expectorants market<sup>2</sup>

#### Asia

- Overall market opportunity in key countries: \$8-10 bn<sup>1</sup>
- Ranked 6th in overall CVM and ranked 1st in Dermatology<sup>3</sup>
- 20% of sales contributed by differentiated / innovative new launches (SKU's)<sup>3</sup>

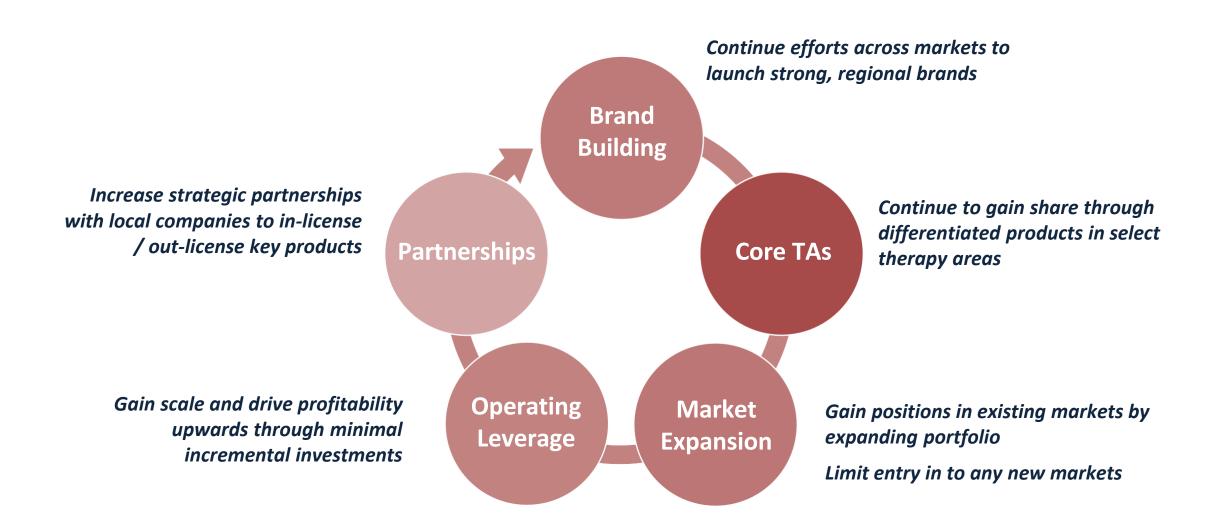
#### **MEA**

- Overall market opportunity in key countries: \$13-15 bn<sup>1</sup>
- Establishing leadership position in Dermatology and Respiratory in South Africa
- Ranked 3rd largest company overall and 1st in CVM in Kenya<sup>4</sup>
- 9 brands with \$1 mn+ annual sales<sup>4</sup>

#### **LatAm**

- Overall market opportunity in key countries: \$65-70 bn<sup>1</sup>
- Presence across most large markets such as Brazil, Mexico and Argentina; Ranked amongst top 10 generic companies in overall CVM in both Brazil and Mexico<sup>4</sup>
- Respiratory and Oncology key growth drivers

### Rest of World – target growth of 20%+ CAGR over the next four years





# From now on ...ichnos...

Cyril Konto, MD
President and CEO
Ichnos Sciences, Inc.

# From now on ...ichnos...

GLENMARK INVESTOR DAY

November 17<sup>th</sup>, 2022

Cyril Konto, MD Chief Executive Officer

### Our Mission:

To provide curative therapies that extend and improve lives of cancer patients.

### Our Vision:

We dare to imagine a world where cure is possible.

### Proprietary BEAT® Platform

Development of Full-Length Multispecific Therapeutic Antibodies

### Clinical-Stage Oncology Assets

ISB 1342 (CD38xCD3) BEAT 1.0 Bispecific

ISB 1442 (CD38xCD47) BEAT 2.0 Biparatopic Bispecific

### Autoimmune Assets for Partnering

ISB 880 IL-1RAP Antagonist in Phase 1, Licensed to Almirall in December 2021

Telazorlimab OX40 Antagonist Successfully Completed Phase 2b, Ongoing Discussions

### **77** Ichno-genius

Experts in End-to-End Biotechnology Drug Development

Led by an Accomplished Leadership Team

**US and Switzerland** 

### 3 Discovery-Stage Assets

ISB 2001 (BCMAxCD38xCD3) Trispecific Antibody

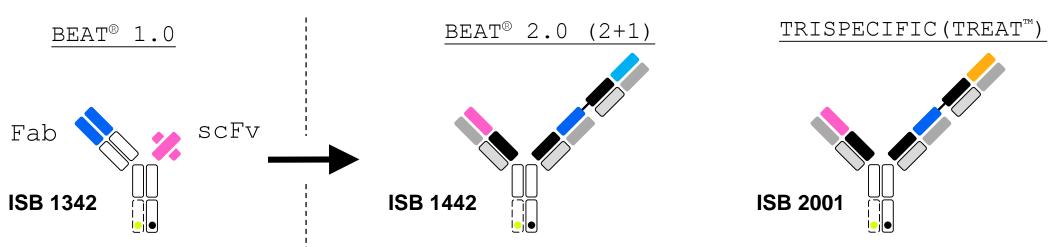
Expansion to Solid Tumors with ISB 2004 and ISB 2005

### One

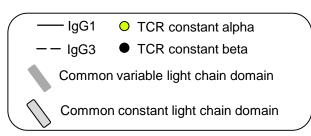
## ...ichnos...

More information on www.ichnossciences.com

# $\mathsf{BEAT}^{\scriptscriptstyle{(\!g\!)}}$ Enables Production of Multispecific Antibodies with Competitive Developability Properties



- Versatile and quick to engineer
- Not suited for trispecific format



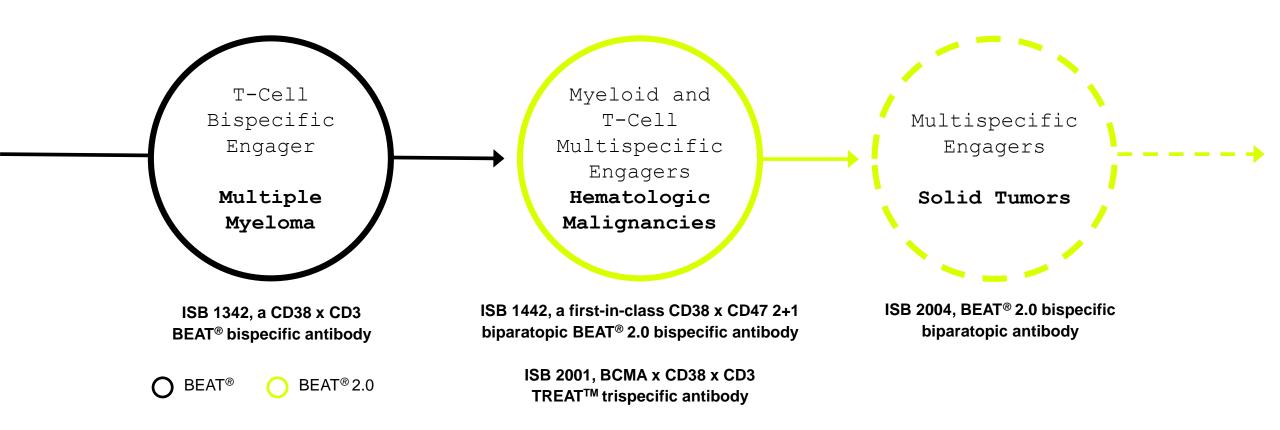
BEAT®: <u>B</u>ispecific <u>E</u>ngagement by <u>A</u>ntibodies based on the <u>T</u>CR TREAT™: <u>Tr</u>ispecific <u>E</u>ngagement by <u>A</u>ntibodies based on the <u>T</u>CR

Enables design and development of bi/multispecific antibodies that unlock new biology (e.g., T cell, NK cells, macrophage engagers) by optimizing:

- Affinity: low-medium-high combinations
- **Epitope**: target/test several epitopes
- Architecture: avidity, immune synapse size
- Fc function: T cell: silent; non T cell: active enhanced
- Improved druggability and developability rapid engineering

31

# Strategy Starts with a Validated Target in Multiple Myeloma, Then Expands



BEAT®: <u>B</u>ispecific <u>E</u>ngagement by <u>A</u>ntibodies based on the <u>T</u>CR TREAT™: <u>Tr</u>ispecific <u>E</u>ngagement by <u>A</u>ntibodies based on the <u>T</u>CR

32

# Diversity of Immune Cell Engagement and Indications Across Hematologic and Solid Tumors

ASSET / LAUNCH (CY, US)	DESCRIPTION	PRECLINICAL	PHASE 1	PHASE 2	PHASE 3	STATUS / NEXT MILESTONE
Products						
ISB 1342 Expected 2026 Launch	CD38 x CD3 BEAT® 1.0 bispecific antibody	Multiple Myeloma; T-ALL under consideration*	*			PHASE 1 ORPHAN DRUG POC Q1 CY23
ISB 1442 Expected 2027 Launch	CD38 x CD47 BEAT® 2.0 bispecific antibody	Multiple Myeloma, Phase 1 Myeloid Leukemia (AML) to				PHASE 1 POC Q2 CY23
ISB 2001 Expected 2028 Launch	BCMA x CD38 x CD3 TREAT <sup>TM</sup> trispecific antibody	Multiple Myeloma				IND-ENABLING STUDIES POC Q2 CY24
Candidates						
ISB 2004	BEAT® 2.0 bispecific antibody	Solid Tumors/ Hematologic Malignancies	 			DISCOVERY
ISB 2005	NK-cell engaging multispecific antibody	Solid Tumors				DISCOVERY

<sup>\*</sup> Will be advanced with a partner For collaboration, email us at: Partnership@IchnosSciences.com POC: Proof-of -Concept

# Accelerate Oncology Assets and Platform Development Through Licensing and Partnerships



Asset or BEAT Platform Deal Types:

- Co-development (shared costs)
- Out-licensing
- Global rights
- Regional rights

For collaboration, email us at Partnership@IchnosSciences.com

#### Unmet Market Needs and Commercial Environment

#### Multiple Myeloma

#### UNMET NEEDS

Poor Outcome for Triple Refractory Patients<sup>1</sup>:

- 31% Overall Response Rate with subsequent therapy
- 9 months median Overall Survival
- 3 months median Progression Free Survival
- Patients may cycle through many combinations and classes of drugs over 10 or more years

#### Acute Myeloid Leukemia

#### UNMET NEEDS

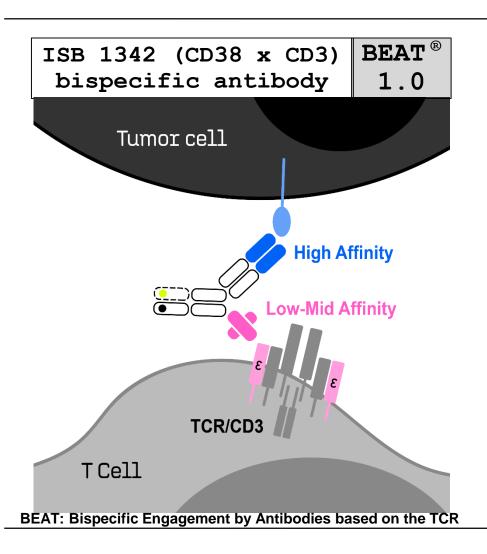
- 2/3 patients will go into remission, but 1/2 will relapse<sup>2</sup>
- Options for 2L treatment are not viewed positively<sup>3</sup>
- No single standard therapy for relapsed/refractory patients
- Few options in late-stage development for AML

<sup>&</sup>lt;sup>1</sup> Gandhi UH et al. Leukemia 2019; 33: 2266–75

<sup>&</sup>lt;sup>2</sup> American Cancer Society

<sup>&</sup>lt;sup>3</sup> Internal Assessment, Innovation Partners

### ISB 1342 (CD38 x CD3) Bispecific Antibody: Potential First-in-Class Therapy in Relapsed/Refractory Multiple Myeloma



#### KEY ATTRIBUTES

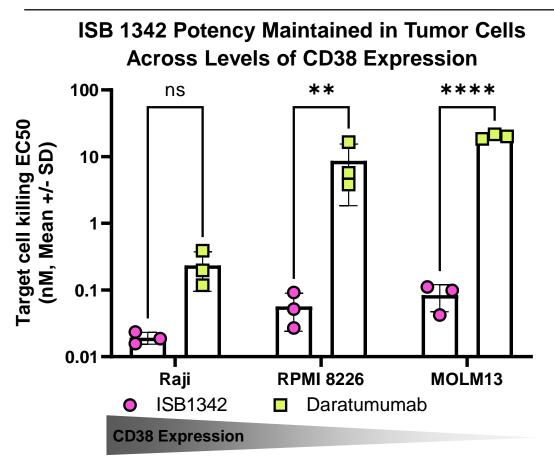
- CD38 is expressed on the surface of multiple myeloma cells and is a validated target
- ISB 1342 is a bispecific antibody that redirects T cells to kill CD38-expressing tumor cells in an MHC-antigen-independent manner
- ISB 1342 binds to a proprietary anti-CD38 epitope, which is different from that of daratumumab or isatuximab
- ISB 1342 is designed to overcome:
  - + Daratumumab resistance by killing low CD38-expressing tumor cells
  - + Resistance to CDC and ADCC mediated by daratumumab

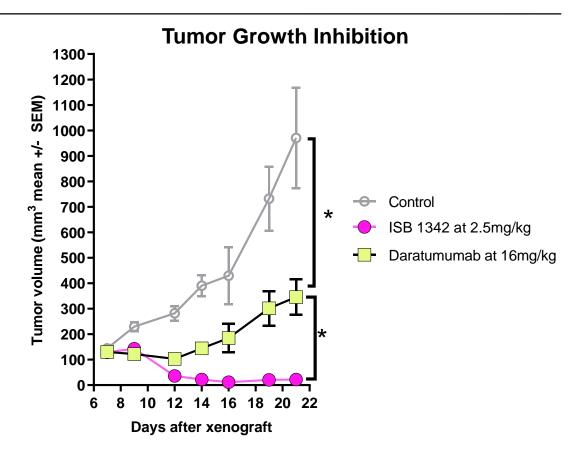
MHC: Major histocompatibility complex, CDC: Complement-Dependent Cytotoxicity ADCC: Antibody-Dependent Cell-mediated Cytotoxicity

36

GLENMARK INVESTOR DAY ...ichnos... NOVEMBER 17, 2022

### ISB 1342 Demonstrates Superior Potency to Daratumumab In Vitro and Improved Tumor Growth Inhibition In Vivo

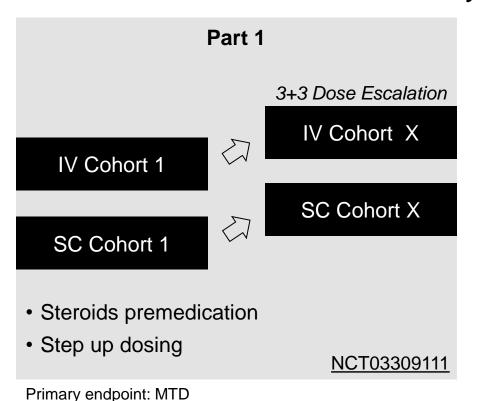




NOD-SCID mice were xenografted subcutaneously with human peripheral blood mononuclear cells and Daudi cells. ISB 1342 or daratumumab were injected intravenously weekly when tumor reached 100 mm<sup>3</sup> and tumor growth monitored over two weeks.

# Dose Escalation and Expansion Study Ongoing at Major Cancer Centers in US and France

### ISB 1342-101 Study in Triple Refractory Patients with R/R MM



For collaboration, email us at Partnership@IchnosSciences.com

Proof-of-Concept for BEAT® in Clinic

### Further Development

### **Part 2 Dose Expansion**

 Pivotal single arm Phase 2 study in R/R MM, monotherapy in 4<sup>th</sup> line

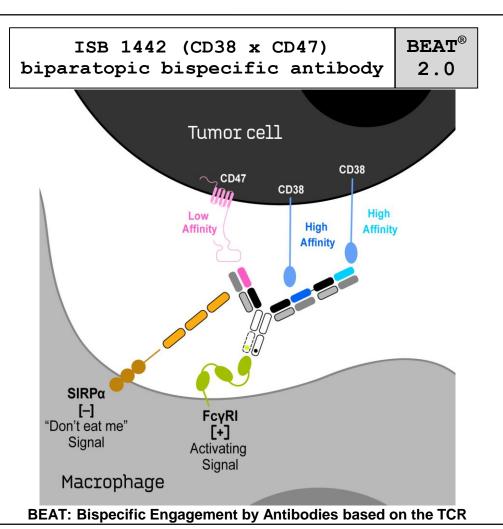
#### **Other Studies:**

- Phase 2 combination studies
- Phase 2 in other CD38-expressing hematologic malignancies

Primary endpoint: ORR

GLENMARK INVESTOR DAY ...ichnos... NOVEMBER 17, 2022

## ISB 1442 Redirects Myeloid Cells to CD38+ Tumors and Overcomes Mechanisms of Resistance to Daratumumab



#### KEY ATTRIBUTES

- Dual binding to CD38 and CD47 epitopes, increasing avidity relative to daratumumab
- Two Fab regions drive binding to distinct CD38 epitopes that don't compete functionally with daratumumab
- One arm blocks CD47-SIRPa binding on tumor cells to enhance ADCP
  - + Enhanced phagocytosis by blocking CD47 and increasing activation signaling through FcγR binding
  - CD47 is over-expressed by hematologic tumors and associated with a worse prognosis
  - Reduced potential for antigen sink with lower-affinity Fab binding to CD47 expressed on normal cells
- Potent ADCC, CDC and ADCP based on optimized affinity, architecture/avidity and enhanced Fc function

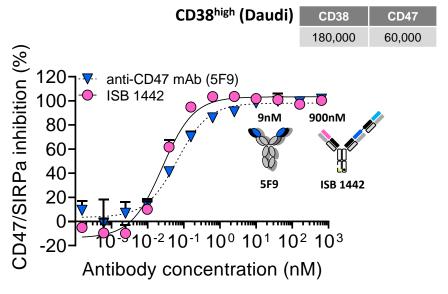
ADCP: Antibody-Dependent Cellular Phagocytosis

39

Data presented at American Society of Hematology 2021 Annual Meeting. Author, Stefano Sammicheli, et. al

### ISB 1442 Shows Superior Tumor Cell Killing Compared to Magrolimab and Daratumumab Monotherapies or Combination

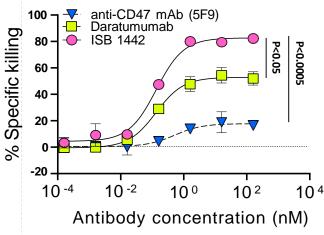
### **Blocks CD47/SIRPα Interactions**



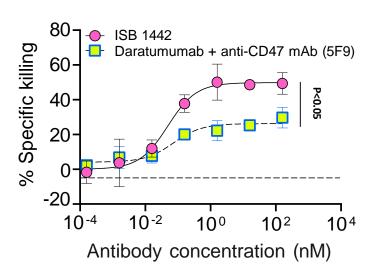
Statistics: Tukey's multiple comparison test.

Middle and right graphs: Multiple Mode of Action Killing assay run in the presence of irrelevant competing IgGs from serum, more closely representing what happens in vivo

# Higher Killing Compared to Anti-CD47 (5F9) and Daratumumab Monotherapy



# Higher Killing Compared to Combination of Anti-CD47 (5F9) and Daratumumab



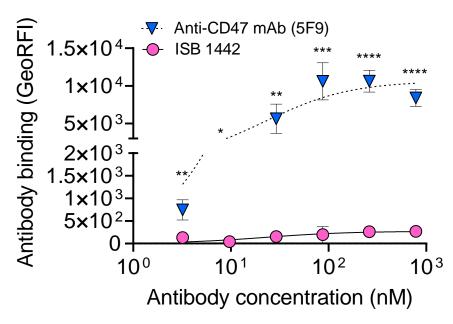
40

 The enhanced Fc in ISB 1442 activates macrophages regardless of the presence of competing IgGs, resulting in greater monotherapy efficacy than anti-CD47 (5F9)

Data presented at American Society of Hematology 2021 Annual Meeting. Author, Stefano Sammicheli, et. al

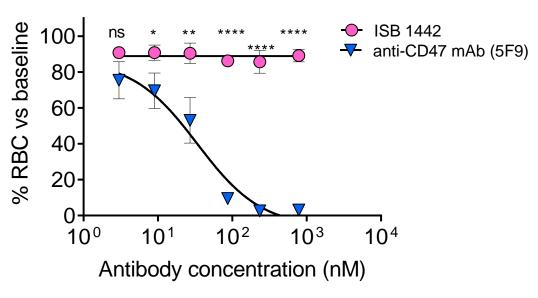
ISB 1442 Only Binds to CD47 After Engaging CD38, Reducing Potential For On-Target, Off-Tumor Depletion of Red Blood Cells

### **Reduced Binding to RBC**



Statistics: 2-way ANOVA with multiple comparisons.

### **Minimal RBC Depletion**

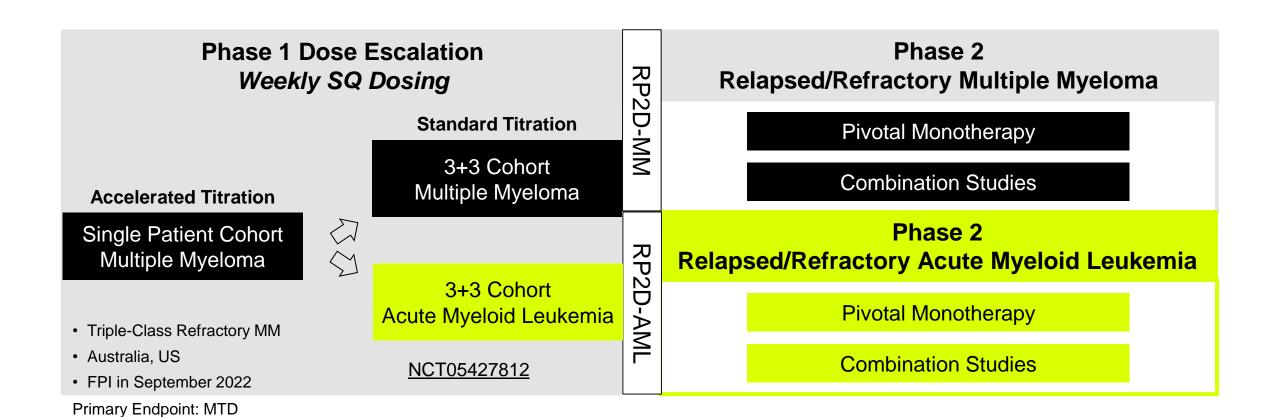


Statistics: 2-way ANOVA with multiple comparisons.

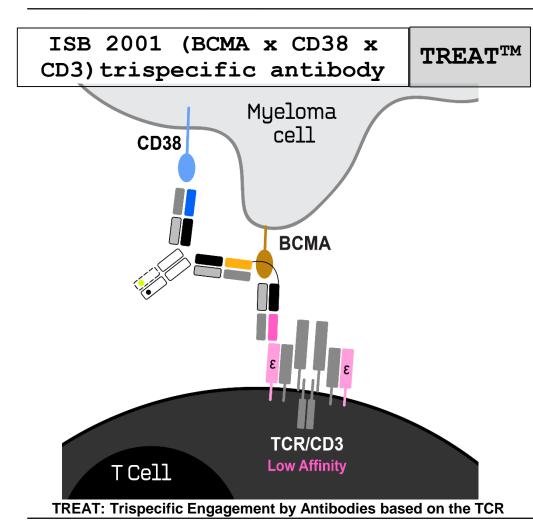
ns  $p \ge 0.05$ ; \* p < 0.05; \*\* p < 0.01; \*\*\* p < 0.001; \*\*\*\* p < 0.0001

Data presented at American Society of Hematology 2021 Annual Meeting. Author, Stefano Sammicheli, et. al

# ISB 1442: Phase 1/2 Study in Multiple Myeloma Followed by Acute Myeloid Leukemia



### ISB 2001 is First TREAT<sup>TM</sup> Trispecific Antibody For Relapsed/Refractory Multiple Myeloma



#### KEY ATTRIBUTES

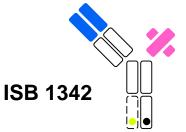
- BCMA and CD38 are expressed on the surface of multiple myeloma cells and are clinically validated targets
- ISB 2001 combines three proprietary Fab arms binding to CD3 $\epsilon$  on T cells, and to BCMA and CD38 on myeloma cells
- In vitro studies showed increased killing potency of tumor cells compared to all tested antibodies, including currently approved and investigational multiple myeloma therapies
- In vivo studies in multiple myeloma models also show superior potency relative to antibodies for the treatment of multiple myeloma
- ISB 2001 redirects CD3+ T lymphocytes to kill tumor cells expressing from low to high levels of both BCMA and CD38
- With two different tumor-associated antigens, ISB 2001 has increased binding specificity to multiple myeloma cells due to enhanced avidity-based binding
- IND-enabling studies are ongoing, and a first-in-human study is expected to start in 2023

MHC: Major histocompatibility complex, CDC: Complement-Dependent Cytotoxicity ADCC: Antibody-Dependent Cell-mediated Cytotoxicity

# ASH 2022 Presence: Second Consecutive Oral Presentation, Three Posters and a Booth

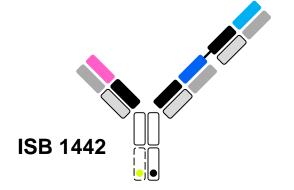
Title	Presenter	Туре	Date	Time (CT)
ISB 2001, a First-in-Class Trispecific BCMA and CD38 T Cell Engager Designed to Overcome Mechanisms of Escape from Treatments for Multiple Myeloma By Targeting Two Antigens (link)	Mario Perro, PhD	Oral	Saturday 10 DEC	Presentation Time: 5:00 PM Session Time: 4:00 PM - 5:30 PM
Initial Results of Dose Escalation of ISB 1342, a Novel CD3xCD38 Bispecific Antibody, in Patients with Relapsed / Refractory Multiple Myeloma ( <u>link</u> )	Sanjay Mohan, MD	Poster	Sunday 11 DEC	6:00 PM - 8:00 PM
Preclinical Evaluation of ISB 1442, a First-in-Class CD38 and CD47 Bispecific Antibody Innate Cell Modulator for the Treatment of AML and T-ALL ( <u>link</u> )	Stefano Sammicheli, PhD	Poster	Sunday 11 DEC	6:00 PM - 8:00 PM
A Phase 1/2, First-in-Human, Multicenter, Open-Label, Dose Escalation and Dose-Expansion Study of Single-Agent ISB 1442 in Patients with Relapsed/Refractory Multiple Myeloma (link)	Tony Jiang, MD, PhD	Poster	Monday 12 DEC	6:00 PM - 8:00 PM

Summary of Key
Assets and
Inflection
Points

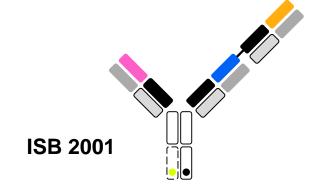


Mechanism

CD38 X CD3 BEAT® BISPECIFIC ANTIBODY



CD38 X CD47 BEAT® BIPARATOPIC BISPECIFIC ANTIBODY



BCMA X CD38 X CD3 TREAT™
TRISPECIFIC ANTIBODY

Target Indication(s)

Multiple Myeloma

Multiple Myeloma and Acute Myeloid Leukemia (AML) Multiple Myeloma

Market Size (2022)<sup>1</sup>

\$21.8 Billion Multiple Myeloma (2022 est.)

\$1.7 Billion AML (2022 est.)

**Next Inflection Point** 

POC Q1 CY 2023

POC Q2 CY 2023

POC Q2 CY 2024

**Potential Launch** 

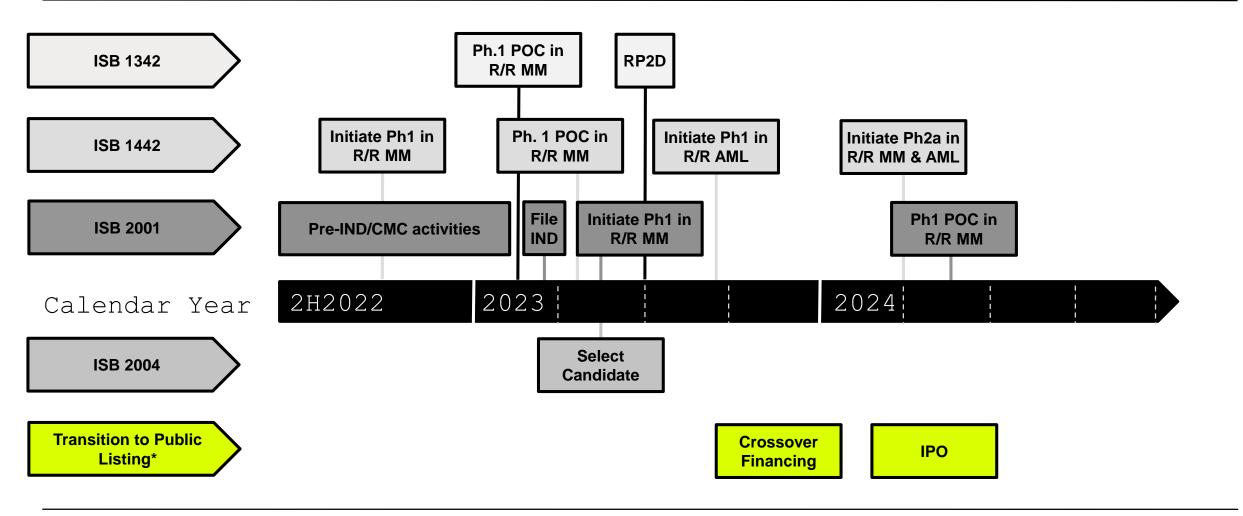
CY 2026

**CY 2027** 

CY 2028

<sup>&</sup>lt;sup>1</sup> Evaluate Pharma

# Ichnos is Poised to Hit Key Inflection Points in Calendar Year 2023 and Beyond



<sup>\*</sup> Subject to market conditions

### Key Priorities Before March 2023









Proof-of-Concept ISB 1342 and/or ISB 1442

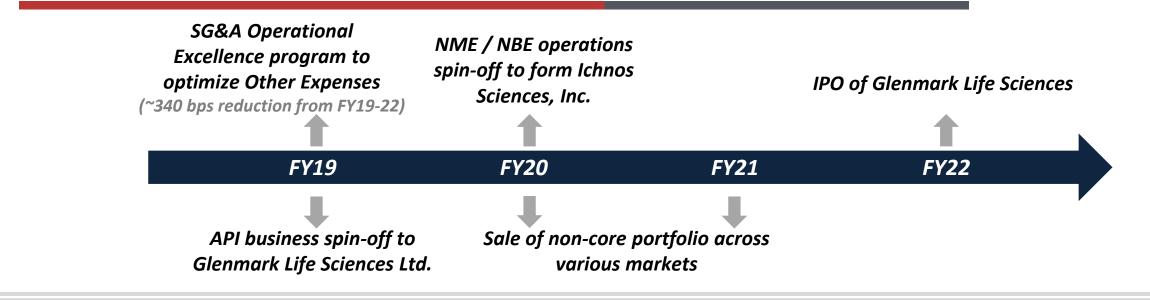
CTN/IND Filing ISB 2001 Close One Oncology Partnership Target \$5MM Monthly Burn Rate

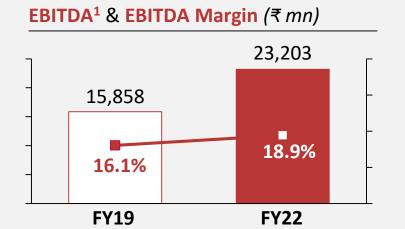


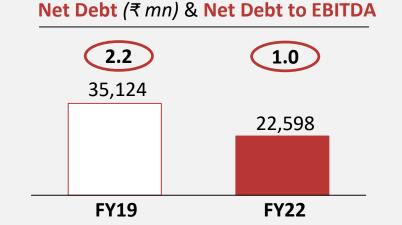
# Resilient Financials at an Inflection Point

VS Mani
Executive Director and Global CFO
Glenmark Pharmaceuticals Ltd.

### **Enabling a resilient global business by strengthening the balance sheet**





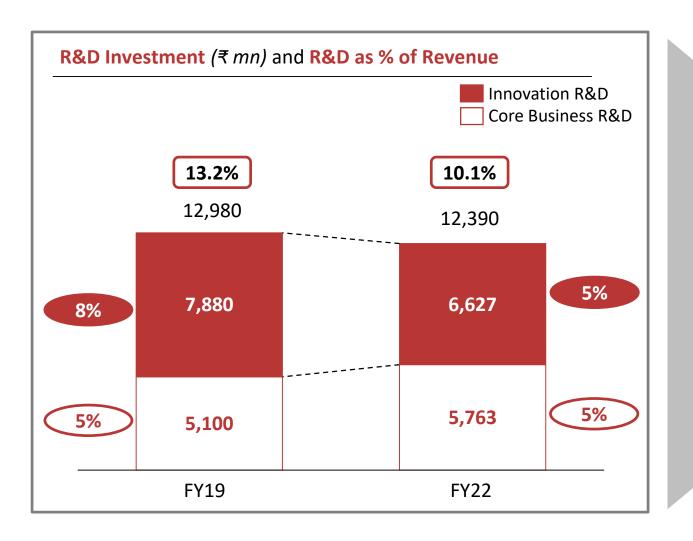


#### **Credit Rating Upgrade**

Rating Agency	2020	2021
India rating	AA-, Stable	AA-, Positive
S&P	BB-, Stable	BB, Stable
CRISIL	AA-, Stable	AA-, Positive
Fitch	BB, Stable	BB, Stable

<sup>1.</sup> Reported EBITDA before exceptional items and excluding other income

### Overall R&D investments have been right-sized in the last four years

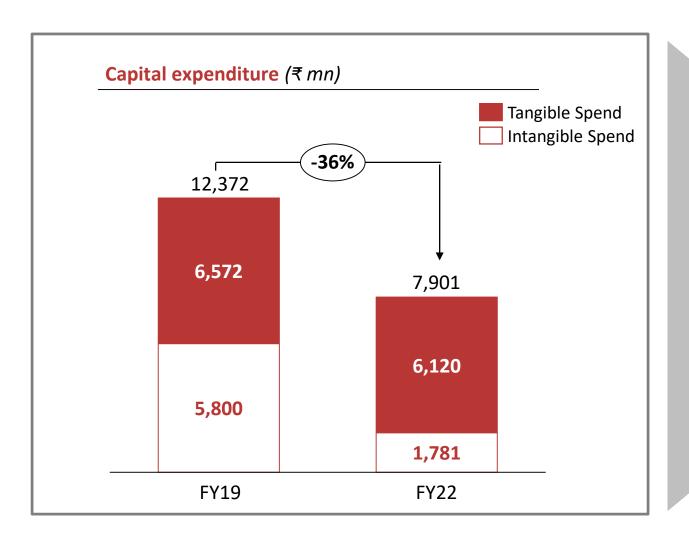


Core Business R&D spend sustaining at ~5% of revenue across last four years

Spend on Ichnos optimized from ~\$125 mn to ~\$85 mn over the last four years

Total R&D investment in FY23 estimated to remain between 10-11% of revenue

### Significant rationalization in capital expenditure in the last four years

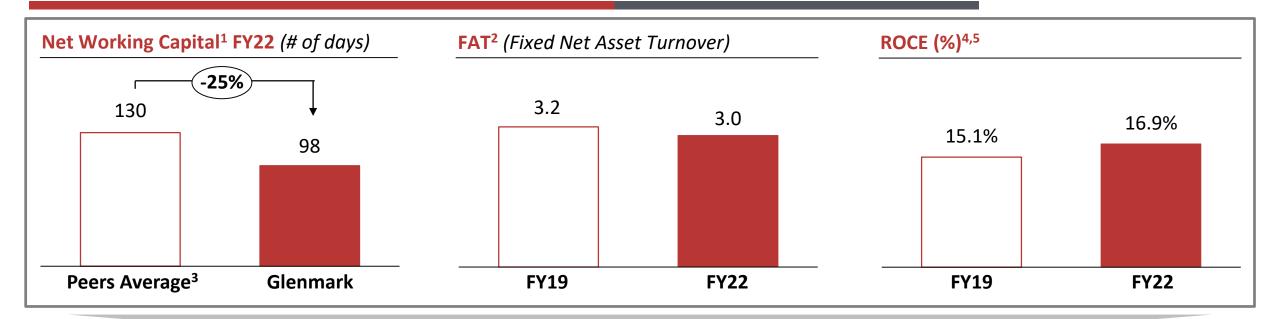


Investments in Monroe being key driver for high tangible asset spend in earlier years

Intangible spend reduced by ~70% to ₹ 1,781 mn in FY22

Total spend on capital expenditure expected to be around ~ ₹ 7,000 mn in FY23

### Continuous focus to improve operational efficiency and return ratios



Net working capital mainly driven by better inventory turnover

Current under-utilization at Monroe driving down fixed asset turnover

ROCE improvement on account of better margin profile and debt reduction

<sup>1. (</sup>Net working capital/Revenue)\*365

<sup>2.</sup> Revenue/Average of Net Fixed Assets (including Capital Work In Progress)

<sup>3.</sup> Based on reported consolidated financial statements of select peer companies

<sup>4.</sup> EBIT / Capital Employed

<sup>5.</sup> Capital Employed = Tangible Net Worth + Total Debt + Deferred Tax Liability

### Glenmark's growth roadmap and key priorities

10-12% CAGR

Revenue growth target over the next four years

8.5-9% from FY24

Consolidated R&D investment as % of revenue

Reducing GPL investment into Ichnos to ~\$60 mn in FY24

23%

EBITDA margin target by FY27

₹ 7,000 mn

Annual capital expenditure (inclusive of GLS) over the next four years

**Zero Net Debt by FY26** 

Enhance free cash generation, pay down debt every year

22%

**ROCE target by FY27** 

### Thank You



https://glenmarkpharma.com/