

May 16, 2023

BSE Limited

Floor 25, P. J. Towers Dalal Street, Fort Mumbai - 400 001

Scrip Code: **543271**

National Stock Exchange of India Limited

Exchange Plaza Bandra Kurla Complex Bandra (E), Mumbai - 400 051

Trading Symbol: JUBLINGREA

Sub: Press Release

Dear Sirs,

In terms of Regulation 30 of Securities and Exchange Board of India (Listing Obligations and Disclosure Requirements) Regulations, 2015 (the "Listing Regulations"), please find herewith the presentation on the financials and operational performance of the Company for the year ended March 31, 2023.

We request you to take the same on record.

Thanking you

Yours faithfully,

For Jubilant Ingrevia Limited

Deepanjali Gulati Company Secretary

Encl.: as above

A Jubilant Bhartia Company



Regd Office: Bhartiagram, Gajraula Distt. Amroha - 244 223 Uttar Pradesh, India CIN: L24299UP2019PLC122657





Investor Presentation

May 2023

Jubilant Ingrevia Limited

Disclaimer



Statements in this document relating to future status, events, or circumstances, including but not limited to statements about plans and objectives, the progress and results of research and development, potential product characteristics and uses, product sales potential and target dates for product launch are forward looking statements based on estimates and the anticipated effects of future events on current and developing circumstances. Such statements are subject to numerous risks and uncertainties and are not necessarily predictive of future results. Actual results may differ materially from those anticipated in the forward-looking statements. Jubilant Ingrevia Limited may, from time to time, make additional written and oral forward looking statements, including statements contained in the company's filings with the regulatory bodies and our reports to shareholders. The company assumes no obligation to update forward-looking statements to reflect actual results, changed assumptions or other factors.

NOTES:

- 1. The numbers for the quarter and Financial year have been reclassified and regrouped wherever necessary
- 2. Closing Exchange Rate for USD 1 at Rs 82.17 as on March 31, 2023 and Rs 82.73 as on December 31, 2022



Company Snapshot

- 04

Financial Highlights – Q4 & FY'23 - 08

Business Segments Overview

- 12

Business Enablers Snapshot

- 22

Table of Contents



Jubilant Bhartia Group - Snapshot



Jubilant Bhartia Group founded by Shyam S Bhartia and Hari S Bhartia, leading industrialists from India





Strong presence in diverse sectors like Pharmaceuticals, CDMO (Contract Research & Development Services) and Therapeutics, Specialty Chemicals, Nutraceutical Products and other Life Science Products, Performance Polymers, Food Service (QSR), Auto, Consulting in Aerospace and Oilfield Services



Global presence through investments in India, USA, Canada, Europe, Singapore, China, Sri Lanka and Bangladesh



Employs around 46,000 people across the globe with Over 2,400 in North America

Company Snapshot





Rs. 4,773 Cr Revenue FY23



Rs. 580 Cr EBITDA FY23



Rs. 308 Cr PAT FY23



Catering to **1500+** customers



134+ products commercialized across business segments



Expertise in **35** technology platforms and multistep chemistry

Integrated Business Segments



Jubilant Ingrevia Limited

Specialty Chemicals

- Pyridine & Picolines
- Fine Chemicals
- Crop Protection Chemicals
- CDMO

Nutrition & Health Solutions

- Nutrition & Health Ingredients
- Animal & Human Nutrition Health Solutions

Chemical Intermediates#

- Acetyls
- Specialty Ethanol

Most of our Businesses segments are backward Integrated which strengthens our cost Leadership

Speciality Chemicals

- Globally among Top 2 in (Pyridine+Beta);
- **Globally #1** in 18 Pyridine Derivatives

Nutrition & Health Solutions

- **Global top 2** in Vitamin B3
- **Domestic leader** in Vitamin B4

Chemical Intermediates

Acetic Anhydride: Globally No. 2 in Merchant Mkt



Chairmen's Message on Q4 & FY23 Financial Results





Mr. Shyam S Bhartia
Chairman



Mr. Hari S Bhartia Co-Chairman

"We are happy to announce that during the year FY23 our **Specialty chemicals business grew 29**%, **Chemical Intermediate business placed highest ever volume of Acetic Anhydride** and gained higher market share globally, however Nutrition business have faced headwinds for Niacinamide leading to lower volume as well as lower price realization. EBIDTA in FY'23 was lower mainly on account of higher energy prices and challenging market situation of Niacinamide business.

During the quarter, though our **Specialty Chemicals business** recorded higher revenue and **Chemical Intermediate business** have placed higher volume of Acetic Anhydride YoY, however **overall revenue** was lower due to lower price of Acetic Acid leading to lower price of Acetic Anhydride and the headwinds we continue to face in Niacinamide business. Though EBIDTA during the quarter for Chemical Intermediate business improved YoY however overall EBIDTA performance impacted due to challenging market situation of Niacinamide and some of our Specialty products meant for Agrochemicals customers.

We firmly believe that the challenges faced in **Niacinamide business** and in some of **our products in Specialty Chemical meant for Agrochemical customers** are of short-term nature, and business is confident to regain volumes, revenue and profitability as market situation improves.

Our endeavors towards our growth plans remains undeterred, through our structured growth capex and we are confident about delivering robust growth in the future, this growth will be led primarily through our Specialty Chemicals & Nutrition Business segment

We are also glad to share that the Board has recommended a final dividend of 250% i.e. Rs 2.5 per equity share of face value of Re 1 each for the FY'23. This shall result in cash outflow of Rs 39.8 Crore. During the year company has already declared an interim dividend of 250% i.e. Rs. 2.5 per equity share of Rs 1 each and the total dividend for FY'23 works out to be 500% i.e Rs 5.0 Per equity share of Rs 1 each amounting to Rs 79.6 Crore of Cash outflow."

Financial Results Overview | Consolidated



Particulars ¹	Q4'FY22	Q4'FY23	Y-o-Y
Total Revenue	1,296	1,145	-12%
Total EBITDA	152	111	-27%
EBITDA Margin (%)	11.7%	9.7%	
Profit After Tax	69	52	-24%
Profit After Tax Margin (%)	5.3%	4.6%	
Basic and Diluted EPS (Rs.)	4.3	3.3	-24%

FY22	FY23	Y-o-Y
4,949	4773	-4%
863	580	-33%
17.4%	12.2%	
477	308	-35%
9.6%	6.4%	
30.0	19.3	-35%

All figures are in Rs Crore unless otherwise stated

Key Ratios | As on 31st March 2023



Particulars ¹	FY'2022	FY'2023
Net Debt	181	312
Net Debt to Equity	0.07x	0.12x
Net Debt to EBITDA	0.21x	0.54x
Working Captal to Turnover	16%	17%

All figures are in Rs Crore unless otherwise stated



Financials | Speciality Chemicals Segment



Particulars ¹	Q4'FY22	Q4'FY23	Y-o-Y
Segment Revenues	444	468	5%
% Contribution to Revenues	34%	41%	
EBITDA	81	55	-32%
% EBITDA Margins	18%	12%	
% Contribution to EBITDA	53%	50%	

FY22	FY23	Y-o-Y
1,393	1798	29%
28%	38%	
312	284	-9%
22%	16%	
36%	49%	

Business Highlights | Speciality Chemicals Segment



- Business recorded good revenue growth in FY23 led by healthy volume growth.
- Segment EBITDA & Margins during the year were impacted due to high Energy cost and headwinds faced in some of the Specialty products meant for Agrochemical customers
- Demand impact of products meant for Agrochemicals customers is of short-term in nature and should start improving by end of Q2'FY24.
- Business continues witnessing positive traction in CDMO products.
- New cGMP multipurpose plant in Bharuch and Non-GMP plant in Gajraula is commissioned, this will aid in volume and revenue growth of CDMO business in coming quarters.
- Higher capacity utilization of existing and new plants coupled with new product pipeline thru new growth capex will enable future growth in Specialty chemical.

Business Segment Overview | Speciality Chemicals



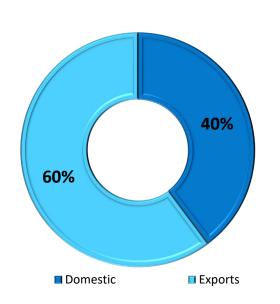
70+ Products

(Pyridines & Picolines, Cyanopyridines, Piperidines, Aminopyridines, Lutidines; Diketene derivatives)

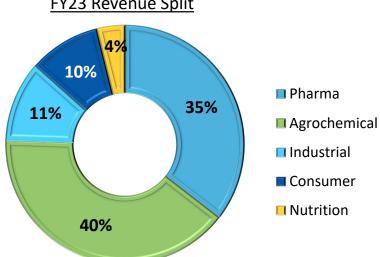
Globally among Top 2 in (Pyridine+Beta);
Globally #1 in 18
Pyridine Derivatives

Globally lowest cost producer of Pyridine offering significant long-term advantage Serving 15 of top 20 Global Pharma & 7 of top 10 Global Agrochemical companies

Geographical Revenue Split (FY23)



Diverse Industry End-Use FY23 Revenue Split





470+ Customers Base **70+** Product Offerings



International reach through offices in US, Europe, Japan & China



Around **48%** export in regulated markets leading to sustainable revenue

Financial Highlights | Nutrition & Health Solutions



Particulars ¹	Q4'FY22	Q4'FY23	Y-o-Y
Segment Revenues	206	155	-24%
% Contribution to Revenues	16%	14%	
EBITDA	50	5	-90%
% EBITDA Margins	24%	3%	
% Contribution to EBITDA	33%	4%	

FY22	FY23	Y-o-Y
767	551	-28%
16%	12%	
164	46	-72%
21%	8%	
19%	8%	

Business Highlights | Nutrition & Health Solutions



- Business during the year impacted due to Avian and Swine Flu in EU and US regions, resulting into lower volume and significant price erosion of Niacinamide (Vitamin B3).
- Niacinamide volumes improved sequentially during Q4.
- Expect improvement in Niacinamide global demand.
- Domestic business of Choline Chloride(Vitamin B4) continues to maintain its market leadership.
- Approved new cGMP compliant facility for producing Cosmetic grade Niacinamide during the quarter.
- Development work of new cGMP compliant capacity for Food grade Vitamin B4 (i.e Choline Chloride & Choline Bitartrate) is on track. We expect to approve this capex soon.

Business Segment Overview | Nutrition & Health Solutions



5 Nutrition Ingredients 18+ branded solutions (For Animal Health) **Entered into Human** Business application of Choline Chloride

Global top 2 in Vitamin B3

Domestic leader in Vitamin B4 (Feed)

Full Backward Intigration for Vitamin B3 via green route

Catering to Varied End Use Industries, ranging from, Personal Care, Pharmaceuticals and Animal Feed

Niainamide End Use Applications





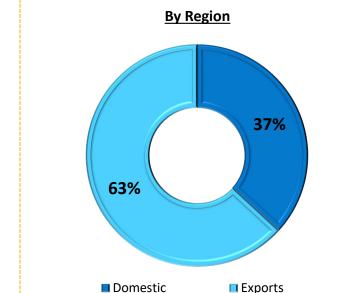


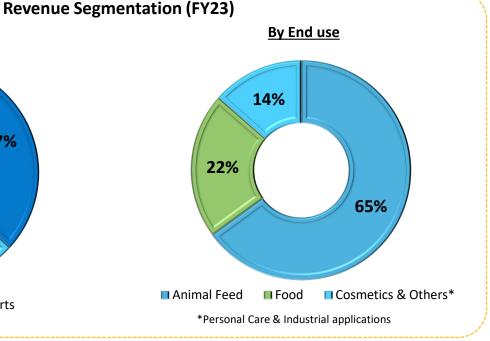
Energy Drinks

Breakfast Cereal

Nutraceuticals

Supplements





"Partner of Choice" to ~460 global customers and has established strong distribution network Globally, we serve 90+ customers in Cosmetics, 55+ Customers in Dietary supplements & 20+ Customers for Energy Drinks and Breakfast Cereals.



Around 44% exports in regulated markets leading to sustainable revenue

Financial Highlights | Chemical Intermediates



Particulars ¹	Q4'FY22	Q4'FY23	Y-o-Y
Segment Revenues	646	522	-19%
% Contribution to Revenues	50%	46%	
EBITDA	30	59	98%
% EBITDA Margins	5%	11%	
% Contribution to EBITDA	20%	53%	

FY22	FY23	Y-o-Y
2,789	2423	-13%
56%	51%	
417	283	-32%
15%	12%	
48%	49%	

Business Highlights | Chemical Intermediates



- Revenue for the year is lower on account of lower feed stock prices i.e. Acetic Acid, leading to lower price realization of both Acetic Anhydride & Ethyl Acetate.
- EBITDA for the year is lower due to normalization of Acetic Anhydride market situation leading to normalization of price.
- Business continues to place higher volumes in global market, enhancing market share of Acetic Anhydride globally.
- Outlook for Acetic Anhydride market appears to be stable, Global demand continues to grow in several end-use segments.
- Business continues to rationalize sales of Ethyl Acetate and Specialty Ethanol to niche customers.
- Successfully commissioned New Acetic Anhydride plant in Bharuch.

Business Segment Overview | Chemical Intermediates




9 Products

(Acetic Anhydride, Ethyl Acetate ,Propionic Anhydride, Aldehydes, Speciality Alcohol, Anhydrous Alcohol, Green Acetic Acid) Acetic Anhydride:
Globally No. 2 in
Merchant Mkt
No.1 in India
Expected to be Global
leader by FY'24

Revenue Segmentation (FY23) By Region 26% 26% 24% 37% Domestic Exports Pharma Nutrition Agro Industrial

Catering to Varied End Use Industries, most of these end use having promising growth



- Catering to Multiple End Use Industries with High Growth Potential.
- Pharma and Agro applications are estimated to witness strong arowth, through Paracetamol, Acephate and Ibuprofen.
- High Growth Potential through Newer End-Uses through Wood Acetylation and Polyamide Films of Mobile Phone Screen.



Research Development & Technology (RDT)





3 RDT centers in Noida, Gajraula and Bharuch

Key Highlights

35 Key technology platforms developed & commercialized to global standards. Some are unique: Ammoxidation, Grignard etc.



114 highly qualified scientists (21 PhDs)

33 Products in Pipeline for next 4 years

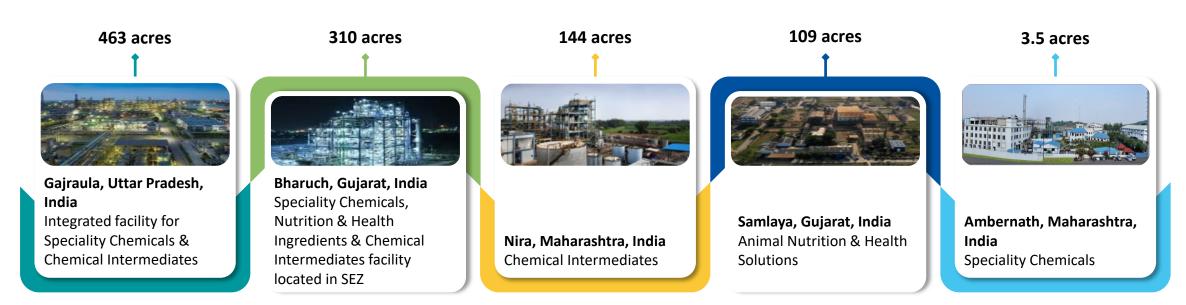
(A)
-4
4
حن
(U
Δ
(e) (e
0
(0)
\sim
O
a
.W
$-\mathbf{v}$

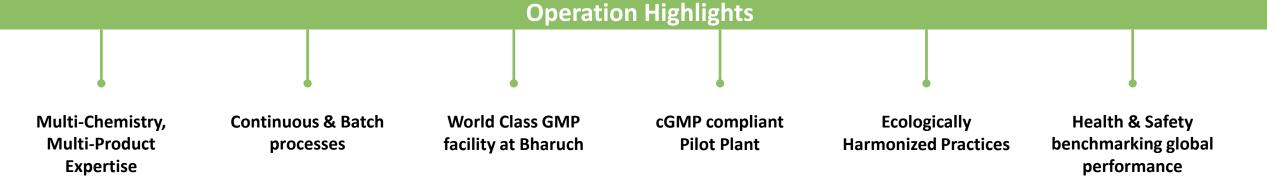
1000s MT		100s MT			MTs		
Aromatization	Oxidation	Sandmeyer	Grignard	Fluorination	Fluorination	Fluorination	
Vapour Phase Reactions	Ammoxidation,	Bromination	Methylation	Thiol Handling	Thiol Handling	Thiol Handling	
Chlorination / Photo chlorination	Fermentation	Esterification	Quarternisation	Ethylene Oxide Reaction	Ethylene Oxide Reaction	Ethylene Oxide Reaction	
	Ketene Technology	Hydrogenation	Chichibabin		De-alkylation		

Multi Location Manufacturing & Operation Excellence



Manufacturing Facilities





Sustainability





companies in ESG score



· Received Gold Rating

Stakeholder Member

Achieved 93 percentile (Score 68/100)



(82%)

(93%)

conducted

Launched

(79%)



Global chemical industry's EHS initiative & Ethical framework towards safe chemicals management and performance excellence



Climbed from 23rd to 6th position on Responsible Business Ranking by the joint ET-Future scape 8th Sustainability Index Report



aligned with

UNSDG



Wing Launched

								4		
2001	2002	2003	2005	2008	2009	2010	2013	2015	2019	2021
ISO 14000 Certification	Sustainability Policy Adopted	Sustainability Report Released	Became GRI Organization	Jubilant Bhartia Foundation CSR	Climate Change Mitigation and	Became UNGC Signatory and	1 st EvoVadis Review	SoFI Sustainability Software	Sustainability Goals created	Dow Jones Sustainability

Participation in

CDP

Green Supply

Chain Policy

25

Index (DJSI)

Bring Progressive Social Change via Strategic Multi-Stakeholder Partnerships



Established in 2007

Mission: To develop multi-stakeholder sustainable models to bring about 'social change' involving knowledge generation & sharing, experiential learning & entrepreneurial ecosystem



Aspiring to touch the Lives through social initiatives





Benefitting over **100,000 students** in 500 govt. primary schools through E-Muskaan (School Digitization), Kushiyon Ki Pathshala (Value education), Muskaan Science Lab (Science for rural children)







Improving Health



Providing affordable basic & preventive health care to over 6.5 Lakh populations in 437 villages through Jubilant Aarogya (Providing affordable healthcare. Swasthya Prahari (Preventive Health care) enabled with JUBICARE-Tele-clinic platform





Escalating Employability



 Working towards providing Sustainable livelihood to **10000 family** through Navee Disha (Skill Development), Samridhhi (SHG & micro enterprise Promotion), Jubifarm (Sustainable Agriculture programme)







- Jansanchetna: Resource mapping and disseminating **Emergency Preparedness** plan with neighboring community at all plant locations
- Rural Infrastructure **Support**: As and when required supporting rural infra like Water ATM, Hand pumps, Pond reclamation, School Building, Community Toilet, etc





- JBF with the **Schwab Foundation** recognize & award exceptional individuals in Social **Business**
- Providing business to social enterprises



FACE- Centre for Excellence



An initiative between CII & Jubilant Bhartia to improve productivity of agriculture and increase farmer income





Annexure 1- Income Statement | Consolidated



Particulars ¹	Q4'FY22	Q4'FY23	YoY	FY22	FY23	YoY
Revenue from operations					-	
a) Sales/Income from operations	1276	1129	-11%	4914	4740	-4%
b) Other operating income	20	16	-22%	35	32	-8%
Total revenue from operations	1296	1145	-12%	4949	4773	-4%
Otherincome	9	9	-2%	31	33	6%
Total income	1305	1154	-12%	4981	4806	-4%
Expenses						
a) Cost of materials consumed	717	545	-24%	2844	2548	-10%
b) Purchases of stock-in-trade	40	54	37%	141	162	15%
c) Changes in inventories of finished goods,						
stock-in-trade and work-in progress	23	49	107%	-145	-128	-12%
d) Employee benefits expense	82	86	5%	327	343	5%
e) Finance costs	6	6	-7%	31	22	-30%
f) Depreciation and amortisation expense	31	30	-3%	123	122	-1%
g) Other expenses:						
- Power and fuel expense	145	150	4%	468	709	51%
- Others	146	159	8%	482	591	23%
Total expenses	1190	1078	-9%	4272	4369	2%
Profit before tax	115	76	-34%	709	437	-38%
Tax expense						
- Current tax	17	12	-31%	125	70	-44%
- Deferred tax charge	29	12	-60%	107	59	-45%
Net profit for the period/year	69	52	-24%	477	307	-35%
Earnings per share of ₹ 1 each (not annualised ex	cept for 31	March 2022	2)			
Basic (₹)	4.3	3.3	-24%	30.0	19.3	-35%
Diluted (₹)	4.3	3.3	-23%	30.0	19.3	-36%

^{1.} All figures are in Rs Crore unless otherwise stated.
Expenses covered in Other expenses include i) Consumption of stores and spares and packing materials. ii) Repairs and maintenance, iii) Freight & forwarding (including ocean freight). iv) Others

Annexure II: Income Statement Segmental – Q4 & FY23



Particulars ¹	Q4'FY22	Q4'FY23	YoY (%)	FY22	FY23	YoY (%)
Total Revenue from Operations	1,296	1,145	(12%)	4,949	4,773	(4%)
Speciality Chemicals	444	468	5%	1,393	1,798	29%
Nutrition & Health Solutions	206	155	(24%)	767	551	(28%)
Chemical Intermediates	646	522	(19%)	2,789	2,423	(13%)
Reported EBITDA	152	111	(27%)	863	580	(33%)
Speciality Chemicals	81	55	(32%)	312	284	(9%)
Nutrition & Health Solutions	50	5	(90%)	164	46	(72%)
Chemical Intermediates	30	59	98%	417	283	(32%)
Unallocated Corporate (Expense	-10	-8	-	-30	-32	6%
PAT	69	52.31	(24%)	477	308	(35%)
EPS	4.3	3.3	(24%)	30.0	19.3	(35%)
Reported EBITDA Margins	11.7%	9.7%		17.4%	12.2%	
Speciality Chemicals	18.2%	11.9%		22.4%	15.8%	
Nutrition & Health Solutions	24.4%	3.1%		21.4%	8.3%	
Chemical Intermediates	4.6%	11.3%		14.9%	11.7%	
Net Margin	5.3%	4.6%		9.6%	6.4%	

^{1.} All figures are in Rs Crore unless otherwise stated.

28

Annexure III- Balance Sheet | As on 31st March 2023



Particulars ¹	31-Mar-22	31-Mar-23
Shareholders Fund	2,433	2,666
Non Current liabilities	311	413
Long Term Borrowings	100	150
Other Long Term Liabilities	212	263
Current Liabilities	1,053	1,180
Short Term Borrowings	129	247
Trade Payables	772	778
Other Current Liabilities	152	154
Total	3,797	4,259
Non Current Assets	2,033	2,441
Net Fixed Assets	1,745	1,788
Non Current Investments	3	3
Other Assets	284	650
Current Assets	1,765	1,818
Inventories	911	1,035
Trade Receivables	581	511
Cash, Bank & Investments	49	85
Other Assets	224	187
Total	3,797	4,259

1. All figures are in Rs Crore unless otherwise stated

For More Information



Jubilant Ingrevia Limited is a global integrated Life Science products and Innovative Solutions provider serving Pharmaceutical, Nutrition, Agrochemical, Consumer and Industrial customers with customised products and solutions that are innovative, cost-effective and conforming to excellent quality standards.

The Company offers a broad portfolio of high quality ingredients that find application in a wide range of industries. The company has over 2,100 employees and serves more than 1,500 customers in more than 50 countries across the world. The Company's portfolio also extends to custom research and manufacturing for pharmaceutical and agrochemical customers on an exclusive basis.

Jubilant Ingrevia Limited is a Responsible Care certified company, driven by the motive to add value to millions of lives through innovations and cutting-edge technology. As a leader in key products that the Company manufactures, it takes pride in being a partner of choice for its valued customers.

For more information, please visit: www.jubilantingrevia.com

For Investors:

Pavleen Taneja

Jubilant Ingrevia Limited.

Ph: +91 120 436 1000

区 E-mail: pavleen.taneja@jubl.com

Siddharth Rangnekar, CDR India

Ph: +91 22 6645 1209

E-mail: siddharth@cdr-india.com

For Media: Sudhakar Safaya

? Ph: +91 120 436 1034

E-mail: sudhakar.safaya@jubl.com

Clayton Dsouza

Madison Public Relations

Ph: +91 9930011602

∠ E-mail: clayton.dsouza@madisonpr.in

Appendix III - Conference Call Details



Date : May 16th, 2023

Time: 05:00 pm IST

Diamond Pass Log-In	
Pre-registration:	To enable participants to connect to the conference call without having to wait for an operator, please register at the below mentioned link. Click here to Express/oin the Call You will receive dial in numbers, passcode and a pin for the concall on the registered email address provided by you. Kindly dial into the call on the Conference Call date and use the passcode & pin to connect to call.
Conference Dial-In Numbers	
	+ 91 22 6280 <mark>1141</mark>
Universal Access:	+ 91 22 7115 <mark>804</mark> 2
	USA: 1 866 746 2133
Toll Free Number:	UK: 0 808 101 1573
	Singapore: 800 101 2045
	Hong Kong: 800 964 448
	Available from May 16 to May 23
Replay Facility:	Dial in No.: +91 22 7194 5757
	Playback ID: 92052#



Jubilant Ingrevia Limited

1A, Sector 16A, Noida – 201301, India Tel.: +91 120 4361000 www.jubilantingrevia.com

PRESS RELEASE

Noida, Tuesday, May 16th, 2023

JUBILANT INGREVIA – Q4 & FY23 RESULTS

Particulars ¹	Q4'FY22	Q4'FY23	Y-o-Y	FY22	FY23	Y-o-Y
Total Revenue	1,296	1,145	-12%	4,949	4773	-4%
Total EBITDA	152	111	-27%	863	580	-33%
EBITDA Margin (%)	11.7%	9.7%		17.4%	12.2%	
Profit After Tax	69	52	-24%	477	308	-35%
Profit After Tax Margin (%)	5.3%	4.6%		9.6%	6.4%	
Basic and Diluted EPS (Rs.)	4.3	3.3	-24%	30.0	19.3	-35%

The Board of Jubilant Ingrevia Limited met today to approve financial results for the quarter and year ended March 31st, 2023. The Board of Directors at its meeting held on 16th, May, 2023 has declared a final dividend of Rs. 2.50 per share of Rs. 1 each amounting to Rs. 39.8 Crores. During the year company has already declared an interim dividend of 250% i.e. Rs. 2.5 per equity share of Rs 1 each and the total dividend for FY'23 works out to be 500% i.e Rs 5.0 Per equity share of Rs 1 each amounting to Rs 79.6 Crore of Cash outflow.

Commenting on the Company's performance, Mr. Shyam S Bhartia, Chairman and Mr. Hari S Bhartia, Co-Chairman, Jubilant Ingrevia Limited said:

"We are happy to announce that during the year FY23 our **Specialty chemicals business grew 29**%, **Chemical Intermediate business placed highest ever volume of Acetic Anhydride** and gained higher market share globally, however Nutrition business have faced headwinds for Niacinamide leading to lower volume as well as lower price realization. EBIDTA in FY'23 was lower mainly on account of higher energy prices and challenging market situation of Niacinamide business.

During the quarter, though our **Specialty Chemicals business** recorded higher revenue and **Chemical Intermediate business** have placed higher volume of Acetic Anhydride YoY, however **overall revenue** was lower due to lower price of Acetic Acid leading to lower price of Acetic Anhydride and the headwinds we continue to face in Niacinamide business. Though EBIDTA during the quarter for Chemical Intermediate business improved YoY however overall EBIDTA performance impacted due to challenging market situation of Niacinamide and some of our Specialty products meant for Agrochemicals customers.

We firmly believe that the challenges faced in **Niacinamide business** and in some of **our products in Specialty Chemical meant for Agrochemical customers** are of short-term nature, and business is confident to regain volumes, revenue and profitability as market situation improves.

Our endeavors towards our growth plans remains undeterred, through our structured growth capex and we are confident about delivering robust growth in the future, this growth will be led primarily through our Specialty Chemicals & Nutrition Business segment

We are also glad to share that the Board has recommended a final dividend of 250% i.e. Rs 2.5 per equity share of face value of Re 1 each for the FY'23. This shall result in cash outflow of Rs 39.8 Crore. During the year company has already declared an interim dividend of 250% i.e. Rs. 2.5 per equity share of Rs 1 each and the total dividend for FY'23 works out to be 500% i.e. Rs 5.0 Per equity share of Rs 1 each amounting to Rs 79.6 Crore of Cash outflow."



Q4 & FY23 Highlights | Segment Wise Analysis

A. Speciality Chemicals

Particulars ¹	Q4'FY22	Q4'FY23	Y-o-Y
Segment Revenues	444	468	5%
% Contribution to Revenues	34%	41%	
EBITDA	81	55	-32%
% EBITDA Margins	18%	12%	
% Contribution to EBITDA	53%	50%	

FY22	FY23	Y-o-Y
1,393	1798	29%
28%	38%	
312	284	-9%
22%	16%	
36%	49%	

- Business recorded good revenue growth in FY23 led by healthy volume growth.
- Segment EBITDA & Margins during the year were impacted due to high Energy cost and headwinds faced in some of the Specialty products meant for Agrochemical customers
- Demand impact of products meant for Agrochemicals customers is of short-term in nature and should start improving by end of Q2'FY24.
- Business continues witnessing positive traction in CDMO products.
- New cGMP multipurpose plant in Bharuch and Non-GMP plant in Gajraula is commissioned, this will aid in volume and revenue growth of CDMO business in coming quarters.
- Higher capacity utilization of existing and new plants coupled with new product pipeline thru new growth capex will enable future growth in Specialty chemical.

B. Nutrition & Health Solutions

Particulars ¹	Q4'FY22	Q4'FY23	Y-o-Y	FY22	FY23	Y-o-Y
Segment Revenues	206	155	-24%	767	551	-28%
% Contribution to Revenues	16%	14%		16%	12%	
EBITDA	50	5	-90%	164	46	-72%
% EBITDA Margins	24%	3%		21%	8%	
% Contribution to EBITDA	33%	4%		19%	8%	

- Business during the year impacted due to Avian and Swine Flu in EU and US regions, resulting into lower volume and significant price erosion of Niacinamide (Vitamin B3).
- Niacinamide volumes improved sequentially during Q4.
- Expect improvement in Niacinamide global demand.
- Domestic business of Choline Chloride(Vitamin B4) continues to maintain its market leadership.
- Approved new cGMP compliant facility for producing Cosmetic grade Niacinamide during the quarter.
- Development work of new cGMP compliant capacity for Food grade Vitamin B4 (i.e Choline Chloride & Choline Bitartrate) is on track. We expect to approve this capex soon.



C. Chemical Intermediates Segment

Particulars ¹	Q4'FY22	Q4'FY23	Y-o-Y	FY22	FY23
Segment Revenues	646	522	-19%	2,789	2423
% Contribution to Revenues	50%	46%		56%	51%
EBITDA	30	59	98%	417	283
% EBITDA Margins	5%	11%		15%	12%
% Contribution to EBITDA	20%	53%		48%	49%

• Revenue of the year is lower on account of lower feed stock prices i.e. Acetic Acid, leading to lower price realization of both Acetic Anhydride & Ethyl Acetate.

Y-o-Y -13%

-32%

- EBITDA for the year is lower due to normalization of Acetic Anhydride market situation leading to normalization of price.
- Business continues to place higher volumes in global market, enhancing market share of Acetic Anhydride globally.
- Outlook for Acetic Anhydride market appears to be stable, Global demand continues to grow in several end-use segments.
- Business continues to rationalize sales of Ethyl Acetate and Specialty Ethanol to niche customers.
- Successfully commissioned New Acetic Anhydride plant in Bharuch.

D. Income Statement – Q4 & FY23

Particulars ¹	Q4'FY22	Q4'FY23	YoY	FY22	FY23	YoY
Revenue from operations	-					
a) Sales/Income from operations	1276	1129	-11%	4914	4740	-4%
b) Other operating income	20	16	-22%	35	32	-8%
Total revenue from operations	1296	1145	-12%	4949	4773	-4%
Other income	9	9	-2%	31	33	6%
Total income	1305	1154	-12%	4981	4806	-4%
Expenses						
a) Cost of materials consumed	717	545	-24%	2844	2548	-10%
b) Purchases of stock-in-trade	40	54	37%	141	162	15%
c) Changes in inventories of finished goods,						
stock-in-trade and work-in progress	23	49	107%	-145	-128	-12%
d) Employee benefits expense	82	86	5%	327	343	5%
e) Finance costs	6	6	-7%	31	22	-30%
f) Depreciation and amortisation expense	31	30	-3%	123	122	-1%
g) Other expenses:						
- Power and fuel expense	145	150	4%	468	709	51%
- Others	146	159	8%	482	591	23%
Total expenses	1190	1078	-9%	4272	4369	2%
Profit before tax	115	76	-34%	70 9	437	-38%
Tax expense						
- Current tax	17	12	-31%	125	70	-44%
- Deferred tax charge	29	12	-60%	107	59	-45%
Net profit for the period/year	69	52	-24%	477	307	-35%
Earnings per share of ₹ 1 each (not annualised ex	cept for 31	March 2022	2)			
Basic (₹)	4.3	3.3	-24%	30.0	19.3	-35%
Diluted (₹)	4.3	3.3	-23%	30.0	19.3	-36%



E. Segment P&L - Q4 & FY23

Particulars ¹	Q4'FY22	Q4'FY23	YoY (%)	FY22	FY23	YoY (%)
Total Revenue from Operations	1,296	1,145	(12%)	4,949	4,773	(4%)
Speciality Chemicals	444	468	5%	1,393	1,798	29%
Nutrition & Health Solutions	206	155	(24%)	767	551	(28%)
Chemical Intermediates	646	522	(19%)	2,789	2,423	(13%)
Reported EBITDA	152	111	(27%)	863	580	(33%)
Speciality Chemicals	81	55	(32%)	312	284	(9%)
Nutrition & Health Solutions	50	5	(90%)	164	46	(72%)
Chemical Intermediates	30	59	98%	417	283	(32%)
Unallocated Corporate (Expense	-10	-8	-	-30	-32	6%
PAT	69	52.31	(24%)	477	308	(35%)
EPS	4.3	3.3	(24%)	30.0	19.3	(35%)
Reported EBITDA Margins	11.7%	9.7%		17.4%	12.2%	
Speciality Chemicals	18.2%	11.9%		22.4%	15.8%	
Nutrition & Health Solutions	24.4%	3.1%		21.4%	8.3%	
Chemical Intermediates	4.6%	11.3%		14.9%	11.7%	
Net Margin	5.3%	4.6%		9.6%	6.4%	

F. Balance Sheet & Key Ratios

Particulars ¹	31-Mar-22	31-Mar-23
Shareholders Fund	2,433	2,666
Non Current liabilities	311	413
Long Term Borrowings	100	150
Other Long Term Liabilities	212	263
Current Liabilities	1,053	1,180
Short Term Borrowings	129	247
Trade Payables	772	778
Other Current Liabilities	152	154
Total	3,797	4,259
Non Current Assets	2,033	2,441
Net Fixed Assets	1,745	1,788
Non Current Investments	3	3
Other Assets	284	650
Current Assets	1,765	1,818
Inventories	911	1,035
Trade Receivables	581	511
Cash, Bank & Investments	49	85
Other Assets	224	187
Total	3,797	4,259

Key Ratios

Particulars ¹	FY'2022	FY'2023
Net Debt	181	312
Net Debt to Equity	0.07x	0.12x
Net Debt to EBITDA	0.21x	0.54x
Working Captal to Turnover	16%	17%



About Jubilant Ingrevia Limited

Jubilant Ingrevia Limited is a global integrated Life Science products and Innovative Solutions provider serving Pharmaceutical, Nutrition, Agrochemical, Consumer and Industrial customers with customised products and solutions that are innovative, cost-effective and conforming to excellent quality standards.

The Company offers a broad portfolio of high quality ingredients that find application in a wide range of industries. The company has over 2,100 employees and serves more than 1,500 customers in more than 50 countries across the world. The Company's portfolio also extends to custom research and manufacturing for pharmaceutical and agrochemical customers on an exclusive basis.

Jubilant Ingrevia is a Responsible Care certified company, driven by the motive to add value to millions of lives through innovations and cutting-edge technology. As a leader in key products that the Company manufactures, it takes pride in being a partner of choice for its valued customers.

For more information, please visit: www.jubilantingrevia.com.

For more information, please contact:

For Investors

Pavleen Taneja Siddharth Rangnekar Jubilant Ingrevia Limited CDR India

Ph: +91-120 436 1000 Ph: +91 22 6645 1209

For Media

Sudhakar Safaya Clayton Dsouza

Ph: +91-120 436 1062 Madison Public Relations

Ph: +91 9930011602

Earnings Call details: The company will host earnings call at 5.00 PM IST on 16th May, 2023

Diamond Pass Log-In		
Pre-registration:	To enable participants to connect to the conference call without having to wait for an operator, please register at the below mentioned link. Click here to Express/oin the Call You will receive dial in numbers, passcode and a pin for the concall on the registered email address provided by you. Kindly dial into the call on the Conference Call date and use the passcode & pin to connect to call.	
Conference Dial-In Numbers		
	+91 22 6280 1141	
Universal Access:	+ 91 22 7115 8042	
	USA: 1 866 746 2133	
Toll Free Number:	UK: 0 808 101 1573	
	Singapore: 800 101 2045	
	Hong Kong: 800 964 448	
	Available from May 16 to May 23	
Replay Facility:	Dial in No.: +91 22 7194 5757	
	Playback ID: 92052#	



Disclaimer:

Note 1

Statements in this document relating to future status, events, or circumstances, including but not limited to statements about plans and objectives, the progress and results of research and development, potential product characteristics and uses, product sales potential and target dates for product launch are forward looking statements based on estimates and the anticipated effects of future events on current and developing circumstances. Such statements are subject to numerous risks and uncertainties and are not necessarily predictive of future results. Actual results may differ materially from those anticipated in the forward-looking statements. Jubilant Ingrevia Limited may, from time to time, make additional written and oral forward looking statements, including statements contained in the company's filings with the regulatory bodies and our reports to shareholders. The company assumes no obligation to update forward-looking statements to reflect actual results, changed assumptions or other factors.