

Analyst Call Q3 FY 10-11

Tata Teleservices (Maharashtra) Ltd. January 31, 2011

1





Disclaimer

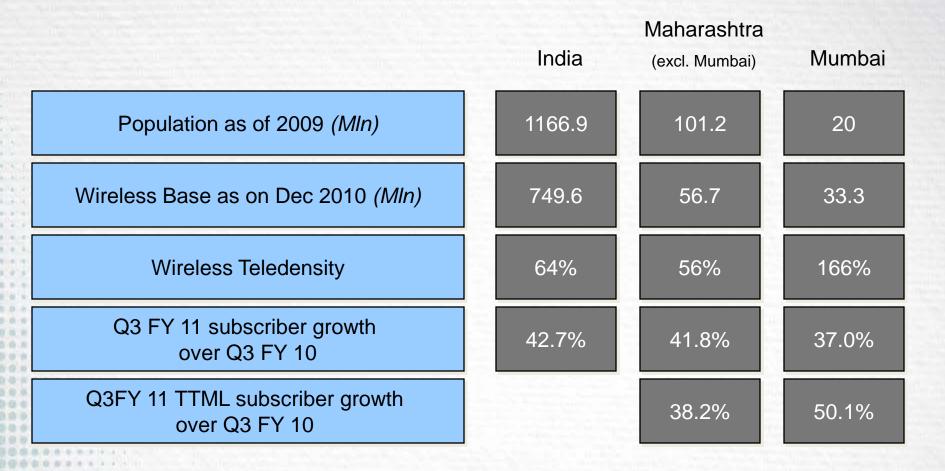
Certain statements in this release concerning our Company objectives, future prospects, expectations may be forward-looking statements, which involve a number of risks, and uncertainties that could cause actual results to differ materially from those in such forward-looking statements. Tata Teleservices (Maharashtra) Limited may, from time to time, make additional written and oral forward looking statements, including our reports to shareholders. The Company does not undertake to update any forward-looking statement that may be made from time to time by or on behalf of the Company.

2



Market Overview



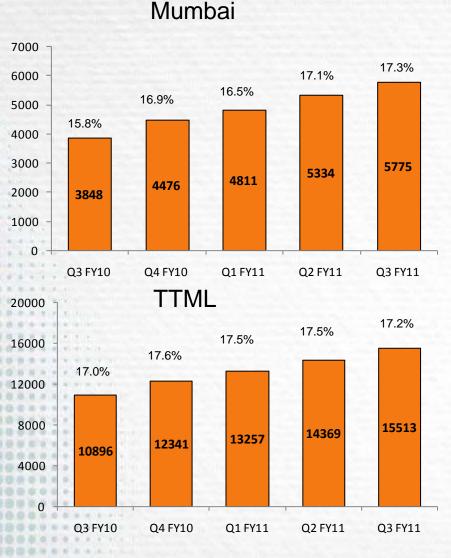


TTML has registered a steady growth and has outperformed the market in Mumbai Circle

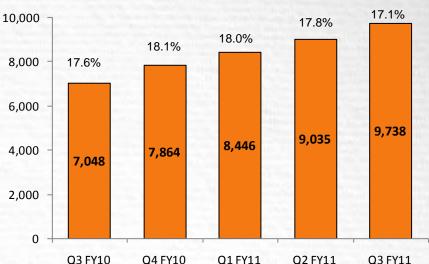
•Source: MMRDA report (Population and Employment profile of Mumbai Metropolitan region), Wikepedia & TRAI Subscriber Report

•For the month of December 10, considered the report of Telecom watch. The CDMA BSNL and MTNL nos are not released hence Net Adds for Dec '10 considered the same as Nov '10

Market Overview – TTML's competitive position Wireless EOP Market Share



EOP subs figure in '000s



TTML is the 2nd largest wireless operator in this geography

Source: TRAI Subscriber Report & Telecom Watch report for Dec'10. The CDMA BSNL and MTNL nos are not yet released; hence Net Adds for Dec '10 considered the same as Nov '10

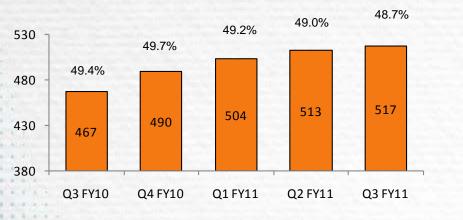


Rest of Maharashtra



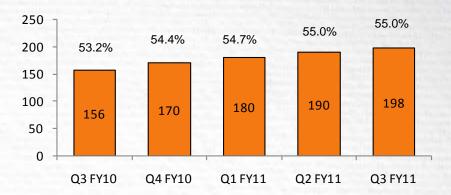
Market Overview – TTML amongst private players Wireline EOP Market Share



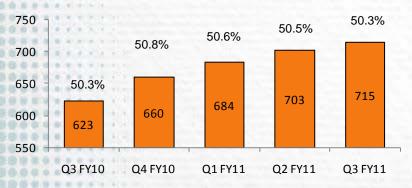


Mumbai

Rest of Maharashtra



TTML



TTML continues to maintain its market leadership in the Wireline segment

Source: TRAI Subscriber Report & Telecom Watch report for Dec'10.



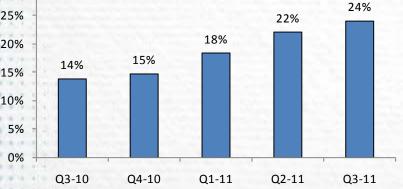
* EOP subs figure in '000s

TTML Key Milestones in Q3 FY11

Continuous focus on Data growth and superior network coverage.

VAS + Data Revenues as a % of Wireless Revenue

30%



VAS & Data Revenues for TTML have constantly grown over past quarters and contribute to 24% of Wireless Revenues





Key Product Interventions in Q3





Postpaid Acquisition offer - Get Laptop bag free with Photon+

Combo offer – Walky & Photon+



Small Denomination/ Local Recharges



- Launch of Combo offer Walky & Photon+ to leverage base of
- valuable customers
 - Launched Delta Plus , Walky FM .
 - MP3 PHOTON+
 - At 2999 get Photon+ with Mp3 & FM Radio.
 - 1 month song download free.



CDMA - Innovative Marketing campaigns in Q3





Innovative branding of Tata Photon+ at Pune

Innovative branding of Tata Photon+ MP3 Juke box & Photon+ Blimp at IIT Powai for Mood Indigo Festival.



Murud Paryatan Mahotsav Marathon





Marine Lines FSO Launch



3G Initiatives

Launch: Press Release

Road shows: Retail /SME.

Tata DOCOMO brings 3G services in Mahrashtra circle

LORMAT NEWS SERVICE NAME

New 221 Tata DOCOMO, the GSM arms of Tata Teleservices Maharashtra (TTML) formited. launched its 3G services at a programme held at a city facted on Mendley.

This service would add a new chapter in the field of information technology.

Speaking on the occa-sort, pnesident, TTML, Pankaj Sethi said the 3G services will change the way consumers and their mobile phones, riding on the back of game changing products and services.

"TTML's 3G services under the beard name Tota-DOCOMO will equip cus-teepers in Maharashira, with a dual advantage of trusted service from the house of Tata, riding on the technological excellence of NTT DOCOMO," Mr Sethi said The 3G network sup-

ports high-speed internet ot gu lo shoes with second of up to

.



Film actors Mahesh Manjrekar and Amruta Khanvilkar along with Pankaj Sethi and Anupam Verms at the Isunch of Tata DOCOMO 3G services in the city on Monday.

21.1 Mbps

"While 3G as the nextpeneration of mobility bengs with it better solice clarity through HID voice. fewer cull-drops and highspeed internet access, the impact is likely to have on communers" lives is much greater than any of these improvements alone," soid chief operating officer of TTML Amonasti Verma.

"Our 3G services will enable richer communication through video calls and SMS, and will added to the advantage of adding mobility to the power of internet. It to ill alors enable millions of committees to start accessing power of internet."

Film actors Margaret Manjrekar and Amruta Khanvilkar were also prescett on the occasion.



महाराष्ट्र सर्कल में टाटा डोकोमो की थी जी लाइफ सेवा प्रारंभ

et elemente (energy min 2-Mediate (upper) Re, upper 4 mediat at there is fally, see and our pain 40 I discuss day 50 and word any statistic hard sectory, such several formations, softwards are used with bathe makes in send in sends showing with mersage with one. Sendirit shaped is used an experiment of the states



I would be beening variant in service that is shall, speet address out it. affeat seven and, mult freed all affertill segme serif-this cannot go a multifact one at all all of edge undiment out advice a faire advice a faire and a set of the bary eyes wight it is shall at one the abaran pape an il ordinen il) il doll il serre la rei: poli too well il dear soco see il chever ornese changed and after man 10 that and and all the changed in many with the such delivery in the of one where

per situal sing of coin situation all proposable all the formal in same parts transferrer was an adjustentia perite trains must di siser aber, mariful une if git '2.5 oft-' feat story verse if a with rand to saverage for subfailburd all according have solved during all of is more reach when it wears it when राजन आत्माल को अनुभाष तील है। फॉल-इनक is some of any of the fit was the reason gentles' reflicent are seen finness it a net vice in spreit allfield school of annexaters it: ution purposed user sets to all of shares if the sparses to said at all and

9

th very verys the the are fields of Harry all press F. scalings are verificant if spins such which is sum to use private in Status or all the low shaked on











TATA

Scorecard : Q3 FY11 & 9M-FY11



Walky 🚦 🚱

Q3 10 Actuals	Particulars	Q2 11 Actuals	Q3 11 Actuals	9M-FY10 Actuals	9M-FY11 Actuals	
115	EOP Subscribers (Nos. in lacs)	151	162	115	162	
19	Net Addition (Nos. in lacs)	11	12	40	32	
595	Total Revenue (Rs.Cr)	582	585	1651	1730	
118	EBITDA (Rs.Cr)	118	135	381	371	
20%	EBITDA Margin (%)	20%	23%	23%	21%	
37	Cash Profit (Rs.Cr) - excl. Forex Loss / Gain	43	64	148	148	
33	Cash Profit (Rs.Cr)	44	62	136	134	
(101)	PAT before Tower Divestment impact (Rs.Cr)	(98)	(80)	(232)	(290)	
-	Profit from Tower Divestment & Provision for Contingencies	-	-	-	670	
(101)	PAT after Tower Divestment impact (Rs.Cr)	(98)	(80)	(232)	380	





TAT/

indicom

Key Parameters

Particulars	Units	Quarter Ended					Year Ended	
		Dec-09	Mar-10	Jun-10	Sep-10	Dec-10	FY-09	FY-10
Wireless Services								
CDMA	Nos. '000	7,887	8,122	8,359	8,699	9,111	6,962	8,122
GSM	Nos. '000	3,012	4,222	4,900	5,673	6,404	-	4,222
Total Subscribers Base	Nos. '000	10,899	12,344	13,260	14,372	15,515	6,962	12,344
Prepaid Subscribers as a % of EOP Subscribers	%	93%	94%	94%	95%	96%	91%	94%
Wireless Subscribers Market Share	%	17.0%	17.6%	17.5%	17.5%	17.2%	13.9%	17.6%
Average Revenue per User *	Rs. per month	143	125	164	170	170	198	135
Avg. MOU per User *	Min. per month	266	250	384	403	401	326	256
Rate per Minute **	Rs.	0.54	0.50	0.43	0.42	0.42	0.61	0.53
Postpaid Voluntary Churn	% per month	1.2%	1.2%	1.1%	1.1%	0.8%	0.9%	1.3%
Postpaid Company Initiated Churn	% per month	1.6%	1.4%	1.5%	6.4%	2.3%	2.2%	1.5%
Prepaid Churn	% per month	0.5%	2.2%	2.1%	3.0%	1.8%	1.1%	1.6%
VAS + Data Revenues as a % of Wireless Revenue	%	13.9%	14.8%	18.5%	22.1%	24.1%	13.2%	14.6%
Wireline Services								
Customers	Nos. '000	620	657	681	700	712	533	657
ARPU ***	Rs. per month	911	900	861	899	852	1,116	961

* Average Revenue per User & Average MOU per User from Q1-11are computed considering Subscriber base of Revenue Earning Customers(REC)

** Only Voice MOUs considered. Local on net MOUs have been counted twice.

 ** Wireline revenues are inclusive of one time revenue from dark fibre and bandwidth sale :

Rs. 1.2 Cr in Q3-10, Rs 13.64 Cr In Q4-10, Rs 16.19 Cr in Q2-11 & Rs 11.80 Cr in Q3-11



Other Details

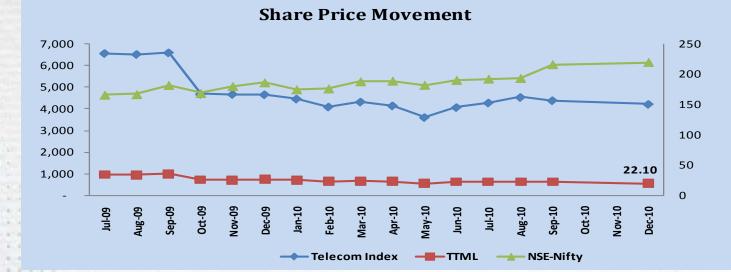
Particulars	Units	Q3-10	Q4-10	Q1-11	Q2-11	Q3-11
Wireless Services				100 H		
Minutes on Network *	Mn Min	7,957	8,713	9,065	9,171	9,325
Census Towns	Nos.	331	331	331	331	331
Non-Census Towns and Villages	Nos.	10972	11090	11145	11205	11225
Population Coverage (excluding Mumbai)	Nos. lacs	725	727	727	728	728
Network Sites	Nos.	6373	7645	8107	8280	8546
Optic Fibre Network	Km	9543	9657	9963	10014	10710
TTML Balance Sheet data (Standalone)						Section 1
Gross Debt	Rs. Cr	3,447	3,609	4,601	4,500	4,363
Net Debt	Rs. Cr	3,426	3,586	4,370	4,193	4,318
Gross Block (including Capital WIP)	Rs. Cr	5,611	5,771	7,177	7,318	7,557

* Only Voice MOUs considered. Local on net MOUs have been counted twice.



Market Capitalization & Share Price





TTML Market Capitalization (Rs. Cr.)



Source: NSE

<u>Note</u>: Telecom Index is the weighted average of all listed Telecom Companies providing telephony services





Thank You

CONTRACTOR AND A

