

22nd July, 2022

BSE Limited Corporate Relationship Department Phiroze Jeejeebhoy Towers, Dalal Street, Mumbai 400 001. Scrip Code: 532538 The Manager Listing Department The National Stock Exchange of India Limited "Exchange Plaza", Bandra-Kurla Complex, Bandra (East), Mumbai 400 051. Scrip Code: ULTRACEMCO

Dear Sirs,

Sub: Disclosure under Regulation 30 of the Securities and Exchange Board of India (Listing Obligations and Disclosure Requirements) Regulations, 2015 Corporate Dossier

In terms of Regulation 30 of the Securities and Exchange Board of India (Listing Obligations and Disclosure Requirements) Regulations, 2015, please find attached the Corporate Dossier of the Company. This is also being uploaded on the website of the Company.

This is for your information and records, please.

Thanking you,

Yours faithfully, For UltraTech Cement Limited

Sanjeeb Kumar Chatterjee Company Secretary

Encl. a/a

Luxembourg Stock Exchange BP 165 / L – 2011 Luxembourg Scrip Code: US90403E1038 and US90403E2028 Singapore Exchange 11 North Buona Vista Drive #06-07 The Metropolis Tower 2, Singapore 138589 ISIN Code: US90403YAA73 and USY9048BAA18



UltraTech Cement Limited



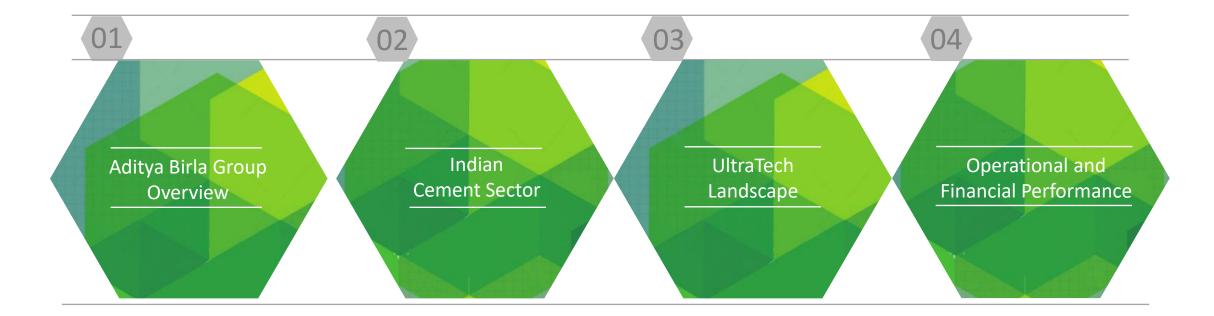
UltraTech Cement Limited

BIG IN YOUR LIFE

STOCK CODE: BSE: 532538 NSE: ULTRACEMCO REUTERS: UTCL.NS BLOOMBERG: UTCEM IS / UTCEM LX

Contents





GLOSSARY: MNT – Million Metric Tons, LMT – Lakh Metric Tons, MTPA – Million Tons Per Annum, MW – Mega Watts, Q1 – April-June, Q2 – July-September, Q3 – October-December, Q4 – January - March, CY – Current Year period, LY – Corresponding period Last Year, FY – Financial Year (April-March)

Aditya Birla Group - Overview

Aditya Birla Group - Overview





USD ~60 billion* Corporation

In the League of Fortune 500

Operating in 6 continents and 36 countries

with ~50% Group revenues from overseas

Anchored by 120,000 employees from over 100 nationalities

AON best employer in India for 2018

One of the top employers in manufacturing in India as per the Forbes World's Best Employers 2020



■ # 2 in VSF globally # 1 in chlor-alkali in India

ADITYA BIRLA

FASHION & RETAIL

- Top fashion and lifestyle player in India
- Iconic brands across the fashion and retail segment



A leading financial services player ■ AUM ~ USD48bn



- **# 1** producer of noble ferro alloys in India
- Amongst the top private players in mining of coal and other minerals







ADITYA BIRLA

UltraTech



■ # 2 in carbon black globally

A global metal powerhouse

■ #1 in aluminum rolling globally

ADITYA BIRLA

1 cement player in India ■ 3rd largest cement player globally (ex - China)

ADITYA BIRLA

HINDALCO

ADITYA BIRLA

BIRLA CARBON

SWISS SINGAPORE

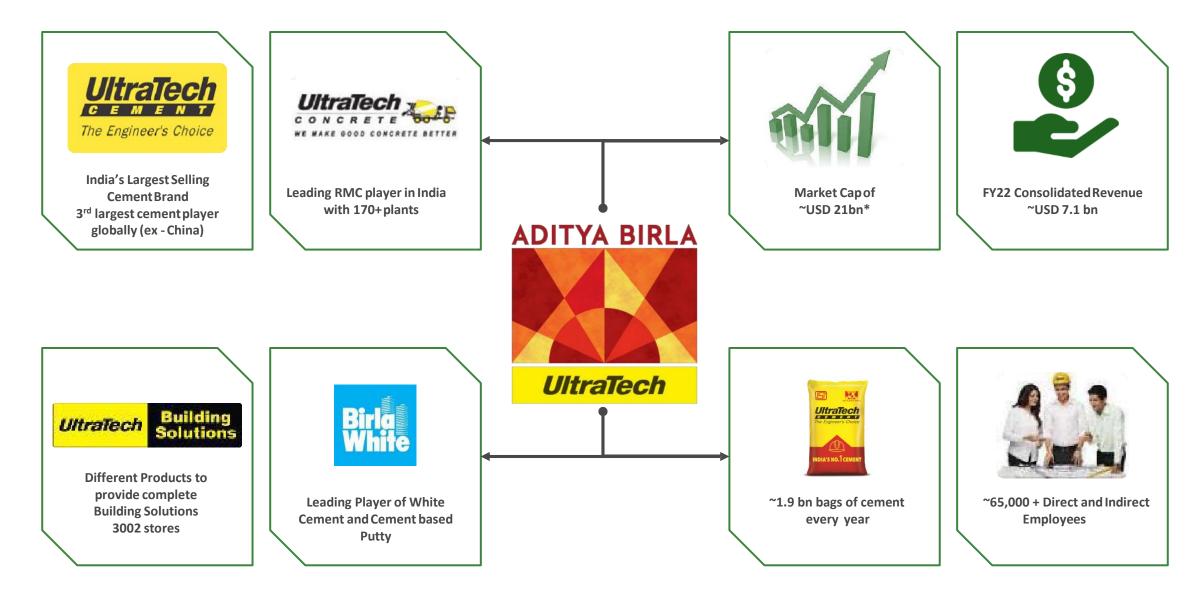
A trans-national bulk commodity trading solutions provider globally

OUR VALUES - INTEGRITY • COMMITMENT • PASSION • SEAMLESSNESS • SPEED

*As on 31st March, 2022

UltraTech Cement

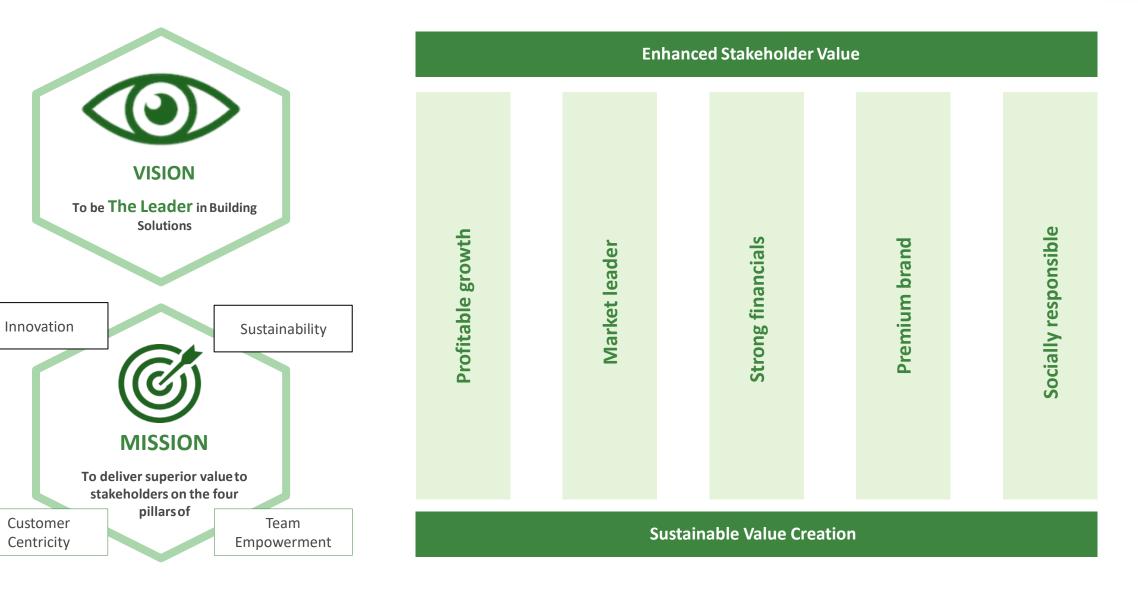




5

Building the Sustainable Future

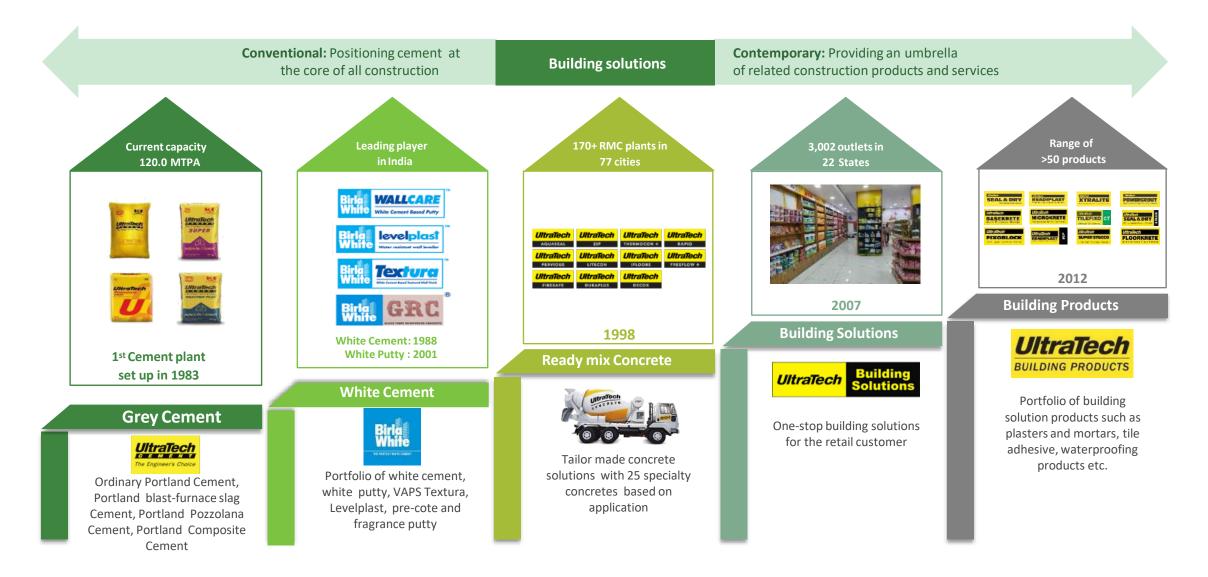




6

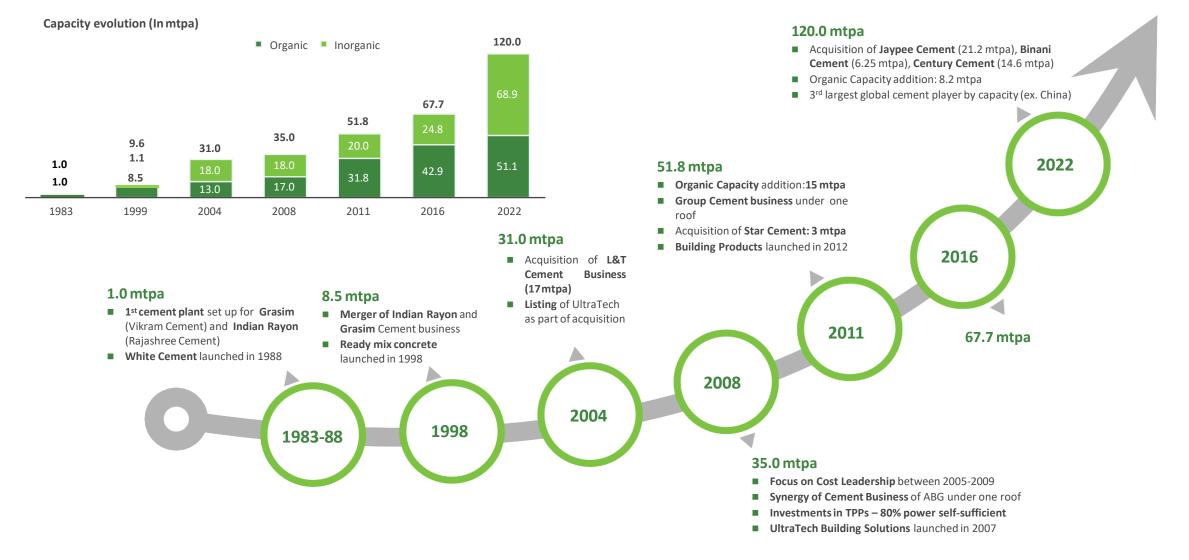
Diversified product portfolio catering a full suite of building solutions





Grey Cement: Balanced growth through organic and inorganic expansion





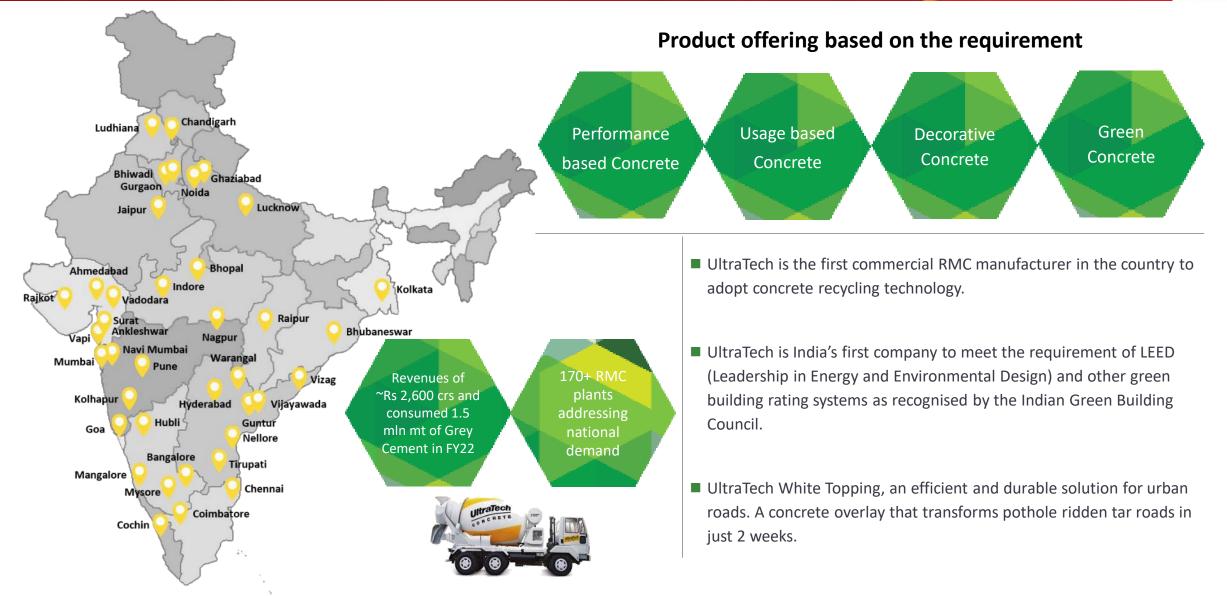
Birla White: Building a Robust Portfolio





UltraTech RMC





UltraTech Building Solutions



One-stop building solution for the retail customer







Helps to increase the share of customer wallet to 60% +

Benefits for Home Builders

Convenience, trust empowerment

Benefits for Dealers

- Increase in earning capacity
- Better fit with aspirations of new generation





UltraTech Building Products





Waterproofing



Synergy

- In line with our vision
 'To be THE LEADER in Building Solutions'
- Forward integration of the cement business
- Value-added products

Portfolio breadth and depth

- Range of >50 products
- 10+ variants across categories

Environment friendly

- Environment (M-Sand helping conserve sand beds; less water needed in curing)
- Society (Homogenous end product; batchwise consistency; IS&EN standards-compatible; construction speed faster; material and cost savings; skill training for masons / contractors
- Economics (Helping channel partners and masons/ contractors in increasing earnings)
- Certification (Certified as per Indian Green Building Council standards)

Board of Directors (Independent Directors)



Arun Adhikari Independent Director	 Alumni of the Indian Institute of Technology, Kanpur and the Indian Institute of Management, Calcutta Areas of expertise - sales and marketing, culminating in general management and leadership roles
Alka Bharucha Independent Director	 Masters in Law from the University of Bombay and University of London and Solicitor High Court Mumbai and Supreme Court of England and Wales Co-founded Bharucha & Partners in 2008 Core areas of expertise are mergers and acquisitions, joint ventures, private equity, banking and finance
S.B. Mathur Independent Director	 Chartered Accountant by profession Served as the Chairman of the Life Insurance Corporation of India from August, 2002 to October, 2004 Has held Trusteeships, Advisory / Administrative Roles on Government Bodies, Authorities and Corporations
Sukanya Kripalu Independent Director	 Graduate from St. Xavier's College and the Indian Institute of Management, Calcutta. Consultant in the fields of marketing, strategy, advertising and market research.
Sunil Duggal Independent Director	 Bachelor of Technology Hons. (Electrical Engineering) and post graduate diploma in Business Management (Marketing) from the Indian Institute of Management, Calcutta Served as CEO of the FMCG major Dabur Limited for 17 years from 2002 till 2019 Chaired and co-chaired numerous committees such as Indo-Turkish JBC and FICCI Committee on Food processing

Board of Directors



Kumar Mangalam Birla Chairman	 Chairman of the Aditya Birla Group since 1995 Chairs the Boards of all the Aditya Birla Group's major companies in India (Hindalco, Grasim, Aditya Birla Capital and UltraTech Cement) and globally; Global companies include Novelis, Birla Carbon, Aditya Birla Minerals, Aditya Birla Chemicals, Domsjö Fabriker and Terrace Bay Pulp Mill Professionally a Chartered Accountant and an MBA from London Business School
Rajashree Birla Non-Executive Director	 Director on the board of Hindalco and Grasim Chairperson of the Aditya Birla Centre for Community Initiatives and Rural Development
K.K. Maheshwari Vice Chairman and Non-Executive Director	 Chartered Accountant and has held a variety of roles in the Aditya Birla Group Brought in strong execution rigor to his work and has considerably strengthened both innovation and new products development Scripted the growth of the Aditya Birla Group's VSF Business towards a more competitive and sustainable model
K. C. Jhanwar Managing Director	 Chartered Accountant with over 40 years experience of which 39 years is with the Aditya Birla Group Operations and General Management across the Cement and Chemicals Business of the Aditya Birla Group, including greenfield and brownfield expansions
Atul Daga Whole time Director and Chief Financial Officer	 Chartered Accountant with over 33 years experience, of which over 28 years have been with the Aditya Birla Group Key responsibilities include risk management, audit and compliance, planning, treasury, capital structuring and capital allocation Instrumental in M&A deals worth \$ 5 bn, portfolio restructuring bringing sharper focus and setting new benchmarks for raising long term borrowings in the domestic and global market, set-up 700 seats shared service centre

Management Team

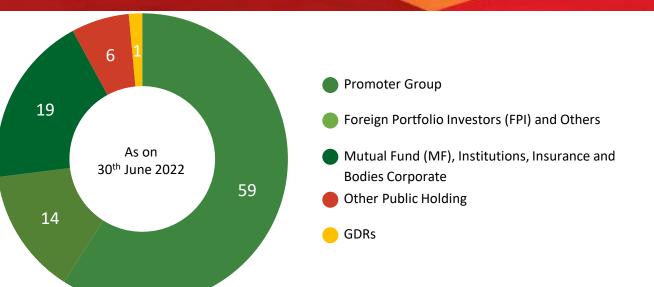


15

Vivek Agarwal Chief Marketing Officer	 A BE (Hons.) in Mechanical and an MBA from FMS, Delhi. He has done his AMP from Wharton He has an overall experience of over 37 years and with the Group for 28 years. A veteran with the Cement Business of the Group, he has played a key role in the Post-Merger Integrations and Brand Transitions of acquired units. Played key role in growing Ready Mix Concrete Business, UltraTech Building Solution Retail Outlets and Building Product Division of the Company.
ER Raj Narayanan Chief Manufacturing Officer	 A chemical engineer with more than 36 years of experience in chemical / specialty chemicals and industrial gases segments He has worked in Chlor Alkali and Viscose Filament Yarn businesses. Apart from India, he has also led the manufacturing businesses based out of Thailand and China
Ramesh Mitragotri Chief Human Resource Officer	 A postgraduate in PM and IR, he brings with him over 34 years of experience, with organizations like Owens Corning, HCC Limited and Philips India in different roles of human resources management He has worked in the Retail and Chemical businesses of the Group along with a small stint in cement business as Head –HR Marketing
Ashish Dwivedi CEO – Birla White	 A chemical engineer and MBA, has been with the group for over 23 years. He has been an integral part of several strategic initiatives including mergers and acquisitions, restructuring and building up of Group processes Prior to this he was President of Speciality Chemicals and Business Strategy for Chemical, Fertilizer and Insulator sector of the Group. He built the downstream speciality chemicals business across multiple products and was responsible for upstream salt business
Pramod Rajgaria CEO– International Operations	 A Chartered Accountant, Company Secretary and post graduate in Business Management. He has over 25 years of rich experience in Cement Industry involving Strategy, mergers & acquisitions and developing Greenfield Projects. He also has extensive experience of working in different geographies and has been instrumental in domestic and international growth/expansion of UltraTech Cement.
Sujeet Jain Chief Legal Officer	 A Lawyer, Company Secretary, Cost Accountant and MBA from Warwick Business School, UK He is a seasoned General Counsel with more than 25 years of experience and led Legal, Regulatory, Company Secretarial, Compliances and Corporate Affairs in diversified sectors like Media, Technology and Telecom in addition to the Cement. He has been a committee member of various industry and self – regulatory bodies

Shareholding Pattern





Key Foreign Portfolio Investors (FPI)

Name	Holding (%)
The Vanguard Group*	1.53
Aberdeen Asset Management*	1.07
Ishares*	1.00
Kuwait Investment Authority Fund*	0.82
Fidelity Investments*	0.60
Total FPI holding	13.12
Others	0.89
Total	14.01

Key Domestic Mutual Funds, Insurance and Institutional Investors

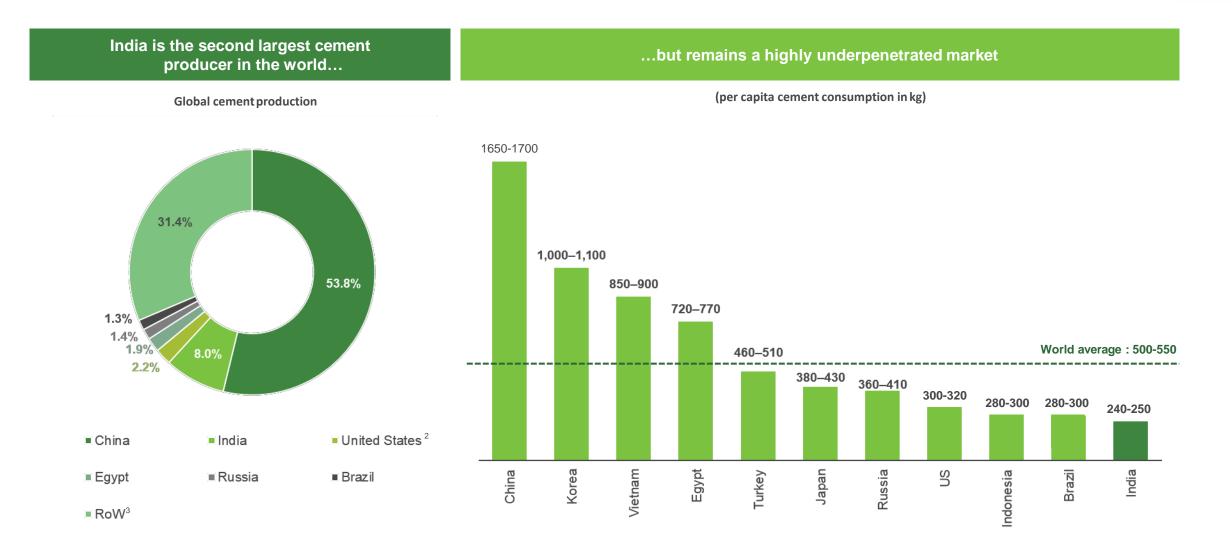
Name	Holding (%)
Life Insurance Corporation of India*	4.65
SBI Mutual Fund*	2.14
ICICI Prudential*	1.82
Kotak Mutual Fund*	1.66
Total Domestic Mutual Funds and Institutions	17.96
Body Corporate and Others	1.12
Total	19.08

*Multiple schemes

Indian Cement Sector

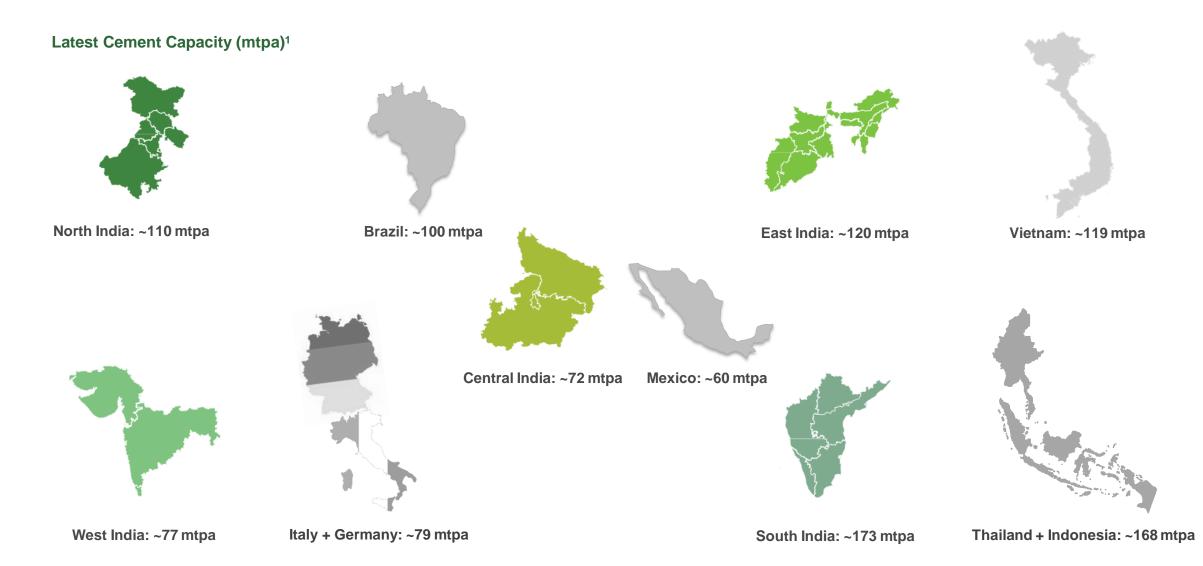
Indian Cement Industry - Overview






Standalone local market sizes comparable to key cement producing countries









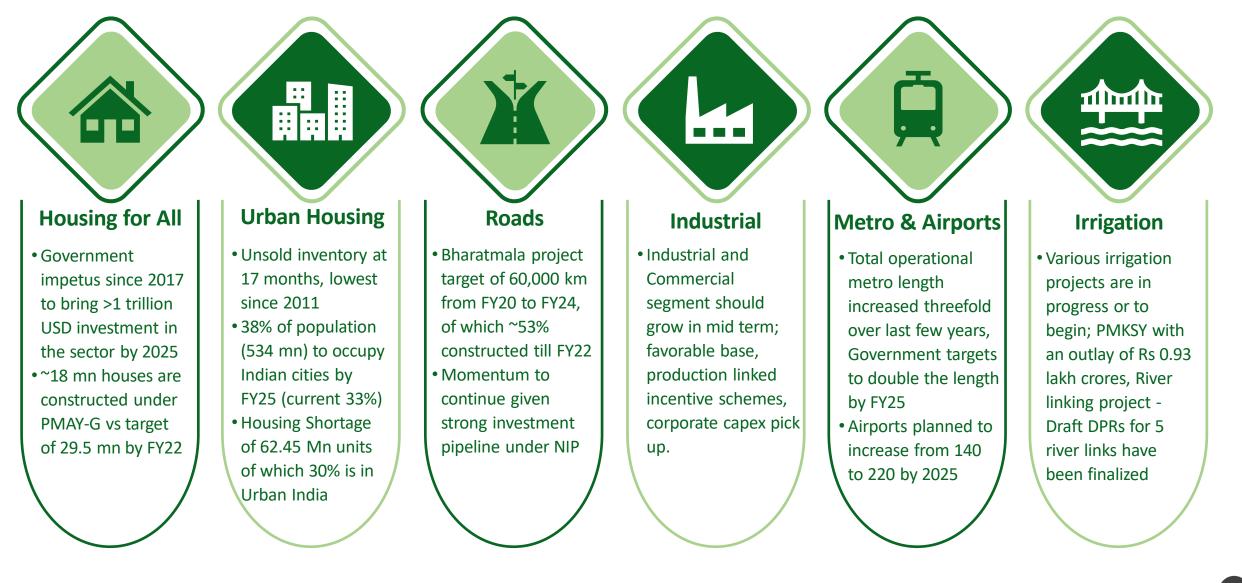
Demand growth largely supported by Government spending and improved outlook for the real estate industry

Source : Industry estimates, Research reports

India picking up growth momentum



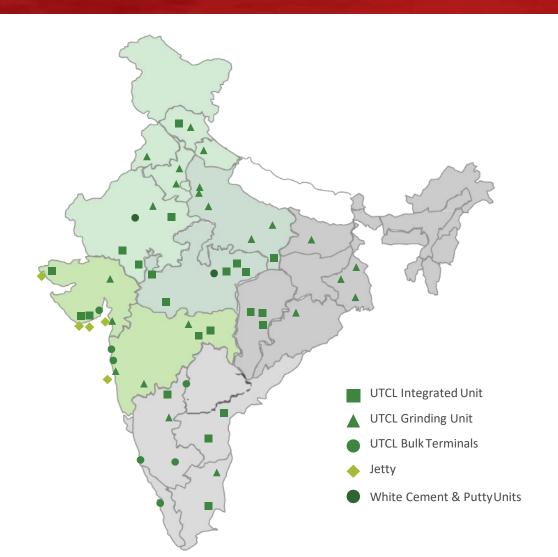
21



UltraTech Landscape

UltraTech - India Footprint





- 23 Integrated Units¹ (IU)
- **27** Grinding Units² (GU)
- 8 Bulk Packaging Terminals³ (Sea + Rail)
- 1 White Cement & 1 Putty Unit
- 5 Jetties

Grey Cement Capacity (mtpa)						
Zones	UTCL Capacity As on June'22	UTCL Mix	Industry Capacity	UTCL Share in Industry		
North	23.8	21%	~110	22%		
Central	25.3	22%	~72	35%		
East	17.4	15%	~120	15%		
West	27.7	24%	~77	36%		
South	20.5	18%	~173	12%		
All India	114.6	100%	~552	21%		
Overseas	5.4					
Total	120.0					

Map is used only for representation purpose



Location	Cement Cap	oacity (Mtpa)
	Earlier	Revised
Patliputra, Bihar*	0.60	0.60
Dankuni, West Bengal*	0.60	0.60
Bara, Uttar Pradesh*	2.00	2.00
Dalla, Uttar Pradesh	1.30	1.30
Hirmi, Chhatishgarh	0.55	1.30
Cuttack, Odisha	4.40	2.80
Dhule, Maharashtra	1.80	1.80
Pali, Rajasthan	1.90	1.90
Dhar II, Madhya Pradesh	1.80	1.80
Neem ka Thana, Rajasthan	0.60	0.80
Jharsuguda II, Odisha	0.60	1.50
Sonar Bangla II, West Bengal	0.60	1.30
Patliputra II, Bihar	2.20	2.20
Durgapur II, West Bengal	0.55	-
Total	19.50	19.90

- Original plan of total capacity expansion of 19.5
 Mtpa revised up to 19.9 Mtpa
 - ✓ Cement capacity 3.2 Mtpa already commissioned in FY22
 - Remaining capacity expansion is on track to commission by Mar-23; 1.3 Mtpa in Q2, 9.6 Mtpa in Q3 and 5.8 Mtpa in Q4
- ✓ After this expansion, total grey cement capacity of the Company will be 131.25 Mtpa in India

* Commissioned in FY22

To be Commissioned in Q2 FY23

UltraTech's expansion plan (Phase-II)

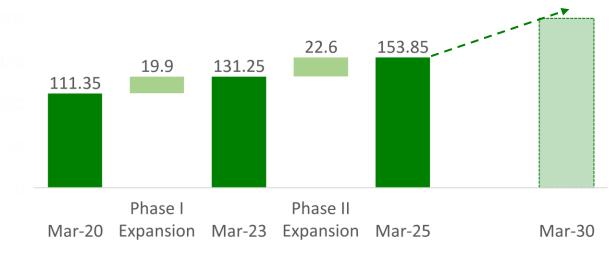
Total Cement capacity of 22.6 Mtpa at a c apex of Rs 12,886 Crs (\$76/t) and IRR >15%



Total	GU IU	G	2.6 1.8 4.4
	IU	В	
Total			4.4
South			97
South			97
South			
South			0
	Unit	Project	
APCW, Andhra Pradesh	IU	В	1.8
Karur, Tamil Nadu	GU	G	2.7
Arakkonam, Tamil Nadu	GU	В	1.2
Bangalore, Karnataka	BT	В	1.0
Total excl BT			5.7
Capacity mentioned in m			

UltraTech – Contributing to build a strong nation





Grey cement capacity (Mtpa) – India

Grey Cement Capacity (mtpa)					
Zones	Mar-20	Phase I Expansion	Phase II Expansion	Mar-25	
North	23.8	2.7	4.4	30.9	
Central	23.3	5.1	7.3	35.7	
East	16.2	10.3	5.2	31.7	
West	27.7	1.8	0.0	29.5	
South	20.5	0.0	5.7	26.2	
All India	111.35	19.90	22.60	153.85	

Grey cement capacity of 153.85 Mtpa at 57 locations (IU/GU/BT) by Mar-25 in India

End-to-end capabilities with integrated operations



Strong manufacturing capability with control over supply chain



Limestone

- **Key input** for manufacturing cement
- 100% sourcing from **captive mines**
- Long-term leases
- Pet coke/coal, gypsum, iron ore, fly ash, iron slag
- Procured from open market
- Easy availability
- No supplier concentration
- Low criticality



- Captive power plant generates 1,188 MW of power
- WHRS¹ + windmill + solar: 472 MW





Particulars	UOM	Current
Grey Cement (Including Overseas)	mtpa	120.0
White Cement + Wall Care Putty	mtpa	1.5
RMC	Mn. Cub. Mtr	21.9

Nationwide reach with strong logistics presence across India



28



> 30,000 destinations

~61% lifting by GPS enabled fleet

~30,000+ orders processed daily

~10,000+ trucks loaded per day

6 Specialized Carriers

4 Mini Bulk Carriers and 1 Coal Ship

~ 100,000 + Channel Partners

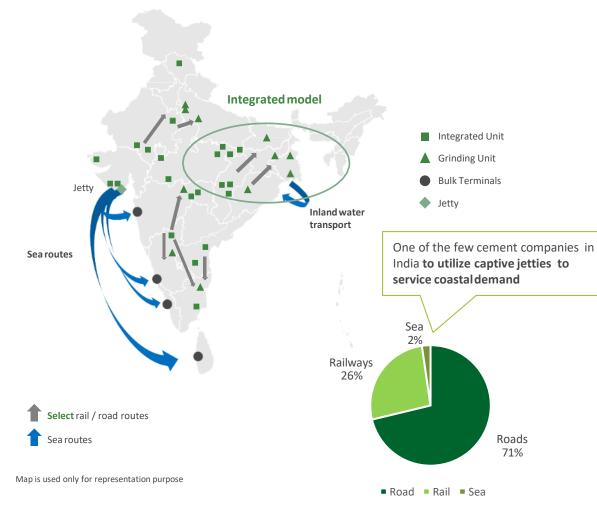




45+ Rakes a day



1400+Warehouses 260+Railheads



Mix of Transportation



- Over 1,200 personnel deployed to provide technical support to home builders, engineers, architects, contractors
- Mobile concrete vans providing on-site testing, civil engineering, tips and advisories

Homebuilders

Provides construction tips, virtual tools, Vastu advisory

Mason's program

- Includes site demo, meets, plant visits and training
- Builders and Contractors Meet and education seminars and programs
- On-site concrete plants covering over
- **2,600** construction sites

Engineers/architects

Engages engineers and architects through technical meets, workshops and plant visits

Contractors

Engages contractors and builders through meets, plant visits





Digitally connected





- Platform to engage with dealers, retailers, masons, contractors, architects
- Instant access to latest information
- Homebuilder tips and videos
- Updates on events and contests



uteo

PARTNER

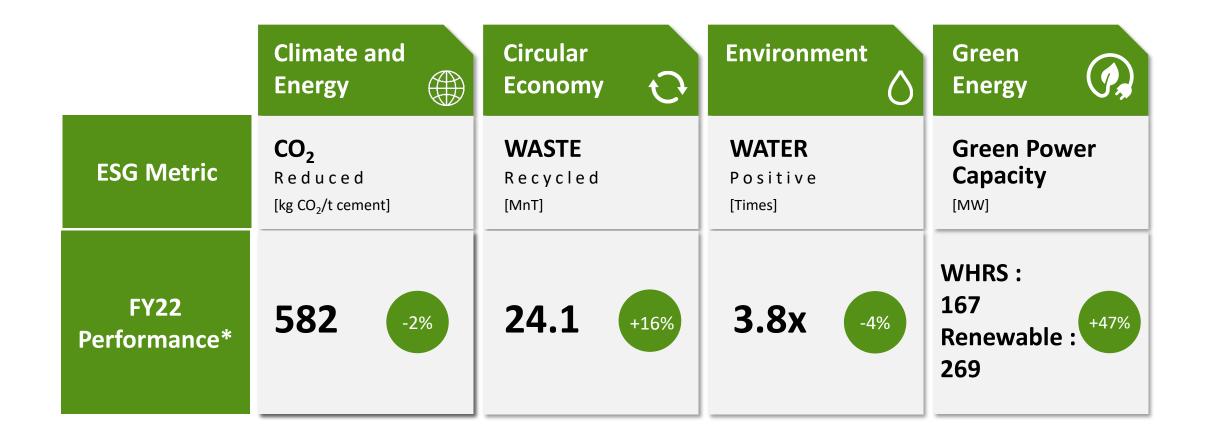
- One UltraTech: Easy ordering and real time tracking, single view of data across various parameters
- UltraTech Prashikshan Pahal: To provide basic knowledge about construction procedures, materials and tools for all, especially for masons
- Utec: Access to all home building information regarding planning, designing, construction and finishing homes
- Utec Partners: Enables partners to connect with home builders to grow their business

30

ESG at UltraTech

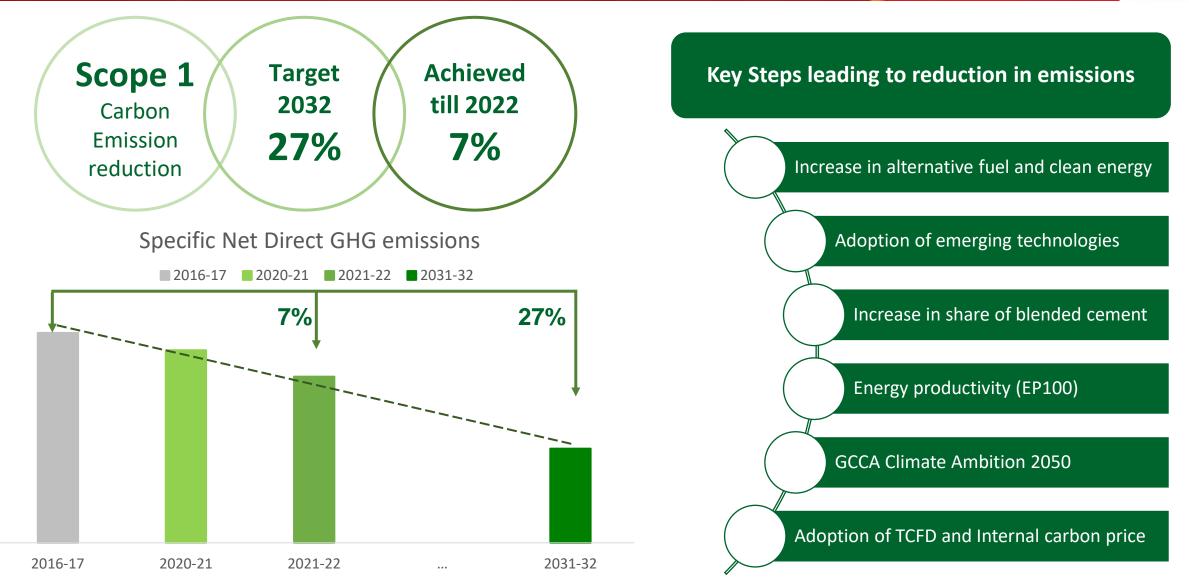
Progressing towards our sustainability targets





Carbon Emission reduction





Board Structure and Compliance





Average tenure of the Directors on our Board - ~9 years

34

Policies governing our business



- **1.** Sustainability Policy
- 2. Code of Conduct
- **3.** Tax Policy
- 4. Policy on Related Party Transaction
- **5.** Whistleblower Policy
- 6. CSR Policy
- 7. Board Diversity Policy
- 8. Dividend Distribution Policy
- 9. Internal Audit Charter
- **10.** Anti-Corruption and Bribery policy

- **11.** Anti-Harassment and discrimination policy
- **12.** Supplier Code of Conduct
- **13.** Human Rights Policy
- **14.** Safety Policy
- **15.** Occupational Health Policy
- **16.** Energy and Carbon Policy
- **17.** Water Stewardship Policy
- **18.** Biodiversity Policy
- **19.** Stakeholder Engagement Policy
- **20.** Cyber security policy

Financial Statistics

Key Performance Trends - Consolidated



Grey Cement Sales (Million Tonnes) and Capacity Utilisation (%)



Net Sales (Rs Crs)



37

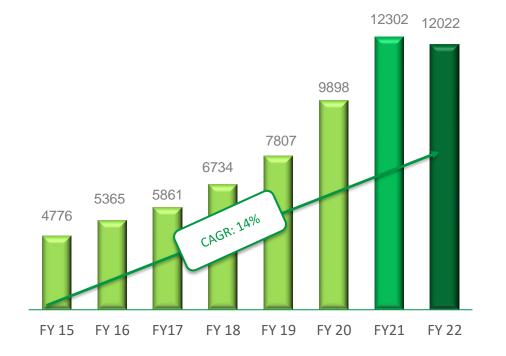
Key Performance Trends - Consolidated



Normalised PAT (Rs Crs)



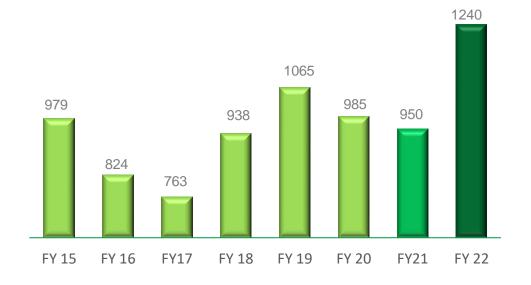




Grey Cement Cost Trends – India Operations



Energy Cost (Rs / Mt)



Fuel Mix - Kiln	FY15	FY16	FY17	FY18	FY19	FY 20	FY 21	FY22
Imported Coal	26%	20%	14%	14%	15%	17%	38%	61%
Petcoke	52%	70%	74%	72%	68%	69%	52%	29%
Ind. Coal & Others	22%	10%	12%	14%	17%	14%	10%	10%

Comparative Cost (TPP / WHRS)

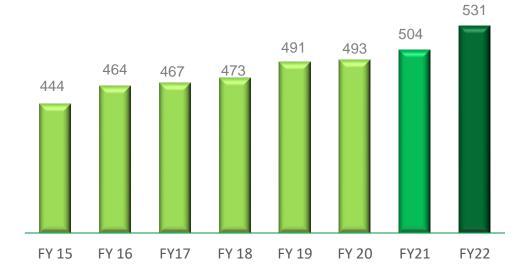


Power mix	FY15	FY16	FY17	FY18	FY19	FY 20	FY 21	FY22
ТРР	82%	82%	80%	79%	75%	72%	70%	65%
Green Power	2%	5%	7%	8%	7%	10%	13%	18%
Others	16%	13%	13%	12%	18%	18%	17%	17%

Grey Cement Cost Trends – India Operations



Raw Materials Cost (Rs/ Mt)



Logistics Cost (*Rs / Mt*)



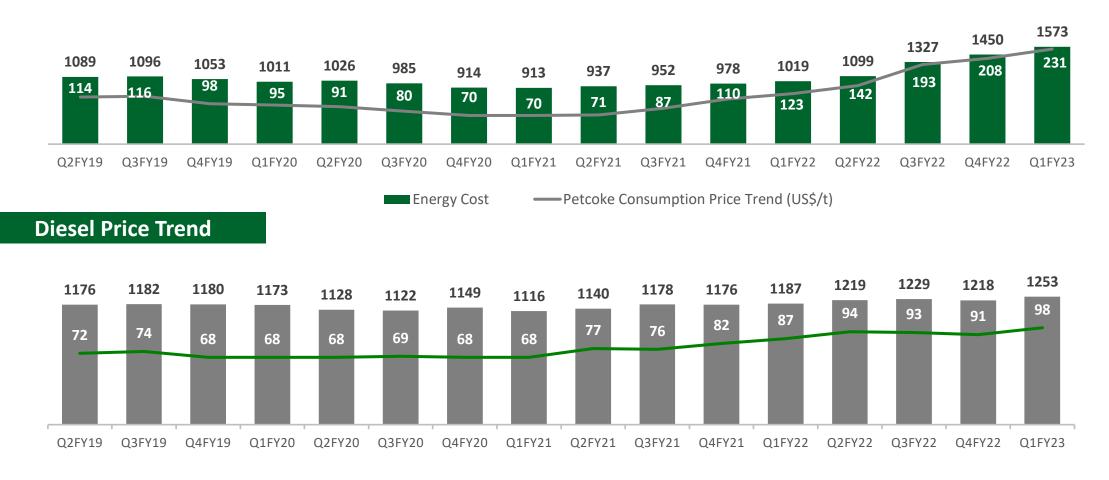
Mix	FY15	FY 16	FY17	FY18	FY19	FY20	FY21	FY22
Rail	29%	28%	25%	24%	27%	24%	26%	26%
Road	67%	69%	72%	72%	71%	73%	72%	73%
Sea	4%	3%	4%	3%	2%	3%	2%	1%

Key Inputs: Historical Price Trends



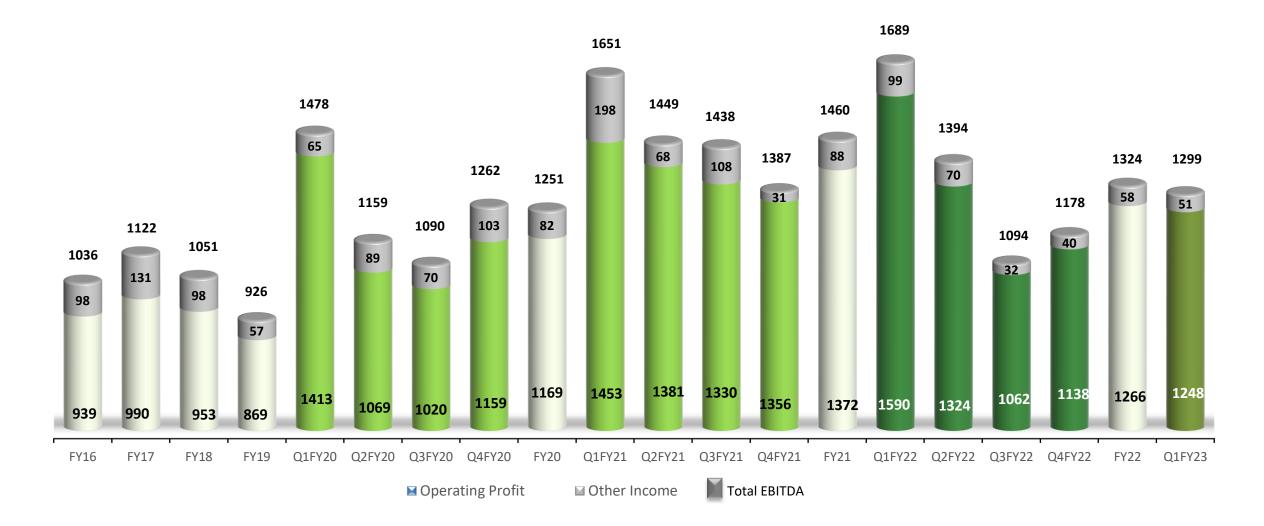
41

Pet coke Price Trend



EBITDA PMT Trend





42

Quarterly Performance Trends – India Operations



Rs Crs

Particulars	Q1FY23	Q4FY22	Q3FY22	Q2FY22	Q1FY22	Q4FY21	Q3FY21	Q2FY21	Q1FY21	Q4FY20	Q3FY20
Capacity (MTPA)	114.6	114.6	112.6	111.4	111.4	111.4	111.4	111.4	111.4	111.4	109.4
Capacity Utilisation (%)	83%	90%	75%	71%	73%	93%	80%	66%	46%	74%	69%
Grey Sales Volume (MnT)	23.83	26.15	21.59	20.06	20.25	26.17	22.44	18.89	13.75	20.20	19.65
Net Sales	14543	14919	12156	11242	11299	13757	11698	9861	7262	10200	9800
Realisation (Rs/mt)	6010	5620	5527	5501	5503	5174	5126	5133	5209	4971	4900
EBITDA	3143	3126	2406	2849	3468	3687	3282	2784	2302	2592	2046
EBITDA Margin	22%	21%	20%	25%	31%	27%	28%	28%	32%	25%	21%
EBIDTA (Rs/mt)	1299	1178	1094	1394	1689	1387	1438	1449	1651	1262	1090 ^
EBIT	2476	2447	1761	2199	2836	3016	2645	2138	1683	1945	1399
Profit Before Tax	2276	2272	1583	1974	2516	2649 ^{\$}	2299	1791 ^{\$}	1300 ^{\$}	1460	940
Tax Expenses	714	804	460	646	834	865	753	569	367	344*	291
Net Earnings	1562	1468 [#]	1123 [#]	1328	1682	1783 ^{\$}	1546	1219 ^{\$}	885 ^{\$}	1117*	650
Cash Earnings	2342	3268	1971	2010	2344	2806	2527	2197	1552	1860	1423

Excluding (1) reversal of provision of Income Tax of Rs 983 Crs in Q4 and Rs 535 Crs in Q3 pursuant to completion of prior year tax assessments and (2) Gain on sale of asset held for disposal – Rs 160 Crs in Q4

\$ Excluding exceptional loss of Rs 157 crs in Q1 FY21, Gain of Rs 79 crs in Q2 FY21 and Loss of Rs 36 crs in Q4 FY21

* Excludes benefit of opening Deferred tax liabilities (DTL) reversal of Rs 2112 Crs due to change in income tax rates (34.944% to 25.168%)

^ Before provision for disputed liabilities offered under Sabka Vishwas Scheme



Rs Crs

Particulars	Jun'22	Mar'22	Dec'21	Sep'21	Jun'21	Mar'21	Dec'20	Sep'20	Jun'20	Mar'20	Dec'19	
	FINANCIAL POSITION											
Net Fixed Assets incl. CWIP	55543	54759	53379	52276	51686	51281	50814	51069	51296	51748	51861	
NWC + Derivative Assets	(832)	(1704)	(996)	(1279)	(1626)	(2336)	(1623)	(1049)	(669)	87	571	
Shareholders Fund	51173	49688	47124	45521	45229	43553	41735	40173	39311	38533	35346	
Total Debt	9722	9899	10239	13608	18819	19975	21029	20931	21446	20978	22777	
Net Debt	4670	3751	5786	6005	5648	6353	7973	10741	12950	15096	16923	
Capital Employed	67028	65636	63461	65247	70112	69566	68411	66411	65818	64421	65062	
				RATIO	S							
Normalized Quarterly EPS (Rs/Share)	54.2	50.9	39.0	46.0	58.3	61.8	53.6	42.3	30.7	38.7	22.5	
Book value per share (Rs/Share)	1774	1721	1632	1577	1567	1509	1446	1392	1362	1335	1225	

Quarterly Performance Trends - Consolidated



Rs Crs

Particulars	Q1FY23	Q4FY22	Q3FY22	Q2FY22	Q1FY22	Q4FY21	Q3FY21	Q2FY21	Q1FY21	Q4FY20	Q3FY20
Capacity (MTPA)	120.0	120.0	118.0	116.8	116.8	116.8	116.8	116.8	116.8	116.8	115.4
Capacity Utilisation (%)	82%	89%	75%	71%	72%	92%	81%	65%	47%	74%	69%
Grey Sales Volume (MnT)	24.67	27.29	22.7	21.3	21.2	27.4	23.5	19.7	14.5	21.4	20.8
Net Sales	15007	15557	12710	11743	11698	14232	12144	10264	7600	10689	10263
Realisation (Rs/mt)	5993	5618	5496	5425	5434	5123	5077	5120	5180	4920	4854
EBITDA	3204	3165	2490	2855	3512	3751	3362	2833	2356	2645	2147
EBITDA Margin	21%	20%	20%	24%	30%	26%	28%	28%	31%	25%	21%
EBITDA (Rs/mt)	1279	1143	1077	1319	1632	1350	1406	1413	1606	1217	1079 ^
EBIT	2509	2462	1816	2177	2853	3053	2688	2156	1705	1967	1469
Profit Before Tax	2293	2255	1633	1947	2526	2676 ^{\$}	2332	1798 ^{\$}	1311 ^{\$}	1461	997
Tax Expenses	711	785	459	637	827	865	747	566	360	334 *	286
Net Earnings after Minority Interest	1584	1478 [#]	1173	1314	1703	1814 ^{\$}	1584	1229 ^{\$}	902 ^{\$}	1129 [*]	712
Cash Earnings	2381	3277	2051	2012	2382	2859	2597	2236	1594	1891	1510

Excluding (1) reversal of provision of Income Tax of Rs 983 Crs in Q4 and Rs 535 Crs in Q3 pursuant to completion of prior year tax assessments and (2) Gain on sale of asset held for disposal – Rs 160 Crs in Q4 \$ Excluding exceptional loss of Rs 157 crs in Q1 FY21, Gain of Rs 79 crs in Q2 FY21 and Loss of Rs 39 crs in Q4 FY21

* Excludes benefit of opening Deferred tax liabilities (DTL) reversal of Rs 2112 Crs due to change in income tax rates (34.944% to 25.168%)

^ Before provision for disputed liabilities offered under Sabka Vishwas Scheme



Rs Crs

Particulars	Jun'22	Mar'22	Dec'21	Sep'21	Jun'21	Mar'21	Dec'20	Sep'20	Jun'20	Mar'20	Dec'19			
FINANCIAL POSITION														
Net Fixed Assets incl. CWIP	57268	56451	55094	54016	53452	53045	52609	52856	53208	53692	53850			
NWC + Derivative Assets	(355)	(1357)	(486)	(869)	(1204)	(1918)	(1177)	(583)	(165)	633	1019			
Shareholders Fund (Incl. Minority Interest)	51973	50432	47820	46163	45898	44180	42339	40757	39835	39051	35833			
Total Debt	10851	10203	10656	14044	19243	20488	22563	22666	23440	23019	24760			
Net Debt	5561	3901	6147	6336	5984	6717	9436	12242	14788	16981	18709			
Capital Employed	68920	66652	64561	66312	71194	70702	70546	68727	68330	66976	67521			
RATIOS														
Normalized Quarterly EPS (Rs/Share)	55	51	41	46	59	63	55	43	31	39	25			
Book Value per share (Rs/Share)	1802	1747	1657	1599	1590	1531	1467	1412	1380	1353	1241			



Disclaimer

Statements in this 'presentation' describing the Company's objectives, estimates, expectations or predictions may be "forward looking statements" within the meaning of applicable securities laws and regulations. Actual results could differ materially from those expressed or implied. Important factors that could make difference to the Company's operations include global and Indian demand supply conditions, finished goods prices, feedstock availability and prices, cyclical demand and pricing in the Company's principal markets, changes in governmental regulations, tax regimes, economic developments within India and the countries within which the Company conducts business and other factors such as litigation and labour negotiations. The Company assumes no responsibility to publicly amend, modify or revise any forward-looking statement, due to any subsequent development, information or events, or otherwise.

UltraTech Cement Limited

Regd. Office: Ahura Centre, Mahakali Caves Road, Andheri (E), Mumbai – 400 093 [Corporate Identity Number L26940MH2000PLC128420]

> www.ultratechcement.com or www.adityabirla.com investorrelations.utcl@adityabirla.com