

#### R SYSTEMS INTERNATIONAL LIMITED

Corporate Identity Number: L74899DL1993PLC053579
[CMMI Level 5, PCMM Level 5, ISO 9001:2015 & ISO 27001:2013 Company]
C-40, Sector-59, NOIDA, Distt. Gautam Budh Nagar, U.P., India – 201 307

Phones: +91-120-4303500 Fax: +91-120-4082699 Email : rsil @rsystems.com www.rsystems.com Regd. Off.: GF-1-A, 6, Devika Tower, Nehru Place, New Delhi- 110019

REF: SECT/08/2022/18 AUGUST 22, 2022

То,	To,
The Managing Director	The General Manager
National Stock Exchange of India Limited	BSE Limited
Exchange Plaza,	Department of Corporate Services,
Bandra Kurla Complex,	Rotunda Building, 1st Floor,
Bandra – East, Mumbai – 400 051	Mumbai Samachar Marg, Fort,
	Mumbai - 400 001
NSE Symbol – RSYSTEMS	BSE Scrip Code - 532735

Dear Sir,

## Sub: <u>Intimation Pursuant To Regulation 30 Of SEBI (Listing Obligations And Disclosure Requirements) Regulations</u>, 2015

This is with reference to Regulation 30 of the SEBI (Listing Obligations and Disclosure Requirements) Regulations, 2015. We wish to inform you that the Investors/ Analysts call of the R Systems International Limited ("the Company") will be held on Wednesday, August 24, 2022 at 11:00 A.M. (IST) to discuss the financial results of the Company for the quarter and six months ended on June 30, 2022.

Details of the Conference call are as under, which are also being published on the website of the Company at www.rsystems.com.

Dial-In Numbers			
India	(+91 22) 62801139 / (+91 22) 7115 8040		
International	Hong Kong	- 800 964 448	
	Singapore	- 800 101 2045	
	UK	- 0 808 101 1573	
	USA	- 1 866 746 2133	

Please find enclosed presentation on the financial results for the quarter and six months ended on June 30, 2022.

This is for your information and records.

Thanking you.

Yours faithfully,

For R Systems International Limited

**Bhasker Dubey** 

(Company Secretary and Compliance Officer)





# Analytical Review Q2 2022 Results Next-Gen Digital Evolution



## **Disclaimer**

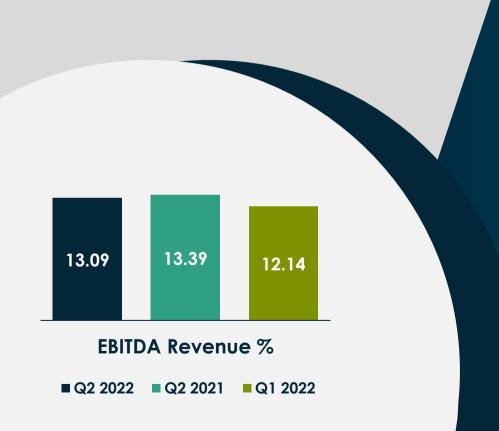
"Investors are cautioned that this presentation contains forward looking statements that involve risks and uncertainties. The Company undertakes no obligation publicly to update or revise any forward-looking statements, whether because of new information, future events, or otherwise. Actual results, performance, or achievements could differ from those expressed or implied in such forward-looking statements."





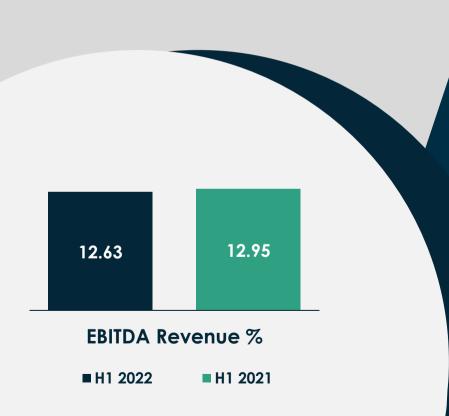


# Key Highlights Q2 2022



```
Revenue
               ₹ 374.98 Cr (US$ 48.74 Mn)
               +ve 9.29%
QoQ
               +ve 37.07%
YoY
EBITDA
               ₹ 49.07 Cr (US$ 6.38 Mn)
Net Profit
                        ₹ 31.82 Cr (US$ 4.14 Mn)
 Earnings Per Share
 Key Wins
                        10
Share Holder Funds ₹ 452.36 Cr (US$ 57.28 Mn)
Net Cash Balance
                        ₹ 217.73 Cr (US$ 27.57 Mn)
```

# Key Highlights H1 2022



Revenue ₹ 718.09 Cr (us\$ 94.43 Mn)

**YoY** +ve 37.77%

**EBITDA** ₹ 90.73 Cr (US\$ 11.93 Mn)

Net Profit ₹ 61.51 Cr (US\$ 8.09 Mn)

 Jun 30, 2022
 Dec 31, 2021

 Receivable
 ₹ 232.60 Cr
 ₹ 177.98 Cr

 Unbilled
 ₹ 64.18 Cr
 ₹ 52.86 Cr

 Day Sales
 58 Days
 52 Days

Outstanding

## **Key Highlights (Continues...)**

Revenue growth backed by strong demand environment for digital and technology services

Margins were impacted by high attrition and salary hikes

Utilization was modest to overcome the hiring and attrition challenges



On-boarded 170+ technical associates during H1 2022 to support strong sales funnel

Serving 47 million dollar plus customers as against 33 a year ago

Focused efforts to improve margins in H2 2022.

# Financial Performance – Contribution Analysis – Q2 2022

Particulars	Q2 2022		Q2 2021		Q1 2022	
	₹ in Mn	US\$ in Mn	₹ in Mn	US\$ in Mn	₹ in Mn	US\$ in Mn
Revenues	3,749.78	48.74	2,735.67	37.14	3,431.09	45.69
Cost of revenues	2,424.90	31.51	1,762.56	23.92	2,293.56	30.54
Gross margin	1,324.88	17.23	973.11	13.22	1,137.53	15.15
	35.33%		35.57%		33.15%	
SG&A Expenses	834.14	10.85	606.67	8.24	720.98	9.60
	22.24%		22.18%		21.01%	
EBITDA	490.74	6.38	366.44	4.98	416.55	5.55
	13.09%		13.39%		12,14%	
Depreciation and amortization	82.30	1.06	63.31	0.86	82.38	1.10
EBIT	408.44	5.32	303.13	4.12	334.17	4.45
Interest expense	(10.29)	(0.13)	(10.80)	(0.15)	(11,17)	(0.15)
Other income (net)	(5.55)	(0.08)	248.90	3.39	51.41	0.68
Income before income tax	392.60	5.11	541.23	7.36	374.41	4.98
Income tax provision	74.40	0.97	79.59	1.08	77.51	1.03
Net earnings	318.20	4.14	461.64	6.28	296.90	3.95

## Revenue and Gross Margin Analysis Q2 2022

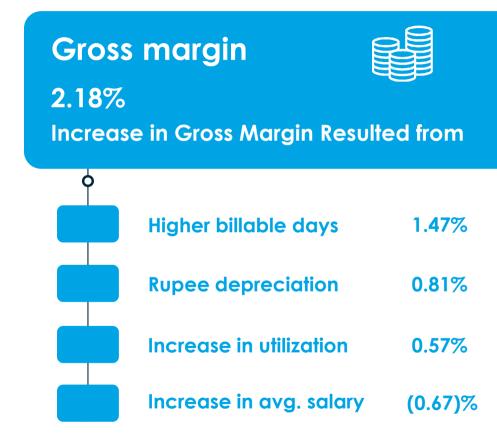


## Revenues

9.29%

Increase in Revenue Resulted from

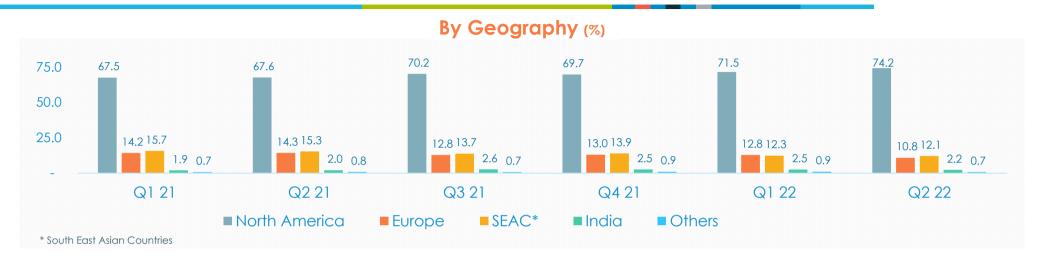
		P
Volume gains	4.84%	
Higher billable days	2.42%	
Rupee depreciation	1.89%	
Impact of rate increase	0.14%	



## Big Picture – Revenue & EBITDA %age – Quarter wise



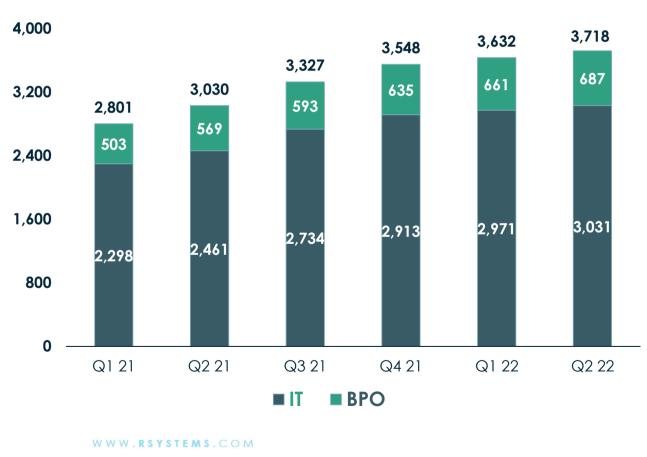
## **Quarterly Revenue Breakdown**



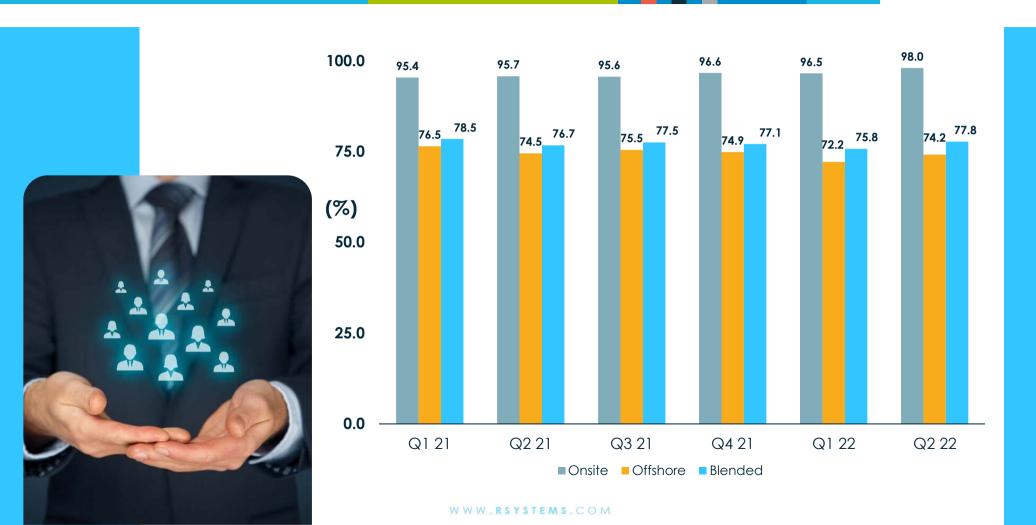


## **Billable Associates**





## **Utilization** %



## Summing Up and Looking Ahead

- Robust revenue growth during H1 2022
- Pressure on margins amid high attrition and salary hikes
- Confident of margin expansion in H2 2022 through better pricing, pyramid rationalization and improved utilization
- Continue to invest in people and newer technologies, to deliver Next-Gen digital Evolution

#### **Continued Focus for 2022**

- Partnering with customers in navigating successful digital transformations
- Ensuring safe and reliable operations for all stakeholders
- Expand margins by efficient operations and revenue growth
- Strong Balance Sheet for future growth



## Thank You

#### **Nand Sardana**

#### **Chief Financial Officer**

Tel # 0120 - 4303506

Email: <u>nand.sardana@rsystems.com</u>

#### **Kumar Gaurav**

#### **AVP Finance & Accounts**

Tel # 0120 - 4082650

Email: <u>kumar.gaurav@rsystems.com</u>

### **Bhasker Dubey**

#### **Company Secretary & Compliance Officer**

Tel # 0120 - 4303566

Email: bhasker.dubey@rsystems.com

#### **Worldwide Headquarter**

R Systems International Ltd. C - 40, Sector - 59, Noida 201307 (UP), India P: (+91) 120-430-3500 F: (+91) 120-258-7123

#### **USA Corporate Office**

R Systems Inc. 5000 Windplay Drive, El Dorado Hills, CA 95762 P: (+1) 916-939-9696 (+1) 800-355-5159 F: (+1) 916-939-9697