

GMR AIRPORTS INFRASTRUCTURE LIMITED

(Formerly known as GMR Infrastructure Limited)

August 14, 2023

BSE Limited, Phiroze Jeejeebhoy Towers, Dalal Street, Mumbai 400001. Scrip: 532754 National Stock Exchange of India Ltd. Exchange Plaza, Plot no. C/1, G Block, Bandra-Kurla Complex Bandra (E)

Mumbai - 400051. **Symbol: GMRINFRA**

Sub: Disclosure under Regulation 30 of SEBI (Listing Obligations and Disclosure Requirements), Regulations, 2015.

Further to our letter dated August 14, 2023 and pursuant to the Regulation 30 of SEBI (Listing Obligations and Disclosure Requirements), Regulations, 2015, please find enclosed herewith the Investor Presentation on the financial results for the quarter ended June 30, 2023.

The presentation is also being uploaded on the Company's website at https://investor.gmrinfra.com.

Please take the same on the record.

For GMR Airports Infrastructure Limited

(Formerly GMR Infrastructure Limited)

VENKAT
RAMANA
TANGIRALA

TANGIRALA

TANGIRALA

T. Venkat Ramana

Company Secretary & Compliance Officer

Encl: As above







(formerly known as GMR Infrastructure Ltd.)

Investor Presentation

Q1FY2024





DISCLAIMER

All statements, graphics, data, tables, charts, logos, names, figures and all other information ("Contents") contained in this document ("Material") is prepared by GMR Airports Infrastructure Limited ("Company", formerly known as GMR Infrastructure Ltd.) solely for the purpose of this Material and not otherwise. This Material is prepared as on the date mentioned herein which is solely intended for reporting the developments of the Company to the investors of equity shares in the Company as on such date, the Contents of which are subject to change without any prior notice. The Material is based upon information that we consider reliable, but we do not represent that it is accurate or complete.

Neither the Company, its subsidiaries and associate companies ("GMR Group"), nor any director, member, manager, officer, advisor, auditor and other persons ("Representatives") of the Company or the GMR Group provide any representation or warranties as to the correctness, accuracy or completeness of the Contents and this Material. It is not the intention of the Company to provide a complete or comprehensive analysis or prospects of the financial or other information within the Contents and no reliance should be placed on the fairness on the same as this Material has not been independently verified by any person.

NONE OF THE COMPANY, THE GMR GROUP AND THE REPRESENTATIVES OF THE COMPANY AND THE GMR GROUP ACCEPT ANY LIABILITY WHATSOEVER FROM ANY LOSS OR DAMAGE HOWSOEVER ARISING FROM ANY CONTENTS OR OTHERWISE ARISING OUT OF OR IN CONNECTION WITH THIS MATERIAL.

This Material is published and available on the Company's website https://www.gmrinfra.com/ which is subject to the laws of India, and is solely for information purposes only and should not be reproduced, retransmitted, republished, quoted or distributed to any other person whether in whole or in part or for any other purpose or otherwise.

Any reproduction, retransmission, republishing or distribution of this Material or the Contents thereof in certain jurisdictions may be restricted by law and persons who come into possession of this Material should observe such laws and restrictions if any.

This Material and any discussions which follows may contain 'forward looking statements' relating to the Company and the GMR Group and may include statements relating to future results of operation, financial condition, business prospects, plans and objectives, are based on the current beliefs, assumptions, expectations, estimates, and projections of the directors and management of the Company about the business, industry and markets in which the Company and the GMR Group operates and such statements are not guarantees of future performance, and are subject to known and unknown risks, uncertainties, and other factors, some of which are beyond the Company's or the GMR Group's control and difficult to predict, that could cause actual results, performance or achievements to differ materially from those in the forward looking statements. Such statements are not, and should not be construed, as a representation as to future performance or achievements of the Company or the GMR Group. In particular, such statements should not be regarded as a projection of future performance of the Company or the GMR Group. It should be noted that the actual performance or achievements of the Company and the GMR Group may vary significantly from such statements. All forward-looking statements are not predictions and may be subject to change without notice.

This Material is not and does not constitute any offer or invitation or recommendation or advise to purchase, acquire or subscribe to shares and other securities of the Company or the GMR Group and not part of this Material shall neither form the basis of or part of any contract, commitment or investment decision nor shall be relied upon as a basis for entering into any contract, commitment or investment decision in relation thereto. Prospective investors in the Company or the GMR Group should make its own investment decisions and seek professional advice including from legal, tax or investment advisors before making an investment decision in shares or other securities of the Company or the GMR Group. Remember, investments are subject to risks including the risk of loss of the initial principal amount invested; past performance is not indicative of future results.

REGULATORY AUTHORITIES IN THE UNITES STATES OF AMERICA, INDIA, OR OTHER JURISDICTIONS, INCLUDING THE SECURITIES AND EXCHANGE COMMISSION AND THE SECURITIES AND EXCHANGE BOARD OF INDIA ("SEBI"), HAVE NEITHER APPROVED OR DISAPPROVED THIS MATERIAL OR DETERMINED IF THIS MATERIAL IS TRUTHFUL OR COMPLETE. ANY REPRESENTATION TO THE CONTRARY MAY CONSTITUTE A CRIMINAL OFFENSE.

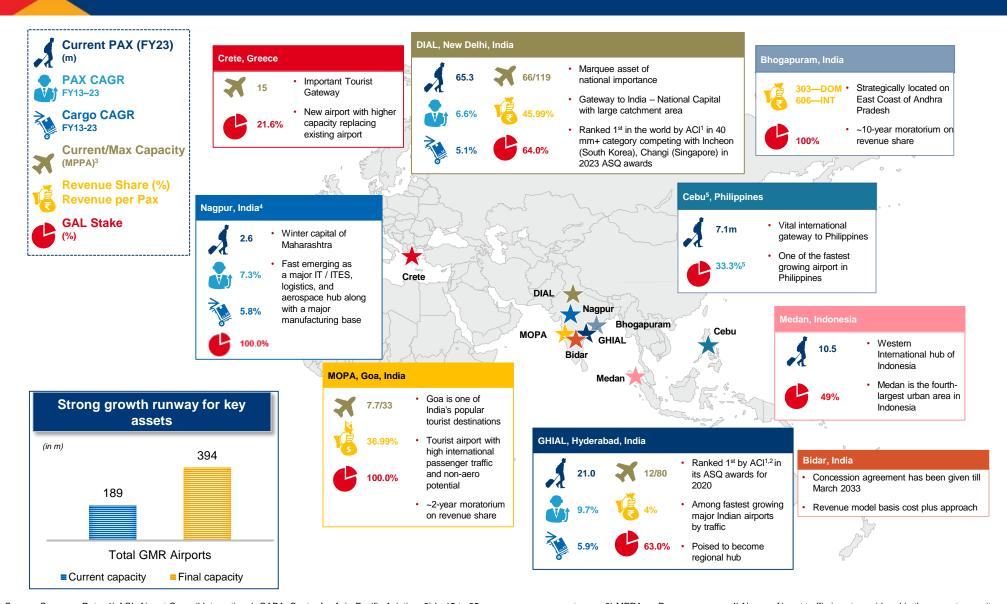




Our Assets

Portfolio of World Class Assets





Source: Company Data; 1) ACI: Airport Council International. CAPA: Center for Asia-Pacific Aviation, 2) In 15 to 25mm passengers p.a. category, 3) MPPA: m Passengers p.a., 4) Nagpur Airport traffic is not considered in the current capacity, GMR has won the bid but not taken over the operations yet 5) Business has been divested with 6.67% stake already transferred and remaining 33.33% to be transferred by Oct 2024. GMR will continue to operate as the Technical Services Provider until Dec 2026







Pax Traffic¹



27.0 mn

- ▲ 26% YoY
- ▲ 5% QoQ

ATMs ('000)1



168.9

- ▲ 12% YoY
- ▲ 1% QoQ

Aero YPP²



INR 229

- ▲ 20% YoY
- ▲ 15% QoQ

Non-Aero IPP³



INR 341

- ▲ 11% YoY
- **▼** 2% QoQ

Revenue



INR 20.2 bn

- ▲ 40% YoY
- ▲ 7% QoQ

EBITDA



INR 7.5 bn

- ▲ 77% YoY
- ▲ 2x QoQ

Capex Progress⁴



Delhi - 91.6%

Hyd – 89.9%

Crete - 22.5%

Net Debt⁴



INR 231 bn

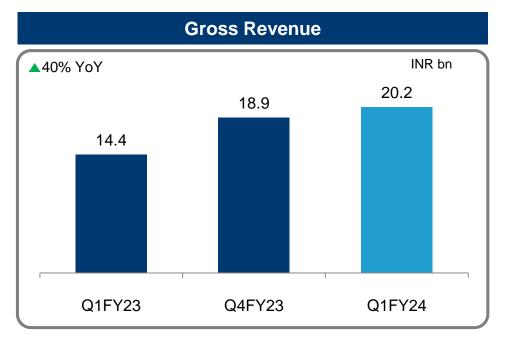
- **▼** 3% YoY
- ▲ 1% QoQ
- 1. Includes Delhi, Hyderabad, Goa and Medan. For comparison purpose considered Medan's operation for full quarter. ATMs are passenger ATMs
- 2. Aero Yield Per Pax = Aero Revenue of Delhi and Hyderabad ÷ Pax of Delhi and Hyderabad
- 3. Non-Aero Income Per Pax = Non-aero Revenue of Delhi and Hyderabad ÷ Pax of Delhi and Hyderabad
- 4. As of June 30, 2023

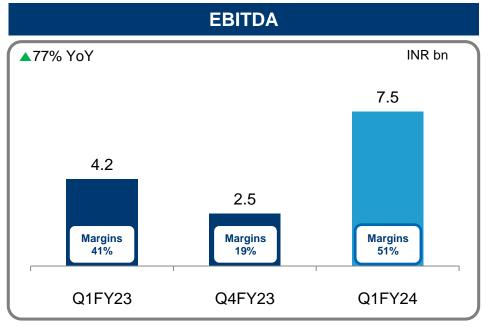
GIL Performance Highlights – Q1FY24



Consolidated Financials

- Gross Revenues:
 - ✓ ▲7% QoQ; ▲40% YoY to INR 20.2 bn driven by strong growth in traffic
- EBITDA
 - ✓ ▲2x QoQ; ▲77% YoY to INR 7.5 bn with EBITDA margins at 51% (▲10% YoY) reflecting the strong growth in the business
- Net profit after tax¹
 - ✓ Profit of INR 155 mn vs loss of INR 6.4 bn in Q4FY23 and loss of INR 1.2 bn in Q1FY23

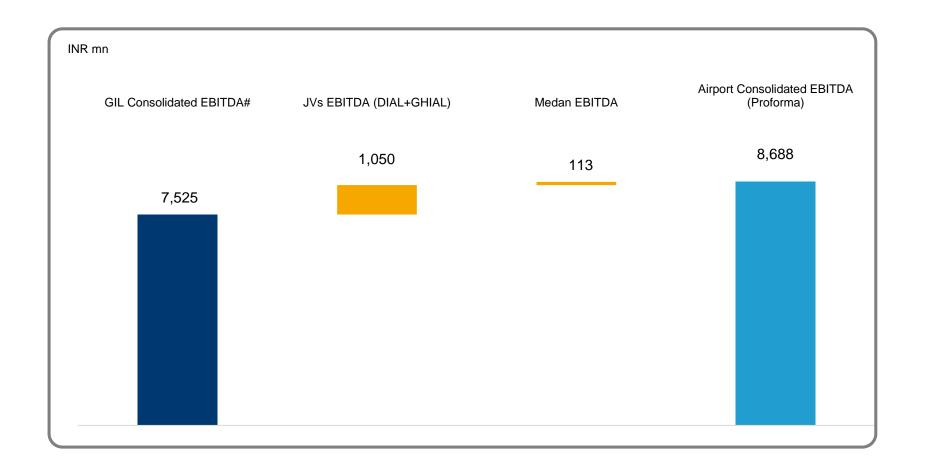




¹ from continuing operations

Consolidated Airport EBITDA (Proforma) – Q1FY24



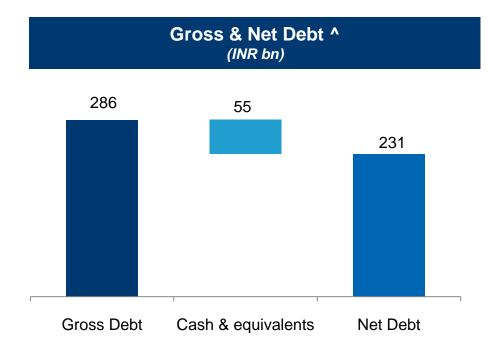


Consolidated Airport EBITDA (Proforma) is ~INR 8.7 bn

GIL Consolidated Debt

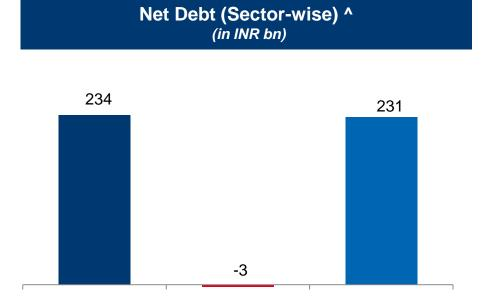


Net Debt





Net Debt increased by INR 3 bn QoQ



Net cash of ~INR 3 bn at Corporate level

Corporate (GIL)

Delhi Airport – INR 117 bn

Airport

Hyderabad Airport – INR 64 bn

Note: FCCB of INR 25.0 bn not considered in debt, ^ As on June 30, 2023





Key Highlights – Q1FY24



Merger of GAL with GIL

- Steady Progress on the Merger of GMR Airports Ltd (GAL) with GMR Airports Infrastructure Ltd (GIL)
 - ✓ Received CCI approval for the merger during Q4 FY2023
 - ✓ Recently received the NoC to the merger from RBI¹ & both the Stock exchanges²; merger application will now be filed shortly with the NCLT³

Traffic at GMR's operational airports

- Domestic and international pax traffic of airports up by 22% YoY and 46% YoY⁴
- International pax traffic at 22% of total pax traffic up by 16% YoY in Q1FY24
- GMR airports handle 26% of domestic & 33% of international passengers of India's airport traffic

Updates on Capex

- Achieved historic milestone in Delhi Airport inaugurated 4th Runway and Eastern Cross Taxiway on July 14, 2023
- Mopa (Goa) Airport is fully operational; Domestic operations commenced from January 5, 2023; International operations started on July 21, 2023
- Delhi, Hyderabad and Crete Airports expansion works progressing as per schedule
- EPC bid evaluation is under progress and financial closure is in advance stage at Bhogapuram Airport

10

¹Reserve Bank of India; ² BSE & NSE; ³ National Company Law Tribunal; ⁴lincludes Delhi, Hyderabad, Goa and Medan. For comparison purpose considered Medan's operation for full quarter

Humility | Entrepreneurship | Teamwork and Relationships | Deliver the Promise | Learning and Inner Excellence | Social Responsibility | Respect for Individual



Fund raise

Delhi Airport raised raised INR 12 bn @ 9.75% p.a. coupon via 7 years NCD in Q1FY24

Asset Monetization

- Divestment of 8,18,000 sqft warehouse facility located at the Hyderabad Airport to ILP Core Ventures I PTE Limited at an enterprise value of INR 1.88 bn
 - ✓ Reinforcing GMR Group's capabilities in developing world class institutional grade real estate project assets and generating value through a successful exit

Adjacencies businesses at GAL Platform

• GAL won & started operating the Retail Concession of Hyderabad Airport

Others

- TDSAT¹ has pronounced its order on July 21, 2023 w.r.t appeal preferred by Delhi Airport against the Orders passed by the AERA² towards Tariff determination for Delhi Airport, for the 2nd Control Period and 3rd Control Period
- TDSAT in its order has allowed certain claims of Delhi Airport and has dis-allowed certain others claims. The order can be appealed in the higher courts

¹Telecom Disputes Settlement & Appellate Tribunal; ²Airport Economic Regulatory Authority

Key Focus Areas for FY2024 and beyond



1

Merger of GAL with GIL

Merger expected to be completed within FY24

2

Deleveraging

Work towards reduction/ refinancing of debt at GMR Airport Limited

3

Capex

Complete the ongoing expansion at Delhi and Hyderabad within FY24

Achieve substantial progress in greenfield projects at Crete and Bhogapuram

4

Adjacencies business at platform level

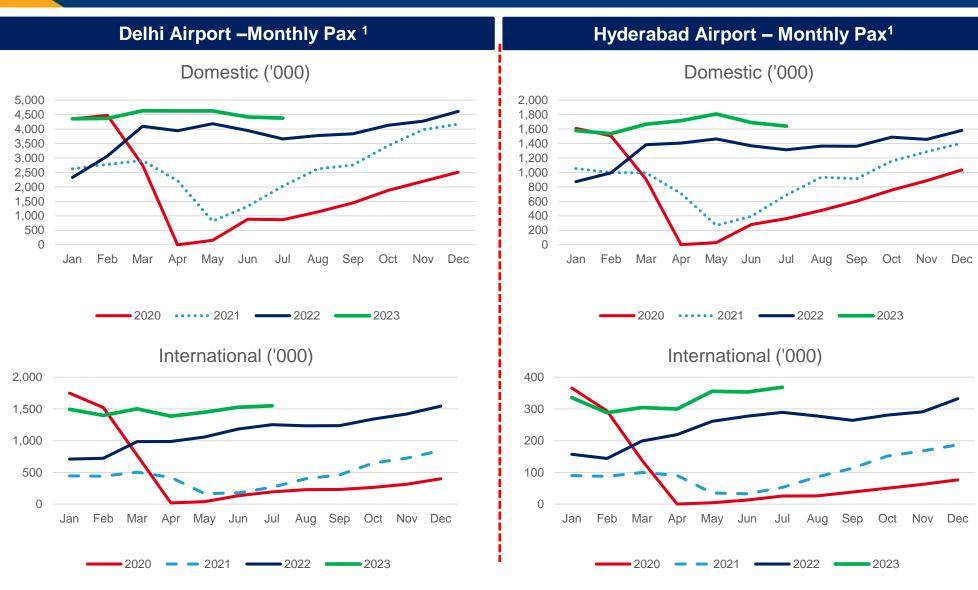
 Strengthen non-aero adjacencies businesses at platform level by selectively participating in upcoming opportunities at airports of GMR and outside

5

Airport opportunities

 Judiciously participate in capex light opportunities mainly in India, South Asia, South East Asia and Middle East

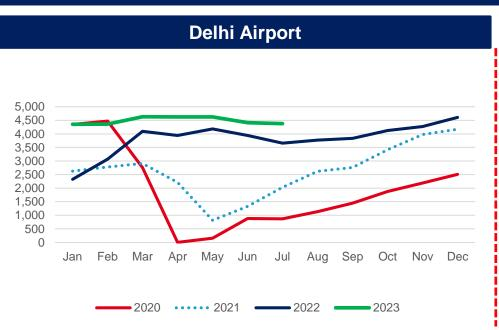


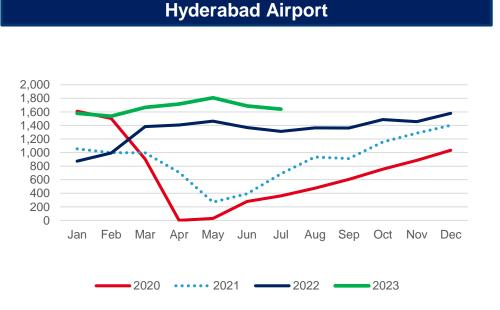


Note: 1). Govt had allowed 33% capacity for the airlines till Jun 25, 2020 and increased to 45% till Sep 2, 2020, 60% till Nov 11, 2020, 70% till Dec 3, 2020 and 80% till 31 May 2021. Jun 1, 2021 onwards cap reduced to 50% and revised to 65% in Jul 5, 2021, 72.5% in Aug 12, 2021. Restriction for domestic flight lifted on Oct 18, 2021. Scheduled International Operations began on March 27, 2022.



Cargo business traffic ('000 tons)





Traffic to gain further momentum with addition of routes and airline capacity



Asset Wise Performance





Domestic Airports



Delhi Airport (DIAL)

- Traffic ▲2% QoQ; ▲18% YoY to 18.0 mn pax
- Gross revenue ▲7% QoQ; ▲32% YoY to INR 11.7 bn
 - Aero revenue ▲0.2% QoQ; ▲17% YoY
 - Non-aero revenue ▲4% QoQ; ▲34% YoY
 - ✓ Retail incl. Duty Free ▲8% QoQ; ▲38% YoY
 - CPD Rentals ▲36% QoQ; ▲46% YoY
- EBITDA of INR 3.5 bn in Q1FY24 vs INR 2.4 bn in Q4FY23 (▲44% QoQ), INR 2.2 bn in Q1FY23 (▲61% YoY) with EBITDA margins at 54% in Q1FY24. YoY growth driven by increase in CPD rentals & Non-aero revenues
- Initiated self development of commercial building (~0.6 mn sq. ft.) in Gateway District
- 78 domestic destinations connected (vs. 75 in June 2022). On international, 64 destinations are connected (vs. 56 in June 2022)
- Overall progress achieved 91.6% as on June 30, 2023 w.r.t expansion project. ECT and 4th Runway operations commenced on July 14, 2023 and T1 D Island 3 & 4 operations commenced on July 21, 2023






DIAL Expansion 3A - Progress









Node A – works completed

Pier A1







T1 Departure check-in Island 3 & 4

Pier C T1 Arrival Part B

Key Highlights – Q1FY24



Hyderabad Airport (GHIAL)

- Traffic ▲9% QoQ; ▲24% YoY to 6.2 mn pax
- Gross revenue ▲21% QoQ; ▲54% YoY to INR 4.2 bn
 - Aero revenue ▲42% QoQ; ▲67% YoY
 - Non-aero revenue ▼11% QoQ; ▲29% YoY
 - ✓ Retail incl. Duty Free ▼14% QoQ; ▲43% YoY
- EBITDA of INR 2.7 bn in Q1FY24 vs INR 571 mn in Q4FY23 (▲3.8x QoQ), INR 1.6 bn in Q1FY23 (▲75% YoY) with EBITDA margins at 68% in Q1FY24
- Initiated development works for GMR Interchange (Retail project)
- 66 domestic destinations connected (vs. 70 in June 2022)
 18 International destinations connected (vs. 16 in June 2022)
- Overall progress achieved 89.9% as on June 30, 2023 w.r.t expansion project





GHIAL Expansion works in progress









West Apron

South-East Apron

Parallel taxiway







GSE Tunnel

North-East Apron

GHIAL Expansion works in progress









East Pier-Level F

West processor – Level F

West Pier-Level E







East Pier-Level C

West processor - Level D

West Pier-Level F



Mopa (Goa) Airport - GGIAL

- Goa airport is fully operational
 - Commenced domestic flight operations from January 5, 2023
 IndiGo, Akasa, Spicejet and Vistara are operational
 - International operations started on July 21, 2023 with Air India operating international flight from Mopa (Goa) to London Gatwick 3 times weekly
- Traffic ▲46% QoQ to 1.0 mn pax; Cumulative traffic crossed 1.9 mn mark on July 31, 2023
- Gross revenue ▲32% QoQ to INR 352 mn
 - o Aero revenue ▲29% QoQ to INR 272 mn
 - Non-aero revenue ▲43% QoQ to INR 80 mn
- EBITDA improvement EBITDA loss of INR 108 mn in Q1FY24 vs loss of INR 288 mn in Q4FY23
- AERA extended applicability of Ad-hoc tariff for 6 months ending September 30, 2023 or till determination of tariff whichever is earlier
- Currently, 25 domestic destinations connected; 1 International destinations connected
- Received primary investment of INR 6.31 bn in the form of CCDs from NIIF
- Land monetization process for two hotels successfully completed with Letters of Intent to Award issued to the 2 highest bidders





Operational & Financial Highlights YoY – Q1FY24



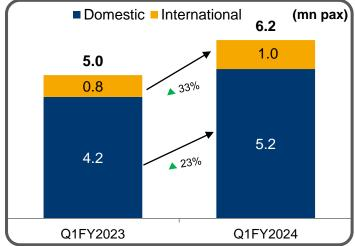
(figures in INR mn)

Delhi Airport (Standalone)		Hyderabad Airport (Standalone)			Goa Airport (Standalone)			
Particulars	Q1FY2023	Q4FY2023	Q1FY2024	Q1FY2023	Q4FY2023	Q1FY2024	Q4FY2023	Q1FY2024
Net Revenues	4,851	5,764	6,371	2,628	3,352	4,049	268	352
ЕВПОА	2,154	2,408	3,459	1,573	571	2,752	(288)	(108)
Interest	1,924	2,091	2,088	667	1,065	1,032	561	518
PAT	(380)	(807)	140	381	(575)	1,490	(1,188)	(889)

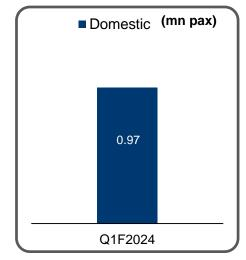
Delhi – Pax Traffic up 18% YoY



Hyderabad – Pax Traffic up 24% YoY



Goa – Pax Traffic



Traffic increased from 17.7 Mn in Q4FY23 to 18.0 Mn in Q1FY24

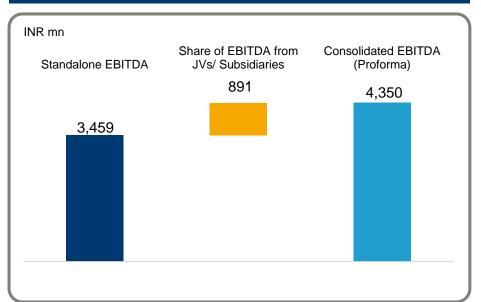
Traffic increased from 5.7 Mn in Q4FY23 to 6.2 Mn in Q1FY24

Traffic increased from 0.7 Mn in Q4FY23 to 1.0 Mn in Q1FY24

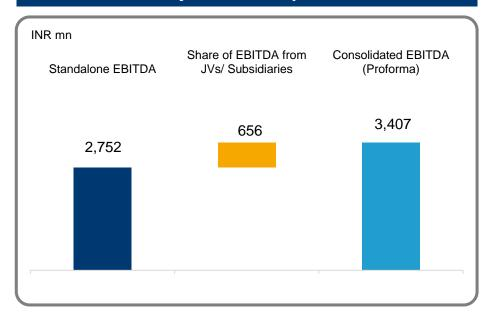
Consolidated EBITDA (Proforma) – Q1FY24







Hyderabad Airport



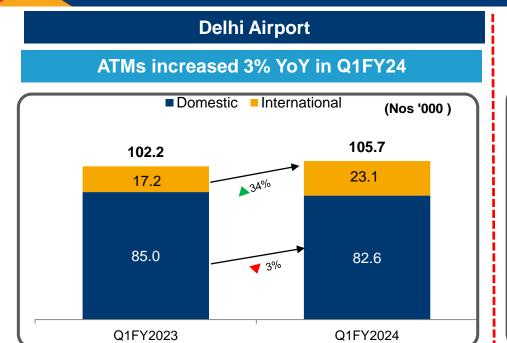
Consolidated EBITDA (Proforma)

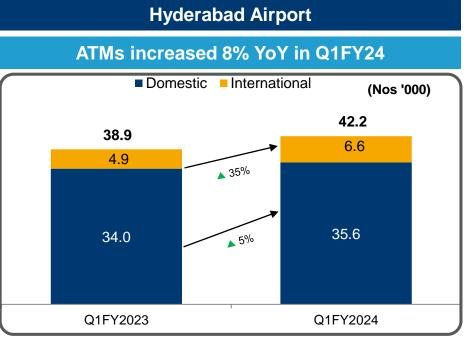
• Delhi Airport: INR 4.4 bn

Hyderabad Airport: INR 3.4 bn

Significant Improvement in Key Parameters







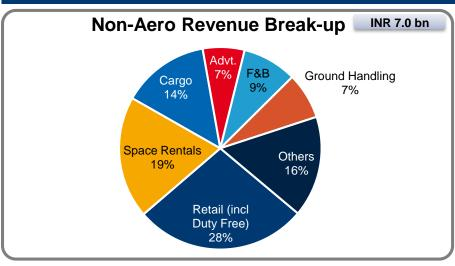
Significant Improvement in Destination Connected

Destinations	Pre-COVID	Q1FY24
Domestic	73	78
International	78	64

Destinations	Pre-COVID	Q1FY24
Domestic	55	66
International	16	18

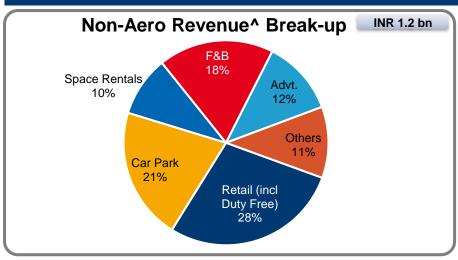






- Non-aero revenues ▲34% to INR 7.0 bn
- Retail revenues ▲38% YoY to INR 1.9 bn
 - Duty Free SPP at INR 1026 in Q1FY24 vs INR 1003 in Q1FY23
- Cargo revenues ▲ 18% YoY to INR 982 mn
 - o Cargo vol. ▲2% YoY to 0.230 mn tons
- F&B revenues ▲38% to INR 612 mn
- Advertisement revenues ▲39% YoY to INR 469 mn
 - Site occupancy rate at 59% in Q1FY24 vs 50% in Q1FY23

Hyderabad Airport



- Non-aero revenues ▲29% to INR 1.2 bn
- Retail revenues ▲43% to INR 351 mn
 - Duty Free SPP at INR 637 in Q1FY24 vs INR 534 in Q1FY23
- F&B revenues 48% to INR 226 mn
- Car-Park revenues ▲21% to INR 259 mn
- Advertisement revenues ▲56% to INR 147 mn
 - Occupancy at 56% in Q1FY24 vs 52% in Q1FY23



Bhogapuram Airport (Visakhapatnam, Andhra Pradesh)

- Foundation stone laid by State Chief Minister on May 3, 2023
- EPC bid evaluation is under progress
- R&R processes fully completed
- Grant of ROW¹ over airport land from Authority under process
- Financial closure is in advance stage; sanction from Lead Bank is in place



Nagpur Airport

- Supreme Court (SC) uphelds Bombay High Court's judgement granting of concession rights of Nagpur Airport to GMR Airport
- Review Petition was filed by MoCA² in SC challenging the SC order. However, the petition was dismissed by the SC in its order dated May 11, 2023
- Await signing of the Concession agreement

¹ Right of Way ² Ministry of Civil Aviation






International Airports

Key Highlights – Q1FY24



Medan Airport (Indonesia)

- Traffic ▲5% QoQ[^]; ▲62% YoY to 1.82 mn pax[^]; Started operating the Airport from July 7, 2022
- Revenue ▲5% QoQ to INR 1.15 bn in Q1FY24
- Ministry of Transport (Indonesia) had approved rise in Domestic PSC[#] by 27% and International PSC by 16% w.e.f August 1, 2022;
- 18 domestic and 6 International destinations connected; working steadily towards adding new destinations
- Steady progress towards revamping of the Duty Free business
- Nominated for Routes Asia 2023 award for it's airline marketing efforts



Medan Airport - Operational & Financial Highlights



Key Financials

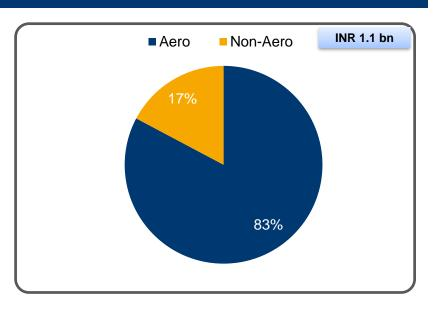
(figures in INR mn)

	Reported		
Particulars	Q4FY2023	Q1FY2024	
Revenues	1,099	1,149	
EBITDA	150	231	
PAT	(100)	(95)	

Q1FY24 Passenger Traffic[^]

Domestic International 1.8 mn pax 26% 74%

Q1FY24 Revenue mix[^]



Note: Financials are at 100% level; ^started operating the Airport from July 7, 2022



Crete Airport (Greece)

- Project is fully funded mainly through State Grant, which is already received, and Airport Modernisation & Development Tax. It is a debt free project
- Overall progress of 22.5% achieved as of June 30, 2023. Terminal building foundation works completed.
 Concreting works of Basement slab and lower mezzanine slab completed, Arrival slab concreting works in progress
- Work steadily progressing on multiple fronts Runway-Taxiway, Apron, departure bridge, external roads and Police station building etc.







Terminal Building – Columns Concreting

Runway Taxiway

Apron



Cebu Airport (Philippines – Operating as TSP[®])

- Traffic ▲20% QoQ; ▲242% YoY to 2.24 mn pax
- 27 domestic and 12 International destinations connected
- GMR divested the stake in Cebu Airport in 2022
 - √ 6.67% stake already transferred and remaining 33.33% to be transferred by Oct 2024
- GMR will continue to operate as "Technical Services Provider" until Dec 2026 and will be entitled to additional deferred consideration based on the performance of the airport during the period





ESG Practices



Environment 🐠

DIAL

- DIAL became Asia Pacific's 1st Level 4+ (Transition) accredited airport and 2nd airport globally under Airport Council International's (ACI) Airport Carbon Accreditation program. Target is to achieve Net Zero by 2030.
- DIAL received ACI Asia-Pacific Green Airport Recognition 2023- Silver Level for Single-Use Plastic Elimination
- DIAL has received Wings India Environment & Sustainability Award 2022 & FICCI Water Award in 2022
- DIAL has achieved LEED NC Gold and IGBC Platinum for Terminal 3 green building & Platinum Pre-Cert for Terminal 1
- DIAL achieved PEER Platinum as the first Airport globally
- DIAL is the first airport in the world to achieve ISO 50001 for Energy Management
- First airport in the country to run entirely on hydro and solar power from June'22
- DIAL has 7.84 MW solar plant and has replaced >95% of its vehicle fleets by EVs

GHIAL

- GHIAL's terminal building is certified for "Leadership in Energy & Environmental Design" (LEED) "gold rating" by US Green Building Council
- GHIAL has received ACI Asia-Pacific Green Airports Recognition 2023- Gold Level for the single use plastic control.
- GHIAL commissioned its Second Continuous Ambient Air Quality Monitoring Station (CAAQMS)
- GHIAL has aimed to become Net Zero Carbon(NZC) emission organisation by the year 2035 and developed the action plan accordingly.
- GHIAL has been using 100% green power for the Airport operations since 01st
 June 2023 with zero carbon emission renewable energy from the state electricity
 board i.e., TSSPDCL. This is in addition to the onsite 10MWp solar power
 generation and use

GGIAL

- GGIAL declared winner of 21st Greentech Safety Awards 2023 for outstanding Achievements in Construction Safety by Greentech Foundation.
- Plaque of Excellence presented to GGIAL, in recognition of being adjudged 2nd place in Best Environmental Practice Competition on the eve of World Environment Day, by Goa State Pollution Control Board.
- Renewable Energy Generation from onsite solar power generation unit of 5 MW.
- Usage of Bridge Mounted Equipment (BME) Preconditioned Air (PCA) and Fixed Electrical Ground Power Unit (FEGPU) for reducing GHG emissions.

Social 特殊

CSR Spend (Q1FY24) - INR 21.68 mn Total beneficiaries - Over 18,000

- CSR activities implemented in the thrust areas of Education, Health and Livelihoods
- 10 students from Rajam got selected for National Means-cum-Merit Scholarship from central govt. with GMRVF's coaching support
- Inaugurated Smart classroom at Airport Colony primary school and at Zilla Parishat Girls High School at Shamshabad
- GMRVF has been empaneled with Khadi and Village Industries Commission (KVIC) for conducting vocational training programs at Hyderabad and Rajam
- Commemorated 10th Anniversary of Center for Empowerment and Livelihoods at Delhi with 4 days of job fair; two panel discussions and grand inaugural and valedictory events
- Trained over 1500 youth in all GMRVF's Vocational training centers

Learning and Development

- √ 39 business/corporate trainings conducted in Q1FY24
- ✓ 20,992 work hours of training provided covering 1134 unique permanent employees in the Q1FY24 out of which 991 are male and 143 are female employees

Governance (**)

- Strict governance principles through guided values of the organization and all the secretarial compliances in place
- Internal audits, MAG audits keep processes very transparent
- Regular **Board meetings** conducted to keep Board updated on all aspects
- Periodic training of employees on the CoC guidelines
- Risk management framework and governance process, including SOPs around risk assessment and mitigation



Delhi Airport



Achieved Level 1 accreditation in the Airport Customer Experience Accreditation program by Airports Council International



INTERNATIONAL

Receives ACI Asia – Pacific Green Airports Gold Recognition for 6th consecutive year, for its 'Single Use Plastic Elimination'

Hyderabad Airport



ASQ score for Q1 FY24 maintained at 5.00



ASQ score for Q1 FY24 maintained at 5.00



Summary

Poised for Breakout Growth as a Pure Airport Player



- Presence across most lucrative markets India's aviation market expected to grow at an average of 7% p.a. till 2040¹
- Mature tariff regime for aero revenue driving 'Sustainable Cash Flow Profile'
- Return on capital to expand considerably with expansion capex having peaked paving way for FCFE generation at the operating asset level in the medium term. Goa achieved COD, Delhi and Hyderabad capex completion targeted for Q3FY24 & Q2FY24 resp.
- Non-aero component driven by strong India consumption story A play on India's demographics and consumer story; catering to ~27%² of international arrivals
- Substantial embedded growth in valuable real estate parcels of over 2,000 acres
- Exploit Hub opportunities for GMR Airports
- Proven track record of strategic partnerships with marquee names like Groupe ADP, Fraport and Malaysia Airports
- Strong capabilities to expand the geographical presence by winning new airports





Thank You

For further information, please visit

Website: www.gmrgroup.in or

Contact: investor.relations@gmrgroup.in





Annexures





Particulars		
Profitability Statement (Consolidated)		
Financial Performance		
o Delhi Airport (Standalone)	В	
 Hyderabad Airport (Standalone) 	С	
Mopa (Goa) Airport (Standalone)	D	

Annexure A : Profitability Statement (Consolidated)



		INR mn
Q1FY2023	Q4FY2023	Q1FY2024
14,391	18,897	20,176
4,137	5,251	5,488
10,254	13,646	14,688
6,014	11,101	7,163
4,240	2,545	7,525
41%	19%	51%
1,973	1,071	1,257
5,159	6,721	5,938
2,180	3,005	2,956
(1,126)	(6,111)	(113)
-	(382)	761
(1,126)	(6,493)	649
260	361	970
(1,386)	(6,853)	(321)
232	464	476
(1,154)	(6,389)	155
24	22	14
(3,627)	2,611	(1,393)
(4,757)	(3,756)	(1,225)
	14,391 4,137 10,254 6,014 4,240 41% 1,973 5,159 2,180 (1,126) (1,126) 260 (1,386) 232 (1,154) 24 (3,627)	14,391 18,897 4,137 5,251 10,254 13,646 6,014 11,101 4,240 2,545 41% 19% 1,973 1,071 5,159 6,721 2,180 3,005 (1,126) (6,111) - (382) (1,126) (6,493) 260 361 (1,386) (6,853) 232 464 (1,154) (6,389) 24 22 (3,627) 2,611

Annexure B : Delhi Airport (Standalone)



			INR mn
Particulars	Q1FY2023	Q4FY2023	Q1FY2024
Aero Revenue	2,194	2,558	2,563
Non Aero Revenue	5,256	6,770	7,032
CPD Rentals	1,416	1,527	2,074
Gross Revenue	8,866	10,855	11,668
Less: Revenue Share	4,015	5,091	5,297
Net Revenue	4,851	5,764	6,371
Operating Expenditure	2,697	3,356	2,911
EBITDA	2,154	2,408	3,459
EBITDA margin	44%	42%	54%
Other Income	830	676	319
Interest & Finance Charges	1,924	2,091	2,088
Depreciation	1,440	1,675	1,550
Exceptional Income/(Expense)	-	(126)	-
PBT	(380)	(807)	140
Tax	-	-	-
Profit after Tax (PAT)	(380)	(807)	140
Other Comprehensive Income (OCI)	(2,019)	1,544	(1,347)
Total Income (Including OCI)	(2,399)	737	(1,207)

Annexure C: Hyderabad Airport (Standalone)



			INR mn
	Q1FY2023	Q4FY2023	Q1FY2024
Aero Revenue	1,788	2,113	2,993
Non Aero Revenue	958	1,390	1,241
Gross Revenue	2,746	3,504	4,233
Less: Revenue Share	118	152	184
Net Revenue	2,628	3,352	4,049
Operating Expenditure	1,056	2,780	1,298
EBITDA	1,573	571	2,752
EBITDA margin	60%	17%	68%
Other Income	244	390	507
Interest & Finance Charges	667	1,065	1,032
Depreciation	555	742	868
Exceptional Income/(Expense)	-	-	985
РВТ	595	(846)	2,344
Tax	214	(270)	854
Profit after Tax (PAT)	381	(575)	1,490
Other Comprehensive Income (OCI)	(567)	479	(464)
Total Income (Including OCI)	(187)	(97)	1,026

Annexure D : Mopa (Goa) Airport (Standalone)



		INR mn
Particulars	Q4FY2023	Q1FY2024
Aero Revenue	211	272
Non Aero Revenue	56	80
Gross Revenue	268	352
Less: Revenue Share	-	-
Net Revenue	268	352
Operating Expenditure	556	460
EBITDA	(288)	(108)
EBITDA margin	-	-
Other Income	(10)	76
Interest & Finance Charges	561	518
Depreciation	329	338
Exceptional Income/(Expense) *	-	-
PBT	(1,188)	(889)
Тах	-	-
Profit after Tax (PAT)	(1,188)	(889)
Other Comprehensive Income (OCI)	(1)	(0)
Total Income (Including OCI)	(1,190)	(889)