

August 10, 2023

To, **Corporate Relationship Department BSE Limited,** 14th Floor, P. J. Towers, Dalal Street, Fort, Mumbai-400001 **SCRIP CODE: 532779** To, **Listing Department National Stock Exchange of India Limited** "Exchange Plaza", C – 1, Block G Bandra- Kurla Complex, Bandra (East), Mumbai-400051 **SYMBOL: TORNTPOWER**

Dear Sir / Madam,

Re: Investor Presentation

Investor Presentation on Unaudited Consolidated Financial Results for the quarter ended June 30, 2023 is enclosed for your records.

Thanking you.

Yours faithfully,

For Torrent Power Limited

Rahul Shah Company Secretary & Compliance Officer Encl.: As above

Torrent Power Limited



Investor Presentation Q1 FY 2023-24

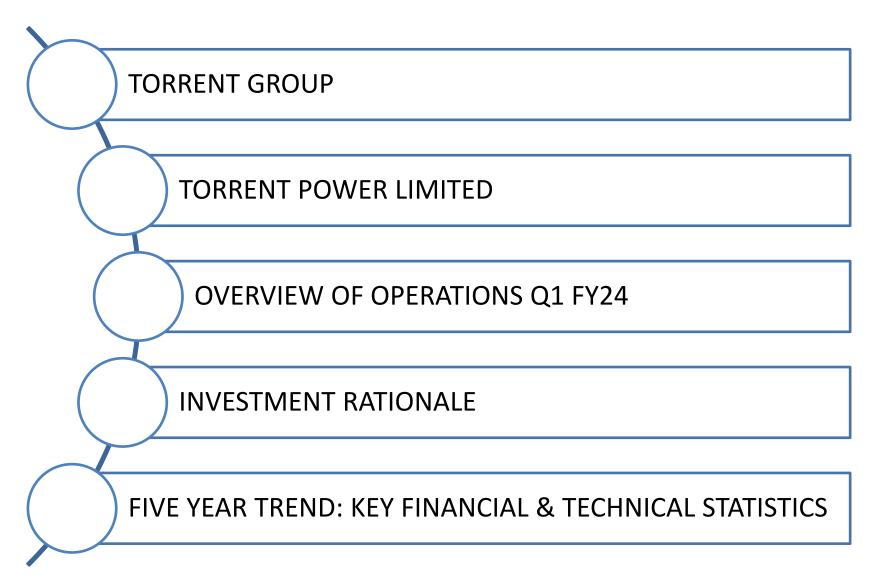


DISCLAIMER

This information may contain certain forward-looking statements/details in the current scenario, which is extremely dynamic and increasingly fraught with risks and uncertainties. Actual results, performances, achievements or sequence of events may be materially different from the views expressed herein. Investors/shareholders/public are hence cautioned not to place undue reliance on these statements/details, and are advised to conduct their own investigation and analysis of the information contained or referred to in this section before taking any action with regard to their own specific objectives. None of the companies described herein or any of their respective affiliates, advisors or representatives shall have any liability whatsoever (in negligence or otherwise) for any loss howsoever arising from any use of the Materials or their contents or otherwise arising in connection with the Materials. Further, the discussion following herein reflects the perceptions on major issues as on date and the opinions expressed herein are subject to change without notice. The Company undertakes no obligation to publicly update or revise any of the information, opinions or forward-looking statements expressed in this section, consequent to new information, future events or otherwise.



PRESENTATION OUTLINE





TORRENT GROUP




TORRENT PHARMACEUTICALS LIMITED

- A generics pharmaceutical major with strong global footprint
- Ranked 6th in Indian pharma market with leading position amongst top 5 players across key therapeutic areas like Cardiac, CNS, GI & VMN.
- Ranked No. 1 among Indian Pharma companies in Brazil, Germany & Philippines



TORRENT POWER LIMITED

- Leading private sector Integrated Power Utility with presence across generation, transmission and distribution
- Lowest distribution losses in the country
- 24 X 7 power supply in licensed areas
- Excellent operational track record with delightful customer service



TORRENT GAS PRIVATE LIMITED

- Started in FY18, City Gas Distribution (CGD) business now has 17 operating Geographical Areas (GAs) spread across 34 districts and 7 states
- 13 CGD areas won in the 9th & 10th Round of Bidding by PNGRB and 4 CGD areas acquired from incumbent players
- Capex plan of ~ ₹9,000 crs over next 5 years
- Crossed sales of 1.20 mn SCM per day



TORRENT GROUP

Turnover \$4.3 Bn

Enterprise Value \$11.6 Bn



Spreading smiles Illuminating Lives

torrent



Not just healthcare... Lifecare

Turnover: \$ 1.17 Bn

Enterprise Value: \$ 6.82 Bn

Market Cap: \$ 6.34 Bn

Employees: 15,500+

Generating Trust. Distributing Opportunities.

Turnover: \$ 3.13 Bn Enterprise Value: \$ 4.77 Bn

Market Cap: \$ 3.61 Bn

Employees: 8,100+

Building pan-India state-of-art city gas distribution networks in 17 GAs across 7 States

Market Cap \$ 9.9 Bn

24,500+

torren

GAS

Employees

Employees: 900+





Thermal

- -2,730 MW state-of-art gas based power plants
- 362 MW of coal based plant

C&I

(7

under-

263 MW operational capacityover 5 locations300 MW underdevelopment

Solar

MW

development

commissioned)

164

MW

Projects

<u>Wind</u> - 919.50 MW

- oper-ational capacity over 11 locations
- 300 MW project underdevelopment

Transmission

- 355 kms 400 kV
 & 128 Kms of
 220 KV, double
 circuit lines to
 evacuate
 power from gas
 based plants

Distribution - Licensed: Ahmedabad/ Gandhinagar, Surat, Dahej SEZ,

Dholera SIR & DD/DNH

- **Franchised:** Bhiwandi, Agra & SMK

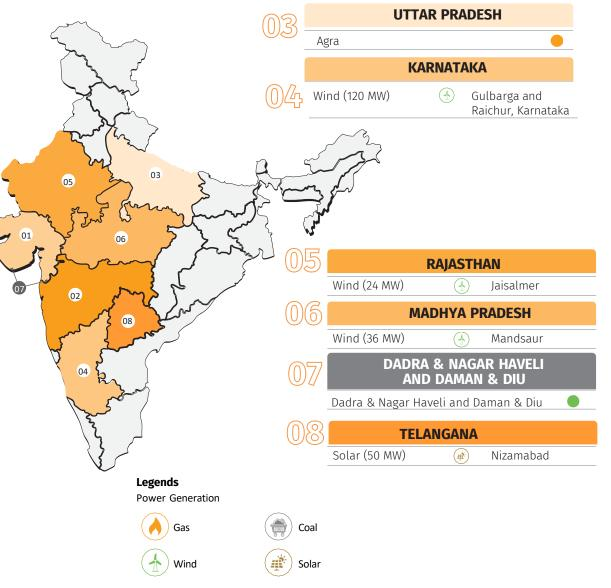
torrent

ASSETS AT A GLANCE

GUJARAT			
AMGEN (362 MW)		Sabarmati, Ahmedabad	
DGEN (1200 MW)		Dahej, Bharuch	
SUGEN & UNOSUGEN (1530 MW)	٨	Kamrej, Surat	
Wind (49.6 MW)	(\mathbf{A})	Jamnagar	
Wind (251.6 MW)		Kutch	
Wind (50.9 MW)	(1)	Rajkot	
Wind (50.4 MW)		Bhavnagar	
Wind (26 MW)	(\mathbf{A})	Surendranagar	
Wind (70 MW)		Amreli and Rajkot	
Solar (87 MW)		Kamrej, Surat	
Solar (25 MW)	(1) (1)	Surendranagar	
Solar (51 MW)		Patan	
Wind (115 MW)	(\mathbf{A})	Dwarka, Jamnagar	

Ahmedabad and Gandhinagar	
Surat	
Dahej SEZ	
Dholera	

2	MA	HARASH	ITRA	
	Wind (126 MW)		Osmanabad	
	Solar (50 MW)		Solapur	
	Bhiwandi			
	Shil, Mumbra and	Kalwa		





PORTFOLIO OF ASSETS : THERMAL GENERATION

Particulars	Sugen	Unosugen	Dgen	Amgen
Capacity (MW)	1147.5 (3 x 382.5)	382.5 (1 x 382.5)	1200 (3 x 400)	362 (1 x 120, 2 x 121)
Plant Type	Gas-based CCPP	Gas-based CCPP	Gas-based CCPP	Coal Based
Location	Near Surat, Gujarat	Near Surat, Gujarat	Near Bharuch, Gujarat	Ahmedabad, Gujarat
COD	August – 2009	April - 2013	November - 2014	1988
Fuel	Domestic Gas & Imported LNG	Domestic Gas & Imported LNG	Imported LNG	Domestic & Imported Coal
ΡΡΑ	835 MW for Distribution areas of Ahmedabad / Gandhinagar & Surat, and 50 MW with MP	278 MW for Distribution areas of Ahmedabad / Gandhinagar & Surat	No tie up	Embedded generation for licensed areas of Ahmedabad / Gandhinagar
Others	Contracted Storage-cum-Regasification capacity of 1 MTPA with Petronet LNG, Dahej Terminal for 20 years from April 2017			



PORTFOLIO OF ASSETS : RENEWABLE GENERATION

Particulars	Solar	Wind
Capacity (MW)	263	919.50
Location	Gujarat, Maharashtra & Telangana Rajasthan & Madhya Pi	
COD	FY 12 to FY17	FY 12 to FY 24
Avg Tariff (₹/kWh)	7.46	3.81
PPA	 138 MW with its own Licensed Distribution, (FIT) 25 MW with GUVNL (FIT) 50 MW with SECI (Bid) 50 MW with Telangana State DISCOM (FIT) 	 352.50 MW with Company's Licensed Distribution business, (FIT) 120 MW with GESCOM, Karnataka (FIT) 96 MW with GUVNL Gujarat, 36 MW with MP and 24 MW with Rajasthan State discoms (FIT) 126 MW with MSEDCL (Bid) 50 MW with PTC (thru SECI) 115 MW with SECI (SECI V Bid) (commissioned in July 2023)
FY 23 PLF	19%	24%

New Projects:

a. PPA signed with TPLD for 300 MW at tariff of ₹ 2.22/unit for 25 years. SCOD: March 2024.

b. PPA signed with SECI for 300 MW wind power project won in the Reverse Auction (SECI XII). SCOD: March 2025. Tariff ₹ 2.94/unit.

c. Various C&I projects under development totalling to 164 MW (7 MW commissioned).



PORTFOLIO OF ASSETS : LICENSED DISTRIBUTION

Particulars	Ahmedabad/ Gandhinagar	Surat	Dahej		
Licensed Area	~ 356 sq. km.	~ 52 sq. km.	~ 17 sq. km.		
Peak Demand(FY23)	1,900 MW	742 MW	106 MW		
License validity	Till 2025 Till 2028		Till 2034		
Accolades / Highlights	 T&D loss 3.57% during Finthe lowest in the country; Substantial distribution undergrounded; Consumers enjoy eravailability of 99.9%, which highest in the country; 	on network nviable power	SEZ; ➤ Minimal Distribution losses; ➤ ~99.9% power reliability;		



PORTFOLIO OF ASSETS : LICENSED DISTRIBUTION

Particulars	Dholera SIR	Dadra and Nagar Haveli and Daman and Diu Power Distribution		
Licensed Area	~ 920 sq. km.	~603 sq. km.		
Peak Demand(FY23)	-	1,281 MW		
License validity	Till 2044	Till 2047		
Accolades / Highlights	 Major project on DMIC, to be developed into a global manufacturing hub; New state-of-art network & a large industrial base will ensure minimal T&D losses & low cost of supply; Planning & development of an efficient distribution network is under progress; Investment of about ₹1,200 Crore is envisaged over next 10 years to cater to demand of about 425 MVA; 	 Area was formally taken over wef. 1⁵ April 2022 through a newly formed company Dadra and Nagar Havel and Daman and Diu Powe Distribution Corporation Limited (DNHDD Power Distribution Company) with 51% stake owned by Torrent Power; 		



PORTFOLIO OF ASSETS : FRANCHISED DISTRIBUTION

Particulars	Bhiwandi	Agra	Shil, Mumbra, Kalwa (SMK)	
Licensed Area	~ 721 sq. km.	~ 221 sq. km.	~65 sq. Km.	
Peak Demand (FY23)	595 MVA	510 MVA	146 MVA	
License validity	25 th Jan 2027	31 st March 2030	29 th Feb 2040	
Accolades / Highlights	distribution franchisee agreement with MSEDCL, now adopted as a	of takeover to 9.49% in FY 23. > Reliable power supply & improved customer services	Mar 20 under competitive bidding process;	



OVERVIEW OF OPERATIONS – Q1 FY 2023-24

Consolidated Financial Statement (₹ in Cr.)	Q1 23-24	Q1 22-23	Growth %	FY 22-23
Revenue from Operations	7,328	6,510	13%	25,694
Power Purchase Cost	5,455	4,724		16,949
Material Cost & Change in Inventory	177	299		2,185
Contribution	1,696	1,487	14%	6,560
Other Income	86	108		383
Gen. & Admin Exp.	512	426		1,802
PBDIT	1,270	1,169	9%	5,141
Finance Cost	227	186		818
Depreciation & amortization	332	312		1,282
Profit Before Exceptional Items & Tax	711	671	6%	3,041
Exceptional Items				
Profit Before Tax	711	671	6%	3,041
Tax Expenses	179	169		876
Profit After Tax	532	502	6%	2,165
OCI / (Exp.) – net of tax	2	1		6
TCI	534	503	6%	2,171



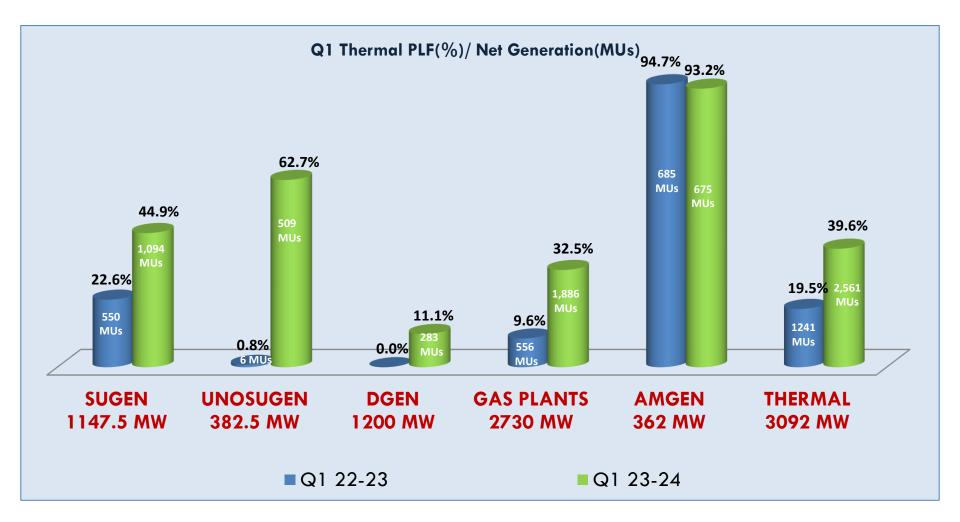
OVERVIEW OF OPERATIONS – Q1 FY 2023-24

- Total Comprehensive Income (TCI) for Q1 FY24 is higher at ₹ 534 crore compared to ₹ 503 crore for Q1 FY23. The major reasons for improvement in the adjusted TCI are:
- ① Increase in contribution from merchant power sales in gas-based power plants;
- \clubsuit Lower net gain from trading of LNG;
- ↓ Lower contribution from renewable business due to lower wind PLF;
- ↓ Increase in Finance Cost and Depreciation Expense;

Board approved the Scheme of Arrangement for transfer and vesting of "Renewable Power Undertaking" (comprising of 316.60 MW of solar & wind power) of the Company to Torrent Green Energy Private Limited, a wholly owned subsidiary of the Company, on a going concern basis by way of slump sale, subject to requisite regulatory and other approvals.

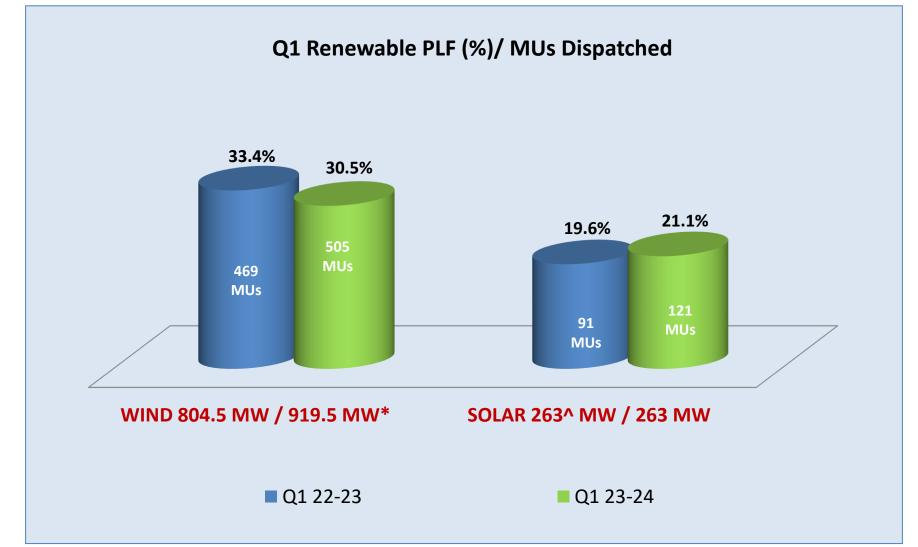


OVERVIEW OF OPERATIONS – Q1 FY24





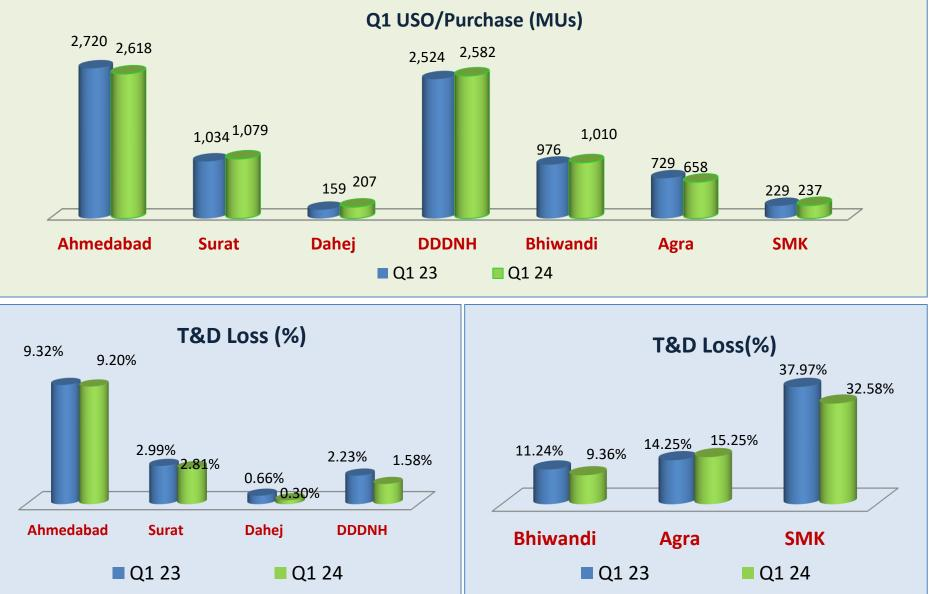
OVERVIEW OF OPERATIONS-Q1 FY24



*Includes generation from partly commissioned capacity before 30.6.2023 out of total capacity of 115 MW SECI V Project commissioned on July 15, 2023. ^ Includes generation for part of the quarter from 50 MW Solar plant acquired during Q1 FY23

POWER

OVERVIEW OF OPERATIONS- Q1 FY24





INVESTMENT RATIONALE

- State of the art gas based plants
- Direct import of LNG at efficient cost
- Low environmental footprint & large quantum of renewables in power system creates a favourable conditions for sustain-able operations of unutilised capacities

Thermal Generation

- Huge growth potential in renewables; returns above COE for selected projects
- Company's capability to win coming from strong project development, O&M & financial capabilities
- Opportunity of flexible generation to sell pooled RTC power [Renewable + Gas] at competitive cost on a long term basis

Renewable Generation

- Need for a robust grid to support increase in renewables capacity presents attractive opportunities for private transmission players
- Robust regulations & limited project risks
- Company's right to win : strong project development & financial capabilities

Transmission

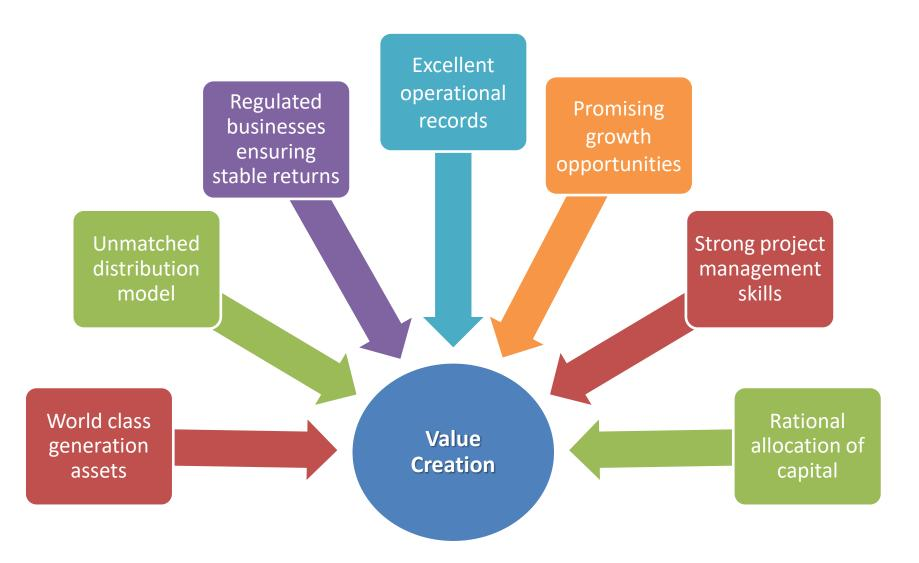
- Opportunities for private sector considering the endemic inefficiencies of the public distribution sector
- Successful privatization of Union Territory utilities will spur the States to follow the path
- Torrent has a strong distribution platform to take advantage of upcoming Franchisee & privatisation

Distribution



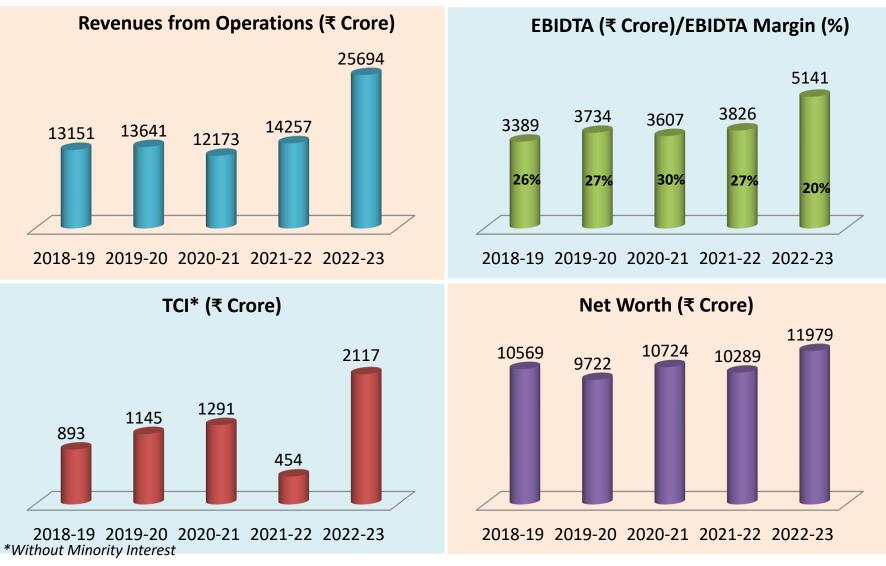


INVESTMENT RATIONALE



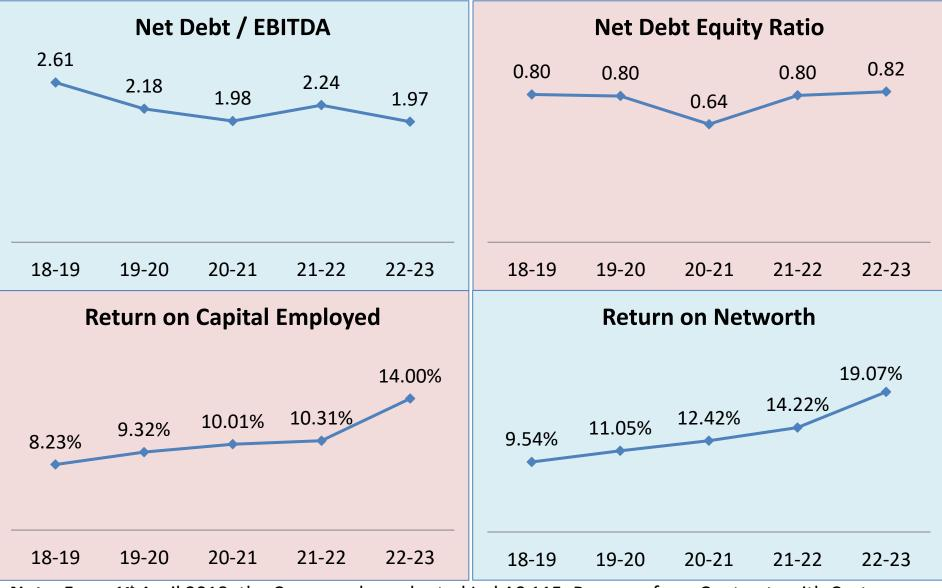


5 YEAR TREND - FINANCIAL STATISTICS



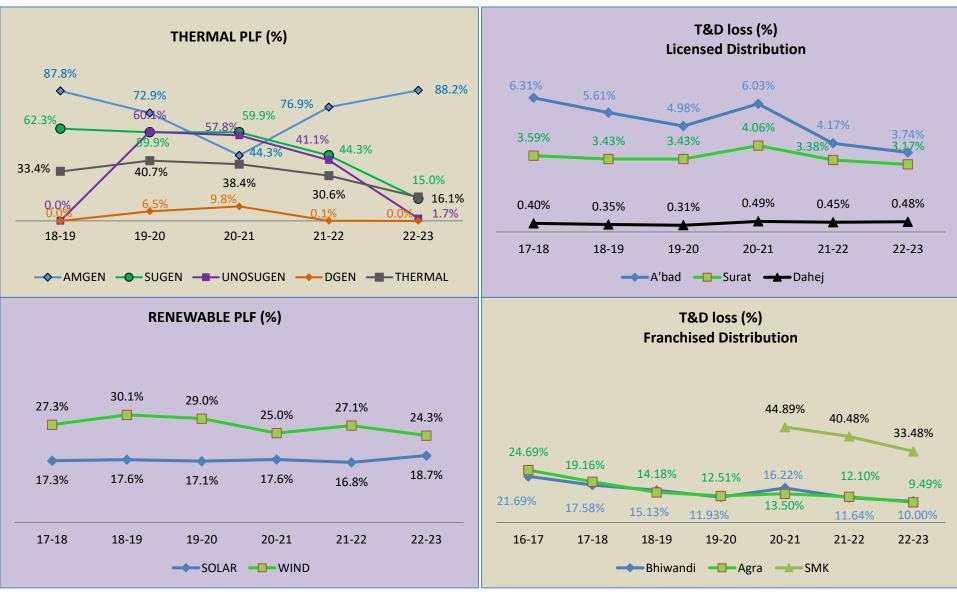
Note: From 1st April 2018, the Company has adopted Ind AS 115, Revenue from Contracts with Customers, hence the numbers of previous periods are not comparable. Net worth includes DTL. *TCI of FY22 is lower due to impairment provision made in the year.*

5 YEAR TREND - FINANCIAL STATISTICS



Note: From 1st April 2018, the Company has adopted Ind AS 115, Revenue from Contracts with Customers, hence the numbers in previous periods are not comparable.

5 YEAR TREND - OPERATIONAL STATISTICS



Note: (i) SMK takeover from 1st March, 2020. (ii) DNH & DD takeover from 1st April, 2022.



THANK YOU

Contact details:

Rishi Shah Torrent Power Limited "Samanvay", 600 Tapovan, Ambawadi, Ahmedabad 380015 Ph. No. (079) 26628473 Email: IR@torrentpower.com

