



SUTLEJ TEXTILES AND INDUSTRIES LTD

Q4 & FY14 Results Presentation - May 13, 2014



Disclaimer

Certain statements in this document may be forward-looking statements. Such forwardlooking statements are subject to certain risks and uncertainties like regulatory changes, local political or economic developments, and many other factors that could cause our actual results to differ materially from those contemplated by the relevant forward-looking statements. Further, past performance is not necessarily indicative of future results. Given these risks, uncertainties and other risk factors, viewers of this presentation are cautioned not to place undue reliance on these forward looking statements. Sutlej Textiles and Industries Ltd will not be in any way responsible for any action taken based on such statements and undertakes no obligation to publicly update these forward-looking statements to reflect subsequent events or circumstances.






Index

Company Overview Track Record – Financial and Operational **16** Q4 & FY14 – Performance Update 21 Outlook **27 About Us** 31



COMPANY OVERVIEW









Sutlej Textiles and Industries Limited- At a Glance

#1

261,736

92

336

Spun Dyed Yarn Manufacturer

Total Capacity (Spindles)

Total Capacity (Looms)

Total Capacity (Rotors)

136,840

No. of Spindles added (Last Decade)

11,500+

No. of Employees

13% CAGR

Last 4 years
Revenue Growth

19% CAGR

Last 4 Years
EBITDA Growth

49% CAGR

Last 4 Years PAT Growth





Company Overview

Sutlej Textiles and Industries Ltd (STIL) is India's largest Spun Dyed Yarn manufacturer and leading player in Value added / Specialty yarns

Product Mix

- One stop shop for all types of yarn
- Focus on Value added yarns Spun Dyed Yarn, Cotton Mélange
- Diversified offerings with presence across value chain with – Yarns, Fabrics & Home textile furnishing

Marquee Clients































Manufacturing Snapshot

- Manufacturing units (4) Jammu & Kashmir, Rajasthan & Gujarat
- Total Capacity: Spindles 261,736;
 Rotors 336; Shuttle less looms 60;
 Home Textile looms 32;
- Employs over 11,500 people

Domestic and Global Presence

- Marquee clients in domestic markets
- Global footprint with presence across 60 countries across
 - Europe,
 - North America,
 - South East Asia

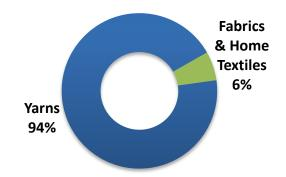




Product Offerings



FY14 - Segment wise Revenue (%)







One stop shop for value added dyed Yarns....

- Focused player in Niche product segment –
 Leading player in specialty / value added yarns
- 2 India's largest spun dyed yarn manufacturer
- Amongst few manufacturers capable of producing of all types of spun dyed yarns
- 4 Diversified Product Portfolio
 - Value added synthetic yarns Modal, Lycra, Tencel, Coolmax, Bamboo yarn
 - Specialty Yarns Cotton mélange
 - Cotton & blended yarns
- 5 Spinning capacity of 261,736 spindles and 336 Rotors (as of March, 2014)
- 6 State-of-art-technology ~ 69% of spindleage aged less than decade old (Best in the industry)
- 7 Strategically located Manufacturing facilities Jammu and Kashmir, Rajasthan

Manufacturing units

Chenab Textile Mills
Kathua
(Jammu & Kashmir)

Product

- Cotton Mélange Yarns
- Synthetic & Blended Yarns

Capacity

• 171,288 spindles

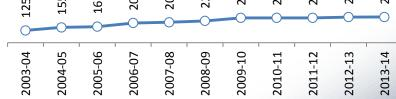
Rajasthan Textile Mills
Bhawani Mandi
(Rajasthan)

Product

 Synthetic & Blended Yarns

Capacity

- 90,448 spindles
- 336 rotors







Fabrics & Home Textiles

- 1 **Diversified Portfolio** Progressed up the value chain by entering the segment in 2006
- 2 Producer of wide array of furnishing fabrics& made-ups
- 3 Segment expansion through tie-ups with reputed European design studios
- 4 Segment's contribution to overall revenues: 2.1%
- 1 **Diversified Portfolio** Progressed up the value chain by entering the segment in 2000-01
- 2 Producer of high quality special valueadded and innovative fabrics
- 3 Segment expansion through tie-ups with foreign marketers and local manufacturers
- 4 Segment's contribution to overall revenues: 4.1%

Manufacturing unit

Damanganga Home Textile Daheli Gujarat

Product

· Home textiles furnishing

Capacity

 2.5 million meters per annum (32 shuttle less looms) Damanganga Fabrics

Daheli Gujarat

Product

• Fabrics & processed fabrics

Capacity

- 4.9 mn mtrs (fabric) (60 looms)
- 20 mn mtrs (Processed fabrics) p.a.











Operating Levers



Sourcing Raw Material Efficiencies Multiple Raw Material inputs - efficiently manage input volatility

Innovative R&D in sourcing Raw Materials – facilitates raw material substitutes leading to lower volatility in input costs

Procurement management – sourcing from reputed manufacturers resulting in lower process losses



Proficient
Manufacturing
Processes

Best-in-industry utilization levels – Continuous modernization with ~69% of spindles less than 10 years old; latest and highly automated system in place

Strategically located units – Availing various Central Government & State Government incentives

Access to continuous power supply at economical rate – low process losses & downtime



Robust Order Booking and Distribution Strategies **Well-organized order booking procedure –** negligible order cancellation and better working capital management

Strong marketing network – own offices, tie up with dealers & brokers throughout the country and international

Global footprint - presence across 60 countries with an impressive client list





Manufacturing Presence

Rajasthan Textile Mills

Location: Bhawani Mandi, Rajasthan

Product: Cotton & man-made fibre

yarns

Capacity: 90,448 spindles and 336

rotors

Damanganga Fabrics

Location: Daheli, Gujarat

Product: Fabrics and processed

fabrics

Capacity: 4.9 million metres (fabric (60 looms) and 20 million metres (processed fabric) per annum

Damanganga Home Textile

Location: Daheli, Gujarat

Product: Home textiles furnishing

Capacity: 2.5 million metres per annum (32 shuttle less looms)

Chenab Textile Mills

Location: Kathua, J&K

Product: Cotton yarns & man-made

fibre yarns

Capacity: 171,288 spindles

Total Capacity

(As of March' 2014)

SPINDLES 2,61,736

LOOMS ROTORS 92 336





Key Strengths

Presence across Yarn Value Chain

One stop source for all types of yarn

Preferred choice for customers – offer customized products

Specialized Product Portfolio Focused player - Specialty & Value added yarns

Better than average sector realizations delivered through Value Added Yarns like Spun-Dyed Yarns & Cotton Mélange

Strategically Located facilities

Facilities located in states offering multiple incentives

Strong R&D

R&D team offers innovative solutions to meet customized products and keep cost low

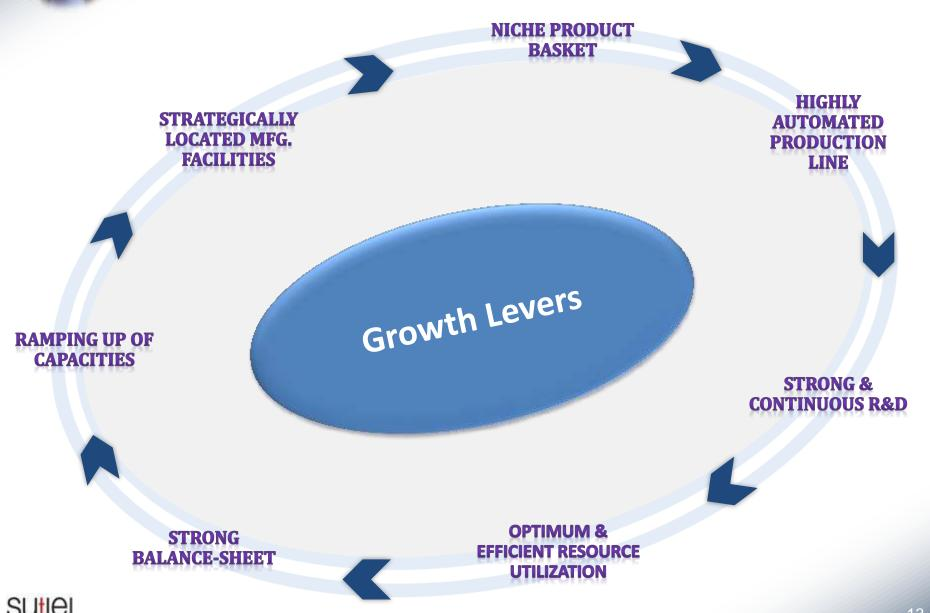
Cutting edge technology

State-of -the -art technology – Gross block addition $^{\sim}$ Rs. 955 crore over the past decade Superior Manufacturing expertise – $^{\sim}$ 69% of spindle age less than a decade old





Key Growth Drivers

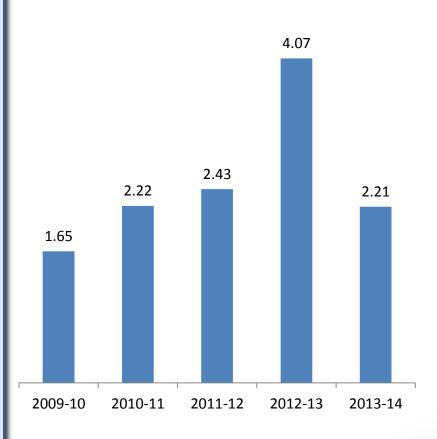




Strong & Continued focus on R&D

- 1 Consistent investment in R&D STIL has steadily increased its investment in R&D
- The Company development and design centers are well equipped with latest technological equipment's like Evenness Testers, HVI Spectrum, Tenso Jet-4, AFISPRO LMNT, Yarn Classimate, Online monitoring system through CAY (Computer Aided Yarn Clearing)
- Committed towards developing innovative ways to manufacture products amongst the first to introduce Cotton Mélange
- 4 **In-house success** Strong in-house R&D capabilities facilitates higher efficiency & performance
- 5 **Optimum asset utilization** Average spindle age less than 15 years, on account of STIL's continual focus on modernization
- 6 Benefits of R&D -
 - Introduction of value-added products
 - Pre-empt emerging trends in fashion
 - Productivity & Quality enhancement
 - Cost control

Investment in R&D (Rs. crore)



Consistent and significant investments to sustain competitiveness





Management Profile - Key Personnel

- 1 Professionally Managed Company –

 Demarcation of ownership and

 management
- 2 **Board Composition** Independent directors with good business sense, strong character, dedication and positive attitude ensures objective oversight
- 3 Experienced Team Led by professionals with good industrial knowledge and business acumen

Board Of Directors:


| Mr. C.S. Nopany | Chairman |
|-------------------------|-------------------------------|
| Mr. U.K. Khaitan | Independent Non Exec Director |
| Mr. Amit Dalal | Independent Non Exec Director |
| Mr. Rajan Dalal | Independent Non Exec Director |
| Mr. Rajiv K. Podar | Independent Non Exec Director |
| Dr. Mahmoodur Rahman | Independent Non Exec Director |
| Mr. Sukhvir Singh | Director |
| Mr. Dilip Ghorawat | Whole Time Director |

Key Executives:

| Mr. S.K.Khandelia | President | | | |
|--------------------|-------------------------|--|--|--|
| Mr. Dilip Ghorawat | Chief Financial Officer | | | |
| Mr. D R Prabhu | Company Secretary | | | |



TRACK RECORD – FINANCIAL & OPERATIONAL

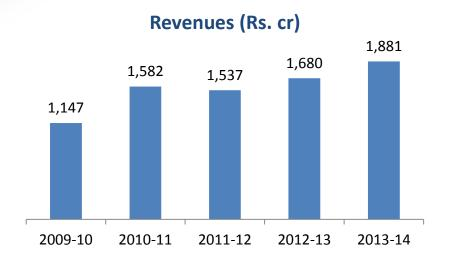


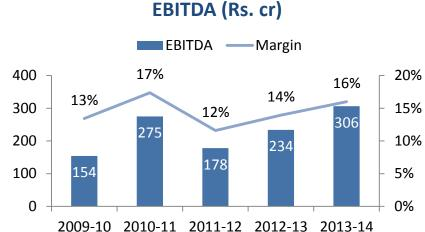






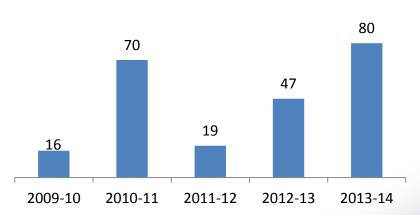
Financial Performance - Snapshot





PAT — Margin 7% 7% 150 8% 131 6% 5% 100 114 4% 2% 50 2% 0 0% 2009-10 2010-11 2011-12 2012-13 2013-14

PAT (Rs. cr)



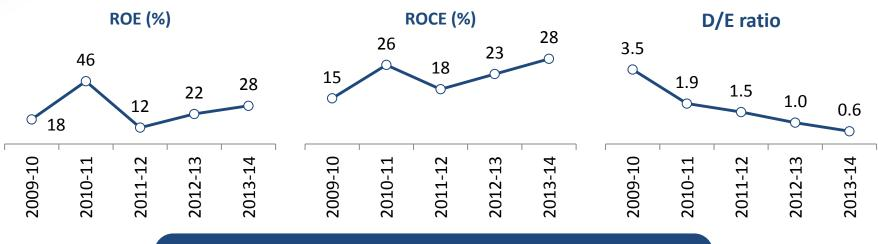
EPS* (Rs.)

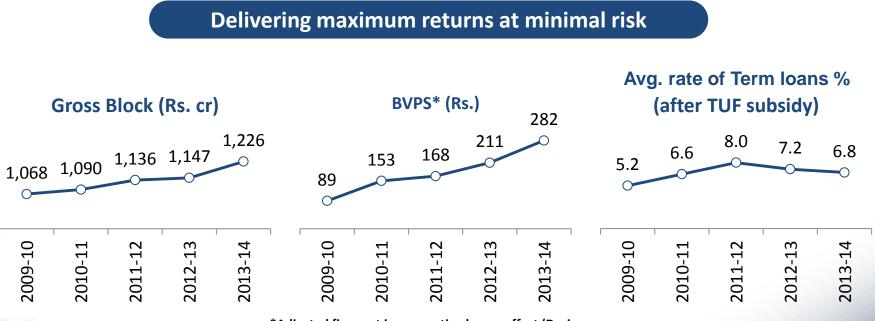
*Adjusted figs post incorporating bonus effect (During June 2013, STIL allotted bonus shares in the ratio 1:2)





Key Financial Highlights









Operational Performance

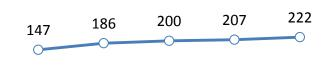


Sales (MT)



2009-10 2010-11 2011-12 2012-13 2013-14

Avg. Yarn realisation (Rs/Kg)



2009-10 2010-11 2011-12 2012-13 2013-14

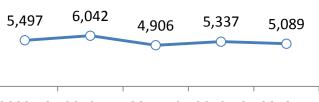
Sales (Rs. crore)



2009-10 2010-11 2011-12 2012-13 2013-14

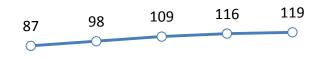
Fabrics

Sales ('000 Mtrs.)



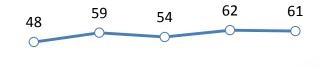
2009-10 2010-11 2011-12 2012-13 2013-14

Avg. Fabric realisation (Rs/Mtr)



2009-10 2010-11 2011-12 2012-13 2013-14

Sales (Rs. crore)



2009-10 2010-11 2011-12 2012-13 2013-14






Accreditations and Awards

- Niryat Shree Gold trophy : For export performance in FY 2009-10
- Gold trophy by SRTEPC: Best performance for export of fabrics to focused Latin American countries
- Silver trophy by SRTEPC: Second Best export performance in spun yarn category





Q4 & FY14 - Performance Update









Q4 & FY14 Highlights

Strong Operational and Financial Performance

- Highest ever annual financial performance delivered by the Company
- Margin progression on the back of improved spindle efficiency, cost optimization & healthier realisation
- Improved volumes, better product mix and increased sales realisation resulted in revenue expansion
- Profitability improvement on account of higher revenue generation, improved margins and lower interest rate

Capacity Additions and Technology Up-gradation under implementation

- Spinning capacity will be expanded by 30,672 spindles; resulting in higher production of Cotton Mélange yarn, a value added product
- Project Budget: Rs. 175 crore (including Rs. 10 crore for long term working capital)
- Achieved financial closure with internal accruals of Rs. 44 crore
- Expansion plans are on schedule the Company has incurred approx. Rs. 54 crore till 31st March 2014 and all required plant and machineries, equipments etc. tied up.
- Commercial production is likely to commence by October 2014
- In addition, the Company intends to further invest towards technology up-gradation and debottlenecking, etc. amounting to approx. Rs. 80 crore in 2014-15, leading to increase in efficiency and cost reduction





Q4 & FY14 Highlights

Improved Credit Rating

- Credit rating enhancement is testament to the Company's improving financial and operational performance
- The Company's liquidity position remained comfortable led by improving working capital cycle and strong free cash flow

India Ratings & Research (IND-Ra)

- Long Term Issuer Rating: assigned "IND A+ with Stable outlook"
 - INR 5,234.8m term loans: assigned Long Term "IND A+"
 - INR 4,750m fund based working capital limits: assigned Long Term "IND A+"
 - INR 600m non-fund based working capital limits: assigned Short Term "IND A1"
- The rating is reflective of the Company's ability to withstand sectoral cyclicality

CARE Ratings

- Long Term Bank Facilities: Upgraded to "CARE A-" [Single A Minus] (from 'CARE BBB' [Triple B])
- Short Term Bank Facilities: Upgraded to "CARE A2+" [A Two Plus] (from "CARE A3+" [A Three Plus])
- The revision in rating reflective of the improving operational and financial performance of the Company

Rewards to Shareholders

- The Board of Directors have recommended, subject to approval of shareholders, a dividend of Rs. 8/- per fully paid up equity shares of Rs. 10/-each, aggregating to Rs. 15.33 crore including dividend distribution tax
- Consistent track record of paying dividend since incorporation
- In line with Company's philosophy of rewarding its shareholders, the Company allotted bonus shares in the ratio 1:2 (June2013)





Profit & Loss Abstract

(Rs. in crore)

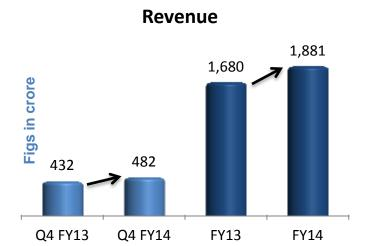
| | | | | | | (IXS. III CIOIE) |
|--------------------------------|---------|---------|----------|-------|-------|------------------|
| Particulars | Q4 FY14 | Q4 FY13 | Growth % | FY14 | FY13 | Growth % |
| Net Revenues | 482 | 432 | 11.6 | 1,881 | 1,680 | 12.0 |
| Total Expenditure | 412 | 372 | 10.8 | 1,575 | 1,446 | 8.9 |
| - Material Consumed | 251 | 243 | 3.3 | 1,003 | 948 | 5.8 |
| - Other Costs & Expenses (Net) | 161 | 129 | 24.8 | 572 | 498 | 14.9 |
| EBITDA | 70 | 60 | 16.7 | 306 | 234 | 30.8 |
| EBIDTA Margin (%) | 14.5 | 13.9 | 60 bps | 16.3 | 13.9 | 240 bps |
| Depreciation & Impairment | 24 | 17 | 41.2 | 75 | 70 | 7.1 |
| EBIT | 46 | 43 | 7.0 | 231 | 164 | 40.9 |
| Interest | 14 | 14 | - | 58 | 65 | (10.8) |
| PBT (after exceptional item) | 31 | 23 | 34.8 | 172 | 93 | 84.9 |
| Tax | 10 | 7 | 42.9 | 41 | 16 | 156.3 |
| PAT | 21 | 16 | 31.3 | 131 | 77 | 70.1 |
| EPS (Diluted) (Rs.)# | 13 | 10 | 31.3 | 80 | 47 | 70.1 |

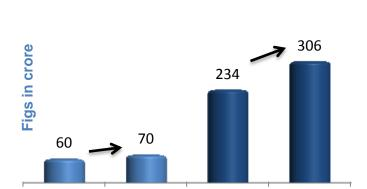




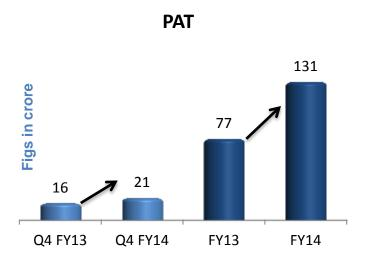
Financial Performance - Q4 & FY14

Q4 FY13





EBITDA



 In FY14, revenue expanded by 12.0% on account of better offtake of high margin products and improved realisation. Better mix of value-added products improved per ton sales realisation

FY13

FY14

Q4 FY14

- Improved spindle efficiency and raw material substitution led to improvement in EBITDA by 30.8% to Rs. 306 crore.
 Margin expansion by 240 bps on an annual basis on account of prudent raw material and cost management policies
- PAT expanded by 70.1% to Rs. 131 crore during the year driven by improved operational efficiency and lower interest outgo





Chairman's Comments



Commenting on the results, Mr. C.S. Nopany, Chairman, Sutlej Textiles and Industries Ltd said "During the just concluded financial year we witnessed an overall improvement in Sutlej's operations. Profitability was buoyed mainly as a result of optimal spindle utilization, thrust on value added products and prudent cost management. In addition, our in-house R&D spins out innovative qualities and strategies for optimization of product cost, resulting in improved operational performance of the business.

Going forward, the commissioning of the new 30,672 spindles for Cotton Mélange Value Added Yarns will add significant value to the Company. While the business environment is expected to be moderate in the near-term, we are optimistic that the Company with its improving fundamentals will be able to deliver sustained performance in the coming years."

OUTLOOK









Outlook - Sector

Pillar of Growth

On a global front, the Indian Textile Industry is the second largest producer of textiles and plays a pivotal role in the growth of the Indian economy. As it accounts for -

- ~4.5% share in the world total exports
- ~4% of GDP
- ~11% of Country's export earnings
- ~14% of Industrial Production

Manifold Growth

The sector is expected to witness significant growth resulting in expanding from present size - \$89bn to \$220bn by 2020



Expect strong domestic demand for products mainly driven by

- Changing lifestyles,
- Rising incomes
- Increasing demand for quality consciousness



- Surging exports revenue: Expanded from \$21.1bn in 2008-09 to \$30.97bn in 2012-13; CAGR of 10%
- Growth Outlook: Expected to reach \$60bn over the next three years







Outlook - Sutlej Textiles and Industries Ltd

Planned Capacity expansion

Expect profitability to improve significantly post commissioning of the capacities under value added cotton mélange segment

Domestic market

Increasing brand consciousness and higher disposable income augurs well for the sector



Revival in the developed economies of USA and Europe couple with rising labor cost in neighboring countries to boost demand



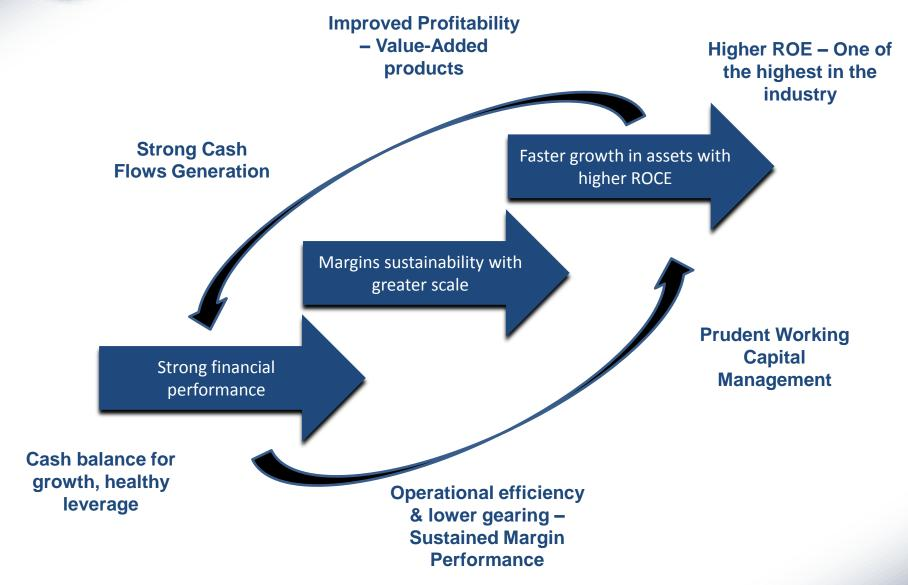
Greater contribution of value added item in overall product basket coupled with lowering of leverage to drive margins and profitability







Value Enhancers







Sutlej Textiles and Industries Ltd (STIL):

Sutlej Textiles and Industries Ltd (STIL) was incorporated in 2005 out of a corporate restructuring exercise wherein the textile divisions of Sutlej Industries Ltd and Damanganga Processors Ltd were demerged to create a single cohesive Company. STIL an ISO 9001:2008 certified is India's largest Dyed Yarn manufacturer and a leading player in value added yarn segment. The Company is focused on value added yarns namely — Dyed Yarn, Cotton Mélange yarn, Modal yarn, Tencil yarn, Bamboo yarn etc., and has a presence across value chain — Yarns, Fabrics and Home Textile. STIL by means of its versatile and vertically integrated facilities from spinning and weaving to dyeing and finishing and making of home textile furnishing enables it to excel in all stages of textile productions.

STIL has also been recipient of numerous prestigious awards recent one are **Niryat Shree – Gold trophy** award for its Export performance in 2009-10 (up 77% over the preceding financial year); **Gold trophy by SRTEPC** for Best performance for export of fabrics to focused Latin American countries and **Silver trophy by SRTEPC** for second best export performance in spun yarn category.

STIL, by virtue of its presence across globe exports to 60 countries and presence across Australia, Argentina, Bangladesh, Canada, China, Egypt, England, France, Germany, Greece, Hong Kong, Indonesia, Pakistan, Panama, Philippines, Sri Lanka, Turkey, United States of America, the United Arab Emirates (UAE) and Vietnam, among others.

For further information, please contact:

Dilip Ghorawat

Whole-time Director & Chief Financial Officer

Sutlej Textiles and Industries Ltd

Tel: +91 22 42198800

Email: dilipg@sutlejtextiles.com

Anoop Poojari / Suraj Digawalekar

CDR India

Tel: +91 22 6645 1211/6645 1235

Email: anoop@cdr-india.com suraj@cdr-india.com



THANK YOU



