SITI Networks Limited (Formerly known as SITI Cable Network Limited) 4th Floor, FC-19 & 20, Sector 16 A, Film City Noida, Uttar Pradesh - 201301, India Tel. : +91-120-4526700 Website : www.sitinetworks.com Regd. Office shifted to 'Unit No. 38, 1st Floor, A Wing, Madhu Industrial Estate, P. B. Marg, Worli, Mumbai-400 013'



May 17, 2018

To,

The General Manager Corporate Relationship Department BSE Limited Phiroze Jeejeeboy Towers Dalal Street, Fort, Mumbai- 400 001 BSE Scrip Code: 532795 The Manager Listing Department National Stock Exchange of India limited Plaza, 5th Floor, Plot no. C/1, G Block Bandra Kurla Complex, Bandra (E) Mumbai- 400 051 <u>NSE Scrip Symbol: SITINET</u>

Kind Attn. : Corporate Relationship Department

Dear Sir,

Subject : Outcome of the Board Meeting - May 17, 2018

Pursuant to applicable Regulations of Securities and Exchange Board of India (Listing obligations and Disclosure Requirements) Regulations, 2015 including Regulation 30, this is to inform you that the Board of Directors of the Company at their meeting held today i.e. on May 17, 2018, has *inter-alia*, approved the Audited Balance Sheet as at March 31, 2018 and the Statement of Profit and Loss of the Company for FY 2017-18 – both on Standalone and Consolidated basis prepared under Ind-AS, for the Financial year ended on that date.

In respect of the above, we hereby enclose the following:-

- 1. Declaration pursuant to Regulation 33(3)(d) of the Listing Regulations, as amended, confirming that the Statutory Auditors of the Company M/s Walker Chandiok & Co LLP, Chartered Accountants have issued Audit Report with unmodified opinion on the Audited Financial Results of the Company both on Standalone and Consolidated basis for the financial year ended March 31, 2018
- Audited Financial Statements for the 4th quarter and financial year ended March 31, 2018 as per Regulation 33 of the Listing Regulations along with the reports thereon issued by the Statutory Auditor on the standalone and consolidated financials;

ORK



Regd. Off. : Madhu Industrial Estate, 4th Floor, Pandurang Budhkar Marg, Worli, Mumbai – 400 013, India. **Tel.:** +91-22-43605555 **CIN No. :** L64200MH2006PLC160733

3. Earning Release in connection with the Audited Financials for the 4th quarter and financial year ended March 31, 2018;

Please note that a conference call to discuss the performance of the Company has been scheduled at 6:00 p.m. today. Details of such calls have been uploaded on the website of the Company.

You are requested to kindly take the above on record.

Thanking you

Yours truly For Siti Networks Limited (Formerly known as Siti Cable Networks Limited) Z

Suresh Kumar Company Secretary and Compliance Officer Membership No. A 14390 SITI Networks Limited (Formerly known as SITI Cable Network Limited) 4th Floor, FC-19 & 20, Sector 16 A, Film City Noida, Uttar Pradesh - 201301, India Tel. : +91-120-4526700

Website : www.sitinetworks.com

Regd. Office shifted to 'Unit No. 38, 1st Floor, A Wing, **Madhu Industrial Estate**, P. B. Marg, Worli, Mumbai-400 013'



May 17, 2018

To,

The General Manager Corporate Relationship Department BSE Limited Phiroze Jeejeeboy Towers Dalal Street, Fort, Mumbai- 400 001 BSE Scrip Code: 532795 The Manager Listing Department National Stock Exchange of India limited Plaza, 5th Floor, Plot no. C/1, G Block Bandra Kurla Complex, Bandra (E) Mumbai- 400 051 <u>NSE Scrip Symbol: SITINET</u>

Dear Sir,

Subject : Declaration containing issuance of Audit Reports with 'Unmodified Opinion' on the Standalone and Consolidated Financial Statements of Siti Networks Limited for the financial year ended March 31, 2018

Pursuant to Regulation 33(3)(d) of SEBI (Listing obligations and Disclosure Requirements) Regulations, 2015, as amended, we hereby declare and confirm that the Statutory Auditor of the Company M/s Walker Chandiok & Co LLP, Chartered Accountants have issued their Audit Reports with Unmodified opinion on the Standalone and Consolidated Financial Results of the Company for the financial year ended March 31, 2018.

You are requested to kindly take the above on record.

Thanking you

Yours truly For Siti Networks Limited (Formerly known as Siti Cable Networks Limited)





Regd. Off. : Madhu Industrial Estate, 4th Floor, Pandurang Budhkar Marg, Worli, Mumbai – 400 013, India. **Tel.:** +91-22-43605555 **CIN No. :** L64200MH2006PLC160733

ATTREP FINANCIAL	RESULTS	CONSOLIDATED	(U)			AUDITED FINANCIA	AL RESULTS (STAND	ANDALONE)			
	CITOCAN .		(a)		(and a: #)	of Standalona auditad raculte for the	vear ended March	31. 2018			(₹ in lacs)
Statement of Consolidated audited results for the quarter and	d year ended Mar	ch 31, 2018 Ouarter	Ouarter	Year ended	Year ended			uar	Quarter	Year ended	Year ended
Particulars	March 31, 2018	ended December 31, 2017	ended March 31, 2017	March 31, 2018	March 31, 2017	Particulars	ended March 31, 2018	ended December 31, 2017	-	March 31, 2018	March 31, 2017
	(Audited) (refer note 4)	(Unaudited)	(Unaudited)	(Audited)	(Audited)		(Audited) (refer note 4) ((Unaudited) ((Unaudited)	(Audited)	(Audited)
	0 072 22	25 715 6	37 551 8	141 040 1	119 491 6	I Revenue from operations	20,695.6	22,290.8	22,031.6	83,780.8	77,367.9
Revenue from operations	0.202,22	0.047,00	0.100,20	1 597 3	2 588 5	-	102.7	100	600.1	1,078.0	1,627.9
Other income Total income (I+II)	33,703.4	36,484.6	33,704.6	142,637.4	122,080.1		20,798.3	22,675.0	22,631.7	84,858.8	78,995.8
enses	113	301	165.6	176 5	1717	TV Expenses Cost of materials consumed	0.4	2.2	0.4	10.5	6.4
Cost of materials consumed	56.8	98.9	490.2	156.2	1,450.0	Purchases of stock-in-trade	534.7	524.4	3,643.1	3,904.9	8,094.4
Carriage charing nay channel and related costs	14.363.0	17.061.6	16,089.1	63,790.2	59,713.3	Carriage sharing, pay channel and related costs	8,356.8	11,129.5	9,286.1	39,908.1	38,086.2
מווח ורומורח	2.179.7	2.250.4	2,439.7	9.049.4	8,329.0	Employee benefits expense	1,443.4	1,601.8	1,791.0	6,446.2	6,180.3
	3.803.4	3,126.2	3,380.2	13,954.9	12,744.7	Finance costs	S	3,036.6	3,350.3	12,734.6	12,101.2
Depreciation and amortisation expense	9,079.8	8,356.0	6,672.7	32,617.0	24,118.2	Depreciation and amortisation expense	5,169.3	4,654.9	3,799.6	C.105,81	12,422.4
expenses	10,175.9	9,278.9	7,571.2	37,013.1	29,546.7	Other expenses Total expenses (IV)	26.414.8	26.520.5	26,664.1	104,948.5	95,445.9
Total expenses (IV) I as for the neriod hefore fax and share of (loss)/nrofit	39,719.7	40,211.1	36,808.7	c./c/.0c1	0.6/0,061	1 OUAL EXPENSES (1 V)					
int venture	(6,016.3)	(3,726.5)	(3,104.1)	(14,119.9)	(13,993.5)	V Loss before exceptional items and tax (III-IV)	(5,616.5)	(3,845.5)	(4,032.4)	(20,089.7)	(16,450.1)
Share of (loss)/profit of associates and joint ventures	39.0	(16.4)	(12.1)	(58.0)	20.4	VI Exceptional items		•	2,023.6	468.0	2,023.6
l items and tax (V+VI	(5.977.3)	(3.742.9)	(3,116.2)	(14,177.9)	(13,973.1)	VII Loss before tax (V-VI)	(5,616.5)	(3,845.5)	(6,056.0)	(20,557.7)	(18,473.7)
	1 166 1	-	2.023.6	1.634.1	2,023.6			(0.1)	25.8	1	25.8
Loss before tax expenses (VII-VIII)	(7,143.4)	(3,742.9)	(5,139.8)	(15,812.0)	(15,996.7)	Total tax expense	1 3	(0.1)	25.8	1 13 00	25.8
							(5,616.5)	(3,845.4)	(6,081.8)	(1.166,02)	(0.664,81)
Current Tax	(2,401.0)	400.7	1,351.9	449.9	890.9	X Other comprehensive income.					
Total tax expense	(119.4)	(533.3)	1,351.9	1,177	1,926.4	Items that will not be reclassified to profit or loss	27.3	(3.4)	(15.5)	17.3	(13.1)
Loss for the period (IX-X) Other comprehensive income:	(7,024.0)	(3,209.6)	(6,491.7)		(17,923.1)	XI Total comprehensive income	(5,589.2)	(3,848.8)	(6,097.3)	(20,540.4)	(18,512.6)
Items that will not be reclassified to profit or loss	56.0	(5.7)	20.1	39.1	22.5	Paid-up equity share capital (Face value ₹ 1/-	8,721	8,721	8,721	8,721	8,721
Total comprehensive income for the period (including	(6,968.0)	(3,215.3)	(6,471.6)	(16,950.6)	(17,900.6)	XIII Earnings per share (of ₹ 1/-each) (not annualised)					
e att							(9.0)	(0.4)	(0.7)	(2.4)	(2.1)
A Owners' of the parent	(6,219.0)	(3,701.9)	9)	(16	(18,852.9)	b) Diluted	1(0.0)	(0.4)	11.01	(1.7)	
attaihintahinta	(805.1)	492.0	(323.8)	2,396.0	8.424		ANDIO	n FOR			
A Owners of the parent B Non-controlling interest	53.2 2.9	(5.7)	12.1 8.0	36.2 2.9	13.5 9.0		DENTIF	ICATIO	Z		
otal comprehens	(6,165.8)	(3,707.6)	(6,155.7)	(19,349.5) 2.398.9	(18,839.4) 938.8	A	PURPO	SEON	2		
XIV Paid-up equity share capital (Face value ₹ 1/- per share)	8,721		8,721		8,721	Magault	Ime	4			
						TANS ON .	HINHO	4.0	2		
Earnings per share (of ₹ 1 /- each) (not annualised) a) Basic b) Diluted	(0.8)	(0.4) (0.4)	(0.7) (0.7)	(6.1)	(2.2)	* 011	*-WAI)				2
						199	1551				



+



SITI NETWORKS LIMITED (Formerly SITI Cable Network Limited) Regd. Office: Madhu Industrial Estate, 4th Floor, P. B Marg, Worli, Mumbai 400013



Consolidated and Standalone Statement of Assets a	Consolidated		(₹ in lacs) Standalone	
	Consonuateu			
Particulars	31st Mar 2018 Audited	31st Mar 2017 Audited	31st Mar 2018 Audited	31st Mar 201 Audited
A. Assets				
1. Non-current assets				
(a) Property, plant and equipment	164,939.1	140,433.0	85,524.0	77,092.
(b) Capital work-in-progress	14,589.7	41,109.4	8,182.5	20,339.
(c) Investment property	6,692.1	-	-	
(c) Goodwill	5,404.5	5,825.8	_	_
(d) Other intangible assets	26,015.8	24,880.1	13,760.3	10,871
(e) Intangible assets under development	733.7	1,809.1	733.7	1,809
(f) Investments in joint ventures and associates	471.7	469.7	_	
(g) Financial assets		107.7		
(i) Investments			35,207.3	38,934
(i) Others	7,829.7	9,453.7	7,209.0	9,144
	104.3	58.8	1,209.0	9,144
(h) Deferred tax assets (net)(i) Other non current assets	1,590.9	4,474.8	842.5	648
(i) Other non-current assets				158,838
Sub-total of Non-current assets	228,371.5	228,514.4	151,459.3	150,030
2. Current assets	1 452 5	020.2	149.4	793
(a) Inventories	1,452.5	929.3	148.4	193
(b) Financial assets	26.076.2	26 214 0	51.01(0	52 002
(i) Trade receivables	36,876.2	36,314.0	51,816.0	52,003
(ii) Cash and cash equivalents	9,353.1	17,065.6	3,111.6	10,024
(ii) Bank balances other than iii above	3,255.2	-	-	-
(iv) Investments	0.0	44.0	0.0	44
(v) Others	10,066.6	14,664.2	8,215.6	11,925
(c) Current tax assets	564.9	460.0	-	-
(d) Other current assets	19,088.5	15,982.0	14,966.5	16,768
Sub-total of Current assets	80,657.0	85,459.1	78,258.1	91,559
Total assets	309,028.5	313,973.5	229,717.4	250,397
B. Equity and liabilities				
Equity				
(a) Equity share capital	8,726.7	8,726.7	8,726.7	8,726
(b) Other equity	25,572.9	45,006.1	23,214.8	43,848
(c) Non-controlling interests	11,603.3	9,204.4	-	-
Sub-total - Equity	45,902.9	62,937.2	31,941.5	52,574
Liabilities				
1. Non-current liabilities				
(a) Financial liabilities				Starting and and
(i) Long-term borrowings	59,719.4	103,816.1	50,120.4	92,019
(ii) Other financial liabilities	19,926.5	19,785.7	12,477.0	19,827
(b) Provisions	754.6	784.5	447.4	507
(c) Deferred tax liability (net)	1,241.8	1,196.1		-
(d) Other non-current liabilities	11,895.3	12,188.6	4,437.3	4,269
Sub-total - Non-current liabilities	93,537.6	137,771.0	67,482.1	116,622
2. Current liabilities				
(a) Financial liabilities				
(i) Borrowings	15,660.6	1,960.6	14,924.9	438
(ii) Trade payables	52,559.5	40,872.6	35,661.7	26,985
(iii) Other financial liabilities	83,731.2	51,185.0	70,394.0	44,769
(b) Provisions	121.8	1,617.9	18.1	13
(c) Other current liabilities	17,515.4	17,629.2	9,295.1	8,993
Sub-total of current liabilities	169,588.5	113,265.3	130,293.8	81,200
Total equity and liabilities	309,028.5	313,973.5	229,717.4	

Place : Gurugram Date : May 17, 2018 SIGNED FOR IDENTIFICATION PURPOSE ONLY

CHANDIOR TEM * CHILLERED ACCOUNT T



business or geographical segments as per Indian Accounting Standard ('Ind AS') 108 on Operating Segments. The aforesaid is in line with the way operating results are reviewed in a single business segment of cable and broadband distribution in India only. Hence there are no separately reportable associates and its joint venture (collectively SITI Networks Limited (formerly SITI Cable Network Limited) ('the Company' or 'the Holding Company') its subsidiaries, its

of These standalone and consolidated financial results including comparative figures have been reviewed by the Audit Committee and approved by the Company's Board

This statement of standalone and consolidated financial results for quarter and year ended March 31, 2018 has been prepared in accordance with applicable Indian Accounting Standards specified under Section 133 of the Companies Act, 2013 and SEBI Circulars CIR/CFD/CMD/15/2015 dated 30 November 2015 and CIR/CFD/FAC/62/2016 dated

Figures for the standalone and consolidated financial results for the quarter ended March 31, 2018 are the balancing figures between audited figures of the financial year ended March 31, 2018 and the published year to date figures upto the third quarter of the financial year. Also, the figures of financial results upto the end of the third quarter were only standalone and consolidated financial results as at and for the year ended March 31, 2018, as prepared by the management of

are in transition from analogue regime to DAS and are in the process of implementation of revenue sharing contracts with the local cable operators (LCOs). Accordingly, the Company and the Group has invoiced certain LCOs and recognised subscription revenue in the quarter and year ended March 31, 2018 and the comparative periods presented based on certain estimates (net basis) derived from market trends and ongoing discussion with the LCOs. Management is of the view that the execution/implementation of such Phase 3 and 4 cities were to be digitised by DAS, all the Multi- System Operators (MSOs) The digitisation of cable networks has been implemented in Phase 1 and 2 cities starting from November 1, 2012 onwards and as per the extended timelines. Owing to the initial delays in implementation of

expected substantial subscription financial support from certain stakeholders of the Company, the financial results for the quarter and year ended March 31, The Company continued to incur losses during the quarter and year ended March 31, 2018, but in view of the present positive net worth,

the year ended March 31, 2018, which was in , 2017, the unutilised amount as on March 31, the utilisation of unutilised proceeds of preferential allotment of Warrants for line with utilisation schedule approved by the Board. of Directors. Out of the unutilised proceeds of ₹ 4,771 lacs as on March 31

written off such old receivables based on on estimation (net) basis. During the financial management's best estimates, which have been disclosed as exceptional item in the consolidated financial results for the year ended March 31, 2018. year ended March 31, 2018, the subsidiary companies had reached further negotiations with the customers and had accordingly As referred in note 6 above, the subsidiary companies had recognised certain receivables in prior years pertaining to billings done

Exceptional item in the standalone financials results for the year ended March 31, 2018 represents amount incurred towards settlement as a one time cost towards restructuring of

SITI Networks Limited (Formerly SITI Cable Network Limited) For and on behalf of the Board of Directors of

Independent Director

Worli, Mumbai 400013 SITI NETWORKS LIMITED (Formerly SITI Cable Network Limited) Regd. Office: Madhu Industrial Estate, 4th Floor, P. B Marg,





Notes:-

- and viewed by the chief operating decision maker(s) referred to as 'the Group') predominantly operates
 - Directors in their meeting held on May 17, 2018.

3

2

July 2016, and other recognised accounting practices and policies. reviewed and not subjected to audit.

4

The Statutory Auditors have carried out audit of the the Company.

9

5

- contracts will not have a significant impact on the subscription revenue recognised. 2018 continue to be prepared on a going concern basis. revenue growth by the management and continued January 31, 2017 and March 31, 2017 respectively,
- The Audit Committee and Board of Directors noted 2018 was ₹ Nil.

 ∞

1

- the operations to improve efficiencies.
- **IDENTIFICATION** PURPOSE ONL SIGNED FOR

Date : May 17, 2018 Place : Gurugram

6

10

Walker Chandiok & Co LLP (Formerly Walker, Chandiok & Co) 7th Floor, Plot No. 19A, Sector 16A, Noida 201301 India

T +91 120 710 9001 F +91 120 710 9002

Independent Auditor's Report on Standalone Financial Results of the Company Pursuant to the Regulation 33 of the SEBI (Listing Obligations and Disclosure Requirements) Regulations, 2015

To the Board of Directors of SITI Networks Limited (formerly SITI Cable Network Limited)

1. We have audited the standalone financial results of SITI Networks Limited (formerly SITI Cable Network Limited) ('the Company') for the year ended 31 March 2018, being submitted by the Company pursuant to the requirement of Regulation 33 of the SEBI (Listing Obligations and Disclosure Requirements) Regulations, 2015. Attention is drawn to Note 4 to the standalone financial results regarding the figures for the quarter ended 31 March 2018 as reported in these standalone financial results, which are the balancing figures between audited standalone figures in respect of the full financial year and the published standalone year to date figures up to the end of the third quarter of the financial year. Also, the figures up to the end of the third quarter of the standalone financial results are based on the standalone financial statements for the year ended 31 March 2018 prepared in accordance with the accounting principles generally accepted in India, including Indian Accounting Standards ('Ind AS') specified under Section 133 of the Companies Act, 2013 ('the Act') and published standalone year to date figures up to the end of the third quarter

of the financial year prepared in accordance with the recognition and measurement principles laid down in Ind AS 34, Interim Financial Reporting, specified under Section 133 of the Act, and SEBI Circulars CIR/CFD/CMD/15/2015 dated 30 November 2015 and CIR/CFD/FAC/62/2016 dated 5 July 2016, which are the responsibility of the Company's management. Our responsibility is to express an opinion on these standalone financial results based on our audit of the standalone financial statements for the year ended 31 March 2018 and our review of standalone financial results for the nine months period ended 31 December 2017.

2. We conducted our audit in accordance with the auditing standards generally accepted in India. Those standards require that we plan and perform the audit to obtain reasonable assurance about whether the financial results are free of material misstatement(s). An audit includes examining, on a test basis, evidence supporting the amounts disclosed as financial results. An audit also includes assessing the accounting principles used and significant estimates made by management. We believe that our audit provides a reasonable basis for our opinion.

> Walker Chandiok & Co LLP is registered with limited liabilit with identification number AAC-2085 and its registered office at L-41 Connaught Circus, New Delhi, 110001, Indi

Chartered Accountants


Offices in Bengaluru, Chandigarh, Chennai, Gurgaon, Hyderabad, Kolkata, Mumbai, New Delhi, Noida and Pune

- In our opinion and to the best of our information and according to the explanations given to us, 3. the standalone financial results:
 - (i) are presented in accordance with the requirements of Regulation 33 of the SEBI (Listing Obligations and Disclosure Requirements) Regulations, 2015, read with SEBI Circulars CIR/CFD/CMD/15/2015 dated 30 November 2015 and CIR/CFD/FAC/62/2016 dated 5 July 2016 in this regard; and
 - (ii) give a true and fair view of the standalone net loss (including other comprehensive income) and other financial information in conformity with the accounting principles generally accepted in India including Ind AS specified under Section 133 of the Act for the year ended 31 March 2018.

Waltur Chandidy & Loul

For Walker Chandiok & Co LLP

Chartered Accountants Firm Registration No.: 001076N/N500013



Place: Gurugram Date: 17 May 2018

Chartered Accountants

Walker Chandiok & Co LLP (Formerly Walker, Chandiok & Co) 7th Floor, Plot No. 19A, Sector 16A, Noida 201301 India

T +91 120 710 9001 F +91 120 710 9002

Independent Auditor's Report on Consolidated Financial Results of the Company Pursuant to the Regulation 33 of the SEBI (Listing Obligations and Disclosure Requirements) Regulations, 2015

To the Board of Directors of SITI Networks Limited (formerly SITI Cable Network Limited)

We have audited the consolidated financial results of SITI Networks Limited (formerly SITI Cable Network Limited) ('the Holding Company') and its subsidiaries (the Holding Company and its subsidiaries together referred to as 'the Group'), its associates and joint ventures for the year ended 31 March 2018, being submitted by the Holding Company pursuant to the requirement of Regulation 33 of the SEBI (Listing Obligations and Disclosure Requirements) Regulations, 2015. Attention is drawn to Note 4 to the consolidated financial results regarding the figures for the quarter ended 31 March 2018 as reported in these consolidated financial results, which are the balancing figures between audited consolidated figures in respect of the full financial year and the published consolidated year to date figures up to the end of the third quarter of the financial year. Also, the figures up to the end of the third quarter had only been reviewed and not subjected to audit. These consolidated financial results are based on the consolidated financial statements for the year ended 31 March 2018 prepared in accordance with the accounting principles generally accepted in India, including Indian Accounting Standards ('Ind AS') specified under Section 133 of the Companies Act, 2013 ('the Act') and

published consolidated year to date figures up to the end of the third quarter of the financial year prepared in accordance with the recognition and measurement principles laid down in Ind AS 34, Interim Financial Reporting, specified under Section 133 of the Act, and SEBI Circulars CIR/CFD/CMD/15/2015 dated 30 November 2015 and CIR/CFD/FAC/62/2016 dated 5 July 2016, which are the responsibility of the Holding Company's management. Our responsibility is to express an opinion on these consolidated financial results based on our audit of the consolidated financial statements for the year ended 31 March 2018 and our review of consolidated financial results for the nine months period ended 31 December 2017.

2. We conducted our audit in accordance with the auditing standards generally accepted in India. Those standards require that we plan and perform the audit to obtain reasonable assurance about whether the financial results are free of material misstatement(s). An audit includes and the second of the examining, on a test basis, evidence supporting the amounts disclosed as financial results. And audit also includes assessing the accounting principles used and significant estimates made by management. We believe that our audit provides a reasonable basis for our opinion.

Chartered Accountants

Walker Chandiok & Co LLP is registered with limited liability with identification number AAC-2085 and its registered office at L-41 Connaught Circus, New Delhi, 110001, India

Offices in Bengaluru, Chandigarh, Chennai, Gurgaon, Hyderabad, Kolkata, Mumbai, New Delhi, Noida and Pune

- In our opinion and to the best of our information and according to the explanations given to us 3. and based on the consideration of the reports of other auditors on separate financial results and on other financial information of the subsidiaries, associates and joint ventures, the consolidated financial results:
 - include the financial results for the year ended 31 March 2018, of the following entities: (i)

Subsidiaries:

- Central Bombay Cable Network Limited a.
- Indian Cable Net Company Limited b.
- Master Channel Community Network Private Limited c.
- Siti Bhatia Network Entertainment Private Limited d.
- Siti Broadband Services Private Limited e.
- Siti Faction Digital Private Limited f.
- Siti Global Private Limited g.
- h. Siti Guntur Digital Network Private Limited
- Siti Jai Maa Durgee Communications Private Limited 1.
- Siti Jind Digital Media Communications Private Limited 1.
- Siti Jony Digital Cable Network Private Limited k.
- Siti Krishna Digital Media Private Limited I.
- Siti Maurya Cable Net Private Limited m.
- Siti Prime Uttaranchal Communication Private Limited n.
- Siti Sagar Digital Cable Network Private Limited (formerly Panchsheel Digital 0. Communication Network Private Limited)
- Siti Sai Star Digital Media Private Limited (formerly SaiStar Digital Media Private p. Limited)
- Siti Siri Digital Network Private Limited q.
- Siti Vision Digital Media Private Limited r.
- Siti Cable Broadband South Limited S.
- Variety Entertainment Private Limited t.
- Axom Communications & Cable Private Limited u.
- SITI Godaari Digital Services Private Limited (formerly Bargachh Digital v. Communication Network Private Limited)
- Indinet Service Private Limited W.
- Siti Karnal Digital Media Network Private Limited Х.

Associates:

- Siti Chhattisgarh Multimedia Private Limited (associate of a subsidiary) a.
- Voice Snap Services Private Limited (associate of a subsidiary) b.

Joint ventures:

- C&S Medianet Private Limited a.
- Wire and Wireless Tisai Satellite Limited b.
- are presented in accordance with the requirements of Regulation 33 of the SEBI (Listing (11)Obligations and Disclosure Requirements) Regulations, 2015, read with SEBI Circulars CIR/CFD/CMD/15/2015 dated 30 November 2015 and CIR/CFD/FAC/62/2016 dated 5 July 2016 in this regard; and
- give a true and fair view of the consolidated net loss (including other comprehensive (111) income) and other financial information in conformity with the accounting principles generally accepted in India including Ind AS specified under Section 133 of the Act for the CHANDION year ended 31 March 2018.

Chartered Accountants

4. We did not audit the financial statements of 19 subsidiaries, whose financial statements reflect total assets of ₹ 138,500.16 lacs and net assets of ₹ 38,374.01 lacs as at 31 March 2018, and total revenues of ₹ 67,982.85 lacs for the year ended on that date, as considered in the consolidated financial results. The consolidated financial results also include the Group's share of net loss (including other comprehensive income) of ₹ 47.10 lacs for the year ended 31 March 2018, as considered in the consolidated financial results, in respect of an associate and 2 joint ventures, whose financial statements have not been audited by us. These financial statements have been audited by other auditors whose reports have been furnished to us by the management and our opinion on the consolidated financial results, in so far as it relates to the amounts and disclosures included in respect of these subsidiaries, associates and Disclosure Requirements) Regulations, 2015, read with SEBI Circulars CIR/CFD/CMD/15/2015 dated 30 November 2015 and CIR/CFD/FAC/62/2016 dated 5 July 2016, in so far as it relates to the aforesaid subsidiaries, associates and joint ventures, are based solely on the reports of such other auditors.

Our opinion on the consolidated financial results is not modified in respect of this matter with

respect to our reliance on the work done by and the reports of the other auditors.

We did not audit the financial statements of 5 subsidiaries whose financial statements reflect 5. total assets of ₹ 18,273.75 lacs and net assets of ₹ (1,432.97) lacs as at 31 March 2018, and total revenues of ₹ 7,598.61 lacs for the year ended on that date, as considered in the consolidated financial results. The consolidated financial results also include the Group's share of net loss (including other comprehensive income) of ₹ 10.90 lacs for the year ended 31 March 2018, as considered in the consolidated financial results, in respect of an associate, whose financial statements have not been audited by us. These financial statements are unaudited and have been furnished to us by the management and our opinion on the consolidated financial results, in so far as it relates to the amounts and disclosures included in respect of these subsidiaries and associate, and our report in terms of Regulation 33 of the SEBI (Listing Obligations and Disclosure Requirements) Regulations, 2015, read with SEBI Circulars CIR/CFD/CMD/15/2015 dated 30 November 2015 and CIR/CFD/FAC/62/2016 dated 5 July 2016, in so far as it relates to the aforesaid subsidiaries and associate, are based solely on such unaudited financial statements. In our opinion and according to the information and explanations given to us by the management, these financial statements are not material to the Group.

Our opinion on the consolidated financial results is not modified in respect of this matter with respect to our reliance on the financial statements certified by the management.

hallunClundick Lour For Walker Chandiok & Co LLP Chartered Accountants Firm Registration No.: 001076N/N500013 Curabana per Sumit Mahajan Partner Membership No. 504822

Place: Gurugram Date: 17 May 2018

Chartered Accountants



SITI NETWORKS LIMITED

- Full Year Consolidated Revenues at Rs 1426.4 Cr and EBITDA at Rs 324.5 Cr
- SITI crosses 11.5 Mn active digital subscriber base
- EBITDA jumps 2.6x from Rs 58.6 Cr to Rs 151 Cr
- EBITDA Margins leap 2.1x from 5.7% to 12%
- Subscription Revenue up 41% to Rs 800 Cr
- Collection efficiency surpasses 95%

SITI Networks Limited announces consolidated Ind-AS results for the fourth quarter and full year ended March 31, 2018

New Delhi. 17th May 2018. **SITI Networks Limited** (BSE: 532795, NSE: SITINET), has released their audited Consolidated Financial Results for the Fourth Quarter and Full Year, ending March 31, 2018.

The Company announced a **2.6 times YoY Operating EBITDA growth** in **FY18** to Rs 151 Cr while the **Operating EBITDA Margin** expanded by 636 bps, growing **2.1 times**.

Subscription Revenue took a significant leap of 41% in FY18 to Rs 800 Cr driving Total Revenue growth of 19% YoY to Rs 1426 Cr. This along-with focus on cost efficiencies, led to Total EBITDA growing by 42% YoY to Rs 325 Cr. The Company has also accelerated its overall collection efficiency surpassing 95% in Q4FY18.

The Company added **industry leading 3.1 Mn Digital Cable households in FY18** taking active digital subscriber base to **11.5 Mn**.

In Q4FY18, **Operating EBITDA Margins significantly expanded by 900 bps YoY to 16.2%**, while **Operating EBITDA improved** significantly by **145% YoY** to Rs 51.5 Cr.

As an effort to drive this high-performance culture across the organization, the company also rolled out **SITI Values**. These core values act as a guiding light and **focus on building a SITI ready for the future**.

The **base contribution of lock-in plans** in Broadband increased to **37%** exit FY18. The Company's **broadband operations** with a **total footprint to 16.8 lakh** homes, have a base of **2.5 lakh customers**. The company is working on building a growth strategy in the sector.





The Company has a **national footprint across 580+ locations** and ensures seamless delivery of content to its **~55 million consumers**. As testament to this and how it brings together families and friends, "**Zindagi Ka Network**", SITI's online and on-screen campaign launched in January 2018 received an overwhelming response from across the industry and Social Media.

While commenting on the results, **Mr. Rajesh Sethi, Chief Business Transformation Officer, SITI Networks Limited** mentioned –

"We at SITI are proud of our performance for this past year as we enter FY19 with significant momentum. In FY18 we have achieved strong operational and financial results while also delivering superlative customer experience and must-see content to our ~55 Mn strong consumer base across the country. Our continued focus on Customer Experience drove exceptional EBITDA growth (2.6x) coupled with industry leading subscriber additions (3.1 Mn).

We continue to maintain our steady increase in customer additions, driving efficiencies through war on waste, balanced with solid EBITDA growth and expanding Margins. We continue to transform into a process driven organization with Customer experience at its heart.

As we achieve more from less, our year-over-year growth rates of Revenue and EBITDA continue to accelerate, which is a testament of our transformation efforts across SITI."

About SITI Networks Limited

SITI Networks Limited (Formerly known as "SITI Cable Network Limited") is a part of the Essel Group, which is one of India's leading business houses with a diverse portfolio of assets in media, packaging, entertainment, technology-enabled services, infrastructure development and education.

SITI Networks Limited is one of India's largest Multi System Operator (MSO). With 15 digital head ends and a network of more than 33,000 Kms of optical fibre and coaxial cable, it provides its cable services in India's ~580 Locations and adjoining areas, reaching out to over 55 Mn viewers.

SITI Networks deploys State-of-the-art technology for delivering multiple TV signals to enhance consumer viewing experience. Its product range includes Digital & Analogue Cable Television, Broadband and Local Television Channels. SITI Networks has been providing services in analogue and digital mode, armed with technical capability to provide features like Video on Demand, Pay per View, Over-The-Top content (OTT), Electronic Programming Guide (EPG) and Gaming through a Set Top Box (STB). All products are marketed under SITI brand name.





SITI Networks Limited

Q4FY18 Investor Presentation

Formerly known as SITI Cable Network Limited BSE : 532795 | NSE : SITINET | Bloomberg : SCNL:IN | Reuters : SITI.NS www.sitinetworks.com



SITI Networks Limited – Confidential

1

Disclaimer



Some of the statements made in this presentation are forward-looking statements and are based on the current beliefs, assumptions ,expectations, estimates, objectives and projections of the directors and management of SITI Networks Limited (SITI Networks) about its business and the industry and markets in which it operates. These forward-looking statements include, without limitation, statements relating to revenues and earnings. The words "believe", "anticipate", "expect", "estimate", "intend", "project" and similar expressions are also intended to identify forward looking statements. These statements are not guarantees of future performance and are subject to risks, uncertainties and other factors, some of which are beyond the control of the Company and are difficult to predict. Consequently, actual results could differ materially from those expressed or forecast in the forward-looking statements as a result of, among other factors, changes in economic and market conditions, changes in the regulatory environment and other business and operational risks. SITI Networks does not undertake to update these forward-looking statements to reflect events or circumstances that may arise after publication.



ZINDAGIKA NETWORK



Full Year Consolidated Revenues at Rs 1426.4 Cr and EBITDA at Rs 324.5 Cr SITI crosses 11.5 Mn active digital subscriber base EBITDA jumps 2.6x from Rs 58.6 Cr to Rs 151 Cr; EBITDA Margins leap 2.1x from 5.7% to 12% Subscription Revenue up 41% to Rs 800 Cr Collection efficiency surpasses 95%

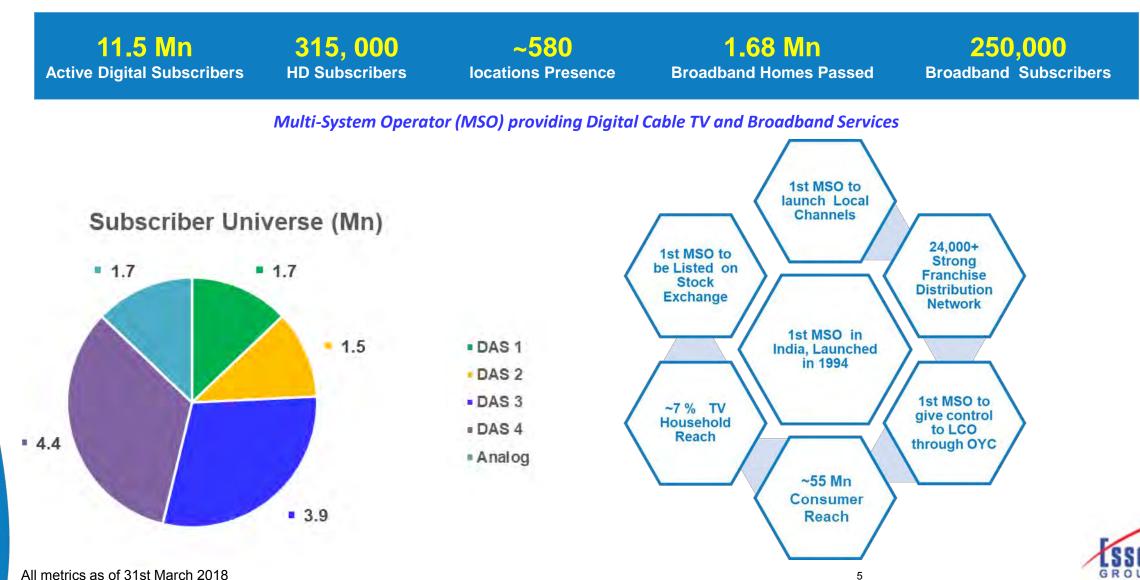


Company Overview



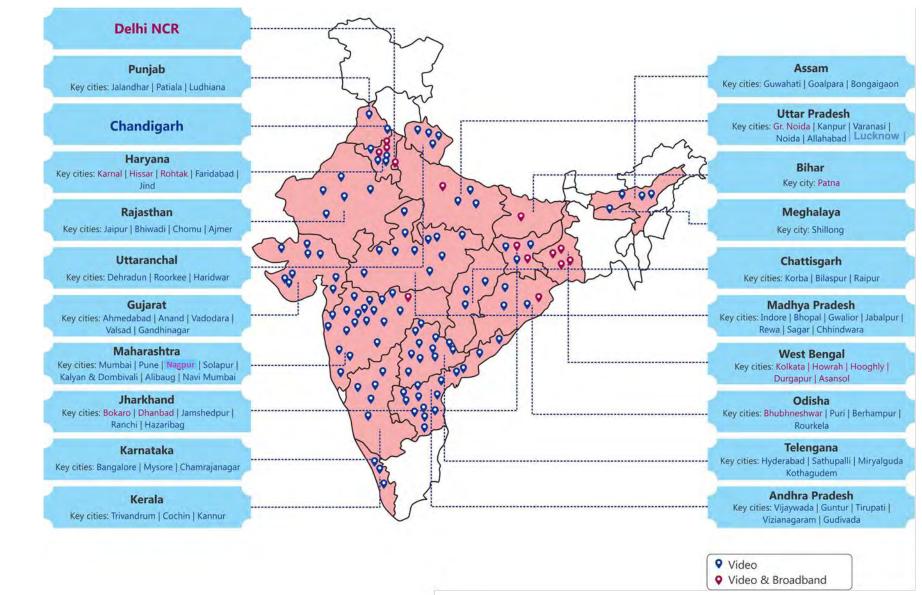


SITI Networks: India's Leading Multi-System Operator



SITI Networks: Present 580+ locations across India







On a progressive growth path



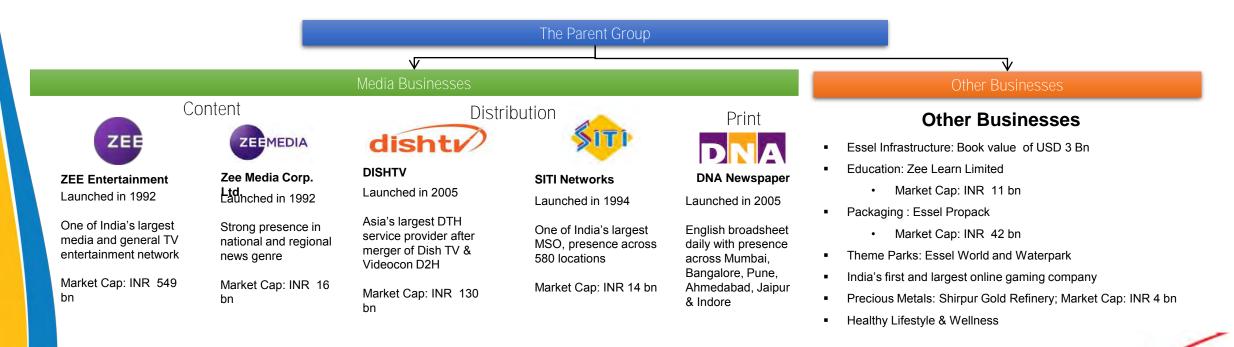
1994	Cable business started by promoters
2006	 Wire and Wireless (India) Ltd. Incorporated
2007	 Implemented CAS in metros of Delhi, Mumbai & Kolkata ; Listed on the stock exchanges
2008	 Initiated mass Digitization through HITS Services
2009	Right Issued of INR4500 mn fully subscribed
2010	 India's largest Multi System Operator (MSO) in the Cable Industry
2011	Expanded further across 54 key cities
2012	 DAS implemented in Phase -1 Cities ; Delhi, Mumbai & Kolkata ; Offered 400 Standard Definition Channels; Consolidated Pan India presence through expansions in UP and Central India Broadband started in Eastern region on EOC Technology
2013	 DAS implemented in Phase -2 Cities ; Achieved 3 million digital subscriber base Operationalized 'Own Your Customer' Customer Management System Fund infusion of INR3240 Mn by Promoters
2014	 Achieved 4 million digital subscriber base; Package wise Billing started in DAS Phase 1 cities Broadband launched in Delhi on DOCSIS 2/ 3 Technology Started providing 18 HD Channels
2015	 Raised INR2210 Mn from the Secondary Market via QIP Route in Feb. 2015 Digital cable subscribers at 5.4 Mn with a cable universe of 10.5 Mn. Broadband subscribers at 70,100
2016	 Achieved financial turnaround for first time in its history; Reported PAT of INR9 Crores & PBT of INR22 Crores in FY16 Fund infusion of INR5300 Mn by Promoters through OFCDs & Convertible Warrants
	 Acquired majority stakes/ entered into strategic partnerships with regional MSO's in Assam, Maharashtra, Gujarat and Odisha
2017	 Chosen to be a constituent of the Morgan Stanley Capital International (MSCI) India Domestic & Global Small Cap Index Fund infusion of INR1500 Mn by Promoters
2011	 Established Broadband presence in Nagpur, Hissar, Karnal and Rohtak; Prepaid on-going in select states with 1.26 mn subscribers
2018	 ICRA & CARE assigned a long-term rating of "A-" for the Company. The outlook on the long-term rating is stable Seeded Industry leading 3.1 mn STBs across Phase 3&4



Promoter Group - Corporate Structure

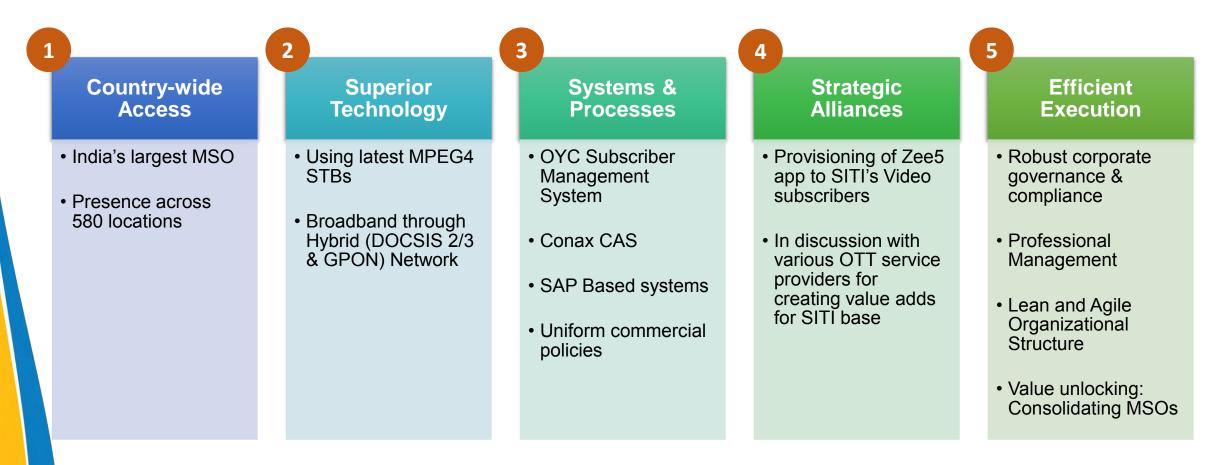


- Launched in 1926, the Parent Group ("Essel Group") completed 90 years recently; One of India's leading business houses, with a dominant vertically integrated presence in Media and entertainment
- Leading producer, aggregator and distributor of Indian programming across the world; 222,000+ hours of original Content
- Group Market Cap (Listed entities under the Parent Group): ~USD11.0 Bn
- Present in 171 countries, a reach of ~1bn+ viewers; Compelling bouquet of 75 Channels



The SITI Competitive Advantage

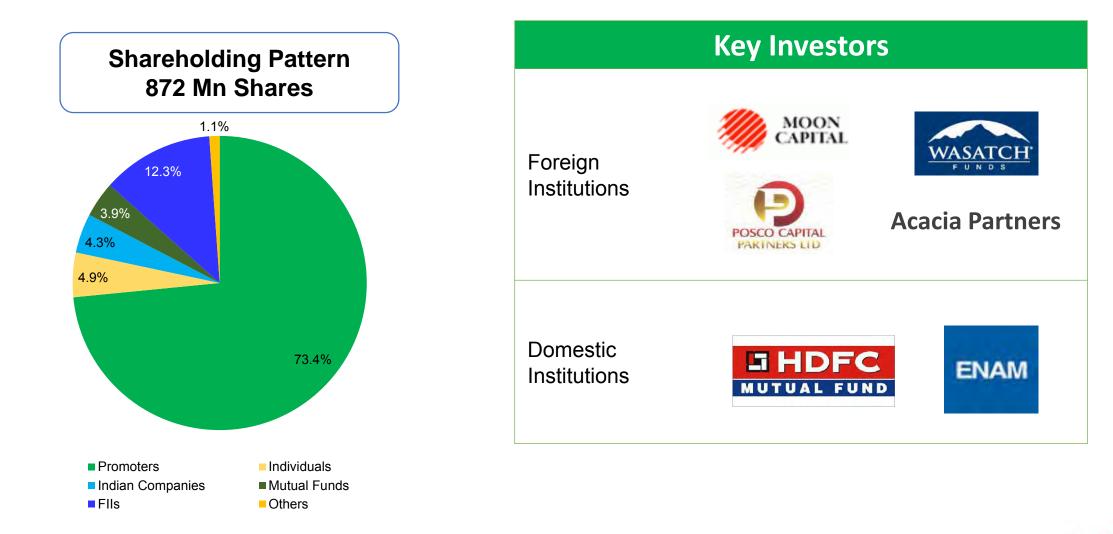








SITI Networks has a sizeable free float & institutional ownership



There has been fund infusion of INR6800 Mn by Promoters through OFCDs & Convertible Warrants in Last 2 years 10

Video and Broadband Technology Infrastructure

- 15 Digital Headends; Intra-city OFC and Coax Network of ~33,000 Kms covering ~ 580 locations ۰
- Transport of Digital CATV signals on 1.2 Gbps links across the country; 354 IP Points •
- Hybrid (DOCSIS+ GPON) Technology to offer Cable Broadband services ٠





NETWORK



11



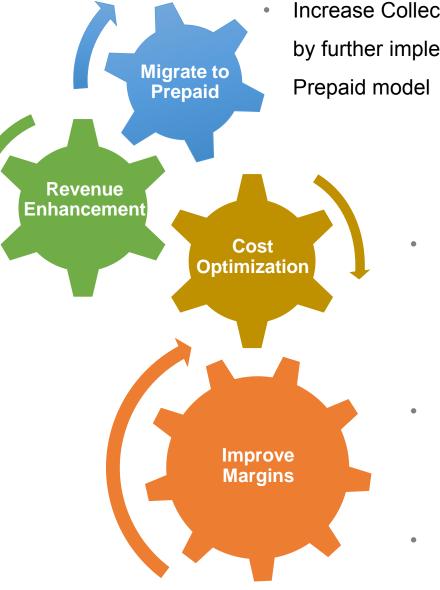
Strategy



Video Strategy



- **ARPU** enhancement across • phases
- Increase HD Subscriber base .
- Background work to gear up for . TRAI Tariff order is in progress
- Up-sell Broadband, HD, OTT and Video to customers



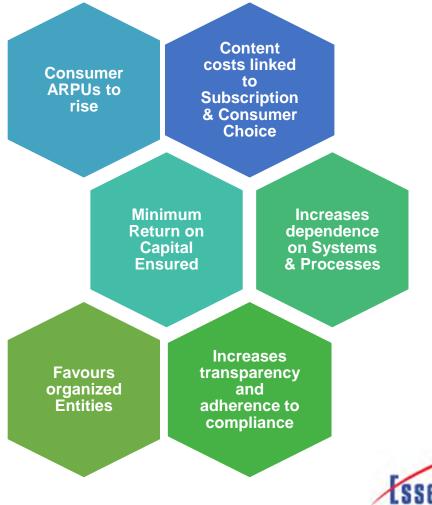
Increase Collection efficiency by further implementing

- Working with leading consultancy firm for outsourcing IT & Network services (MSP) for superior customer experience
- Improve extraction from low utilized IP based locations and exiting nonprofitable ones
- Increase Operational Efficiency

SITI well positioned to benefit from implementation of Tariff Order

Implementation of the network distribution model will shift the balance of power in favour of Distribution

- Subscribers pay Phase neutral Minimum Rental of INR130 for 100 FTA SD channels; Can take additional FTA
- channels in bundles of 25 channels for INR20 each
- True A-La-Carte: Discounts on Bouquets restricted to 15% of A-La-Carte price of Pay channels
- HD Channels priced at <=3 SD Price or Maximum price of Genre
- Broadcasters to provide 20% distribution fee for collection and remittance of subscription
- Marketing & placement fee retained
- Carriage capped @ 20 paisa & @ 40 paisa / subscriber/ channel/ month for SD & HD Channels respectively
 - >=5% to <10% 75% of Base to be charged.
 - >=10% to <15% 50% of Base to be charged.
 - >=15% to <20% 25% of Base to be charged.
 - >=20% No Carriage Fee to be charged







Financials & Operating Metrics





Exceeded Expectation on FY18 Key Metrices

Key Performance Indicators

Subscription revenue for FY18 at <u>Rs</u> <u>7,997mn</u>

Operational expenses for FY18 at <u>Rs</u> <u>11,019mn</u>

Operating EBITDA Margin improved significantly

Overall Collection Efficiency surpasses **<u>95%</u>** in Q4FY18

EBITDA (Excl. Activation) for FY18 at <u>Rs</u> <u>1508mn</u>

Vs FY17

41% increase in FY18 (7,997mn vs 5,690mn)

13% increase in FY18 (11,019mn vs 9754mn)

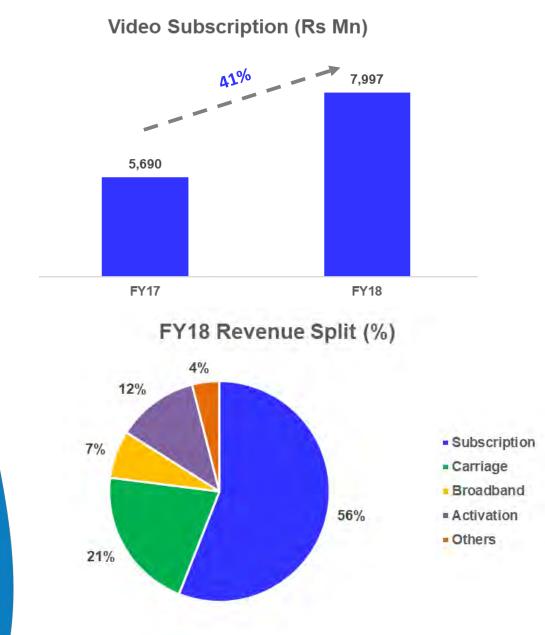
FY18 margin **Up by 2.1x** (12.0% vs 5.7%)

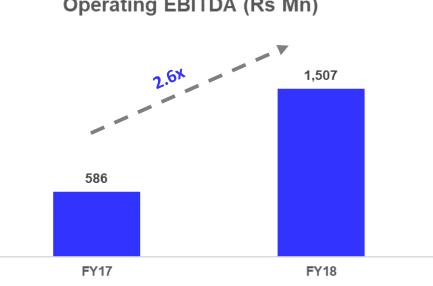
YoY increase in efficiency

2.6x increase in FY18 EBITDA (1507mn vs 586mn)



FY18 Trends: Robust Performance





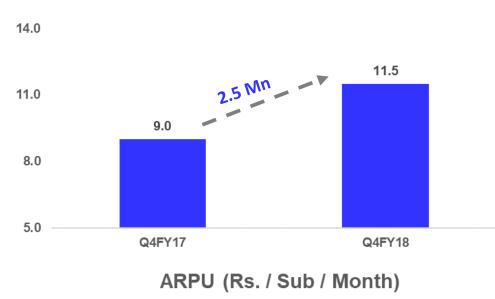
- Full Year Consolidated Revenues at Rs. 14,264 Mn and EBITDA at Rs. 3,245 Mn
- EBITDA Margins leap 2.1x from 5.7% to 12% ٠

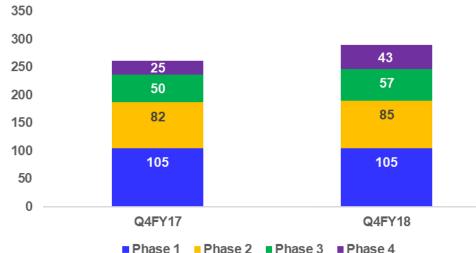


NETWORN

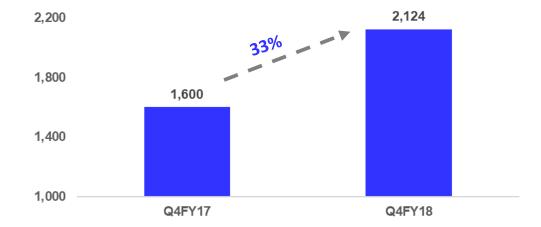
Video: Consistent improvement

Active Digital Subscribers (Mn)





Subscription Income (Rs. Mn)

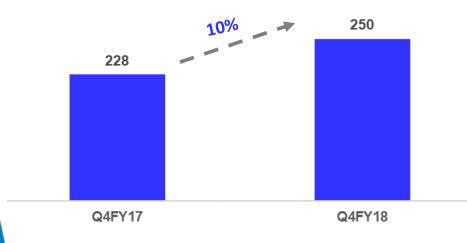


- Overall collection efficiency surpassing 95% in Q4FY18
- Subscription Revenue took a significant leap of 41% in FY18 to Rs 800 Cr

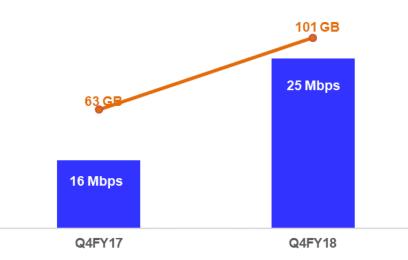


Broadband: Steady Growth

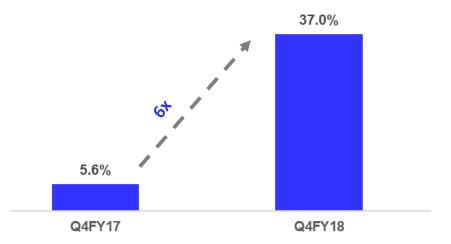
Broadband Subscribers (Lakhs)



Average Speed & Consumption Per Sub



% Base on Lock-in Plans



- 16.8 lakh Home Passes
- % Base on lock-in plans increased to 37% from 5.6%
- Blended Q4FY18 ARPU @ Rs.462

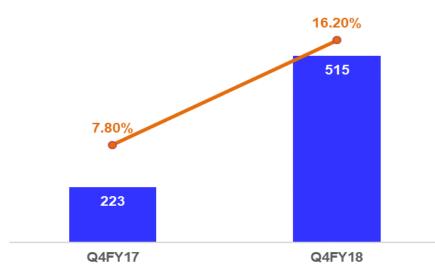




Improving Operational Performance sequentially (Consolidated)



Operating EBITDA (Rs Mn) & Margins (%)



- Operating EBITDA Margins significantly expanded by 900 bps YoY to 16.2% in Q4FY18
- Operating EBITDA improved significantly by 145% YoY to Rs 51.5 Cr

Key Initiatives

Harnessing operational Leverage

 Looking at improving utilization levels and sweating existing assets

Improving Monetization

 Proactive dunning, realignment of distributor policy and closer engagement with LCOs

IP location wise monitoring

 Identification and closure of Unsustainable locations running on IP Bandwidth

Inventory Control

 Under process to create centralized process for Inventory controls, movement and warehousing



Conference Call

On the 17th May 2018 for the Q4FY18 Results

SITI Networks Limited

On 17th May 2018, SITI Networks Limited (BSE: 532795, NSE: SITINET EQ) is due to announce its audited Financial Results for the Fourth Quarter and Fiscal Year 2018

After the conclusion of the Board Meeting and duly informing the Stock Exchanges the results would be made available on the Company's website: <u>www.sitinetworks.com</u>

To discuss the performance of the Company, a conference call has been scheduled on 17th May 2018

We take pleasure in inviting you to a discussion with the Senior Management of SITI Networks

We invite you to join the call and look forward to your participation. Early registration is encouraged. The operator will provide instructions on asking the question before and during the call.

Best Regards,

Ankit Saint

Date: 17th May 2018 Time: 06:00 PM (India Time); 08:30 PM (HK/SG Time) Call Leader: Ankit Saint

Call in Numbers (India): Primary Access Toll Number: +91 22 6280 1229 Secondary Access Toll Number: +91 22 7115 8130

Local Access Number

+91-7045671221 Available in - Ahmedabad, Bangalore, Chandigarh, Chennai, Gurgaon (NCR), Hyderabad, Kochi/Cochin, Kolkata, Lucknow, Pune. Accessible from all carriers.

Toll Free Call-in Numbers (International):

- USA 18667462133
- UK 08081011573
- Singapore 8001012045
- Hong Kong 800964448

Conference Code:

Please ask the operator for the "SITI NETWORKS" result call.





ZINDAGI KA NETWORK



Ankit Saint Investor Relations, SITI Networks Limited +91-120-452-6754 Ankit.Saint@siti.esselgroup.com