

SITI Networks Limited

Q4FY21 Investor Presentation

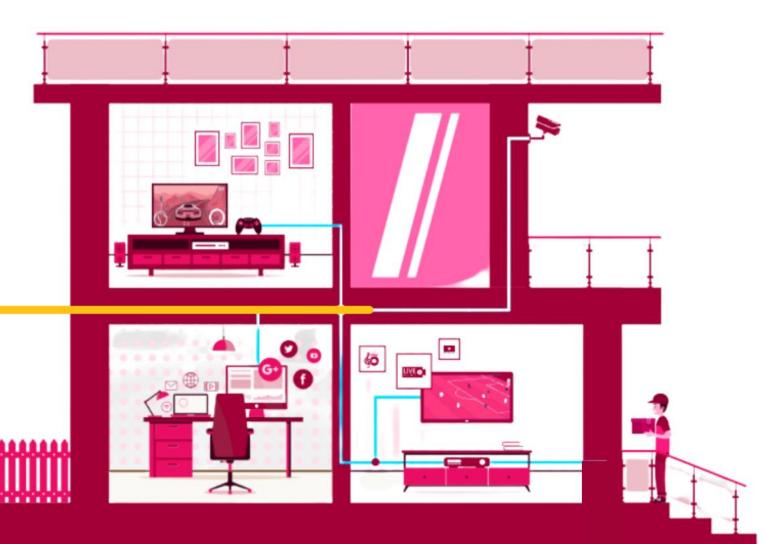
Formerly known as SITI Cable Network Limited BSE : 532795 | NSE : SITINET | Bloomberg : SCNL:IN | Reuters : SITI.NS www.sitinetworks.com



1



FUTURE -



Disclaimer



Some of the statements made in this presentation are forward-looking statements and are based on the current beliefs, assumptions ,expectations, estimates, objectives and projections of the directors and management of SITI Networks Limited (SITI Networks) about its business and the industry and markets in which it operates. These forward-looking statements include, without limitation, statements relating to revenues and earnings. The words "believe", "anticipate", "expect", "estimate", "intend", "project" and similar expressions are also intended to identify forward looking statements. These statements are not guarantee of future performance and are subject to risks, uncertainties and other factors, some of which are beyond the control of the Company and are difficult to predict. Consequently, actual results could differ materially from those expressed or forecast in the forward-looking statements as a result of, among other factors, changes in economic and market conditions, changes in the regulatory environment and other business and operational risks. SITI Networks does not undertake to update these forward-looking statements to reflect events or circumstances that may arise after publication.





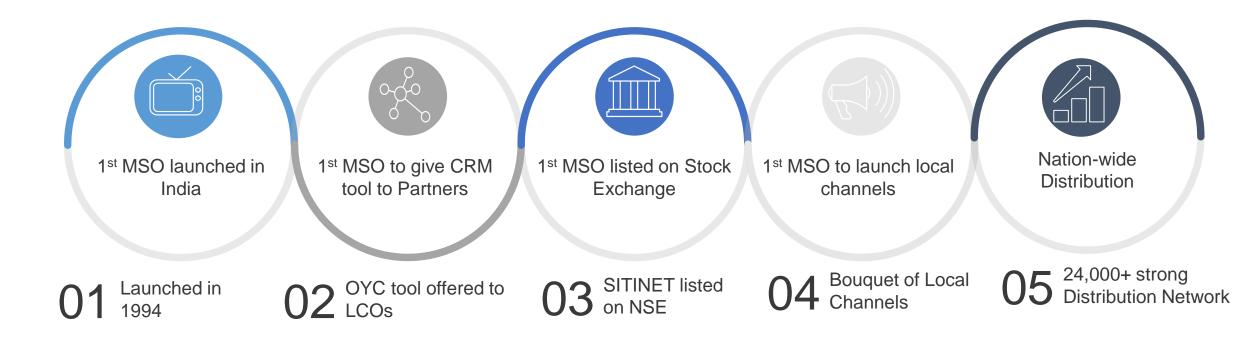
ZINDAGIKA NETWORK

- India's Leading Digital TV Network
- Present in 20+ States across India
- Footprint across 249+ districts 800 locations
- Delivering content to consumers 24/7

SITI Networks

India's Leading Digital TV Network







100%

Prepaid





Lakh High Definition Customers

24,000

Partners across India

79%

Base on DPO Packs

99%+

Digital Payments



Digital Video B2B ARPU exit Q3FY21

~33,000

Digital Headends

 $\mathbf{10}$

Kms Intra-city OFC & Coaxial Network



1.2

Gbps links for Pan-India Transport to carry Digital TV signals

DOCSIS+GPON

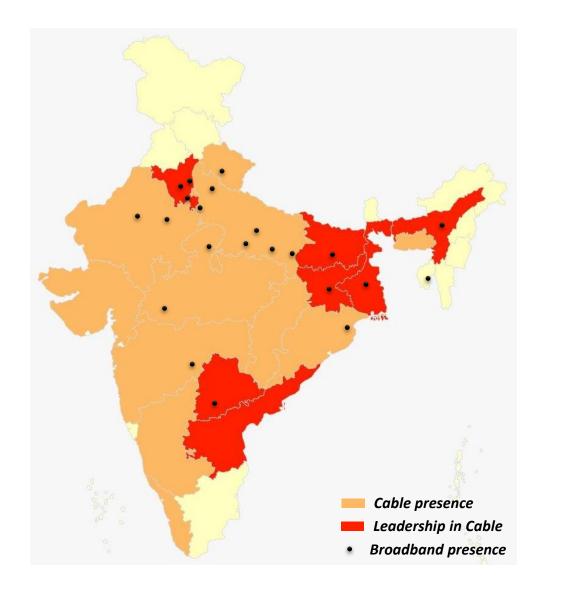
Hybrid Technology to offer Integrated Cable & Broadband Services

500

IP Points

Leading MSO with widespread presence in India





Leading Player in East India, Andhra Pradesh, Telangana & Haryana



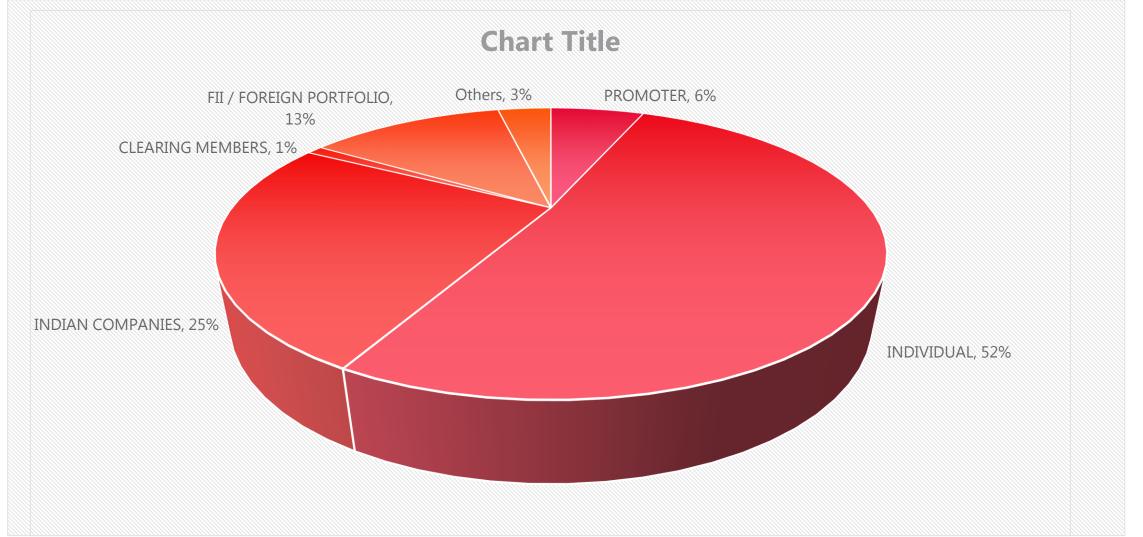
SITI Networks Competitive Advantage



01 India's largest MSO Presence across 800 locations	02 Using latest MPEG4 STBs Broadband through Hybrid (DOCSIS 2/3 & GPON) Network	03 OYC Subscriber Management System Conax CAS SAP Based systems Uniform commercial policies	04 In discussion with various service providers for creating value adds for SITI base	05 Professional Management Lean and Agile Organizational Structure Value unlocking: Consolidating MSOs
Country-wide Access	Superior Technology	Systems and Processes	Strategic Alliances	Efficient Execution



SITI Networks Sizeable Free Float & Institutional Ownership



NETWORK:

As of 31 Mar 2021 Others include HUF, Clearing Members, banks, trusts and NRIs

Technology Infrastructure Video & Broadband



- 10 Digital Headends; Intra-city OFC and Coax Network of ~33,000 Kms covering ~ 800 locations
- Transport of Digital CATV signals on 1.2 Gbps links across the country; ~500 IP Points
- Hybrid (DOCSIS+ GPON) Technology to offer Cable Broadband services





Financials & Operating Metrics



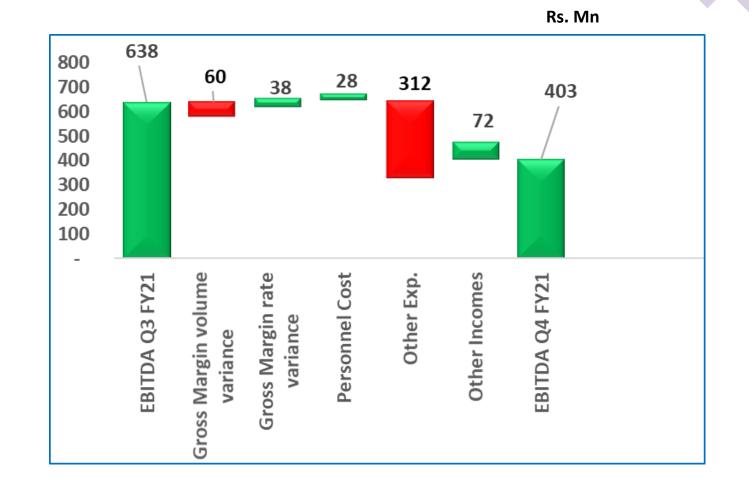
SITI Networks Consolidated results

NETWORKS

- Operating EBITDA stands at Rs. 403 Mn in Q4 FY 21
- Operating EBITDA Margin stands at 10.4% in Q4 FY 21
- Total Revenue¹ Rs. 3,875 Mn in Q4 FY 21
- Subscription Revenue stands at Rs. 2,514 Mn
- Broadband Revenue surged 20% y-o-y to Rs. 1,018 Mn

Q4 FY21 vs Q3 FY21 Consolidated Waterfall Analysis

 Gross Margin = Subscription + Placement/Marketing Income -Pay Channel – Marketing Cost







Thank You

Investor Relations, SITI Networks Limited investorrelations@siti.esselgroup.com





