

Registered & Corporate Office: Plot No. 72, H. No. 8-2-334/3 & 4, Road No. 5, Opp. SBI Executive Enclave, Banjara Hills,

Hyderabad - 500 034, Telangana, INDIA.
Tel : +91-40-2525 9999, Fax : +91-40-2525 9889

CIN: L24239TG1987PLC008066

Email: info@smspharma.com, www.smspharma.com

Date: 25th May, 2023

To,
The Manager,
Corporate Filings Department,
BSE Limited,
Phiroze Jeejeebhoy Towers,
Dalal Street,
Mumbai- 400 001

The Manager, Listing Compliance Department, National Stock Exchange of India Ltd. Exchange Plaza, Plot no. C/1, G Block, Bandra-Kurla Complex, Bandra (E), Mumbai - 400 051.

Security Code: 532815

Symbol: SMSPHARMA

Dear Sir/Madam,

Sub: Investor Presentation

Pursuant to Regulation 30 of the SEBI (Listing Obligations and Disclosure Requirements) Regulations 2015, we are enclosing here herewith a copy of investor presentation of the Company for the fourth quarter and financial year ended 31st March, 2023.

This Investor Presentation may also be accessed on the website of the Company at www.smspharma.com

Kindly take the same on record and disseminate on your website.

Thanking you Yours Faithfully

For SMS Pharmaceuticals Limited

Thirumalesh Tumma Company Secretary



Safe Harbour



This presentation and the accompanying slides (the "Presentation"), which have been prepared by **SMS Pharmaceuticals Limited** (the "Company"), have been prepared solely for information purposes and do not constitute any offer, recommendation or invitation to purchase or subscribe for any securities, and shall not form the basis or be relied on in connection with any contract or binding commitment whatsoever. No offering of securities of the Company will be made except by means of a statutory offering document containing detailed information about the Company.

This Presentation has been prepared by the Company based on information and data which the Company considers reliable, but the Company makes no representation or warranty, express or implied, whatsoever, and no reliance shall be placed on, the truth, accuracy, completeness, fairness and reasonableness of the contents of this Presentation. This Presentation may not be all inclusive and may not contain all of the information that you may consider material. Any liability in respect of the contents of, or any omission from, this Presentation is expressly excluded.

Certain matters discussed in this Presentation may contain statements regarding the Company's market opportunity and business prospects that are individually and collectively forward-looking statements. Such forward-looking statements are not guarantees of future performance and are subject to known and unknown risks, uncertainties and assumptions that are difficult to predict. These risks and uncertainties include, but are not limited to, the performance of the Indian economy and of the economies of various international markets, the performance of the industry in India and world-wide, competition, the company's ability to successfully implement its strategy, the Company's future levels of growth and expansion, technological implementation, changes and advancements, changes in revenue, income or cash flows, the Company's market preferences and its exposure to market risks, as well as other risks. The Company's actual results, levels of activity, performance or achievements could differ materially and adversely from results expressed in or implied by this Presentation. The Company assumes no obligation to update any forward-looking information contained in this Presentation. Any forward-looking statements and projections made by third parties included in this Presentation are not adopted by the Company and the Company is not responsible for such third-party statements and projections.



Table of Contents

Company Overview	04-20
Key Strategic Focus	21-27
Financial Highlights	28-33
Historical Performance at a Glance	34-38





Company Overview



Company at a Glance



Genesis

- A 30-years old research-driven company headquartered in Hyderabad.
- API focused company with 2 world class operating facilities in Hyderabad & Vizag, India.
- Backward-integrated with low dependency on imports for raw material

Integrated model

- 80% of the intermediates are consumed by the API in-house business. Low import dependency.
- JV with Spanish pharma giant Chemo Iberica S.A. for R&D
- Vertically integrated through VKT Pharmaceuticals Pvt. Ltd. -An Associate company for semi-finished and finished formulations

sms pharmaceuticals ltd.

CRAMS Business

- Engaged in providing quality alternative manufacturing destination to multinationals for their contract research and manufacturing needs.
- Installed Capacity: 1951 KL
- Top Customers: Mylan, Laurus, Pharmathen & Lupin
- Other Details: Huge manufacturing facility to support various range of APIs

Reach

- 800+ Customers
- 75+ Countries
- 40+ Products
- 80+ Regulatory Fillings
- 30+ Process Patents

API Business

- ~96% of revenue is derived through API business
- 40+ products spread across 14 therapeutic segments.
- Top therapeutic segments Anti-Diabetic, Anti-Ulcer, Anti-Migraine, ARV, Anti-Epileptic, Anti-Inflammatory & Anti-Erectile Dysfunction
- Global and Domestic leadership in key complex, specialized products like Famotidine, Rizatriptan Benzoate, Tadalafil, Sumatriptan Succinate, Itraconazole, Eletriptan HBr, Ibuprofen, Tenofavir, Ranolazine, Levetiracetam, Lamuvidine, Lamotrigine, Efavirenz & Sitagliptin.

Capacity Overview

- Hyderabad Plant:
 - Installed Capacity: 120 KL
 - Products: Famotidine, Rizatriptan Benzoate, Tadalafil, Sumatriptan Succinate, Itraconazole, Eletriptan HBr
- Visakhapatnam Plant:
 - Installed Capacity: 3,000 KL
 - Products: Ibuprofen, Tenofavir, Ranolazine, Levetiracetam, Lamuvidine, Lamotrigine, Efavirenz & Sitagliptin.
 - One of the largest single-block, single-product plant in Asia
- Certifications: USFDA, EUGMP, KFDA, CDCSO & PMDA

Transformation Over the Years



Diversification + Value-Addition + Expansion

Scaling Up

Became the largest manufacturer of Ranitidine API in the world

Acquisition

Acquired a facility to manufacture Niche and High value products to have a diversified portfolio.

Got Listed

SMS got listed on the NSE, BSE (Indian stock exchange) – Public Listed company.

Awards & Recognitions

Won the prestigious "Indian Pharma Bulk drug company of the year" award and "Best bulk drug export company of the year" award from Govt. of India

Way Forward

Successfully developed & commercialized Covid-19 treated APIs (Favipiravir & Remdesivir) in FY2022. FY2023: Commercialization of Anti-Diabetic products and Ibuprofen



Inception

SMS Pharma was started with a single unit-product facility

Recognition

Recognized by govt. of India with a Jawaharlal Silver rolling trophy for the best productivity of the year.

USFDA Audit

Faced our first USFDA audit (successfully); SMS API was Part of a Para IV filing from an MCN company.

Green Field Project

Started a green field project to build an API facility in more than 100 acres of Land.

Demerger

Demerged SMS group into 2 Entities – SMS Pharmaceuticals, SMS Lifesciences.

Highly Competent Team...To Drive the Future Growth





Mr. Ramesh Babu Potluri Chairman & MD

- Post-graduate Technocrat.
- Started his career in the year 1984 with Cheminor Drugs Limited (Group of Dr. Reddy's Limited Laboratory), Hyderabad.
- Played a key role in getting US FDA approval for Ibuprofen
- With his innovative skills and methodological approaches in R & D he developed cost effective Ibuprofen by using cyanide route.
- Acquired SMS
 Pharmaceuticals Limited in 1990 and became the Managing Director of the Company.



Mr. P. Sarath Kumar Director

- Founder partner of the Sarath & Associates.
- Chartered Accountant with about 26 years of standing in the Profession of Chartered Accountancy and Consulting.
- Bachelor of Law and Certified Fraud Examiner & Certified Forensic Accounting Professional.
- Advisor to C.I.D. of AP Police and Central Bureau of Investigation in investigation of major Economic Offence cases and is a Member of Multi Disciplinary Investigation team.



Sri Sarvepalli Srinivas
Director

- Holds a B.Com. Degree from the University of Delhi.
- Accomplished Business leader with 3+ decades of proven leadership experience in leading Public / Private Sector enterprises with decisive and forward thinking with a strong vision and strategic capability.
- 32+ years of experience in leading Public / Private Sectors)-National Handloom Development Corporation Ltd (NHDC) – Managing Director -National Textile Corporation Ltd (NTC) – Chairman & Managing Director.



Sri Sravan Kudravalli Director

- Commerce Graduate from Osmania University and a Fellow member of the Institute of Chartered Accountants of India.
- Partner in a reputed Chartered Accountancy firm and has experience in the area of Auditing, Accountancy, Company Law matter, Income Tax and Finance.
- Involved in handling Internal and Statutory Audits of various Public and Private Companies and Systems designing for clients.

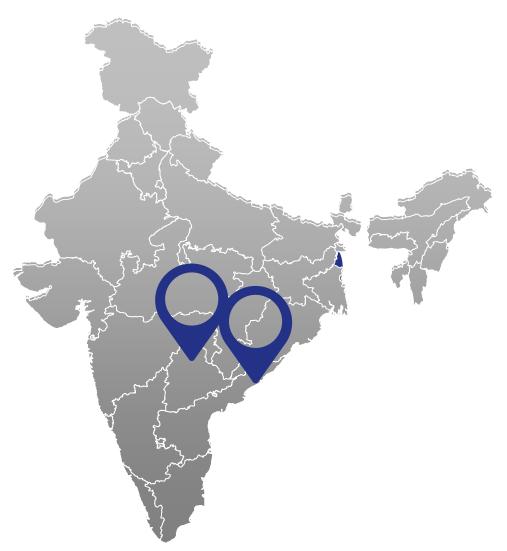


Mr. Vamsi Krishna Potluri Executive Director

- Bachelor's in Engineering in EEE from BITS Pilani Dubai Campus.
 And Masters in Engineering Management from Missouri University of Science & Technology-Rolla.
- Joined Ohm Labs the biggest manufacturing hub of Ranbaxy in US in the supply chain group and had hands on experience in managing the supply chain.
- Eldest son of Mr. Ramesh Babu Potluri, Chairman and Managing Director, SMS Pharmaceuticals Ltd.

State-of-the-art Manufacturing Facilities

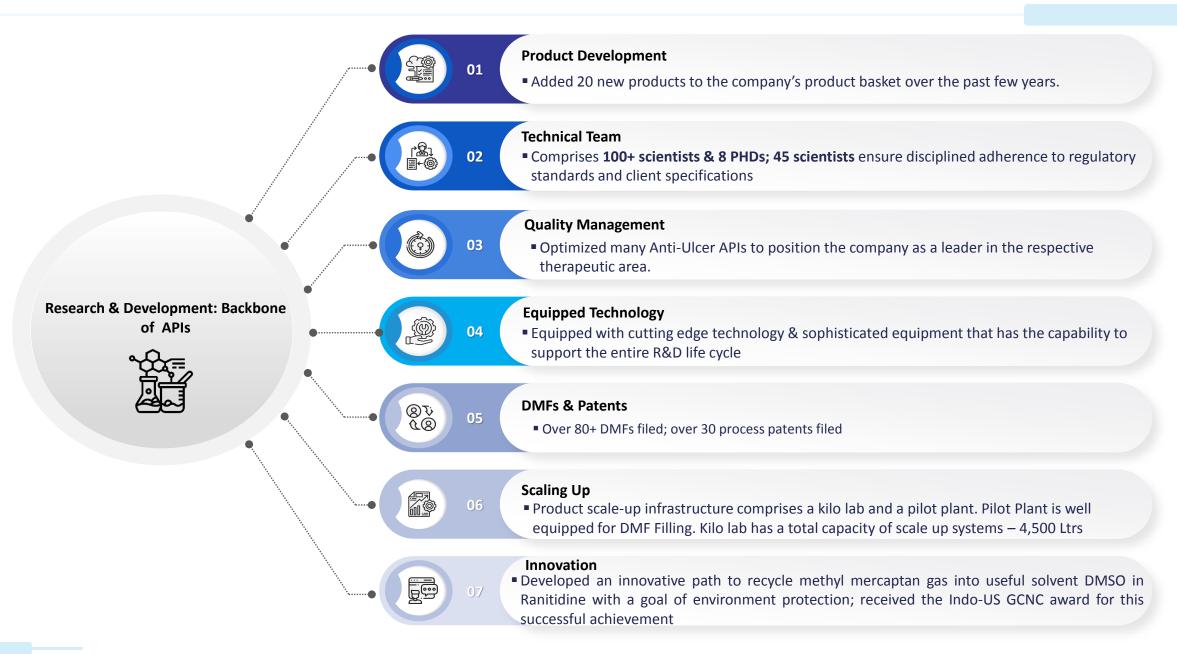




Particulars	Hyderabad	Visakhapatnam
Year of Establishment	2000	2010
Area (units in Sq. M)	Plant Area: 19,685 Built Up: 5,127	Plant Area: 3,45,007 Built Up: 39,704
Capacity	120KL	3,000 KL
Key Products	Famotidine, Rizatriptan Benzoate, Tadalafil, Sumatriptan Succinate, Itraconazole, Eletriptan HBr etc.	Ibuprofen, Tenofavir, Ranolazine, Levetiracetam, Lamuvidine, Lamotrigine, Efavirenz, Sitagliptin etc.
Regulatory Approvals	USFDA,EUGMP, KFDA,CDSCO,PMDA	USFDA,KFDA,CDSCO,PMDA
Key Features	 5 times approved by USFDA. Facility aligned for manufacturing niche small volume molecules. One of the largest exporter of Triptans 	 3 times approved by USFDA. Flagship, Multipurpose API manufacturing facility. Facility aligned for manufacturing niche large-volume molecules. Huge CMO facility to cater highly reputed clients Dedicated Ibuprofen largest single -block, single product plant in Asia

Strong Thrust on R&D





Self-reliant Manufacturing Plants











- > Pre-treatment plant capacity (MGF & Softner) 1750 Lts/ Hr.
 - DM Water generation by RO & EDI 1000 Lts / Hr.
 - DM Water Storage capacity 5000 Lts
- Power Generation by DG set 640 KV & 320 KV. Boilers 2Tons/Hr. & 3 Tons/Hr.
- ➤ Vacuum Pumps, Steam & Water jet ejectors & Nitrogen Plant 20 NM3/ Hr.

Particulars	No.
Total No. of Reactors	50
Minimum Size	50 L
Maximum Size	3,000 L
Total Capacity	57 KL
Glass Lined Reactors	17
SS Reactors	31
Hydro-generators	2
Distillation Still	1
Glass Flasks	5
SS Centrifuges	18
Rubber Lined Centrifuges	1
Dryers	16

...and a Wide Array of Manufacturing Capabilities

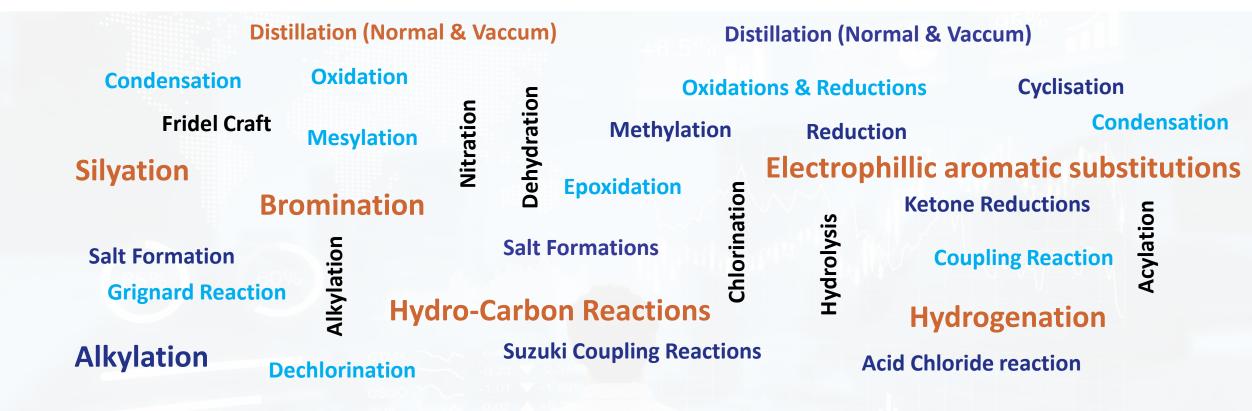


Equipment Name	МОС	Capacity (Min-Max)
Stainless steel Reactors	SS	50 L – 32 KL
Glass lined Reactors	MS-GL	63 L – 10 KL
Leaf Filters	SS	80 – 100 L
Nutsch Filters	SS	80 – 1500 L
Agitated Nutsche Filter Drier	SS	2500 – 15000 L
Sparkler Filter	SS	10-177 L
Centrifuges	SS	24" - 60"
Rotary Cone Vacuum Drier	SS & MS GL	200 L – 3000 L
Vacuum Tray Drier / Tray drier	SS	12 – 96 Trays
De-lumper	SS	1000 – 2000 Kg/Hr
Fluid Bed Drier	SS	300 – 500 Kg
Co-Mill	SS	500 – 750 Kg/Hr
Multi Mill	SS	50-300 Kg/Hr
Poly Gonal Blender	SS	150 L – 3 KL
Micronizer	SS	20 – 200 Kg/Hr
Micro Pulverizer	SS	50-250 Kg/Hr
Sifter	SS	100-500 Kg/Hr
Roller Compactor	SS	400 Kg/Hr

Note: SS – Stainless Steel , MS GL – Mild Steel Glass Lined

Supported by Comprehensive Chemicals and Process Capabilities...





- Minimum temperature as -105°C and maximum temperature as 170°C in the reactor while manufacturing of various products in our manufacturing plant.
- Capable to handle the above-mentioned reactions for various Active pharmaceutical ingredients of different therapeutic categories to human consumption manufactured on site.

...Resulting into Long Lasting Relationships with Marquee Clients



































Certifications











European Directorate for the Quality of Medicines & HealthCare & soins de santé







✓ Society Service





✓ Educational Infrastructure

✓ Empowering Differently Abled Children









✓ Sponsored & Constructed Z.P. High School at Poosapatriga Village, Andhra Pradesh







✓ Sponsored for Borewell drilling Chinthapalli Village, Andhra Pradesh





✓ Donation of Oxygen cylinders at Kopperla Village in aid of Covid 19 victims





✓ Sponsored & Constructed R.O water plant at Thammayapalem Viliage, Andhra Pradesh





- ✓ We also Donated INR 20 Lakh to the police force to support their selfless service during covid times.
- ✓ Extended financial support to Campus challenge





✓ Sponsored & Constructed: AP Balayogi Gurukulam, Kopperala, Vizinagaram, Andhra Pradesh







✓ Financial Sponsored to MPUP School, Ayyanapet, Vizianagaram, Andhra Pradesh





Awards/Accolades





Indo US NCGC Award

☐ First Indian pharma company to receive Indo-US GCNC award for adopting green chemistry practices





Pandit Jawaharlal Nehru Silver Rolling Trophy

■ Awarded Pandit Jawaharlal Nehru Silver Rolling Trophy for the best productivity effort in Andhra Pradesh





Bulk Drug Company of the Year

☐ India Pharma Bulk Drug Export Company of the Year Award from Government of India.





☐ Received the Indian Pharma Bulk Drug Company of the Year Award





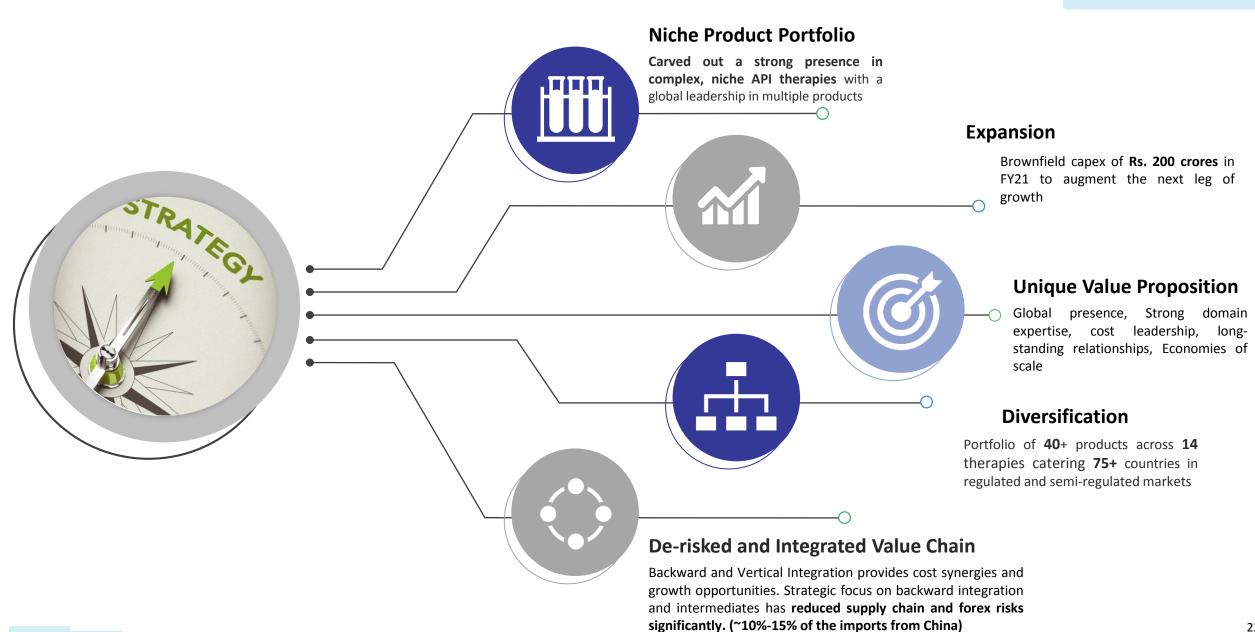


Key Strategies



Key Strategic Focus





Niche Product Portfolio



Leadership in Select High-Value, Complex APIs



API portfolio comprises of specialized and profitable products in niche therapeutic areas. Reflects the strong ability to foray into other high-value, niche and complex products



Currently developing multiple products every year across 14 therapeutic areas, which include High Value as well as High Volume Products



SMS Pharma has demonstrated an ability in the past to foray into new complex, profitable products and currently enjoys leadership position in multiple API molecules.



The company has presence in multiple margin-lucrative, non-commoditized therapeutic areas like ARV, Anti-Epileptic, Anti-Migraine, Anti-Anginal, etc.

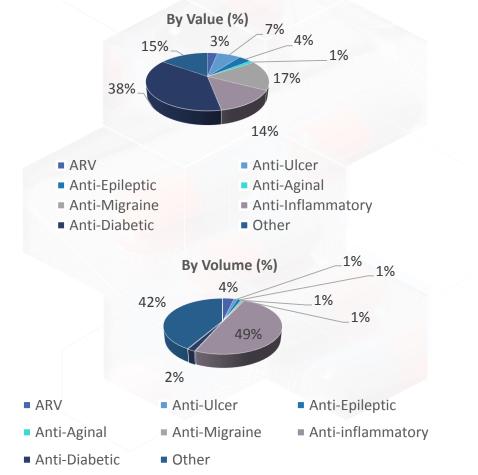


The company has an expertise in synthesis and R&D which can be leveraged to foray into complex API products and therapies



The company enjoys global leadership position across 10+ products across therapies.

Growing share of High Value Products



Expansion





With ~ Rs. 200 crores capex at Vishakhapatnam Facility in FY21, the company is fully geared up for the next level of growth.

- The brownfield capex is aimed towards capacity augmentation of multiple products and therapies.
- The incremental capacity addition through the capex is 1,300 KL, predominantly aimed towards Ibuprofen capacity expansion.
- With this capex, company is expected to be one of the largest Ibuprofen manufacturers globally.
- The company is also leveraging long-standing relationships, domain expertise and strong R&D knowledge to foray into new therapies, products and geographies
- Majority of the capex is funded through internal accruals and minimal debt, thus maintaining the robust Balance Sheet position.
- Higher margins and profitability ratios expected through operating leverage and incremental revenue.

Unique Value Proposition



Global Presence

~83% Exports Revenue (including deemed exports) in 75+ countries across 5 continents – Lower dependency on single country/region



Strong Domain Expertise

Promoters and Senior Management with a strong business pedigree and domain expertise in APIs and Intermediates – Alignment of interest of all internal stakeholders



Cost Leadership

From procurement to production till sales have a strong foundation and sound setup. Backward integration ensures costefficient manufacturing – **Higher Profitability**



Long-standing Relationships

Long standing relationships with suppliers and customers - Cost-efficient, consistent, sustainable raw material supply and revenue



Economies of Scale

Leadership position in key products, coupled with backward integration provides economies of scale – Lower Competitive Intensity & Higher Margins



Diversification



Well-diversified across Geographies, Markets, Therapies, Products and Customers = Risk Reduction and Multiple Growth Avenues



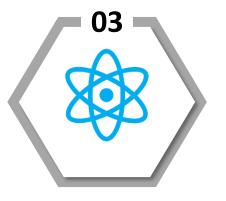
Geography

- Domestic Export mix at 17%:83% for FY23
- Presence across 75+ countries
- None of the region contributes more than
 2/3rd of the revenue, with
 Europe contributing the highest at ~47% of total sales



Markets

- Regulated Markets contributed
 ~76% of sales in FY23, with
 Spain being the highest at ~34%
- Semi- Regulated Markets contributed ~7% of sales in FY23, with Africa being the highest at ~3%
- Domestic Markets contributed
 ~17% of sales in FY23, with
 Lupin being the highest at ~10%.



API Therapies

- Top 5 therapies contributed ~84% of sales in FY23
- Anti Diabetic products contributed highest at 38% to sales in FY23
- Top 10 products contributed to 84% to sales in FY23
- Leaders in Domestic market in most of top 10 products



Customers

- Domestic: Largest client contributes ~10% of domestic sales whereas top 10 clients contribute ~66% in FY23.
- Exports: Largest client contributes ~39% of exports sales whereas top 10 clients contribute ~66% in FY23.

De-risked & Integrated Value Chain





Backward Integration

- Over the years, SMS Pharma has strategically invested in backward integration to be self-reliant and reduce supply chain risk.
 - 80% of the intermediates are consumed by the API in-house business.
 - Low dependency on China for raw material sourcing (~10% of the raw material sourced from China)





Verticle Integration

- Vertically integrated through VKT Pharmaceuticals Pvt. Ltd. - An Associate company
- VKT Pharma Private Limited is engaged in manufacture of formulations & semifinished formulations viz. pellets.
- Company holds 36.55% as on 31st March 2023 in VKT Pharma and balance is held by promoters which give the entire control in the manufacturing cycle.
- VKT Pharma gives an edge by saving costs
 & eliminating imports with respect to formulations.
- VKT has 6 approved ANDA's out of which 4 received in January 2022.

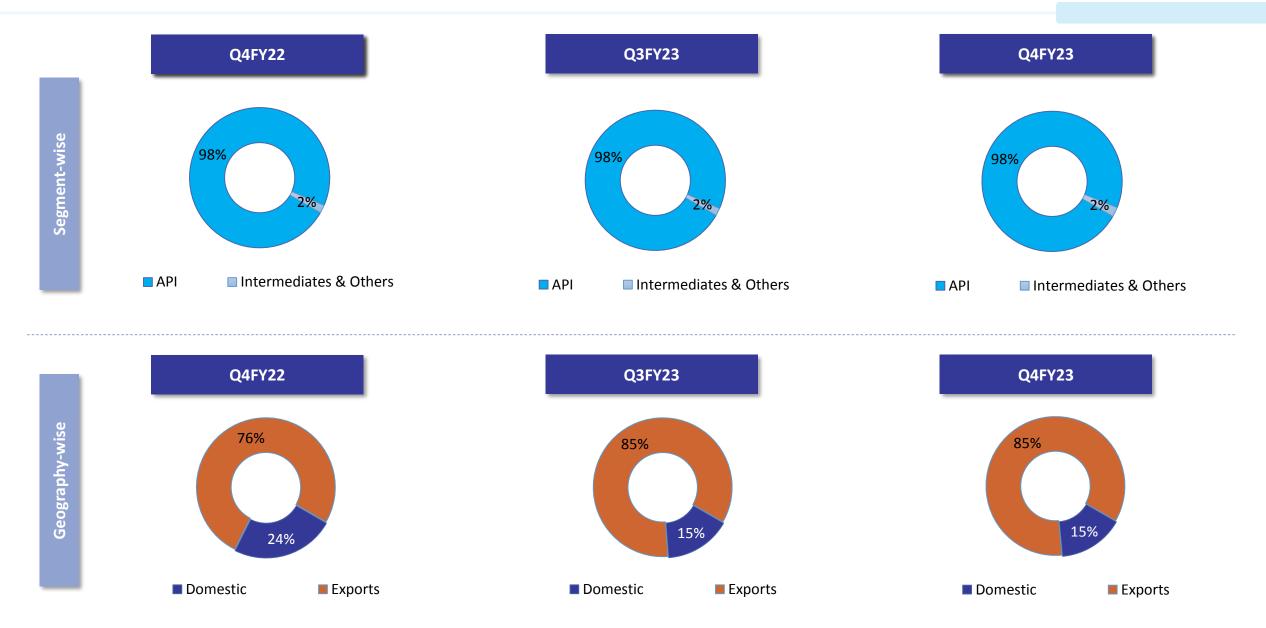


Financial Highlights



Consolidated Revenue Break-up – Quarterly





Consolidated Revenue Break-up – YTD

Domestic

Exports



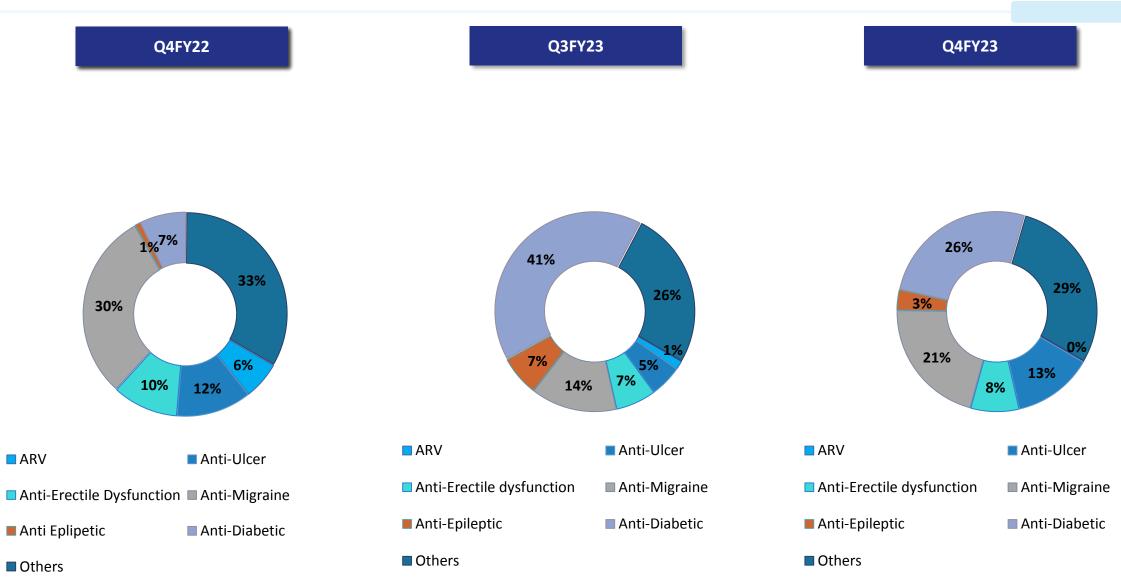


Domestic

Exports

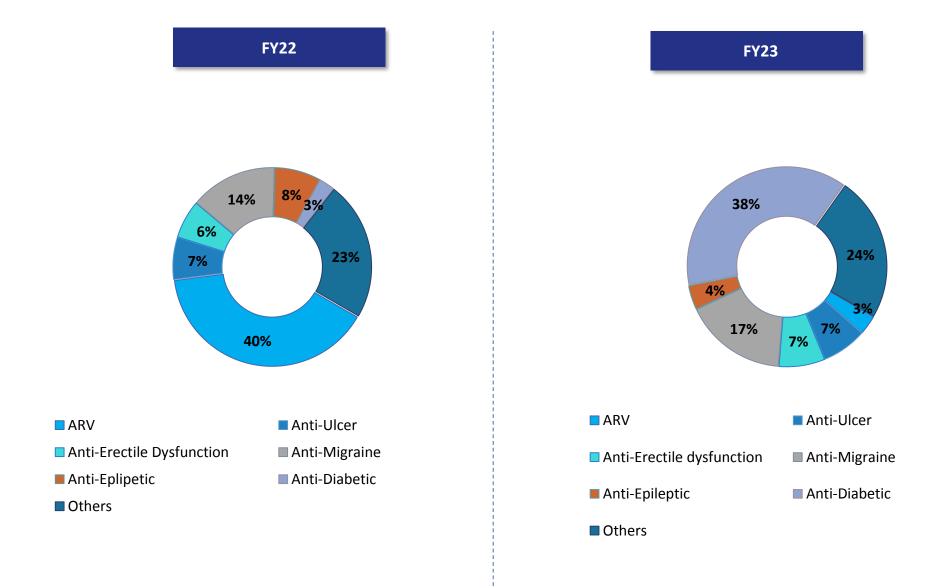
API Therapy-wise Revenue Break-up – Quarterly





API Therapy-wise Revenue Break-up — YTD





Consolidated Profit & Loss Statement



Particulars (Rs. Crores)	Q4 FY23	Q3FY23	QoQ%	Q4 FY22	YoY%	FY23	FY22	YoY%
Net Revenue from Operations	149.4	148.8	0%	60.9	145%	522.1	519.9	0%
Other Income	1.3	2.2		0.4		4.9	5.2	
Total Revenue	150.7	151.0		61.4		526.9	525.1	
COGS	86.5	97.4		33.6		335.8	275.5	
Gross Profit	64.2	53.6	20%	27.8	131%	191.1	249.6	-23%
Gross Margin (%)	43.0%	36.0%	691Bps	45.6%	-260Bps	36.6	48.0%	-1140Bps
Employee Expenses	15.8	13.6		13.8		55.0	51.0	
Other Expenses	23.9	19.3		18.0		76.7	79.1	
EBITDA	24.5	20.7	18%	-4.0	N.A.	59.4	119.5	-50%
EBITDA Margin (%)	16.4%	13.9%	246Bps	-6.6%	N.A.	11.4	23.0%	-1161bps
Finance Costs	5.9	5.9		4.3		21.9	18.9	
Depreciation	8.0	8.1		8.0		32.1	32.2	
PBT	10.6	6.7	59%	-16.3	N.A.	5.3	68.5	-92%
Taxes	2.6	1.4		-25.2		1.5	0.6	
Reported PAT	8.1	5.3	53%	8.9*	-9%	3.9	67.9*	-94%
Add: Share of Associate Profit / (Loss)	-1.9	-1.5		-2.7		-10.9	-5.7	
PAT After MI & Assoc.	6.2	3.8	65%	6.2	1%	-7.1	62.2	N.A.
PAT Margin	5.4%	3.5%	185Bps	14.6%	-921Bps	0.7%	13.1%	N.A.
EPS	0.73	0.44	66%	0.73	0%	-0.83	7.35	N.A.

^{*}Includes reversal of deferred tax liability amounting to Rs. 22.15 crores in Q4F22 and Rs. 14.30 crores in FY22.



Historical Performanc

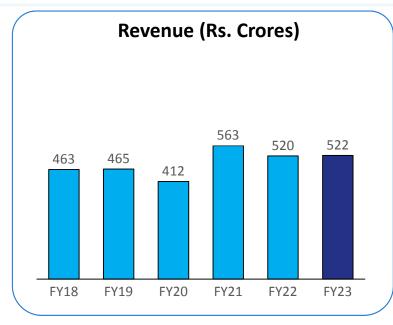
at a Glance

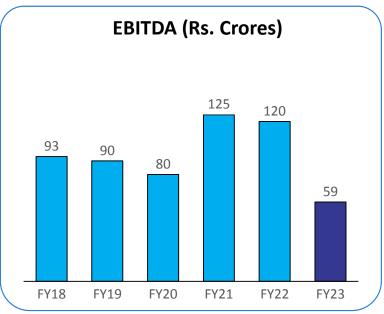


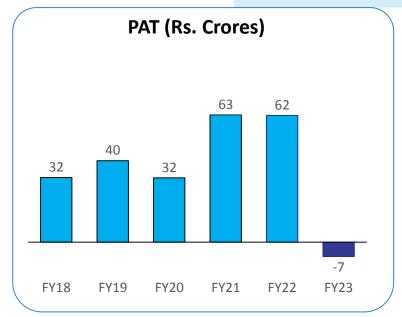
Historical Financial Performance

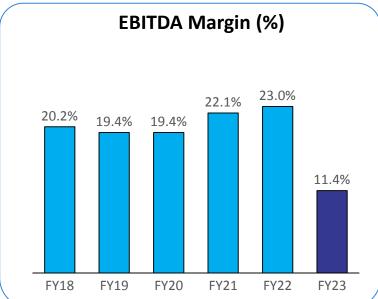


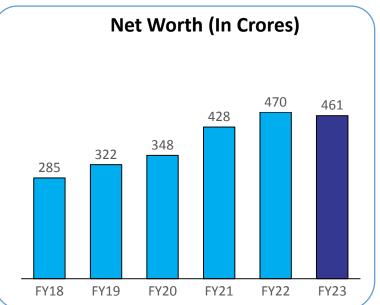
Consolidated

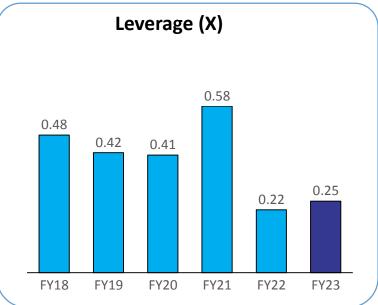












Consolidated Profit & Loss Statement



Particulars (Rs. crores)	FY23	FY22	FY21	FY20	FY19	FY18
Net Revenue from Operations	522.1	519.9	563.2	411.9	464.9	464.9
Other Income	4.9	5.2	3.5	5.1	3.4	2.4
COGS	335.8	275.5	340.0	246.4	292.7	289.9
Gross Profit	191.1	249.6	226.6	170.60	175.6	177.4
Gross Margin (%)	36.6%	48.0%	40.2%	41.4%	37.8%	38.2%
Employee Expenses	55.0	51.0	41.2	39.4	34.8	34.5
Other Expenses	76.7	79.1	60.9	46.3	46.5	48.8
EBITDA	59.4	119.5	124.6	85.0	93.5	95.72
EBITDA Margin (%)	11.4%	23.0%	22.1%	20.6%	20.1%	20.6%
Finance Costs	21.9	18.9	11.2	12.2	11.9	15.5
Depreciation	32.1	32.2	22.3	22.1	19.3	19.9
PBT before exceptional item	5.3	68.5	91.1	50.7	62.4	60.3
Exceptional Expense/(Gain)	0.0	0.0	0.0	0.0	0.0	0.0
Share in Profit/(loss) in JV and Associates	-10.9	-5.7	1.6	-1.1	-1.4	-8.7
РВТ	-5.6	62.8	92.7	49.6	61.0	51.6
Taxes	1.5	0.6	30.2	18.1	20.9	19.9
Reported PAT	-7.1	62.2	62.5	31.6	40.1	31.7
Cash PAT	25.1	94.4	84.8	53.6	59.4	51.6
PAT Margin (%)	0.7%	13.1%	11.1%	7.7%	8.6%	6.8%
Earnings Per Share (EPS)	-0.83	7.35	7.39	3.73	4.73	3.75

Consolidated Balance Sheet



Equities & Liabilities (Rs. crores)	FY23	FY22	FY21	FY20	FY19	FY18
Equity						
Equity Share capital	8.5	8.5	8.5	8.5	8.5	8.5
Other Equity	452.0	461.8	402.0	339.8	313.5	276.0
Non Controlling Interest	0.0	0.0	0.0	0.0	0.0	0.0
Total Equity	460.6	470.3	410.5	348.2	321.9	284.5
Financial liabilities						
(i) Borrowings	121.1	149.5	147.8	68.2	62.2	71.4
(ii) Other Financial liabilities	0.6	2.1	4.1	4.8	0.0	0.0
Other non current Liability	0.0	0.0	0.0	0.0	0.0	0.0
Deferred tax liabilities (Net)	41.0	39.6	53.9	39.7	30.6	23.0
Provisions	1.4	1.6	1.8	1.7	1.5	2.2
Total Non Current Liabilities	164.2	192.8	207.6	114.5	94.3	96.6
Financial liabilities						
(i) Borrowings	131.4	110.6	70.9	61.2	70.8	58.4
(ii) Lease Liabilities	0.9	1.0	0.0	0.0	0.0	0.0
(iii) Trade Payables	113.2	72.9	65.4	44.5	47.7	38.7
(iii) Other financial liabilities	5.5	6.8	48.80	28.4	13.0	17.5
Provisions	1.0	1.0	0.8	0.7	0.7	0.7
Other current liabilities	2.9	4.2	8.2	10.4	10.4	5.9
Current tax liabilities (Net)	0.0	0.0	0.0	0.0	0.0	0.0
Total Current Liabilities	254.9	196.5	194.1	145.2	142.5	121.5
Total Equity and Liabilities	879.6	859.6	812.20	607.9	558.8	502.5

Assets (Rs. crores)	FY23	FY22	FY21	FY20	FY19	FY18
Non Current assets						
Property, Plant and Equipment	409.5	434.1	452.3	275.2	280.1	278.9
Capital work in progress	33.2	11.0	6.7	42.1	18.3	8.2
Intangible assets	1.5	1.4	1.6	0.8	1.1	0.4
Right to use assets	1.1	2.6	3.6	4.5	0.0	0.0
Financial Assets	0.0	0.0	0.0	0.0	0.0	0.0
(i) Investments	10.5	21.5	27.3	25.8	27.0	28.4
(ii) Other Financial Assets	7.6	7.6	5.8	5.6	5.6	4.4
Deferred Tax Assets (net)	0.0	0.0	0.0	0.0	0.0	0.0
Other non-current assets	5.6	4.3	5.6	35.1	19.1	13.8
Total Non Current Assets	469.0	482.5	502.9	389.1	351.2	334.0
Current Assets						
Inventories	223.5	251.1	137.8	129.2	136.4	107.5
Financial Assets	0.0	0.0	0.0	0.0	0.0	0.0
Investments	0.0	0.0	0.0	0.0	0.0	0.0
(i) Trade receivables	148.3	48.5	105.7	48.8	26.0	24.1
(ii) Cash and Bank Balances	7.4	46.5	40.4	9.5	14.8	12.6
(iii) Bank Balances & Financial Assets	6.6	2.9	0.4	0.4	0.3	0.6
Current Tax Assets(Net)	5.8	4.5	3.0	3.1	0.4	0.0
Other current assets	19.0	23.5	22.0	27.8	29.6	23.6
Total Current Assets	410.6	377.1	309.3	218.8	207.6	168.5
Non current Asset held for sale		0.0	0.0	0	0.0	0.0
Total Assets	879.6	859.6	812.2	607.9	558.8	502.5

Consolidated Cashflow Statement



Particulars (Rs. crores)	FY23	FY22	FY21	FY20	FY19	FY18
Net Profit before Tax and Extraordinary items	5.4	68.5	91.1	50.8	62.4	60.3
Adjustments for: Non Cash Items / Other Investment or Financial Items	53.0	49.9	27.8	28.7	26.8	31.1
Operating profit before working capital changes	58.3	118.4	118.9	79.4	89.2	91.4
Changes in working capital	-31.3	-58.4	-12.4	-27.6	-26.0	-48.5
Cash generated from Operations	27.1	60.0	106.5	51.8	63.1	43.0
Direct taxes paid (net of refund)	-4.6	-14.9	16.0	12.1	13.4	11.1
Net Cash from Operating Activities	22.5	45.1	90.5	39.7	49.8	31.8
Net Cash from Investing Activities	-29.7	-27.2	-151.6	-42.6	-34.7	-16.6
Net Cash from Financing Activities	-32.0	-11.8	92.0	-2.4	-12.9	-14.9
Net Decrease in Cash and Cash equivalents	-39.2	6.2	30.9	-5.3	2.2	0.3
Add: Cash & Cash equivalents at the beginning of the period	46.6	40.4	9.5	14.8	12.6	12.3
Cash & Cash equivalents at the end of the period	7.4	46.6	40.4	9.5	14.8	12.6





Company:



CIN: L24239TG1987PLC008066

Mr. Thirumalesh Tumma

Email: complianceofficer@smspharma.com

Contact no.: +91 9100123244

www.smspharma.com

Investor Relations Advisor:

SGA Strategic Growth Advisors

CIN: U74140MH2010PTC204285

