J. Kumar Infraprojects Ltd. We dream ... So we achieve...

Regd. Off.: 16-A, Andheri Industrial Estate, Veera Desai Road, Andheri (W), Mumbai - 400053. INDIA Ph.: +91-22-6774 3555. Fax+91-22-2673 0814. E-mail : info@jkumar.com Website : www.jkumar.com CIN No. : L74210MH1999PLC122886

10TH November 2020

The General Manager Department of Corporate Services Bombay Stock Exchange Ltd Mumbai Samachar Marg Mumbai - 400 001 Fax: 2272 2037 / 39 /41/61 The Listing Department National Stock Exchange of India Ltd Exchange Plaza, Plot No.C/1, G- Block Bandra- Kurla Complex, Bandra East Mumbai-400 051 Fax No.26598237/8238

Scrip Code: JKIL/532940

Sub: Regulation 30 of the SEBI (Listing Obligations and Disclosure Requirements) Regulations, 2015 (Listing Regulation)

Pursuant to the provisions of Regulation 30 of the Listing Regulation, please find enclosed herewith the Investor Presentation for the Unaudited Financial Result of the Company for the quarter and half year ended September 30, 2020

We would request you to please take note of the same.

Yours faithfully,

For J. Kumar Infraprojects Ltd


Poornima Reddy **Company Secretary**





















J. Kumar Infraprojects Ltd.

We dream... So we achieve....



November 2020



Safe Harbor



This presentation and the accompanying slides (the "Presentation"), which have been prepared by J. Kumar Infra Projects Ltd. (the "Company"), have been prepared solely for information purposes and do not constitute any offer, recommendation or invitation to purchase or subscribe for any securities, and shall not form the basis or be relied on in connection with any contract or binding commitment whatsoever. No offering of securities of the Company will be made except by means of a statutory offering document containing detailed information about the Company.

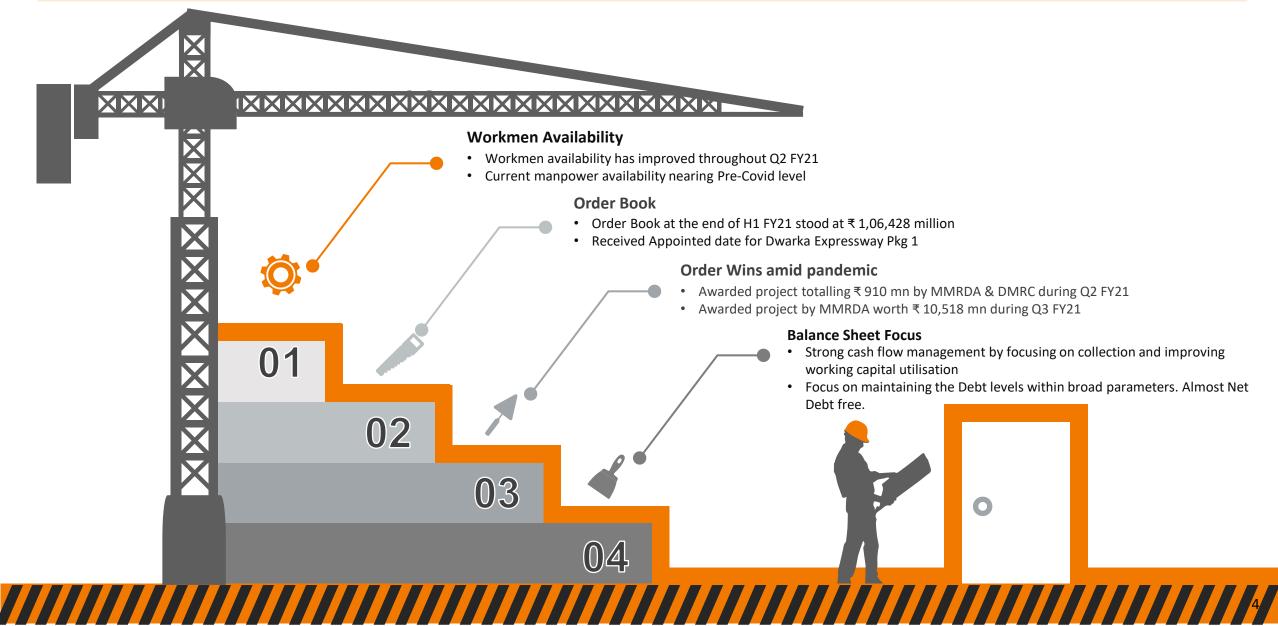
This Presentation has been prepared by the Company based on information and data which the Company considers reliable, but the Company makes no representation or warranty, express or implied, whatsoever, and no reliance shall be placed on, the truth, accuracy, completeness, fairness and reasonableness of the contents of this Presentation. This Presentation may not be all inclusive and may not contain all of the information that you may consider material. Any liability in respect of the contents of, or any omission from, this Presentation is expressly excluded.

This presentation contains certain forward looking statements concerning the Company's future business prospects and business profitability, which are subject to a number of risks and uncertainties and the actual results could materially differ from those in such forward looking statements. The risks and uncertainties relating to these statements include, but are not limited to, risks and uncertainties regarding fluctuations in earnings, our ability to manage growth, competition (both domestic and international), economic growth in India and abroad, ability to attract and retain highly skilled professionals, time and cost over runs on contracts, our ability to manage our international operations, government policies and actions regulations, interest and other fiscal costs generally prevailing in the economy. The Company does not undertake to make any announcement in case any of these forward looking statements become materially incorrect in future or update any forward looking statements made from time to time by or on behalf of the Company.



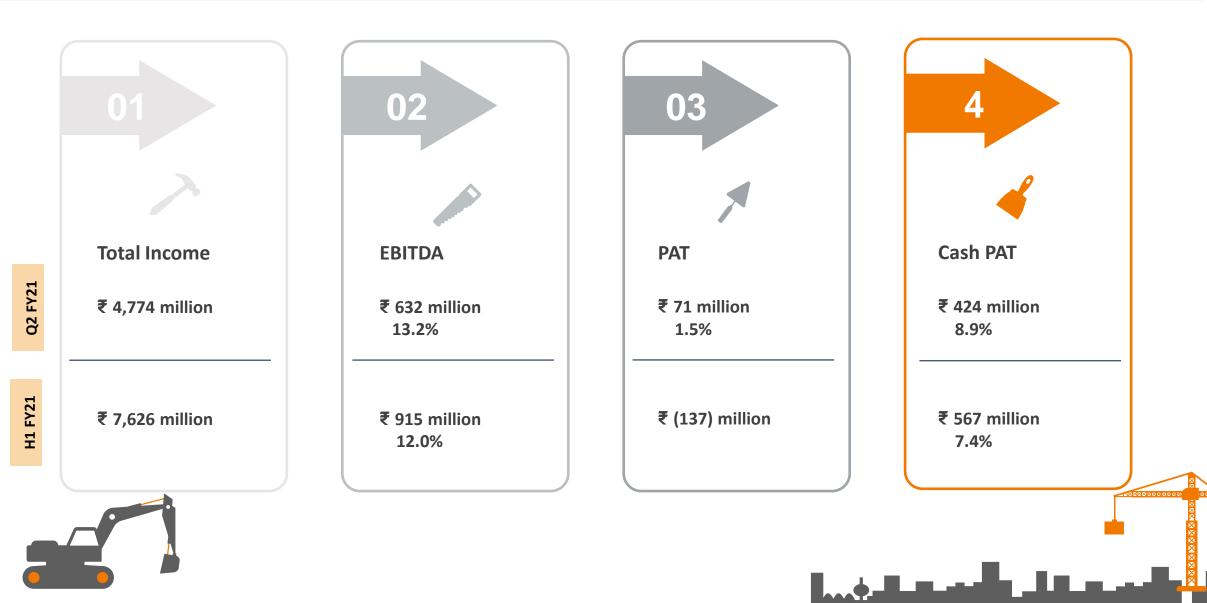
Business Update & Outlook





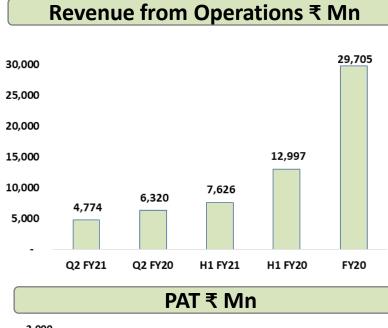
KEY FINANCIAL HIGHLIGHTS



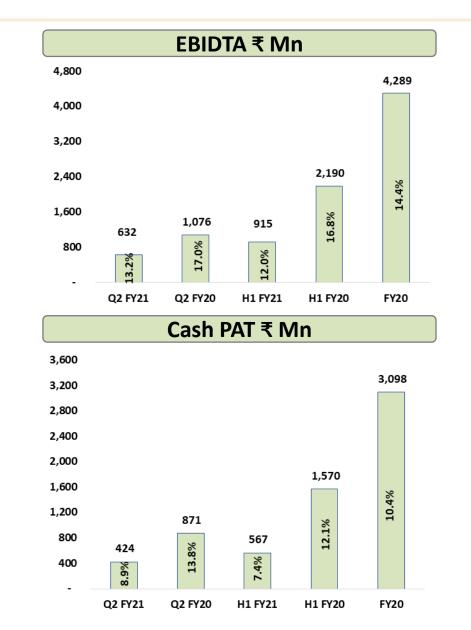


PERFORMANCE HIGHLIGHTS Q2 & H1 FY21





2,000 1,836 1,750 1,500 1,250 968 1,000 6.2% 750 559 7.4% 500 71 8.8% (1.8)% 250 1.5% H1 FY21 Q2 FY21 Q2 FY20 H1 FY20 FY20 (250) (137)



6

FINANCIAL Q2 FY21 & H1 FY21



| Particulars (₹ In Mn) | Q2 FY21 | Q2 FY20 | Y-O-Y | Q1 FY21 | H1 FY21 | H1 FY20 | Y-O-Y | FY20 |
|---------------------------|---------|----------------|-------|---------|---------|---------|-------|--------|
| Revenue from Operations | 4,774 | 6,320 | -24% | 2,853 | 7,626 | 12,997 | -41% | 29,705 |
| Cost of Material Consumed | 2,745 | 3 <i>,</i> 567 | | 1,683 | 4,429 | 7,614 | | 18,169 |
| Employee Expenses | 503 | 690 | | 353 | 856 | 1,323 | | 2,987 |
| Other Expenses | 893 | 987 | | 533 | 1,426 | 1,870 | | 4,260 |
| EBIDTA | 632 | 1,076 | -41% | 283 | 915 | 2,190 | -58% | 4,289 |
| EBIDTA Margin | 13.2% | 17.0% | | 9.9% | 12.0% | 16.8% | | 14.4% |
| Other Income | 59 | 58 | | 61 | 120 | 114 | | 283 |
| Depreciation | 353 | 312 | | 350 | 704 | 601 | | 1,263 |
| EBIT | 338 | 822 | -59% | (7) | 331 | 1,702 | -81% | 3,310 |
| EBIT Margin | 7.1% | 13.0% | | -0.2% | 4.3% | 13.1% | | 11.1% |
| Finance Cost | 239 | 251 | | 268 | 507 | 512 | | 977 |
| Profit before Tax | 99 | 571 | -83% | (275) | (176) | 1,190 | | 2,333 |
| PBT Margin | 2.1% | 9.0% | | -9.6% | -2.3% | 9.2% | | 7.9% |
| Тах | 28 | 12 | | (67) | -39 | 222 | | 497 |
| PAT | 71 | 559 | -87% | (208) | (137) | 968 | -114% | 1,836 |
| PAT Margin % | 1.5% | 8.8% | | -7.3% | -1.8% | 7.4% | | 6.2% |
| Cash PAT | 424 | 871 | -51% | 142 | 567 | 1,570 | -64% | 3,098 |
| Cash PAT Margin % | 8.9% | 13.8% | | 5.0% | 7.4% | 12.1% | | 10.4% |

BALANCE SHEET AS AT SEPTEMBER 30, 2020



| Particulars (7 in Mn) | As at | As at |
|--|----------|----------|
| Particulars (₹ in Mn) | Sep 2020 | Mar 2020 |
| ASSETS | - | |
| | | |
| Non-Current Assets | | |
| Property, plant and equipment | 7,978 | 8,545 |
| Capital work-in-progress | 980 | 987 |
| Financial Assets | | |
| Investments | 9 | 12 |
| Other Financial Assets | 2,526 | 3,003 |
| Other Non Current Assets | 638 | 484 |
| Sub-total - Non-Current Assets | 12,132 | 13,031 |
| Current Assets | | |
| Inventories | 2,885 | 3,126 |
| Financial Assets | 2,000 | 0,220 |
| Trade Receivables | 5,446 | 6,448 |
| Cash and Cash Equivalents | 521 | 591 |
| Bank balances other than Cash and Cash equivalents | 4,459 | 4,359 |
| Loans | 104 | 105 |
| Other Financial Assets | 539 | 660 |
| Other Current Assets | 8,018 | 8,475 |
| Sub-total - Current Assets | 21,973 | 23,764 |
| | | |
| TOTAL - ASSETS | 34,104 | 36,795 |

| Particulars (₹ in Mn) | As at Sep 2020 | As at Mar 2020 |
|-------------------------------------|-------------------|-------------------|
| EQUITY AND LIABILITIES | | |
| | | |
| Equity | | |
| Equity Share Capital | 378 | 378 |
| Other Equity | 17,713 | 17,931 |
| Sub-total - Shareholders' funds | 18,091 | 18,310 |
| | | |
| IABILITIES | | |
| Non-Current Liabilities | | |
| inancial Liabilities | | |
| Borrowings | 779 | 978 |
| Lease Liability | 150 | 192 |
| Provisions | - | 9 |
| Deferred Tax Liabilities (Net) | 223 | 274 |
| Sub-total - Non-Current Liabilities | 1,152 | 1,452 |
| | | |
| Current Liabilities | | |
| -inancial Liabilities | | |
| Borrowings | 4,222 | 4,787 |
| Trade Payables | 2,957 | 4,604 |
| Lease Liabilities | 125 | 146 |
| Other Financial Liabilities | 3,180 | 3,655 |
| Other Current Liabilities | 4,377 | 3,841 |
| Sub-total - Current Liabilities | 14,861 | 17,033 |
| | | |
| TOTAL - EQUITY AND LIABILITIES | 34,104 | 36,795 |

Cash Flow Statement



| Particulars (₹ In Mn) | H1 FY21 | H1 FY20 |
|---|---------|---------|
| | | |
| PBT | (176) | 1,190 |
| Adjustments | 1,104 | 1,010 |
| Operating profit before working capital changes | 928 | 2,199 |
| Changes in working capital | 648 | (1,244 |
| Cash generated from operations | 1,576 | 956 |
| Direct taxes paid (net of refund) | (161) | (298 |
| Net Cash from Operating Activities | 1,414 | 657 |
| Net Cash from Investing Activities | (19) | (392 |
| Net Cash from Financing Activities | (1,465) | (444) |
| Net Change in cash and cash equivalents | (70) | (179 |
| Opening Cash Balance | 591 | 704 |
| Closing Cash Balance | 521 | 525 |

CORPORATE OVERVIEW



INCORPORATION

Incorporated in the year 1999 under the visionary leadership of Mr. Jagdishkumar M. Gupta, to undertake specialized construction work on EPC basis, while maintaining asset lite business model.

CAPABILITIES

Timely completion, ability to undertake complex project and delivering quality to the satisfaction of the client is what we take pride in. Within 2 decades of our existence, we have developed a niche in the field of Urban Infrastructure. We are today amongst few construction companies qualified to undertake large Metro Projects.

FINANCIAL DISCIPLINE

Rated "IND A+/Stable" for Fund based limit and "IND A1" for non-fund based limit. A improving net debt equity ratio of ~0.05 as on September 30, 2020, reinforces our commitment towards financial discipline.

EQUIPMENT BANK

Our Company owns a large fleet of construction equipment and machinery including 7 Tunnel Boring Machines, 44 hydraulic piling rigs and 2 Straddle Carriers. A technology focussed company, we continuously invest in cutting edge technologies to enhance our service offerings.

2

4

6

TRACK RECORD

We have a track record of efficaciously completing 85+ projects, demonstrating our operation efficiency and capability to undertake complex projects.

OUR PRESENCE

With established presence in major states namely Maharashtra, Delhi, Gujarat, Rajasthan and Uttar Pradesh, we are on continuous lookout for opportunity to expand in other part of the country. It's our endeavor to be a Company with a PAN India presence

FY20 has been memorable one and has positively emerged as a year of many 'firsts'. We ended the FY 20 on a bright note, as we created the milestone of ₹ 2,970 Crores in revenue, ₹ 184 Crores in PAT and ₹ 11,644 Crores in order book

PERFORMANCE

"Responsible bidding, better planning and efficient resource deployment.... the way we do business "


Shaping Modern India

5

3

CORPORATE OVERVIEW





WORK WE DO



Metro

- Metros Elevated
- Metros Underground
- Metro Station & Depot

Flyovers, Bridges & Roads

- Flyovers, Bridges & Roads
- Pedestrian Subways
- Airport Runways

Civil & Others

- Hospital/Medical College
- Railway Terminus & Station
- Commercial Building
- Sports Complex
- Other Civil Constructions









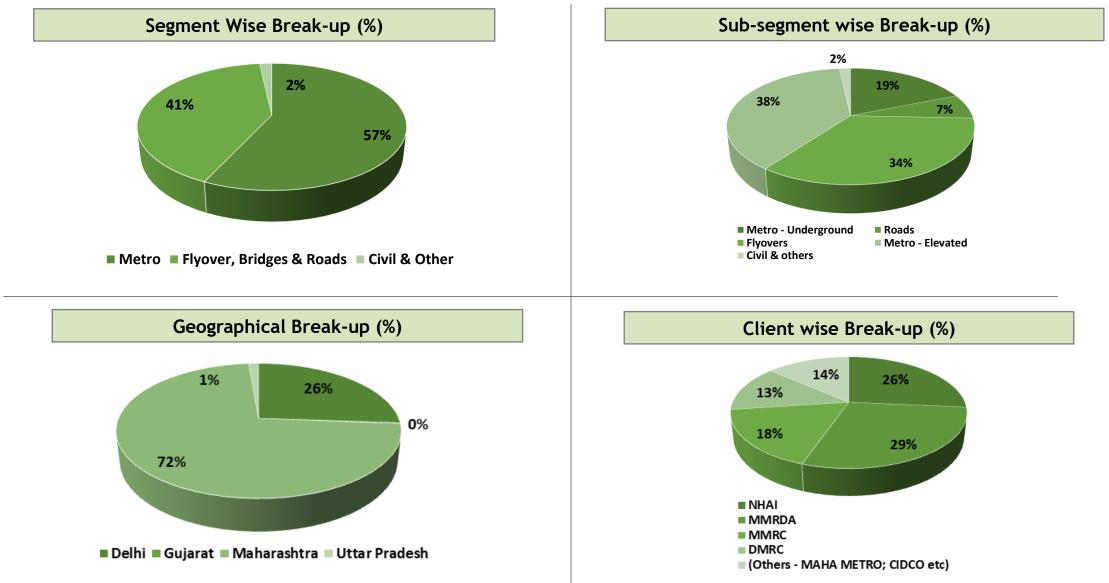






ORDER BOOK BREAKUP AS ON SEPTEMBER 30, 2020





ORDER BOOK POSITION AS ON SEPTEMBER 30, 2020



| Name of the Project | Sub Segment | Client Name | Order Backlog (₹ mn) | Name of the Project | Sub Segment | Client Name | Order Backlog (₹ mn) |
|---------------------------------|-------------------|-------------|-------------------------|--------------------------------|---------------|-------------|-------------------------|
| MUMBAI METRO LINE-09-07A (CA48) | Metro - Elevated | MMRDA | 19,029 | SCLR FLYOVER | Flyover | MMRDA | 1,913 |
| MUMBAI METRO LINE-6 BC03 | Metro - Elevated | DMRC | 7,289 | CHHEDA NAGAR FLYOVER | Flyover | MMRDA | 1,330 |
| MUMBAI METRO LINE-6 BC01 | Metro - Elevated | DMRC | 3,778 | TELLI GALLI GRADE SEPARATOR | Flyover | MCGM | 870 |
| MUMBAI METRO LINE-4A CA54 | Metro - Elevated | MMRDA | 3,068 | KALWA CREEK BRIDGE | Flyover | TMC | 612 |
| MUMBAI METRO LINE-2 AC02 (JKIL) | Metro - Elevated | MAHA METRO | 2,021 | MOTAGAON CREEK BRIDGE | Flyover | MMRDA | 613 |
| PUNE METRO ELEVATED P1C-05 | Metro - Elevated | DMRC | 1,824 | JOGESHWARI (SOUTH) ROB | Flyover | MCGM | 379 |
| MUMBAI METRO LINE-2 AC01 (JKIL) | Metro - Elevated | DMRC | 797 | Others | Flyover | Others | 616 |
| MML-7 CA-91 | Metro - Elevated | MMRDA | 1,647 | | Sub Total (C) | | 36,664 |
| Others | Metro - Elevated | Others | 1,100 | | | | |
| | Sub Total (A) | | 40,554 | CIDCO COASTAL ROAD CA02 | Road | CIDCO | 4,090 |
| | | | | JNPT PACKAGE-1, 2, 3 | Road | NHAI | 342 |
| | | | | Others | Road | Others | 2,840 |
| MUMBAI METRO LINE-3 PKG05 | Metro-Underground | MMRC | 10,805 | | Sub Total (D) | | 7,272 |
| MUMBAI METRO LINE-3 PKG06 | Metro-Underground | MMRC | 7,850 | | | | |
| MAHA METRO UG-01 PUNE | Metro-Underground | MAHA METRO | 1,413 | | | | |
| | Sub Total (B) | | 20,068 | SGPGI MEDICAL SCIENCES-LUCKNOW | Civil | UPRNNL | 842 |
| | | | | RML ACADEMY-LUCKNOW | Civil | UPRNNL | 600 |
| DWARKA EXPRESSWAY-PKG-02 | Flyover | NHAI | 14,333 | Others | Others | Others | 429 |
| DWARKA EXPRESSWAY-PKG-01 | Flyover | NHAI | 13,417 | | Sub Total (E) | | 1,870 |
| AIROLI CREEK BRIDGE | Flyover | MMRDA | 2,581 | | | | |
| | TOTAL (A+B+C+D+E) | | | | | | 1,06,428 |

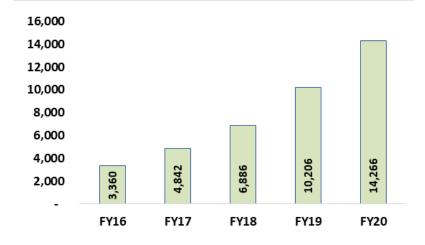
REVENUE – KEY CONTRIBUTORS



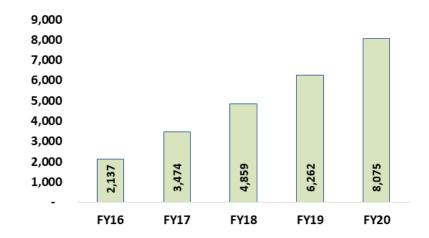




METRO - UNDERGROUND (₹ mn)

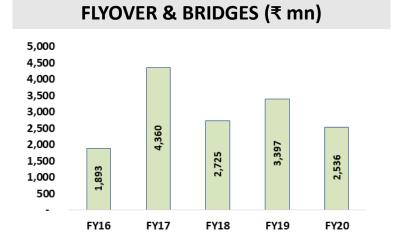


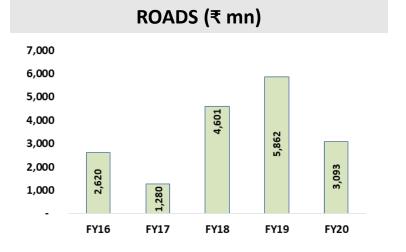
METRO - ELEVATED (₹ mn)



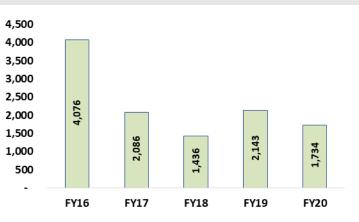
REVENUE – KEY CONTRIBUTORS







CIVIL & OTHERS (₹ mn)









OUR MARQUEE CLIENTS





EQUIPMENT BANK





TBM Machine



Piling Machine



Casting Yard



Dumper / Tipper



RMC Plant



Segment Rolling




Launching Gurder



Bitumen Plant

OUR JOURNEY SO FAR





SOME OF OUR COMPLETED PROJECTS





Delhi Underground Metro





KSB Underpass, Pune

GRANT ROAD SKYWALK

Sky Walk – Mumbai Project



ESIC Alwar

SOME OF OUR COMPLETED PROJECTS....1



Delhi Elevated Metro



Amar Mahal Flyover



Meenatai Thakre Flyover



BKC- Chunabhatti Flyover





KEY ONGOING PROJECTS – MUMBAI METRO















KEY ONGOING PROJECTS







Thane Belapur



Ahmedabad Metro



Kalwa Bridge Thane

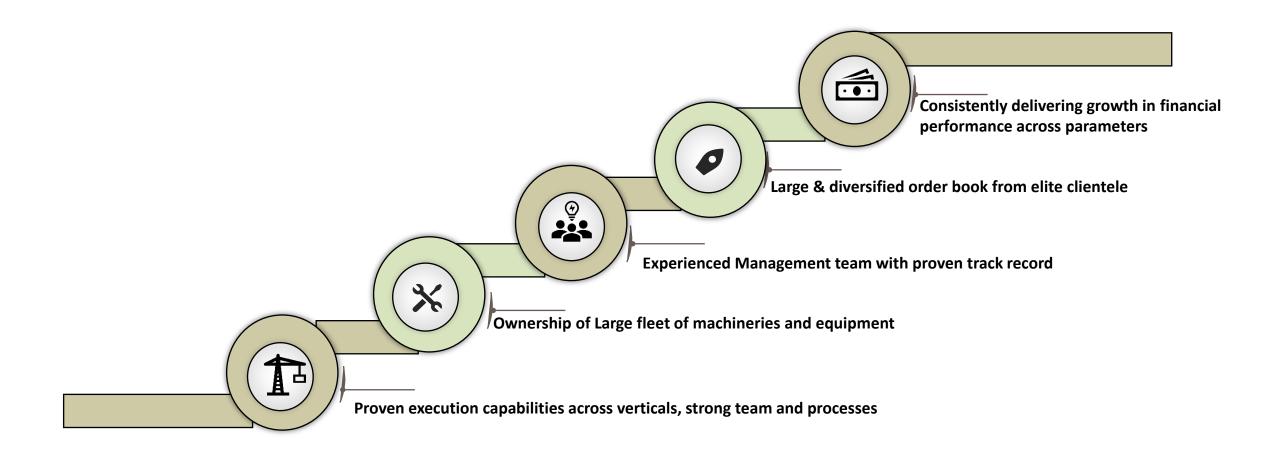




JNPT

KEY STRENGTH





Provides visibility of robust financial performance, with sustainable positive operating cash flows and stable margin profile making JKIL an eminent company in the construction EPC space

EXECUTIVE DIRECTORS





Mr. Jagdishkumar Gupta – Promoter & Executive Chairman

Mr. Jagdishkumar Gupta, the architect of JKIL, is a first generation entrepreneur and has led the company in undertaking projects of varied complexities and scale. It is his vision, passion, zeal and indefatigable energy which has been instrumental in shaping the company's growth path. He has over 50 years of experience in Infrastructure sector in India.



Mr. Kamal Gupta – Managing Director

- Graduated with Bachelors in Civil Engineering.
- Associated with JKIL since inception. Has an experience of more than 23 years in construction field.
- Plays a vital role in execution of projects within the stipulated time frame
- He looks after the civil construction works, metro railways, etc



Mr. Nalin Gupta – Managing Director

- A commerce graduate and Member of Indian Institution of Bridge Engineer.
- Associated with JKIL since inception. Has an experience of more than 23 years in construction field.
- Instrumental in setting and developing the piling business.
- He looks after construction of subway, elevated metro, underground metro, flyovers, rail over bridges etc.

INDEPENDENT DIRECTORS





Dr. R. Srinivasan

- Holds a Doctorate in Banking and Finance
- Served as CMD of Bank of India and Allahabad Bank.
- Serving on board of several companies focused on software, pharmaceuticals, gems & jewellery, tea, paint in addition to mutual fund industry.



Mr. Padmanabh P. Vora

- Chartered Accountant with over 32 years experience in finance, banking and management.
- Served as the Chairman-cum-Managing Director of the Industrial Development Bank of India from which he retired in 2003.



Mr. Padam Prakash Jain

- M. Com and Diploma in Management from FMS, Delhi. Besides, he is an Associate of Indian Institute of Bankers and Chartered Institute of Bankers, London.
- He has been a senior commercial banker /Investment banker with more than 39 years.



Ms. Archana S. Yadav

- Chartered Accountant with over 15 years of experience.
- A PGDBM holder, she has also Cleared
 Forensic Audit & Fraud
 Detection Course by
 ICAI
- She has been Appointed as GST Faculty by ICAI for knowledge sharing.

OUR CORE TEAM



Arvind Gupta

Chief Financial Officer

- A Chartered Accountant and has over 17 years of experience in Accounting, Taxation and Auditing.
- He has been associated with our Company since April, 2010.

Rajan Sharma

Regional Head , Delhi Metro

- He holds MBA degree and also Project Management Professional
- He has 26 years of techno commercial experience
- He has been associated with the group since 2010.

Poornima Reddy Company Secretary & Compliance Officer

- She is a Company Secretary, LLB and P.G. Diploma in Financial Management having more than 17 years of experience.
- She has been associated with our Company since July, 2007

Ravinder Kulkarni

Vice President-Projects, IT, HR and Administration

- Holds a Diploma in civil engineering
- Over 42 years of experience. He has been associated with various government & private institutions including Maharashtra Irrigation department.
- He has been associated with the Company since 2011.

Mayank Kumar Jain

Head Transportation-Project

- Hold B Tech & M Tech degree in Civil Engineering.
- He has 33 year's of experience
- He has been associated with the Company since January, 2019.
- He is responsible for Metro Line 2, 4, 6 and 9

S.M. Thorat

Vice President (Projects)

- Holds bachelor's degree in civil engineering
- Over five decades of experience in planning and execution of various bridges, roads, flyovers and multi storied buildings and administration.
- He has been associated with the group since 1995 and responsible for project monitoring

R. B. Singh

General Manager (Projects)

- He holds a bachelor's degree in civil engineering and also has a masters in construction, and has over 25 years of experience in project planning & management etc.
- He has been associated with our Company since 2011.

Dharmendra Singh

QAQC Head

- He hold degree in B. Sc. and B E (Civil Engineering) First Class Honors
- He has 27 years of experience in Infrastructure construction projects & building construction projects. International work experience of 15 years in Singapore.



Dhiman Majumdar Project Head (Dwarka Express Way Pkg-01 Project) • He is a Bachelor in Engineering in Civil and has over 28

- He is a Bachelor in Engineering in Civil and has over 28 Years of experience in Civil Project Planning & cost control, Tendering, etc
- He is associated with our company since 2012.

Iftekhar Ahmed Senior General Manager (JNPT Projects)

- He has degree in B.E. (Civil) and has total experience of 15 years.
- He has Expertise in Planning, Execution or Contract Management with in Construction of Flyovers / Bridges, Construction of Roads etc.

P K Prabhakaran

DGM Tender

- He holds a diploma in civil engineering .
- He is retired Deputy Executive Engineer of PWD, Maharashtra. He has extensive of 37 years experience in planning and execution various
- He has been associated with us since 2004.
- He is responsible for identifying and quoting for new projects

Somesh Pandey

General Manager

- He holds post graduate degree in Civil engineering
- He has 31 years of experience.
- He has been associated with the group since 2017.

Urin Wanbanterng

Manager Tunnel

- He hold Bachelor Degree in Faculty of Civil Engineering.
- Has 17 years underground Construction Experience.
- He is currently working at package 5 as Manager Tunnel.

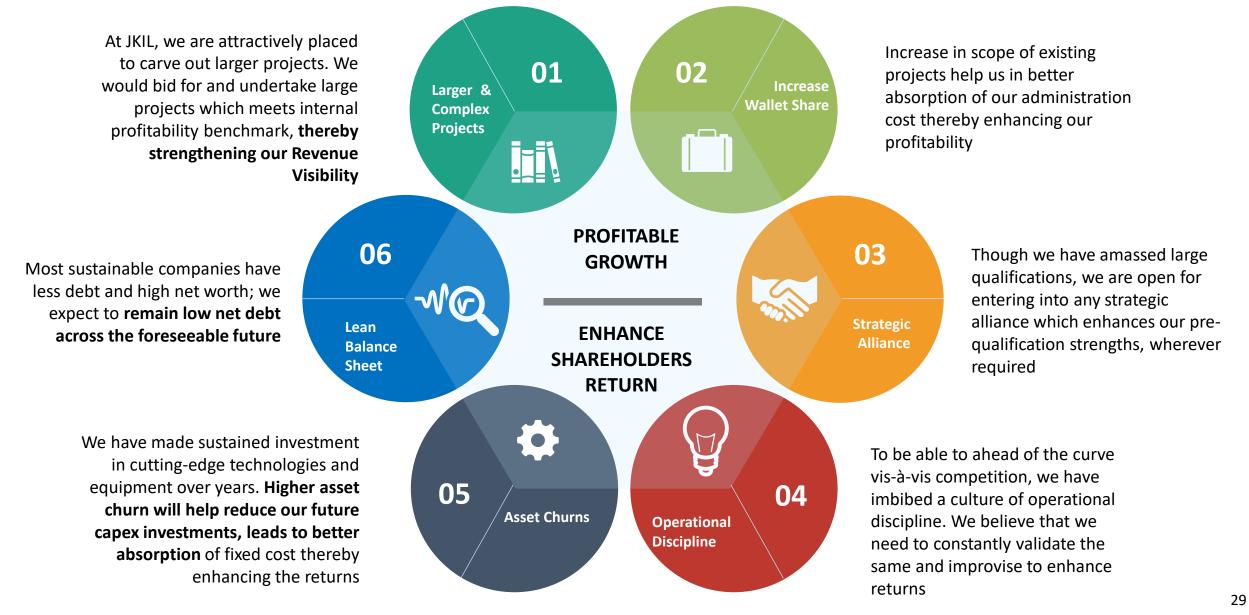
Dinesh Kumar Misra

(Sr. General Manager)

- He is B.Tech (Civil) and also hold Civil Engineering degree and has over 30 years of experience.
- Prior to joining our Company, he was associated with L&T for 20 years.
- He is is associated with our company since 2017.

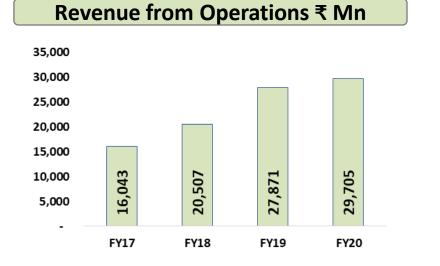
STRATEGIC PRIORITIES



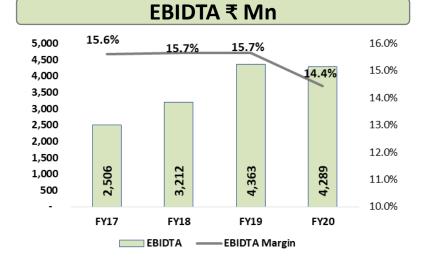


KEY FINANCIAL INDICATORS

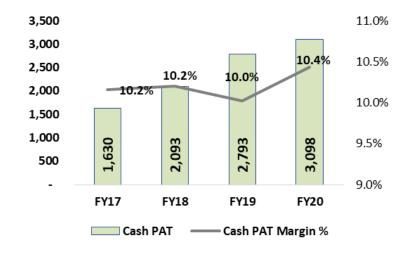




PAT ₹ Mn 2,000 7.0% 1,800 6.8% 6.7% 6.4% 1,600 6.7% 6.5% 1,400 6.2% 6.3% 1,200 1,000 6.0% 800 5.8% 600 5.5% 1,073 1,366 1,771 1,836 400 5.3% 200 5.0% FY17 FY18 FY19 FY20 PAT — PAT Margin %

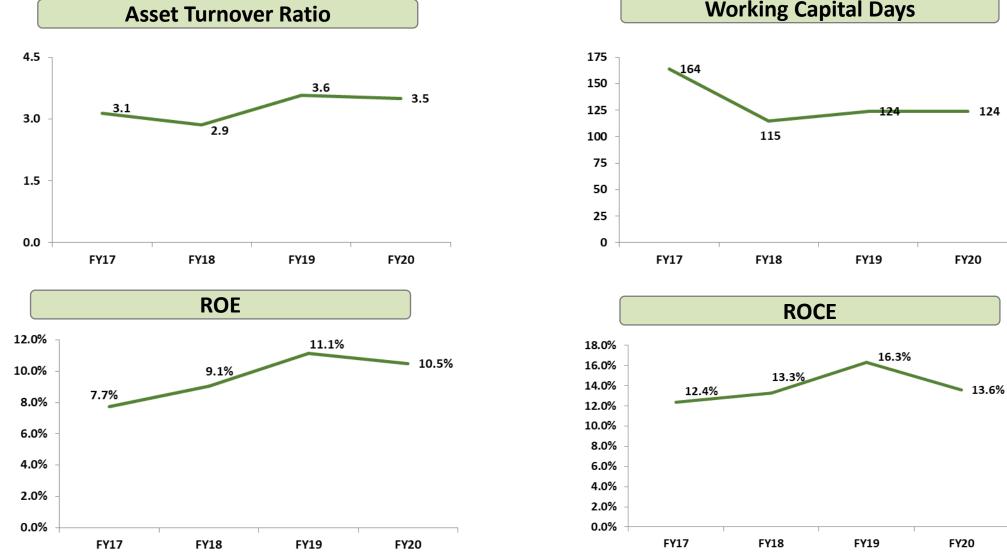


Cash PAT ₹ Mn



KEY RATIOS





PROFIT & LOSS



| Particulars (₹ In Mn) | FY17 | FY18 | FY19 | FY20 | CAGR |
|---------------------------|--------|--------|--------|--------|------|
| Revenue from Operations | 16,043 | 20,507 | 27,871 | 29,705 | 23% |
| Cost of Material Consumed | 9,659 | 12,087 | 17,203 | 18,169 | |
| Employee Expenses | 1,267 | 1,971 | 2,477 | 2,987 | |
| Other Expenses | 2,611 | 3,237 | 3,828 | 4,260 | |
| EBIDTA | 2,506 | 3,212 | 4,363 | 4,289 | 20% |
| EBIDTA Margin | 15.6% | 15.7% | 15.7% | 14.4% | |
| Other Income | 311 | 285 | 281 | 283 | |
| Depreciation | 556 | 727 | 1,022 | 1,263 | |
| EBIT | 2,260 | 2,770 | 3,622 | 3,310 | |
| EBIT Margin | 14.1% | 13.5% | 13.0% | 11.1% | |
| Finance Cost | 662 | 703 | 939 | 977 | |
| Profit before Tax | 1598 | 2,067 | 2,683 | 2,333 | |
| PBT Margin | 10.0% | 10.1% | 9.6% | 7.9% | |
| Тах | 525 | 701 | 912 | 497 | |
| РАТ | 1073 | 1366 | 1,771 | 1,836 | 20% |
| PAT Margin % | 6.7% | 6.7% | 6.4% | 6.2% | |
| Cash PAT | 1,630 | 2,093 | 2,793 | 3,098 | |
| Cash PAT Margin % | 10.2% | 10.2% | 10.0% | 10.4% | |
| | | | | | |

BALANCE SHEET



| Particulars (₹ in Mn) | As at Sep 2020 | As at Mar 2020 |
|--|-------------------|-------------------|
| ASSETS | | |
| Non-Current Assets | | |
| Property, plant and equipment | 7,978 | 8,545 |
| Capital work-in-progress | 980 | 987 |
| Financial Assets | | |
| Investments | 9 | 12 |
| Other Financial Assets | 2,526 | 3,003 |
| Other Non Current Assets | 638 | 484 |
| Sub-total - Non-Current Assets | 12,132 | 13,031 |
| Current Assets | | |
| Inventories | 2,885 | 3,126 |
| Financial Assets | | |
| Trade Receivables | 5,446 | 6,448 |
| Cash and Cash Equivalents | 521 | 591 |
| Bank balances other than Cash and Cash equivalents | 4,459 | 4,359 |
| Loans | 104 | 105 |
| Other Financial Assets | 539 | 660 |
| Other Current Assets | 8,018 | 8,475 |
| Sub-total - Current Assets | 21,973 | 23,764 |
| TOTAL - ASSETS | 34,104 | 36,795 |

| Particulars (₹ in Mn) | As at Sep 2020 | As at Mar 2020 |
|-------------------------------------|-------------------|-------------------|
| EQUITY AND LIABILITIES | 500 2020 | |
| | | |
| Equity | | |
| Equity Share Capital | 378 | 378 |
| Other Equity | 17,713 | 17,931 |
| Sub-total - Shareholders' funds | 18,091 | 18,310 |
| | | |
| LIABILITIES | | |
| Non-Current Liabilities | | |
| Financial Liabilities | | |
| Borrowings | 779 | 978 |
| Lease Liability | 150 | 192 |
| Provisions | - | 9 |
| Deferred Tax Liabilities (Net) | 223 | 274 |
| Sub-total - Non-Current Liabilities | 1,152 | 1,452 |
| | | |
| Current Liabilities | | |
| Financial Liabilities | | |
| Borrowings | 4,222 | 4,787 |
| Trade Payables | 2,957 | 4,604 |
| Lease Liabilities | 125 | 146 |
| Other Financial Liabilities | 3,180 | 3,655 |
| Other Current Liabilities | 4,377 | 3,841 |
| Sub-total - Current Liabilities | 14,861 | 17,033 |
| | | |
| TOTAL - EQUITY AND LIABILITIES | 34,104 | 36,795 |
| | 54,104 | 30,733 |

For further information, please contact



Company:

J Kumar Infraprojects Ltd.

Mr. Arvind Gupta (Chief Financial Officer) Ph: +91-22-67743555 Email: arvind.gupta@jkumar.com www.jkumar.com

Investor Relation Advisors:

Marathon

We can go the distance

Marathon Capital Advisory Private Limited

Dr. Rahul Porwal Tel : +91-22-40030610 Email : rahul@marathoncapital.in www.marathoncapital.in