

PNC Infratech Limited

An ISO 9001 : 2015 Certified Company

Ref No: PNC/SE/42/20-21

To, The Manager The Department of Corporate Services BSE Limited Floor 25, P.J. Towers, Dalal Street, Mumbai-400 001 Scrip code:539150

Date: 28.08.2020

To, The Manager The Listing Department National Stock Exchange of India Limited Exchange Plaza, Bandra Kurla Complex, Bandra (East), Mumbai-400 051 Scrip code: PNCINFRA

Dear Sir,

Sub: <u>Result Update Presentation on the financial results of the Company for the quarter ended</u> June 30, 2020 (Q1 & FY 2020-21)

We send herewith a copy of Result Update Presentation on Financial Performance for the quarter ended June 30, 2020 (Q1 & FY 2020-21).

This information is submitted pursuant to Regulation 30(6) of SEBI (Listing Obligations and Disclosure Requirements) Regulations, 2015.

We request you to take note of the same.

Thanking you,

For PNC Infratech Limited Tapan Jain Company Secretary & Compliance icer ICSI M. No.: A22603

Encl: as above



Corporate Office : PNC Tower, 3/22-D, Civil Lines, Bypass Road, NH-2, Agra-282002

Regd. Office : NBCC Plaza, Tower II, 4th Floor, Pushp Vihar, Sector-V, Saket New Delhi--110017 (India) Tel. : 91-562-4054400 (30 Lines) 91-562-4070000 (30 Lines)

Fax: 91-562-4070011

Email : ho@pncinfratech.com

Tel. : 91-11-29574800 (10 Lines) 91-11-29566511, 64724122 Fax:+91-11-29563844

Email : delhioffice@pncinfratech.com Web. : www.pncinfratech.com CIN : L45201DL1999PLC195937



Safe Harbour



This presentation and the accompanying slides (the "Presentation"), which have been prepared by PNC Infratech Limited (the "Company"), have been prepared solely for information purposes and do not constitute any offer, recommendation or invitation to purchase or subscribe for any securities, and shall not form the basis or be relied on in connection with any contract or binding commitment whatsoever. No offering of securities of the Company will be made except by means of a statutory offering document containing detailed information about the Company.

This Presentation has been prepared by the Company based on information and data which the Company considers reliable, but the Company makes no representation or warranty, express or implied, whatsoever, and no reliance shall be placed on, the truth, accuracy, completeness, fairness and reasonableness of the contents of this Presentation. This Presentation may not be all inclusive and may not contain all of the information that you may consider material. Any liability in respect of the contents of, or any omission from, this Presentation is expressly excluded.

This presentation contains certain forward looking statements concerning the Company's future business prospects and business profitability, which are subject to a number of risks and uncertainties and the actual results could materially differ from those in such forward looking statements. The risks and uncertainties relating to these statements include, but are not limited to, risks and uncertainties regarding fluctuations in earnings, our ability to manage growth, competition (both domestic and international), economic growth in India and abroad, ability to attract and retain highly skilled professionals, time and cost over runs on contracts, our ability to manage our international operations, government policies and actions regulations, interest and other fiscal costs generally prevailing in the economy. The Company does not undertake to make any announcement in case any of these forward looking statements become materially incorrect in future or update any forward looking statements made from time to time by or on behalf of the Company.





Key Highlights & Financials

Key Highlights for Q1FY21





Rs. 905 cr.

Revenue

Revenue of Rs. 905 crore in Q1 FY21 as compared to Rs. 1,322 crore in Q1 FY20



EBITDA

EBITDA of Rs. 120 crore in Q1 FY21 compared to Rs. 179 crore in Q1 FY20 EBITDA Margin of 13.2% in Q1 FY21



Rs. 60 cr.

PAT

PAT is Rs. 60 crore in Q1 FY21 compared to Rs. 100 crore in Q1 FY20



Rs. 7,761 cr.

Order Book

Remaining value of contracts under execution as on June 30, 2020 (after considering the EPC value of new 4 HAM projects, 2 EPC projects recently awarded & 1 HAM project where appointed date is awaited is Rs. 15,525 cr.)



Net Working Capital Days of 84 days as compared to 70 days in Q1 FY20

Project Execution in Q1 FY21 has been impacted due to COVID-19 lockdown



Jul-16 BPC - Rs. 881 crore	2 laning with paved shoulders of Dausa- Lalsot- Kauthun section of NH-11 A (Extension) in the state of Rajasthan under NHDP IV	Received PCOD on 14 th February 2020
Mar-17 BPC - Rs. 1,434 crore	6 Janing Chitradurga - Davanagere including Chitradurga bypass, in the state of Karnataka under NHDP V	
Mar-17 BPC - Rs. 1,310 crore	4 Ianing Jhansi-Khajuraho section of NH 75/76 (Package II) from km 76.30 to km 161.70 in the states of UP & MP under NHDP III	Currently Under
Mar-17 BPC - Rs. 1,410 crore	4 Janing Jhansi -Khajuraho section of NH 75/76 (Package I) from km 0.00 to km 76.30 in the states of UP & MP under NHDP III	Construction
Nov-17 BPC - Rs. 2,159 crore	6 Ianing of Chakeri to Allahabad section of NH - 2 in the state of Uttar Pradesh under NHDP Phase-V	
Mar-18 BPC - Rs. 1,197 crore	4 Janing of Aligarh-Kanpur section of NH - 91 in the state of Uttar Pradesh under NHDP Phase-IV	
Jun-18 BPC - Rs. 1,157 crore	4 Ianing of Challakere to Hariyur section of NH – 150 A in the state of Karnataka under Bharatmala Pariyojna	FC Achieved AD Awaited *
Feb-20 BPC - Rs. 1,530 crore	4 laning of Jagdishpur Faizabad section from km 47.93 to km 107.68 in the state of Uttar Pradesh under Bharatmala Pariyojana	
Feb-20 BPC - Rs. 2,052 crore	4 laning of Mitrasen to Kanpur Pkg-V from km 356.00 to km 414.00 of NH-91 in the state of Uttar Pradesh under Bharatmala Pariyojana	CA signed
Feb-20 BPC - Rs. 1,602 crore	4 Janing of Unnao Lalganj section of NH 232 A from km 0.00 to km 70.00 in the state of Uttar Pradesh under NHDP IVB	
May-20 BPC - Rs. 1,412 crore	4 laning of Meerut Nazibabad section of NH-119 (New NH-34) in the state of Uttar Pradesh under Bharatmala Pariyojana	LOA Received
* FC – Financial Closure; AD – Appointed Date; LOA	– Letter of Award; CA – Concession Agreement	PNC infratech 5





Order-book Details

Robust Order-book of over Rs. 7,700 crore



- Remaining value of contracts under execution of Rs. 7,761 crore as on June 30, 2020
- The below order is not included in orderbook as on June 30, 2020:
 - Financial closure achieved and awaiting appointed date for 4 laning of Challakere to Hariyur section of NH 150 A in the state of Karnataka under Bharatmala Pariyojna on HAM for a Bid Project Cost of Rs. 1,157 Crore with a EPC cost of Rs. 935 crores
 - HAM project of four laning of Unnao Lalganj section in Uttar Pradesh for a Bid Project Cost of Rs. 1,602 crore
 - HAM project of four laning of Jagdishpur Faizabad Section in Uttar Pradesh for a Bid Project Cost of Rs. 1,530 crore
 - HAM project of four laning of Aligarh- Kanpur Section in Uttar Pradesh for a Bid Project Cost of Rs. 2,052 crore
 - HAM project for four laning of Meerut Nazibabad section in Uttar Pradesh for a Bid Project Coast Rs. 1,412 crore
 - 2 EPC Projects of Delhi-Vadodara Alignment of Eight Lane Access Controlled Greenfield Expressway totalling to Rs. 1,548 crore

After considering the EPC value of above projects contract under execution is Rs. 15,525 crore which is over 3 times of FY20 revenue

Key EPC Projects Under Construction	Awarding Authority	Remaining Value (Rs. Crores)
Nagpur-Mumbai Expressway	MSRDC	1,287
Chakeri-Allahabad	NHAI	1,076
Lucknow Ringroad	NHAI	1,062
Purvanchal Expressway, Pkg-V	UPEIDA	793
Purvanchal Expressway, Pkg-VI	UPEIDA	568
Nagina-Kashipur	NHAI	534
Top 6 projects		5,320
Other Projects		2,441
Total Order Book		7,761
Top 6 projects as % to Total Order Book		69%

Road EPC projects constitute 99% of order-book

Execution Status of Key Project



EPC Project	Execution Status	
Nagina-Kashipur	Appointed Date received and project is under-construction	
oliwar-Bhojpur	Appointed Date received and project is under-construction	
ojpur-Buxar	Appointed Date received and project is under-construction	
/aranasi-Gorakhpur	Appointed Date received and project is under-construction	
Aligarh-Moradabad	Appointed Date received and project is under-construction	
/aranasi-Gorakhpur	Appointed Date received and project is under-construction	
Sansarpur-Gobindpur	Appointed Date received and project is under-construction	
Gobindpur-Mojrapur	Appointed Date received and project is under-construction	
Nagpur-Mumbai Expressway, Pkg-IV	Appointed Date received and project is under-construction	
Lucknow Ring Road	Appointed Date received and project is under-construction	
Delhi - Vadodara Greenfield Expressway (2 projects)	Received Letter of Acceptance, Contract Agreement Signed	





PORTFOLIO OF DEVELOPMENT PROJECTS ON PPP MODE

Sizeable Project Portfolio: Operational Projects



Project	% Stake	Authority	State / Stretch	Туре	JV Partners	Kms / Lanes	TPC (Rs. Crs)	Invested Equity (Rs. Crs)	PNC Share of Invested Amount (Rs. Crs)	Grant (Rs. Crs)	Total Debt (Rs. Crs)	Debt as on 30 th June '20 (Rs. Crs)
Ghaziabad Aligarh	35%*	NHAI	UP / NH-91	Toll	SREI, Galfar	125 / 4	2,019.0	194.0	67.9	311.0	1,514.0	837
Kanpur Kabrai	100%	NHAI	UP / NH-86	Toll	-	123 / 2	458.5	67.5	67.5	123.0	268.0	157
Gwalior Bhind	100%	MPRDC	MP / NH-92	Toll	-	107.68 / 2	340.3	78.3	78.3	27.0	235.0	170
Bareilly Almora	100%	UPSHA	UP / SH-37	Toll	-	54 / 4	604.5	74.6	74.6	70.0	460.0	317
Rae Bareli Jaunpur	100%	NHAI	UP / NH- 231	Annuity	-	166.40 / 2	837.4	139.6	139.6	0.0	697.8	549
Narela Industrial Area	100%	DSIIDC	Delhi / NA	Annuity	-	33 / -	175.0	35.0	35.0	0.0	140.0	62
Kanpur Ayodhya	100%	NHAI	UP / NH-28	ОМТ	-	217 / 4	-	0.1	0.1	-	-	-
							4,434.7	589.1	463.0	531.0	3,314.8	2,092

All Projects are Operational



Ghaziabad Aligarh Road Project

- The Company has entered into a Share Purchase Agreement (SPA) with Cube Highways and Infrastructure Pte. Ltd. for sale of 35% stake jointly held by the Company along with its wholly owned subsidiary, PNC Infra Holdings Limited in Ghaziabad Aligarh Expressway Private Limited on May 04, 2019 subject to applicable regulatory and other approvals and fulfilment of certain conditions by the Parties for closure of the deal within a total period of 12 months from the date of agreement. However, the said SPA stood lapsed, as the validity of the SPA expired before the closure of the deal and the Parties have decided not to extend the validity further.
- The Company along with its' co-promoters has been in discussions with another prospective investor, who has evinced interest in the project asset. Accordingly, process of due diligence gets underway, to proceed further with the proposed divestment

Proposed disinvestment is expected to augment financial resources for funding present and future projects

Sizeable Project Portfolio: HAM Projects



Project	% Stake	Authority	State / Stretch	Kms / Lanes	Status	TPC (Rs. Crs)	Invested Equity (Rs. Crs)	PNC Share of Invested Amount (Rs. Crs)	Total Debt (Rs. Crs)	Debt as on 30 th June '20 (Rs. Crs)
Dausa-Lalsot	100%	NHAI	Raj/ NH11A	83.45/ 4/2	PCOD	820	65	65	371	361
Chitradurga – Davanagere	100%	NHAI	Karnataka / NH 48	72.7/6	UC	1,338	62	62	606	348
Jhansi-Khajuraho (Package I)	100%	NHAI	UP & MP / NH 75/76	76.3/4	UC	1,342	98	98	604	400
Jhansi-Khajuraho (Package II)	100%	NHAI	UP & MP / NH 75/76	85.4/4	UC	1,262	73	73	590	366
Chakeri-Allahabad	100%	NHAI	UP / NH 2	145.1/6	UC	2,018	77	77	873	319
Aligarh-Kanpur	100%	NHAI	UP / NH- 91	45 / 4	UC	1,104	85	85	500	264
Challakere- Hariyur	100%	NHAI	Karnataka / NH 150 A	55.7 / 4	UC	1,013	8	8	440	-
Jagdishpur- Faizabad	100%	NHAI	UP / NH- 330 A	60.2 / 4	CA	1,530*	-	-	-	-
Mitrasen to Kanpur	100%	NHAI	UP / NH- 91	60.6/4	CA	2,052*	-	-	-	-
Unnao-Lalganj	100%	NHAI	UP / NH- 232 A	70.0/4	CA	1,602*	-	-	-	-
Meerut - Nazibabad	100%	NHAI	UP / NH- 119	53.9/4	LOA	1,412*	-	-	-	-
						15,493	468	468	3,984	2,058

Equity Requirement over the next 2-3 years of approximately Rs. 380 Crs for 6 HAM projects which are under construction

* - Bid Project Cost; PCOD = Provisional Commercial Operation Date, UC = Under Construction, LOA = Received Letter of Award, CA = Concession Agreement Signed





<u>Annexure I – Summary Financials</u>

Standalone Profitability Statement – Quarter



Rs. Crores	Q1 FY21	Q4 FY20	Q1 FY20
REVENUE	905.26	1,157.95	1,321.76
EBITDA	119.77	156.31	179.57
EBITDA margin	13.2%	13.5%	13.6%
Other Income	19.12	15.94	13.51
Depreciation	27.01	32.36	30.48
Interest	25.28	31.64	17.92
Profit Before Tax	86.59	108.26	144.68
Tax Expenses	26.47	32.18	44.53
Current Tax	32.94	38.13	43.31
Taxation in respect of earlier years	0.00	0.00	0.0
Deferred Tax	-6.47	-5.95	1.22
Profit After Tax	60.12	76.08	100.15
PAT Margin	6.6%	6.6%	7.58%
Total Other Comprehensive Income, net of tax	0.51	2.74	-0.24
Total Comprehensive income	60.63	78.81	99.91

Consolidated Profitability Statement – Quarter

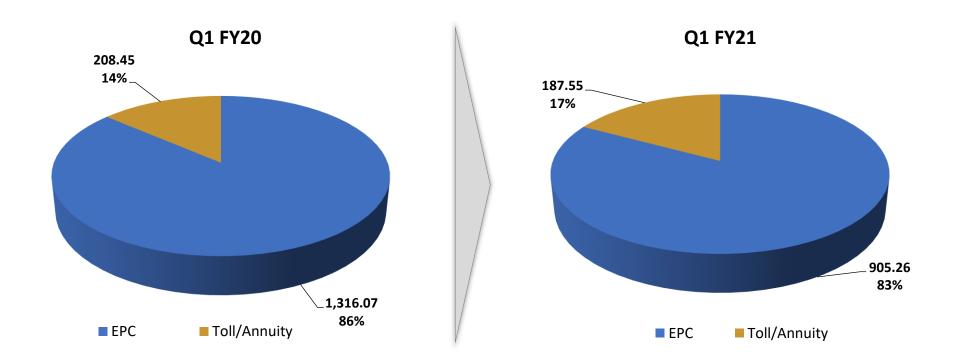


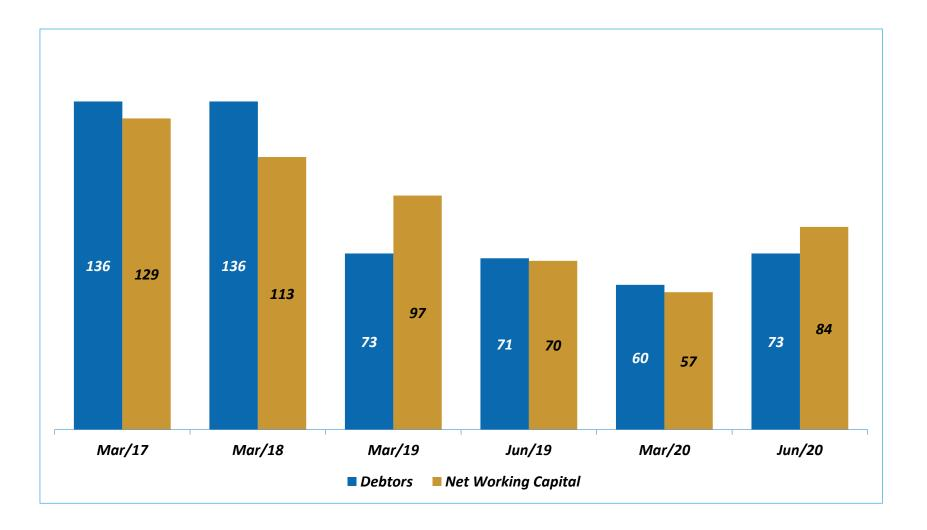
Rs. Crores	Q1 FY21	Q4 FY20	Q1 FY20
REVENUE	1,092.81	1,346.70	1,524.52
EBITDA	286.87	295.04	351.02
EBITDA margin	26.3%	21.9%	23.0%
Other Income	30.28	30.12	74.81
Depreciation	74.79	75.61	98.05
Interest	116.47	118.28	92.71
Profit Before Tax	125.89	131.27	235.08
Tax Expenses	31.10	42.45	58.52
Current Tax	40.28	41.64	62.34
Taxation in respect of earlier years	0.00	-0.07	0.0
Deferred Tax	-9.18	0.88	-3.83
Profit After Tax	94.8	88.82	176.57
PAT Margin	8.7%	6.6%	11.58%
Share in Profit/ (Loss) of Associates accounted for using equity method	-3.04	1.57	1.94
Profit After Tax	91.75	90.39	178.51
PAT Margin	8.4%	6.7%	11.71%
Total Other Comprehensive Income, net of tax	0.65	3.29	-0.24
Total Comprehensive income	92.39	93.68	178.27

Segmental Revenue Break-up – Quarter

PNC

Rs. Crores









<u>Annexure II – Company Overview</u>

Introduction



Established track record of timely/early completion of projects



Infrastructure construction, development and management company; expertise in execution of projects including highways, bridges, flyovers, airport runways, industrial areas and transmission lines



Executed 67 major infrastructure projects spread across 13 states, of which 44 are road EPC projects; currently executing 19 projects



Large fleet of sophisticated equipment and professionally qualified & experienced employee base



Operating 6 BOT & 1 OMT project, comprising of both toll & annuity assets; Total 11 HAM projects comprising - 5 HAM project underconstruction, 1 project Received PCOD, 1 project Financial Closure is achieved and Appointed date is awaited, Signed Concession agreement for 3 projects, LOA received for 1 project

Strong credit rating of CARE AA- for Long Term, CARE A1+ for Short Term Loans, "Stable" outlook



Business Overview

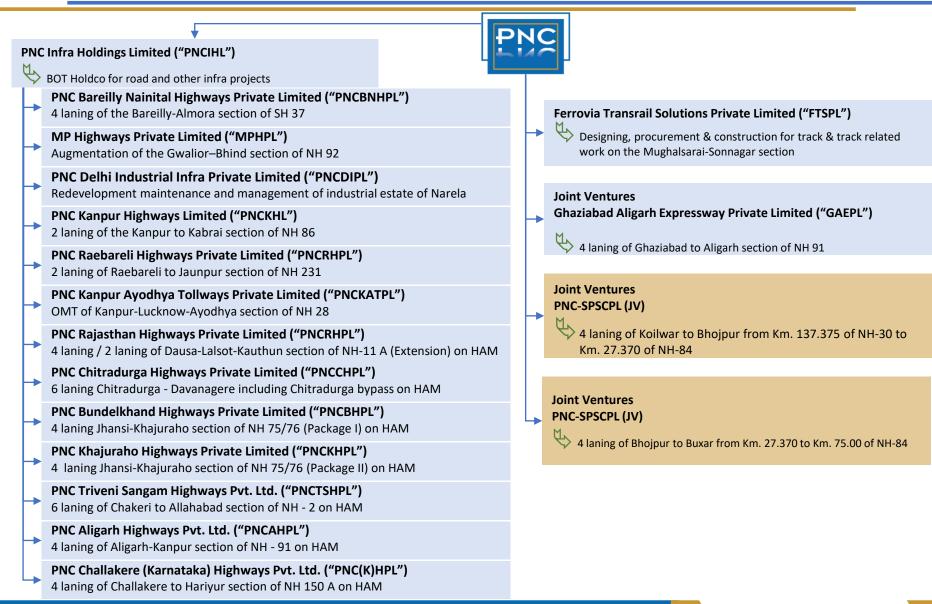




PNC infratech

Corporate Structure

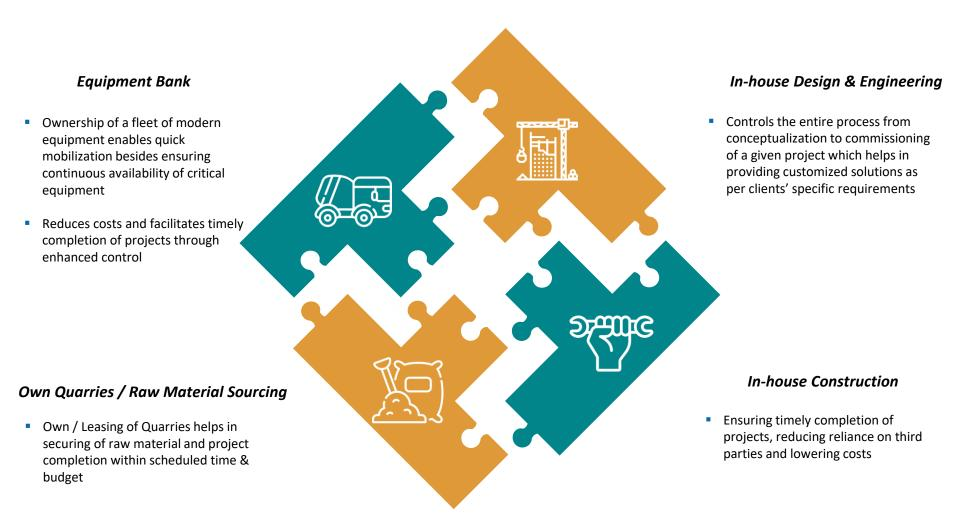




PNC infratech

Integrated Business Model





Enhanced Execution Capability





Strong Credit Rating

- Long term bank facilities "CARE AA- (Double A Minus)"
- Short term bank facilities "CARE A1+ (A One plus)"
- "Stable" outlook

Enhanced Working Capital Limits

- Enhanced Fund Based Limits from Rs. 750 crores to Rs. 1,000 crores which will enable us to execute projects without financial constraints
- Enhanced Non-Fund Based Limits from Rs. 3,350 crores to Rs. 5,000 crores will enable to Bid for higher no. of projects which are larger in size

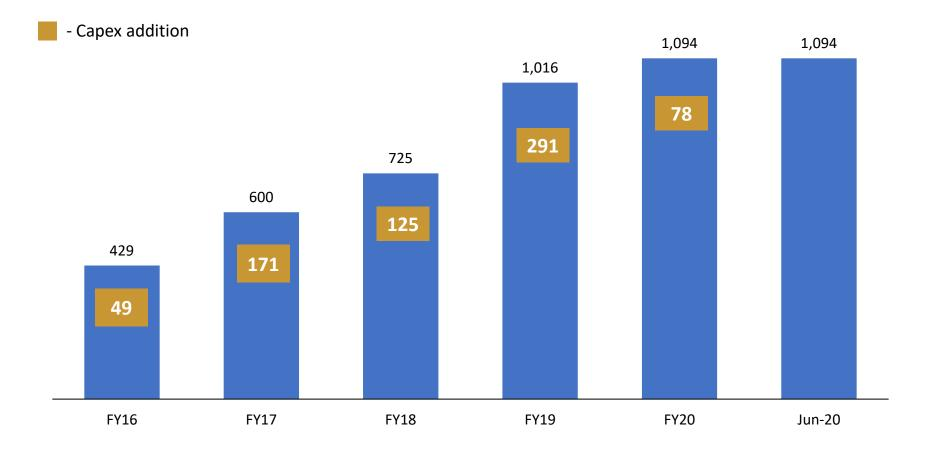
Man and Machine added to execute more projects

- Strengthening of In-house execution team with induction of engineers with strong technical knowledge
- Investments in Machinery over the years to augment and upgrade the execution capabilities

Enhanced to augment & upgrade the execution



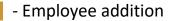
Rs. Crores

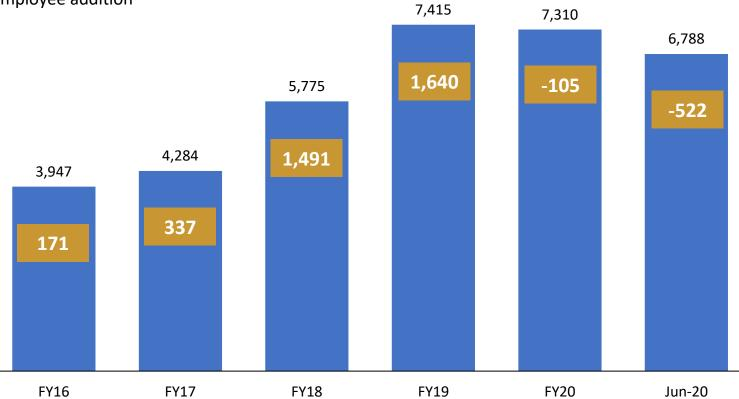


Present Capex will enable us to achieve a Turnover of Rs. 7,000-8,000 crores









Strengthening of In-house execution team with induction of engineers with strong technical knowledge

Strong Credit Rating



Reaffirmed

- PNC Infratech Ltd.
 - Long term bank facilities stands at CARE AA-; Stable (Double A Minus; Outlook: Stable)
 - Short term bank facilities stands at CARE A1+ (A One plus)
- PNC Bareilly Nainital Highways Pvt. Ltd.
 - Long term bank facilities at CARE BBB;
 Stable (Triple B; Outlook: Stable)
- PNC Rajasthan Highways Pvt. Ltd.
 - Long term bank facilities at CARE A-; Stable (Single A Minus; Outlook: Stable)
- PNC Kanpur Highways Limited
 - Long term bank facilities at CARE A-; Stable (Single A Minus; Outlook: Stable)
- PNC Raebareli Highways Pvt. Ltd
 - Long term bank facilities (Senior Debt) at CARE AA; Stable [Double AA; Outlook: Stable]
 - Long term bank facilities (Subordinate Debt) at CARE AA-; Stable[Double AA Minus; Outlook: Stable]
- MP Highways Pvt. Ltd.
 - Long term bank facilities at CARE A;
 Stable (Single A; Outlook: Stable)

Reaffirmed

- PNC Khajuraho Highways Pvt. Ltd.
 - Long term bank facilities at CARE A-; Stable (Single A Minus; Outlook: Stable)
- PNC Chitradurga Highways Pvt. Ltd.
 - Long term bank facilities at CARE A-;
 Stable (Single A Minus; Outlook: Stable)
- PNC Bundelkhand Highways Pvt. Ltd.
 - CARE A-; Stable (Single A Minus; Outlook: Stable) on long term bank facilities
- PNC Delhi Industrialinfra Pvt. Ltd.
 - Reaffirmed CARE BBB+; Stable (Triple B Plus; Outlook: Stable) on long term bank facilities. The Outlook was revised from Positive to Stable

Assigned / Upgraded

- PNC Triveni Sangam Highways Pvt. Ltd.
 - Assigned CARE A-; Stable (Single A Minus; Outlook: Stable on long term bank facilities
- PNC Aligarh Highways Pvt. Ltd.
 - Assigned CARE A; Stable (Single A; Outlook: Stable on long term bank facilities
- PNC Challakere (Karnataka) Highways Pvt. Ltd.
 - CARE A; Stable (Single A; Outlook: Stable) on long term bank facilities

Experienced Promoters





Mr. Pradeep Kumar Jain

Chairman & Managing Director

- Over 39 years of experience in the construction, infrastructure sector and allied areas
- Responsible for overall administration and supervision of projects and liaison with agencies



Mr. Naveen Kumar Jain

Promoter

Over 30 years of experience in industries such as construction, cold storage, transportation, machineries and transport organization



Mr. Chakresh Kumar Jain

Managing Director & CFO

- Over 29 years of experience in development of infrastructure sector, such as construction of highways, airports, rail over-bridges among others
- Responsible for overall finance, project management and administration



Mr. Yogesh Kumar Jain

Managing Director

- Over 24 years of experience in planning, execution, supervision of work starting from pre-qualification and tendering up to completion and handing over of sites
- Responsible for technical supervision of projects up to completion stage of such projects

PNC infratech

Board of Directors





Clientele













Delhi State Industrial and Infrastructure Development Corporation Ltd.









Uttar Pradesh Power Corporation Limited

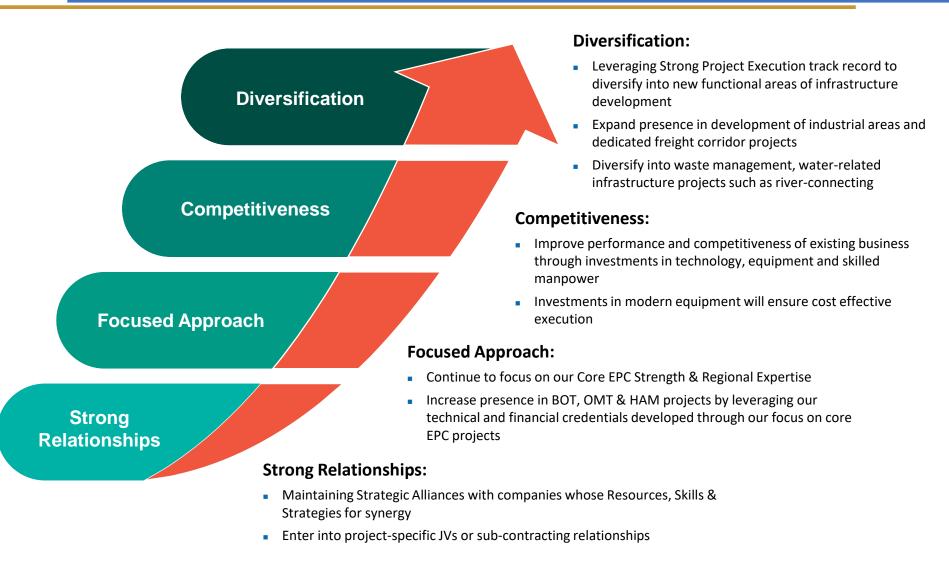
उत्तर प्रदेश राज्य राजमार्ग प्राधिकरण

Uttar Pradesh State Highways Authority



Growth Strategy







For further information, please contact:

Company	:
/	

PNC Infratech Ltd CIN: L45201DL1999PLC195937

Mr. D. K. Maheshwari Vice President - Finance

dkm@pncinfratech.com

Investor Relations Advisors :

Strategic Growth Advisors Pvt. Ltd. CIN: U74140MH2010PTC204285

Mr. Jigar Kavaiya Group Account Head +91-9920602034

jigar.kavaiya@sgapl.net

www.pncinfratech.com

www.sgapl.net